ASCENSION SAINT THOMAS SPORTS PARK | 460 Great Circle Road | Nashville, TN 37228 | 615-565-4100 | TennesseeTitans.com | @Titans

ROBBIE BOHREN Vice President of Football Communications | DWIGHT SPRADLIN Director of Football Communications JARED PUFFER Associate Director of Football Communications | KAYLEE CONNORS Coordinator of Football Communications

FOR IMMEDIATE RELEASE AUGUST 7, 2023



## **TITANS OPEN 2023 PRESEASON** SATURDAY AFTERNOON AT CHICAGO

Tennessee Titans (0-0) at Chicago Bears (0-0)

Saturday, Aug. 12, 2023 • Noon CDT • Soldier Field • Chicago, Ill. • TV: WKRN-2 & NFL Network

NASHVILLE — The Tennessee Titans travel to Chicago this week to open their preseason schedule against the Bears. Kickoff at Soldier Field (capacity 61,500) is scheduled for noon CDT on Saturday, Aug. 12.

The Titans and Bears will clash in the preseason for the fourth time in a seven-year span, having done so in 2017, 2019 and 2021. The last regular season meeting occurred at Nissan Stadium on Nov. 8, 2020, a game the Titans won 24-17 to take a 7-6 lead in the all-time series.

#### THE BROADCAST

This week's contest will be televised regionally on the Titans Preseason TV Network, including flagship WKRN-News 2 in Nashville. Play-by-play announcer Paul Burmeister and analyst Charles Davis will call the action, and Cory Curtis will report from the sidelines. Outside of the Nashville market, viewers can also watch the game on NFI Network

During the preseason, fans in the Nashville market are able to livestream the broadcast on their mobile devices from the Titans Mobile App (iOS and Android), as well as on desktop computers and mobile web at TennesseeTitans.com. Restrictions apply.

Additionally, fans outside of Nashville can access live Titans preseason games with NFL+, which offers access to all out-of-market preseason games across all devices, live local and primetime regular season and postseason games (phone and tablet only), live local and national audio for every game, and more.

The Titans Radio Network and Nashville flagship 104.5 The Zone carry all Titans games across the Mid-South with the "Voice of the Titans" Mike Keith, analyst Dave McGinnis, sideline reporter Ramon Foster and gameday host Rhett Bryan.

#### VRABEL ENTERS SIXTH SEASON IN TENNESSEE

Titans head coach Mike Vrabel is entering his sixth season in Tennessee. Since being hired in 2018, the 2021 AP NFL Coach of the Year has directed the team to four winning records, three playoff appearances and two division titles.

Vrabel's coaching staff heading into 2023 includes offensive coordinator Tim Kelly, who was promoted during the offseason after initially joining the club in 2022 as passing game coordinator. On the other side of the ball, Shane Bowen returns for his third season as defensive coordinator, while assistant head coach/special teams coordinator Craig Aukerman is in his sixth year directing the special teams unit.

General manager Ran Carthon enters his first campaign with the Titans after being hired in January by Titans controlling owner Amy Adams Strunk. Carthon spent the past six seasons with the San Francisco 49ers, including the last two years as the team's director of player personnel. He joined the 49ers when head coach Kyle Shanahan and general manager John Lynch took over in 2017 and since then played a part in the team's three playoff appearances, two division titles and an NFC championship in 2019.

The Titans launch the preseason with three quarterbacks on the roster. Starter Ryan Tannehill enters his 12th NFL season and his fifth campaign with the Titans. He is first in franchise history in career passer rating (100.5) and completion percentage (66.9), and he ranks fifth in career passing touchdowns (89) and sixth in passing yards (12,831). Tannehill is backed up by second-year signal caller Malik Willis and rookie Will Levis.

Levis is one of six draft choices who could see their first action in a Titans uniform this week. Former Northwestern offensive lineman and 11th overall pick Peter Skoronski headlined the draft class, followed by Levis (Kentucky) in the second round, running back Tyjae Spears (Tulane) in Round 3, tight end Josh Whyle (Cincinnati) in Round 5, offensive lineman Jaelyn Duncan (Maryland) in Round 6 and wide receiver Colton Dowell (Tennessee-Martin) in Round 7.

The Titans also welcomed several veteran additions during the offseason. The group includes outside linebacker Arden Key, linebacker Azeez Al-Shaair, cornerback Sean Murphy-Bunting, wide receiver DeAndre Hopkins and offensive linemen Daniel Brunskill and Andre Dillard.

#### 2023 TITANS SCHEDULE

#### **PRESEASON** Opponent Kickoff

AND REAL PROPERTY.	COSTUNITION OF THE PARTY.			
Sat	8/12	at Chicago	Noon	WKRN/NFLN
Sat	8/19	at Minnesota	7 p.m.	WKRN
Fri	8/25	NEW ENGLAND	7:15 p.m.	WKRN/NFLN

#### **REGULAR SEASON**

Day	Date	Opponent	Kickoff	TV
Sun	9/10	at New Orleans	Noon	CBS
Sun	9/17	L.A. CHARGERS	Noon	CBS
Sun	9/24	at Cleveland	Noon	CBS
Sun	10/1	CINCINNATI	Noon	FOX
Sun	10/8	at Indianapolis	Noon*	CBS
Sun	10/15	<b>BALTIMORE</b> (London)	8:30 a.m.	NFLN
Sun	10/22	BYE		
Sun	10/29	ATLANTA	Noon*	CBS
Thu	11/2	at Pittsburgh	7:15 p.m.	Prime Video
Sun	11/12	at Tampa Bay	Noon*	CBS
Sun	11/19	at Jacksonville	Noon*	CBS
Sun	11/26	CAROLINA	Noon*	FOX
Sun	12/3	INDIANAPOLIS	Noon*	CBS
Mon	12/11	at Miami	7:15 p.m.*	ESPN
Sun	12/17	HOUSTON	Noon*	CBS
Sun	12/24	SEATTLE	Noon*	CBS
Sun	12/31	at Houston	Noon*	FOX
Sat/Sun	1/6-7	JACKSONVILLE	TBD	TBD

All kickoff times Central

\* Time, TV subject to change

#### THE BEARS

The Bears are in their second year under head coach Matt Eberflus. Prior to being hired in 2022, he served as defensive coordinator for the Indianapolis Colts for four seasons.

Bears quarterback Justin Fields, the 11th overall draft pick in 2021, started 27 games during his first two NFL seasons. His career passing statistics include 4,112 yards and 24 touchdowns in addition to 1,563 yards and 10 touchdowns rushing.

After going 3-14 in 2022, the Bears and second-year general manager Ryan Poles initially owned the first pick in the 2023 NFL Draft. They traded the pick to the Carolina Panthers, and after another trade, they selected former University of Tennessee tackle Darnell Wright with the 10th pick. He was the first of 10 total selections for the Bears.

#### **GAME INFORMATION**

Date of Game . . . . . . . . . Saturday Aug. 12, 2023

Kickoff Time . . . . . . . . . Noon CDT Venue . . . . . . . . . . . . Soldier Field Location . . . . . . . . . Chicago, III. Surface . . . . . . . . . Natural Grass

Capacity . . . . . . . . . . . 61,500

#### Visiting Team.... Tennessee Titans (0-0)

Website..... www.TennesseeTitans.com Media Guide . . . . . . . . . . . www.TennesseeTitans.com/Media Tennessee Oilers)

Ownership . . . . . . . . . . Amy Adams Strunk (Controlling Owner/ Co-Chairman. Board of Directors):

Kenneth S. Adams, IV (Board of Directors Co-Chair); Barclay Adams; Susan Lewis

President/CEO . . . . . . . . . . Burke Nihill

**Head Coach** . . . . . . . . Mike Vrabel (since 2018) General Manager . . . . . . . . . Ran Carthon (since 2023)

Asst. HC/Special Teams Coord... Craig Aukerman **Defensive Coordinator** . . . . . Shane Bowen Offensive Coordinator. . . . . . . Tim Kelly

**2022 NFL Offensive Rank** . . . . . 30 (Total), 13 (Rush), 30 (Pass) 2022 NFL Defensive Rank. . . . . 23 (Total), 1 (Rush), 32 (Pass)

#### Home Team .....Chicago Bears (0-0)

Website..... www.chicagobears.com

Franchise since . . . . . . . . . . . 1920 (Decatur Staleys 1920, Chicago

Staleys 1921)

Chairman . . . . . . . . . . . . George H. McCaskey Secretary . . . . . . Virginia H. McCaskey President and CEO . . . . . . Kevin Warren General Manager . . . . . . . . . Ryan Poles

Head Coach . . . . . . . . . Matt Eberflus (since 2022)

**Defensive Coordinator** . . . . . Alan Williams Special Teams Coordinator . . . Richard Hightower Offensive Coordinator. . . . . . Luke Getsy

2022 NFL Offensive Rank . . . . . 28 (Total), 1 (Rush), 32 (Pass) 2022 NFL Defensive Rank. . . . . 29 (Total), 31 (Rush), 17 (Pass)

#### Referee.....TBA

#### Television.....WKRN News 2/NFL Network

Play-by-Play . . . . . . Paul Burmeister Analyst . . . . . . . . . . . Charles Davis Sideline Reporter..... Cory Curtis

#### **TITANS PRESEASON TELEVISION AFFILIATES:**

Nashville/Flagship..... WKRN Ch. 2 (ABC)

Bowling Green, Ky. . . . . . . . WNKY Ch. 40 (NBC 40.1/CBS 40.2) Chattanooga, Ten. . . . . . . . . WRCB Ch. 3 (NBC) (Aug. 12 & 19) Huntsville, Ala..... WHNT Ch. 19 (CBS)

Jackson, Ten..... WJKT Ch. 16 (FOX) Knoxville, Ten. . . . . . . . . . . WATE Ch. 6 (ABC) Memphis, Ten. . . . . . . . . . WREG Ch. 3 (CBS) Paducah, Ky./Cape Girardeau, Mo. . WBSI Ch.2349 (FOX) Tri-Cities, Ten. . . . . . . . . . . WJHL Ch. 11/EJHL (ABC)

#### Radio ..... Titans Radio Network

Flagship . . . . . . . . . . . WGFX 104.5 FM-The Zone

Satellite Radio . . . . . . . . . Sirius 134, XM 381, SXM 381 (Internet

830)

Play-by-Play . . . . . . . . . Mike Keith Analyst . . . . . . . . . . . Dave McGinnis Gameday Host . . . . . . . . Rhett Bryan Reporter . . . . . . . . . Ramon Foster



Preseason Game 1: Titans at Bears



#### **SERIES AT A GLANCE**

- Overall series (regular & postseason): Titans lead 7-6
- Regular season series: Titans lead 7-6
- Postseason series: None
- Preseason series: Titans lead 8-6
- Total points: Titans 296, Bears 276
- Current streak: Two wins by Titans
- Titans at home vs. Bears: 3-4
- Titans on road vs. Bears: 4-2
- Longest winning streak by Titans: 2 (last 2016-present)
- Longest losing streak by Titans: 3 (last 1995–2004)
- Titans vs. Bears at Nissan Stadium: 1-2
- Last time at Nissan Stadium: Bears 17 at TITANS 24
- Titans vs. Bears at Soldier Field: 4-2
- Last time at Soldier Field: TITANS 27 at Bears 21 (11-27-16)
- First time: Oilers 14 at BEARS 35 (10-28-73)
- Mike Vrabel's record vs. Bears: 1-0
- Matt Eberflus' record vs. Titans: 0-0
- Mike Vrabel's record vs. Matt Eberflus: 0-0

#### A TITANS VICTORY WOULD ...

- Improve Mike Vrabel's record as a head coach in preseason games to 7-8.
- Improve the Titans' all-time preseason record against the Bears to 9-6.





#### **QUICK CLICKS**

#### **Titans Information**

**The Stadium Project** 

**Titans 2023 Media Guide** 

**Titans Tickets** 

**Titans in the Community** 

**Nissan Stadium Information** 

**Titans Podcasts** 

#### **SERIES HISTORY**

This week marks the 15th preseason meeting between the Titans and Bears and the fourth in seven years. The Titans have an 8-6 advantage in the preseason series, including a 19-15 victory at Chicago in 2019, the last time they visited Soldier Field.

There have been 13 all-time meetings in the regular season between the Titans and Bears franchises. The Titans have a 7-6 edge, including a current two-game winning streak.

Most recently, the Bears visited Nissan Stadium in Week 9 of the 2020 campaign. The Titans built a 24-3 lead and despite a late charge by the Bears held on for a 24-17 victory. Tennessee's three touchdowns came on a pair of Ryan Tannehill touchdown passes and a 63-yard fumble return for a touchdown by cornerback Desmond King II.

The last time the Titans traveled to Chicago in the regular season was a Week 12 battle in 2016, when they escaped with a 27-21 victory. After falling behind 7-0, they scored 27 unanswered points and withstood a furious fourth-quarter rally by the Bears to clinch the win. Quarterback Marcus Mariota completed 15 of 23 passes for 226 yards with two touchdowns and added 46 rushing yards.

On Nov. 4, 2012, the Bears visited Tennessee and cruised to a 51-20 victory. Their point total remains the most ever scored by a visiting team at Nissan Stadium.

The two teams engaged in a memorable contest in Nashville on Nov. 14, 2004. Chicago prevailed in the game 19-17 when defensive end Adewale Ogunleye registered a safety in overtime. Titans tackle Fred Miller recovered a Billy Volek fumble but was tackled in the end zone, resulting at the time in one of two games in NFL history that ended with a

Some of the other matchups in the series were not as hotly contested, in addition to the Bears' convincing 2012 win. The first ever Bears-Oilers matchup, played Oct. 28, 1973 in Chicago, was won by the Bears 35-14. In the following meeting on Nov. 6, 1977, the Bears were the unfortunate recipients of the second-largest victory in Oilers/Titans history, a 47-0 final at the Astrodome.

#### **ALL-TIME SERIES RESULTS**

#### **TITANS vs. BEARS** Titans lead 7-6

Date	Site	W/L	Score
10-28-73	Chi	L	14-35
11-6-77	Hou	W	47-0
11-16-80	Chi	W	10-6
10-12-86	Hou	L	7-20
10-15-89	Chi	W	33-28
12-7-92	Hou	W	24-7
10-22-95	Chi	L	32-35
10-25-98	Tenn	L	20-23
11-14-04	Tenn	L	17-19 (OT)
11-9-08	Chi	W	21-14
11-4-12	Tenn	L	20-51
11-27-16	Chi	W	27-21
11-8-20	Tenn	W	24-17

## **KEY DATES**

August 12	First i	oreseason o	game at Chicago
The second secon		3100000011	gaine at onloage

August 16-17 Titans and Minnesota Vikings combined

practices in Eagan, Minn.

August 19 Second preseason game at Minnesota

August 22-23 Titans and New England Patriots combined practices at Ascension Saint Thomas Sports

Park in Nashville

August 25 Third preseason game against New England

at Nissan Stadium

August 29 Prior to 3 p.m. CT, clubs must reduce rosters

to a maximum of 53 players on the active/ inactive list

August 30 Clubs may establish practice squads of up to

16 players

September 10 First regular season game at New Orleans

September 17 First home game of the regular season

against the Los Angeles Chargers

#### **MOST RECENT MATCHUPS**

#### 2008 Week 10 • Nov. 9, 2008 • TITANS 21 at Bears 14

Titans quarterback Kerry Collins leads Tennessee in an aerial attack, completing 30-of-41 passes for 289 yards, two touchdowns and no interceptions ... Tight end Bo Scaife and receiver Brandon Jones combine for 160 yards on 18 catches ... The Titans defense keeps Chicago contained by forcing eight consecutive punts spanning the second and third quarters .. The Titans special teams limit Bears return specialist Devin Hester to a 6.5-yard average on punt returns and block a key field goal in the fourth quarter.

#### 2012 Week 9 • Nov. 4, 2012 • BEARS 51 at Titans 20

The Bears score 28 points in the first quarter en route to scoring the most points by an opponent at Nissan Stadium ... The Titans turn the ball over on four fumbles and one interception ... The Bears score first on a blocked punt for a touchdown ... Jay Cutler and Brandon Marshall connect three times for touchdowns ... The Titans score touchdowns on a 30-yard pass from Matt Hasselbeck to Nate Washington and on an 80-yard run by Chris Johnson.

#### 2016 Week 12 • Nov. 27, 2016 • TITANS 27 at Bears 21

After the Bears take a 7-0 lead, the Titans score 27 unanswered points and hold off a late rally ... Chicago quarterback Matt Barkley makes his first career start and passes for 316 yards ... Marcus Mariota throws two touchdown passes ... With less than a minute to play, the Titans defense stops the Bears seven yards from the end zone on four consecutive incompletions ... Wesley Woodyard and Da'Norris Searcy record interceptions inside their own 20-yard line.

#### 2020 Week 9 • Nov. 8, 2020 • Bears 17 at TITANS 24

On a 77-degree day in November, the Titans jump out to a 24-3 lead in the fourth quarter and withstand two late touchdown drives by the Bears ... Ryan Tannehill completes touchdown passes of 40 yards to A.J. Brown and two yards to Jonnu Smith ... Brown totals 101 yards on the day ... The Titans defense sacks Nick Foles three times and recovers two Bears fumbles ... Cornerback Desmond King II, making his Titans debut after being acquired in a trade, returns a fumble 63 yards for a touchdown ... The Titans limit the Bears to 56 rushing yards and 2-of-15 (13.3 percent) on third down.

# In We score of on 15 att limited Crush for j

#### TITANS-BEARS: THE LAST MEETING

#### 2020 Week 9: Titans 24, Bears 17 Sunday, Nov. 8, 2020 • 12:00 p.m. CT • Nissan Stadium



In Week 9 of the 2020 season the Titans hosted the Chicago Bears and won by a score of 24-17. Tennessee's defense limited Chicago to two third-down conversions on 15 attempts and allowed the Bears to rush for just 56 yards. Tennessee's defense limited Chicago to two third-down conversions on 15 attempts and allowed the Bears to rush for just 56 yards.

Tennessee got on the board first with an eight-play, 56-yard scoring drive and never relinquished the lead. WR A.J. Brown caught a 38-yard pass to help move the chains before K Stephen Gostkowski ultimately made a 40-yard field goal for an early 3-0 lead

In the second quarter, the Titans extended the lead with a 91-yard scoring drive. RB **Derrick Henry** carried the ball for five consecutive plays, and Brown added a 17-yard reception before he then bulldozed his way into the end zone on a 40-yard touchdown catch to make it 10-0 Tennessee.

In the third quarter with Chicago driving toward the red zone, Bears QB **Nick Foles** threw a short pass to Bears RB **David Montgomery**, but DL **Jeffery Simmons** forced him to fumble. CB **Desmond King II** scooped up the fumble and returned it for a 63-yard touchdown to extend the Titans lead, 17-0.

Chicago got on the board in the fourth quarter on a 15-play scoring drive. Bears WR **Allen Robinson II** contributed a 23-yard catch to help move the sticks but Chicago was halted at the Tennessee four-yard line. Bears K **Cairo Santos** converted a 23-yard field goal to make it a 17-3 game. On the ensuing Titans possession, Tennessee quickly added another touchdown. Henry broke free for a 26-yard gain, and QB **Ryan Tannehill** threw a 30-yard pass to TE **Jonnu Smith** to give the Titans a first down at the Chicago two-yard line. On the next play, Tannehill tossed a two-yard touchdown pass to Smith to put Tennessee up, 24-3.

Chicago responded on the next possession with a touchdown of their own. Robinson contributed a 27-yard catch to bring the Bears into Titans territory before Foles ultimately connected with Bears RB **Ryan Nall** for a six-yard touchdown. Chicago moved closer, 24-10.

Later in the fourth quarter, the Bears tacked on another score on an 80-yard possession. Nall added two first-down receptions, and Robinson contributed an 11-yard first down, before Foles threw an eight-yard touchdown to Bears TE **Jimmy Graham**. Chicago made it a one possession game at 24-17 but could not recover an onside kick as the Titans advanced to 6-2 on the season.

SCORING						
	1	2	3	4	Final	
Chicago	0	0	0	17	17	
Tennessee	3	7	7	7	24	

TEAM	SCORING PLAY	TIME
Titans	S.Gostkowski 40 yd. Field Goal	1-4:22
Titans	A.Brown 40 yd. pass from R.Tannehill (S.Gostkowski kick	()2-4:39
Titans	D.King 63 yd. fumble return (S.Gostkowski kick)	3-4:41
Bears	C.Santos 22 yd. Field Goal	4-12:30
Titans	J.Smith 2 yd. pass from R.Tannehill (S.Gostkowski kick)	4-8:10
Bears	R.Nall 6 yd. pass from N.Foles (C.Santos kick)	4-5:06
Bears	J.Graham 8 yd. pass from N.Foles (C.Santos kick)	4-1:04

TITANG GTADTEDS

Missed FGs: None Attendance: 13,871 Time of Game: 3:07

Weather: 77°, Sunny, wind SE 14 mph

Referee: Ronald Torbert

CLICK TO WATCH HIGHLIGHTS



#### **TEAM STATISTICS**

	Bears	Titans
TOTAL FIRST DOWNS	22	11
THIRD DOWN EFFICIENCY	2-15-13%	6-15-40%
FOURTH DOWN EFFICIENCY	3-4-75%	0-0-0%
TOTAL NET YARDS	375	228
Plays - Avg.	75	55
NET YARDS RUSHING	56	92
Rushes - Avg.	20-2.8	31-3.0
NET YARDS PASSING	319	136
Sacks - Yards Lost	3-16	3-22
PASS ATT-COMP-INT	52-36-0	21-10-0
PUNTS - Avg.	6-49.7	8-50.5
Net Punting Average	38.2	40.0
PUNT RETURNS - Yards	6-64	3-49
KICKOFF RETURNS - Yards	3-53	2-37
INTERCEPTIONS - Yards	0-0	0-0
PENALTIES Number and Yards	5-35	6-57
FUMBLES - Lost	3-2	0-0
TOUCHDOWNS	2	3
EXTRA POINTS Made-Attempts	2-2	3-3
FIELD GOALS Made-Attempts	1-1	1-1
RED ZONE EFFICIENCY	2-3-67%	1-1-100%
GOAL TO GO EFFICIENCY	2-3-67%	1-1-100%
SAFETIES	0	0
GIVEAWAYS	2	0
TAKEAWAYS	0	2
TIME OF POSSESSION	33:54	26:06

DEARS	SIAKIEKS				1117	<u>SNI</u>	SIARIERS				
OFFENS	SE .	DEFE	ENSE		OFF	OFFENSE			DEFENSE		
WR 12	A.Robinson	DT	96	A.Hicks	WR	84	C.Davis	DE	94	J.Crawford	
TE 80	J.Graham	NT	98	B.Nichols	TE	81	J.Smith	NT	90	D.Jones	
RT 69	R.Coward	DE	92	B.Urban	LT	70	T.Sambrailo	DT	98	J.Simmons	
RG 74	G.Ifedi	OLB	52	K.Mack	LG	76	R.Saffold III	ILB	54	R.Evans	
C 64	A.Bars	ILB	58	R.Smith	С	60	B.Jones	ILB	55	J.Brown	
LG 71	A.Hambright	ILB	59	D.Trevathan	RG	64	N.Davis	OLB	58	H.Landry III	
LT 72	C.Leno	OLB	94	R.Quinn	RT	71	D.Kelly	CB	39	B.Borders	
QB 9	N.Foles	CB	23	K.Fuller	WR	11	A.Brown	CB	33	D.King	
WR 88	R.Ridley	S	38	Ta.Gipson	QB	17	R.Tannehill	SS	24	K.Vaccaro	
WR 84	C.Patterson	S	39	E.Jackson	FB	41	K.Blasingam	eFS	31	K.Byard	
WR 11	D.Mooney	СВ	33	J.Johnson	RB	22	D.Henry	СВ	21	M.Butler	

BEARS INDIVIDUAL STATISTICS									
Rushing	Att	Yds	Avg	Lg	TD				
D.Montgomery	14	30	2.1	5	0				
C.Patterson	3	13	4.3	6	0				
B.Mingo	1	11	11.0	11	0				
N.Foles	2	2	1.0	2	0				
Total	20	56	2.8	11	0				

READS STADTEDS

Passing	Att	Cmp	Yds	TD	Lg	IN	Rt
N.Foles	52	36	335	2	34	0	99.4
Total	52	36	335	2	34	0	99.4
Receiving		No	Yds	Avg		Lg	TD
A Robinson		7	81	11 6		27	0

Receiving	No	Yds	Avg	Lg	TD
A.Robinson	7	81	11.6	27	0
J.Graham	6	55	9.2	24	1
A.Miller	5	59	11.8	34	0
D.Mooney	5	43	8.6	22	0
R.Nall	4	35	8.8	16	1
C.Patterson	4	27	6.8	9	0
D.Montgomery	3	12	4.0	13	0
R.Ridley	2	23	11.5	18	0
Total	36	335	9.3	34	2
Interceptions	No	Yds	Avg	Lg	TD
None					

#### Leading Tacklers (Press Box Totals)

R. Smith 11-9-2; A. Hicks 6-4-2; B. Skrine 6-4-2

Sacks: R. Smith 1; M. Edwards 1; B. Nichols 1 FF: None FR: None

#### TITANS INDIVIDUAL STATISTICS

Rushing	Att	Yds	Avg	Lg	TD
D.Henry	21	68	3.2	26	0
D.Foreman	5	11	2.2	3	0
J.McNichols	2	10	5.0	5	0
R.Tannehill	3	3	1.0	5	0
Total	31	92	3.0	26	0

Passing	Att	Cmp	Yds	TD	Lg	IN	Rt
R.Tannehill	21	10	158	2	40	01	04.9
Total	21	10	158	2	40	01	04.9

Receiving	No	Yds	Avg	Lg	TD
A.Brown	4	101	25.3	40	1
A.Firkser	3	19	6.3	12	0
J.Smith	2	32	16.0	30	1
C.Batson	1	6	6.0	6	0
Total	10	158	15.8	40	2

Lg TD


Interceptions No Yds Avg None

#### Leading Tacklers (Press Box Totals)

J. Brown 10-6-4; B. Borders 9-7-2; D. Jones 7-5-2; A. Hooker 7-5-2

Sacks: J Brown 1; H. Landry 1; R. Evans 0.5; D. Jones 0.5

FF: J. Brown 1; J. Simmons 1 FR: J. Simmons 1;



Click to access the 2023 Titans Media Guide

#### TITANS PLAYERS NOT IN THE MEDIA GUIDE

#### 66 - OL CHRIS HUBBARD

#### $\hbox{6-4, 295, 10th NFL Season, Alabama-Birmingham}\\$

- > Signed as a free agent on July 28, 2023.
- ➤ Played in 85 total games with 49 starts during his time with the Steelers (2013-17) and Browns (2018-22). He started 41 games at right tackle, four games at right guard and four games as an extra tight end.
- In 2022, he played in four games with one start for the Browns.
- In 2019, Hubbard started 13 games at right tackle.
- ➤ In 2018, he started a career-high 16 games in his first year in Cleveland.
- > Originally signed as an undrafted rookie free agent by the Steelers in 2013.
- ➤ Appeared in 40 games and made 29 starts at Alabama-Birmingham.
- > A native of Columbus, Ga., Hubbard's uncle is Brentson Buckner, currently the defensive line coach for the Jacksonville Jaguars.

#### 20 - DB A.J. MOORE JR.

#### 5-11, 200, 6th NFL Season, Ole Miss

- Re-signed with the Titans as a free agent on July 26, 2023.
- ➤ In 2022, he signed with the Titans in March, but he was injured and placed on injured reserve after playing in one contest in September.
- > Moore amassed 35 tackles, a sack, two stops for loss, two forced fumbles and a fumble recovery, while adding 34 special teams tackles in his first four NFL seasons (2018-21) with the Houston Texans, starting five games in 2020.
- > In 2021, Moore played in 12 games for the Texans at safety and on special teams.
- > Moore originally signed with the Patriots in 2018 as an undrafted rookie free agent.
- > Played four seasons (2014-17) at Mississippi with 37 career games played for the Rebels, recording 132 total tackles, two sacks, five passes defensed, three fumble recoveries and two forced fumbles.
- ➤ Born Alvin James Moore Jr. in Bassfield, Miss. His twin brother, C.J., played safety for the Lions from 2019-22.

#### 64 - OL JIMMY MURRAY

Preseason Game 1: Titans at Bears

#### 6-5, 318, 3rd NFL Season, Holy Cross

- > Signed as a free agent on August 2, 2023.
- > Previously had a stint on the Titans practice squad in 2021.
- > Arrived in Tennessee with two games of experience, both with the Chiefs in 2018. Also spent time with the Jets, Ravens and Jaguars.
- In 2022, he spent time on the Ravens and Jaguars practice squads.
- ➤ Initially signed with the Chiefs in 2018 as an undrafted free agent.
- ➤ At Holy Cross (2013-17), he appeared in 44 games on the offensive line and earned second-team All-Patriot League honors following the 2016 and 2017 seasons.
- > Native of Wilmette, III.

#### 73 - T JUSTIN MURRAY

#### 6-5, 6th NFL Season, Cincinnati

- > Signed on August 5, 2023.
- > Prior to joining the Titans, Murray played in 37 games over five NFL seasons and started 20 of them. He saw action with the Raiders, Cardinals and Bills.
- In 2022, he played in five games for the Bills.
- In 2021, Murray played in three games with one start for the Cardinals.
- > He recorded a career-high 14 games played and 12 starts for Arizona in 2019.
- > He was initially signed by the Broncos as an undrafted free agent in 2016.
- > At the University of Cincinnati, Murray played from 2012 to 2015 after redshirting in 2011. During his senior season, he started all 13 games.
- ➤ Native of Cincinnati, Ohio. His cousin, Rico Murray, played defensive back for the Bengals from 2009-11.

#### NOTABLE PERFORMANCES VS. THE BEARS

#### **S KEVIN BYARD**

 On 11/8/20 against Chicago, Byard recorded seven tackles in the Titans victory.

#### RB DERRICK HENRY

On 11/27/16 against Chicago, Henry carried the ball eight times for 60 yards and one touchdown in the Titans victory. It was only the second touchdown of his career.

#### S AMANI HOOKER

On 11/8/20 against Chicago, Hooker recorded seven tackles in the Titans victory.

#### WR DeANDRE HOPKINS

On 9/11/16 against Chicago, Hopkins tallied five receptions for 54 yards including a 23-yard touchdown in the victory for the Houston Texans.

#### **DT JALEEL JOHNSON**

- In three career games against Chicago, Johnson has recorded 10 total tackles and a forced fumble.
- On 11/18/18 at Chicago, Johnson recorded one tackle and his first and only career forced fumble, while with the Minnesota Vikings.

#### **OLB HAROLD LANDRY III**

➤ On 11/8/20 against Chicago, Landry posted four tackles and one sack.

#### WR CHRIS MOORE


On 9/25/22 at Chicago, Moore recorded three receptions for 63 yards, including a season-long 52-yard reception while with the Houston Texans.

#### **DT JEFFERY SIMMONS**

On 11/8/20, Simmons tallied three tackles, one forced fumble and one fumble recovery. His forced fumble was recovered by Desmond King and returned for a 63-yard touchdown. Simmons was named AFC Defensive Player of the Week for his efforts.

#### **QB RYAN TANNEHILL**

- On 10/19/14 at Chicago, Tannehill completed 25 of 32 passes for 277 yards and two touchdowns, and added six carries for 48 yards as a member of the Miami Dolphins.
- On 11/8/20 against Chicago, Tannehill completed 10 of 21 passes for 158 yards and two touchdowns, including a 40-yard touchdown pass in the second quarter.



2022 TALE OF THE TAPE							
OFFENSE	Tenn.	Chi.	NFL/Avg				
GAMES (Won-Lost) FIRST DOWNS	7-10 277	3-14 278	 333.3				
Rushing	104	148	333.3 115.2				
Passing	153	109	190.2				
Penalty YDS GAINED (tot)	20 5045	21 5233	27.9 5760.5				
Avg per Game	296.8	307.8	340.1				
RUSHING (net)	2131	3014	2059.3				
Avg per Game Rushes	125.4 487	177.3 558	121.6 461.6				
Yards per Rush	4.4	5.4	4.5				
PASSING (net)	2914	2219	3701.2				
Avg per Game Passes Att.	171.4 456	130.5 377	218.5 564.7				
Completed	285	223	362.7				
Pct Completed	62.5	59.2	64.2				
Yards Gained Sacked	3227 49	2598 58	3969.8 40.5				
Yards Lost	313	379	268.7				
Had intercepted	11	15	13.1				
Yards Opp Ret Opp TDs on Int	179 1	93 1	168.7 1.2				
PUNTS	90	67	68.8				
Avg Yards	53.1	45.3	46.7				
PUNT RETURNS Avg Return	36 8.4	23 8.6	29.7 8.9				
Returned for TD	0.4	0.0	0.1				
KICKOFF RETURNS	37	38	31.6				
Avg Return Returned for TD	21.4 0	26.2 0	22.9 0.2				
PENALTIES	111	80	94.8				
Yards Penalized	956	754	780.7				
FUMBLES BY Fumbles Lost	23 12	33 10	20.8 9.2				
Opp Fumbles	19	25	20.8				
Opp Fum Lost	6	9	9.2				
POSS. TIME (avg) TOUCHDOWNS	29:16 34	29:31 37	30:00 41.1				
Rushing	16	18	15.2				
Passing	16	19	23.4				
Returns EXTRA-PT KICKS	2 32/33	0 27/32	2.4 95%				
2-PT CONVERSIONS	1/1	1/5	47%				
FIELD GOALS/FGA	20/24	25/27	28/33				
POINTS SCORED	298	326	370.6				
DEFENSE	Tenn.	Chi.	NFL/Avg				
POINTS ALLOWED OPP FIRST DOWNS	359 339	463 361	370.6 333.3				
Rushing	93	151	115.2				
Passing	215	184	190.2				
Penalty OPP YARDS GAINED	31 5978	26 6390	27.9 5760.5				
Avg per Game	351.6	375.9	340.1				
OPP RUSHING(net)	1307	2674	2059.3				
Avg per Game Rushes	76.9 390	157.3 542	121.6 461.6				
Yards per Rush	3.4	4.9	4.5				
OPP PASSING(net)	4671	3716	3701.2				
Avg per Game Passes Att.	274.8 671	218.6 481	218.5 564.7				
Completed	439	323	362.7				
Pct Completed	65.4	67.2	64.2				
Sacked Yards Lost	39 264	20 124	40.5 268.7				
INTERCEPTED BY	14	14	13.1				
Yards Returned	149	201	168.7				
Returned for TD OPP PUNT RETURNS	1 5 59	0 31	1.2 29.7				
Avg return	10.8	9.1	8.9				
OPP KICKOFF RET	32	32	31.6				
Avg return	20.3 41	25.7	22.9				
OPP TOUCHDOWNS Rushing	41 9	57 31	41.1 15.2				
Passing	29	22	23.4				
Returns	3	4	2.4				

## **2023 SCHEDULE & RESULTS**



Date	Opponent	W/L	Score
08/12	at Chicago		
08/19	at Minnesota		
08/25	New England		

#### **REGULAR SEASON**

Date	Opponent	W/L	Score
09/10	at New Orleans		
09/17	L.A. Chargers		
09/24	at Cleveland		
10/01	Cincinnati		
10/08	at Indianapolis		
10/15	Baltimore (London)	)	
10/29	Atlanta		
11/02	at Pittsburgh		
11/12	at Tampa Bay		
11/19	at Jacksonville		
11/26	Carolina		
12/03	Indianapolis		
12/11	at Miami		
12/17	Houston		
12/24	Seattle		
12/31	at Houston		
TBD	Jacksonville		

#### **PRESEASON**

Date	Opponent	W/L	Score
08/12	Tennessee		
08/19	at Indianapolis		
08/26	Buffalo		

#### REGULAR SEASON

	REGULAR SEA	ASON	
Date	Opponent	W/L	Score
09/10	Green Bay		
09/17	at Tampa Bay		
09/24	at Kansas City		
10/01	Denver		
10/05	at Washington		
10/15	Minnesota		
10/22	Las Vegas		
10/29	at L.A. Chargers		
11/05	at New Orleans		
11/09	Carolina		
11/19	at Detroit		
11/27	at Minnesota		
12/10	Detroit		
TBD	at Cleveland		
12/24	Arizona		
12/31	Atlanta		
TBD	at Green Bay		

## **2022 REGULAR SEASON INDIVIDUAL LEADERS**

Passing		Att	Cmp	Yds	Pct	Y/Att	TD	Int	Lg	Sack/Lost	Rtg
Titans	R. Tannehill	325	212	2,536	65.2	7.8	13	6	69	33/238	94.6
	J. Dobbs	68	40	411	58.8	6.0	2	2	39	6/26	73.8
	M. Willis	61	31	276	50.8	4.5	0	3	48	10/49	42.8
Bears	J. Fields	318	192	2,242	60.4	7.0	17	11	56	55/359	85.2
	T. Siemian	26	15	184	57.7	7.1	1	1	33	2/14	76.4

Rushing		No.	Yds	Avg	Long	TD
Titans	D. Henry	349	1,538	4.4	56	13
	D. Hilliard	22	145	6.6	30	0
Bears	J. Fields	160	1,143	7.1	67t	8
	D. Montgomery	201	801	4.0	28	5

Receiving		No.	Yds	Avg	Long	TD
Titans	R. Woods	53	527	9.9	41	2
	A. Hooper	41	444	10.8	24	2
	T. Burks	33	444	13.5	51	1
	D. Henry	33	398	12.1	69	0
	C. Okonkwo	32	450	14.1	48	3
Bears	C. Kmet	50	544	10.9	50t	7
	D. Mooney	40	493	12.3	56	2
	D. Montgomery	34	316	9.3	32	1

Intercept	ions	No.	Yds	Avg	Long	TD
Titans	K. Byard	4	57	14.3	28	0
Bears	E. Jackson	4	44	11.0	26	0

Punting		NO.	ras	Avg	net	IB	ın	Lg	В	
Titans	R. Stonehouse	90	4,779	53.1	44.0	9	30	74	0	
Bears	T. Gill	66	3,038	46.0	40.3	3	20	63	1	

Punt Ret	turns	No.	FC	Yds	Avg	Lg	TD
Titans	C. Board	14	5	147	10.5	19	0
Bears	D. Pettis	18	8	163	9.1	27	0

KICKOTT R	leturns	No.	Yds	Avg	Lg	טו
Titans	H. Haskins	19	414	21.8	37	0
Bears	V Jones	22	607	27.6	63	0

Scoring/l	Kickers	PAT	FG	Pts
Titans	R. Bullock	28/28	17/20	79
Bears	C. Santos	27/32	21/23	90

Sacks		Tot	
Titans	D. Autry	8.0	
Bears	J. Brisker	4.0	

Tackles		Tot	Solo	Asst
Titans	K. Byard	106	68	38
Bears	N. Morrow	116	83	33

#### **2022 INDIVIDUAL NFL RANKINGS**

(qualifiers only, where applicable)

Category	Team	Player	Stat	NFL Rank
Passer Rating	Titans	Ryan Tannehill	94.6	11
	Bears	Justin Fields	95.2	25
Passing Yards	Titans	Ryan Tannehill	2,536	22
	Bears	Justin Fields	2,242	26t
Passing TDs	Titans	Ryan Tannehill	13	26t
	Bears	Justin Fields	17	16t
Rushing Yards	Titans	Derrick Henry	1,538	2
	Bears	Justin Fields	1,143	7
Rushing Average	Titans	Derrick Henry	4.41	29
	Bears	Justin Fields	7.14	1
Rushing TDs	Titans	Derrick Henry	13	2t
	Bears	Justin Fields	8	12t
Receptions	Titans	Robert Woods	53	69t
	Bears	Cole Kmet	50	76t
<b>Receiving Yards</b>	Titans	Robert Woods	527	77
	Bears	Cole Kmet	544	71
Receiving TDs	Titans	Dontrell Hilliard	4	46t
	Bears	Cole Kmet	7	15t
Sacks	Titans	Denico Autry	8.0	30t
	Bears	Jaquan Brisker	4.0	96t
Interceptions	Titans	Kevin Byard	4	11t
	Bears	Eddie Jackson	4	11t

#### **2022 SITUATIONAL RECORDS**

TENNES	SSEE TITANS	CHICA	GO BEARS
Total	7 - 10	Total	3 - 14
Home	3 - 5	Home	2 - 7
Away	4 - 5	Away	1 - 7
Grass	5 - 8	Grass	2 - 8
Turf	2 - 2	Turf	1 - 6
AFC	5 - 7	AFC	2 - 3
NFC	2 - 3	NFC	1 - 11
In Division	3 - 3	In Division	0 - 6
Out Division	4 - 7	Out Division	3 - 8
Indoor	1 - 1	Indoor	0 - 3
Outdoor	6 - 9	Outdoor	3 - 11
January	0 - 1	January	0 - 2
September	1 - 2	September	2 - 1
October	4 - 0	October	1 - 4
November	2 - 2	November	0 - 4
December	0 - 5	December	0 - 3
Sunday	6 - 6	Sunday	2 - 12
Monday	0 - 1	Monday	1 - 0
Thursday	1 - 1	Thursday	0 - 1
Saturday	0 - 2	Saturday	0 - 1

THE TITANS ARE 15-7
AGAINST NFC TEAMS SINCE
2018, WHEN MIKE VRABEL
BECAME HEAD COACH. THE
.682 INTERCONFERENCE
WINNING PERCENTAGE IS
TIED FOR THE NFL'S FOURTHBEST MARK IN THAT PERIOD.

#### THIS WEEK'S NFL SCHEDULE

All Times Central

T		
Thursday, Aug. 10		
Houston	at New England	6:00
Minnesota	at Seattle	9:00
Friday, Aug. 11		
Green Bay	at Cincinnati	6:00
New York Giants	at Detroit	6:00
Atlanta	at Miami	6:00
Pittsburgh	at Tampa Bay	6:00
Washington	at Cleveland	6:30
Denver	at Arizona	9:00
Saturday Ave 12		
Saturday, Aug. 12		
Indianapolis	at Buffalo	12:00
Tennessee	at Chicago	12:00
New York Jets	at Carolina	3:00
Jacksonville	at Dallas	4:00
Philadelphia	at Baltimore	6:00
Los Angeles Chargers	at Los Angeles Rams	8:00
Sunday, Aug. 13		
Kansas City	at New Orleans	12:00
San Francisco	at Las Vegas	3:00
Can Transisco	at Las Vegas	3.00



The 2023 Titans draft class: (top row, left to right) OL Peter Skoronski, TE Josh Whyle, OL Jaelyn Duncan, (bottom row, left to right) WR Colton Dowell, QB Will Levis, RB Tyjae Spears



#### WHERE THE TEAMS RANKED IN 2022

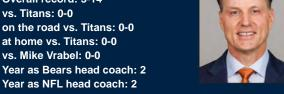
Preseason Game 1: Titans at Bears

2022 OFFENSIV	E STATISTICS AND	NFL RANKING	2022 DEFENSIV	E STATISTICS AND	NFL RANKING
	TITANS	BEARS		TITANS	BEARS
OFFENSIVE CATEGORY	STAT (RANK)	STAT (RANK)	DEFENSIVE CATEGORY	STAT (RANK)	STAT (RANK)
Yards / Game	296.8 (30)	307.8 (28)	Yards / Game	351.6 (23)	375.9 (29)
Yards / Play	5.09 (24)	5.27 (21)	Yards / Play	5.43 (19)	6.13 (31)
Rushing Yards / Game	125.4 (13)	177.3 (1)	Rushing Yards / Game	76.9 (1)	157.3 (31)
Rushing Yards / Play	4.38 (16)	5.40 (1)	Rushing Yards / Play	3.35 (1)	4.93 (27)
Passing Yards / Game	171.4 (30)	130.5 (32)	Passing Yards / Game	274.8 (32)	218.6 (17)
Passing Yards / Play	6.39 (19)	5.89 (28)	Passing Yards / Play	6.96 (25)	7.73 (32)
Interception Rate	2.41% (16)	3.98% (32)	Interception Rate	2.09% (21)	2.91% (8)
Sacks / Pass Attempt	10.75% (29)	15.38% (32)	Sacks / Pass Attempt	5.81% (28)	4.16% (31)
First Downs / Game	16.3 (31t)	16.4 (30)	First Downs / Game	19.9 (20)	21.2 (28)
Punt Return Avg	8.4 (19)	8.6 (17)	Punt Return Avg	10.8 (28)	9.1 (19)
Kickoff Return Avg	21.4 (22)	26.2 (2)	Kickoff Return Avg	20.3 (4)	25.7 (28)
Field Goals Made	83.33% (19t)	92.59% (5)	3rd Down Pct	34.22% (3)	49.02% (32)
3rd Down Pct	36.53% (23)	40.91% (13)	4th Down Pct	73.08% (32)	40.00% (6t)
4th Down Pct	52.94% (13)	32.00% (31)	Red Zone Pct	55.10% (15)	64.52% (28)
Red Zone Pct	64.29% (6)	56.00% (13)	Goal to Go%	79.17% (26)	83.87% (30)
Goal to Go%	93.75% (1)	60.00% (30)	Points / Game	21.1 (13t)	27.2 (32)
Avg Time of Possession	29:16 (26)	29:31 (20t)	Point Differential / Game	-3.6 (26)	-8.1 (31)
Points / Game	17.5 (28)	19.2 (23)	Yard Differential / Game	-54.9 (29)	-68.1 (31)
Turnover Ratio	-3 (22t)	-2 (20t)		` '	, ,

#### **BEARS HEAD COACH MATT EBERFLUS**

#### MATT EBERFLUS AT A GLANCE

- · Regular season record: 3-14
- Postseason record: 0-0
- Overall record: 3-14
- vs. Titans: 0-0
- on the road vs. Titans: 0-0
- vs. Mike Vrabel: 0-0
- Year as NFL head coach: 2



#### Matt Eberflus' Assistant Coaching Staff:

Offensive Coordinator Luke Getsy Alan Williams **Defensive Coordinator** Richard Hightower **Special Teams Coordinator** 

**Tight Ends** Jim Dray

**Omar Young** Assistant Quarterbacks/Wide Receivers

**Travis Smith Defensive Line** 

Zach Cable Offensive Quality Control

Tyke Tolbert Passing Game Coordinator/Wide Receivers

Jim Arthur Head Strength and Conditioning

Dave Borgonzi Linebackers **Andre Curtis** Safeties

Isaiah Harris Player Engagement/Strength and Conditioning

Justin Hinds Assitant Defensive Line

Jon Hoke Cornerbacks/Passing Game Coordinator

Andrew Janocko Quarterbacks

Kevin Koch **Defensive Quality Control** 

Noble Landry Assistant Strength and Conditioning

Chris Morgan Offensive Line

Assistant Strength and Conditioning Pierre Ngo

David Overstreet II **Assitant Defensive Backs** Carlos Polk **Assistant Special Teams** Luke Steckel Assistant Offensive Line **Bob Sutton** Senior Defensive Assistant

**David Walker Running Backs** Tim Zetts Assistant Tight Ends

Matt Eberflus was named the 17th head coach in franchise history on Jan. 27, 2022. In his first year as an NFL head coach, the Bears finished with a 3-14 record

Eberflus came to Chicago with 30 years of coaching experience, including 13 in the NFL, and earned his first head coaching opportunity with the Bears after completing his fourth season as defensive coordinator for the Indianapolis Colts in 2021. Under Eberflus the Colts were the only NFL defensive unit to be ranked in the top 10 in scoring, run defense and takeaways in each of his final two seasons with the team. The Colts finished in the top 10 in the NFL in run defense and takeaways in all four of his years, top 10 in scoring defense in three of the four and were the least penalized defense in the league in 2019 and 2021.

Eberflus' impact in Indianapolis was immediate. After inheriting a Colts defense that finished 30th in the NFL in both scoring and total yards in 2017, Eberflus helped the unit improve to 10th in scoring and 11th in yards in his first year in 2018. With a coaching background rooted in the linebacker position, Eberflus helped develop linebacker Shaquille Leonard into one of the most productive linebackers in the NFL. Since being selected by the Colts in the second round of the 2018 NFL Draft, Leonard is a threetime Associated Press All-Pro and three-time Pro Bowler. For his efforts, Eberflus finished third in the voting for the 2018 Associated Press NFL Assistant Coach of the Year.

Eberflus began his NFL career as linebackers coach with the Browns (2009-10) before spending seven seasons with the Cowboys as linebackers coach (2011-17)—and adding passing game coordinator to his duties from 2016-17.

Before entering the NFL, Eberflus was a college coach for 17 years. He started his career at Toledo, his alma mater, as a student assistant (1992), graduate assistant (1993), outside linebackers coach (1994-98), defensive backs coach (1999-2000) and recruiting coordinator (1994-95).

After leaving Toledo, Eberflus spent eight seasons at Missouri from 2001-08, serving as the team's defensive coordinator/defensive backs coach (2001-05) and associate head coach/defensive coordinator/safeties coach

As a player, Eberflus was a four-year letterman and three-year starting linebacker at Toledo. He earned first-team All-MAC honors and led his team in tackles as both a junior and senior. As a senior, he was voted team captain and was awarded the Nicholson Award as the team's Most Valuable Player. Eberflus earned a degree in education in 1993 and was inducted into Toledo's Athletic Hall of Fame in 2004.

#### MATT EBERFLUS' COACHING BACKGROUND:

Chicago Bears - Head Coach 2022-23:

2018-21: Indianapolis Colts - Defensive Coordinator

2011-17: Dallas Cowboys - Linebackers 2009-10: Cleveland Browns - Linebackers 2001-08: Missouri - Defensive Coordinator

1993-00:

Toledo - Graduate Assistant, Outside Linebackers, Defensive Backs, Recruiting Coordinator

#### TennesseeTitans.com/Media

#### **TITANS-BEARS CONNECTIONS**

#### **FORMER BEARS**

- ➤ Titans offensive lineman **Corey Levin** was signed by the Bears to their active roster from the Broncos' practice squad on Nov. 30, 2019 and finished the season with the Bears.
- > Titans tight end **Trevon Wesco** spent the 2022 season with the Bears. He played in 14 games with one start at tight end and totaled two receptions for 26 yards.
- Titans cornerbacks coach Chris Harris played four seasons at safety with Chicago in 2005-06 and 2010-11. He earned Associated Press second-team All-Pro honors in 2010 with the Bears. Over his NFL career, he totaled 439 tackles, 16 interceptions, 14 forced fumbles, nine fumble recoveries and one sack in 101 games (88 starts).

#### **FORMER TITANS**

- Bears fullback Khari Blasingame appeared in 32 career games with 13 starts at fullback for the Titans during the three seasons in Tennessee (2019-21). His totals include 10 receptions for 97 yards and six rushing yards.
- Bears linebacker Dylan Cole appeared in 24 games with eight starts in his two seasons with the Titans (2021-22). He racked up 56 combined tackles (36 solo), one sack, two passes defensed and one forced fumble.
- ➤ Bears offensive lineman **Nate Davis** was drafted by the Titans in the third round (82nd overall) of the 2019 NFL Draft. Davis appeared in 55 career games with 54 starts and five postseason contests in his four seasons with the Titans from 2019-22.
- Bears kicker Cairo Santos appeared in five games for the Titans in 2019, tying a then-career-high 53-yard field goal in Week 2 at Cleveland.
- Bears running back D'Onta Foreman appeared in 15 games with three starts for the Titans in 2020 and 2021. Foreman amassed 155 carries for 661 yards and three rushing touchdowns as well as hauling in 10 receptions for 128 yards and a touchdown during his time in Tennessee.
- ➢ Bears defensive lineman DeMarcus Walker played for the Titans in 2022. He appeared in 17 games with six starts and totaled 28 tackles (19 solo) and seven sacks.
- Bears assistant offensive line coach Luke Steckel coached for the Titans from 2013-2022. He served as assistant to the head coach (2013), assistant wide receivers coach (2017), and offensive assistant (2014-16, 2018-20) before coaching tight ends the last two seasons (2021-22).

#### BEARS WITH NASHVILLE/TENNESSEE AREA CONNECTIONS

- ➤ Bears fullback **Khari Blasingame** attended Vanderbilt University from 2014-18. As a graduate student (2018), played in all 13 games with two starts and rushed for 401 yards and five touchdowns on 96 attempts, while adding 25 receptions for 320 yards and a score.
- Bears wide receiver Velus Jones Jr. attended the University of Tennessee from 2020-2021. During the 2021 season, Jones earned All-SEC First Team honors and was named SEC Co-Special Teams Player of the Year and a Reese's Senior Bowl All-American.
- Bears offensive lineman Darnell Wright was drafted by Chicago with the 10th overall pick in the 2023 NFL Draft after playing four seasons at the University of Tennessee. He earned All-SEC First Team honors in 2022 and was the Volunteer's highest drafted offensive lineman since 1991.

#### **TITANS WITH CHICAGO AREA/ILLINOIS CONNECTIONS**

- ➤ Titans offensive lineman Peter Skoronski was born in Chicago, Ill., and attended Northwestern University. Skoronski attended Maine South High School in Park Ridge, Ill., where he was a four-star prospect, the No. 4 center nationally and the No. 2 player in Illinois, according to 247Sports. Skoronski did not miss a game or a start in his three seasons at Northwestern, appearing in 33 contests at left tackle.
- Titans running back Jonathan Ward was born in Kankakee, Ill. He attended Bishop McNamara (Kankakee, Ill.) High School and competed in football and track. As a senior, he earned All-State honors and led the team to a 13-1 finish and Class 3A state title.
- ➤ Titans offensive line assistant coach **Matt Jones** is a native of Chicago. Jones earned his bachelor's degree from Eastern Illinois University in 2008. Jones' career in football began as a student assistant at his alma mater and one season at Lincoln-Way Central High School (New Lenox, III.) (2008). He coached at the University of Saint Francis (Illinois) from 2009-10.

- ➤ Titans offensive coordinator **Tim Kelly** is a native of Chicago Heights, Ill. Kelly starred at Marian Catholic High School (Chicago Heights), where he is a member of the East Suburban Catholic Conference Hall of Fame. He received his bachelor's degree in sports administration from Eastern Illinois in 2008 and his master's degree in sport management from Illinois State in 2010. Kelly also coached at Illinois Wesleyan in 2008-09.
- Titans defensive tackle Naquan Jones (Evanston), linebacker Ben Niemann (Sycamore), offensive lineman Jimmy Murray (Wilmette) and offensive lineman Andrew Rupcich (Wonder Lake) also have hometowns in Illinois.
- Titans tight end Alizé Mack attended Notre Dame where he recorded 68 receptions for 716 yards and four touchdowns in 35 games (23 starts) in his playing career with the Irish between 2015 and 2018.
- Titans assistant offensive line coach Mike Sullivan is a native of Chicago. A graduate of St. Francis de Sales High School, he was inducted into the Chicago Catholic League Hall of Fame in April 2020.
- Titans safeties coach Scott Booker was on the Notre Dame staff from 2010 to 2016
- Titans strength and conditioning coach Frank Piraino was on the Notre Dame staff in 2004.

#### **COACHING CONNECTIONS**

- Titans offensive coordinator Tim Kelly coached Bears defensive quality control coach Kevin Koch at Minnesota State Morehead when Koch played quarterback for the Dragons in 2010.
  - Titans offensive lineman **Nicholas Petit-Frere** played at Ohio State while Bears assistant strength and conditioning coach **Noble Landry** was an intern at the university (2019).
- Titans defensive line coach Terrell Williams served in the same role at Akron when Bears offensive coordinator Luke Getsy and assistant tight ends coach Tim Zetts both played quarterback for the Zips in 2005.
- Titans wide receivers coach Rob Moore and Bears running backs coach David Walker played football together at Syracuse during the 1989 season. They each would coach at Syracuse, with Moore coaching wide receivers from 2010-13 and Walker coaching running backs from 1995-03.
- Titans run game coordinator/running backs coach Justin Outten and Bears offensive line coach Chris Morgan coached together at Westfield High School (Houston, Texas) in 2008 under head coach Corby Meekins, currently coaching at the University of Houston.

#### **COACH-PLAYER CONNECTIONS**

- Titans tight end Chig Okonkwo and outside linebacker Sam Okuayinonu played at the University of Maryland when Bears cornerbacks coach Jon Hoke was the defensive coordinator for the Terrapins from 2019-2020.
- Titans defensive lineman Denico Autry played for the Indianapolis Colts when Bears head coach Matt Eberflus was the defensive coordinator for the team and Bears coaches Alan Williams, Dave Borgonzi and David Overstreet II also served on the staff.
- ➤ Titans linebacker **Azeez Al-Shaair** played for San Francisco when Bears special teams coordinator **Richard Hightower** served in the same role for the 49ers in 2019-21.
- Titans quarterback Ryan Tannehill played for the Miami Dolphins while Bears head strength and conditioning coach Jim Arthur was an assistant in the department for Miami in 2016-18.
- > Titans linebacker **Ben Niemann** played for the Kansas City Chiefs in 2019 when Bears general manager **Ryan Poles** was the assistant director of player personnel for the Chiefs.
- Titans defensive lineman Jeffery Simmons played for Mississippi State while Bears offensive coordinator Luke Getsy served in the same role for the Bulldogs in 2018.
- Titans offensive lineman Peter Skoronski played at Northwestern University while Bears defensive quality control coach Kevin Koch coached there from 2020-21.

## **TITANS-BEARS CONNECTIONS**

#### **FORMER NFL TEAMMATES**

#### **TITANS**

#### **BEARS**

OL Andre Dillard (2019-22)



LB T.J. Edwards (2019-22)

DL Denico Autry (2018-20)



WR Daurice Fountain (2018-20)

WR Chris Moore (2021-22)



DL Demarcus Walker (2021) DL Rasheem Green (2022)

OL John Leglue (2020-22) TE Kevin Rader (2019-22)



WR Chase Claypool (2020-22)

	FORMER	R COLLEGE TEAMMAT	ES
A	TEN	RB Derrick Henry	(2013-15)
H	CHI	S Eddie Jackson	(2013-16)
В.	TEN	OL Xavier Newman	(2017-21)
J	CHI	RB Trestan Ebner	(2017-21)
166-	TEN	TE Josh Whyle	(2018-22)
	CHI	OL Lorenz Metz	(2018-22)
	TEN	LB Monty Rice	(2017-20)
	CHI	QB Justin Fields	(2018)
	TEN	S Amani Hooker	(2016-18)
72.5	CHI	CB Michael Ojemudia	(2015-19)

	TEN	DB Mike Brown	(2017-20)
MIAMI	CHI CHI	DL Dominique Robinson LB Sterling Weatherford	(2017-21) (2017-21)
	TEN	LB Zach McCloud	(2016-20)
U	CHI CHI	RB Travis Homer DB Adrian Colbert	(2016-18) (2012-16)
(	TEN	TE Alizé Mack	(2015-18)
124	CHI CHI	TE Cole Kmet WR Chase Claypool	(2017-19) (2016-19)
	TEN	CB Tre Avery	(2016-21)
R	CHI	WR Aron Cruikshank	(2018-22)
UIO Pros	TEN	OL Nicholas Petit-Frere	(2018-21)
OHINDIHIE	CHI	QB Justin Fields	(2019-20)
	TEN TEN	LB Jack Gibbens OLB Thomas Rush	(2021) (2018-22)
	CHI	DB Terrell Smith	(2018-22)
M.W.	TEN	LB Chance Campbell	(2021)
<b>Chilless</b>	CHI	DB Jaylon Jones	(2016-21)
	TEN	OL John Leglue	(2014-17)
	CHI CHI	WR Darnell Mooney DB Macon Clark	(2016-18) (2018-21)
TAT	TEN	DB Eijah Molden	(2017-20)
W	CHI	WR Dante Pettis	(2014-17)



## **CAREER GAME-BY-GAME STATS VS. THE BEARS: TITANS OFFENSE**

#### **QUARTERBACKS**

Ryan Tann	ehill (Pass	ina)														
Date	Opp	W-L	G/S	Att	Cmp	Pct	Yds	Yd/A	TD	TD%	Int	Int%	Lg	Sk	Lst	Rate
10/19/14	@Chi	W	QB	32	25	78.1	277	8.66	2	6.3	0	0.0	26	4	21	123.6
11/8/20	Chi	W	QB	21	10	47.6	158	7.52	2	9.5	0	0.0	40t	3	22	104.9
Totals		2-0	2/2	53	35	66.0	435	8.21	4	7.5	0	0.0	40t	7	43	116.5
Ryan Tann	ehill (Rush	ning)														
Ryan Tann Date	ehill (Rush Opp	ning) W-L	G/S	Att	Yds	Avg	Lg	TD								
•	•	٠,	G/S QB	Att 6	<b>Yds</b> 48	<b>Avg</b> 8.0	<b>Lg</b> 30	<b>TD</b> 0								
Date	Орр	W-L						<b>TD</b> 0 0								
Date 10/19/14	Opp @Chi	W-L W	QB	6	48	8.0	30	TD 0 0								

Malik Willi	s (Passing)	)														
Date	Орр	W-L	G/S	Att	Cmp	Pct	Yds	Yd/A	TD	TD%	Int	Int%	Lg	Sk	Lst	Rate
None																
Totals		0-0	0/0	0	0	0.0	0	0	0	0	0	0.0	0	0	0	0

Will Levis	(Passing)															
Date	Орр	W-L	G/S	Att	Cmp	Pct	Yds	Yd/A	TD	TD%	Int	Int%	Lg	Sk	Lst	Rate
None																
Totals		0-0	0/0	0	0	0.0	0	0	0	0	0	0.0	0	0	0	0

#### **RUNNING BACKS**

Julius Che	estnut				R	ushing				R	eceiving		
Date	Орр	W-L	G/S	Att	Yds	Avg	Lg	TD	Rec	Yds	Avg	Lg	TD
None													
Totals		0-0	0/0	0	0	-	-	0	0	0	-	-	0
Hassan Ha	skins				R	ushing				R	eceiving		
Date	Орр	W-L	G/S	Att	Yds	Avg	Lg	TD	Rec	Yds	Avg	Lg	TD
None													
Totals		0-0	0/0	0	0	-	-	0	0	0	-	-	0
Derrick He	enry				R	ushing				R	eceiving		
Date	Орр	W-L	G/S	Att	Yds	Avg	Lg	TD	Rec	Yds	Avg	Lg	TD
11/27/16	@Chi	W		8	60	7.5	17	1	0	0	-	-	0
11/8/20	Chi	W	RB	21	68	3.2	26	0	0	0	-	-	0
Totals		2-0	2/1	29	128	4.4	26	1	0	0	-	-	0
Tyjae Spea	ars			R	ushing				R	eceiving	I		
Date	Орр	W-L	G/S	Att	Yds	Avg	Lg	TD	Rec	Yds	Avg	Lg	TD
None													
Totals		0-0	0/0	0	0	-	-	0	0	0	-	-	0
Jonathan 1	Ward				R	ushing				R	eceiving		
Date	Орр	W-L	G/S	Att	Yds	Avg	Lg	TD	Rec	Yds	Avg	Lg	TD
None	·		·	·	·			·		·			
Totals		0-0	0/0	0	0	-	-	0	0	0	-	-	0

#### **WIDE RECEIVERS**

G/S	Rec	Treylon Burks Date Opp W-L G/S Rec Yds Avg Lg TD													
	1100	Yds	Avg	Lg	TD										
0/0	0	0	-	-	0										
G/S	Rec	Yds	Avg	Lg	TD										
0/0	0	0	-	-	0										
G/S	Rec	Yds	Avg	Lg	TD										
0/0	0	0	-	-	0										
	G/S 0/0 G/S	G/S Rec 0/0 0 G/S Rec	G/S Rec Yds  0/0 0 0  G/S Rec Yds	G/S Rec Yds Avg  0/0 0 0 -  G/S Rec Yds Avg	G/S Rec Yds Avg Lg  0/0 0 0  G/S Rec Yds Avg Lg										

Gavin Hol	mes							
Date	Орр	W-L	G/S	Rec	Yds	Avg	Lg	TD
None								
Totals		0-0	0/0	0	0	-	-	0
DeAndre I	Hopkins							
Date	Орр	W-L	G/S	Rec	Yds	Avg	Lg	TD
9/11/16	Chi	W	WR	5	54	10.8	23t	1
12/5/21	@ Chi	W	WR	2	32	16.0	20t	1
Totals		2-0	2/2	7	86	12.3	23t	2
Kearis Jac	ckson							
Date	Орр	W-L	G/S	Rec	Yds	Avg	Lg	TD
None								
Totals		0-0	0/0	0	0	-	-	0

TennesseeTitans.com/Media

Kevin Rader Date

11/8/21

Totals

Opp

Chi

W-L

W

1-0

G/S

1/0

Rec

1

Yds

1

1

Avg

1.0

1.0

		040	EED	041	45 D)	<b>.</b>	45.0	- A - T - O	VO TU		O TIT	- 0 0 10		ENO	_		
		CAR	EEK	GAN	IF-RA	-GAI	ME S	IAIS	VS. TH	F RFAK	S: III	ANS	OFF	ENSI			
Mason Kin	sey								Kyle Phili	ps							
Date	Орр	W-L	G/S	Rec	Yds	Avg	Lg	TD	Date	Орр	W-L	G/S	Rec	Yds	Avg	Lg	TD
None									None								
Totals		0-0	0/0	0	0	-	-	0	Totals		0-0	0/0	0	0	-	-	0
Racey McN	Vlath								Reggie R	oberson Jr.							
Date	Орр	W-L	G/S	Rec	Yds	Avg	Lg	TD	Date	Орр	W-L	G/S	Rec	Yds	Avg	Lg	TD
None									None								
Totals		0-0	0/0	0	0	-	-	0	Totals		0-0	0/0	0	0	-	-	0
Chris Moo	re								Nick Wes	tbrook-lkhir	ne						
Date	Орр	W-L	G/S	Rec	Yds	Avg	Lg	TD	Date	Орр	W-L	G/S	Rec	Yds	Avg	Lg	TD
10/15/17	Chi	L		3	44	14.7	17	0	11/8/20	Chi	W		0	0	-	-	0
9/25/22	@ Chi	L		3	63	21.0	52	0	Totals		1-0	1/0	0	0	-	-	0
Totals		0-2	2/0	6	107	17.8	52	0									
								TIGH1	ENDS								
Alizé Mack	(								Justin Rig	aq							
Date	Opp	W-L	G/S	Rec	Yds	Avq	Lq	TD	Date	Opp	W-L	G/S	Rec	Yds	Avg	Lq	TD
None									None	•							
Totals		0-0	0/0	0	0	-	-	0	Totals		0-0	0/0	0	0	-	-	0
Thomas O	dukova								Trevon W	esco							
Date	Орр	W-L	G/S	Rec	Yds	Avq	Lg	TD	Date	Орр	W-L	G/S	Rec	Yds	Avq	La	TD
None									None								
Totals		0-0	0/0	0	0	-	-	0	Totals		0-0	0/0	0	0	-	-	0
Chig Okon	huo								Josh Why	do							
Date	Орр	W-L	G/S	Rec	Yds	Avg	Lg	TD	Date	ле Орр	W-L	G/S	Rec	Yds	Avg	Lq	TD
None	Орр	44-L	9/3	1/60	ius	Avy	Ly	טו	None	Орр	44-L	G/S	IVEC	ius	Avy	Ly	טו
Totals		0-0	0/0	0	0	_	_	0	Totals		0-0	0/0	0	0	_	_	0
iolais		0-0	0/0	U	J	-	-	U	iotais		0-0	0/0	U	J	_	-	J

## CAREER GAME-BY-GAME STATS VS. THE BEARS: TITANS SPECIALISTS

TD

0

0

1

1

#### **RETURNERS**

Julius Ch	estnut												
Date	Орр	W-L	PR	FC	Yds	Avg	Lg	TD	KR	Yds	Avg	Lg	TD
None													
Totals		0-0	00	0	0	-	-	0	0	0	-	-	0
Hassan H	askins												
Date	Орр	W-L	PR	FC	Yds	Avg	Lg	TD	KR	Yds	Avg	Lg	TD
None													
Totals		0-0	00	0	0	-	-	0	0	0	-	-	0
Mason Ki	nsey												
Date	Орр	W-L	PR	FC	Yds	Avg	Lg	TD	KR	Yds	Avg	Lg	TD
None													
Totals		0-0	00	0	0	-	-	0	0	0	-	-	0
Kyle Phili	ps												
Date	Орр	W-L	PR	FC	Yds	Avg	Lg	TD	KR	Yds	Avg	Lg	TD
None													
Totals		0-0	00	0	0	-	-	0	0	0	-	-	0
Tyjae Spe	ars												
Date	Орр	W-L	PR	FC	Yds	Avg	Lg	TD	KR	Yds	Avg	Lg	TD
None													
Totals		0-0	00	0	0	-	-	0	0	0	-	-	0

## CAREER GAME-BY-GAME STATS VS. THE BEARS: TITANS SPECIALISTS

#### **KICKERS**

Caleb Shudak															
Date	Орр	W-L	FGM	FGA	Pct	XPM	XPA	1-19	20-29	30-39	40-49	50+	Lg	KO	TB
None															
Totals		0-0	0	0	0.0	0	0	0-0	0-0	0-0	0-0	0-0	0	0	0
Trey Wolff															
Date	Орр	W-L	FGM	FGA	Pct	XPM	XPA	1-19	20-29	30-39	40-49	50+	Lg	KO	TB
None															
Totals		0-0	0	0	0.0	0	0	0-0	0-0	0-0	0-0	0-0	0	0	0
None	<u>орр</u>														

#### **PUNTERS**

Ryan Sto	Ryan Stonehouse														
Date	Орр	W-L	Num	Blk	Yds	Avg	Lg	TB	In20 Ne	etAvg					
None															
Totalo		0.0	•	•	•	^	•	•	^	•					

Denico Aut	try (DL)							
Date	Орр	W-L	G/S	Tackle	Sack	Int	FF	FR
10/4/15	@Chi	L		1	0.0	0	0	0
10/4/20	@Chi	W	DE	0	0	0	0	0
Totals		1-1	2/1	1	0.0	0	0	0
Azeez AI-S	haair (LB)							
Date	Орр	W-L	G/S	Tackle	Sack	Int	FF	FR
9/11/22	@Chi	L		5	0.0	0	0	0
Totals		0-1	1/0	5	0.0	0	0	0
Tre Avery (	CB)							
Date	Орр	W-L	G/S	Tackle	Sack	Int	FF	FR
None								
Totals		0-0	0/0	0	0.0	0	0	0
Mike Brow	. ,							
Date	Орр	W-L	G/S	Tackle	Sack	Int	FF	FR
None								
Totals		0-0	0/0	0	0.0	0	0	0
Shakel Bro								
Date	Орр	W-L	G/S	Tackle	Sack	Int	FF	FR
None			- 1-	_		_	_	_
Totals		0-0	0/0	0	0.0	0	0	0
Karala Bara	-1 (0)							
Kevin Byar	. ,	14/ 1	0.10	T1-1-	01-	l-1		
Date	Opp	W-L W	<u>G/S</u> S	Tackle 4	<b>Sack</b> 0.0	<u>Int</u> 0	<b>FF</b> 0	<u>FR</u>
11/27/16	@Chi Chi	W	S	7			-	0
11/8/20	Chi			•	0.0	0	0	0
Totals		2-0	2/2	11	0.0	0	0	0
Chanca Ca	mpbell (LB	2)						
Date	Opp	W-L	G/S	Tackle	Sack	Int	FF	FR
None	Орр	**-L	0,0	Tackie	Odek			
Totals		0-0	0/0	0	0.0	0	0	0
iotais		0-0	0/0	Ū	0.0	Ū	Ū	U
Shyheim C	arter (DB)							
Date	Орр	W-L	G/S	Tackle	Sack	Int	FF	FR
None								
Totals		0-0	0/0	0	0.0	0	0	0
Alonzo Dav	vis (DB)							
Date	Орр	W-L	G/S	Tackle	Sack	Int	FF	FR
None								
Totals		0-0	0/0	0	0.0	0	0	0

Caleb Farle								
Date	Орр	W-L	G/S	Tackle	Sack	Int	FF	FR
None								
Totals		0-0	0/0	0	0.0	0	0	0
Kristian Ful	` '							
Date	Орр	W-L	G/S	Tackle	Sack	Int	FF	FR
None								
Totals		0-0	0/0	0	0.0	0	0	0
Eric Garror	. ,							
Date	Орр	W-L	G/S	Tackle	Sack	Int	FF	<u>FR</u>
None				_		_	_	
Totals		0-0	0/0	0	0.0	0	0	0
In all Oile has	(I D)							
Jack Gibber	` '	147.1	0/0	T14-	01-	11		
Date	Орр	W-L	G/S	Tackle	Sack	Int	FF	FR
None			0/0	•		•	•	•
Totals		0-0	0/0	0	0.0	0	0	0
Luke Gifford	4 (I D)							
	о (LB) Орр	W-L	G/S	Tackle	Sack	Int	FF	FR
<b>Date</b> 12/5/19	<u>Орр</u> @Chi		6/3	0	0.0	0	0	<u> </u>
10/30/22	Chi	W		1	0.0	0	0	0
Totals	CIII	1-1	2/0	1	0.0	0	0	0
iotais		1-1	2/0	'	0.0	U	U	U
Armani Hoo	ker (S)							
Date	Opp	W-L	G/S	Tackle	Sack	Int	FF	FR
11/8/20	Chi	W	0,0	7	0.0	0	0	0
Totals	0	1-0	1/0	7	0.0	0	0	0
		. •		•	0.0	•		·
Chris Jacks	on (DB)							
Date	Opp	W-L	G/S	Tackle	Sack	Int	FF	FR
11/8/20	Chi	W		0	0.0	0	0	0
Totals		1-0	1/0	0	0.0	0	0	0
Matthew Ja	ckson (S)							
Date	Орр	W-L	G/S	Tackle	Sack	Int	FF	FR
None								
Totals		0-0	0/0	0	0.0	0	0	0

TennesseeTitans.com/Media

		CAR	FFR	GAMI	F-RY	-GAN	ΛΕ S	ΤΔΤ
		OAK	LLIN	OAM	וטו	OAI	IL U	ואוכ
Jaleel John	, ,							
Date	Opp	W-L	G/S	Tackle	Sack	Int	FF^	<u>FR</u>
10/9/17	@Chi	W		0	0.0	0	0	0
12/31/17	Chi	W		0	0.0	0	0	0
11/18/18	@Chi	L		1	0.0	0	1	0
12/30/18	Chi	L		0	0.0	0	0	0
9/29/19	@Chi	L	БТ	1	0.0	0	0	0
12/29/19	Chi	L	DT	4	0.0	0	0	0
11/16/20	@Chi	W	DT	0	0.0	0	0	0
12/20/20	Chi	L	DT	4	0.0	0	0	0
Totals		3-5	8/3	10	0.0	0	1	0
Steven Jon	es Jr. (CB	3)						
Date	Орр	W-L	G/S	Tackle	Sack	Int	FF	FR
None			0/0	•		•	•	•
Totals		0-0	0/0	0	0.0	0	0	0
Naquan Jor	nes (DT)							
Date	Орр	W-L	G/S	Tackle	Sack	Int	FF	FR
None		0.0	0/0	0	0.0	0	•	•
Totals		0-0	0/0	0	0.0	0	0	0
Tyreque Jo	nes (S)							
Date	Орр	W-L	G/S	Tackle	Sack	Int	FF	FR
None								
Totals		0-0	0/0	0	0.0	0	0	0
A math a mar 1/2	andall (CE							
Anthony Ke	Opp	W-L	G/S	Tackle	Sack	Int	FF	FR
None	Орр	VV-L	0/3	Iackie	Sack	IIIL	FF	FK
Totals		0-0	0/0	0	0.0	0	0	0
Totals		0-0	0/0	Ū	0.0	Ū	Ū	Ū
Arden Key	(OLB)							
Date	Орр	W-L	G/S	Tackle	Sack	Int	FF	FR
10/6/19	Chi	W		0	0.0	0	0	0
10/31/21	@Chi	W		0	0.0	0	0	0
Totals		2-0	2/0	0	0.0	0	0	0
Harold Lan		-	- 10					
Date	Орр	W-L	G/S	Tackle	Sack	Int	FF	<u>FR</u>
11/8/20	Chi	W	LB	4	1.0	0	0	0
Totals		1-0	1/1	4	1.0	0	0	0
Armani Mar	sh (DR)							
Date	Opp	W-L	G/S	Tackle	Sack	Int	FF	FR
None	Орр		0,0	Taoric	Ouck			
Totals		0-0	0/0	0	0.0	0	0	0
rotalo			0,0	·	0.0	•	·	·
Zach McClo	oud (OLB)	)						
Date	Орр	W-L	G/S	Tackle	Sack	Int	FF	FR
None			- /-	_		_		
Totals		0-0	0/0	0	0.0	0	0	0
Roger McC	reary (CB	)						
Date	Opp	-	G/S	Tackle	Sack	Int	FF	FR
None								
Totals		0-0	0/0	0	0.0	0	0	0
TK McLend	on Jr. (D	E)						
Date	Орр	W-L	G/S	Tackle	Sack	Int	FF	FR
None								
Totals		0-0	0/0	0	0.0	0	0	0
Elijah Mold			0.10					
Date	Орр	W-L	G/S	Tackle	Sack	Int	FF	<u>FR</u>
None			0.10	•	•	^	_	_
Totals		0-0	0/0	0	0.0	0	0	0

/S. THE	BEAR	S: TIT	'ANS	DEFE	NSE			
A.J. Moore		J	<i>,</i>					
Date	Opp	W-L	G/S	Tackle	Sack	Int	FF	
12/13/20	@Chi	L		0	0.0	0	0	
Totals	@OIII	0-1	1/0	0	0.0	0	0	
Caleb Murp	hy (OLB)							
Date	Орр	W-L	G/S	Tackle	Sack	Int	FF	
None Totals		0-0	0/0	0	0.0	0	0	
Totals		0-0	0/0	U	0.0	U	U	
Sean Murp Date	hy-Bunting Opp	g (CB) W-L	G/S	Tackle	Sack	Int	FF	
10/8/20	@Chi	L	CB	6	0.0	0	0	
Totals	@OIII	0-1	1/1	6	0.0	0	0	
Ben Niema	nn (I R)							
Date	Opp	W-L	G/S	Tackle	Sack	Int	FF	
12/22/19	@Chi	W	0,0	3	0.0	0	0	
Totals	@OIII	0-1	1/0	3	0.0	0	0	
Sam Okuay	inonu (Ol	D)						
Date Date	•	.B) W-L	G/S	Tackle	Sack	Int	FF	
None								
Totals		0-0	0/0	0	0.0	0	0	
Jayden Pe								
	Орр	W-L	G/S	Tackle	Sack	Int	FF	
None		0-0	0/0	0	0.0	0	0	
Totals		0-0	0/0	U	0.0	U	U	
Otis Reese		,	0.10	<b>.</b>	٠.			
Date None	Орр	W-L	G/S	Tackle	Sack	Int	FF	
Totals		0-0	0/0	0	0.0	0	0	
Mante: D!	(I D)							
Monty Rice Date		W-L	G/S	Tackle	Sack	Int	FF	
None	- 1-1-			,,,,,,,				
Totals		0-0	0/0	0	0.0	0	0	
Thomas Ru	ısh (OLB)							
Date	Орр	W-L	G/S	Tackle	Sack	Int	FF	
None Totals		0-0	0/0	0	0.0	0	0	
101013		U-U	0/0	U	0.0	U	U	
Tyler Shelv		10.	0.10	Tecleli	01-	le- 4		
Date None	Орр	W-L	G/S	Tackle	ъаск	Int	FF	
Totals		0-0	0/0	0	0.0	0	0	
Jeffery Sim	ımons (DT	)						
Date	Opp	, W-L	G/S	Tackle	Sack	Int	FF	
11/8/20	Chi	W	DT	3	0.0	0	1	
Totals		1-0	1/1	3	0.0	0	1	
Teair Tart (	DT)							
Date	Орр	W-L	G/S	Tackle	Sack	Int	FF	
11/8/20	Chi	W		0	0.0	0	0	
Totals		1-0	1/0	0	0.0	0	0	
Josh Thom	ıpson (DB)							
Date	Opp	W-L	G/S	Tackle	Sack	Int	FF	
None								
Totals		0-0	0/0	0	0.0	0	0	
Rashad We	eaver (OLB	)						
Date	Орр	W-L	G/S	Tackle	Sack	Int	FF	
None Totals		0-0	0/0	0	0.0	0	0	
างเลเร		0-0	U/U	U	0.0	U	U	

#### TennesseeTitans.com/Media

#### **REGULAR TITANS LINEUP**

#### OFFENSIVE STARTERS

WR 16-<u>Treylon Burks</u> (6-2, 225, 2nd Year/2nd with Titans, Arkansas) - The 18th overall pick in 2022 tied for third on the team in receiving yards (444) and tied for third in receptions (33) as a rookie. In three years at Arkansas (2019-21), he became the sixth all-time leading receiver in school history (146 receptions for 2,399 yards) and tied for the fifth-most touchdown catches in school annals (18).

	G	GS	Rec	Yds	Avg	Lg	TD
2022/Career	11	6	33	444	13.5	51	1

TE 88-Trevon Wesco (6-3, 267, 5th year/1st with Titans, West Virginia) - A fourth-round pick in 2019, Wesco began his career with three years at the New York Jets (2019-21) and one season with the Bears (2022) before joining the Titans as an unrestricted free agent in 2023.

	G	GS	Rec	Yds	Avg	Lg	TD
2022 (Chi)	14	1	2	26	13.0	23	0
Career	54	13	8	113	14.1	32	0

T1-Andre Dillard (6-5, 315, 5th Year/1st with Titans, Washington State) -The 22nd overall pick in 2019 spent four years in Philadelphia before signing with the Titans in 2023. He appeared in 43 games with nine starts for the Eagles.

2022 G/GS (Phi): 12/0, Career G/GS: 43/9

- LG 77-Peter Skoronski (6-4, 313, Rookie, Northwestern) The 11th overall pick did not miss a game or a start in his three seasons at Northwestern, appearing in 33 contests at left tackle. In his third year, he became the first unanimous first-team All-American in Northwestern history.
- C 55-<u>Aaron Brewer</u> (6-1, 295, 4th Year/4th with Titans, Texas State) The former undrafted free agent emerged as a full-time starter in 2022 at left guard before shifting to center for 2023. He started 23 games from 2020-22. 2022 G/GS: 17/17, Career G/GS: 41/23
- RG 60-<u>Daniel Brunskill</u> (6-5, 300, 5th Year/1st with Titans, San Diego St.) After entering the NFL as a rookie free agent in 2017, he spent two years with Atlanta before joining the 49ers in 2019. He started 42 total games at four different positions before arriving in Tennessee.
  2022 G/GS (SF): 14/2, Career G/GS: 61/42
- RT 66-<u>Chris Hubbard</u> (6-4, 295, 10th Year/1st with Titans, Alabama-Birmingham) - Before signing with the Titans at the start of training camp in 2023, he was with the Steelers from 2013-17 and with the Browns from 2018-22. He totaled 85 career games with 49 starts in that time period. 2022 G/GS (Cle): 4/1, Career G/GS: 85/49
- TE 85-Chig Okonkwo (6-3, 238, 2nd Year/2nd with Titans, Maryland) The 2022 fourth-rounder set the franchise rookie tight end record with 450 receiving yards and tied for the third-best reception total (32) among Titans/ Oilers rookie tight ends. At Maryland (2018-21), he had 77 catches for 717 yards and eight touchdowns.

 G
 GS
 Rec
 Yds
 Avg
 Lg
 TE

 2022/Career
 17
 8
 32
 450
 14.1
 48
 3

WR 10-DeAndre Hopkins (6-1, 212, 11th Year/1st with Titans, Clemson) - A first-round pick in 2013, the five-time Pro Bowler played in Houston from 2013-19 and in Arizona from 2020-22. During his first 10 seasons, he led the NFL in receptions (853) and was second in receiving yards (11,298).

	G	GS	Rec	Yds	Avg	Lg	טו
2022 (Ari)	9	9	64	717	11.2	33t	3
Career	145	145	853 1	1,298	13.2	76t	71

QB 17-Ryan Tannehill (6-4, 217, 12th Year/5th with Titans, Texas A&M) - Acquired via trade from Miami in 2019, he led the Titans to three consecutive playoff appearances and two division titles in his first three seasons. From the time he took over as the Titans' starter in 2019 through 2022, his 100.7 passer rating ranked fourth in the NFL.

	G	GS	Att	Cmp	Pct	Yds	TD	Int	Lg	Sk	Rate
2022	12	12	325	212	65.2	2,536	13	6	69	33	94.6
Career	145	143	4,534	2,914	64.3	33,265	212	108	91t	383	91.9

RB 22-Derrick Henry (6-3, 247, 8th Year/8th with Titans, Alabama) - The former Heisman winner, 2016 second-round pick and two-time NFL rushing champion (2019-20) finished second in the NFL in rushing in 2022 (1,538 yards). No NFL player had more rushing yards (8,335) or rushing touchdowns (78) from 2016 to 2022.

	G	GS	Att	Yds	Avg	Lg	TD	Rec	Yds	Avg	Lg	TD
2022	16	16	349	1,538	4.4	56	13	33	398	12.1	69	0
Career	102	71	1,750	8,335	4.8	99t	78	127	1244	9.8	75t	3

#### **OFFENSIVE RESERVES**

B 25-<u>Hassan Haskins</u> (6-2, 228, 2nd Year/2nd with Titans, Michigan) - The 2022 fourth-rounder appeared in 15 games with one start as a rookie. At Michigan, he totaled 452 career carries for 2,324 yards and 30 scores and was named first-team All-Big Ten in 2021 after rushing for 1,327 yards and a school-record 20 touchdowns.

G	GS	Att	Yds	Avg	Lg	TD	Rec	Yds	Avg	Lg	TD
'22/Career 15	1	25	93	3.7	12	0	11	57	5.2	10	0

- C/G 62-Corey Levin (6-4, 307, 5th Year/5th with Titans, Chattanooga) A sixth-round pick in 2017, Levin re-joined the Titans in 2021 after being claimed off waivers from the N.Y. Jets. He also spent time with the Broncos, Bears and Patriots. His 17 games played and three starts in 2022 were career highs. 2022 G/GS: 17/3, Career G/GS: 45/4
- QB 8-Will Levis (6-4, 229, Rookie, Kentucky) The second-rounder played two seasons at Kentucky after three years at Penn State. He was 17-7 as a starter at Kentucky, accounting for 5,233 passing yards and 54 total touchdowns with the Wildcats.
- WR 13-Racey McMath (6-3, 217, 3rd Year/3rd with Titans, Louisiana State) -The 2021 sixth-round pick appeared in nine games in 2021, contributing two receptions and three special teams tackles. In 2022, he played five games and posted two receptions for 40 yards and one special teams stop.

	G	GS	Rec	Yds	Avg	Lg	TD
2022	5	0	2	40	20.0	39	0
Career	14	0	4	48	12.0	39	0

WR 11-Chris Moore (6-1, 200, 8th Year/1st with Titans, Cincinnati) - A fourth-round pick in 2016, Moore spent five seasons with the Ravens before playing with the Texans from 2021-22. He had a career-best 48 receptions and 548 yards in 2022.

	G	GS	Rec	Yds	Avg	Lg	TD
2022 (Hou)	16	7	48	548	11.4	52	2
Career	89	13	116	1,286	11.1	67t	8

T 78-Nicholas Petit-Frere (6-5, 316, 2nd Year/2nd with Titans, Ohio State)
- The third-round draft pick started 16 games at right tackle as a rookie. He entered the NFL after 35 games and 20 starts at Ohio State, including 12 starts at left tackle as a junior in 2021. He is suspended for the first six games of 2023.

2022 & Career G/GS: 16/16

WR 18-Kyle Philips (5-11, 189, 2nd Year/2nd with Titans, UCLA) - The fifth-round receiver and returner was limited to four games as a rookie due to injuries. At UCLA, he started 23 of his 34 games, totaling 163 receptions for 1,821 yards and 17 touchdowns, and added 25 punt returns for 496 yards (19.8 avg.) and two scores.

( ),	G	GS	Rec	Yds	Avg	Lg	TD
2022/Career	4	0	8	78	9.8	21	0

- RB 32-Tyjae Spears (5-11, 195, Rookie, Tulane) The third-round pick appeared in 33 games with 20 starts at Tulane, totaling 2,910 yards and 31 touchdowns on 427 carries and adding 48 receptions for 564 yards and three scores. He ended his career as the school's all-time leader in yards per carry (6.8).
- WR 15-Nick Westbrook-Ikhine (6-2, 211, 4th Year/4th with Titans, Indiana) -The former undrafted free agent emerged as a regular on offense in 2021, and in 2022, he set a career high in games (17) and starts (13).

	G	GS	Rec	Yds	Avg	Lg	טו
2022	17	13	25	397	15.9	63t	3
Career	47	21	66	906	13.7	63t	7

QB 7-Malik Willis (6-1, 219, 2nd Year/2nd with Titans, Liberty) - The 2022 third-rounder appeared in eight games with three starts as a rookie. In college, he spent three years at Liberty after transferring from Auburn, and during two seasons as Liberty's starter (2020-21), he led the FBS with 74 total passing (47) and rushing (27) touchdowns.

	G	GS	Att	Cmp	Pct	Yds	TD	Int	Lg	Sk	Rate
'22/Career	8	3	61	31	50.8	276	0	3	48	10	42.8

#### **SPECIALISTS**

LS 46-Morgan Cox (6-4, 233, 14th Year/3rd with Titans, Tennessee) - Cox earned his fifth Pro Bowl berth in 2022. He was signed as an unrestricted free agent in 2021 after playing his first 11 seasons in Baltimore, where he was selected to four Pro Bowls.

2022 G/GS: 17/0, Career G/GS: 199/0

K 6-<u>Caleb Shudak</u> (5-7, 177, 2nd Year/2nd with Titans, Iowa) - After joining the Titans as an undrafted rookie, he appeared in one game in 2022. At Iowa, he connected on 24 of 29 field goals for a school-record 82.8 percentage.

	G	FGM	FGA	Pct	Lg	XPM	XPA	Pts
2022/Career	1	3	4	75.0	38	1	1	10

#### Tennessee ritans.com/wedia

#### **REGULAR TITANS LINEUP**

4-Ryan Stonehouse (5-10, 193, 2nd Year/2nd with Titans,	Colorado
State) - The undrafted rookie was named second-team All-Pro in	2022 after
setting the NFL record for gross punting average (53.1) as well as	the record
for rookie net punting average (44.0).	

 G
 Punt
 Blk
 Yds
 Avg
 Lg
 TB
 120
 NetAvg

 '22/Career
 17
 90
 0
 4,779
 53.1
 74
 9
 30
 44.0

K 40-<u>Trey Wolff</u> (6-4, 205, Rookie, Texas Tech) - The undrafted rookie appeared in 46 games over four seasons at Texas Tech (2019-22), going 42of-52 on field goal attempts and 107-of-110 on PATs.

#### **DEFENSIVE STARTERS**

DE	96-Denico Autry (6-5, 285, 10th Year/3rd with Titans, Mississippi State)
	- Originally a rookie free agent with the Raiders in 2014, he played for the
	Raiders (2014-17) and Colts (2018-20) before joining the Titans in 2021. His
	17 sacks from 2021-22 led the Titans, as did his eight sacks in 2022.

	GP	GS	Tackle	Sack	QBP	TFL	Int	PD	FF	FR
2022	12	8	27	8.0	45	8	0	4	2	0
Career	125	75	275	47.5	142	68	0	29	5	3

NT 93-Teair Tart (6-2, 304, 4th Year/4th with Titans, Florida International) -Originally an undrafted free agent in 2020, his production increased in each of his first three seasons, including career highs with 16 starts, 34 tackles and 1.5 sacks in 2022.

	GP	GS	Tackle	Sack	QBP	TFL	Int	PD	FF	FR
2022	16	16	34	1.5	22	5	1	6	0	1
Career	34	27	55	1.5	27	8	1	7	0	1

DT 98-Jeffery Simmons (6-4, 305, 5th Year/5th with Titans, Mississippi State) - The 19th overall draft pick in 2019 appeared in 56 games with 54 starts in his first four seasons. From 2020-22, he led the team with 19 sacks, including 7.5 sacks in 2022. He earned Pro Bowl berths in 2021 and 2022.

	GP	GS	Tackle	Sack	QBP	IFL	Int	עץ	FF	FR
2022	15	15	53	7.5	43	9	0	7	1	0
Career	56	54	196	21.0	135	26	0	19	2	3

OLB 49-Arden Key (6-5, 240, 6th Year/1st with Titans, Louisiana State) The former third-round pick signed in Tennessee in 2023 following stops in Oakland/Las Vegas (2018-20), San Francisco (2021) and Jacksonville (2022). He totaled 14 sacks in 71 career games before arriving in Tennessee.

	GP	GS	Tackle	Sack	QBP	TFL	Int	PD	FF	FR
2022 (Jax	<b>x)</b> 17	3	27	4.5	38	5	0	2	0	1
Career	71	13	98	14.0	118	18	0	5	0	1

LB 2-Azeez Al-Shaair (6-2, 228, 5th Year/1st with Titans, Florida Atlantic) -The former undrafted free agent signed with the Titans in 2023 after appearing in 56 games with 31 starts in four seasons with the 49ers (2019-22).

GP	GS	Tackle	Sack	QBP	TFL	Int	PD	FF	FR
<b>2022 (SF)</b> 12	9	44	0.0	3	1	0	0	0	1
Career 56	31	191	2.0	9	11	2	7	2	3

LB 50-<u>Jack Gibbens</u> (6-3, 242, 2nd Year/2nd with Titans, Minnesota) - The 2022 undrafted rookie appeared in four games with one start in 2022. In college, he posted 92 tackles in one season at Minnesota (2021) after playing four seasons at Abilene Christian (2017-20).

GP	GS	Tackle	Sack	QBP	TFL	Int	PD	FF	FR
'22/Career 4	1	23	0.0	0	0	1	1	0	0

OLB 58-Harold Landry III (6-2, 252, 6th Year/6th with Titans, Boston College)

- The 41st overall draft pick in 2018 totaled a team-high 31 sacks from 201821. He started every game for the third consecutive season in 2021 and led the defense with a career-high 12 sacks, earning his first Pro Bowl berth. He missed the entire 2022 campaign while on injured reserve.

	GP	GS	Tackle	Sack	QBP	TFL	Int	PD	FF	FR
2022	0	0	0	0.0	0	0	0	0	0	0
Career	64	52	271	31.0	127	30	2	8	3	2

CB 0-Sean Murphy-Bunting (6-0, 195, 5th Year/1st with Titans, Central Michigan) - The 2019 second-rounder spent his first four seasons in Tampa Bay before signing with the Titans in 2023. In 53 career games with the Bucs, he notched 36 starts and six interceptions.

	GP	GS	Tackle	Sack	QBP	TFL	Int	PD	FF	FR
2	<b>022 (TB)</b> 12	5	27	0.0	1	1	2	7	1	0
С	areer 53	36	178	1.0	7	6	6	21	4	1

CB 21-Roger McCreary (5-11, 190, 2nd Year/2nd with Titans, Auburn) - The 2022 second-rounder started all 17 games as a rookie and ranked third on the team with 85 tackles. He was a two-year starter at Auburn, where he compiled six interceptions and 35 passes defensed in 42 games (23 starts).

GP	GS	Tackle	Sack	QBP	TFL	Int	PD	FF	FR
'22/Career 17	17	85	0.0	1	2	1	8	0	0

S 31-Kevin Byard (5-11, 212, 8th Year/8th with Titans, Middle Tennessee State) - The 2016 third-round pick appeared in all 114 games with 105 starts during his first seven seasons. He ranked second in the NFL from 2017-22 with 27 total interceptions. In 2022, the two-time Pro Bowler led the defense in tackles (106) and interceptions (four) for the second consecutive season.

	GP	GS	таскіе	Sack	QBP	IFL	Int	PD	FF	<u>FR</u>
2022	17	17	106	0.0	2	0	4	6	0	0
Career	114	105	642	4.0	17	13	27	68	3	3

S 37-Amani Hooker (5-11, 210, 5th Year/5th with Titans, Iowa) - The 2019 fourth-round pick played in 53 games with 24 starts in his first four seasons. His six total interceptions from 2020-22 ranked second on the team. Injuries limited him to nine games in 2022.

	GP	GS	Tackle	Sack	QBP	TFL	Int	PD	FF	FR
2022	9	9	46	0.0	4	1	1	3	1	1
Career	53	24	165	0.0	4	3	6	15	2	1

CB 26-Kristian Fulton (5-11, 197, 4th Year/4th with Titans, Louisiana State)
- The 2020 second-rounder appeared in 30 games with 26 starts over his first three seasons, totaling four interceptions and 20 passes defensed. He produced 48 tackles and one interception in 2022.

	GP	GS	Tackle	Sack	QBP	TFL	Int	PD	FF	<u>FR</u>
2022	11	11	48	0.0	0	3	1	5	1	1
Career	30	26	104	1.0	1	4	4	20	1	1

#### **DEFENSIVE RESERVES**

CB 23-<u>Tre Avery</u> (5-11, 181, 2nd Year/2nd with Titans, Rutgers) - The undrafted rookie appeared in 14 games with three starts in 2022 and led the team with nine passes defensed. At Rutgers, he played 35 games with 22 starts and totaled four career interceptions.

GP	GS	Tackle	Sack	QBP	TFL	Int	PD	FF	<u>FR</u>
'22/Career 14	3	23	0.0	0	1	0	9	0	0

DL 94-Jaleel Johnson (6-3, 317, 7th Year/1st with Titans, lowa) - The former fourth-round pick signed with Tennessee in 2023 after totaling 6.5 sacks in 74 games with the Vikings (2017-20), Texans (2021-22) and Falcons (2022).

GP	GS	Tackle	Sack	QBP	TFL	Int	PD	FF	FR
2022 (Hou/Atl) 9	1	15	1.0	2	0	0	0	0	1
Career 74	21	125	6.5	15	11	0	0	1	2

DB 24-<u>Elijah Molden</u> (5-10, 192, 3rd Year/3rd with Titans, Washington) - The third-round draft pick (100th overall) appeared in 16 games as a rookie in 2021, including seven starts in sub-packages. He was limited to two games and one start in 2022 due to two separate stints on injured reserve.

	GP	GS	Tackle	Sack	QBP	TFL	Int	PD	FF	FR
2022	2	1	5	0.0	0	1	0	0	0	0
Career	18	8	65	0.0	6	4	1	4	1	1

92-<u>Jayden Peevy</u> (6-5, 308, 1st Year/1st with Titans, Texas A&M) - The undrafted rookie appeared in one game and spent 16 games on the practice squad in 2022. He totaled 7.5 sacks in 58 games (24 starts) at Texas A&M.

GP	GS	rackie	Sack	QBP	IFL	Int	עץ	FF	FK
<b>'22/Career</b> 1	0	0	0.0	0	0	0	0	0	0

LB 56-Monty Rice (6-0, 233, 2nd Year/2nd with Titans, Georgia) - The Huntsville, Ala., native was selected in the third round of the 2021 NFL Draft after four seasons at Georgia (2017-20). In 2022, he appeared in 13 games with six starts, and his 63 tackles ranked fourth on the team.

	GP	GS	Tackle	Sack	QBP	TFL	Int	PD	FF	FR
2022	13	6	63	0.0	3	4	0	1	0	0
Career	23	10	93	0.0	3	4	0	2	0	0

OLB 99-Rashad Weaver (6-4, 259, 3rd Year/3rd with Titans, Pittsburgh) - As a rookie in 2021, the fourth-round pick suffered a season-ending injury in the third game. He returned in 2022 to appear in 16 games with four starts, and his 5.5 sacks ranked fourth on the team.

	GP	GS	rackie	Sack	QDP	IFL	IIIt	PU	ГГ	<u> FR</u>
2022	16	4	27	5.5	39	7	0	6	2	1
Career	18	4	29	5.5	39	7	0	6	2	1

DB 35-Chris Jackson (5-10, 193, 4th Year/4th with Titans, Marshall) - As a seventh-round pick in 2020, he appeared in 11 games with three starts. In 2021, he logged 12 games and three starts.

	GP	GS	Tackle	Sack	QBP	TFL	Int	PD	FF	FR
2022	1	0	1	0.0	0	0	0	0	0	0
Career	24	6	55	0.0	2	2	Ω	5	Λ	Ο

S 20-A.J. Moore Jr. (5-11, 200, 6th Year/2nd with Titans, Mississippi) - Moore re-signed in 2023 after spending most of 2022 on injured reserve. He entered the NFL in 2018 as a rookie free agent with the Patriots and led the Texans with 34 special teams tackles from 2018-21.

	GP	GS	Tackle	Sack	QBP	TFL	Int	PD	FF	FR
2022	1	0	0	0.0	0	0	0	0	0	0
Career	56	5	35	1.0	2	2	0	1	2	1



#### **NEW FACES IN 2023**

The following lists include executives, coaches and players who joined the Titans after the 2022 season ended.

#### **General Manager and Assistant General Managers**

Ran Carthon General Manager

Chad Brinker Assistant General Manager, Strategy
Anthony Robinson Assistant General Manager, Personnel

#### **Coaching Staff**

Justin Hamilton
Chris Harris
Defensive Quality Control Assistant Coach
Defensive Passing Game Coordinator
Matt Jones
Anthony Levine
Offensive Line Assistant Coach
Special Teams Assistant Coach

Lo Locust Defensive Quality Control Assistant Coach
Charles London Offensive Passing Game Coordinator

Justin Outten Run Game Coordinator

Tom Quinn Special Teams Assistant Coach

Luke Stocker Offensive Assistant

#### Veteran Players with Two or More Years of Experience

Azeez Al-Shaair IΒ Daniel Brunskill OL Andre Dillard Т Luke Gifford LB DeAndre Hopkins WR Chris Hubbard OI Jaleel Johnson DT Arden Key **OLB** John Leglue OL Chris Moore WR Sean Murphy-Bunting CB Jimmy Murray C/G Justin Murray Ben Niemann ΙB Tyler Shelvin NT Trevon Wesco

#### **Draft Picks (Round)**

Peter Skoronski (1) OL
Will Levis (2) QB
Tyjae Spears (3) RB
Josh Whyle (5) TE
Jaelyn Duncan (6) OL
Colton Dowell (7) WR

#### Undrafted Rookies (R) and First-Year Free Agents (1)

Shakel Brown (R) Alonzo Davis (R) DB Eric Garror (R) DB Tre'Shaun Harrison (R) WR Gavin Holmes (R) WR Kearis Jackson (R) WR Matthew Jackson (R) S Tyreque Jones (R) S Steven Jones Jr. (R) CB Anthony Kendall (R) CB Alizé Mack (1) ΤE Armani Marsh (R) DB TK McLendon Jr. (R) DE Caleb Murphy (R) OLB John Ojukwu (R) OL Otis Reese IV (R) LB Justin Rigg (1) ΤE Thomas Rush (R) OLB Trey Wolff (R)

As of Aug. 7, 2023

#### **2023 SCHEDULE NOTES**

#### **SEASON NOTES**

- PLAYOFF OPPONENTS: The Titans have eight total games against seven playoff teams from last season. They play three division champions from 2022, including home games against Cincinnati (Oct. 1) and Jacksonville (Jan. 6 or 7) and visits to Tampa Bay (Nov. 12) and Jacksonville (Nov. 19). The four contests against 2022 wild card qualifiers include home dates with the Los Angeles Chargers (Sept. 17) and Seattle Seahawks (Dec. 24), a road game against Miami (Dec. 11), and a game in London against Baltimore (Oct. 15). The eight games against reigning playoff clubs are one more than the number the Titans had in 2022.
- ➤ NATIONAL TV APPEARANCES: The Titans are currently scheduled for three nationally-televised games. Their game in London against Baltimore (Oct. 15) will air on NFL Network. In primetime, they play at Pittsburgh on Thursday Night Football (Nov. 2 on Prime Video) and at Miami on Monday Night Football (Dec. 11 on ESPN).
- ➤ TV BREAKDOWN: Excluding their Week 18 matchup with the Jaguars, which has not yet been assigned a television broadcasting network, the Titans are currently scheduled for 10 contests on CBS, three games on FOX, and one game each on NFL Network, ESPN and Prime Video. Due to the NFL's flex scheduling, some contests could be moved to a different network from the one appearing on the initial schedule.
- TIME (ZONE) TRAVEL: Outside of their trip to London, the Titans stay in either the central time zone (13 games) or eastern time zone (six) for the duration of 2023, including the preseason. The farthest west they travel is Houston.
- HIGH NOON: During the regular season, 13 of the Titans' games are currently scheduled for Sundays at noon CT, with 11 total contests subject to flex scheduling.
- > THREE GAMES BASED UPON 2022 FINISH: Every NFL team has two intraconference games and one interconference matchup based on the previous year's standings. As a result of the Titans' second-place finish in 2022, they host the AFC West's second-place Chargers (Sept. 17) and the NFC West's second-place Seattle Seahawks (Dec. 24). They visit the AFC East's runner-up Dolphins (Dec. 11). Overall, the Titans' strength of schedule is .448 (127-157-4) based upon their opponents' combined 2022 record, which is the 28th most difficult in the NFL.
- FACING TOP OFFENSES AND DEFENSES: The Titans face four of the NFL's top 10 offenses from last season: Cincinnati (Oct. 1, eighth-overall offense), Jacksonville (Nov. 19 and Jan. 6-7, 10th), the Los Angeles Chargers (Sept. 17, ninth) and Miami (Dec. 11, sixth). They also contend with three of the top 10 defenses from 2022: Baltimore (Oct. 15, tied-ninth overall defense), New Orleans (Sept. 10, fifth) and Tampa Bay (Nov. 12, tied-ninth).
- VRABEL LOOKS FOR FIFTH WINNING SEASON: With a winning record in 2023, Mike Vrabel would join Bum Phillips and Jeff Fisher as the only head coaches in franchise history with at least five winning campaigns. Under Vrabel, the Titans finished with winning records each season from 2018 to 2021. Fisher holds the franchise record for head coaches with six winning seasons (1999-00, 2002-03, 2007-08), which broke the previous record of five seasons, established by Phillips (1975, 1977-80).
- VRABEL COULD PASS PHILLIPS: Entering 2023 with a record of 50-37 as head coach, including playoffs, Mike Vrabel needs 10 wins to pass Bum Phillips (59-38) for second place on the franchise's all-time wins list among head coaches. Jeff Fisher (147-126) holds the franchise record for wins.
- HEAD COACHING EXPERIENCE: The Titans will face three of the five NFL head coaches who were hired by their respective clubs in 2023: Indianapolis' Shane Steichen (Oct. 8 and Dec. 3), Carolina's Frank Reich (Nov. 26) and Houston's DeMeco Ryans (Dec. 17 and 31). Titans head coach Mike Vrabel, who joined the Titans in 2018, has the ninthlongest tenure among current head coaches.

#### **WEEK-BY-WEEK NOTES**

PRESEASON WEEKS 1-3: The Titans open the preseason at Chicago, facing the Bears in the preseason for the fourth time in the last six years. In the following week, the Titans travel to Minnesota, where they will make their second overall appearance at U.S. Bank Stadium, which opened in 2016. The only other occasion was a 31-30 win in the regular season in 2020, when no fans were present due to the COVID-19 pandemic. The Titans close out the preseason by hosting the New

#### 2023 SCHEDULE NOTES

Preseason Game 1: Titans at Bears



England Patriots. Titans head coach Mike Vrabel, who played for the Patriots from 2001 through 2008, was announced as a 2023 inductee into the Patriots Hall of Fame earlier this offseason.

- WEEK 1 at NEW ORLEANS: In the season opener, the Titans trek to the Caesars Superdome for the first time since 2015, facing a Saints team that ranked fifth in overall defense and second in passing defense in 2022 under head coach Dennis Allen. During the offseason, New Orleans signed veteran quarterback Derek Carr, who spent his first nine NFL campaigns with the Raiders. The visit to New Orleans will mark the second time that the Titans franchise has played New Orleans in Week 1. The first such occurrence was a 33-21 Saints victory on Sunday night, Sept. 5, 1993.
- WEEK 2 vs. LOS ANGELES CHARGERS: The last time the Titans hosted the Chargers in their home opener was Sept. 22, 2013, which resulted in a 20-17 Titans victory. It was the first of two consecutive Titans wins in the series at Nissan Stadium, which most recently included quarterback Ryan Tannehill's first start with the organization on Oct. 20, 2019. The Chargers, who defeated the Titans at SoFi Stadium in 2022, enter their fourth season with quarterback Justin Herbert, the sixth-overall pick in the 2020 NFL Draft. The contest will be the 200th combined Titans regular season and postseason game at Nissan Stadium.
- WEEK 3 at CLEVELAND: The Titans have won their last two games at Cleveland Browns Stadium (2017 and 2019), but the Browns, under head coach Kevin Stefanski, won the most recent clash at Nissan Stadium in 2020. Browns quarterback Deshaun Watson has several connections with the Titans from their shared time at the Houston Texans, including head coach Mike Vrabel and offensive coordinator Tim Kelly.
- WEEK 4 vs. CINCINNATI: The Titans look to snap a three-game skid against the Bengals, who are led by fourth-year quarterback Joe Burrow. The Bengals took the AFC North title in each of the past two seasons and defeated the Titans at Nissan Stadium in the 2021 divisional playoffs. The Titans lead the all-time series 40-37-1, including the postseason.
- WEEKS 5 & 13 vs. INDIANAPOLIS: The Titans enter 2023 with a five-game winning streak over the Colts, who are led by first-year head coach Shane Steichen. Steichen served as the offensive coordinator of the Philadelphia Eagles the last two seasons, and in 2022 he helped the team reach Super Bowl LVII. First-year Titans general manager Ran Carthon spent the majority of his three NFL seasons as a player (2004-06) with the Colts.
- WEEK 6 vs. BALTIMORE (LONDON): The Titans and Ravens square off at London's Tottenham Hotspur Stadium, marking the Titans' second all-time international game in the regular season. Their first such trip occurred in 2018, Mike Vrabel's first year as head coach, when the Titans faced the Chargers at Wembley Stadium. The Titans and Ravens have developed a heated rivalry over the course of 26 all-time meetings since the series originated in 1996, highlighted by five postseason contests-most recently a 20-13 Ravens wild-card victory on Jan. 10, 2021. No team has faced the Titans/Oilers more than the Ravens in postseason history, despite the first such matchup not occurring until January 2001. Including all regular season and postseason games, the series is tied 13-13.

- WEEK 7 (BYE): The Titans follow their trip to London with a bye. Since Mike Vrabel became the team's head coach in 2018, the Titans are 5-0 in games immediately following their bye week.
- WEEK 8 vs. ATLANTA: Falcons head coach Arthur Smith faces the Titans for the first time since leaving the organization in 2021 to claim his current post. Smith was with the Titans from 2011 to 2020, including time as offensive coordinator in his final two campaigns with the club. The trip to Nissan Stadium by the Falcons will be their fourth in the regular season.
- WEEK 9 at PITTSBURGH (THURSDAY NIGHT): The Titans renew the series in the 81st meeting (including playoffs) with their former AFC Central rivals, who are in their 17th season with Mike Tomlin as head coach. In franchise history, the Titans/Oilers have played the Steelers more than any other opponent, including a 2-2 split in four previous Thursday night encounters. Titans head coach Mike Vrabel spent four seasons as a player in Pittsburgh after being selected by the Steelers in the third round of the 1997 NFL Draft.
- WEEK 10 at TAMPA BAY: The Titans carry a three-game winning streak over the Buccaneers into the meeting. With Todd Bowles in his second season as Tampa Bay's head coach, the team moves forward at guarterback in 2023 with veterans Baker Mayfield and Kyle Trask following the offseason retirement of Tom Brady.
- WEEKS 11 & 18 vs. JACKSONVILLE: The Titans look to regain the momentum in the series after they were swept by the Jaguars in 2022 for the first time since 2005. That ended the Titans' five-game winning streak in the rivalry. In Week 18 of last season, the Jaguars defeated the Titans in Jacksonville in a matchup that decided the AFC South champion. The Jaguars are in their second campaign with Doug Pederson as head coach and their third season since selecting quarterback Trevor Lawrence with the first pick in the 2021 NFL Draft.
- WEEK 12 vs. CAROLINA: The Titans will host the Panthers at Nissan Stadium for only the third time in the regular season (2007 and 2015). The Panthers are launching a new era in 2023 with head coach Frank Reich, who previously served as the head coach at the Indianapolis Colts from 2018 to 2022. Former Alabama quarterback and Heisman Trophy winner Bryce Young was selected by the Panthers with the first pick in the 2023 NFL Draft.
- WEEK 14 at MIAMI (MONDAY NIGHT): Titans quarterback Ryan Tannehill is scheduled to make his first appearance at Hard Rock Stadium since being traded from the Dolphins to the Titans in 2019. Over his seven seasons in Miami (2012-18), he started 88 games and threw for 20,434 yards and 123 touchdowns. The Titans defense faces a Dolphins offense directed by second-year head coach Mike McDaniel that ranked sixth overall and fourth in passing in 2022. The last time the Titans traveled to Miami was the 2018 season opener, Mike Vrabel's first game as a head coach. With a duration of 7 hours and 8 minutes due to two separate weather interruptions, the 27-20 Dolphins win became the longest game in NFL history. The Titans franchise is 25-19 all-time on Monday Night Football, including a 2-0 mark against the Dolphins. In 1978, the Oilers and the Dolphins were featured in a memorable Monday night clash, a 35-30 Oilers win that included 199 yards and four rushing touchdowns by Earl Campbell.
- WEEKS 15 & 17 vs. HOUSTON: The Titans and Texans play twice in a three-week span. They have split the season series in six of the last seven years. This year the Titans face new Texans head coach DeMeco Ryans, who was hired in 2023 after serving two seasons as defensive coordinator for the San Francisco 49ers. Titans running back Derrick Henry enters the season with five consecutive games against the Texans with at least 126 rushing yards and one touchdown. The Texans drafted former Ohio State quarterback C.J. Stroud with the second overall pick in the 2023 NFL Draft. Prior to training camp, the Titans added veteran wide receiver DeAndre Hopkins, a first-round pick in 2013 who spent his first seven NFL seasons with the Texans.
- WEEK 16 vs. SEATTLE: The Titans have won two consecutive games against the Seahawks and three of the last four meetings. Most recently. Derrick Henry rushed for 182 yards and three touchdowns in a 33-30 overtime victory at Seattle on Sept. 19, 2021. Pete Carroll's 14 seasons as head coach with the Seahawks gives him the fourth-longest tenure in the NFL behind only New England's Bill Belichick, Pittsburgh's Mike Tomlin and Baltimore's John Harbaugh.

#### TennesseeTitans.com/Media

#### WHAT TO LOOK FOR IN 2023

#### WHAT TO LOOK FOR - TEAM

- ➤ The franchise is in its 25th season since becoming the Titans in 1999.
- > The Titans can earn their fifth playoff berth in a seven-year span.
- ➤ The Titans can earn their third division title in a four-year span. The only other stretch in franchise annals with three division titles in a four-year span was when the Oilers won the AFL East in 1960, 1961 and 1962.
- Entering 2022 with a record of 110-83 in regular season games at Nissan Stadium, the Titans need four wins at home to exceed the 113 wins the franchise had in regular season contests at the Astrodome (113-103-2). With a record of 112-87 in the regular season and postseason combined at Nissan Stadium, the Titans are five total wins from exceeding the 116 total wins the Oilers had at the Astrodome (116-105-2). That would give the franchise more victories at Nissan Stadium than any other single
- ➤ The Titans are scheduled to play their 200th combined regular season and postseason game at Nissan Stadium when they face the L.A. Chargers there on Sept. 17. Their 200th regular season game at Nissan Stadium is slated for Dec. 24 against the Seattle Seahawks.

#### **HEAD COACH MIKE VRABEL**

- ▶ Mike Vrabel is 50-37 as head coach of the Titans, including the regular season and playoffs. With 10 more wins, he will pass Bum Phillips (59) for second place on the franchise's all-time list for wins by a head coach. He would trail only Jeff Fisher (147).
- Can join Jeff Fisher (six) and Jack Pardee (four) as the only head coaches to lead the franchise to at least four playoff appearances.

#### **S KEVIN BYARD**

- Needs one interception in 2023 (27 interceptions entering the season) to move into sole possession of fourth place on the all-time franchise interception list. He is tied with Tony Banfield, W.K. Hicks and Darryll Lewis.
- Needs three interceptions to tie Fred Glick (30) for third place all-time for the franchise.
- Needs four interceptions to tie Cris Dishman (31) and five interceptions to pass Dishman for second place all-time for the franchise. He would trail only Jim Norton (45).
- Can set a franchise record by leading the team in interceptions for a sixth time (2017-19, 2021-22). His five such seasons tied **Darryll Lewis'** franchise record (1994-98).
- Can become the first player to lead the team in tackles for four consecutive seasons since Keith Bulluck (2002-06).
- With a streak of 114 consecutive games played (regular season) entering 2023, Byard can pass Eddie George (128) for the 10th-longest consecutive games streak in franchise history by playing in the first 15 games of 2023.
- With a streak of 114 consecutive games played (regular season) to begin his career, Byard can pass Eddie George (128) for the sixth-longest such streak in franchise history by playing in the first 15 games of 2023. He would trail only Robert Brazile (147), Rob Bironas (144), Beau Brinkley (135), Elvin Bethea (135) and Gregg Bingham (134).

#### **RB DERRICK HENRY**

- Currently at 8,335 career rushing yards, he needs 240 rushing yards to eclipse Earl Campbell (8,574) for second place on the franchise's alltime career rushing list.
- Needs 1,675 rushing yards to surpass Eddie George (10,009) as the franchise's all-time rushing leader.
- Needs 1,665 rushing yards to reach 10,000 for his career. Thirty-one previous NFL players have reached the plateau.
- Needs 2,000 rushing yards to become the first player in NFL history to reach the mark in two different seasons.
- Needs 10 rushing touchdowns to become the third player in NFL history to reach the mark in six consecutive seasons, joining LaDainian Tomlinson (nine) and Adrian Peterson (seven).

- With six career 200-yard rushing games, he needs one more to surpass Adrian Peterson (six) and O.J. Simpson (six) for the most such games all-time.
- Needs 1,500 rushing yards to become the fifth player in NFL history to reach the mark in four career seasons, joining Barry Sanders (five), Eric Dickerson (four), Edgerrin James (four) and Walter Payton (four).
- Needs 1,500 rushing yards and 15 rushing touchdowns to become the first player in NFL history to reach both marks in three different seasons.

#### WR DeANDRE HOPKINS

- Enters 2023 with 853 career receptions for 11,298 yards. With 47 catches and 702 receiving yards, he can become the seventh player to reach 900 receptions and 12,000 receiving yards within his first 11 NFL seasons, joining Marvin Harrison, Jerry Rice, Brandon Marshall, Andre Johnson, Torry Holt and Larry Fitzgerald. Enters the 2023 season with a streak of 145 consecutive games with a reception—every game since he has played since he entered the NFL. It is the longest active streak in the NFL. With at least one catch in his next 14 appearances, he will surpass Marshall Faulk (158) to own the third-longest such streak to begin a career in the Super Bowl era (1966—present). He would trail only Marvin Harrison (190) and Keyshawn Johnson (167).
- Needs 47 receptions to reach 900 for his career (853 entering 2023). He would join 24 previous NFL players to accomplish the feat.

#### OLB HAROLD LANDRY III

Needs eight sacks (31.0 career sacks entering 2023) to surpass Kyle Vanden Bosch (38.5) for 11th place on the franchise's all-time career sack list. He also needs nine sacks to become the franchise's 11th player to reach 40 career sacks.

#### **DT JEFFERY SIMMONS**

Can become the team's only player since 2000 to record at least three sacks and five passes defensed in four consecutive seasons.

#### DT JEFFERY SIMMONS & DL DENICO AUTRY

Can join Jevon Kearse (1999-01) and Brian Orakpo (2015-17) as the franchise's only players since 1999 to produce three consecutive seasons with at least seven sacks.

#### P RYAN STONEHOUSE

Can become the first player in history to lead the NFL in punting average in each of his first two NFL seasons.

#### **QB RYAN TANNEHILL**

- Can produce his seventh career season with at least 3,000 passing yards and his third career season with at least 4,000 passing yards.
- Can join Warren Moon (six) and Steve McNair (four) as the only starting quarterbacks in franchise history to lead the club to the playoffs at least four times.
- Needs 3,500 passing yards to tie Warren Moon (1989–1991) for the most seasons in franchise history with at least 3,500 passing yards. Tannehill reached the mark in 2020 and 2021.
- Enters 2023 with 33,265 NFL passing yards and 212 touchdown passes. With 2,735 passing yards and 18 touchdown passes, he will join 27 previous players to reach 36,000 passing yards and 230 touchdown passes in an NFL career.
- With 12,831 passing yards with the Titans, he needs 377 yards to pass Marcus Mariota (13,207) for fifth place on the franchise's all-time passing list and needs 4,016 yards to pass Dan Pastorini (16,846) for fourth place.
- With 89 touchdown passes with the Titans, he needs eight touchdown passes to surpass Dan Pastorini's total (96) for fourth place all-time for the franchise. With 11 touchdown passes, he will become the fourth passer in team annals to reach 100 with the team, joining Warren Moon (196), George Blanda (165) and Steve McNair (156).



#### **GENERAL MANAGER RAN CARTHON**

Ran Carthon, Assistant GMs Brinker and Robinson open 2023 Training Camp

The OTP: Exlusive Interview with Ran Carthon

Video: Ran Carthon 1-on-1 with Mike Keith

Video: Ran Carthon Introduced as Titans GM



Ran Carthon was named the 14th general manager in franchise history on Jan. 18, 2023. He joined the Titans after spending six seasons with the San Francisco 49ers, including the last two as the team's director of player personnel.

"We are excited to add Ran to our organization as our new general manager," Titans controlling owner **Amy Adams Strunk** said upon announcing the hire. "He brings a variety of valuable experiences to our team – as a former player and a successful personnel executive for multiple teams. I was impressed with his natural leadership qualities and his ability to connect with people. With talent evaluation being critical to this role, the roster they have built in San Francisco stands out. He played an important role there constructing one of our league's best teams."

Carthon arrived bringing a range of experience from multiple teams to Tennessee. While in San Francisco, he was the 49ers director of pro personnel for four seasons (2017-20) and then promoted to director of player personnel in 2021, serving in that capacity until joining the Titans. In his role as director of player personnel, Carthon was responsible for evaluating the top college prospects and assisting in the construction of the pro free agent board and evaluations. He joined the 49ers when head coach **Kyle Shanahan** and general manager **John Lynch** took over in 2017 and played a part in the team's three playoff appearances, two division titles and an NFC championship in 2019. Additionally, the 49ers had nine players account for 13 total Pro Bowl selections from 2021 (seven selections) to 2022 (six selections)—evidence of the talented roster the personnel staff amassed.

In his first offseason with the Titans, Carthon re-worked the roster adding wide receiver **DeAndre Hopkins**, tackle **Andre Dillard**, outside linebacker **Arden Key**, linebacker **Azeez Al-Shaair**, cornerback **Sean Murphy-Bunting**, tight end **Trevon Wesco** and linebacker **Luke Gifford** in free agency. In his first draft, offensive lineman **Peter Skoronski** and quarterback **Will Levis** were selected in the first two rounds.

Before joining San Francisco, Carthon spent five seasons (2012-16) with the St. Louis/Los Angeles Rams as their director of pro personnel. He entered the NFL scouting world as a pro scout with the Atlanta Falcons for four years (2008-11).

As a player, Carthon spent three seasons in the NFL (2004-06) primarily with the Indianapolis Colts, after entering the league as an undrafted college free agent. At the University of Florida, he tallied 1,353 career rushing yards over four seasons and was part of the Gators 2000 SEC Championship team.

Carthon was raised in an NFL family with his dad, Maurice, having a distinguished playing and coaching career. His father played for the New York Giants and Indianapolis Colts, and he coached for New England, New York Jets, Detroit, Dallas, Cleveland, Arizona and Kansas City.

Following his playing career, Carthon received his bachelor's degree in sociology from the University of Florida in 2008. As a member of the Rams (2013) and 49ers (2018) he was selected to participate in the NFL Career Development Symposium at the Wharton School of Business. And in 2022, he took part in the inaugural NFL coach and front office accelerator program.

Born Arandic Kornell Carthon in February of 1981, in Osceola, Ark., he attended Key West High School in Key West, Florida.

#### RAN CARTHON'S BACKGROUND:

2023: Tennessee Titans - General Manager

2021-22: San Francisco 49ers - Director of Player Personnel
2017-20: San Francisco 49ers - Director of Pro Personnel
2012-16: St. Louis/Los Angeles Rams - Director of Pro Personnel

2008-11: Atlanta Falcons - Pro Scout 2004-06: Indianapolis Colts\* - Running Back 1999-03: University of Florida - Running Back

\* Also spent time with the Green Bay Packers, Seattle Seahawks and Detroit Lions

#### **TITANS PLAYER PERSONNEL STAFF**

Ran Carthon ..... General Manager

Chad Brinker ..... Assistant General Manager, Football

Strategy

Anthony Robinson.. Assistant General Manager, Personnel

Vin Marino ...... Vice President, Football Administration

Sarah Bailey..... Director, Football Research &

Development

Brian Gardner . . . . Director, Pro Scouting

Jon Salge ..... Director, College Scouting

Kevin Turks ..... Assistant Director, Pro Scouting

Bryce Wasserman . Manager, Football Strategy

Mike Boni ........ National Scout Dale Thompson.... National Scout

Brandon Taylor .... Pro Scout

Casey Callahan . . . Area Scout
Patrick Callaway . . Area Scout
TJ Earley . . . . . Area Scout

Matt Miller . . . . College Scout
Tom Roth . . . . . Area Scout

Wes Slay ..... Area Scout

Max Curtis ...... Coordinator, Player Personnel Rob Riederer ..... Coordinator, Pro Scouting Patrick Woo ...... Coordinator, College Scouting

Corey Cooper..... Assistant, Scouting Mical Johnson.... Assistant, Scouting Aaron Sanders.... Assistant, Scouting

Adam Bondi ...... Lead Developer, Football Technology
Matt Iammarino ... Assistant Developer, Analytical Football

Research

#### FRANCHISE GENERAL MANAGER HISTORY

**Ran Carthon** became the 14th general manager in franchise history when he was hired in 2023. In the "Titans era," which began in 1999, he is the team's fifth general manager.

Franchise general managers (records include postseason):

General Manager	Seasons	W	L	Т	Pct	
Ran Carthon	2023	0	0	0	-	
Jon Robinson	2016-2022	69	47	0	.595	
Ruston Webster	2012-2015	18	46	0	.281	
Mike Reinfeldt	2007-2011	46	36	0	.561	
Floyd Reese	1994-2006	111	106	0	.512	
Mike Holovak	1989-1993	52	34	0	.605	
Ladd Herzeg	1981-1988	44	80	0	.355	
O.A. "Bum" Phillips	1975-1980	59	38	0	.608	
Sid Gillman	1973-1974	8	20	0	.286	
John Breen	1971-1972	5	22	1	.196	
Don Klosterman	1966-1969	25	30	3	.457	
Carroll Martin	1964-1965	8	20	0	.286	
Pop Ivy	1963	6	8	0	.429	
Don Suman	1961-1962	22	7	1	.750	

Note: No general manager title was held in 1960 or 1970.

#### RECENT TITANS FREE AGENCY

#### 2023

**Free Agents Signed Former Team** LB Azeez Al-Shaair San Francisco **OL Daniel Brunskill** San Francisco OL Andre Dillard Philadelphia LB Luke Gifford Dallas WR DeAndre Hopkins Arizona DT Jaleel Johnson Atlanta Jacksonville **OLB Arden Key** WR Chris Moore Houston CB Sean Murphy-Bunting Tampa Bay LB Ben Niemann Arizona TE Trevon Wesco Chicago

Free Agents Lost New Team **OLB Tarell Basham** Cincinnati T Le'Raven Clark Pittsburgh LB Dylan Cole Chicago WR Chris Conley San Francisco T Dennis Daley Arizona G Nate Davis Chicago QB Joshua Dobbs Cleveland DE Mario Edwards Jr. Seattle TE Austin Hooper Las Vegas **New Orleans** DB Lonnie Johnson Jr. LB David Long Jr. Miami DT Kevin Strong Arizona DE DeMarcus Walker Chicago

#### 2022

Free Agents Signed Former Team **RB Trenton Cannon** San Francisco TE Austin Hooper Cleveland **OL Jamarco Jones** Seattle LB Justin Lawler L.A. Rams WR Josh Malone Green Bay DB A.J. Moore Houston **DL DeMarcus Walker** Houston

Free Agents Lost **New Team** WR Cameron Batson Atlanta FB Khari Blasingame Chicago LB Jayon Brown Las Vegas S Dane Cruikshank Chicago LB Rashaan Evans Atlanta TE Anthony Firkser Atlanta RB D'Onta Foreman Carolina WR Marcus Johnson San Francisco RB Jeremy McNichols Atlanta DT Kyle Peko Las Vegas OL David Quessenberry Buffalo

#### 2021

Free Agents Signed	Former Team
OLB Ola Adeniyi	Pittsburgh
DL Denico Autry	Indianapolis
LB B.J. Bello	L.A. Chargers
WR Fred Brown	Denver
DT Trevon Coley	N.Y. Jets
LS Morgan Cox	Baltimore
T Christian DiLauro	Pittsburgh
OLB Bud Dupree	Pittsburgh
S Matthias Farley	N.Y. Jets
DT Woodrow Hamilton IV	Carolina
DT Bruce Hector	Carolina
RB Brian Hill	Atlanta
CB Jackrabbit Jenkins	New Orleans
CB Kevin Johnson	Cleveland
DT Abry Jones	Jacksonville
CB Chris Jones	Minnesota
T Kendall Lamm	Cleveland
WR Kalija Lipscomb	Green Bay
CB Greg Mabin	Jacksonville

LB Justin March-Lillard
CB Kevin Peterson
WR Josh Reynolds
Dallas
Arizona
L.A. Rams

**Free Agents Lost New Team OLB Jadeveon Clowney** Cleveland WR Corey Davis N.Y. Jets DE Matt Dickerson Las Vegas Buffalo G/C Jamil Douglas DT DaQuan Jones Carolina DB Joshua Kalu N.Y. Giants **CB** Desmond King Houston CB Chris Milton N.Y. Giants TE MyCole Pruitt San Francisco WR Kalif Raymond Detroit TE Jonnu Smith New England CB Tye Smith Minnesota

#### 2020

**Free Agents Signed Former Team** OLB Vic Beasley Jr. Atlanta DB Ibraheim Campbell Green Bay DL Jack Crawford Atlanta LB Nick Dzubnar L.A. Chargers Houston CB Johnathan Joseph **RB** Senorise Perry Buffalo T Ty Sambrailo Atlanta

Free Agents Lost New Team T Jack Conklin Cleveland WR Darius Jennings L.A. Chargers DL Austin Johnson N.Y. Giants QB Marcus Mariota Las Vegas CB Logan Ryan **New York Giants** WR Tajaé Sharpe Minnesota CB LeShaun Sims Cincinnati

#### 2019

**Former Team Free Agents Signed** DL Frank Herron New England TE Ryan Hewitt Indianapolis WR Cody Hollister New England WR Adam Humphries Tampa Bay G Rodger Saffold L.A. Rams DL Brent Urban Baltimore **OLB Cameron Wake** Miami

Free Agents LostNew TeamTE Luke StockerAtlantaG Quinton SpainBuffalo

#### 2018

N.Y. Jets

New England

New England

**Free Agents Signed Former Team CB Malcolm Butler** New England WR Michael Campanaro Baltimore LB Will Compton Washington **QB** Blaine Gabbert Arizona **RB Dion Lewis** New England S Kendrick Lewis Baltimore DL Bennie Logan Kansas City G Kevin Pamphile Tampa Bay OL Xavier Su'a-Filo Houston S Kenny Vaccaro **New Orleans** WR Nick Williams Atlanta **Free Agents Lost New Team DB** Curtis Riley N.Y. Giants QB Brandon Weeden Houston

LB Avery Williamson

G/C Brian Schwenke

WR Eric Decker

#### **TITANS DRAFTS SINCE 2018**

	2023								
Rd.	Pick	Player	Pos.	College					
1	11	Peter Skoronski	OL	Northwestern					
2a	33	Will Levis	QB	Kentucky					
2b	41	(Traded to Arizona)							
3a	72	(Traded to Arizona)							
3b	81	Tyjae Spears	RB	Tulane					
4	110	(Traded to Atlanta)							
5	147	Josh Whyle	TE	Cincinnati					
6a	186	Jaelyn Duncan	OL	Maryland					
6b	189	(Traded to L.A. Rams)							
7	228	Colton Dowell	WR	Tennessee-Martin					

#### **Draft Notes**

General Manager: Ran Carthon

- 2a, 3b Picks acquired from Arizona for 2b, 3a and a third-round pick in 2024
- 4 Pick traded to Atlanta in 2021 (see 2022, 2b)
- 6a Pick acquired from Atlanta in 2021 (see 2022, 2b)
- 6b Pick traded to L.A. Rams in 2022 for WR Robert Woods

#### 2022

			_	<b>.</b>
Rd.	Pick	Player	Pos.	College
1a	18	Treylon Burks	WR	Arkansas
1b	26	(Traded to N.Y. Jets)		
2a	35	Roger McCreary	CB	Auburn
2b	58	(Traded to Atlanta)		
3a	69	Nicholas Petit-Frere	OL	Ohio State
3b	86	Malik Willis	QB	Liberty
3c	90	(Traded to Las Vegas)		
3d	101	(Traded to N.Y. Jets)		
4a	131	Hassan Haskins	RB	Michigan
4b	143	Chig Okonkwo	TE	Maryland
5a	163	Kyle Philips	WR	UCLA
5b	169	(Traded to Las Vegas)		
6a	204	Theo Jackson	S	Tennessee
6b	219	Chance Campbell	LB	Mississippi
7	247	(Traded to Miami)		

#### Draft Notes

General Manager: Jon Robinson

- 4b, 6b Awarded as a compensatory selections
- 1a, 3d Picks acquired from Philadelphia for WR A.J. Brown
- 2b Pick traded with a fourth-round pick in 2023 to Atlanta for WR Julio Jones and a sixth-round pick in 2023
- 2a, 3a, 5a Picks acquired from N.Y. Jets for 1b, 3d
- 3b Pick acquired from Las Vegas for 3c and 5b
- 7 Pick traded with T Isaiah Wilson to Miami in 2021 (see 2021 7a)

#### 2021

Rd.	Pick	Player	Pos.	College
1	22	Caleb Farley	CB	Virginia Tech
2	53	Dillon Radunz	OL	North Dakota State
3a	85	(Traded to Green Bay)		
3b	92	Monty Rice	LB	Georgia
3с	100	Elijah Molden	CB	Washington
4a	109	Dez Fitzpatrick	WR	Louisville
4b	126	(Traded to Carolina)		
4c	135	Rashad Weaver	OLB	Pittsburgh
5	166	(Traded to Carolina)		
6a	185	(Traded to L.A. Chargers)		
6b	205	Racey McMath	WR	Louisiana State
6c	215	Brady Breeze	S	Oregon
7a	232	(Traded to Carolina)		
7b	249	(Traded to L.A. Rams)		

#### **Draft Notes**

General Manager: Jon Robinson

- 3b, 4c Picks acquired from Green Bay for 3a
- 3c Awarded as a compensatory selection
- 4a Pick acquired from Carolina for 4b, 5 and 7a
- 6a Pick acquired from Jacksonville in 2020 for OLB Kamalei Correa and 7b; traded to L.A. Chargers in 2020 for CB Desmond King II

- 6c Pick acquired from Kansas City in 2020 (see 2020, 7b)
- 7a Pick originally from Atlanta acquired from Miami for T Isaiah Wilson and a seventh-round choice in 2022; traded to Carolina with 4b and 5 for 4a
- 7b Pick and OLB Kamalei Correa traded to Jacksonville in 2020 for 6a

#### 2020

Rd.	Pick	Player	Pos.	College
1	29	Isaiah Wilson	Т	Georgia
2	61	Kristian Fulton	CB	Louisiana State
3	93	Darrynton Evans	RB	Appalachian State
4	135	(Traded to Miami)		
5	174	Larrell Murchison	DL	North Carolina State
6	208	(Traded to Green Bay)		
7a	224	Cole McDonald	QB	Hawaii
7b	237	(Traded to Kansas City)		
7c	243	Chris Jackson	DB	Marshall

#### **Draft Notes**

General Manager: Jon Robinson

- 4 Pick traded to Miami in 2019 (see 2019, 6a)
- 6 Pick traded to Green Bay in 2019 for OLB Reggie Gilbert
- 7a Pick acquired in a 2019 trade with Cleveland for WR Taywan Taylor
- 7b Pick acquired in a trade with Denver for DT Jurrell Casey and then traded to Kansas City for a sixth-round choice in 2021

#### 2019

Rd.	Pick	Player	Pos.	College
1	19	Jeffery Simmons	DT	Mississippi State
2	51	A.J. Brown	WR	Mississippi
3	82	Nate Davis	OL	Charlotte
4a	116	Amani Hooker	DB	lowa
4b	121	(Traded to N.Y. Jets)		
5a	157	(Traded to N.Y. Jets)		
5b	168	D'Andre Walker	OLB	Georgia
6a	188	David Long	LB	West Virginia
6b	191	(Traded to Baltimore)		
7	233	(Traded to Miami)		

#### Draft Notes

General Manager: Jon Robinson

- 4a, 5b Picks acquired in a trade with N.Y. Jets for 4b and 5a
- 6a Pick and QB Ryan Tannehill acquired in a trade with Miami for a seventh-round pick (233 overall) and a fourth-round pick in 2020
- 6b Pick acquired in a trade with Baltimore for LB Kamalei Correa

#### 2018

Rd.	Pick	Player	Pos.	College
1a	22	Rashaan Evans	LB	Alabama
1b	25	(traded to Baltimore)		
2a	41	Harold Landry III	OLB	Boston College
2b	57	(traded to Oakland)		
3	89	(traded to Oakland)		
4	125	(traded to Baltimore)		
5a	152	Dane Cruikshank	DB	Arizona
5b	162	(traded to Baltimore)		
6a	199	Luke Falk	QB	Washington State
6b	215	(acquired from Baltimore	and trad	ed back to Baltimore)
7	243	(traded to Kansas City)		

#### **Draft Notes**

General Manager: Jon Robinson

- 1a, 6b Picks acquired in a trade with Baltimore for 1b and 4 (6b later traded back to Baltimore)
- 2a Pick acquired in a trade with Oakland for 2b and 3
- 5a Pick acquired in a trade with Baltimore for 5b and 6b (6b originally traded from Baltimore to Tennessee before being traded back to Baltimore)
- 7 Pick traded to Kansas City in 2017 for defensive lineman David King

#### TennesseeTitans.com/Media

## RECENT TITANS TRADE HISTORY

## **2023 TRADES**

Trade Date/Teams	Compensation		Overa	II Player Selected	Note		
1. April 28, 2023 (Draft Day Trade)							
Tennessee Receives:	Draft Choice:	Round 2, 2023	#33	QB Will Levis	Pick originally from Houston		
	Draft Choice:	Round 3, 2023	#81	RB Tyjae Spears	Pick originally from Detroit		
Arizona Receives:	Draft Choice:	Round 2, 2023	#41	OLB B.J. Ojulari			
	Draft Choice:	Round 3, 2023	#72	DB Garrett Williams			
	Draft Choice:	Round 3, 2024					

#### **2022 TRADES**

			<u> 2022</u>	IKADES	
Trade Date/Teams	Compensation		Overall	Player Selected	Note
1. March 23, 2022	-			•	
Tennessee Receives:	Player:	WR Robert Wood	-		
L.A. Rams Receive:	Draft Choice:	Round 6, 2023	#189	OLB Ochaun Mathis	
2. April 28, 2022 (Draft D	)av Trade)				
Tennessee Receives:	Draft Choice:	Round 1, 2022	#18	WR Treylon Burks	Pick originally from New Orleans
	Draft Choice:	Round 3, 2022	#101	(TE Jeremy Ruckert)	Pick originally a New Orleans compensatory
		,		, ,	selection; traded to NY Jets
Philadelphia Receives:	Player:	WR A.J. Brown			
3. April 28, 2022 (Draft D		D 10 0000	<b>!!0</b> =		
Tennessee Receives:	Draft Choice:	Round 2, 2022	#35	CB Roger McCreary	
	Draft Choice:	Round 3, 2022	#69	OL Nicholas Petit-Frere	B
NV L C D	Draft Choice:	Round 5, 2022	#163	WR Kyle Philips	Pick originally from Pittsburgh
N.Y. Jets Receive:	Draft Choice:	Round 1, 2022	#26	OLB Jermaine Johnson	B: 1 : :    11 O
	Draft Choice:	Round 3, 2022	#101	TE Jeremy Ruckert	Pick originally a New Orleans compensatory
					selection
4. April 29, 2022 (Draft D	Dav Trade)				
Tennessee Receives:	Draft Choice:	Round 3, 2022	#86	QB Malik Willis	
Las Vegas Receives:	Draft Choice:	Round 3, 2022	#90	G Dylan Parham	
•	Draft Choice:	Round 5, 2022	#169	(RB Ty Chandler)	Pick traded to Minnesota
5. Aug. 17, 2022					
Tennessee Receives:	Player:	S Tyree Gillespie			
Las Vegas Receives:	Draft Choice:	Round 7, 2024			Conditional draft choice
6. Aug. 24, 2022					
Tennessee Receives:	Player:	DB Ugo Amadi			
	Draft Choice:	Round 7, 2024			
Philadelphia Receives:	Draft Choice:	Round 6, 2024			
·					
7. Aug. 29, 2022					
Tennessee Receives:	Player:	OL Dennis Daley			
	Draft Choice:	Round 7, 2024			
Carolina Receives:	Draft Choice:	Round 5, 2024			

#### **2021 TRADES**

Trade Date/Teams	Compensation		Overal	I Player Selected	Note
1. March 17, 2021					
Tennessee Receives:	Draft Choice:	Round 7, 2021	#232	(DT Phil Hoskins)	Pick originally from Atlanta; traded to Carolina
Miami Receives:	Player:	T Isaiah Wilson			
	Draft Choice:	Round 7, 2022	#247	QB Skylar Thompson	
0 A!! 00 0004 /Dft D	and Then do				
2. April 30, 2021 (Draft D	ay irade)				
Tennessee Receives:	Draft Choice:	Round 3, 2021	#92	ILB Monty Rice	
	Draft Choice:	Round 4, 2021	#135	OLB Rashad Weaver	
Green Bay Receives:	Draft Choice:	Round 3, 2021	#85	WR Amari Rodgers	
3. May 1, 2021 (Draft Day	y Trade)				
Tennessee Receives:	Draft Choice:	Round 4, 2021	#109	WR Dez Fitzpatrick	Pick originally from Houston
Carolina Receives:	Draft Choice:	Round 4, 2021	#126	RB Chuba Hubbard	• •
	Draft Choice:	Round 5, 2021	#166	DB Keith Taylor	
	Draft Choice:	Round 7, 2021	#232	DT Phil Hoskins	Pick originally from Atlanta through Miami

4. August 28, 2018
Tennessee Receives:

Baltimore Receives:

Player:

Draft Choice:

Round 6, 2019

#191

Tennessee mans.com	II/IVIEUIA	ries	eason Ga	ille 1. Illalis al Deals	Fage 2
		RECENT :	TITAN	IS TRADE HISTOI	RY
4. June 6, 2021					
Tennessee Receives:	Player:	WR Julio Jones			
	Draft Choice:	Round 6, 2023	#186		
Atlanta Receives:	Draft Choice:	Round 2, 2022	#58	LB Troy Andersen	
	Draft Choice:	Round 4, 2023	#110		Conditional draft choice
			<u>2020</u>	TRADES	
Trade Date/Teams	Compensation		Overa	II Player Selected	Note
1. March 19, 2020	Duett Chaire	David 7, 2020	4007	(CD Thekening Kenne)	Diels eniminally from New Englands to dead to Konson Cit
Tennessee Receives: Denver Receives:	Draft Choice: Player:	Round 7, 2020 DT Jurrell Casey	#237	(CB Thakarius Keyes)	Pick originally from New England; traded to Kansas Cit
Deliver Neceives.	i layer.	Di Julieli Casey			
2. April 25, 2020 (Draft D	Dav Trade)				
Tennessee Receives:	Draft Choice:	Round 6, 2021	#215	S Brady Breeze	
Kansas City Receives:	Draft Choice:	Round 7, 2020	#237	CB Thakarius Keyes	Pick originally from New England through Denver
3. Oct. 14, 2020				(1. D. )   (1. )	D. I
Tennessee Receives:	Draft Choice:	Round 6, 2021	#185	(LB Nick Niemann)	Pick traded to L.A. Chargers
Jacksonville Receives:	Draft Choice:	Round 7, 2021	#249	(WR Ben Skowronek)	Pick traded to L.A. Rams
	Player:	OLB Kamalei Co	rrea		
4. Nov. 2, 2020					
Tennessee Receives:	Player:	CB Desmond Kir	na II		
L.A. Chargers Receive:	Draft Choice:	Round 6, 2021	#185	LB Nick Niemann	Pick originally from Jacksonville
A. Onargers receive.	Dian Onoice.	110d11d 0, 2021	#100	LD MICK MICHIGHN	Tick originally from backsorrville
			<u>2019</u>	TRADES	
Trade Date/Teams	Compensation		Overa	II Player Selected	Note
1. March 15, 2019					
Tennessee Receives:	Player:	QB Ryan Tanneh			
Alamat Danahara	Draft Choice:	Round 6, 2019	#188	LB David Long Jr.	
Miami Receives:	Draft Choice: Draft Choice:	Round 7, 2019 Round 4, 2020	#233 #135	RB Chandler Cox (G Kevin Dotson)	Pick traded to Pittsburgh
	Brait Onolog.	110d11d 4, 2020	<i>II</i> 100	(O NOVIII DOLOGII)	riok traded to rittobargii
2. April 27, 2019 (Draft D	Day Trade)				
Tennessee Receives:	Draft Choice:	Round 4, 2019	#116	DB Amani Hooker	Pick originally from Miami through New Orleans
	Draft Choice:	Round 5, 2019	#168	OLB D'Andre Walker	Pick originally from New Orleans
N.Y. Jets Receive:	Draft Choice:	Round 4, 2019	#121	TE Trevon Wesco	
	Draft Choice:	Round 5, 2019	#157	LB Blake Cashman	
2 August 20, 2040					
3. August 29, 2019 Fennessee Receives:	Player:	OLB Reggie Gilb	ort		
Green Bay Receives:	Draft Choice:	Round 6, 2020	#208	C Jake Hanson	
orden bay rederved.	Brait Onolog.	1100110 0, 2020	11200	O dako Haribori	
4. August 31, 2019					
Tennessee Receives:	Draft Choice:	Round 7, 2020	#224	QB Cole McDonald	
Cleveland Receives:	Player:	WR Taywan Tayl	or		
			<u> 2018</u>	TRADES	
Trade Date/Teams	Compensation		Overa	II Player Selected	Note
1. April 26, 2018 (Draft D	• '	Davin d 4 0040	<b>#</b> 00	I D Dachaan Evans	Diels existing the force Manager City the search Duffele
Tennessee Receives:	Draft Choice:	Round 1, 2018 Round 6, 2018	#22 #215	LB Rashaan Evans	Pick originally from Kansas City through Buffalo Pick traded back to Baltimore
Baltimore Receives:	Draft Choice: Draft Choice:	Round 6, 2018 Round 1, 2018	#215 #25	(C Bradley Bozeman) TE Hayden Hurst	FIGH HAUSE DACK TO DAINITIONS
Janumore Necelves.	Draft Choice:	Round 1, 2018	#25 #125	(DB Avonte Maddox)	Pick traded to Philadelphia
	Dian Onolog.	1 TOURING T, 2010	11 120	(20 / WOITE MAUGON)	. Total dada to 1 miladolphila
2. April 27, 2018 (Draft D	Day Trade)				
Tennessee Receives:	Draft Choice:	Round 2, 2018	#41	OLB Harold Landry III	
Dakland Receives:	Draft Choice:	Round 2, 2018	#57	DT P.J. Hall	
	Draft Choice:	Round 3, 2018	#89	(T Joseph Noteboom)	Pick traded to L.A. Rams
		•		. ,	
3. April 28, 2018 (Draft D					
Tennessee Receives:	Draft Choice:	Round 5, 2018	#152	DB Dane Cruikshank	
Baltimore Receives:	Draft Choice:	Round 5, 2018	#162	WR Jordan Lasley	
	Draft Choice:	Round 6, 2018	#215	C Bradley Bozeman	Pick originally from Baltimore

LB Kamalei Correa

(DB Marcus Epps)

Pick traded to Minnesota

#### **HEAD COACH MIKE VRABEL**

Preseason Game 1: Titans at Bears

Click For Complete Online Bio

The OTP: Exclusive Interview with Mike Vrabel

Video: Watch "The Mike Vrabel Show"

Video: Watch Mike Vrabel's latest press conference

<u>Video: Introducing Mike Vrabel's Second and Seven</u> Foundation

Mike Vrabel Named AP 2021 NFL Coach of the Year

Video: Igniting the Fire - Who is Mike Vrabel?

**Mike Vrabel** was named head coach of the Titans on Jan. 20, 2018, becoming the 19th head coach in franchise history.

Vrabel, who enters 2023 as the NFL's ninth-longest tenured head coach with his current team, is the organization's fourth head coach to serve for at least five complete seasons, joining **Wally Lemm** (1966–1970), **Bum Phillips** (1975–1980) and **Jeff Fisher** (1994–2010). Measured against each member of the group in years one through five of their respective terms, Vrabel's 50 wins from 2018 to 2022 set a new benchmark, and his .575 winning percentage (50-37) ranked second behind only Phillips, who was 48-32 (.600) in his initial five years with the Oilers.

Vrabel finished the 2022 campaign ranked third in Titans/Oilers history in total career wins among head coaches. His 50 wins trailed only franchise Ring of Honor members Fisher (147) and Phillips (59).

With three playoff appearances in his first five years (2019, 2020 and 2021), Vrabel is the sixth head coach in Oilers/Titans history to coach at least three playoff teams. The others are Fisher (six), **Jack Pardee** (four), Phillips (three), **Jerry Glanville** (three) and Lemm (three). The Titans won back-to-back AFC South titles in 2020 and 2021, marking the first time the organization accomplished the feat since the Oilers won the first three AFL Eastern division titles from 1960 to 1962.

In each of Vrabel's first five seasons, the Titans had a minimum of a win-and-in scenario to reach the postseason entering the final week of the regular season. The two non-playoff seasons under his leadership came down to such circumstances in 2018 and 2022.

Situationally, Vrabel's teams have fared among the NFL leaders in several categories. From 2018 to 2022, the Titans had a .640 winning percentage in three-point games (16-9), which ranked second in the league

#### MIKE VRABEL AT A GLANCE

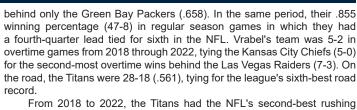
- Year as Titans head coach: 6
- Year as NFL head coach: 6
- Regular season record: 48-34
- Postseason record: 2-3
- Overall record: 50-37
- Regular season home record: 25-16
- Regular season road record: 23-18

Mike Vrabel's Career Coaching Ledger:

Years	Team	Position
2018-23	Tennessee Titans	Head Coach
2017	Houston Texans	<b>Defensive Coordinator</b>
2014-16	Houston Texans	Linebackers Coach
2012-13	Ohio State University	<b>Defensive Line Coach</b>
2011	Ohio State University	Linebackers Coach

#### Mike Vrabel's Career Playing Ledger:

Years	Team	Position
2009-10	Kansas City Chiefs	Linebacker
2001-08	New England Patriots	Linebacker
1997-00	Pittsburgh Steelers	Linebacker



From 2018 to 2022, the Titans had the NFL's second-best rushing offense, averaging 139.9 yards per game on the ground. Only the Baltimore Ravens were better (170.8). The offense ranked first in the NFL in the red zone, scoring touchdowns on 66.8 percent of drives inside the opponent's 20-yard line (173 of 259), and the Titans also had the NFL's ninth-best team passer rating at 95.8.

On the other side of the ball, the Titans ranked fourth in rushing defense from 2018 to 2022, allowing 100.2 rushing yards per contest. Also Also in that five-year stretch, the Titans were seventh in scoring defense (21.8 opponent points per game).

During the 2022 season, the Titans led the NFL in total number players used for the second consecutive season. A total of 86 players took the field for at least one game, partly as a result of 31 players being placed on injured reserve from the time the roster was cut to 53 players through the end of the campaign. The Titans relied heavily upon their youth, as rookies combined for 145 games played (tied for third in the NFL) and 56 starts (sixth).

The 2022 Titans led the NFL in rushing defense for the first time as a team since 2003. They allowed only 1,307 total rushing yards for a league-best average of 76.9 yards per contest—the second-best finish in franchise history (73.4 in 1960). The Titans also ranked third in third-down defense in 2022, allowing a conversion rate of 34.2 percent (77 of 225).

#### Vrabel Honored as NFL's Top Coach in 2021

Vrabel was named the Associated Press NFL Coach of the Year in 2021 after directing the Titans to a 12-5 record during the regular season. The Titans won the AFC South, and they claimed the top seed in the AFC playoff field for the first time since 2008. They did so despite needing to use 91 total players during the season—the most in NFL history in a non-strike year. After the final preseason roster cuts through the end of the season, the team placed 26 different players on injured reserve and 21 different players on the reserve/COVID-19 list, plus additional practice squad players that received those designations.

The 2021 Titans ranked second in rushing defense (84.6 yards allowed per game), 12th in total defense (329.8), sixth on third down (36.7 percent), sixth in scoring defense (20.8 points per game) and ninth in sacks (43). Offensively, the Titans finished fifth in rushing (141.4 yards per game) despite missing **Derrick Henry** for nine games due to injury. The offense also ranked eighth on third down (43.6 percent), fifth in the red zone (63.9 percent) and first in goal-to-go efficiency (87.5 percent).

In 2021, Vrabel joined Pardee and Glanville as the only head coaches in team annals to preside over at least three playoff squads in their initial four seasons as head coach, and he tied Pardee (43-26) for the most total wins by a head coach in his first four seasons with the organization.

#### Titans Take the AFC South in Year 3 Under Vrabel

The Titans won the 2020 AFC South title with an 11-5 record in the regular season, claiming their best record and first division title since going 13-3 in 2008. They finished with a 5-1 record within the division and a 6-2 mark in road games, all while navigating the challenges of the COVID-19 pandemic.

The Titans led the NFL in 2020 with a plus-11 turnover differential. Their 23 takeaways ranked seventh in the NFL, while their 12 turnovers were the second-fewest in the league in 2020 and tied for the ninth-lowest number since the NFL went to a 16-game schedule in 1978.

In 2020, the Titans tied for second place in total offense (396.4 yards per game) and ranked fourth in scoring offense (30.7 points per game). They became the first team in NFL history to generate at least 2,500 rushing yards (2,690) and 3,500 net passing yards (3,653) while surrendering 25 or fewer sacks (25). Their 6,343 total yards and 381 first downs established franchise records, while their 491 points amounted to the organization's second-best total.

The 2020 Titans joined the 1997 Detroit Lions as the only teams in NFL history to feature a 2,000-yard rusher, a 3,000-yard passer and a 1,000-yard receiver. Henry led the NFL in rushing for the second consecutive season, and his 2,027 rushing yards gave him the fifth-best total in league history.

#### TITANS 2023 COACHING STAFF

Mike Vrabel	. Head Coach
	. Assistant Head Coach/Special Teams Coordinator
Brian Bell	. Assistant Director of Sports Performance
Scott Booker	. Safeties
Shane Bowen	. Defensive Coordinator
Kylan Butler	. Offensive Assistant
Ryan Crow	. Outside Linebackers
Tony Dews	. Tight Ends
Justin Hamilton	. Defensive Quality Control
Chris Harris	. Defensive Pass Game Coordinator/
	Cornerbacks
Jason Houghtaling	. Offensive Line
Matt Jones	. Offensive Line Assistant
Tim Kelly	. Offensive Coordinator
Bobby King	. Inside Linebackers
Zak Kuhr	. Inside Linebackers Assistant
Anthony Levine	. Special Teams Assistant
Lori Locust	. Defensive Quality Control
Charles London	. Pass Game Coordinator/Quarterbacks
Clinton McMillan	. Defensive Line Assistant
Rob Moore	
Pat O'Hara	. Passing Game Analyst
Justin Outten	. Run Game Coordinator/Running Backs
Frank Piraino	. Director of Sports Performance
	. Special Teams Assistant
Tyler Rouse	. Sports Performance Assistant
Luke Stocker	. Offensive Assistant
John Streicher	. Director of Football Administration
Mike Sullivan	. Assistant Offensive Line
Terrell Williams	. Assistant Head Coach-Defense/

Meanwhile, Ryan Tannehill passed for 3,819 yards, and his 106.5 passer rating was the fifth-best number in the NFL. A.J. Brown was named to the Pro Bowl after recording his second consecutive 1,000-yard season (1,075) and tying for fifth place in the NFL with 11 touchdown catches.

**Defensive Line** 

#### Titans to AFC Championship Game in Vrabel's Second Season

In 2019, Vrabel became the first head coach in the organization's history to win multiple playoff games within his first two seasons. The Titans won a pair of road games—at New England in the wild card round and at Baltimore in the divisional round-to advance to the 2019 AFC championship game, falling at Kansas City to the eventual Super Bowl champion Chiefs.

The Titans began the 2019 campaign with two wins in their first six games but rallied to win seven of their final 10 games in the regular season. From the time the NFL went to its current playoff format in 1990 through 2019, 345 teams went 2-4 or worse in their first six games of a season. From that group, the Titans became only the third team to advance to a conference championship game, joining the 2002 Titans (2-4) and the 1996 Jacksonville Jaguars (2-4).

The 2019 Titans ranked in the NFL's top 10 in scoring margin (eighth, +71), turnover margin (sixth, +6), offensive yards per play (fourth, 6.12), rushing offense (third, 138.9 yards per game), red zone efficiency (first, 75.6 percent), total touchdowns (tied for third, 54) and third-down defense (eighth, 36.3 percent).

In his first season as head coach, Vrabel directed the Titans to a 9-7 record. His nine wins tied for the fourth-highest total in franchise history by a first-year head coach.

With only 82 penalties enforced against the Titans in 2018, Vrabel's team led the NFL and set a franchise record (16-game season) for fewest penalties in a season. The 2018 Titans also placed third in points allowed (18.9 per game), eighth in total defense (333.4 yards per game), sixth in passing defense (216.9), second in red zone defense (44.7 percent touchdown rate) and seventh in rushing offense (126.4) in the league rankings.

#### Background as a Player and Coach

Vrabel arrived in Tennessee with 18 years of NFL experience, including four seasons as a coach and 14 seasons as a player. His distinguished playing career included three Super Bowl wins (2001, 2003 and 2004), one Pro Bowl selection (2007) and an All-Pro honor (2007). Vrabel played in 206 NFL games and totaled 57 sacks, 496 tackles, 11 interceptions, 20 forced fumbles, nine fumble recoveries and 10 touchdown receptions. Additionally, his teams advanced to the playoffs eight times (20 postseason games), with Vrabel recording eight postseason sacks and two postseason touchdown receptions.

Vrabel joined the Titans after four seasons with the Houston Texans, spending the first three seasons (2014-16) coaching linebackers and one year (2017) as the team's defensive coordinator. During his time in Houston, the Texans built one of the best defenses in the NFL and experienced tremendous success as a team - earning two division titles (2015, 2016).

Between 2014-16, the Texans defense ranked third in the NFL in yards allowed per game (319.9) and net passing yards (218.4). Houston also ranked first in third-down defense (33.6), fourth in opponent completion percentage (59.5) and sixth in points allowed per game (19.8). The 2016 defense ranked number one in the NFL, for the first time in franchise history, in yards allowed (301.3).

In 2017, his first year as a defensive coordinator, the Texans finished the campaign with 19 players on injured reserve. Despite the injuries, Vrabel led the defense to the fifth-best third-down percentage in the NFL and a franchise-record 3.97 yards per carry by opponents. Houston also had 18 different players record at least half a sack last year and 26 players tally at least one tackle for loss.

Vrabel spent his career playing and coaching with accomplished leaders, including Bill Belichick, Bill Cowher, Romeo Crennel, Urban Meyer, Bill O'Brien and Todd Haley.

As the Texans linebackers coach from 2014-16, Vrabel developed several players into top-notch performers, including Jadeveon Clowney (Pro Bowl, 2016), Whitney Mercilus, Benardrick McKinney (secondteam All-Pro, 2016) and Brian Cushing. The 2015 Texans defense had the top third-down defense in the NFL (28.5 percent), which was the lowest percentage in franchise history and the lowest by any NFL team since the 2003 Titans (27.7 percent). The 2015 defense also set a franchise mark for sacks in a season with 45 - 22.5 coming from Vrabel's linebacking corps.

Prior to joining the NFL coaching ranks, Vrabel transitioned immediately from an NFL player to college coach. He started as the linebacker coach at Ohio State in 2011 and coached the defensive line from 2012-2013. The 2012 Buckeyes finished the season undefeated at 12-0. He also was named Big Ten Recruiter of the Year by ESPN.com in 2012.

Vrabel was selected by the Pittsburgh Steelers in the third round (91st overall) of the 1997 NFL Draft, after his playing career at Ohio State, where he earned All-America honors and Big Ten Conference Defensive Lineman of the Year in both 1995 and 1996.

A native of Akron, Ohio, Vrabel attended Walsh Jesuit High School. He and his wife, Jennifer, have two sons: Tyler and Carter.

#### MOST WINS IN FRANCHISE HISTORY

In 2022, Mike Vrabel passed Jack Pardee for the third-highest win total in franchise history among head coaches. He trails only Jeff Fisher (147) and Bum Phillips (59).

Vrabel is also the sixth head coach in Oilers/Titans history to coach at least three playoff teams. The others are Fisher (six), Pardee (four), Phillips (three), Jerry Glanville (three) and Wally Lemm (three).

Franchise leaders in career wins among head coaches (including playoffs):

							Playoff
Hea	d Coach	Years	Won	Lost	Tied	Pct.	Seasons
1.	Jeff Fisher	1994-2010	147	126	0	.538	6
2.	O.A. "Bum" Phillips	1975-80	59	38	0	.608	3
3.	Mike Vrabel	2018-22	50	37	0	.575	3
4.	Jack Pardee	1990-94	44	35	0	.556	4
5.	Wally Lemm	1961, 1966-70	38	40	4	.487	3
6.	Jerry Glanville	1985-89	35	35	0	.500	3
7.	Mike Munchak	2011-13	22	26	0	.458	0
8.	Mike Mularkey	2015-17	21	22	0	.488	1
9.	Frank "Pop" Ivy	1962-63	17	12	0	.586	1
10.	Lou Rymkus	1960-61	12	7	1	.625	1

#### **HEAD COACH CLASS OF 2018**

Preseason Game 1: Titans at Bears

When Mike Vrabel was hired in 2018, he joined six other head coaches who joined (or rejoined) their respective clubs in the same offseason: Jon Gruden (Oakland/Las Vegas Raiders), Matt Nagy (Chicago Bears), Matt Patricia (Detroit Lions), Frank Reich (Indianapolis Colts), Pat Shurmur (New York Giants) and Steve Wilks (Arizona Cardinals). Of those seven coaches, Vrabel was the only one still with his team at the conclusion of 2022 and had the most wins of the group. Vrabel's three playoff appearances also was the highest number among the coaches.

Most total wins from 2018 to 2022 by head coaches hired during the 2018 offseason (through 2022):

							Piayon
Coa	ch	Team	Wins	Losses	Ties	Pct.	<b>Appearances</b>
1.	Mike Vrabel	Tennessee	50	37	0	.575	3
2.	Frank Reich	Indianapolis	38	30	0	.559	2
3.	Matt Nagy	Chicago	34	33	0	.507	2
4.	Jon Gruden	Las Vegas	22	31	0	.415	0
5.	Matt Patricia	Detroit	13	29	1	.314	0
6.	Pat Shurmur	N.Y. Giants	9	23	0	.281	0
7.	Steve Wilks	Arizona	3	13	0	.188	0

#### MOST WINS IN FIRST FIVE SEASONS

Mike Vrabel won 50 games in his first five seasons after joining the Titans as head coach in 2018. In doing so, he surpassed Bum Phillips for the most total wins by a head coach in his first five seasons with the organization. In Philips' first five seasons as head coach from 1975 through 1979, the Oilers were 48-32, including playoffs.

Most total wins in Titans/Oilers history in a head coach's first five seasons, including playoffs\*:

Playoff	Berths
Saaca	n 1-5

Coach		ch	Seasons	Season 1-5	W	L	<u> </u>	Pct
	1.	Mike Vrabel	2018-2022	3	50	37	0	.575
	2.	O.A. "Bum" Phillips	1975-1979	2	48	32	0	.600
	3.	Jeff Fisher	1995-1999*	1	47	37	0	.560
	4.	Jack Pardee	1990-1994*	4	44	35	0	.557
	5.	Jerry Glanville	1986-1989*	3	35	33	0	.515
	6.	Wally Lemm	1966-1970*	2	28	40	4	.417
	7.	Mike Munchak	2011-2013	0	22	26	0	.458
	8.	Mike Mularkey	2016-2017*	1	19	15	0	.559
	9.	Frank "Pop" Ivy	1962-1963	1	17	12	0	.586
	10.	Lou Rymkus	1960-1961	1	12	7	1	.625

<sup>\*</sup> Does not include interim seasons

Note: Glanville, Munchak, Mularkey, Ivy and Rymkus coached fewer than five seasons

#### TITANS/OILERS HEAD COACH HISTORY

Head Coach	Years	Won	Lost	Tied	Pct.
Mike Vrabel	2018-22	50	37	0	.575
Mike Mularkey	2015-17	21	22	0	.488
Ken Whisenhunt	2014-15	3	20	0	.130
Mike Munchak	2011-13	22	26	0	.458
Jeff Fisher	1994-2010	147	126	0	.538
Jack Pardee	1990-94	44	35	0	.556
Jerry Glanville	1985-89	35	35	0	.500
Hugh Campbell	1984-85	8	22	0	.266
Chuck Studley	1983	2	8	0	.200
Ed Biles	1981-83	8	23	0	.258
O.A. "Bum" Phillips	1975-80	59	38	0	.608
Sid Gillman	1973-74	8	15	0	.347
Bill Peterson	1972-73	1	18	0	.052
Ed Hughes	1971	4	9	1	.321
Wally Lemm	1961, 1966-70	38	40	4	.487
Hugh "Bones" Taylor	1965	4	10	0	.285
Sammy Baugh	1964	4	10	0	.285
Frank "Pop" Ivy	1962-63	17	12	0	.586
Lou Rymkus	1960-61	12	7	1	.625

#### VRABEL'S RECORD VS. THE NFL

Mike Vrabel's record by opponent since becoming Titans head coach in 2018 (through 2022):

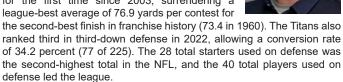
	Regu	lar Sea	ason	Play	offs	
Opponent	W	L	Т	W	L	
Arizona	0	1	0			
Atlanta	1	0	0			
Baltimore	1	1	0	1	1	
Buffalo	2	3	0			
Carolina	0	1	0			
Chicago	1	0	0			
Cincinnati	0	2	0	0	1	
Cleveland	1	1	0			
Dallas	1	1	0			
Denver	2	1	0			
Detroit	1	0	0			
Green Bay	1	1	0			
Houston	6	4	0			
Indianapolis	6	4	0			
Jacksonville	7	3	0			
Kansas City	2	1	0	0	11	
L.A. Chargers	1	2	0			
L.A. Rams	1	0	0			
Las Vegas	2	0	0			
Miami	1	1	0			
Minnesota	1	0	0			
N.Y. Giants	1	1	0			
N.Y. Jets	1	1	0			
New England	1	1	0	1	0	
New Orleans	1	1	0			
Philadelphia	1	1	0			
Pittsburgh	0	2	0			
San Francisco	1	0	0			
Seattle	1	0	0			
Tampa Bay	1	0	0			
Washington	2	0	0			



## SHANE BOWEN DEFENSIVE COORDINATOR

Click For Complete Online Bio

- Bowen was promoted to defensive coordinator in 2021 after spending his first three seasons with the Titans as outside linebackers coach.
- In 2022, the Titans led the NFL in rushing defense for the first time since 2003, surrendering a league-best average of 76.9 yards per contest for



- ➢ In 2021, the Titans ranked second in rushing defense (84.6), 12th in total defense (329.8 per game), sixth on third down (36.7 percent) and sixth in scoring defense (20.8 points per game). They tied for ninth in sacks (43), while outside linebacker Harold Landry III (12 sacks) and defensive linemen Denico Autry (nine sacks) and Jeffery Simmons (8.5) made the Titans the only NFL team in 2021 to have three players with at least eight sacks. Landry, Simmons and safety Kevin Byard were all named to the Pro Bowl, with Byard adding first-team All-Pro honors.
- In 2020, he added defensive play-caller to his responsibilities as outside linebackers coach. The Titans defense ranked seventh in the NFL with 23 takeaways, which tied for the most by a Titans defense since 2013 (25). The Titans also tallied 15 interceptions, which ranked seventh in the NFL and the most by the Titans since 2012 (19).
- Bowen joined the Titans in 2018 after spending two seasons (2016-17) as a defensive assistant for the Houston Texans. He arrived with nine years of coaching experience.
- ➤ In 2016, Bowen was part of a Texans staff that produced the NFL's number one defense (yards allowed) for the first time in franchise history. In 2017, the defense ranked fifth in third-down defense and set a franchise record for yards per carry by opponents (3.97).
- ➢ He also served at Kennesaw State as linebackers coach (2013-15), at Ohio State as a defensive graduate assistant (2012). He began his coaching career as an assistant at Georgia Tech (2009-11).
- A native of Pickerington, Ohio, Bowen was a three-year letter winner at Georgia Tech as an outside linebacker.

## TIM KELLY OFFENSIVE COORDINATOR

Click For Complete Online Bio

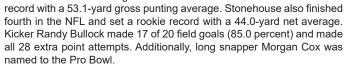
- Kelly was promoted to offensive coordinator in 2023 after initially joining the Titans in 2022 as passing game coordinator. Prior to joining the Titans, he spent three seasons as the offensive coordinator for the Houston Texans.
- Kelly arrived in Tennessee with eight years of NFL experience, all with the Texans. He initially joined the Texans as an offensive quality control coach in 2014 and then was named offensive quality control/assistant offensive line coach in 2016. He was promoted to tight ends coach in 2017 and then elevated to offensive coordinator in 2019.
- In 2021, he guided quarterback Davis Mills to the second-best passer rating (88.8) among all rookie quarterbacks.
- ➤ In 2020, he directed an offense that ranked fourth in passing yards and 13th overall. Quarterback Deshaun Watson led the NFL with a careerbest 4,823 passing yards, while also setting career marks in passing touchdowns (33), passer rating (112.7) and lowest interception total (seven).
- ➤ In 2019, his first season as offensive coordinator, Kelly's offense featured a 3,500-yard passer (Watson), a 1,000-yard receiver (DeAndre Hopkins) and a 1,000-yard rusher (Carlos Hyde).
- Kelly also has six years of college coaching experience with stops at Penn State (2012-13), Ball State (2011), Minnesota State-Moorhead (2010) and Illinois Wesleyan (2008-09).
- As a college player, Kelly played 48 games at defensive tackle and served as a team captain for Eastern Illinois.



# CRAIG AUKERMAN ASSISTANT HEAD COACH/SPECIAL TEAMS COORDINATOR

Click For Complete Online Bio

- Aukerman was promoted to special teams coach in 2018. He joined the Titans in January 2017 as the assistant special teams coach.
- In 2022, Aukerman helped rookie punter Ryan Stonehouse lead the league and set a new NFL



- ➢ In 2021, kicker Bullock finished ninth in franchise history with 120 points in a single season, while Brett Kern had the league's third-best ratio of punts inside the 20 to touchbacks (18:1). Chester Rogers ranked fifth in the NFL with a 9.8-yard punt return average, the best by a Titans player since 2012 (13.2 by Darius Reynaud). The kickoff coverage unit ranked eighth in the league (20.3-yard average).
- In 2020, Kern's 59.5 percent (22 of 37) of punts placed inside the 20 was the best of any player with at least 30 punts in a season since 1991.
- In 2019, the Titans finished fourth in the NFL in net punting and tied for the NFL lead with four total blocked kicks. Kern was named to his third consecutive Pro Bowl.
- > The 2018 Titans set the NFL kickoff return average record (32.0).
- Prior to his arrival in Tennessee, he gained 17 years of coaching experience, including 10 seasons on the college level and seven years in the NFL.
- ➤ He spent four seasons (2013-16) with the San Diego Chargers working with their special teams, first as an assistant special teams coach (2013-15) and then as the special teams coordinator (2016).
- ➤ He also spent time in the NFL on the coaching staffs with the Jacksonville Jaguars (2011-12) and Denver Broncos (2010).
- In the college ranks, he coached at Findlay (2000), Miami (Ohio) (2001-02, 2005-08), Western Kentucky (2003-04), and Kent State (2009).
- Aukerman was a two-time NAIA All-American at the University of Findlay (Ohio), where he played defensive back and wide receiver from 1995-98.

#### BRIAN BELL ASSISTANT DIRECTOR OF SPORTS PERFORMANCE

Click For Complete Online Bio

Bell joined the Titans in 2018 after spending three seasons with the Houston Texans as assistant strength and conditioning coach. He was a member of back-to-back AFC South Division Championships in his first two campaigns in



- Bell was an assistant strength and conditioning coach at Penn State from 2012-13 and the head football strength and conditioning coach at his high school alma mater, DeMatha Catholic, in Hyattsville, Md., from 2011-12
- Bell was a tight end and fullback at Kent State from 2002-06. In 2007, Bell signed with the Washington Commanders as an undrafted free agent and served on the team's practice squad.

## SCOTT BOOKER SAFETIES

Click For Complete Online Bio

- Booker joined the Titans in 2018 after spending 15 seasons in the college coaching ranks. After two seasons as a defensive assistant, he was promoted to safeties coach in 2020.
- In 2022, Booker helped Kevin Byard lead the Titans with four interceptions and 106 tackles. It was Byard's second consecutive season in which interceptions, and it was his third straight campaign (

was Byard's second consecutive season in which he led the squad in interceptions, and it was his third straight campaign (2020-22) leading the defense in tackles—all under Booker's tutelage. Safety Andrew Adams, who did not join the team until Week 3, recorded 11 starts, registered a career-high 60 tackles, and added an interception for a touchdown.



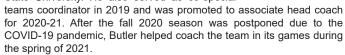
Preseason Game 1: Titans at Bears

- In 2021, Booker helped Byard earn first-team All-Pro and Pro Bowl honors. Byard became the franchise's first player to lead the team in tackles (88) and interceptions (five) in the same season since the team began tracking individual tackle statistics in 1974. Byard's 13 passes defensed led all NFL safeties. Meanwhile, Amani Hooker was a full-time starter for the first time in his career and totaled a career-best 62 tackles.
- In 2020, the Titans defense ranked seventh in the NFL with 15 interceptions, which was most by the Titans since 2012. Byard led the defense and set a career high with 111 tackles.
- ➤ He spent the 2017 season as the safeties coach/special teams coordinator at Nebraska.
- > Previously, Booker spent seven years (2010-16) at Notre Dame, as a tight ends/special teams coordinator (2012-16) and offensive intern (2010-11). He coached the secondary at Western Kentucky for one
- > Booker began his coaching career at his alma mater Kent State as a graduate assistant (2003-04) and secondary coach (2005-08).
- The Pittsburgh, Pa., native played collegiately at Kent State.

#### **KYLAN BUTLER OFFENSIVE ASSISTANT**

Click For Complete Online Bio

- > Butler joined the Titans for 2021 as part of the The NFL Bill Walsh Diversity Coaching Fellowship after seven years coaching at the collegiate level.
- > Before arriving in Tennessee, he spent two seasons coaching wide receivers at Morehead State University. He also served as co-special



- > He spent two years at Glenville (W.Va.) State College, first as running backs coach in 2017 and then as offensive coordinator/wide receivers coach in 2018.
- > Butler began his coaching career in 2014 at his alma mater, the University of Arizona, and spent three total seasons as an offensive graduate assistant.
- A native of Antioch, Calif., he appeared in 35 career games as a running back and on special teams for the Arizona Wildcats.

#### **RYAN CROW OUTSIDE LINEBACKERS**

Click For Complete Online Bio

17.5 of the defense's 39 sacks.

- Crow was promoted to outside linebackers coach in 2021 after initially joining the Titans in 2018. He arrived with seven previous seasons of coaching experience in the college ranks.
- In 2022, Crow worked with versatile defender Denico Autry, who led the defense with eight sacks and a career-high 45 quarterback pressures despite being limited to 12 games. Autry, Rashad Weaver (5.5) and Bud Dupree (four) combined for
- In 2021, Titans outside linebackers accounted for 19 total sacks, including 12 sacks by Harold Landry III, who led the team, set a career high and ranked 10th in the NFL. Landry was named to his first career Pro Bowl.
- After serving as a defensive assistant for his first two seasons with the Titans, his title was changed to assistant special teams coach in 2020.
- Crow served as a graduate assistant at Ohio State (2017) and worked primarily with linebackers.
- > Crow spent three seasons at Baldwin Wallace University as offensive coordinator/offensive line coach (2015-16) and offensive line coach (2014). He also spent three seasons at Purdue as a graduate assistant working with the offensive line (2012-13) and one season as assistant strength coach (2011).
- > A native of Findlay, Ohio, Crow played linebacker at Bowling Green and earned a scholarship after initially walking on.

#### **TONY DEWS TIGHT ENDS**

Pro Bowls.

Click For Complete Online Bio

- > Dews joined the Titans in 2018 with 20 previous years of coaching in the college ranks. He spent his first five years with the club as running backs coach before moving to tight ends coach in 2023.
- > With Dews as his position coach from 2018 to 2022, Derrick Henry led the NFL with 7,101 rushing yards and 55 rushing touchdowns. During that time, Henry led the NFL in rushing two times (2019 and 2020) and was selected to three
- ➤ In 2022, Henry was named to the Pro Bowl after finishing the season with 1,538 yards and 13 touchdowns. He finished second in the NFL in rushing yards behind Las Vegas Raiders tailback Josh Jacobs (1,653). With a career-high 398 receiving yards, Henry's 1,936 scrimmage yards ranked fifth in franchise history and was the second-best number of his career (2,141 in 2020).
- In 2021, the Titans were fifth in rushing offense, averaging 141.4 rushing yards per game. Henry ranked ninth in the NFL with 937 rushing yards despite missing nine games. With Henry out, D'Onta Foreman (566 rushing yards) and Dontrell Hilliard (350) each set career highs in rushing yards.
- In 2020, the Titans had the NFL's second-ranked rushing offense (168.1 yards per game). Henry led the NFL in rushing for the second consecutive season and produced the eighth 2,000-yard rushing season in league history. Henry's 2,027 rushing yards ranked fifth in NFL history.
- In 2019, the Titans finished third in the NFL in rushing offense with Henry leading the league with 1,540 rushing yards.
- In 2018, the Titans finished with the NFL's seventh-ranked rushing offense, as Henry ranked second in the AFC with 1,059 rushing yards.
- > Prior to his arrival in Tennessee, Dews coached running backs at West Virginia in 2017.
- > Dews had stints coaching wide receivers at Arizona (2012-16), tight ends at Pittsburgh (2011), wide receivers at Michigan (2008-10), wide receivers at West Virginia (2007), linebackers at UNLV (2006), special teams (2005) and tackles/tight ends (2004) at Central Michigan, defensive line at Holy Cross (2002), offensive line at California (Pa.) and defensive line at Millersville (1998). He was a graduate assistant at West Virginia from 1999-2001.
- > A native of Clifton, Va., Dews played tight end at Liberty University, where he was the team's leading receiver in both of his final two seasons.

#### JUSTIN HAMILTON **DEFENSIVE QUALITY CONTROL**

- Hamilton joined the Titans in 2023 after 11 seasons coaching in the college ranks.
- ➤ He was the defensive coordinator at Virginia Tech from 2020 to 2021. He initially joined the Hokies in 2018 as director of player development-defense and was then promoted to safeties coach in 2019.
- > Prior to his time in Blacksburg, he coached four seasons at VMI, first as outside linebackers/co-special teams coach (2014-16) and one season (2017) as inside linebackers/co-special teams coach. He started his coaching career at Virginia-Wise for three seasons (2011-13).
- > Hamilton played 12 games in the NFL with Cleveland (10 games in 2006) and Washington (two games in 2008), after being a seventh-round selection by the Browns in the 2006 NFL Draft.
- ➤ As a college player at Virginia Tech (2002-05), Hamilton played in 52 career games as a defensive back, running back and wide receiver.







Preseason Game 1: Titans at Bears

#### **CHRIS HARRIS DEFENSIVE PASS GAME COORDINATOR/ CORNERBACKS**

#### Click For Complete Online Bio

- > Harris was hired in 2023 as defensive pass game coordinator/cornerbacks coach.
- ➤ He arrived in Tennessee with nine previous seasons in the NFL as a coach in addition to eight NFL seasons as a player.
- > From 2020 to 2022, he was the defensive backs coach for the Washington Commanders
- From 2020-22, the Commanders defense ranked eighth in the NFL in passing yards allowed (213.1 yards per game) and fourth in total yards allowed (323.4 yards per game).
- > The Commanders ended the 2022 season in the top 10 in a number of categories, including total defense (third), passing yards allowed (fourth), points allowed (seventh), third-down defense (first) and redzone defense (eighth).
- ➤ Prior to his time in Washington, Harris spent four seasons (2016-19) with the Los Angeles Chargers as assistant defensive backs coach.
- > He began his coaching career as a defensive quality control coach for the Chicago Bears from 2013 to 2014.
- ➤ Harris played eight seasons at safety with Chicago (2005-06, 2010-11), Carolina (2007-08), Detroit (2011) and Jacksonville (2012). He earned Associated Press second-team All-Pro honors in 2010 with the Bears. His career totals included 16 interceptions in 101 games (88 starts).
- > Harris was selected by the Bears in the sixth round of the 2005 NFL Draft following his collegiate playing career at Louisiana-Monroe.

#### **JASON HOUGHTALING OFFENSIVE LINE**

#### Click For Complete Online Bio

- ➤ Houghtaling (pronounced "HO-tail-ing") was promoted to offensive line coach in 2023. He initially joined the Titans in 2021 as offensive line assistant.
- In 2022, the Titans used six different starting offensive line combinations. Three members of
- the line recorded career highs in starts: Aaron Brewer (17), Dennis Daley (15) and rookie Nicholas Petit-Frere (16). Petit-Frere became the fourth offensive lineman in the franchise's "Titans era" (1999-present) to start at least 16 games as a rookie, and center Ben Jones was named to his first Pro Bowl. The line helped Derrick Henry finish second in the NFL with 1,538 rushing yards.
- ➤ In 2021, injuries forced the Titans to use seven different starting offensive line combinations, including five different starters at left tackle. However, the offense managed to finish fifth in rushing, averaging 141.4 rushing yards per game. Left guard Rodger Saffold III was named to his first career Pro Bowl.
- ➤ Prior to arriving in Tennessee, he spent 2020 as the offensive line coach at Colgate.
- ➤ Houghtaling spent 12 total seasons over three stints at Wagner College (2006-09, 2011-12, 2014-19), including serving as head coach for the Seahawks from 2015 to 2019.
- > He also served as head coach at Hudson Valley Community College in 2010 and as the offensive coordinator at Cornell in 2013.
- A native of Windsor, N.Y., he attended Lafayette College and played defensive line before injuries ended his career. He graduated from the University of Binghamton.



#### **MATT JONES** OFFENSIVE LINE ASSISTANT

#### Click For Complete Online Bio

- > Jones joined the Titans in 2023 after spending four seasons (2019-22) at the University of Tennessee-Martin, as the team's run game coordinator and tight end/offensive tackle coach.
- > He helped the UT-Martin Skyhawks to back-toback Ohio Valley Conference titles in 2021 and 2022.
- > Prior to joining UT-Martin, Jones had stops as an offensive line coach at Texas Southern (2017-18), Jackson State (2016), Tulane (2014-15), Villanova (tight ends, 2013), Avila University (2011-12) and the University of Saint Francis (Illinois) (2009-10).
- A native of Chicago, III., Jones attended Eastern Illinois University.

#### **BOBBY KING INSIDE LINEBACKERS**

#### Click For Complete Online Bio

- > King joined the Titans in 2022 after spending the previous five seasons with the Houston Texans.
- In 2022, five different players started multiple games at inside linebacker: Zach Cunningham, David Long Jr., Dylan Cole, Monty Rice and Jack Gibbens. Long set career highs with 12 starts
  - and 86 tackles, while Cole established career bests with eight starts and 51 tackles. The unit helped the Titans finish first in the NFL in rushing defense (76.9 opponent rushing yards per game).
- > King arrived in Tennessee with 12 years of NFL coaching experience, including eight total seasons with the Houston Texans (2017-21, 2011-13). He coached the defensive line in 2021 after leading the inside linebackers from 2017 to 2020.
- In 2020, linebacker Zach Cunningham led the NFL with a career-high 163 tackles on the season.
- In 2018, linebacker Benardrick McKinney earned Pro Bowl honors after posting 105 stops, seven passes defensed, five tackles for loss, 1.5 sacks, a forced fumble and an interception. The Texans 2018 defense led the league in opponent average rushing yards per carry (3.44) and ranked third in rushing yards allowed (1,323).
- Before returning to the Texans in 2017, King spent three seasons (2014-16) with the San Diego Chargers as assistant linebackers coach. His first stint in Houston was as assistant linebackers coach (2012-13) and defensive assistant (2011). He entered the NFL as defensive quality control/assistant linebackers coach for Dallas in 2010.
- ➤ King spent seven seasons in the college game with stops at West Texas A&M (2008-09, 2005), Baylor (2006-07) and his alma mater, Texas-El Paso (2002-03), where he previously was a two-year starter on the defensive line

#### **ZAK KUHR INSIDE LINEBACKERS ASSISTANT**

- > Kuhr joined the Titans in 2020 after a season as offensive analyst at the University of Texas in 2019
- > In 2022, five different players started multiple games at inside linebacker. Zach Cunningham, David Long Jr., Dylan Cole, Monty Rice and Jack
  - Gibbens. Long set career highs with 12 starts and 86 tackles, while Cole established career bests with eight starts and 51 tackles. The unit helped the Titans finish first in the NFL in rushing defense (76.9 opponent rushing yards per game).
- ➤ In 2021, the rotation at inside linebacker included Rashaan Evans, Jayon Brown, David Long Jr. and Zach Cunningham. The quartet accounted for 212 total tackles and five interceptions, including Long's career highs of 75 tackles and two interceptions.
- > He spent two seasons at Texas State. In addition to coaching running backs for the Bobcats from 2017-18, he was the co-offensive coordinator in 2017 and the offensive coordinator/assistant head coach in 2018.
- > He coached running backs at Rutgers in 2016.



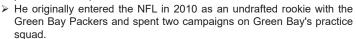
Preseason Game 1: Titans at Bears

- > Following the 2013 season as a graduate assistant at Old Dominion, he spent two years at James Madison, where he coached running backs in 2014 and added co-offensive coordinator to his title in 2015.
- ➤ He interned under Urban Meyer at Ohio State from 2011 to 2012 after a two-year stint as a special teams coordinator at Edward Waters College.
- A native of Jacksonville, Fla., he attended the University of Florida.

#### **ANTHONY LEVINE SPECIAL TEAMS ASSISTANT**

Click For Complete Online Bio

- > Levine joined the Titans in 2023 after spending the 2022 campaign working in coaching and scouting for the Baltimore Ravens.
- ➤ He spent 10 years playing for the Ravens (2012-21), gaining notoriety as one of the league's top performers on special teams.



- ➤ During his playing career, he appeared in 146 games and recorded 62 special teams stops, one forced fumble and one fumble recovery. As a defensive back/linebacker, he additionally tallied five starts, 149 tackles and two interceptions.
- ➤ In Baltimore, he earned the nickname "Co-Cap" for his status as special teams captain.
- A native of Abbeville, La., Levine was a defensive back for four seasons at Tennessee State University (2006-09).

#### **LORI LOCUST DEFENSIVE QUALITY CONTROL**

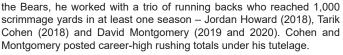
Click For Complete Online Bio

- > Locust joined the Titans in 2023 after four seasons (2019-22) as the assistant defensive line coach for the Tampa Bay Buccaneers.
- > During her four-year tenure in Tampa Bay, the Buccaneers led the NFL in rushing defense, allowing only 92.3 yards per game. Additionally,
  - the team ranked fifth in sacks (187), third in tackles for loss (348), first in quarterback hits (452) and fifth in takeaways (102). Nose tackle Vita Vea earned his first Pro Bowl selection (2021), while totaling 15 sacks between 2019 and 2022, a total that led all nose tackles. Locust joined fellow Buccaneers assistant Maral Javadifar in becoming the first women on an NFL coaching staff to win a Super Bowl (LV).
- Prior to joining Tampa Bay, Locust served as the assistant defensive line coach for the Birmingham Iron of the Alliance of American Football and served as a coaching intern with the Baltimore Ravens during their 2018 training camp.
- Locust also spent time coaching with the Lehigh Valley Steelhawks (National Arena League), Central Penn Capitals (NAL), the York Capitals (American Indoor Football), the Central Penn Piranha (semiprofessional) and her high school alma mater, Susquehanna Township (Harrisburg, Pa.) High School.
- ➤ She attended Temple University and also played football (2004-08) for the Central Penn Vipers in the Independent Women's Football League.

#### **CHARLES LONDON** PASS GAME COORDINATOR/ **QUARTERBACKS**

Click For Complete Online Bio

- London re-joined the Titans in 2023 after spending the 2021 and 2022 seasons with the Atlanta Falcons as quarterbacks coach. He previously served on the Titans staff in 2011.
- In 2022, he worked with Falcons rookie quarterback Desmond Ridder, who started the final four games of the season and posted a quarterback rating of 86.4 with each game seeing a higher rating than the previous game. As an offense, the Falcons ranked 10th on third down and 14th in the red zone.
- > Prior to joining the Falcons, London spent three seasons (2018-20) with the Chicago Bears as running backs coach. During his time with

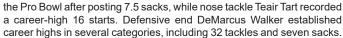


- > London spent four seasons with the Houston Texans (2014-17) as running backs coach after two seasons at Penn State (2012-13) as running backs coach/recruiting coordinator.
- ➤ He entered the coaching profession as a graduate assistant (2004-05) and then running backs coach (2006) at his alma mater, Duke, followed by a stint as offensive quality control coach in Chicago (2007-09), a season as a pro scout in Philadelphia (2010) and one season with the Titans as offensive assistant/quality control coach (2011).

#### **CLINTON McMILLAN DEFENSIVE LINE ASSISTANT**

Click For Complete Online Bio

- McMillan initially joined the Titans in 2021 as part of the NFL's Bill Walsh Coaching Fellowship.
- > Working with the defensive line in 2022, he helped the Titans finish first in the NFL in rushing defense (76.9 opponent rushing yards per game). Defensive tackle Jeffery Simmons was named to



- In 2021, McMillan primarily worked with the Titans outside linebackers. The group accounted for 19 total sacks, including 12 sacks by Harold Landry III, who led the team, set a career high and ranked 10th in the NFL. Landry was named to his first career Pro Bowl.
- McMillan was a senior analyst at Florida State from 2020 until joining the Titans in 2021.
- McMillan was defensive line coach at the University of Tennessee at Martin from 2017-19 and also held the titles of defensive run game coordinator and co-special teams coordinator in his time with the Skyhawks. He coached four all-conference performers during his tenure and in 2019 helped UTM lead the conference with 25 sacks.
- > He began his coaching career at Sanford Seminole High School and Winter Park High School before stints at Weber State (2012-14), Marshall (2014-16) and Ohio Dominican (2017).
- > McMillan played four years at defensive tackle for the University of Florida, appearing in 48 games and helping the Gators win the 2006 national championship.

#### **ROB MOORE WIDE RECEIVERS**

- Moore joined the Titans in 2018 with 16 years of NFL experience as a player and coach.
- > In 2022, rookie wide receiver Trevlon Burks ranked ninth among NFL rookies with 444 receiving yards on 33 catches. Nick Westbrook-Ikhine recorded a career-high 13 starts, while
- Robert Woods came back from a knee injury to lead the team with 53 catches and 527 yards in his first season in Tennessee.
- In 2021, A.J. Brown posted a team-best 63 receptions, 869 receiving yards and five touchdown catches, becoming the first player in franchise annals to begin his career with at least 50 receptions and five touchdown receptions in three consecutive seasons. Nick Westbrook-Ikhine set career highs with 38 receptions, 476 receiving yards and four touchdown catches, helping to make up for significant time lost in 2021 by the receiving corps due to injuries. Brown, Julio Jones, Marcus Johnson, Cameron Batson and Racey McMath all had at least one stint on injured
- In 2020, Brown was selected to the Pro Bowl in his second year after posting 70 receptions for 1,075 yards and 11 touchdowns. Corey Davis set career highs with 984 receiving yards and five touchdowns and tied his career high with 65 catches.
- In 2019, Brown led the 2019 NFL rookie class in receiving yards (1,051), tied for the rookie lead in touchdown receptions (eight), ranked fifth among rookies in receptions (52) and ranked second among all NFL players in receiving average (20.2).





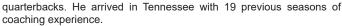
Preseason Game 1: Titans at Bears

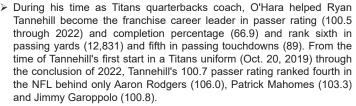
- In 2018, Davis, led the offense in his second season with 65 receptions, 891 receiving yards and four touchdowns, seeing dramatic increases from his rookie campaign.
- Moore spent three seasons (2015-17) as the wide receivers coach for the Oakland Raiders and one year (2014) with the Buffalo Bills.
- During his three years in Oakland, he worked with Amari Cooper and Michael Crabtree, who totaled 435 receptions, 5,556 receiving yards and 43 touchdowns in that time.
- During his one year in Buffalo, he worked with Sammy Watkins, who set franchise records for a rookie with 65 receptions for 982 yards.
- Moore also spent time coaching at Syracuse (2010-13), Phoenix (Ariz.) Junior College (2009) and Montclair (N.J.) High School (2002-03).
- A native of Hempstead, N.Y., Moore had a 12-year NFL career playing for the New York Jets (1990-94) and Arizona Cardinals (1995-2001).

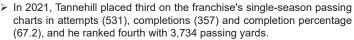
#### PAT O'HARA **PASSING GAME ANALYST**

Click For Complete Online Bio

- O'Hara became the passing game analyst in 2023 after serving as quarterbacks coach from 2018 through 2022.
- ➤ He arrived in Tennessee in 2018 after spending three seasons (2015-17) with the Houston Texans as an offensive assistant who helped coach







- In 2020, Tannehill ranked fifth in the NFL with a 106.5 passer rating, which was second in franchise history behind Tannehill's own 2019 record of 117.5. Tannehill produced top-five numbers on several other franchise single-season lists in 2020, including 40 total touchdowns (first), 3,819 passing yards (third), 33 touchdown passes (tied for second), 65.5 completion percentage (fourth) and 7.9 yards per attempt (tied for fifth).
- ➤ In 2019, Tannehill led the NFL in passer rating (117.5—fourth in NFL history) and passing average (9.6). Tannehill set franchise records in both categories in addition to the team's completion percentage benchmark (70.3).
- ➤ In 2018, quarterback Marcus Mariota set a then-franchise record with a 68.9 completion percentage. He also finished with a career-best average of 7.64 yards per attempt and a career-low eight interceptions.
- O'Hara spent 10 years coaching in the Arena Football League, including stints as a head coach for the Los Angeles Avengers (2009), Tri-Cities Fever (AF2, 2009), Orlando Predators (2010-11) and New Orleans Voo-Doo (2012-14).
- He was an offensive coordinator for the AFL's Tampa Bay Storm for three seasons (2005, 2007-08).
- A native of Santa Monica, Calif., O'Hara was a 10th round selection for the Tampa Bay Buccaneers in the 1991 NFL Draft.

#### **JUSTIN OUTTEN RUN GAME COORDINATOR/ RUNNING BACKS**

Click For Complete Online Bio

- > Outten (pronounced "OW-ten") joined the Titans coaching staff in 2023 after one season as the offensive coordinator for the Denver Broncos.
- > Outten arrived in Tennessee with 17 years of coaching experience, including seven seasons in
- ➤ In 2022, the Broncos tied for fifth place in the NFL in completions of 25plus yards, trailing only Kansas City (49), Philadelphia (38), Miami (37)

- and New England (36). Outten, who called plays for the Broncos in the last two games of the season, helped the offense post 471 total yards of offense in Week 18, which was the most by the team in a single game since Jan. 3, 2016.
- Outten coached tight ends with the Green Bay Packers from 2019 through 2021, during which time the unit collectively tallied 60-plus catches and 700-plus receiving yards in each of his three seasons. During his tenure in Green Bay, six different tight ends registered at least one touchdown reception, which tied for the second-most in the NFL during that span.
- In 2020, Outten coached tight end Robert Tonyan, who recorded 52 receptions for 586 yards (11.3 avg.). Tonyan totaled 11 touchdown receptions to set the single-season franchise mark for the position and tie All-Pro Travis Kelce for the league lead among tight ends.
- > Outten joined the Atlanta Falcons in 2016 as an offensive intern and then as an offensive assistant in 2017 and 2018, helping to coach the offensive line
- In addition to his time in the NFL, Outten spent eight seasons (2008-15) coaching at Westfield High School in Houston after beginning his coaching career at his alma mater, Syracuse University (2007).
- > The Doylestown, Pa., native was a three-year letterwinner at Syracuse, and over his final two seasons as a player (2005-06), he appeared in all 23 games (22 starts) at center and was named team captain as a senior.

#### **FRANK PIRAINO DIRECTOR OF SPORTS PERFORMANCE**


Click For Complete Online Bio

- > Piraino joined the Titans in 2019 after serving as head strength and conditioning coach for football at Boston College, where he spent six total seasons (2013-18).
- > Piraino joined head coach Steve Addazio at Boston College after spending two seasons (2011-12) as his head strength and conditioning coach at Temple and one year as the head strength and conditioning coach for football at Marshall (2010).
- > He served on the strength and conditioning staff at the University of Florida for five years (2005-09), during a stretch when Florida won a pair of national championships (2006 and 2008) under head coach Urban Mever.
- > He also spent time at Notre Dame (2004), Michigan State (2003-04) and Walsh Jesuit (Cuyahoga Falls, Ohio) High School (2000-03), as well as an internship with the Cleveland Indians (2000-01).
- Piraino graduated from the University of Akron and later earned a master's degree from Michigan State.

#### **TOM QUINN** SPECIAL TEAMS ASSISTANT

- Quinn joined the Titans in 2023 after one season on the staff at Army.
- He totaled 16 seasons (2006-21) on the staff at the New York Giants working with special teams. He first arrived in New York in 2006 as assistant special teams coach, and the following year he
  - was elevated to special teams coordinator, a position he held for 11 years (2007-17) before spending his final four seasons with the Giants (2018-21) as assistant special teams coach.
- > During his Giants tenure, he worked under four different head coaches, starting with Tom Coughlin and ending with Joe Judge, and he helped the team capture two Super Bowl titles.
- > Before joining the NFL coaching ranks, he served 15 seasons in college coaching, including four seasons (2002-05) at Stanford coaching special teams. He also had stints at Davidson, James Madison, Boston University, Holy Cross and San Jose State.
- A native of Pasadena, Calif., he played linebacker at Arizona from 1986 to 1990.





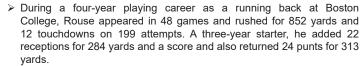


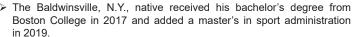
## TYLER ROUSE SPORTS PERFORMANCE ASSISTANT

Click For Complete Online Bio

TennesseeTitans.com/Media

- ➤ Rouse joined the Titans in 2022 as sports performance assistant after five seasons coaching in the collegiate ranks.
- In 2021, Rouse was on the staff at Colorado State University as assistant strength and conditioning coach. He spent the previous four seasons (2017-20) with the same title at his alma mater, Boston College.

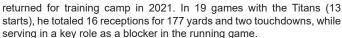




## LUKE STOCKER OFFENSIVE ASSISTANT

Click For Complete Online Bio

- Stocker joined the coaching staff in 2023 following 11 years in the NFL as a player.
- As a player, Stocker was signed by the Titans as a free agent during the 2017 campaign and stayed with the club through 2018, head coach Mike Vrabel's first season in Tennessee. He also



- A fourth-round pick by the Tampa Bay Buccaneers in the 2011 NFL Draft, Stocker spent six-plus seasons with the Buccaneers until joining the Titans. He later appeared in games for the Atlanta Falcons (2019-20) and Minnesota Vikings (2021). In 142 career games, he registered 91 starts and 85 receptions for 705 yards and five touchdowns. He also participated in two playoff games with the Titans in 2017.
- The Berea, Ky., native attended the University of Tennessee (2007-10), where he tied a then-school record with 52 career games played, totaling 85 receptions for 956 yards and eight touchdowns.

## JOHN STREICHER DIRECTOR OF FOOTBALL ADMINISTRATION

Click For Complete Online Bio

➤ Streicher was promoted to director of football administration in 2023. He served as the coordinator of football development from 2020 to 2022 after beginning his tenure with the team as assistant to head coach Mike Vrabel from 2018 to 2019.



- Working closely with Vrabel, Streicher helped the Titans finish with four winning records and three postseason appearances in his first five seasons with the organization (2018-22). Vrabel finished the 2022 campaign ranked third in Titans/Oilers history among head coaches with 50 career wins, including postseason.
- Streicher joined the Titans in 2018 following two years (2016-17) as Texas State's director of football operations. There he managed the dayto-day operations of the program and oversaw recruiting under Bobcats head coach Everett Withers.
- From 2014-15, Streicher served on James Madison's football staff. He was promoted to the director of football operations and player personnel in 2015 after originally joining JMU as special assistant to the head coach.
- ➤ A native of Cincinnati, Ohio, Streicher went to James Madison after spending six seasons on the football staff at Ohio State.

#### MIKE SULLIVAN ASSISTANT OFFENSIVE LINE

Click For Complete Online Bio

- Sullivan joined the Titans in 2014 and has worked with the offensive line since that time.
- ➤ In 2022, Sullivan completed his ninth season with the team. The Titans used six starting offensive line combinations, while three members of the line recorded career highs in starts: Aaron



Brewer (17), Dennis Daley (15) and Nicholas Petit-Frere (16). Petit-Frere became the fourth offensive lineman in the franchise's "Titans era" (1999–present) to start at least 16 games as a rookie, and center Ben Jones was named to his first Pro Bowl.

- In 2021, injuries forced the team to use seven starting offensive line combinations, including five different starters at left tackle. The offense still managed to finish fifth in rushing (141.4 rushing yards per game). Left guard Rodger Saffold III was named to his first career Pro Bowl.
- In 2020, the Titans ranked second in rushing (168.1 yards per game) and sixth in sacks allowed (25). Henry recorded the fifth-highest single-season rushing total in NFL history with an NFL-high 2,027 rushing yards.
- ➤ In 2019, the Titans finished third in the NFL in rushing offense with Henry leading the league in rushing yards (1,540). Rookie Nate Davis started 15 consecutive games (including playoffs) at right guard.
- ➤ He joined the Titans in 2014 after one season as offensive line coach for the Cleveland Browns (2013). He had two other stints with the Browns (2001-04 and 2007-08) and also spent four seasons (2009-12) as offensive line coach for the San Diego Chargers.
- ➢ He has three seasons of college experience, as offensive line coach for Western Michigan (2005-06) and as a graduate assistant for his alma mater, the University of Miami (Fla.) (2000). He began his coaching career in 1997, spending five seasons coaching in Europe.
- A native of Chicago, III., Sullivan played in 48 games for the Tampa Bay Buccaneers from 1992-95.

# TERRELL WILLIAMS ASSISTANT HEAD COACH-DEFENSE/ DEFENSIVE LINE

- Williams was promoted to assistant head coachdefense/defensive line in 2023 after spending five seasons as defensive line coach.
- He initially joined the Titans in 2018 with 20 previous years of coaching experience, including six seasons in the NFL.



- ➤ In 2022, he helped the Titans lead the NFL in rushing defense, as the unit allowed only 76.9 opponent rushing yards per game—the second-lowest number in franchise history. Defensive tackle Jeffery Simmons was named to his second Pro Bowl after posting 7.5 sacks, while nose tackle Teair Tart recorded a career-high 16 starts. Defensive end DeMarcus Walker established career highs in several categories, including 32 tackles and seven sacks.
- In 2021, the Titans defensive line accounted for 22 total sacks, including nine sacks by Denico Autry, who tied his career high. Simmons was named to his first career Pro Bowl after setting career highs in several categories, including sacks (8.5).
- In 2020, Simmons became the first player in the franchise's "Titans era" (since 1999) to post at least three fumble recoveries, three sacks and five passes defensed in the same season.
- In 2018 and 2019, Williams helped Jurrell Casey earn his fourth and fifth Pro Bowl berths.
- Williams spent three seasons coaching the defensive line with the Miami Dolphins (2015-17). During that time, Cameron Wake tallied 29 sacks, the eighth-highest total by a player, and Ndamukong Suh posted 15.5 sacks, the eighth-highest number of sacks among defensive tackles.
- Williams also spent three seasons coaching the defensive line with the Oakland Raiders (2012-14).
- Williams also spent time at Texas A&M (2010-11), Purdue (2006-09), Akron (2004-05), Youngstown State (2002-03), North Carolina A&T (1999-2001) and Fort Scott Community College (1998).
- A native of Los Angeles, Calif., Williams played collegiately at East Carolina as a nose tackle.



#### **NISSAN STADIUM**

In 2015, the Titans and Nissan North America announced the formation of a 20-year, exclusive naming-rights partnership that

## VISSAN STADIUM

rebranded Nashville's downtown stadium as Nissan Stadium.

Nissan Stadium hosts all Titans home football games, Tennessee State University football games, the Music City Bowl, the CMA Music Festival, major concerts and numerous other events.

The procurement of naming rights to Nissan Stadium fit the automotive company's 'Fewer, Bigger, Better' marketing strategy, which has included ongoing sponsorships of NBC's 'The Voice,' the Heisman House college football program and a major advertising presence in this year's Super Bowl. Nissan is also now the official automotive partner of the Tennessee Titans

Nissan's ever-growing footprint in Tennessee includes vehicle and powertrain manufacturing facilities in Smyrna and Decherd respectively, along with its North American headquarters in Franklin.


The Nissan Smyrna Plant began operations in 1983 and employs more than 8,400 people. In 2014, the Smyrna plant assembled more than 648,000 vehicles, making it the highest volume automotive assembly plant in North America. Nissan also has a major manufacturing presence in Canton, Miss., along with research and development groups in California, Arizona and Michigan. In total, the company employs more than 22,000 employees in the U.S.

One component of the Titans-Nissan partnership is assisting charitable organizations throughout Middle Tennessee in an array of community outreach programs. A centerpiece of this is the annual "Taste of Titans" charitable event, for which Nissan serves as presenting sponsor. During the course of a 20-year relationship, a total of more than \$1 million resulting from these annual events is anticipated to be distributed to local non-profit organizations.

Nissan Stadium is a city-owned venue that has housed the Titans since 1999. The naming rights agreement includes the opportunity for Nissan branding on the exterior of the stadium, as well as stadium signage and other unique displays inside the stadium. LP Building Products held the naming rights to the stadium from 2006 until the Nissan partnership was established in 2015.

#### Titans/Oilers all-time regular-season record by home venue:

Stadium	Seasons	W-L-T	Pct.
Jeppesen Stadium	1960-1964	25-11-0	.694
Rice Stadium	1965-1967	11-10-0	.524
Astrodome	1968-1996	113-103-2	.523
Liberty Bowl	1997	6-2-0	.750
Dudley Field (Vanderbilt Stadium)	1998	3-5-0	.375
Nissan Stadium	1999-2023	110-83-0	.570



#### **TICKET INFORMATION**

Tickets for the 2023 season at Nissan Stadium are now on sale. To find out about ticket options, fans can visit <a href="mailto:TennesseeTitans.com/tickets">TennesseeTitans.com/tickets</a>, email <a href="mailto:ticketsales@titans.nfl.com">ticketsales@titans.nfl.com</a> or call (615) 565-4200. Information on season ticket memberships, single-game tickets, flex plans, group tickets, suite sales and "Fireball Fast Passes" is available.

Titans season ticket members receive the best seat locations at the best price, flexible interest-free payment plans and playoff ticket priority. Additional benefits include access to exclusive VIP events year-round, special discounts on concession items, pre-sales to Nissan Stadium events and concerts, and a unique season ticket member gift each season.

#### **NISSAN STADIUM RECORD WHEN...**

The Titans at Nissan Stadium (1999-present):

	Games	Record	Pct.	
Regular Season	193	110-83	.570	
Postseason	6	2-4	.333	
Combined	199	112-87	.563	

Record When	Reg. Season	Playoffs
September	22-17	
October	26-21	
November	25-19	
December	34-25	
January	3-1	2-4
Thursday	5-4	
Friday	0-1	
Saturday	2-2	2-2
Sunday	95-73	0-2
Monday	7-3	
Tuesday	1-0	
Against own division	44-34	0-1
Against AFC	80-64	2-4
Against NFC	30-19	
Overtime games	7-6	1-0
In primetime	14-12	
Temperature 80+	7-6	
Temperature <40	10-11	1-2
Titans score 20 points	91-34	2-0
Titans score 30 points	39-6	1-0
Titans allow <20 points	71-14	1-2
Titans allow <10 points	16-0	
Titans net 300 yards	81-50	1-3
Opponents net <300 yar	ds 52-12	1-2
Titans commit 0 turnover	s 37-12	
Titans force 2 turnovers	71-25	

#### **WINNING AT HOME**

Since the 2016 season, the Titans have been one of the NFL's most successful teams at home. Their 36-21 record (.632) at Nissan Stadium from 2016 to 2022 tied for the league's 10th-best mark in that time period.

Highest winning percentage in home games (regular season) since 2016:

Tea	m	Wins	Losses	Ties	Win Pct
1.	Kansas City Chiefs	44	13	0	.772
2.	Green Bay Packers	42	14	1	.746
3.	Pittsburgh Steelers	39	17	1	.693
4.	Baltimore Ravens	39	18	0	.684
	Dallas Cowboys	39	18	0	.684
	New England Patriots	39	18	0	.684
	Minnesota Vikings	39	18	0	.684
8.	Buffalo Bills	38	19	0	.667
9.	Philadelphia Eagles	36	20	1	.640
10.	Tennessee Titans	36	21	0	.632
	New Orleans Saints	36	21	0	.632
	Seattle Seahawks	36	21	0	.632
	Miami Dolphins	36	21	0	.632

#### TITANS/OILERS ALL-TIME RECORD

Preseason Game 1: Titans at Bears

	W	L	T
Regular Season:	470	490	6
Home	268	213	2
Road	202	277	4
As Titans (1999-present)	203	183	0
As Oilers (1960-1998)	267	307	6
Postseason:	17	23	0
Home	6	7	0
Road	11	15	0
Super Bowl (XXXIV)	0	1	0
As Titans (1999-present)	8	10	0
As Oilers (1960-1998)	9	13	0

**All-time playoff appearances by the Oilers/Titans:** 1960, 1961, 1962, 1967, 1969, 1978, 1979, 1980, 1987, 1988, 1989, 1990, 1991, 1992, 1993, 1999, 2000, 2002, 2003, 2007, 2008, 2017, 2019, 2020, 2021

**All-time division titles by the Oilers/Titans:** 1960, 1961, 1962, 1967, 1991, 1993, 2000, 2002, 2008, 2020, 2021

#### WINNING IN THE AFC SOUTH

From 2017 through 2022, the Titans built the best division record in the AFC South. They had twice as many wins as losses in the division during that stretch, going 24-12 (.667) against the Colts, Texans and Jaguars.

Best division winning percentage in the AFC South from 2017–2022:

Tea	m	Wins	Losses	Ties	Win %
1.	Tennessee Titans	24	12	0	.667
2.	Indianapolis Colts	17	18	1	.486
3.	Houston Texans	17	18	1	.486
4.	Jacksonville Jaguars	13	23	0	.361

#### SEVEN-POINT COMEBACKS UNDER VRABEL

**Mike Vrabel's** Titans have won seven times after trailing by at least seven points in the fourth quarter, most recently accomplishing the feat twice in 2021. Since Vrabel's tenure began in 2018, only the Green Bay Packers have had more fourth-quarter comebacks of seven or more points than the Titans.

Most victories since 2018 after trailing by seven or more points in the fourth quarter:

Tea	m	Wins	
1.	Green Bay Packers	8	
2.	Tennessee Titans	7	
	Minnesota Vikings	7	
4.	Kansas City Chiefs	6	
	Tampa Bay Buccaneers	6	
	Pittsburgh Steelers	6	
7.	New Orleans Saints	5	
	Washington Commanders	5	
	Las Vegas Raiders	5	
	New York Jets	5	
	Los Angeles Chargers	5	

Titans wins from 2018 to 2022 after trailing by seven or more points in the fourth quarter:

		Largest 4th	
Date	Opponent	Quarter Deficit	Final Score
Sept. 30, 2018	Philadelphia	10-17	26-23 (OT)
Dec. 2, 2018	N.Y. Jets	13-22	26-22
Nov. 10, 2019	Kansas City	20-29	35-32
Oct. 18, 2020	Houston	29-36	42-36 (OT)
Nov. 22, 2020	at Baltimore	13-21	30-24 (OT)
Sept. 19, 2021	at Seattle	16-30	33-30 (OT)
Oct. 18, 2021	Buffalo	24-31	34-31



#### **WINNING CLOSE GAMES**

Since the beginning of the 2018 season, when **Mike Vrabel** began his tenure as Titans head coach, no NFL team has more wins than the Titans in games decided by three points or less. They won 16 games by three points or less from 2018 to 2022 and had a .640 winning percentage in such contests (16-9).

Most wins in games decided by three points or less, 2018-2022:

Tear	n	W	L	Т	Win%	
1.	Tennessee Titans	16	9	0	.640	
2.	Los Angeles Chargers	15	14	0	.517	
3.	Kansas City Chiefs	13	8	0	.619	
	Pittsburgh Steelers	13	8	2	.609	
	Seattle Seahawks	13	9	0	.591	
	New Orleans Saints	13	9	0	.591	
	Baltimore Ravens	13	11	0	.542	
8.	Green Bay Packers	12	6	1	.658	
	Las Vegas Raiders	12	11	0	.522	
10.	Houston Texans	11	9	1	.548	
	Minnesota Vikings	11	9	1	.548	
	Cleveland Browns	11	10	1	.523	

#### TITANS ON LONG REST

Since **Mike Vrabel** became the head coach of the Titans in 2018, the Titans are 5-0 following their bye. That includes a Week 7 win over the Indianapolis Colts following the Titans' bye in 2022.

Additionally, the Titans are 4-1 since 2018 on Sundays following a Thursday game the previous week.

Best winning percentage from 2018 to 2022 with nine or more rest days between games (regular season):

Tea	m	Games	Wins	Losses	Ties	Win Pct
1.	Tennessee Titans	10	9	1	0	.900
	Pittsburgh Steelers	10	9	1	0	.900
3.	Buffalo Bills	10	8	2	0	.800
	Baltimore Ravens	10	8	2	0	.800
5.	New Orleans Saints	9	7	2	0	.778
6.	Atlanta Falcons	11	8	3	0	.727
7.	Indianapolis Colts	10	7	3	0	.700
	Kansas City Chiefs	10	7	3	0	.700
	New England Patriots	10	7	3	0	.700
10.	Dallas Cowboys	12	8	4	0	.667

Note: Does not include season openers; nine-day rest period does not include game days

## **GAMES PLAYED AND STARTED BY ROOKIES**

In 2022, a total of 16 Titans rookies combined to record 145 games played, which tied for the third-highest total in the NFL. Only the Chicago Bears (202) and Kansas City Chiefs (154) had more combined games played by rookies than the Titans.

Cornerback Roger McCreary, tight end Chig Okonkwo and punter Ryan Stonehouse were the three Titans rookies who participated in all 17 games. The rest of the Titans' list included right tackle Nicholas Petit-Frere (16 games), running back Hassan Haskins (15), cornerback Tre Avery (14), wide receiver Treylon Burks (11), quarterback Malik Willis (eight), defensive back Josh Thompson (six), running back Julius Chestnut (six), defensive end Sam Okuayinonu (six), linebacker Jack Gibbens (five), wide receiver Kyle Philips (four), kicker Caleb Shudak (one), defensive lineman Jayden Peevy (one) and offensive lineman Xavier Newman (one).

#### Most total games played by rookies in 2022:

Tea	m	Games Played	
1.	Chicago Bears	202	
2.	Kansas City Chiefs	154	
3.	Tennessee Titans	145	
	Dallas Cowboys	145	
5.	Indianapolis Colts	142	
	Cleveland Browns	142	
7.	Tampa Bay Buccaneers	140	
8.	Houston Texans	138	
9.	Green Bay Packers	133	
	Los Angeles Chargers	133	

The Titans also had 56 total games started by their rookie class in 2022. That ranked sixth in the NFL. McCreary led the way as the team's only rookie with starts in all 17 games.

#### Most total starts by rookies in 2022:

Tea	m	<b>Games Started</b>	
1.	Houston Texans	81	
2.	Seattle Seahawks	70	
3.	Chicago Bears	68	
4.	New York Giants	65	
5.	Kansas City Chiefs	61	
6.	Tennessee Titans	56	
7.	Detroit Lions	52	
8.	Jacksonville Jaguars	49	
9.	Green Bay Packers	48	
10.	Tampa Bay Buccaneers	43	

Within the franchise's "Titans era" (1999 to present), the 145 games played by rookies and the 56 total starts by rookies each ranked second. The 2004 Titans rookie class played in a total of 176 games to set the benchmark for the era, while the 2005 team's 60 starts by rookies still stands as the high.

#### Most total games played in a season by Titans rookies, 1999-2022:

Sea	son	Games Played
1.	2004	176
2.	2022	145
3.	2005	139
4.	2000	136
5.	2002	132
6.	2012	130
7.	2015	128
8.	2006	114
9.	2016	113
10.	2011	109

Most total starts in a season by Titans rookies, 1999-2022:

Preseason Game 1: Titans at Bears

Tea	m	Games Started
1.	2005	60
2.	2022	56
3.	2004	50
4.	2017	42
5.	2015	39
	2011	39
7.	2016	38
8.	2014	35
9.	2019	34
10.	2002	33

#### **MOST PLAYERS FROM 2021-22**

In each of the 2021 and 2022 seasons, the Titans led the NFL in the total number of players who played in at least one game. Over that time, the Titans had 137 different players take the field. The next-closest team was the Chicago Bears with 133 total players used.

In 2022, the Titans led the NFL with 86 players who participated in a game, including a league-high 40 players who played on defense and a league-high 74 players who played on special teams. Their 36 different offensive players ranked sixth.

During the 2021 regular season, a total of 91 players appeared in at least one game for the Titans. It was the most in NFL history outside of the 1987 strike season that included replacement players.

#### Most total players used in 2022:

Tea	m	Players	
1.	Tennessee Titans	86	
2.	Arizona Cardinals	84	
3.	Denver Broncos	81	
4.	Los Angeles Rams	80	
5.	Chicago Bears	78	
	New York Giants	78	
7.	Baltimore Ravens	76	
	Detroit Lions	76	
9.	New Orleans Saints	75	
10.	Houston Texans	74	

#### Most total players used from 2021 to 2022:

Team		Players	
1.	Tennessee Titans	137	
2.	Chicago Bears	133	
3.	Las Vegas Raiders	122	
4.	Houston Texans	120	
	New York Giants	120	
6.	New York Jets	118	
7.	Detroit Lions	116	
	New Orleans Saints	116	
9.	Arizona Cardinals	115	
	Cleveland Browns	115	

Most players used in a single NFL season (does not include 1987 strike season):

Team		Season	Players
1.	Tennessee Titans	2021	91
2.	New York Jets	2021	87
3.	Tennessee Titans	2022	86
4.	Houston Texans	2021	85
	Detroit Lions	2021	85
	New Orleans Saints	2021	85
7.	Arizona Cardinals	2022	84
	San Francisco 49ers	2020	84
	Miami Dolphins	2019	84
10.	Washington Commanders	2021	82

**GAME PREVIEW** 

# **LEAST PENALIZED TEAMS FROM 2018-2022**

Under head coach Mike Vrabel, who was named to his current post in 2018, the Titans have been one of the NFL's least penalized teams. They have been called for 481 penalties during that time, which ranks 10th in the league.

In 2018, the Titans were called for only 82 penalties, leading the NFL and setting a team record for the lowest number in a 16-game season (since 1978, excluding strike-shortened 1982 and 1987 seasons). They received no more than four penalties in nine of their 16 games. The previous franchise record for fewest penalties in a 16-game season was 84 by the 1983 Oilers.

#### Fewest total penalties from 2018-2022:

# RED ZONE SUCCESS, 2019-2022

During the past four seasons, the Titans have fielded one of the NFL's most efficient offenses in the red zone. From 2019 to 2022, they had 148 touchdowns in 212 possessions inside their opponent's 20-yard line.

During the 2019 campaign alone, they scored touchdowns on 75.6 percent (34 of 45) of their drives inside the opponent's 20-yard line to lead the league. That was the third-best figure in the NFL since 1991 and the highest since the 2013 Denver Broncos (76.1 percent).

In 2022, the Titans ranked sixth in the NFL with a red-zone efficiency of 64.3 percent. They scored 27 touchdowns on 42 drives inside the 20.

# Top red zone offenses (touchdown percentage) from 2019-2022:

Tea	m	RZ Drives	Touchdowns	TD Pct.
1.	Tennessee Titans	212	148	69.8%
2.	Philadelphia Eagles	220	142	64.5%
3.	Minnesota Vikings	232	149	64.2%
4.	Green Bay Packers	234	149	63.7%
5.	Tampa Bay Buccanee	rs 233	148	63.5%
6.	Seattle Seahawks	219	136	62.1%
7.	Kansas City Chiefs	249	154	61.8%
8.	Cleveland Browns	209	129	61.7%
9.	New Orleans Saints	229	141	61.6%
10.	Buffalo Bills	247	150	60.7%

#### Top red zone offenses (touchdown percentage) in 2022:

Tear	n	<b>RZ Drives</b>	Touchdowns	TD Pct.
1.	Dallas Cowboys	56	40	71.4%
2.	Kansas City Chiefs	72	50	69.4%
3.	Philadelphia Eagles	59	40	67.8%
4.	Detroit Lions	68	45	66.2%
5.	Cincinnati Bengals	57	37	64.9%
6.	Tennessee Titans	42	27	64.3%
7.	New York Giants	49	31	63.3%
8.	Minnesota Vikings	64	40	62.5%
9.	Buffalo Bills	58	35	60.3%
10.	Miami Dolphins	50	30	60.0%

# **GOAL-TO-GO SINCE 2019**

From 2019 through 2022, the Titans were the most efficient NFL team in scoring in goal-to-go situations. Over that time period, they reached the end zone 97 times in 107 total goal-to-go possessions (90.7 percent).

In 2022, they led the NFL in the category for the fourth consecutive season, crossing the goal line 15 times in 16 opportunities for a rate of 93.8 percent.

Since 2000, the Titans own the best two single-season goal-to-go percentages in the NFL. The 2020 squad established the best mark in that period with a 94.1 percentage (32 of 34), followed by their 2022 effort.

#### Best goal-to-go touchdown efficiency from 2019–2022:

Preseason Game 1: Titans at Bears

Tea	m	Poss	TD	Pct	
1.	Tennessee Titans	107	97	90.7%	
2.	Seattle Seahawks	99	79	79.8%	
3.	Philadelphia Eagles	134	105	78.4%	
4.	New York Giants	85	66	77.6%	
5.	Tampa Bay Buccaneers	150	115	76.7%	
6.	Kansas City Chiefs	148	113	76.4%	
7.	Detroit Lions	118	90	76.3%	
8.	Dallas Cowboys	112	85	75.9%	
9.	Los Angeles Rams	129	97	75.2%	
10.	Green Bay Packers	128	96	75.0%	
	Cleveland Browns	116	87	75.0%	

# 20-YARD RECEPTIONS BY ROOKIES

Titans rookies accounted for 18 total receptions of 20-plus yards in 2022. The team's rookie class ranked third in the NFL in 20-yard catches behind only the Pittsburgh Steelers (20) and New Orleans Saints (19).

Wide receiver Treylon Burks led the Titans with eight receptions of at least 20 yards, which tied for sixth place among all NFL rookies. Tight end Chig Okonkwo tied for ninth place in the league among rookies with seven such catches. Additionally, wide receiver Kyle Philips (two) and running back Julius Chestnut (one) contributed receptions of 20-plus yards to the Titans offense.

# Receptions of 20-plus yards by rookies:

	F	Rookie Receptions	
Roc	kie Class	of 20+ Yards	
1.	Pittsburgh Steelers	20	
2.	New Orleans Saints	19	
3.	Tennessee Titans	18	
4.	Green Bay Packers	17	
5.	New York Jets	15	
6.	Atlanta Falcons	14	
7.	Indianapolis Colts	12	
8.	Washington Commanders	11	
9.	Denver Broncos	8	
10.	(four tied)	5	





# **TOP RUSHING OFFENSES SINCE 2020**

From 2020 through 2022, the Titans were one of the NFL's most productive rushing offenses. Their 144.5 rushing yards per game ranked fourth in the NFL behind only the Baltimore Ravens (165.4), Cleveland Browns (146.7) and Philadelphia Eagles (145.0).

In 2021, the Titans finished with the fifth-ranked rushing offense (141.4 yards per game). That followed a 2020 campaign in which they ranked second in rushing (168.1).

NFL's top-ranked rushing offenses from 2020 to 2022 (yards per

Tea	m	Rush Yards Per Game
1.	Baltimore Ravens	165.4
2.	Cleveland Browns	146.7
3.	Philadelphia Eagles	145.0
4.	Tennessee Titans	144.5
5.	Chicago Bears	133.6
6.	San Francisco 49ers	128.3
7.	Indianapolis Colts	128.0
8.	New England Patriot	s 126.2
9.	Buffalo Bills	125.8
10.	New Orleans Saints	124.8

# **TOUCHDOWNS SINCE 2019**

Since the beginning of the 2019 season, the Titans rank near the top of the NFL in total touchdowns scored. That includes a 2020 campaign in which the team finished with 62 total touchdowns, which ranked second in the NFL and second all-time for the franchise (66 in 1961).

#### Most total touchdowns from 2019 to 2022:

Tea	m	Total Touchdowns
1.	Kansas City Chiefs	225
2.	Dallas Cowboys	210
3.	Tampa Bay Buccaneers	208
4.	Green Bay Packers	206
5.	Buffalo Bills	205
6.	San Francisco 49ers	204
7.	Minnesota Vikings	200
8.	Tennessee Titans	199
9.	Seattle Seahawks	197
	Philadelphia Eagles	197



# **RUSHING DEFENSE SINCE 2021**

Since the beginning of the 2021 season, the Titans have had one of the NFL's stingiest defenses against the run.

In 2022, the Titans led the NFL in rushing defense for the first time since 2003. They allowed only 1,307 total rushing yards in 17 games for a league-best average of 76.9 yards per contest.

In 2021, the Titans placed second in the NFL in rushing defense. Their opponents rushed for an average of 84.6 yards per contest. Only the Baltimore Ravens (84.5) defense allowed fewer yards on the ground.

From 2021 through 2022, the Titans allowed a total of two individual 100-yard rushers—one each season. In 2021, they did not allow a 100yard individual rushing performance after Jacksonville's James Robinson had 149 rushing yards in Week 5 (Oct. 10). In 2022, the New York Giants' Saquon Barkley opened the campaign with 164 rushing yards against the Titans, marking the first and only 100-yard game of the season by a Titans opponent.

# Top rushing defenses in 2022 (yards per game):

Preseason Game 1: Titans at Bears

Team		Opp Rush Yards	Per Game
1.	Tennessee Titans	1,307	76.9
2.	San Francisco 49ers	1,321	77.7
3.	Baltimore Ravens	1,566	92.1
4.	Miami Dolphins	1,751	103.0
5.	Buffalo Bills	1,673	104.6
6.	New England Patriots	1,793	105.5
7.	Cincinnati Bengals	1,706	106.6
8.	Kansas City Chiefs	1,823	107.2
9.	Pittsburgh Steelers	1,838	108.1
10.	Denver Broncos	1,866	109.8

#### Top rushing defenses from 2021 to 2022 (yards per game):

Team		Opp Rush Yards	Per Game
1.	Tennessee Titans	2,745	80.7
2.	Baltimore Ravens	3,002	88.3
3.	San Francisco 49ers	3,081	90.6
4.	Cincinnati Bengals	3,448	104.5
5.	Miami Dolphins	3,618	106.4
6.	Tampa Bay Buccaneers	3,625	106.6
7.	Buffalo Bills	3,539	107.2
8.	Washington Commander	s 3,701	108.9
9.	Los Angeles Rams	3,710	109.1
10.	Denver Broncos	3,758	110.5

# **BEST RUSHING DEFENSES IN TEAM HISTORY**

Over the past two seasons, the Titans fielded two of the top rushing defenses in team history. In 2022, their average of only 76.9 opponent rushing yards per game not only led the league but also ranked second in Titans/Oilers annals. Only the 1960 inaugural Oilers squad allowed fewer rushing yards per game (73.4).

The 2021 Titans defense allowed 84.6 rushing yards per game, which now stands as the fifth-best number in Titans/Oilers history.

#### Top rushing defenses in franchise history (opponent rushing yards per game):

							Rushing Yards
Sea	son	Games	Att	Yards	Avg	TD	Allowed/Game
1.	1960	14	438	1,027	2.34	6	73.4
2.	2022	17	390	1,307	3.35	9	76.9
3.	1993	16	369	1,273	3.45	9	79.6
4.	2003	16	342	1,295	3.79	10	80.9
5.	2021	17	368	1,438	3.91	14	84.6
6.	1996	16	397	1,385	3.49	5	86.6
7.	2000	16	387	1,390	3.59	7	86.9
8.	2016	16	356	1,413	3.97	10	88.3
9.	2017	16	398	1,420	3.57	5	88.8
10.	2002	16	372	1,424	3.83	7	89.0

The Titans kept 14 opponents under 100 rushing yards as a team in each of the 2021 and 2022 seasons—tying for the most in franchise history. Prior to 2021, when the schedule was changed to a 17-game format, the franchise high for games in a season in which the Titans/Oilers held opponents under the 100-yard rushing mark was 12 games in 1996, 2002 and 2003.

Most Titans/Oilers games in a season without allowing 100 opponent rushing yards:

Sea	ason	Games	
1.	2022	14	
	2021	14	
3.	1996	12	
	2002	12	
	2003	12	
6.	(five tied)	11	

# **THIRD-DOWN DEFENSE SINCE 2021**

The Titans have fielded one of the NFL's best third-down defenses since the start of the 2021 season.

The Titans placed third in third-down defense in 2022. Opponents converted 77 of 225 attempts for a rate of 34.2 percent. Only the Washington Commanders (31.9) and Denver Broncos (34.1) were better.

They concluded 2021 ranked sixth on third down, allowing opponents to convert on 77 of their 210 chances for a rate of 36.7 percent. Over the final month of the 2021 campaign (Weeks 15-18), the Titans ranked third in the NFL by allowing opponents to convert only 28.6 percent on third down (12 of 42).

#### Top third-down defenses in 2022:

On	poner	nts T	hird-	Dow	n.
VΡ	POLICI	113 1	IIII W		

Tea	m	Att	Conv	Pct	
1.	Washington Commanders	210	67	31.9%	
2.	Denver Broncos	220	75	34.1%	
3.	Tennessee Titans	225	77	34.2%	
4.	Baltimore Ravens	209	73	34.9%	
5.	New York Giants	205	72	35.1%	
6.	Tampa Bay Buccaneers	236	87	36.9%	
7.	Buffalo Bills	208	78	37.5%	
8.	Green Bay Packers	194	73	37.6%	
9.	Dallas Cowboys	231	87	37.7%	
10.	Indianapolis Colts	224	85	37.9%	

#### Top third-down defenses from 2021 to 2022:

# Opponents Third-Down

		Oppo	memo mma-	DOWII	
Tea	m	Att	Conv	Pct	
1.	Buffalo Bills	422	144	34.1%	
2.	Baltimore Ravens	410	143	34.9%	
3.	Tennessee Titans	435	154	35.4%	
4.	Dallas Cowboys	454	163	35.9%	
5.	Minnesota Vikings	429	160	37.3%	
6.	New York Giants	431	162	37.6%	
7.	Tampa Bay Buccaneers	462	174	37.7%	
8.	Pittsburgh Steelers	448	171	38.2%	
9.	New England Patriots	452	174	38.5%	
10.	Indianapolis Colts	434	170	39.2%	
	Kansas City Chiefs	421	165	39.2%	

# **KEY NUMBERS**

Preseason Game 1: Titans at Bears

# 6

Total 2023 draft picks by the Titans entering their first NFL preseason, including first-round offensive lineman Peter Skoronski, second-round quarterback Will Levis, third-round running back Tyjae Spears, fifth-round tight end Josh Whyle, sixth-round offensive lineman Jaelyn Duncan and seventh-round wide receiver Colton Dowell.

# **17.0**

Team-leading sacks by Denico Autry from 2021 to 2022. His eight sacks in 2022 also led the squad.

## 21.0

Career sacks by defensive tackle Jeffery Simmons, including 7.5 sacks in 2022.

Interceptions from 2017 to 2022 by Titans safety Kevin Byard, who ranked first among safeties and second in the NFL in that time period behind Xavien Howard (28).

# **50**

Total wins, including playoffs, by Titans head coach Mike Vrabel, who is in his sixth season with the franchise. He passed Jack Pardee (44-35) for the third-highest win total in franchise history.

Gross punting average in 2022 by Titans rookie Ryan Stonehouse, who led the NFL in the category and broke Sammy Baugh's 82-year-old NFL record (51.4) for gross punting average in a season.

# 81

Total career touchdowns by Derrick Henry, who broke Eddie George's previous franchise record (74) in Week 8 of 2022.

Players allowed on the Titans roster at the beginning of training camp, including one international exemption (TE Thomas Odukoya). The roster must be trimmed to 53 active players by Aug. 29.

# 100.7

Passer rating by Ryan Tannehill since he stepped into the Titans' starting lineup in Week 7 of the 2019 season. Among active quarterbacks, he is tied for the fourth-best mark in the NFL in that time period.

## 145

Total games played in 2022 by Titans rookies, which tied for the third-largest total in the NFL.

# 450

Receiving yards by rookie tight end Chig Okonkwo, who led all rookie tight ends in 2022 and broke Ben Troupe's franchise record (329) for receiving yards by a rookie tight end.

## 853

NFL-leading number of receptions by DeAndre Hopkins from 2013 through 2022. During that time he also led the league in receptions for first downs (594), ranked second in receiving yards (11,298) and ranked fourth in receiving touchdowns (71).

# 8,335

Career rushing yards by **Derrick Henry**, who passed **Chris Johnson** (7,965) in 2022 for third place on the franchise's all-time rushing list behind Eddie George (10,009) and Earl Campbell (8,574). No NFL player had more rushing yards than Henry from 2016 through 2022.





# **TITANS QUARTERBACKS**

No.	Name	Ht	Wt	Exp	College
8	Levis, Will	6-4	229	R	Kentucky
17	Tannehill, Ryan	6-4	217	12	Texas A&M
7	Willis, Malik	6-1	219	2	Liberty

# #17 • QB RYAN TANNEHILL

6-4, 207, 12th Year (5th with Titans), Texas A&M Click for complete bio

Quarterback Ryan Tannehill is in his 12th NFL season and his fifth campaign with the Titans in

During his first four seasons in Tennessee, Tannehill built a 36-19 record as a starting quarterback and led the team to the postseason three times (2019 to 2021), becoming the franchise's



first starting quarterback since Warren Moon (1987 to 1993) to direct his team to the playoffs in at least three consecutive seasons. After appearing in the AFC championship game as a wild card team in 2019, the Titans won consecutive division titles in 2020 and 2021, a first for the franchise since the Oilers took the first three AFL Eastern Division titles from 1960 to 1962.

Tannehill's 36 wins as a starting quarterback at the end of the 2022 season ranked fifth in franchise history and were more than any other player in team annals in his first four years with the club. His win total trailed only that of Steve McNair (76), Moon (70), Dan Pastorini (53) and George Blanda (44).

At the conclusion of 2022, Tannehill ranked among the franchise career leaders in several categories: first in passer rating (100.5), first in completion percentage (66.9), sixth in passing yards (12,831), fifth in passing touchdowns (89), sixth in passing attempts (1,623) and sixth in completions (1,085).

Since the week of Tannehill's first start in a Titans uniform (Oct. 20, 2019) through the conclusion of 2022, Tannehill's 100.7 passer rating ranked fourth in the NFL behind only Aaron Rodgers (106.0), Patrick Mahomes (103.3) and Jimmy Garoppolo (100.8).

Tannehill started every game from Week 7 of the 2019 campaign through the sixth game of 2022. His 49 consecutive starts in the regular season broke McNair's record (2001-03) for the most in franchise history by a starting quarterback.

In 2021, he placed third on the franchise's single-season passing charts in attempts (531), completions (357) and completion percentage (67.2), and he ranked fourth with 3,734 passing yards. He became the only quarterback other than Moon (1989-1991) to record multiple seasons with at least 3,500 passing yards with the franchise. Additionally, he rushed for 270 yards, and his seven rushing touchdowns ranked second among NFL signal callers behind Jalen Hurts' 10. Tannehill was the first quarterback in franchise annals with at least seven rushing touchdowns in back-to-back seasons.

After receiving a multi-year contract extension during the 2020 offseason, Tannehill responded with 16 starts for the first time since 2015 and produced one of the best seasons of any quarterback in franchise history. A Titans team captain for the first time, his statistics finished in the top five of several of the organization's single-season record lists, including 40 total touchdowns (first), a 106.5 passer rating (second), 3,819 passing yards (third), 33 touchdown passes (tied for second), 65.5 completion percentage (fourth) and 7.9 yards per attempt (tied for fifth). Tannehill became the fourth player in NFL history with a passer rating of at least 106.0 in consecutive seasons, joining Drew Brees (2018-20), Russell Wilson (2018-19) and Rodgers (2011-12).

Also in 2020, Tannehill and Buffalo's Josh Allen became the fourth and fifth quarterbacks in NFL history with at least 3,800 passing yards, 33 passing touchdowns and seven rushing touchdowns in the same season. Only Cam Newton (2015), Daunte Culpepper (2000) and Steve Young (1994) had done so previously.

In 2019, Tannehill set single-season franchise records and led the NFL with a 117.5 passer rating and a passing average of 9.6 yards per attempt. His passer rating was the fourth-highest figure in NFL history among qualifiers. Additionally, he set a club record and placed third in the NFL with a 70.3 completion percentage.

Tannehill was named AFC Offensive Player of the Month for December 2019 and was named to his first career Pro Bowl. He also won the Associated Press Comeback Player of the Year Award.

Originally a first-round selection (eighth overall) by the Miami Dolphins in the 2012 NFL Draft, Tannehill was acquired by the Titans in a trade with the Dolphins on March 15, 2019. The Titans sent a 2019 seventh-round pick and a 2020 fourth-round selection to Miami in exchange for Tannehill and a 2019 sixth-rounder

Over his seven seasons in Miami, he started 88 games, threw for 20,434 yards and 123 touchdowns, and rushed for 1,210 yards and six scores. When he left Miami, he ranked second in franchise history behind Chad Pennington in both career completion percentage (62.8) and career passer rating (87.0). He authored 13 game-winning drives for the Dolphins.

From 2012 through 2015, Tannehill's passing yardage total—15,460 yards-was the third highest mark in NFL history for a player's first four seasons, behind only Peyton Manning and Dan Marino. Tannehill's two 4,000-yard passing seasons (2015 and 2014) were the only ones recorded by a Dolphins quarterback other than Marino (six times). The Dolphins reached the playoffs in 2016, breaking an eight-year postseason drought.

A native of Big Spring, Texas, Tannehill attended Texas A&M, where he earned honorable mention All-America honors as a senior. He played both quarterback and wide receiver, passing for 5,450 yards and 42 touchdowns and adding 112 receptions for 1,596 yards and 10 scores.

# ALL-TIME FRANCHISE PASSING LEADERS

Ryan Tannehill now ranks among the Titans/Oilers career passing leaders in several categories. He owns the franchise's top passer rating and top completion percentage among all qualifiers (minimum 1,500 attempts).

#### Franchise career passer rating leaders (min. 1,500 attempts):

Pla	yer	Years	Passer Rating	
1.	Ryan Tannehill	2019-2023	100.5	
2.	Marcus Mariota	2015-2019	89.6	
3.	Steve McNair	1995-2005	83.3	
4.	Warren Moon	1984-1993	80.4	
5.	George Blanda	1960-1966	62.5	
6.	Dan Pastorini	1971-1979	61.0	

# Franchise career completion percentage leaders (min. 1,500 attempts):

Pla	yer	Years	Completion %	
1.	Ryan Tannehill	2019-2023	66.9	
2.	Marcus Mariota	2015-2019	62.9	
3.	Steve McNair	1995-2005	59.5	
4.	Warren Moon	1984-1993	57.9	
5.	Dan Pastorini	1971-1979	51.5	
6.	George Blanda	1960-1966	48.4	

#### Franchise career passing yardage leaders:

Play	ver .	Years	Passing Yards	
1.	Warren Moon	1984-1993	33,685	
2.	Steve McNair	1995-2005	27,141	
3.	George Blanda	1960-1966	19,149	
4.	Dan Pastorini	1971-1979	16,846	
5.	Marcus Mariota	2015-2019	13,207	
6.	Ryan Tannehill	2019-2023	12,831	

#### Franchise career passing touchdown leaders:

Pla	yer	Years	Passing TDs				
1.	Warren Moon	1984-1993	196				
2.	George Blanda	1960-1966	165				
3.	Steve McNair	1995-2005	156				
4.	Dan Pastorini	1971–1979	96				
5.	Ryan Tannehill	2019-2023	89				
6.	Marcus Mariota	2015–2019	76				

**GAME PREVIEW** 

Tannehill's Career Regular Season Statistics (2012-18 with Miami):

						Passing											R	ushing		
Year	G	S	Att	Cmp	Pct	Yds	Yd/Att	TD	TD%	Int	Int%	Lg	Sack	Lost	Rate	Att	Yds	Avg	Lg	TD
2012	16	16	484	282	58.3	3,294	6.8	12	2.5	13	2.7	80	35	234	76.1	49	211	4.3	31	2
2013	16	16	588	355	60.4	3,913	6.7	24	4.1	17	2.9	67	58	399	81.7	40	238	6.0	48	1
2014	16	16	590	392	66.4	4,045	6.9	27	4.6	12	2.0	50	46	337	92.8	56	311	5.6	40	1
2015	16	16	586	363	61.9	4,208	7.2	24	4.1	12	2.0	54	45	420	88.7	32	141	4.4	28	1
2016	13	13	389	261	67.1	2,995	7.7	19	4.9	12	3.1	74	29	216	93.5	39	164	4.2	18	1
2017	0	0						li	njured F	Reserv	/e									
2018	11	11	274	176	64.2	1,979	7.2	17	6.2	9	3.3	75	35	279	92.7	32	145	4.5	20	0
2019	12	10	286	201	70.3	2,742	9.6	22	7.7	6	2.1	91	31	212	117.5	43	185	4.3	25	4
2020	16	16	481	315	65.5	3,819	7.9	33	6.9	7	1.5	75	24	173	106.5	43	266	6.2	45	7
2021	17	17	531	357	67.2	3,734	7.0	21	4.0	14	2.6	57t	47	327	89.6	55	270	4.9	28	7
2022	12	12	325	212	65.2	2,536	7.8	13	4.0	6	1.8	69	33	238	94.6	34	98	2.9	17	2
Totals	145	143	4,534	2,914	64.3	33,265	7.3	212	4.7	108	2.4	91t	383	2,835	91.9	423	2,029	4.8	48	26

Preseason Game 1: Titans at Bears

#### Tannehill's Career Postseason Statistics:

					P	assing										I	R	ushing		
Year	G	S	Att	Cmp	Pct	Yds	Yd/Att	TD	TD%	Int	Int%	Lg	Sack	Lost	Rate	Att	Yds	Avg	Lg	TD
2016	0	0	0	0	-	0	-	0	-	0	-	-	0	0	-	0	0	-	-	0
2019	3	3	60	36	60.0	369	6.2	5	8.3	1	1.7	45	5	40	98.5	13	35	2.7	9	1
2020	1	1	26	18	69.2	165	6.3	1	3.8	1	3.8	35	1	7	83.0	2	6	3.0	4	0
2021	1	1	24	15	62.5	220	9.2	1	4.2	3	12.5	41	1	7	66.7	3	12	4.0	8	0
Totals	5	5	110	69	62.7	754	6.9	7	6.4	5	4.5	45t	7	54	85.2	18	53	2.9	9	1

Tannehill's Regular Season Single-Game Highs:

**Attempts -** 58 at N.Y. Jets (11/29/15)

Completions - 35 (Twice, last vs. Houston, 11/21/21)

Passing Yards - 431 at Arizona (9/30/12)

Touchdown Passes - 4 (Five times, last at Houston, 1/9/22)

Long Completion - 91t at Oakland (12/8/19)

Completion Percentage - 81.5 at Green Bay (11/17/22)

Passer Rating - 155.3 vs. Oakland (9/23/18)

Rushing Attempts - 8 (Twice, last at N.Y. Jets, 9/16/18)

Rushing Yards - 56 (Twice, last vs. Indianapolis, 9/26/21)

Long Rush - 48 at Pittsburgh (12/8/13)

Rushing Touchdowns - 2 (Three times, last at Houston, 1/3/21)

#### Tannehill's Playoff Single-Game Highs:

Attempts - 31 at Kansas City (1/19/20)

Completions - 21 at Kansas City (1/19/20)

Passing Yards - 220 vs. Cincinnati (1/22/22)

Touchdown Passes - 2 (Twice, last at Kansas City, 1/19/20)

Long Completion - 45t at Baltimore (1/11/20)

Completion Percentage - 69.2 vs. Baltimore (1/10/21)

Passer Rating - 108.1 at Kansas City (1/19/20)

Rushing Attempts - 6 at Baltimore (1/11/20)

Rushing Yards - 13 at Baltimore (1/11/20)

Long Rush - 9 at Baltimore (1/11/20)

Rushing Touchdowns - 1 at Baltimore (1/11/20)

# A NEW START

Since Ryan Tannehill's first start with the Titans, which took place Oct. 20, 2019 against the Los Angeles Chargers, he has been one of the NFL's passing leaders in several categories. From that week through the 2022 season, his 100.7 passer rating ranked fourth in the NFL behind only Aaron Rodgers (106.0), Patrick Mahomes (103.3) and Jimmy Garoppolo (100.8).

Highest passer rating among active players since Ryan Tannehill became the Titans starter in Week 7 of 2019 (minimum 14 attempts per team game):

Play	Player		Cmp	Pct	Yds	TD	Int	Rating
1.	Aaron Rodgers	1,949	1,304	66.9%	14,521	129	23	106.0
2.	Patrick Mahomes	2,148	1,433	66.7%	16,756	128	35	103.3
3.	Jimmy Garoppolo	1,219	829	68.0%	10,158	63	29	100.8
4.	Ryan Tannehill	1,607	1,072	66.7%	12,687	89	32	100.7
	Kirk Cousins	2,009	1,344	66.9%	15,262	114	37	100.7
6.	Deshaun Watson	1,008	674	66.9%	8,133	54	21	100.6
7.	Joe Burrow	1,530	1,044	68.2%	11,774	82	31	100.4
8.	Dak Prescott	1,597	1,063	66.6%	12,183	88	34	98.8
9.	Matthew Stafford	1,550	1,030	66.5%	12,169	87	38	98.7
10.	Lamar Jackson	1,290	829	64.3%	9,501	84	30	98.3



Preseason Game 1: Titans at Bears

# TennesseeTitans.com/Media

# **QB WINNING PERCENTAGE SINCE 2019**

Since the time he took over as the starting quarterback for the Titans in Week 7 of the 2019 season, Ryan Tannehill built one of the NFL's best records. From 2019 through 2022, his .655 winning percentage ranked eighth in the NFL among all signal callers with at least 25 starts during that

Highest winning percentage by starting quarterbacks from 2019 to 2022 (minimum 25 starts):

Qua	arterback	Starts	W	L	T	Win Pct.
1.	Patrick Mahomes	63	51	12	0	.810
2.	Josh Allen	65	47	18	0	.723
3.	Aaron Rodgers	65	47	18	0	.723
4.	Lamar Jackson	54	39	15	0	.722
5.	Jimmy Garoppolo	47	32	15	0	.681
6.	Jalen Hurts	34	23	11	0	.676
7.	Tom Brady	66	44	22	0	.667
8.	Ryan Tannehill	55	36	19	0	.655
9.	Ben Roethlisberger	33	21	12	0	.636
10.	Tua Tagovailoa	34	21	13	0	.618

# **QB WINS, FIRST FOUR SEASONS**

In 2022, Titans guarterback Ryan Tannehill improved to 36-19 as a starter since he was traded from the Dolphins to the Titans in 2019.

Tannehill is off to arguably the best beginning to any quarterback's tenure in franchise history. He has more regular season wins-36-than any other starting signal caller in franchise history over the player's first four years with the club, surpassing George Blanda, who won 34 regular season starts for the Oilers from 1960 to 1963.

Tannehill moved past Vince Young (30 wins) for fifth place on the team's all-time wins list for starting quarterbacks. He trails only Steve McNair (76), Warren Moon (70), Dan Pastorini (53) and Blanda (44).

Most wins by a starting quarterback in his first four regular seasons with the Titans/Oilers franchise:

				V	vins in .	••	
Qua	arterback	Years 1-4	Year 1	Year 2	Year 3	Year 4	Total
1.	Ryan Tannehill	2019-2022	7	11	12	6	36
2.	George Blanda	1960-1963	8	9	11	6	34
3.	Marcus Mariota	2015-2018	3	8	9	7	27
4.	Vince Young	2006-2009	8	9	1	8	26
5.	Steve McNair	1995-1998	2	2	8	8	20
	Warren Moon	1984-1987	3	4	5	7	19



# **RYAN TANNEHILL'S** STARTING RECORD WHEN ...

	R	egular Seas	on	Playoff
Record When Tannehill	2022	2019-22	Career	Career
Starts at quarterback	6-6	36-19	78-65	2-3
Starts vs. division opponents	2-1	15-4	28-23	0-0
Passes for 300 or more yards	1-0	6-3	12-13	0-0
Completes 1 or more TD passes	<b>5</b> 5-3	31-15	68-46	2-3
Completes 2 or more TD passes	3-2	22-7	49-19	1-1
Completes 3 or more TD passes	s 0-0	9-2	20-5	0-0
Starts and passes for no INTs	4-3	24-7	49-22	1-1
Completes 70.0% of his passes	3-0	19-1	38-6	0-0
Has a passer rating of 80.0+	6-4	33-12	70-32	1-1
Has a passer rating of 90.0+	5-4	31-9	63-17	1-1
Has a passer rating of 100.0+	2-1	24-4	42-8	1-1
Sacked 0 times	0-0	4-0	7-3	0-0
Rushes for 1 or more TDs		11-6	13-10	1-0
Rushes for 2 or more TDs	0-0	3-0	3-0	0-0
Rushes and Passes for 1 TD	1-0	9-4	10-5	1-0

# **RUSHING EFFICIENCY AMONG QBs**

Titans quarterback Ryan Tannehill's ability to rush efficiently has reaped benefits since he arrived in Tennessee. From 2019 through 2021. he had 69 first downs on 106 total non-kneel-down rushing attempts, and in that time period, his 65.1 percent conversion rate was the best in the league among signal callers with 50 such attempts.

Tannehill also ranked third in the NFL from 2019 through 2021 with 18 rushing touchdowns. Only Josh Allen (23) and Kyler Murray (20) had

Highest percentage of rushing attempts for first downs by quarterbacks from 2019 to 2022 (kneel-downs excluded; minimum 50 non-kneel-down attempts):

		Rush			First	First Down
Qua	rterback	Att	Yards	TD	Down	Pct.
1.	Ryan Tannehill	128	865	20	81	63.3%
2.	Tom Brady	54	166	9	33	61.1%
3.	Jacoby Brissett	120	578	10	66	55.0%
4.	Jimmy Garoppolo	81	207	6	42	51.9%
5.	Kirk Cousins	87	479	5	43	49.4%
6.	Justin Herbert	132	722	8	65	49.2%
7.	Josh Allen	393	2,525	30	189	48.1%
8.	Jameis Winston	74	457	2	35	47.3%
	Patrick Mahomes	182	1,318	10	86	47.3%
10.	Joe Burrow	119	550	10	55	46.2%

Most rushing touchdowns by quarterback from 2019 to 2022:

Qua	arterback	Rush TD	
1.	Josh Allen	30	
2.	Jalen Hurts	26	
3.	Kyler Murray	23	
4.	Ryan Tannehill	20	
5.	Lamar Jackson	19	
6.	Cam Newton	17	
7.	Daniel Jones	12	
8.	Deshaun Watson	11	
	Sam Darnold	11	
10.	(five tied)	10	

# **2020 NFL PASSING LEADERS**

Preseason Game 1: Titans at Bears

Ryan Tannehill finished among the 2020 NFL passing leaders in several categories.

#### Highest passer rating in 2020 (qualifiers only):

Play	/er	Team	Passer Rating
1.	Aaron Rodgers	Green Bay Packers	121.5
2.	Deshaun Watson	Houston Texans	112.4
3.	Patrick Mahomes	Kansas City Chiefs	108.2
4.	Josh Allen	Buffalo Bills	107.2
5.	Ryan Tannehill	Tennessee Titans	106.5
6.	Drew Brees	New Orleans Saints	106.4
7.	Russell Wilson	Seattle Seahawks	105.1
8.	Kirk Cousins	Minnesota Vikings	105.0
9.	Tom Brady	Tampa Bay Buccanee	ers 102.2
10.	Derek Carr	Las Vegas Raiders	101.4

#### Most touchdown passes in 2020:

Play	ver er	Team	TD Passes
1.	Aaron Rodgers	Green Bay Packers	48
2.	Russell Wilson	Seattle Seahawks	40
	Tom Brady	Tampa Bay Buccaneer	s 40
4.	Patrick Mahomes	Kansas City Chiefs	38
5.	Josh Allen	Buffalo Bills	37
6.	Kirk Cousins	Minnesota Vikings	35
7.	Ryan Tannehill	Tennessee Titans	33
	Deshaun Watson	Houston Texans	33
	Ben Roethlisberger	Pittsburgh Steelers	33
10.	Justin Herbert	Los Angeles Chargers	31

#### Highest passing average in 2020 (yards per attempt):

Pla	yer	Team	Yards/Att	
1.	Deshaun Watson	Houston Texans	8.9	
2.	Kirk Cousins	Minnesota Vikings	8.3	
3.	Aaron Rodgers	Green Bay Packers	8.2	
4.	Patrick Mahomes	Kansas City Chiefs	8.1	
5.	Josh Allen	Buffalo Bills	7.9	
	Ryan Tannehill	Tennessee Titans	7.9	
	Derek Carr	Las Vegas Raiders	7.9	
8.	Ryan Fitzpatrick	Miami Dolphins	7.8	
9.	Matthew Stafford	Detroit Lions	7.7	
	Philip Rivers	Indianapolis Colts	7.7	

#### Highest touchdown-to-interception ratio in 2020:

Play	/er	Team	TDs per INT
1.	Aaron Rodgers	Green Bay Packers	9.60
2.	Patrick Mahomes	Kansas City Chiefs	6.33
3.	Ryan Tannehill	Tennessee Titans	4.71
	Deshaun Watson	Houston Texans	4.71
5.	Drew Brees	New Orleans Saints	4.00
6.	Josh Allen	Buffalo Bills	3.70
7.	Tom Brady	Tampa Bay Buccaneer	rs 3.33
8.	Ben Roethlisberger	Pittsburgh Steelers	3.30
9.	Baker Mayfield	Cleveland Browns	3.25
10.	Gardner Minshew	Jacksonville Jaguars	3.20



# SINGLE-SEASON FRANCHISE RECORDS

Ryan Tannehill has enjoyed one of the finest three-year statistical runs of any quarterback in Titans/Oilers franchise history. His performances have ranked among the franchise greats in several passing categories, including his 3,734 passing yards in 2021 (fourth in franchise history) and 67.2 completion percentage (third).

In 2019, Tannehill's passer rating of 117.5 ranked first in the NFL and was one of three major single-season passing records he set for the franchise. He also established new benchmarks for completion percentage (70.3) and passing average (9.6).

#### Single-season <u>passing yardage</u> leaders, franchise history:

Pla	yer	Season	Pass Yards	
1.	Warren Moon	1991	4,690	
2.	Warren Moon	1990	4,689	
3.	Ryan Tannehill	2020	3,819	
4.	Ryan Tannehill	2021	3,734	
5.	Warren Moon	1989	3,631	

#### Single-season touchdown pass leaders, franchise history:

Pla	yer	Season	TD Passes	
1.	George Blanda	1961	36	
2.	Ryan Tannehill	2020	33	
	Warren Moon	1990	33	
4.	George Blanda	1962	27	
5.	Marcus Mariota	2016	26	

#### Single-season passer rating leaders, franchise history:

Play	er	Season	Rating	
1.	Ryan Tannehill	2019	117.5	
2.	Ryan Tannehill	2020	106.5	
3.	Steve McNair	2003	100.4	
4.	Warren Moon	1990	96.8	
5.	Marcus Mariota	2016	95.6	

#### Single-season completion percentage leaders, franchise history:

Pla	yer	Season	Comp Pct	
1.	Ryan Tannehill	2019	70.3	
2.	Marcus Mariota	2018	68.9	
3.	Ryan Tannehill	2021	67.2	
4.	Cody Carlson	1992	65.6	
5.	Ryan Tannehill	2020	65.5	

#### Single-season passing average leaders (yards per attempt), franchise history:

Pla	yer	Season	Yards/Att	
1.	Ryan Tannehill	2019	9.6	
2.	George Blanda	1961	9.2	
3.	Steve McNair	2003	8.0	
	Warren Moon	1990	8.0	
5.	Ryan Tannehill	2020	7.9	
	Warren Moon	1988	7.9	

## Single-season combined passing and rushing touchdown leaders, franchise history:

	Season	Pass + Rush TD	
Tannehill	2020	40	
ge Blanda	1961	36	
en Moon	1990	35	
Tannehill	2021	28	
e McNair	2003	28	
us Mariota	2016	28	
ge Blanda	1960	28	
֡	n Tannehill ge Blanda en Moon n Tannehill e McNair us Mariota ge Blanda	Tannehill   2020     ge Blanda   1961     en Moon   1990     Tannehill   2021     e McNair   2003     us Mariota   2016	Tannehill     2020     40       ge Blanda     1961     36       en Moon     1990     35       Tannehill     2021     28       e McNair     2003     28       us Mariota     2016     28

Preseason Game 1: Titans at Bears

# TANNEHILL'S CAREER 300-YARD PASSING GAMES

Date	Орр	W/L	Att	Cmp	Pct	Yds	TD	Int	Rtg
9/30/12	at Arizona	L	41	26	63.4	431	1	2	86.5
12/21/14	Minnesota	W	47	35	74.5	396	4	1	118.7
12/8/19	at Oakland	W	27	21	77.8	391	3	1	140.4
12/6/20	Cleveland	L	45	29	64.4	389	3		104.8
9/18/16	at New England	L	45	32	71.1	387	2	2	93.5
10/18/20	Houston	W	41	30	73.2	366	4	1	122.6
9/20/15	at Jacksonville	L	44	30	68.2	359	2	0	108.0
11/29/15	at N.Y. Jets	L	58	33	56.9	351	3		84.8
1/3/16	New England	W	38	25	65.8	350	2	0	112.8
9/19/21	at Seattle	W	40	27	67.5	347	0	0	94.5
12/14/14	at New England	L	47	29	61.7	346	1	2	73.5
11/17/22	at Green Bay	W	27	22	81.5	333	2	1	127.3
11/3/19	at Carolina	L	39	27	69.2	331	1	2	82.3
12/1/13	at N.Y. Jets	W	43	28	65.1	331	2	1	94.2
12/27/15	Indianapolis	L	38	26	68.4	329	0	1	84.2
11/21/21	Houston	L	52	35	67.3	323		4	58.4
9/27/20	at Minnesota	W	37	23	62.2	321	0		78.8
9/25/16	Cleveland	W	39	25	64.1	319	3	2	93.9
9/15/13	at Indianapolis	W	34	23	67.6	319		0	107.4
10/20/19	L.A. Chargers	W	29	23	79.3	312	2		120.1
12/15/13	New England	W	37	25	67.6	312	3	0	120.6
11/24/13	Carolina	L	42	28	66.7	310	1	1	86.4
11/8/15	at Buffalo	L	35	26	74.3	307	0	0	100.5
10/6/13	Baltimore	L	40	21	52.5	307	1	0	86.1
10/29/15	at New England	L	44	28	63.6	300	0	2	64.6

# **TEAM SINGLE-GAME PASSER RATING**

On Dec. 20, 2020, **Ryan Tannehill** recorded a 145.8 passer rating against the Detroit Lions. It qualified as the seventh best single-game passer rating in franchise history (minimum 20 attempts) and was Tannehill's second-highest passer rating in a qualifying game (155.3 vs. Oakland on Sept. 23, 2018).

On Sept. 20, 2020, Tannehill posted a 145.7 passer rating against the Jacksonville Jaguars that at the time ranked seventh in team history.

Highest single-game passer ratings in franchise history (min. 20 attempts):

/er	Opp	Date	Att	Cmp	Yds	TD	Int	Rtg
Chris Chandler	at Cin	9/24/95	26	23	352	4	0	158.3
Marcus Mariota	GB	11/13/16	26	19	295	4	0	149.8
Marcus Mariota	Jax	10/27/16	22	18	270	2	0	148.1
Marcus Mariota	at Hou	11/26/18	23	22	303	2	0	147.7
Steve McNair	Hou	10/12/03	27	18	421	3	0	146.8
Warren Moon	at Cle	11/18/90	32	24	322	5	0	146.1
Ryan Tannehill	Det	12/20/20	27	21	273	3	0	145.8
Ryan Tannehill	Jax	9/20/20	24	18	239	4	0	145.7
Warren Moon	Buf	11/26/90	22	16	300	2	0	145.1
Chris Chandler	Den	11/26/95	26	18	280	3	0	143.1
	Chris Chandler Marcus Mariota Marcus Mariota Marcus Mariota Steve McNair Warren Moon Ryan Tannehill Ryan Tannehill Warren Moon	Chris Chandler at Cin Marcus Mariota GB Marcus Mariota at Hou Steve McNair Hou Warren Moon at Cle Ryan Tannehill Jax Warren Moon Buf	Chris Chandler Marcus Mariota       at Cin GB       9/24/95         Marcus Mariota       Jax       10/27/16         Marcus Mariota       at Hou       11/26/18         Steve McNair       Hou       10/12/03         Warren Moon       at Cle       11/18/90         Ryan Tannehill       Det       12/20/20         Ryan Tannehill       Jax       9/20/20         Warren Moon       Buf       11/26/90	Chris Chandler Marcus Mariota       at Cin       9/24/95       26         Marcus Mariota       GB       11/13/16       26         Marcus Mariota       at Hou       10/27/16       22         Marcus Mariota       at Hou       11/26/18       23         Steve McNair       Hou       10/12/03       27         Warren Moon       at Cle       11/18/90       32         Ryan Tannehill       Det       12/20/20       27         Ryan Tannehill       Jax       9/20/20       24         Warren Moon       Buf       11/26/90       22	Chris Chandler         at Cin         9/24/95         26         23           Marcus Mariota         GB         11/13/16         26         19           Marcus Mariota         Jax         10/27/16         22         18           Marcus Mariota         at Hou         11/26/18         23         22           Steve McNair         Hou         10/12/03         27         18           Warren Moon         at Cle         11/18/90         32         24           Ryan Tannehill         Det         12/20/20         27         21           Ryan Tannehill         Jax         9/20/20         24         18           Warren Moon         Buf         11/26/90         22         16	Chris Chandler         at Cin         9/24/95         26         23         352           Marcus Mariota         GB         11/13/16         26         19         295           Marcus Mariota         Jax         10/27/16         22         18         270           Marcus Mariota         at Hou         11/26/18         23         22         303           Steve McNair         Hou         10/12/03         27         18         421           Warren Moon         at Cle         11/18/90         32         24         322           Ryan Tannehill         Det         12/20/20         27         21         273           Ryan Tannehill         Jax         9/20/20         24         18         239           Warren Moon         Buf         11/26/90         22         16         300	Chris Chandler       at Cin       9/24/95       26       23       352       4         Marcus Mariota       GB       11/13/16       26       19       295       4         Marcus Mariota       Jax       10/27/16       22       18       270       2         Marcus Mariota       at Hou       11/26/18       23       22       303       2         Steve McNair       Hou       10/12/03       27       18       421       3         Warren Moon       at Cle       11/18/90       32       24       322       5         Ryan Tannehill       Det       12/20/20       27       21       273       3         Ryan Tannehill       Jax       9/20/20       24       18       239       4         Warren Moon       Buf       11/26/90       22       16       300       2	Chris Chandler         at Cin         9/24/95         26         23         352         4         0           Marcus Mariota         GB         11/13/16         26         19         295         4         0           Marcus Mariota         Jax         10/27/16         22         18         270         2         0           Marcus Mariota         at Hou         11/26/18         23         22         303         2         0           Steve McNair         Hou         10/12/03         27         18         421         3         0           Warren Moon         at Cle         11/18/90         32         24         322         5         0           Ryan Tannehill         Det         12/20/20         27         21         273         3         0           Ryan Tannehill         Jax         9/20/20         24         18         239         4         0           Warren Moon         Buf         11/26/90         22         16         300         2         0



# **LEADING VETERAN QBS ON NEW TEAMS**

In 2019, **Ryan Tannehill** set a new standard for veteran quarterbacks in their first year with a new team. Tannehill, who was acquired in a trade after seven years with the Miami Dolphins, had a passer rating of 117.5. No quarterback has ever finished with a passer rating that high in his first season with a new team after playing at least one year with another team.

**Brett Favre** held the distinction until 2019. In 2009, Favre's 107.2 passer rating with the Minnesota Vikings became the best figure in league annals by a veteran in his first campaign with a new club.

Highest passer rating in a veteran's first season with a new team (through 2019):

Play	/er	Season	New Team	Former Team	Rating
1.	Ryan Tannehill	2019	Tennessee	Miami	117.5
2.	Brett Favre	2009	Minnesota	N.Y. Jets	107.2
3.	Peyton Manning	2012	Denver	Indianapolis	105.8
4.	Vinny Testaverde	1998	N.Y. Jets	Baltimore	101.6
5.	Kirk Cousins	2018	Minnesota	Washington	99.7
6.	Tyrod Taylor	2015	Buffalo	Baltimore	99.4
7.	Sam Bradford	2016	Minnesota	Philadelphia	99.3
8.	Len Dawson	1962	Dallas Texans	Cleveland	98.3
	Case Keenum	2017	Minnesota	L.A. Rams	98.3
10.	Brian Griese	2004	Tampa Bay	Miami	97.5

# **SINGLE-SEASON NFL LEADERS**

**Ryan Tannehill** established the fourth-highest single-season passer rating in NFL history in 2019. His 117.5 passer rating is surpassed in league annals by only **Aaron Rodgers**' 122.5 passer rating in 2011, **Peyton Manning's** 121.1 in 2004 and **Nick Foles**' 119.2 in 2013.

Meanwhile, his 9.6-yard passing average tied for eighth in NFL annals.

NFL all-time single-season passer rating leaders (through 2019):

Play	yer	Team	Season	Rating
1.	Aaron Rodgers	Green Bay Packers	2011	122.5
2.	Peyton Manning	Indianapolis Colts	2004	121.1
3.	Nick Foles	Philadelphia Eagles	2013	119.2
4.	Ryan Tannehill	Tennessee Titans	2019	117.5
5.	Tom Brady	New England Patriots	2007	117.2
6.	Matt Ryan	Atlanta Falcons	2016	117.1
7.	Drew Brees	New Orleans Saints	2019	116.3
8.	Drew Brees	New Orleans Saints	2018	115.7
9.	Peyton Manning	Denver Broncos	2013	115.1
10.	Patrick Mahomes	Kansas City Chiefs	2018	113.8

#### NFL all-time single-season passing average leaders (through 2019):

Play	yer	Team	Season	Yds/Att
1.	Sid Luckman	Chicago Bears	1943	10.9
2.	Otto Graham	Cleveland Browns	1953	10.6
3.	Otto Graham	Cleveland Browns	1947	10.2
4.	Norm Van Brocklin	Los Angeles Rams	1954	10.1
5.	Ed Brown	Chicago Bears	1956	9.9
	Kurt Warner	St. Louis Rams	2000	9.9
7.	Otto Graham	Cleveland Browns	1949	9.8
8.	Chris Chandler	Atlanta Falcons	1998	9.6
	Ryan Fitzpatrick	Tampa Bay Buccaneers	2018	9.6
	Ryan Tannehill	Tennessee Titans	2019	9.6

# **2019 NFL PASSING LEADERS**

**Ryan Tannehill** led the NFL in 2019 with a 117.5 passer rating and a 9.6-yard passing average. He also placed third in completion percentage (70.3) and second in touchdown percentage (7.7).

Tannehill became the organization's only quarterback other than **Steve McNair** in 2003 to lead the NFL in passer rating. New Orleans' **Drew Brees** finished in second place behind Tannehill with a 116.3 passer rating.

#### Highest passer rating in 2019 (qualifiers only):

PI	ayer	Team	Passer Rating	
1.	Ryan Tannehill	Tennessee Titans	117.5	
2.	Drew Brees	New Orleans Saints	116.3	
3.	Lamar Jackson	Baltimore Ravens	113.3	
4.	Kirk Cousins	Minnesota Vikings	107.4	
5.	Russell Wilson	Seattle Seahawks	106.3	
6.	Matthew Stafford	Detroit Lions	106.0	
7.	Patrick Mahomes	Kansas City Chiefs	105.3	
8.	Jimmy Garoppolo	San Francisco 49ers	102.0	
9.	Derek Carr	Oakland Raiders	100.8	
10	. Dak Prescott	Dallas Cowboys	99.7	

#### Highest completion percentage in 2019 (qualifiers only):

Play	yer	Team	Comp. Pct.
1.	Drew Brees	New Orleans Saints	74.3
2.	Derek Carr	Oakland Raiders	70.4
3.	Ryan Tannehill	Tennessee Titans	70.3
4.	Kirk Cousins	Minnesota Vikings	69.1
	Jimmy Garoppolo	San Francisco 49ers	69.1
6.	Deshaun Watson	Houston Texans	67.3
7.	Matt Ryan	Atlanta Falcons	66.2
8.	Russell Wilson	Seattle Seahawks	66.1
	Lamar Jackson	Baltimore Ravens	66.1
10.	Philip Rivers	Los Angeles Chargers	66.0

#### Highest passing average in 2019 (yards per attempt; qualifiers only):

Plaver		Team	Yards/Att.	
1.	Ryan Tannehill	Tennessee Titans	9.6	
2.	Matthew Stafford	Detroit Lions	8.6	
3.	Jimmy Garoppolo	San Francisco 49ers	8.4	
4.	Patrick Mahomes	Kansas City Chiefs	8.3	
5.	Dak Prescott	Dallas Cowboys	8.2	
	Jameis Winston	Tampa Bay Buccaneers	8.2	
7.	Kirk Cousins	Minnesota Vikings	8.1	
8.	Russell Wilson	Seattle Seahawks	8.0	
9.	Derek Carr	Oakland Raiders	7.9	
	Drew Brees	New Orleans Saints	7.9	

#### Highest touchdown percentage in 2019 (qualifiers only):

Pla	yer	Team	TD Pct.	
1.	Lamar Jackson	Baltimore Ravens	9.0	
2.	Ryan Tannehill	Tennessee Titans	7.7	
3.	Drew Brees	New Orleans Saints	7.1	
4.	Matthew Stafford	Detroit Lions	6.5	
5.	Russell Wilson	Seattle Seahawks	6.0	
6.	Kirk Cousins	Minnesota Vikings	5.9	
7.	Jimmy Garoppolo	San Francisco 49ers	5.7	
8.	Patrick Mahomes	Kansas City Chiefs	5.4	
9.	Jameis Winston	Tampa Bay Buccaneers	5.3	
	Deshaun Watson	Houston Texans	5.3	

# **GAMES WITH A 130 PASSER RATING**

During the 2019 campaign, **Ryan Tannehill** produced a streak of four consecutive games with a passer rating greater than 130. The run included a 133.9 passer rating against the Kansas City Chiefs (Nov. 10), a 155.8 against the Jacksonville Jaguars (Nov. 24), a 131.2 at the Indianapolis Colts (Dec. 1) and a 140.4 at the Oakland Raiders (Dec. 8).

In franchise history, no quarterback prior to Tannehill had ever produced four consecutive starts with a passer rating of 130 or better (minimum 10 attempts per game). **Marcus Mariota** (2016) was the most recent of six Titans/Oilers signal callers to do so for three games before Tannehill.

Most consecutive games in a single season with a 130 passer rating, franchise history (minimum 10 attempts each game):

Player		Dates	Games	
1.	Ryan Tannehill	Nov. 10-Dec. 8, 2019	4	
2.	Marcus Mariota	Nov. 13-Nov. 27, 2016	3	
	Ryan Fitzpatrick	Nov. 10-Nov. 24, 2013	3	
	Steve McNair	Dec. 2-Dec. 16, 2001	3	
	Warren Moon	Oct. 22-Nov. 5, 1989	3	
	Dan Pastorini	Nov. 11-Nov. 22, 1979	3	
	George Blanda	Dec. 3-Dec. 17, 1961	3	

Tannehill joined **Russell Wilson** (2015) and **John Hadl** (1973) as the only players in NFL history to register four consecutive games with a minimum of 10 pass attempts and a passer rating of at least 130.

Most consecutive games in a single season with a 130 passer rating, NFL history (through 2019; minimum 10 attempts each game):

Player		Team	Dates	Games
1.	Ryan Tannehill	Tennessee	Nov. 10-Dec. 8, 2019	4
	Russell Wilson	Seattle	Nov. 22-Dec. 13, 2015	4
	John Hadl	L.A. Rams	Sept. 16-Oct. 7, 1973	4
4.	(several tied)			3

Tannehill registered a total of six single-game passer ratings of 130 or greater in only 10 starts during the 2019 regular season. He tied Wilson with the most such performances in 2019 and also tied for the most by any NFL starting quarterback in any season since 1960. Green Bay's **Aaron Rodgers** (2011) and Dallas' **Tony Romo** (2014) are the only other quarterbacks to accomplish the feat.

In franchise history, former Oilers quarterback **Chris Chandler** previously had the most season games with a 130-plus passer rating, with four in 1995.

Most starts by a quarterback with a passer rating of 130.0 or greater, 1960–2019:

Pla	yer	Season	Team	Games
1.	Ryan Tannehill	2019	Tennessee Titans	6
	Russell Wilson	2019	Seattle Seahawks	6
	Tony Romo	2014	Dallas Cowboys	6
	Aaron Rodgers	2011	Green Bay Packers	6
5.	(seven tied)		•	5

# **MOST TD PASSES IN A POSTSEASON**

During the 2019 playoffs, **Ryan Tannehill** completed at least one touchdown pass in all three of the team's games and totaled five touchdown passes. Tannehill tied **Warren Moon's** 1991 franchise record for the most touchdown passes in a single postseason.

Most touchdown passes in a single postseason, franchise history:

yer	Season	TD Passes	
Ryan Tannehill	2019	5	
Warren Moon	1991	5	
Marcus Mariota	2017	4	
Warren Moon	1992	4	
Dan Pastorini	1978	4	
Steve McNair	2002	3	
George Blanda	1960	3	
	Ryan Tannehill Warren Moon Marcus Mariota Warren Moon Dan Pastorini Steve McNair	Ryan Tannehill         2019           Warren Moon         1991           Marcus Mariota         2017           Warren Moon         1992           Dan Pastorini         1978           Steve McNair         2002	Ryan Tannehill         2019         5           Warren Moon         1991         5           Marcus Mariota         2017         4           Warren Moon         1992         4           Dan Pastorini         1978         4           Steve McNair         2002         3

# RYAN TANNEHILL'S GAME-WINNING DRIVES

In his NFL career, guarterback Ryan Tannehill has led 26 game-winning drives in the fourth guarter or overtime, including the regular season and postseason. That includes 13 total games with the Titans from 2019 to 2021.

Per the Elias Sports Bureau, a game-winning drive is defined as when a quarterback's team scores on an offensive possession to put the team ahead (whether tied or from behind) for good in the fourth quarter or overtime.

#### Ryan Tannehill's game-winning drives:

	argest 4th r Deficit/Tie	Score, Star	rt Drive Start	Tannehill's Drive Stats (Att-Cmp-Yds, TD, Rushing)	Drive Totals	Drive End	Game-Winning Scoring Play	Final Score
Dolphins Career	r:							
11/25/12 at Sea	14-21	21-21	1:32	4-3-51, 0 TD, 1 rush for 15 yds	7-65-1:32	0:00	D. Carpenter 43-yard FG	24-21
9/22/13 vs. Atl	20-23	20-23	4:46	12-9-69, 1 TD, 0 rushes	13-75-4:08	0:38	Tannehill 1-yard pass to D. Sims	27-23
12/8/13 at Pit	24-28	24-28	4:31	3-3-25, 1 TD, 0 rushes	4-80-1:38	2:53	Tannehill 12-yard pass to C. Clay	34-28
12/15/13 vs. NE	17-20	17-20	4:07	8-6-66, 1 TD, 0 rushes	9-60-2:52	1:15	Tannehill 14-yard pass to M. Thigpen	24-20
12/1/14 at NYJ	6-13	13-13	5:42	5-4-43, 0 TD, 0 rushes	9-57-3:45	1:57	C. Sturgis 26-yard FG	16-13
11/15/15 at Phi	13-16	13-16	3:09 (3rd Q)	3-3-62, 1 TD, 0 rushes	7-87-3:14	14:55	Tannehill 4-yard pass to J. Landry	20-19
1/3/16 vs. NE	10-10	10-10	9:50	4-4-77, 1 TD, 0 rushes	6-82-2:52	6:58	Tannehill 2-yard pass to J. Cameron	20-10
9/25/16 vs. Cle	24-24	24-24	9:39 (OT)	1-1-32, 0 TD, 0 rushes	3-44-1:13	8:26	J. Ajayi 11-yard run	30-24
10/23/16 vs. Buf	14-17	14-17	7:45	1-1-18, 0 TD, 0 rushes	6-64-3:49	3:56	D. Williams 12-yard run	28-25
11/20/16 at LAR	0-10	7-10	2:11	5-5-53, 1 TD, 0 rushes	7-75-1:35	0:36	Tannehill 9-yard pass to D. Parker	14-10
9/23/18 vs. Oak	14-17	14-17	8:06	0-0-0, 0 TD, 1 rush for 18 yds	2-70-0:48	7:18	A. Wilson end around 52-yard pass to J. Grant	28-20
12/2/18 vs. Buf	14-17	14-17	12:00	3-3-25, 1 TD, 0 rushes	6-75-3:18	8:42	Tannehill 13-yard pass to K. Stllls	21-17
12/9/18 vs. NE	28-33	28-33	0:07	1-1-69, 1 TD, 0 rushes	1-69-0:07	0:00	K. Drake 69-yard pass play by R. Tannehill	34-33
Titans Career:								
10/20/19 vs. LAC	10-10	10-10	5:20 (3rd Q)	8-6-76, 1 TD, 1 rush for 2 yds	14-85-7:09	13:11	Tannehill 5-yard pass to T. Sharpe	23-20
10/27/19 vs. TB	20-23	20-23	13:49	11-9-85, 1 TD, 0 rushes	12-90-6:54	6:55	Tannehill 8-yard pass to A. Brown	27-23
11/10/19 vs. KC	20-29	27-32	1:21	3-2-43, 1 TD, 1 rush for 18 yds	4-61-0:58	14:37	Tannehill 23-yard pass to A. Humphries	35-32
9/14/20 at Den	13-14	13-14	3:05	7-5-40, 0 TD, 0 rushes	12-83-2:48	0:17	Gostkowski 25-yard FG	16-14
9/20/20 vs. Jax	30-30	30-30	3:29	4-2-10, 0 TD, 0 rushes	8-29-1:53	1:36	Gostkowski 49-yard FG	33-30
9/27/20 at Min	25-30	28-30	3:42	5-4-34, 0 TD, 0 rushes	9-44-1:58	1:44	Gostkowski 55-yard FG	31-30
10/18/20 vs. Hou	29-36	36-36	10:00 (OT)	2-2-55, 0 TD, 0 rushes	6-82-3:30	6:30	Henry 5-yard run	42-36
11/22/20 at Bal	13-21	24-24	7:58 (OT)	3-3-36, 0 TD, 0 rushes	6-73-2:37	5:21	Henry 29-yard run	30-24
1/3/21 at Hou	31-35	38-38	0:18	1-1-52, 0 TD, 0 rushes	3-56-0:18	0:00	Sloman 37-yard FG	41-38
9/19/21 at Sea	16-30	30-30	7:19 (OT)	0-0-0, 0 TD, 0 rushes	5-21-2:34	4:45	Bullock 36-yard FG	33-30
10/18/21 vs. Buf	24-31	27-31	8:01	5-5-58, 0 TD, 0 rushes	8-70-4:56	3:05	Henry 13-yard run	34-31
10/31/21 at Ind	21-24	31-31	5:48 (OT)	1-2-13, 0 TD, 0 rushes	4-5-1:45	4:03	Bullock 44-yard FG	34-31
12/23/21 vs. SF	17-17	17-17	2:16	2-2-10, 0 TD, 2 rushes for 22 yds	8-49-2:16	0:04	Bullock 44-yard FG	20-17

# **GAME-WINNING DRIVES FROM 2019–2021**

From the time Ryan Tannehill joined the Titans in 2019 through the end of the 2021 regular season, he directed 13 total game-winning drives. Only Raiders quarterback Derek Carr (14) has more in that time period.

In 2021, Tannehill was credited with four game-winning drives: at Seattle (Sept. 19), against Buffalo (Oct. 18), at Indianapolis (Oct. 31) and against San Francisco (Dec. 23).

Per the Elias Sports Bureau, a game-winning drive is defined as when a quarterback's team scores on an offensive possession to put the team ahead (whether tied or from behind) for good in the fourth guarter or

Quarterbacks with the most game-winning drives from 2019 to 2021 (regular season):

Pla	yer	<b>GW Drives</b>	
1.	Derek Carr	14	
2.	Ryan Tannehill	13	
3.	Ben Roethlisberger	11	
4.	Tom Brady	9	
	Matthew Stafford	9	
	Russell Wilson	9	
7.	Josh Allen	8	
	Kirk Cousins	8	
	Justin Herbert	8	
10.	(five tied)	7	

# **BAUGH, MONTANA & TANNEHILL**

During the 2019 season, Titans quarterback Ryan Tannehill accomplished a statistical feat only reached previously by a pair of Pro Football Hall of Fame quarterbacks.

Tannehill's season statistics included a 70.3 completion percentage and an average of 9.6 yards per passing attempt.

In the history of the NFL, only two previous qualifying passers have enjoyed a season in which they completed at least 70.0 percent of their passes and averaged at least 9.0 yards per attempt: Sammy Baugh and Joe Montana.

Montana led the San Francisco 49ers to a Super Bowl XXIV title and won the NFL MVP award following a 1989 season in which he completed 70.2 percent of his passes (271 of 386) and averaged 9.1 yards per attempt

Baugh directed the Washington Redskins to the NFL Championship game in 1945, while completing 70.3 percent of his passes (128 of 182) and averaging 9.2 yards per attempt (1,669 yards).

Players in NFL history (through 2019) with a completion rate of at least 70.0 percent and a passing average of at least 9.0 yards per attempt (qualifiers only):

Player	Team	Year	Comp %	Yards/Att	
Ryan Tannehill	Tennessee	2019	70.3	9.6	
Joe Montana	San Francisco	1989	70.2	9.1	
Sammy Baugh	Washington	1945	70.3	9.2	

**GAME PREVIEW** 



# **TITANS RUNNING BACKS**

1	No.	Name	Ht	Wt	Exp	College
(	36	Chestnut, Julius	5-11	228	2	Sacred Heart
2	25	Haskins, Hassan	6-2	228	2	Michigan
2	22	Henry, Derrick	6-3	247	8	Alabama
(	32	Spears, Tyjae	5-11	195	R	Tulane
(	33	Ward, Jonathan	6-0	202	4	Central Michigan

# **#22 • RB DERRICK HENRY**

6-3, 247, 8th Year, Alabama Click for complete bio

Running back Derrick Henry is in his eighth NFL season in 2023. He was selected by the Titans with the 45th overall pick in the second round of the 2016 NFL Draft.

From the time he entered the NFL in 2016 through 2022, Henry rushed for 8,335 yards and 78 yards on 1,750 attempts. No NFL player rushed for



Preseason Game 1: Titans at Bears

more yards or touchdowns than he did during that timespan. Henry's 78 career rushing touchdowns and 81 total touchdowns

(three receiving) at the conclusion of the 2022 campaign were the most in franchise history. He also finished the season third in career rushing yards behind only Eddie George (10,009) and Earl Campbell (8,574).

Henry tallied 34 100-yard rushing games from 2016 to 2022 (regular season), which ranks fourth in team annals behind Campbell (39), George (36) and Chris Johnson (35). Additionally, Henry has authored three career postseason performances with 100-plus rushing yards. Henry's six career 200-yard rushing games are tied with O.J. Simpson and Adrian **Peterson** for the most in NFL history, and his six career games with at least 200 rushing yards and at least two rushing touchdowns are the most.

Henry was named to his third Pro Bowl in 2022 after finishing the season with 1,538 yards and 13 touchdowns on 349 rushing attempts (4.4 avg.). He finished second in the NFL in rushing yards behind Las Vegas Raiders tailback Josh Jacobs (1,653). His yardage total was the third-best of his career and ranked sixth in franchise history. With a career-high 398 receiving yards, his 1,936 scrimmage yards ranked fifth in franchise history and was the second-best number of his career (2,141 in 2020). His nine 100-yard rushing games ranked fifth in franchise history.

In 2021, Henry's season was affected by a foot injury that caused him to be placed on injured reserve for the final nine games of the regular season. Prior to the injury, he was leading the NFL with 937 rushing yards and 10 rushing touchdowns, numbers that still ranked ninth and tied for sixth, respectively, at the conclusion of the regular season. He returned to start in the team's divisional playoff contest and rushed for 62 yards and one

Henry was honored in 2021 with his first career nomination for the NFL's Walter Payton Man of the Year Award.

In 2020, Henry was named the Associated Press NFL Offensive Player of the Year after an historic campaign in which he totaled 378 rushing attempts for 2,027 yards and 17 touchdowns. His rushing yardage total established a new franchise record and led the NFL. As the eighth player in NFL annals to hit the 2,000-yard mark, his 2,027 yards finished fifth on the all-time single-season rushing charts. He was recognized with his second consecutive Pro Bowl, named first-team Associated Press All-Pro, and won the FedEx Ground Player of the Year Award for the second consecutive

Henry was a first-time team captain in 2020. He started all 16 regular season games for the first time and became the first player since Tomlinson (2006-07) to lead the NFL in rushing yards in consecutive years. He was the first player in more than 50 years to lead the league in rushing yards, attempts and rushing touchdowns in consecutive seasons and the fifth player ever to do so. The most recent prior to him was Cleveland's Leroy Kelly from 1967 to 1968.

Henry's 17 rushing touchdowns in 2020 set a career high and finished

as the second-best total in franchise history behind Campbell's 19 rushing

In 2019, Henry was named to his first Pro Bowl and added secondteam Associated Press All-Pro honors after leading the NFL in rushing. In 15 games, he totaled 1,540 yards on 303 carries (5.1 avg.), joining Billy Cannon (AFL, 1961), Campbell (1978-80) and Johnson (2009) as the only running backs in franchise history to lead their respective leagues in rushing. At the time, Henry's single-season total ranked fourth in franchise annals behind Johnson's 2009 total (2,006) and Campbell's 1979 (1,697) and 1980 (1,934) performances.

With 16 rushing touchdowns in 2019, Henry tied for the NFL lead (Aaron Jones). Adding his two receiving touchdowns, his 18 total touchdowns were third in the NFL and tied for second in franchise annals (19 by Campbell in 1979; 18 by Bill Groman in 1961).

Henry's performance late in the 2019 season was instrumental in the team's run to the AFC championship game. Over the final six games of the regular season plus three playoff appearances, Henry registered seven 100-yard games. During a three-game stretch (Dec. 29 at Houston, Jan. 4 at New England and Jan. 11 at Baltimore), he became the first player in NFL history to rush for at least 180 yards in three consecutive regular season and/or postseason games.

Henry authored his first career 1,000-yard season in 2018 and the 28th 1,000-yard rushing season in franchise history, totaling 1,059 yards and 12 touchdowns on 215 carries—all then-career highs.

His 2018 rushing yardage ranked second in the AFC to Joe Mixon's 1.168 yards, and he finished seventh in the NFL. Henry's 12 rushing touchdowns tied James Connor for third place in the NFL behind Todd Gurley (17) and Alvin Kamara (14).

Henry was named AFC Offensive Player of the Month for December 2018. His 625 rushing yards in the month were the most by any NFL player in any month during the season.

Against the Jacksonville Jaguars on Dec. 6, 2018, Henry recorded one of the greatest single games in franchise history in front of a national primetime television audience. He broke Johnson's single-game franchise record (228) with 238 rushing yards, including a 99-yard touchdown runone of his four touchdowns in the contest. He joined Tony Dorsett as the only two players in NFL history to rush for a 99-yard score.

In 2017, Henry shared time in the Titans backfield with DeMarco Murray. Henry led the team with 744 rushing yards on 176 carries, and he added 11 receptions for 136 yards and a touchdown. His five rushing touchdowns tied for second on the club.

As a rookie in 2016, Henry played in 15 games with one start, splitting reps in the backfield with Murray. He carried the ball 110 times for 490 yards and five touchdowns and added 137 yards on 13 receptions. Henry became the third rookie for the franchise in the "Titans era" to score at least five touchdowns in a season, joining Vince Young (seven rushing touchdowns in 2006) and Johnson (nine rushing and one receiving in 2008).

The Heisman Trophy winner played three seasons (2013–2015) at the University of Alabama, where he set numerous school and SEC records



while helping his team win a National Championship in 2015. He played in 39 games and totaled 602 carries for 3,591 yards and 42 rushing touchdowns and added 285 yards on 17 career receptions with three receiving scores. During Alabama's victory over Clemson in the 2016 College Football Playoff National Championship, he broke Shaun Alexander's record for most career rushing vards in Alabama history.

In his final collegiate season, Henry rushed for an Alabama and Southeastern Conference record 2,219 yards, which led the nation and ranked fifth in FBS history. He recorded 100-yard rushing games 10 times and had four 200-yard games during the season. His 28 rushing touchdowns were a national best and an SEC record, snapping Tim Tebow and Tre Mason's old mark of 23. In addition to the Heisman, he also won the Doak Walker Award, Walter Camp Award and Maxwell Award, among a multitude of other honors.

Henry is a native of Yulee, Fla.

#### Henry's Career Regular Season Statistics:

Year	GP	GS	Att	Yds	Avg	Lg	TD	Rec	Yds	Avg	Lg	TD
2016	15	2	110	490	4.5	22	5	13	137	10.5	29	0
2017	16	2	176	744	4.2	75t	5	11	136	12.4	66t	1
2018	16	12	215	1,059	4.9	99t	12	15	99	6.6	21	0
2019	15	15	303	1,540	5.1	74t	16	18	206	11.4	75t	2
2020	16	16	378	2,027	5.4	94t	17	19	114	6.0	53	0
2021	8	8	219	937	4.3	76t	10	18	154	8.6	16	0
2022	16	16	349	1,538	4.4	56	13	33	398	12.1	69	0
Totals	102	71	1.750	8.335	4.8	99t	78	127	1.244	9.8	75t	3

#### Henry's Career Postseason Statistics:

Year	GP	GS	Att	Yds	Avg	Lg	TD	Rec	Yds	Avg	Lg	TD
2017	2	2	35	184	5.3	35t	1	5	56	11.2	29	0
2019	3	3	83	446	5.4	66	2	5	21	4.2	22	0
2020	1	1	18	40	2.2	8	0	3	11	3.7	7	0
2021	1	1	20	62	3.1	9	1	0	0	-	-	0
Totals	7	7	156	732	4.7	66	4	13	88	6.8	29	0

#### Henry's Regular Season Single-Game Highs:

Rushing Attempts - 35 at Seattle (9/19/21)

Rushing Yards - 250 at Houston (1/3/21)

Long Rush - 99t vs. Jacksonville (12/6/18)

Rushing Touchdowns - 4 vs. Jacksonville (12/6/18)

Receptions - 6 at Seattle (9/19/21)

Receiving Yards - 79 vs. Cincinnati (11/27/22)

Long Reception - 75t at Cleveland (9/8/19)

Receiving Touchdowns - 1 (Three times, last at Carolina, 11/3/19)

#### Henry's Playoff Single-Game Highs:

Rushing Attempts - 34 at New England (1/4/20)

Rushing Yards - 195 at Baltimore (1/11/20)

Long Rush - 66 at Baltimore (1/11/20)

Rushing Touchdowns - 1 (Four times, last vs. Cincinnati, 1/22/22)

Receptions - 3 (Twice, last vs. Baltimore, 1/10/21)

Receiving Yards - 35 at Kansas City (1/6/18)

Long Reception - 29 at Kansas City (1/6/18)

Receiving Touchdowns - (none)

### 2022 RUSHING LEADERS

Titans running back Derrick Henry ranked second in the NFL in rushing in 2022 with 1,538 yards. He trailed only Raiders running back Josh Jacobs (1,653).

## NFL rushing yardage leaders in 2022:

Play	yer	Team	Rushing Yards
1.	Josh Jacobs	Las Vegas Raiders	1,653
2.	Derrick Henry	Tennessee Titans	1,538
3.	Nick Chubb	Cleveland Browns	1,525
4.	Saquon Barkley	New York Giants	1,312
5.	Miles Sanders	Philadelphia Eagles	1,269
6.	Dalvin Cook	Minnesota Vikings	1,173
7.	Justin Fields	Chicago Bears	1,143
8.	Christian McCaffrey	San Francisco 49ers	1,139
9.	Travis Etienne	Jacksonville Jaguars	1,125
10.	Aaron Jones	Green Bay Packers	1,121

# FRANCHISE ALL-TIME LEADERS

On Dec. 11, 2022, Titans running back Derrick Henry passed Chris Johnson (7,965 career rushing yards) for third place on the franchise's all-time rushing list. Henry trails only Eddie George (10,009) and Earl Campbell (8,574) on the list.

#### Franchise all-time rushing leaders:

Preseason Game 1: Titans at Bears

yer	Seasons	Rushing Yards
Eddie George	1996-2003	10,009
Earl Campbell	1978-1984	8,574
Derrick Henry	2016-2023	8,335
Chris Johnson	2008-2013	7,965
Lorenzo White	1988–1994	4,079
Hoyle Granger	1966-1970,1972	3,514
Steve McNair (QB)	1995–2005	3,439
Mike Rozier	1985–1990	3,426
Charles Tolar	1960-1966	3,277
Ronnie Coleman	1974–1981	2,769
	Eddie George Earl Campbell Derrick Henry Chris Johnson Lorenzo White Hoyle Granger Steve McNair (QB) Mike Rozier Charles Tolar	Eddie George       1996–2003         Earl Campbell       1978–1984         Derrick Henry       2016–2023         Chris Johnson       2008–2013         Lorenzo White       1988–1994         Hoyle Granger       1966–1970,1972         Steve McNair (QB)       1995–2005         Mike Rozier       1985–1990         Charles Tolar       1960–1966

On Nov. 6, 2022, Henry moved into first place in franchise history for career rushing touchdowns. With his 74th rushing touchdown, he passed Campbell (73 career rushing touchdowns) for the franchise lead.

#### Most career rushing touchdowns in franchise history:

Pla	yer	Seasons	Rushing TDs
1.	Derrick Henry	2016-2023	78
2.	Earl Campbell	1978-1984	73
3.	Eddie George	1996-2003	64
4.	Chris Johnson	2008-2013	50
5.	Steve McNair	1995-2005	36
6.	Lorenzo White	1988-1994	29
7.	Mike Rozier	1985-1990	27
8.	LenDale White	2006-2009	24
9.	(three tied)		21

On Oct. 30, 2022, Henry scored two touchdowns at Houston to establish the franchise's all-time career touchdown record. His 75th career touchdown broke George's mark of 74 (64 rushing, 10 receiving), followed Campbell (73 rushing) with 73.

#### Most total touchdowns in franchise history:

Plav	ver	Seasons	Rush TDs	Rec TDs	Ret TDs	Total TDs
1.	Derrick Henry	2016–2023	78	3	0	81
2.	Eddie George	1996-2003	64	10	0	74
3.	Earl Campbell	1978-1984	73	0	0	73
4.	Chris Johnson	2008-2013	50	8	0	58
5.	Charlie Hennigan	1960-1966	0	51	0	51
6.	Ken Burrough	1971-1981	1	47	0	48
	Ernest Givins	1986-1994	1	46	1	48
8.	Drew Hill	1985-1991	0	47	0	47
	Haywood Jeffires	1987-1995	0	47	0	47
10.	Derrick Mason	1997-2004	0	37	3	40

On Dec. 18, 2022, Henry surpassed Campbell (9,292 scrimmage yards) for third place on the franchise's all-time scrimmage yards list. Only George (12,153) and Johnson (9,968) have more than Henry.

#### Most career scrimmage yards in franchise history:

Play	yer	Seasons	Rushing Yards	Receiving Yards	Scrimmage Yards
1.	Eddie George	1996–2003	10,009	2,144	12,153
2.	Chris Johnson	2008-2013	7,965	2,003	9,968
3.	Derrick Henry	2016-2023	8,335	1,244	9,579
4.	Earl Campbell	1978–1984	8,574	718	9,292
5.	Ernest Givins	1986-1994	345	7,935	8,280
6.	Drew Hill	1985-1991	1	7,477	7,478
7.	Ken Burrough	1971-1981	59	6,906	6,965
8.	Charlie Hennigan	1960-1966	0	6,823	6,823
9.	Haywood Jeffires	1987-1995	0	6,119	6,119
10.	Derrick Mason	1997-2004	2	6.114	6.116

# NFL LEADERS SINCE HENRY'S ROOKIE YEAR

Since he entered the NFL as a second-round draft pick in 2016, Derrick Henry leads the NFL in rushing yards. Henry has accomplished the feat despite not being the Titans' regular starter until 2018.

#### NFL rushing yards leaders since 2016:

Play	/er	Rushing Yards	
1.	Derrick Henry	8,335	
2.	Ezekiel Elliott	8,262	
3.	Nick Chubb	6,341	
4.	Dalvin Cook	5,993	
5.	Melvin Gordon	5,821	
6.	Joe Mixon	5,378	
7.	Aaron Jones	5,284	
8.	Alvin Kamara	5,135	
9.	Todd Gurley	4,976	
10.	Mark Ingram	4,916	

Henry leads the NFL in rushing touchdowns since entering the league. From 2016 to 2022, his 78 rushing touchdowns were 10 more than the nextclosest rusher on the list, Ezekiel Elliott (68).

#### NFL rushing touchdown leaders since 2016:

Play	/er	Rushing TDs	
1.	Derrick Henry	78	
2.	Ezekiel Elliott	68	
3.	Todd Gurley	57	
4.	Melvin Gordon	55	
5.	Alvin Kamara	49	
6.	Nick Chubb	48	
7.	Dalvin Cook	47	
	Latavius Murray	47	
9.	James Conner	44	
10.	Aaron Jones	43	

# 1,000 SCRIMMAGE YARDS/10 RUSHING TDs

In 2022, Titans running back Derrick Henry became the organization's third player to reach the 1,000-yard scrimmage mark in five consecutive seasons, joining Eddie George (eight consecutive seasons) and Chris Johnson (six). Henry's 2022 statistics included 1,538 rushing yards and 398 receiving yards for a total of 1,936 scrimmage yards.

With 13 rushing touchdowns in 2022, Henry recorded his fifth consecutive campaign with at least 10 rushing touchdowns. In NFL history, only Henry, LaDainian Tomlinson (nine consecutive seasons), Adrian Peterson (seven), Shaun Alexander (five) and Michael Turner (five) have

Furthermore, Henry joined Tomlinson (eight), Peterson (seven) and Alexander (five) as the NFL's only players to reach both the 1,000-yard scrimmage mark and 10 rushing touchdowns in five consecutive seasons.

#### Players who have accumulated at least 1,000 scrimmage yards and 10 rushing touchdowns for five consecutive seasons:

Pla	yer	Team	Seasons	Total
1.	LaDainian Tomlinson	San Diego Chargers	2001-2008	8
2.	Adrian Peterson	Minnesota Vikings	2007-2013	7
3.	Derrick Henry	Tennessee Titans	2018-2022	5
	Shaun Alexander	Seattle Seahawks	2001–2005	5

# 1,000 RUSH YARDS/12 TOUCHDOWNS

From 2018 to 2022, Derrick Henry reached the 1,000-yard and 12-touchdown rushing marks in four out of five seasons, including rushing for 1,538 yards and 13 scores in 2022. He became the eighth player in NFL history to tally four or more seasons in which he rushed for at least 1,000 rushing yards and 12 touchdowns. He joined Emmitt Smith (six), LaDainian Tomlinson (six), Shaun Alexander (five), Adrian Peterson (four), Eric Dickerson (four), Earl Campbell (four) and Jim Brown (four).

Most seasons in NFL history with 1,000 rushing yards and 12 rushing touchdowns:

Pla	yer	Seasons	
1.	LaDainian Tomlinson	6	
	Emmitt Smith	6	
3.	Shaun Alexander	5	
4.	Derrick Henry	4	
	Adrian Peterson	4	
	Eric Dickerson	4	
	Earl Campbell	4	
	Jim Brown	4	

From 2018 to 2020, Henry accomplished the feat in three consecutive seasons. He became the first NFL player since Tomlinson (2002-07) and the ninth player in NFL history to record at least three consecutive seasons in which he rushed for at least 1,000 yards and 12 touchdowns. His streak was broken in 2021 with 937 yards and 10 rushing touchdowns when he was placed on injured reserve after eight games.

Players in NFL history with 1,000 rushing yards and 12 rushing touchdowns in three consecutive seasons:

Player	Team	Seasons	Total	
Derrick Henry	Tennessee	2018-2020	3	
LaDainian Tomlinson	San Diego	2002-2007	6	
Rudi Johnson	Cincinnati	2004-2006	3	
Shaun Alexander	Seattle	2001-2005	5	
Terrell Davis	Denver	1996-1998	3	
Emmitt Smith	Dallas	1994-1996	3	
Barry Sanders	Detroit	1989-1991	3	
Eric Dickerson	L.A. Rams	1983-1985	3	
Earl Campbell	Houston	1978–1980	3	

# **RUSHING TDs IN FIRST 7 SEASONS**

Derrick Henry's 13 rushing touchdowns in 2022 gave him 78 total rushing touchdowns in the first seven seasons of his career. In NFL history, only six players reached the end zone more times in their first seven seasons than Henry: LaDainian Tomlinson (115), Emmitt Smith (108), Shaun Alexander (96), Adrian Peterson (86), Jim Brown (82) and Eric Dickerson (82).

Most rushing touchdowns in a player's first seven NFL seasons:

		- ()	Rushing
<u>Pla</u>	yer	Team(s)	<u> Fouchdowns</u>
1.	LaDainian Tomlinson	San Diego Chargers	115
2.	Emmitt Smith	Dallas Cowboys	108
3.	Shaun Alexander	Seattle Seahawks	96
4.	Adrian Peterson	Minnesota Vikings	86
5.	Jim Brown	Cleveland Browns	82
	Eric Dickerson	Indianapolis Colts/L.A. Rams	82
7.	Derrick Henry	Tennessee Titans	78
8.	Earl Campbell	Houston Oilers/New Orleans Sair	nts 73
	Barry Sanders	Detroit Lions	73
	Jim Taylor	Green Bay Packers	73

# HENRY'S CAREER 100-YARD RUSHING GAMES

Date	Орр	W/L	No.	Yds.	Avg.	Lg	<u>TD</u>
1/3/21	at Houston	W	34	250	7.4	52t	2
12/6/18	Jacksonville	W	17	238	14.0	99t	4
10/30/22	at Houston	W	32	219	6.8	41	2
12/13/20	at Jacksonville	W	26	215	8.3	47	2
10/18/20	Houston	W	22	212	9.6	94t	2
12/29/19	at Houston	W	32	211	6.6	53t	3
1/11/20	at Baltimore*	W	30	195	6.5	66	0
11/10/19	Kansas City	W	23	188	8.2	68t	2
9/19/21	at Seattle	W	35	182	5.2	60t	3
1/4/20	at New England	* W	34	182	5.4	29	1
11/29/20	at Indianapolis	W	27	178	6.6	31	3
12/16/18	at N.Y. Giants	W	33	170	5.2	22	2
11/24/19	Jacksonville	W	19	159	8.4	74t	2
10/3/21	at N.Y. Jets	L	33	157	4.8	22	1
1/6/18	at Kansas City*	W	23	156	6.8	35t	1
12/1/19	at Indianapolis	W	26	149	5.7	34	1
12/20/20	Detroit	W	24	147	6.1	33	1
10/18/21	Buffalo	W	20	143	7.2	76t	3
11/22/20	at Baltimore	W	28	133	4.8	29t	1
10/16/17	Indianapolis	W	19	131	6.9	72t	1
10/10/21	at Jacksonville	W	29	130	4.5	15	3
10/23/22	Indianapolis	W	30	128	4.3	23	0
12/24/22	Houston	L	23	126	5.5	48t	1
12/11/22	Jacksonville	L	17	121	7.1	50	1
9/27/20	at Minnesota	W	26	119	4.6	16	2
9/14/20	at Denver	W	31	116	3.7	13	0
11/6/22	at Kansas City	L	17	115	6.8	56	2
10/2/22	at Indianapolis	W	22	114	5.2	19t	1
9/26/21	Indianapolis	W	28	113	4.0	19	0
11/1/20	at Cincinnati	L	18	112	6.2	21	1
1/7/23	at Jacksonville	L	30	109	3.6	14	0
12/3/17	Houston	W	11	109	9.9	75t	1
12/18/22	at L.A. Chargers	L	21	104	5.0	13	1
11/12/20	Indianapolis	L	19	103	5.4	20	0
12/8/19	at Oakland	W	18	103	5.7	24	2
10/9/22	at Washington	W	28	102	3.6	15	2
9/29/19	at Atlanta	W	27	100	3.7	16	0

\* Playoffs





# 65+ YARD SCRIMMAGE TOUCHDOWNS

Since the beginning of the 2017 campaign, **Derrick Henry** has scored nine total touchdowns—seven rushing and two receiving—that went for 65 yards or more. He leads the NFL in that time period.

Most scrimmage touchdowns of 65-plus yards, 2017-22:

65+	Yard	Scrimmage
-----	------	-----------

Pla	yer	Touchdowns	
1.	Derrick Henry	9	
2.	Tyreek Hill	7	
3.	Robbie Anderson	5	
	A.J. Brown	5	
5.	Saquon Barkley	4	
	Ja'Marr Chase	4	
	Kenyan Drake	4	
	Cooper Kupp	4	
	JuJu Smith-Schuster	4	
	Marquez Valdes-Scantling	4	
	Jonathan Taylor	4	

Derrick Henry's career scrimmage touchdowns of 65-plus yards:

Opponent	Rush/Rec	Yards
Jacksonville	Rushing	99
Houston	Rushing	94
Buffalo	Rushing	76
at Cleveland	Receiving	75
Houston	Rushing	75
Jacksonville	Rushing	74
Indianapolis	Rushing	72
Kansas City	Rushing	68
Jacksonville	Receiving	66
	Jacksonville Houston Buffalo at Cleveland Houston Jacksonville Indianapolis Kansas City	Jacksonville Rushing Houston Rushing Buffalo Rushing at Cleveland Receiving Houston Rushing Jacksonville Rushing Indianapolis Rushing Kansas City Rushing

# **RUSHING TDS OF 50+ YARDS**

Since he entered the NFL as a second-round draft pick in 2016, **Derrick Henry** has had a league-high 11 touchdown runs of at least 50 yards.

**Chris Johnson** (11) and **DeMarco Murray** (two) are the only other Tennessee players in the "Titans era" (1999–present) with more than one total rushing touchdown of at least 50 yards.

Most rushing touchdowns of 50 yards or more from 2016-2022:

Pla	yer	Rushing TDs	
1.	Derrick Henry	11	
2.	Saquon Barkley	6	
3.	Nick Chubb	5	
4.	Kenyan Drake	4	
	Jonathan Taylor	4	
	Dalvin Cook	4	
7.	Isaiah Crowell	3	
	Justin Fields	3	
	Aaron Jones	3	
	Christian McCaffrey	3	
	Tony Pollard	3	
	Miles Sanders	3	

# **RUSHING YARDS SINCE WEEK 14 OF 2018**

Since Dec. 6, 2018, when Derrick Henry set a then-franchise record with 238 rushing yards in a game against Jacksonville, he has been the NFL's rushing leader. He has nearly 1,000 more yards than any other player since that time.

NFL rushing yards leaders since Week 14 of 2018:

Player		/er	Rushing Yards	
	1.	Derrick Henry	6,627	
	2.	Nick Chubb	5,647	
	3.	Dalvin Cook	5,327	
	4.	Josh Jacobs	4,740	
	5.	Ezekiel Elliott	4,499	
	6.	Aaron Jones	4,194	
	7.	Lamar Jackson	4,033	
	8.	Joe Mixon	3,997	
	9.	Jonathan Taylor	3,841	
	10.	Miles Sanders	3,708	

# RUSHING IN THE FOURTH QUARTER

Since 2017, running back Derrick Henry has accumulated more rushing yards in the fourth quarter than any other NFL running back, including a league-high 523 fourth-quarter rushing yards in 2020.

Most fourth-quarter rushing yards from 2017-2022:

Player		Att	Yards	Avg	TD	
1.	Derrick Henry	420	2,104	5.01	16	
2.	Nick Chubb	301	1,832	6.09	17	
3.	Kareem Hunt	303	1,369	4.52	13	
4.	Ezekiel Elliott	330	1,366	4.14	14	
5.	Dalvin Cook	273	1,227	4.49	11	
6.	Melvin Gordon	262	1,183	4.52	9	
7.	Joe Mixon	300	1,166	3.89	12	
8.	Alvin Kamara	289	1,159	4.01	12	
	Kenyan Drake	243	1,159	4.77	11	
10.	Aaron Jones	216	1,084	5.02	7	

#### ACTIVE RUSHING AVERAGE LEADERS BY RBs

Among active NFL running backs, Derrick Henry ranks among the career leaders in rushing average (min. 750 career rushing attempts).

Best career rushing average among all active NFL running backs (minimum 750 career attempts):

Player		Rushing Average	
1.	Nick Chubb	5.24	
2.	Aaron Jones	5.11	
3.	Jonathan Taylor	5.08	
4.	Derrick Henry	4.76	
5.	Dalvin Cook	4.67	
6.	Christian McCaffrey	4.61	
7.	Austin Ekeler	4.60	
8.	Alvin Kamara	4.52	
9.	Kareem Hunt	4.50	
10.	Mark Ingram	4.46	

# FRANCHISE SINGLE-SEASON RUSHING

Derrick Henry recorded the top rushing season in franchise history with 2,027 rushing yards in 2020. He now owns three of the top six rushing seasons in franchise annals.

In 2019, Henry led the NFL with 1,540 yards, which is the fifth-best total for a single Titans/Oilers season. His 2022 total of 1,538 yards ranks sixth.

Most rushing yards in a season, franchise history:

Preseason Game 1: Titans at Bears

Player		Season	Att	Yds	Avg	Long	TD
1.	Derrick Henry	2020	378	2,027	5.4	94t	17
2.	Chris Johnson	2009	358	2,006	5.6	91	14
3.	Earl Campbell	1980	373	1,934	5.2	55	13
4.	Earl Campbell	1979	368	1,697	4.6	61	19
5.	Derrick Henry	2019	303	1,540	5.1	74	16
6.	Derrick Henry	2022	349	1,538	4.4	56	13
7.	Eddie George	2000	403	1,509	3.7	35	14
8.	Earl Campbell	1978	302	1,450	4.8	81	13
9.	Eddie George	1997	357	1,399	3.9	30	6
10.	Earl Campbell	1981	361	1,376	3.8	43	10

# FRANCHISE SINGLE-SEASON RUSHING TDs

Derrick Henry's 17 rushing touchdowns in 2020 gave him the secondhighest single-season total in team history. Only Earl Campbell—with 19 rushing touchdowns in 1979—had more.

Most rushing touchdowns in a season, franchise history:

Player		Season	Rushing TDs
1.	Earl Campbell	1979	19
2.	Derrick Henry	2020	17
3.	Derrick Henry	2019	16
4.	LenDale White	2008	15
5.	Eddie George	2000	14
	Chris Johnson	2009	14
7.	Derrick Henry	2022	13
	Earl Campbell	1978	13
	Earl Campbell	1980	13
10.	Derrick Henry	2018	12
	Earl Campbell	1983	12
	Eddie George	2002	12

# SINGLE-SEASON SCRIMMAGE YARDS

Derrick Henry owns three of the top 10 seasons in franchise history in scrimmage yards production. His 2020 campaign in which he totaled 2,141 scrimmage yards ranks second for the franchise behind only Chris Johnson's NFL record-setting 2,509 yards in 2009. Henry's 1,936 scrimmage yards in 2022, including 1,538 rushing and 398 receiving yards, ranks fifth for the organization.

Most scrimmage yards in a season, franchise history:

			Rushing	Receiving	Scrimmage
Pla	yer	Season	Yards	Yards	Yards
1.	Chris Johnson	2009	2,006	503	2,509
2.	Derrick Henry	2020	2,027	114	2,141
3.	Earl Campbell	1980	1,934	47	1,981
4.	Eddie George	2000	1,509	453	1,962
5.	Derrick Henry	2022	1,538	398	1,936
6.	Lorenzo White	1992	1,226	641	1,867
7.	Earl Campbell	1979	1,697	94	1,791
8.	Eddie George	1999	1,304	458	1,762
9.	Derrick Henry	2019	1,540	206	1,746
	Charley Hennigan	1961	0	1,746	1,746





# SINGLE-GAME FRANCHISE RUSHING

On Jan. 3, 2021, **Derrick Henry** rushed for 250 yards to break his own franchise single-game record. He now owns six of the top nine single-game rushing totals in team annals.

#### Most rushing yards in a game, franchise history:

				Rushing
Play	yer	Date	Opponent	Yards
1.	Derrick Henry	1/3/21	at Houston	250
2.	Derrick Henry	12/6/18	Jacksonville	238
3.	Chris Johnson	11/1/09	Jacksonville	228
4.	Derrick Henry	10/30/22	at Houston	219
5.	Eddie George	8/31/97	Oakland	216
	Billy Cannon	12/10/61	at New York	216
7.	Derrick Henry	12/13/20	at Jacksonville	215
8.	Derrick Henry	10/18/20	Houston	212
9.	Derrick Henry	12/29/19	at Houston	211
10.	Earl Campbell	11/16/80	at Chicago	203
	Earl Campbell	10/19/80	Tampa Bay	203

# **2021 NFL RUSHING LEADERS**

Despite having not played from Week 9 to Week 18 due to injury, Titans running back **Derrick Henry** ranked ninth in the NFL in rushing in 2021 after taking the league's rushing crown for the 2019 and 2020 seasons.

Henry also tied for sixth place in the NFL in 2021 with 10 rushing touchdowns.

Duching

# NFL rushing leaders in 2021:

			Rusning	
ayer	Team	Games	Yards	
Jonathan Taylor	Indianapolis Colts	17	1,811	
Nick Chubb	Cleveland Browns	14	1,259	
Joe Mixon	Cincinnati Bengals	16	1,205	
Najee Harris	Pittsburgh Steelers	17	1,200	
Dalvin Cook	Minnesota Vikings	13	1,159	
Antonio Gibson	Washington Football Team	16	1,037	
Ezekiel Elliott	Dallas Cowboys	17	1,002	
Elijah Mitchell	San Francisco 49ers	11	963	
Derrick Henry	Tennessee Titans	8	937	
. Damien Harris	New England Patriots	15	929	
	Nick Chubb Joe Mixon Najee Harris Dalvin Cook Antonio Gibson Ezekiel Elliott Elijah Mitchell Derrick Henry	Jonathan Taylor Nick Chubb Cleveland Browns Joe Mixon Najee Harris Dalvin Cook Antonio Gibson Ezekiel Elliott Derrick Henry  Nick Chubb Cleveland Browns Cincinnati Bengals Pittsburgh Steelers Minnesota Vikings Washington Football Team Dallas Cowboys San Francisco 49ers Tennessee Titans	Jonathan Taylor Nick Chubb Cleveland Browns Joe Mixon Cincinnati Bengals Najee Harris Dalvin Cook Antonio Gibson Ezekiel Elliott Derrick Henry  Indianapolis Colts Pittsburgh Stevelers Minnesota Vikings Mashington Football Team Dallas Cowboys Tennessee Titans  17 18 19 10 11 11 11 12 11 14 15 16 16 17 18 18	Jonathan Taylor         Indianapolis Colts         17         1,811           Nick Chubb         Cleveland Browns         14         1,259           Joe Mixon         Cincinnati Bengals         16         1,205           Najee Harris         Pittsburgh Steelers         17         1,200           Dalvin Cook         Minnesota Vikings         13         1,159           Antonio Gibson         Washington Football Team         16         1,037           Ezekiel Elliott         Dallas Cowboys         17         1,002           Elijah Mitchell         San Francisco 49ers         11         963           Derrick Henry         Tennessee Titans         8         937

# **2020 NFL RUSHING LEADERS**

Titans running back **Derrick Henry** won the NFL's 2020 rushing title with 2,027 yards in 2020, outdistancing the next-closest competitor by 470 yards (1,557 by **Dalvin Cook**).

Henry became the first player to lead the NFL in rushing in consecutive seasons since LaDainian Tomlinson in 2006 and 2007. Since the 1970 AFL-NFL merger, Henry is the eighth different player to lead the league in rushing in back-to-back seasons. The list includes Tomlinson, O.J. Simpson (1972-73, 1975-76), Earl Campbell (1978-80), Eric Dickerson (1983-84), Emmitt Smith (1991-93), Barry Sanders (1996-97) and Edgerrin James (1999–2000).

#### NFL rushing yardage leaders in 2020:

Preseason Game 1: Titans at Bears

Player		Team	Rushing Yards
1.	Derrick Henry	Tennessee Titans	2,027
2.	Dalvin Cook	Minnesota Vikings	1,557
3.	Jonathan Taylor	Indianapolis Colts	1,169
4.	Aaron Jones	Green Bay Packers	1,104
5.	James Robinson	Jacksonville Jaguars	1,070
	David Montgomery	Chicago Bears	1,070
7.	Nick Chubb	Cleveland Browns	1,067
8.	Josh Jacobs	Las Vegas Raiders	1,065
9.	Lamar Jackson	Baltimore Ravens	1,005
10.	Melvin Gordon	Denver Broncos	986

Henry also led the NFL with 17 rushing touchdowns in 2020. The total was tied for the second most in the NFL in a 10-year span (2011-20). In that time, only **LeGarrette Blount** (18 in 2016) had more than Henry, **Todd Gurley** (17 in 2018) and **LeSean McCoy** (17 in 2011).

#### NFL rushing touchdown leaders in 2020:

Player		/er	Team R	ushing TDs
	1.	Derrick Henry	Tennessee Titans	17
	2.	Alvin Kamara	New Orleans Saints	16
		Dalvin Cook	Minnesota Vikings	16
	4.	Josh Jacobs	Las Vegas Raiders	12
		Cam Newton	New England Patriots	12
		Nick Chubb	Cleveland Browns	12
	7.	Jonathan Taylor	Indianapolis Colts	11
		Antonio Gibson	Washington Football Tea	am 11
		Kyler Murray	Arizona Cardinals	11
	10.	Kenyan Drake	Arizona Cardinals	10
		-		

# THE 2,000-YARD CLUB

**Derrick Henry** was the eighth player in NFL history to reach the 2,000-yard rushing mark in a season. His 2,027 yards rank fifth all-time.

#### All-time NFL single-season rushing leaders:

			Rushing
/er	Team	Season	Yards
Eric Dickerson	Los Angeles Rams	1984	2,105
Adrian Peterson	Minnesota Vikings	2012	2,097
Jamal Lewis	Baltimore Ravens	2003	2,066
Barry Sanders	Detroit Lions	1997	2,053
Derrick Henry	Tennessee Titans	2020	2,027
Terrell Davis	Denver Broncos	1998	2,008
Chris Johnson	Tennessee Titans	2009	2,006
O.J. Simpson	Buffalo Bills	1973	2,003
	Eric Dickerson Adrian Peterson Jamal Lewis Barry Sanders Derrick Henry Terrell Davis Chris Johnson	Eric Dickerson Adrian Peterson Jamal Lewis Barry Sanders Derrick Henry Terrell Davis Chris Johnson  Los Angeles Rams Minnesota Vikings Baltimore Ravens Detroit Lions Tennessee Titans Denver Broncos Tennessee Titans	Eric Dickerson         Los Angeles Rams         1984           Adrian Peterson         Minnesota Vikings         2012           Jamal Lewis         Baltimore Ravens         2003           Barry Sanders         Detroit Lions         1997           Derrick Henry         Tennessee Titans         2020           Terrell Davis         Denver Broncos         1998           Chris Johnson         Tennessee Titans         2009



# **DERRICK HENRY IN 2020**

- Led the NFL and set a franchise record with 2,027 rushing yards in 2020, becoming the eighth player in league annals to rush for at least 2,000 yards in a season. His 2,027 rushing yards gave him the fifth-highest total in NFL history behind Eric Dickerson's 2,105 (1984), Adrian Peterson's 2,097 (2012), Jamal Lewis' 2,066 (2003) and Barry Sanders' 2,053 (1997). Henry broke Chris Johnson's franchise mark of 2,006 rushing yards in 2009.
- Named the <u>Associated Press NFL Offensive Player of the Year</u> and was named to his second consecutive Pro Bowl. He won his second consecutive FedEx Ground Player of the Year Award and added first-team AP All-Pro honors. Additionally, he earned first-team All-Pro honors from Pro Football Focus, Pro Football Writers of America and Sporting News and was the 101 Awards AFC Offensive Player of the Year
- Became the first player since LaDainian Tomlinson (2006-07) to <u>lead</u> the NFL in rushing yards in consecutive seasons. Henry previously led the league in 2019 with 1,540 rushing yards.
- Became the <u>fifth all-time NFL player to lead the NFL in rushing yards</u>, <u>attempts and rushing touchdowns in consecutive seasons</u>. It is a feat that had not been attained since Cleveland's **Leroy Kelly** did it from 1967 to 1968. The only other players to achieve it are **Jim Brown** (1958-59), **Steve Van Buren** (1947-49) and **Bill Paschal** (1943-44).
- Established a <u>single-game franchise record with 250 rushing yards</u> on Jan. 3 at Houston. He broke his own club record of 238 rushing yards, established against the Jacksonville Jaguars on Dec. 6, 2018. Henry's 250 rushing yards tied for the 13th-best single-game total in the NFL since 1948.
- Became the first player in NFL history with <u>five career games with at least 200 rushing yards and two rushing touchdowns.</u>
- Became the fourth player in NFL history with at least <u>five career 200-yard rushing games</u>, joining O.J. Simpson (six), Adrian Peterson (six) and Tiki Barber (five).
- Set a career high with <u>17 rushing touchdowns in 2020</u>, finishing with the second-best total in franchise history behind **Earl Campbell's** 19 rushing touchdowns in 1979.
- Finished the 2020 season with 1,221 rushing yards in road games, the most by any NFL running back since 1948. The previous high was held by Eric Dickerson, who had 1,087 rushing yards in road games for the Los Angeles Rams in 1984.
- Dating back to 2019, he had a streak of nine consecutive road games with at least 100 rushing yards, passing Chris Johnson (eight games from 2009-10) for the second-longest such streak in NFL history behind only Barry Sanders' 10-game road streak from 1996-97).
- Became the fifth player in NFL history with three 200-yard rushing games in a season, joining Earl Campbell (four in 1980), O.J. Simpson (1973), Tiki Barber (2005) and Jay Ajayi (2016).
- Became the first NFL player since LaDainian Tomlinson (2002-07) and the ninth player in NFL history to record <u>at least three consecutive seasons in which he rushed for at least 1,000 yards and 12 touchdowns.</u>
- Finished the season with <u>2,141 scrimmage yards</u> (2,027 rushing and 114 receiving), which ranks second in franchise history behind **Chris Johnson's** 2,509 scrimmage yards in 2009.
- Registered 10 games in 2020 with at least 100 rushing yards to tie Earl Campbell (1980) for the third-most in franchise history. Only Campbell in 1979 (11) and Chris Johnson in 2009 (12) had more 100-yard rushing games in a Titans/Oilers season than Henry. Henry's 10 100-yard games in 2020 were the most in the NFL since Dallas running back DeMarco Murray had 12 in 2014.
- Became the NFL's <u>first player to rush for at least 175 and two touchdowns four times in a season.</u>
- Joined Terrell Davis (1997-98), Shaun Alexander (2004-05) and Larry Johnson (2005-06) as the only players in NFL history to rush for 1,500 yards and 15 touchdowns in two consecutive seasons.
- Established a streak of 20 consecutive games in the regular season and playoffs with at least 18 rushing attempts, the second-longest streak of its kind in the NFL since 1948. The only player with more consecutive 18-carry games in the regular season and postseason



was **Emmitt Smith**, whose streak was 23 games with the Dallas Cowboys from 1995 to 1996.

- Became the <u>first player in NFL history to produce more than one overtime touchdown run in a season</u>. He joined **LaDainian Tomlinson** as the NFL's only players with multiple career touchdown runs in overtime. Tomlinson had three during his career.
- Joined Bo Jackson, Ahman Green, Chris Johnson and Lamar Miller as the only NFL players to record two career rushing touchdowns of at least 90 yards. Henry joined Miller (two 97-yard touchdown runs) as the only players to ever record multiple touchdown runs of at least 94 yards.

# 300 CARRIES/15 TOUCHDOWNS/5.0 AVG

**Derrick Henry** won the NFL's rushing title with 303 carries for 1,540 yards and 16 touchdowns in 2019. He followed in 2020 with 378 carries for 2,027 yards and 17 touchdowns.

He became the first player in NFL history to produce multiple seasons with a minimum of 300 rushing attempts, a rushing average of at least 5.0 yards per carry and a minimum of 15 rushing touchdowns

The only other players to do so once in their careers are **O.J. Simpson** (1975), **Terrell Davis** (1998), **Priest Holmes** (2002), **Ahman Green** (2003), **Larry Johnson** (2005), **Shaun Alexander** (2005), **LaDainian Tomlinson** (2016), **Ezekiel Elliott** (2016) and **Dalvin Cook** (2020).

Individual seasons in NFL history with a minimum of 300 rushing attempts, 15 rushing touchdowns and a 5.0 rushing average in a single season:

Player	Team	Season	Att	Yards	Avg	TD
Derrick Henry	Tennessee	2020	378	2,027	5.4	17
Dalvin Cook	Minnesota	2020	312	1,557	5.0	16
Derrick Henry	Tennessee	2019	303	1,540	5.1	16
Ezekiel Elliott	Dallas	2016	322	1,631	5.1	15
LaDainian Tomlinson	San Diego	2006	348	1,815	5.2	28
Shaun Alexander	Seattle	2005	370	1,880	5.1	27
Larry Johnson	Kansas City	2005	336	1,750	5.2	20
Ahman Green	Green Bay	2003	355	1,883	5.3	15
Priest Holmes	Kansas City	2002	313	1,615	5.2	21
Terrell Davis	Denver	1998	392	2,008	5.1	21
O.J. Simpson	Buffalo	1975	329	1,817	5.5	16

# **CONSECUTIVE 100-YARD ROAD GAMES**

Titans running back Derrick Henry recorded 149 rushing yards at Indianapolis on Dec. 1, 2019. Over the course of the next year, he registered at least 100 rushing yards in eight more consecutive regular season road games, increasing his streak to nine games before it ended with a 98-yard effort at Green Bay on Dec. 27, 2020.

In NFL history, Henry's streak is the second-longest continuous stretch of its kind. Detroit's Barry Sanders had 10 road games in a row with 100plus yards from 1996 to 1997.

Most consecutive road games with at least 100 rushing yards in NFL

Pla	yer	Team	Dates	Games
1.	Barry Sanders	Detroit	11/24/1996-12/14/1997	10
2.	Derrick Henry	Tennessee	12/1/2019-12/13/2020	9
3.	Chris Johnson	Tennessee	10/18/2009-10/18/2010	8
4.	Marcus Allen	L.A. Raiders	11/3/1985–9/14/1986	7
5.	Arian Foster	Houston	12/22/2011-11/22/2012	6
	Gerald Riggs	Atlanta	10/13/1985-12/22/1985	6
	DeMarco Murray	Dallas	9/14/2014-12/4/2014	6
3. 4.	Chris Johnson Marcus Allen Arian Foster Gerald Riggs	Tennessee L.A. Raiders Houston Atlanta	10/18/2009—10/18/2010 11/3/1985—9/14/1986 12/22/2011—11/22/2012 10/13/1985—12/22/1985	8 7 6 6

# FIVE CONSEC. TEAM GAMES WITH RUSHING TD

Derrick Henry recorded a streak in 2020 of at least one rushing touchdown in five consecutive team games. It was his second such streak in as many seasons and tied for the longest such streak in franchise history. DeMarco Murray (2016) and Earl Campbell (twice—1979 and 1983) are the only other franchise players with five consecutive team games with a rushing touchdown.

Most consecutive team games with a rushing touchdown, franchise history:

			Consec. ream Games	
Player		Season	with a Rushing TD	
1. Derrick Henry		2020	5	
	Derrick Henry	2019	5	
	DeMarco Murray	2016	5	
	Earl Campbell	1983	5	
	Earl Campbell	1979	5	
6.	(eight tied)		4	

# **2019 NFL RUSHING LEADERS**

Titans running back Derrick Henry claimed the NFL's 2019 rushing title with 1,540 yards on 303 carries (5.1 avg.). The next-closest finisher was Cleveland's Nick Chubb, who had 1,494 rushing yards.

Henry joined Billy Cannon (AFL, 1961), Earl Campbell (1978-80) and Chris Johnson (2009) as the only running backs in franchise history to lead their respective leagues in rushing.

#### NFL rushing leaders in 2019:

Player		Team	Rushing Yards
1.	Derrick Henry	Tennessee Titans	1,540
2.	Nick Chubb	Cleveland Browns	1,494
3.	Christian McCaffrey	Carolina Panthers	1,387
4.	Ezekiel Elliott	Dallas Cowboys	1,357
5.	Chris Carson	Seattle Seahawks	1,230
6.	Lamar Jackson	Baltimore Ravens	1,206
7.	Leonard Fournette	Jacksonville Jaguars	1,152
8.	Josh Jacobs	Oakland Raiders	1,150
9.	Joe Mixon	Cincinnati Bengals	1,137
10.	Dalvin Cook	Minnesota Vikings	1,135

# 2019 TOUCHDOWN LEADERS

Titans running back Derrick Henry tied Green Bay's Aaron Jones for the NFL lead with 16 rushing touchdowns in 2019.

Additionally, Henry ranked third in the NFL with 18 total touchdowns behind Carolina's Christian McCaffrey and Jones, who each scored 19 total touchdowns.

#### NFL leaders in rushing touchdowns in 2019:

Preseason Game 1: Titans at Bears

Player		Team	Rushing TDs
1.	Derrick Henry	Tennessee Titans	16
	Aaron Jones	Green Bay Packers	16
3.	Christian McCaffrey	Carolina Panthers	15
4.	Dalvin Cook	Minnesota Vikings	13
5.	Todd Gurley	Los Angeles Rams	12
	Ezekiel Elliott	Dallas Cowboys	12

#### NFL leaders in total touchdowns in 2019:

Player		Team	Total TDs	
1.	Christian McCaffrey	Carolina Panthers	19	
	Aaron Jones	Green Bay Packers	19	
3.	Derrick Henry	Tennessee Titans	18	
4.	Mark Ingram	Baltimore Ravens	15	
5.	Ezekiel Elliott	Dallas Cowboys	14	
	Todd Gurley	Los Angeles Rams	14	

## 3 CONSEC. GAMES W/ 200 SCRIMMAGE YDS

From the final week of the 2019 regular season (Dec. 29 at Houston) through the Titans' first two playoff games (Jan. 4 at New England and Jan. 11 at Baltimore), Derrick Henry became the first player in NFL history to rush for at least 180 yards in three consecutive regular season or

He also became only the third player since the 1970 NFL-AFL merger to have 200 scrimmage yards in three consecutive games. The other two players to accomplish the feat were Chicago Bears running back Walter Payton (1977) and Pittsburgh Steelers running back Le'Veon Bell (2014).

During the 2019 regular season and playoffs, Henry and Carolina Panthers running back Christian McCaffrey (two) were the only two players with multiple 200-yard scrimmage games. Together they accounted for five of the 14 such individual performances.

Most consecutive games with at least 200 scrimmage yards in the regular season and/or postseason, 1970-present:

Player		Team Dates		Games
1.	Derrick Henry	Tennessee	Dec. 29, 2019-Jan. 11, 2020	3
	Le'Veon Bell	Pittsburgh	Nov. 17-Dec. 7, 2014	3
	Walter Payton	Chicago	Nov. 13-Nov. 24, 1977	3
4.	(several tied)	•		2

# **2018 NFL RUSHING LEADERS**

Derrick Henry recorded 215 carries in 2018 for 1,059 yards. He ranked second in the AFC in rushing yardage behind Cincinnati's Joe Mixon (1,168) and ranked seventh overall in the NFL.

#### NFL rushing leaders in 2018 (rushing yards):

Play	/er	Team	Rushing Yards
1.	Ezekiel Elliott	Dallas Cowboys	1,434
2.	Saquon Barkley	New York Giants	1,307
3.	Todd Gurley	Los Angeles Rams	1,251
4.	Joe Mixon	Cincinnati Bengals	1,168
5.	Chris Carson	Seattle Seahawks	1,151
6.	Christian McCaffrey	Carolina Panthers	1,098
7.	Derrick Henry	Tennessee Titans	1,059
8.	Adrian Peterson	Washington Redskins	1,042
9.	Phillip Lindsay	Denver Broncos	1,037
10.	Nick Chubb	Cleveland Browns	996

Preseason Game 1: Titans at Bears

# 2018 RUSHING TOUCHDOWN LEADERS

Derrick Henry's scored a career-high 12 rushing touchdowns in 2018. He tied for the third-highest rushing touchdown total in the NFL.

Henry became the first Titans player with 12 rushing touchdowns in a season since Chris Johnson had 14 rushing touchdowns in 2009.

#### Most rushing touchdowns in 2018:

Player		Team	Rushing TDs
1.	Todd Gurley	Los Angeles Rams	17
2.	Alvin Kamara	New Orleans Saints	14
3.	Derrick Henry	Tennessee Titans	12
	James Conner	Pittsburgh Steelers	12
5.	Saquon Barkley	New York Giants	11
6.	Melvin Gordon	Los Angeles Chargers	10
7.	Phillip Lindsay	Denver Broncos	9
	Chris Carson	Seattle Seahawks	9
	Marlon Mack	Indianapolis Colts	9
	Jordan Howard	Chicago Bears	9

# **DECEMBER TO REMEMBER**

In five games in the month of December 2018, Derrick Henry's rushing totals included 97 carries for 625 yards and eight touchdowns. His 625 yards were the most by any NFL player in any calendar month in 2018.

Additionally, Henry authored one of only four calendar months for the franchise since 1970 in which a player rushed for at least 600 yards. Chris Johnson (800 rushing yards in November 2009) and Earl Campbell (633 in October 1980; 662 in November 1980) were the organization's only other players to accomplish the feat in that timespan.

Henry's December rushing totals included 40 yards against the New York Jets (Dec. 2), a franchise-record 238 yards against the Jacksonville Jaguars (Dec. 6), 170 yards at the New York Giants (Dec. 16), 84 yards against the Washington Redskins (Dec. 22) and 93 yards against the Indianapolis Colts (Dec. 30).

For his efforts, Henry was named AFC Offensive Player of the Month.

#### Titans/Oilers with 500 rushing yards in any calendar month from 1970-2021 (includes playoffs):

Player		Season	Month	Rushing Yards
1.	Chris Johnson	2009	November	800
2.	Earl Campbell	1980	November	662
3.	Earl Campbell	1980	October	633
4.	Derrick Henry	2018	December	625
5.	Derrick Henry	2020	November	594
6.	Derrick Henry	2021	October	584
7.	Earl Campbell	1979	September	569
8.	Derrick Henry	2019	December	549
9.	Eddie George	2000	October	548
10.	Earl Campbell	1979	November	534
11.	Derrick Henry	2020	December	520
12.	DeMarco Murray	2016	October	511
13.	Earl Campbell	1981	October	510

# **RUSHING YARDS IN A TWO-GAME SPAN**

Following a franchise-record 238 rushing yards against the Jacksonville Jaguars on Dec. 6, 2018, Derrick Henry then totaled 170 rushing yards at the New York Giants on Dec. 16 to give him a franchise record of 408 rushing yards in a two-game span.

The previous record of 405 rushing yards in two games was set by Earl Campbell in 1980, when Campbell posted 203 yards against Tampa Bay (Oct. 19) and 202 yards against Cincinnati (Oct. 26).

## Most total rushing yards in two consecutive games, franchise history:

Player	Game 1	Yds	Game 2	Yds	Total
<b>Derrick Henry</b>	12/6/18 vs. Jax	238	12/16/18 at NYG	170	408
Earl Campbell	10/19/80 vs. TB	203	10/26/80 vs. Cin	202	405

# RECORD-SETTING NIGHT

On Dec. 6, 2018, Derrick Henry had one of the most memorable rushing performances in NFL history on Thursday Night Football. He rushed for a then-team-record 238 yards and four touchdowns (tied franchise record), including a 99-yard touchdown run.

#### WATCH: Highlights from Derrick Henry's performance on 12/6/18

Henry's 238 rushing yards set a new franchise record, breaking Chris Johnson's mark of 228 yards against the Jaguars on Nov. 1, 2009. It was the highest single-game rushing total in the NFL in 2018 and the league's highest total since Doug Martin's 251 rushing yards for the Tampa Bay Buccaneers against the Oakland Raiders on Nov. 4, 2012.

Henry later broke his own record with 250 rushing yard at Houston on Jan. 3, 2021 to take possession of five of the top eight single-game rushing totals in team annals.

# Most rushing yards in a game, franchise history:

	3,	3,	R	Rushing	
Pla	yer	Date	Opponent	Yards	
1.	Derrick Henry	1/3/21	at Houston	250	
2.	Derrick Henry	12/6/18	Jacksonville	238	
3.	Chris Johnson	11/1/09	Jacksonville	228	
4.	Eddie George	8/31/97	Oakland	216	
	Billy Cannon	12/10/61	at New York	216	
6.	Derrick Henry	12/13/20	at Jacksonville	215	
7.	Derrick Henry	10/18/20	Houston	212	
8.	Derrick Henry	12/29/19	at Houston	211	
9.	Earl Campbell	11/16/80	at Chicago	203	
	Earl Campbell	10/19/80	Tampa Bay	203	

In the second quarter, Henry took a handoff from Marcus Mariota inside his own one-yard line and raced 99 yards for a touchdown. It was the second 99-yard run in NFL history, tying Tony Dorsett's record-setting touchdown run for the Dallas Cowboys against the Minnesota Vikings on Jan. 3, 1983. It was also the team record, topping Johnson's 94-yard touchdown run against the New York Jets on Dec. 17, 2012. The only other runs in franchise history of at least 90 yards were Johnson's 91-yard rush against the Houston Texans on Sept. 20, 2009 and a 91-yarder by Sid Blanks against the Jets on Dec. 13, 1964.

Henry's 99-yard touchdown run tied for the longest scrimmage play in NFL history. It was the 15th such play, including his and Dorsett's runs and 13 passing plays. The last 99-yard scrimmage play before Henry's was New York Giants wide receiver Victor Cruz's 99-yard reception from Eli Manning against the New York Jets on Dec. 24, 2011.

#### Longest runs from scrimmage in NFL history:

					Rushing
Pla	yer	Team	Date	Opponent	Yards
1.	Derrick Henry	Tennessee	12/6/18	Jacksonville	99t
	Tony Dorsett	Dallas	1/3/83	Minnesota	99t
3.	Ronald Jones	Tampa Bay	11/15/20	Carolina	98t
	Ahman Green	Green Bay	12/28/03	Denver	98t
5.	Lamar Miller	Houston	11/26/18	Tennessee	97t
	Lamar Miller	Miami	12/28/14	N.Y. Jets	97t
	Andy Uram	Green Bay	10/8/39	Chi. Cardinals	97t
	Bob Gage	Pittsburgh	12/4/49	Chi. Bears	97t

Henry scored on a three-yard run in the first quarter, a 99-yard run in the second quarter, a 16-yard run in the third quarter, and finally a 54yard run in the third quarter. He tied the franchise record and became the third player in franchise history to rush for four touchdowns in a game, joining Earl Campbell (against Miami on Nov. 20, 1978) and Lorenzo White (against Cleveland on Dec. 9, 1990).

The only franchise player with more overall touchdowns in a game than Henry was Oilers running back Billy Cannon, who had five total touchdowns (three rushing, two receiving) at the New York Titans on Dec. 10, 1961. Henry became the first NFL player with four rushing touchdowns in a game since New England Patriots running back Jonas Gray at Indianapolis on Nov. 16, 2014.

Most rushing touchdowns in a game, franchise history:

Player		Date	Opponent	Rushing Touchdowns		
1.	Derrick Henry	12/6/18	Jacksonville	4		
	Lorenzo White	12/9/90	Cleveland	4		
	Earl Campbell	11/20/78	Miami	4		
4.	(several tied)			3		

Additionally, Henry's rushing performance against the Jaguars accomplished the following:

- ➤ He became the ninth NFL player since 1975 with at least one 90-yard run and at least one 60-yard reception in his career. The others were Tony Dorsett, Garrison Hearst, Tiki Barber, Chris Johnson, Jamaal Charles, Herschel Walker, Warrick Dunn and Adrian Peterson.
- Henry became the seventh NFL player since the 1970 AFL-NFL merger with at least four rushing touchdowns and at least 200 rushing yards in a game, joining Clinton Portis, Barry Sanders, Doug Martin, Jonas Gray, Mike Anderson and Corey Dillon. Henry became the first to accomplish the feat in fewer than 20 carries (17).
- He matched former Titans running back Chris Johnson as the only players in NFL history with a rushing touchdown of at least 90 yards and a rushing touchdown of at least 50 yards in the same game. Johnson accomplished the feat against the Houston Texans on Sept. 20, 2009.
- ➢ His 24 points tied for the fourth-highest single-game total in franchise history, trailing only Billy Cannon (30 on Dec. 10, 1961), Rob Bironas (26 on Oct. 21, 2007) and George Blanda (26 on Sept. 18, 1960). Earl Campbell (Nov. 20, 1978) and Lorenzo White (Dec. 9, 1990) also had 24 points on four touchdowns in a single game.
- ➢ His 238 rushing yards and four rushing touchdowns were each the most in any Thursday Night Football game in history.

# RUSHING YARDS IN A SINGLE POSTSEASON

**Derrick Henry** accumulated 446 rushing yards during the 2019 playoffs. He had 182 yards on 34 carries in the wild card round at New England, followed by 195 yards on 30 attempts in the divisional round at Baltimore. In the AFC championship game, he had 69 yards on 19 rushing attempts.

Henry's average of 148.7 rushing yards per game ranked fourth in NFL history for players with at least two games played. Only a trio of Pro Football Hall of Fame members—Denver Broncos running back **Terrell Davis** (156.0 in 1998), Los Angeles Raiders running back **Marcus Allen** (155.3 in 1983) and Washington Redskins running back **John Riggins** (152.5 in 1982) have averaged more rushing yards in a single postseason than Henry.

In Titans/Oilers history, **Eddie George** established the previous record for average rushing yards in a single postseason during the 1999 playoffs. In four games, George carried the ball 108 times for 449 yards, or an average of 112.3 yards per contest.

Most rushing yards per game in a single NFL postseason (minimum two games):

					Rush	Per
Player		Team	Season	Games	Yards	Game
1.	Terrell Davis	Denver	1998	3	468	156.0
2.	Marcus Allen	L.A. Raiders	1983	3	466	155.3
3.	John Riggins	Washington	1982	4	610	152.5
4.	Derrick Henry	Tennessee	2019	3	446	148.7
5.	Eric Dickerson	L.A. Rams	1985	2	294	147.0
6.	Terrell Davis	Denver	1997	4	581	145.3
7.	Arian Foster	Houston	2011	2	285	142.5
8.	Thurman Thomas	Buffalo	1990	3	390	130.0
9.	Brian Westbrook	Philadelphia	2006	2	257	128.5
10.	Fred Taylor	Jacksonville	1998	2	248	124.0

George's 449 yards during the team's run to Super Bowl XXXIV also established the franchise benchmark for most total rushing yards in a single postseason. Henry came within three yards of the mark in one fewer game.

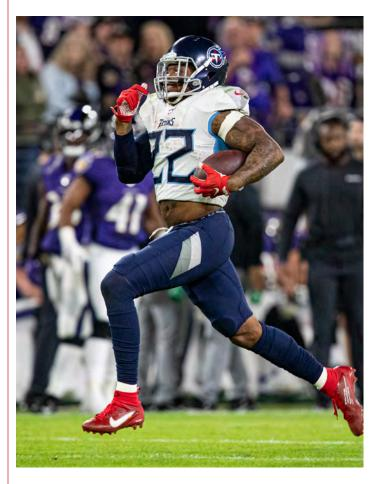
#### Most rushing yards in a single postseason, franchise history:

Player		Season	Games	Rush Yards	
1.	Eddie George	1999	4	449	
2.	Derrick Henry	2019	3	446	
3.	Earl Campbell	1978	3	264	
4.	Steve McNair	1999	4	209	
5.	Derrick Henry	2017	2	184	

Henry's 2019 playoff rushing yardage total ranked sixth in NFL history. It was the most by any NFL player since George's 1999 postseason.

#### Most total rushing yards in a single NFL postseason:

					Rush	
Play	/er	Team	Season	Games	Yards	
1.	John Riggins	Washington	1982	4	610	
2.	Terrell Davis	Denver	1997	4	581	
3.	Terrell Davis	Denver	1998	3	468	
4.	Marcus Allen	L.A. Raiders	1983	3	466	
5.	Eddie George	Tennessee	1999	4	449	
6.	Derrick Henry	Tennessee	2019	3	446	
7.	Thurman Thomas	Buffalo	1990	3	390	
8.	Natrone Means	Jacksonville	1996	3	358	
9.	Le'Veon Bell	Pittsburgh	2016	3	357	
10.	Freeman McNeil	N.Y. Jets	1982	3	349	



# FRANCHISE PLAYOFF RUSHING LEADERS

In the 2021 postseason, **Derrick Henry** increased his career playoff totals to 732 rushing yards on 156 attempts. He is second on the franchise's all-time postseason rushing list behind only **Eddie George** (776).

Henry is tied with **Earl Campbell** for third place on the franchise's all-time postseason leaderboard with four rushing touchdowns, trailing **Steve McNair** (six) and George (five).

#### Franchise career postseason rushing leaders:

yer	Games	Att	Yards	Avg	TD	
Eddie George	9	206	776	3.8	5	
<b>Derrick Henry</b>	7	156	732	4.7	4	
Earl Campbell	6	135	420	3.1	4	
Steve McNair	9	54	349	6.5	6	
Lorenzo White	7	76	264	3.5	1	
	Eddie George Derrick Henry Earl Campbell Steve McNair	Eddie George 9  Derrick Henry 7  Earl Campbell 6	Eddie George         9         206           Derrick Henry         7         156           Earl Campbell         6         135           Steve McNair         9         54	Eddie George       9       206       776         Derrick Henry       7       156       732         Earl Campbell       6       135       420         Steve McNair       9       54       349	Eddie George       9       206       776       3.8         Derrick Henry       7       156       732       4.7         Earl Campbell       6       135       420       3.1         Steve McNair       9       54       349       6.5	Eddie George         9         206         776         3.8         5           Derrick Henry         7         156         732         4.7         4           Earl Campbell         6         135         420         3.1         4           Steve McNair         9         54         349         6.5         6

# **RUSHING YARDS IN A TITANS PLAYOFF GAME**

On Jan. 4, 2020, **Derrick Henry** rushed for 182 yards and one touchdown on 34 attempts in a wild card playoff victory at New England. In doing so, he set a new franchise single-game postseason record for rushing yards in a game, surpassing **Eddie George's** 162 yards at Indianapolis on Jan. 16, 2000.

One week later, on Jan. 11, 2020, Henry broke his own record, going for 195 rushing yards on 30 carries at Baltimore.

Henry now owns two of the top three rushing games in franchise postseason history.

#### Most single-game rushing yards in franchise postseason history:

Player		Date	Орр	Att	Yds	Avg	TD
1.	Derrick Henry	1/11/20	at Bal	30	195	6.5	0
2.	Derrick Henry	1/4/20	at NE	34	182	5.4	1
3.	Eddie George	1/16/00	at Ind	26	162	6.2	1
4.	Derrick Henry	1/6/18	at KC	23	156	6.8	1
5.	Earl Campbell	12/31/78	at NE	27	118	4.4	1
6.	Eddie George	1/8/00	Buf	29	106	3.7	0
7.	Eddie George	1/30/00	StL (SB)	28	95	3.4	2

# SCRIMMAGE YARDS IN A TITANS PLAYOFF GAME

**Derrick Henry's** 182 rushing yards and 22 receiving yards in the team's wild card playoff victory at New England on Jan. 4, 2020 gave him a franchise-record 204 scrimmage yards.

Henry broke his own record of 191 scrimmage yards in a wild card playoff contest at Kansas City on Jan. 6, 2018 (156 rushing, 35 receiving).

On Jan. 11, 2020, one week after establishing the current record, Henry had 202 scrimmage yards (195 rushing, seven receiving) at Baltimore, giving him the three biggest scrimmage yards totals in franchise postseason history.

Prior to Henry, the organization record stood for 57 years. It was set on Jan. 1, 1961, when **Billy Cannon** had 178 scrimmage yards against the Los Angeles Chargers.

#### Most single-game scrimmage yards in franchise postseason history:

				Rush	Rec	Scrim	
Pla	yer	Date	Opp	Yards	Yards	Yards	
1.	Derrick Henry	1/4/20	at NE	182	22	204	
2.	Derrick Henry	1/11/20	at Bal	195	7	202	
3.	Derrick Henry	1/6/18	at KC	156	35	191	
4.	Billy Cannon	1/1/61	LAC	50	128	178	
5.	Eddie George	1/16/00	at Ind	162	14	176	
6.	Eddie George	1/7/01	Bal	91	52	143	
7.	Ernest Givins	12/31/89	at Pit	0	136	136	



# TITANS TIGHT ENDS

No.	Name	Ht	Wt	Exp	College
87	Mack, Alizé	6-4	251	1	Notre Dame
89	Odukoya, Thomas	6-6	253	1	Eastern Michigan
85	Okonkwo, Chig	6-3	238	2	Maryland
86	Rader, Kevin	6-4	250	3	Youngstown State
83	Rigg, Justin	6-6	259	1	Kentucky
88	Wesco, Trevon	6-3	267	5	West Virginia
81	Whyle, Josh	6-7	248	R	Cincinnati

# #85 • TE CHIG OKONKWO

6-3, 238, 2nd Year, Maryland Click for complete bio

Tight end **Chig Okonkwo** (pronounced "CHIGG oh-KAHN-kwoh") is in his second NFL season in 2023. He was selected by the Titans in the fourth round (143rd overall) of the 2022 NFL Draft.

During his rookie season, he appeared in all 17 games with eight starts and totaled 32 receptions for 450 yards (14.1 avg.) and three touchdowns. His

yardage total ranked second on the team. He also tied for fifth on the team with seven special teams tackles. He was named to the Pro Football Writers of America All-Rookie team.

Okonkwo's 450 receiving yards in 2022 established a new record for franchise rookie tight ends, surpassing **Ben Troupe's** 329 yards in 2004. Okonkwo tied **Chris Dressel** (32 receptions in 1983) for the third-best reception total among all Titans/Oilers rookie tight ends, trailing only **Bo Scaife** (37 in 2005) and Troupe (33 in 2004), and he became the second rookie tight end in franchise history with at least three touchdown catches, joining Dressel (four in 1983).

The Powder Springs, Ga., native appeared in 37 games with 20 starts over four seasons (2018-21) at Maryland and caught 77 passes for 717 yards and eight touchdowns. He added three carries for 72 yards and three touchdowns, including a career-long rush of 54 yards.

As a senior in 2021, he started all 13 games and posted career-high marks with 52 catches for 447 yards and a team-leading five touchdowns.



His 52 receptions ranked second in Terrapins history for a single season by a tight end, behind only former Titans tight end Frank Wycheck (58 in 1990). Okonkwo's 447 receiving yards were the most by a Terps tight end in a season since Vernon Davis (871 in 2005).

He sat out the 2020 season with myocarditis due to COVID-19. Prior to then, he saw action in 12 games (four starts) as a freshman and 12 games (three starts) as a sophomore.

#### Okonkwo's 2022/Career Regular Season Statistics:

Year	Team	GP	GS	Rec	Yds	Avg	Lg	TD
2022	Ten	17	8	32	450	14.1	48	3

#### Okonkwo's Regular Season Single-Game Highs:

Receptions - 6 vs. Jacksonville (12/11/22) Receiving Yards - 68 at Philadelphia (12/4/22) Long Reception - 48 at Kansas City (11/6/22)

Receiving Touchdowns - 1 (Three times, last at Jacksonville, 1/7/23)

# NFL TIGHT ENDS IN 2022, WEEK 9-18

In 2022, Titans rookie Chig Okonkwo was one of the NFL's most productive tight ends during the second half of his rookie season. From Week 9 through the end of the season, his 398 receiving yards ranked fifth in the NFL behind only four veterans: Travis Kelce (785), T.J. Hockenson (519), George Kittle (446) and Evan Engram (436).

#### Most receiving yards among NFL tight ends in 2022 from Week 9 to Week 18:

player		Team	Rec	Yards	Avg	Lg	TD
1.	Travis Kelce	Kansas City Chiefs	63	785	12.5	52	5
2.	T.J. Hockenson	Minnesota Vikings	60	519	8.7	21	3
3.	George Kittle	San Francisco 49ers	32	446	13.9	54t	9
4.	Evan Engram	Jacksonville Jaguars	41	436	10.6	36	3
5.	Chig Okonkwo	Tennessee Titans	27	398	14.7	48	2
6.	Cole Kmet	Chicago Bears	36	385	10.7	50t	6
7.	Dalton Schultz	Dallas Cowboys	37	374	10.1	22	5
8.	Pat Freiermuth	Pittsburgh Steelers	31	365	11.8	57	1
9.	Dawson Knox	Buffalo Bills	31	359	11.6	45	4
10.	Mark Andrews	Baltimore Ravens	31	359	11.6	36	0

# **ROOKIE TIGHT ENDS IN 2022**

Chig Okonkwo was selected by the Titans in the fourth round of the 2022 NFL Draft. He was the 143rd overall pick and the 10th tight end selected in the draft. Nevertheless, he led all tight ends in his rookie class with 450 receiving yards. His 32 receptions ranked fourth within the group, while his three touchdown catches tied for the lead (Isaiah Likely and Jelani Woods).

Among rookies at all positions, Okonkwo's 450 receiving yards ranked

#### Most receiving yards by rookie tight ends in 2022:

	Draft Round							
Play	yer	Team	(Overall)	Rec	Yards	Avg	TD	
1.	Chig Okonkwo	Ten	4 (143)	32	450	14.1	3	
2.	Greg Dulcich	Den	3 (80)	33	411	12.5	2	
3.	Cade Otton	TB	4 (106)	42	391	9.3	2	
4.	Isaiah Likely	Bal	4 (139)	36	373	10.4	3	
5.	Jelani Woods	Ind	3 (73)	25	312	12.5	3	
6.	Daniel Bellinger	NYG	4 (112)	30	268	8.9	2	
7.	Trey McBride	Ari	2 (55)	29	265	9.1	1	
8.	Jake Ferguson	Dal	4 (129)	19	174	9.2	2	
9.	Connor Heyward	Pit	6 (208)	12	151	12.6	1	
10.	Teagan Quitoriano	Hou	5 (170)	7	113	16.1	2	
	James Mitchell	Det	5 (177)	11	113	10.3	1	

# FRANCHISE ROOKIE TIGHT ENDS

In 2022, Chig Okonkwo had one of the most productive seasons in franchise history by a rookie tight end. His 450 receiving yards established a new record for Titans/Oilers rookies at his position, while his 32 receptions tied for the third-best total among the organization's rookies at his position. The fourth-round pick from the University of Maryland also became the second Titans/Oilers rookie tight end with three or more touchdown receptions, joining Chris Dressel, who had four touchdown catches after entering the NFL in 1983.

#### Most receiving yards by a rookie tight end in franchise history:

Pla	yer	Rookie Year	Receiving Yards	
1.	Chig Okonkwo	2022	450	
2.	Ben Troupe	2004	329	
3.	Chris Dressel	1983	316	
4.	Bo Scaife	2005	273	
5.	Willie Frazier	1964	227	

## Most receptions by a rookie tight end in franchise history:

Pla	yer	Rookie Year	Receptions	
1.	Bo Scaife	2005	37	
2.	Ben Troupe	2004	33	
3.	Chig Okonkwo	2022	32	
	Chris Dressel	1983	32	
5.	Erron Kinney	2000	19	

#### Most touchdown receptions by a rookie tight end in franchise history:

Player		Rookie Year	TD Receptions	
1.	Chris Dressel	1983	4	
2.	Chig Okonkwo	2022	3	
3.	Jonnu Smith	2017	2	
	Bo Scaife	2005	2	
	Willie Frazier	1964	2	





# **TITANS WIDE RECEIVERS**

No.	Name	Ht	Wt	Ехр	College
16	Burks, Treylon	6-2	225	2	Arkansas
14	Dowell, Colton	6-3	212	R	Tennessee-Martin
82	Harrison, Tre'Shaun	5-11	188	R	Oregon State
84	Holmes, Gavin	5-10	200	R	Baylor
10	Hopkins, DeAndre	6-1	212	11	Clemson
5	Jackson, Kearis	5-11	196	R	Georgia
12	Kinsey, Mason	5-11	200	1	Berry College
13	McMath, Racey	6-3	217	3	Louisiana State
11	Moore, Chris	6-1	200	8	Cincinnati
18	Philips, Kyle	5-11	189	2	UCLA
80	Roberson Jr., Reggie	5-11	205	1	Southern Methodist
15	Westbrook-Ikhine, Nick	6-2	211	4	Indiana

# #16 • WR TREYLON BURKS

6-2, 225, 2nd Year, Arkansas Click for complete bio

Wide receiver Treylon Burks is in his second NFL season in 2023. He was selected by the Titans in the first round (18th overall) of the 2022 NFL Draft.

As a rookie, Burks appeared in 11 games with six starts, totaling 33 receptions for 444 yards and one touchdown. His reception total tied for third place on the team, while his yardage total tied for



third on the squad. Among NFL rookies in 2022, Burks' 444 receiving yards ranked ninth.

In three seasons (2019-21) at the University of Arkansas, Burks appeared in 32 career games with 30 starts. He totaled 146 receptions for 2,399 yards and 18 touchdowns to go along with 32 rushing attempts for 222 yards and one score. He returned 13 punts for 134 yards (10.3-yard average) and returned 11 kickoff returns for 226 yards (20.5 avg.).

At the conclusion of his collegiate career, he ranked sixth in Razorbacks history in career receptions and receiving yards, and his touchdown reception total tied for fifth all-time. He set an Arkansas record with 10 career 100-yard receiving games, including a school-record six 100yard receiving performances in his final year.

Burks earned All-SEC honors in each of his three seasons: in 2019, second-team All-SEC as a returner and All-Freshman as a receiver; secondteam All-SEC in 2020; and first-team All-SEC in 2021.

The Warren, Ark., native was drafted with the highest pick of any Arkansas player since Darren McFadden was taken fourth overall in 2008, and Burks was the first Arkansas wide receiver to be selected in the first round since Matt Jones was taken 21st overall by Jacksonville in 2006.

As a junior in 2021, Burks was named first-team All-SEC after totaling 66 receptions (seventh in the SEC) for 1,104 yards (fourth) and 11 touchdowns (fourth). His 92.0 receiving yards per game ranked third in the SEC behind only Jameson Williams (104.8) and Wan'Dale Robinson (102.6).

As a sophomore in 2020, he was named second-team All-SEC after contributing 51 receptions for 820 yards and seven touchdowns. His 91.1 receiving yards per game ranked third in the SEC behind only Elijah Moore (149.1) and DeVonta Smith (142.8).

Burks' 2022/Career Regular Season Statistics:

Year	Team	GP	GS	Rec	Yds	Avg	Lg	TD
2022	Ten	11	6	33	444	13.5	51	1

Burks' Regular Season Single-Game Highs: Receptions - 7 at Green Bay (11/17/22)

Receiving Yards - 111 at Green Bay (11/17/22) Long Reception - 51 (Twice, last vs. Cincinnati, 11/27/22)

Receiving Touchdowns - 1 at Philadelphia (12/4/22)

# **#10 • WR DeANDRE HOPKINS**

6-1, 212, 11th Year/1st with Titans, Clemson Click for complete bio

Preseason Game 1: Titans at Bears

Wide receiver **DeAndre Hopkins** is in his 11th NFL season and his first campaign with the Titans in 2023. He was signed by the team prior to training

Hopkins entered the league as the 27th overall pick in the 2013 NFL Draft out of Clemson and spent his first seven seasons with the Houston Texans before being traded to the Arizona Cardinals in 2020.

In his first 10 seasons, Hopkins established himself as one of the premier receivers in NFL history. During that 10-year period, he ranked first in receptions (853), first in first-down receptions (594), second in receiving yards (11,298), fourth in receiving touchdowns (71), and first in receptions of 25-plus yards (102).

From 2013 through 2022, Hopkins surpassed 100 receptions four times, had six seasons reaching 1,000 receiving yards, recorded three seasons with at least 10 touchdowns, and posted 100 or more receiving yards in a game 40 times.

He has been named to five Pro Bowls (2015, 2017-20) and received AP All-Pro honors four times—first-team All-Pro from 2017 to 2019 and second-team All-Pro in 2020.

Through 2022, he had at least one reception in all 145 career games he played during the regular season. That represents the longest active streak in the NFL at the conclusion of 2022 and the fourth-longest streak in the Super Bowl era to begin a career. Hopkins was the only NFL player to have 100-plus receptions every season between 2018-20.

During the 2022 campaign, Hopkins finished with a team-high 64 receptions for 717 yards (second on the team) and three touchdowns despite being limited to nine contests. His average of 7.1 receptions per game ranked fourth in the NFL among all players. His three games with 10plus receptions matched the second most in franchise annals behind Larry Fitzgerald's four such performances in 2017.

At the conclusion of his tenure with the Texans (2013-19), Hopkins owned several franchise records, including franchise marks for career receiving average (13.6), receptions in a season (115 in 2018; tied Andre Johnson, 2008), receiving touchdowns in a season (13 in 2017) and receiving first downs in a season (83 in 2015). When he left Houston, he ranked second on the franchise's all-time career charts in receptions (632), receiving yards (8,602) and touchdown catches (54), trailing only Andre Johnson in each category.

The Central, S.C., native appeared in 39 games with 32 starts over three seasons (2010-12) at Clemson and totaled 206 receptions for 3,020 yards and 27 touchdowns. He left Clemson ranked first in school history in receiving yards, first in receiving touchdowns, first in 100-yard receiving games (12) and second in receptions. As a junior (2012), he led the team with 82 receptions for 1,405 yards and 18 touchdowns.

Hopkins' Career Regular Season Statistics:

. ou.oo	. <u></u>	a. 00	<u> </u>	,,,,,,,,,,,,,,,,,,,,,,,,,,,,,,,,,,,,,,,			
Team	GP	GS	Rec	Yds	Avg	Lg	TD
Hou	16	16	52	802	15.4	66	2
Hou	16	16	76	1,210	15.9	76t	6
Hou	16	16	111	1,521	13.7	61t	11
Hou	16	16	78	954	12.2	51	4
Hou	15	15	96	1,378	14.4	72t	13
Hou	16	16	115	1,572	13.7	49t	11
Hou	15	15	104	1,165	11.2	43t	7
Ari	16	16	115	1,407	12.2	60	6
Ari	10	10	42	572	13.6	55	8
Ari	9	9	64	717	11.2	33t	3
	145	145	853	11,298	13.2	76t	71
	Hou Hou Hou Hou Hou Hou Ari Ari	Team         GP           Hou         16           Hou         16           Hou         16           Hou         15           Hou         15           Ari         16           Ari         10           Ari         9	Team         GP         GS           Hou         16         16           Hou         16         16           Hou         16         16           Hou         15         15           Hou         16         16           Hou         15         15           Ari         16         16           Ari         10         10           Ari         9         9	Team         GP         GS         Rec           Hou         16         16         52           Hou         16         16         76           Hou         16         16         111           Hou         16         16         78           Hou         15         15         96           Hou         16         16         115           Hou         15         15         104           Ari         16         16         115           Ari         10         10         42           Ari         9         9         64	Team         GP         GS         Rec         Yds           Hou         16         16         52         802           Hou         16         16         76         1,210           Hou         16         16         111         1,521           Hou         16         16         78         954           Hou         15         15         96         1,378           Hou         16         16         115         1,572           Hou         15         15         104         1,165           Ari         16         16         115         1,407           Ari         10         10         42         572           Ari         9         9         64         717	Hou         16         16         52         802         15.4           Hou         16         16         76         1,210         15.9           Hou         16         16         111         1,521         13.7           Hou         16         16         78         954         12.2           Hou         15         15         96         1,378         14.4           Hou         16         16         115         1,572         13.7           Hou         15         15         104         1,165         11.2           Ari         16         16         115         1,407         12.2           Ari         10         10         42         572         13.6           Ari         9         9         64         717         11.2	Team         GP         GS         Rec         Yds         Avg         Lg           Hou         16         16         52         802         15.4         66           Hou         16         16         76         1,210         15.9         76t           Hou         16         16         111         1,521         13.7         61t           Hou         16         16         78         954         12.2         51           Hou         15         15         96         1,378         14.4         72t           Hou         16         16         115         1,572         13.7         49t           Hou         15         15         104         1,165         11.2         43t           Ari         16         16         115         1,407         12.2         60           Ari         10         10         42         572         13.6         55           Ari         9         9         64         717         11.2         33t

# Hopkins' Career Postseason Statistics:

Year	Team	GP	GS	Rec	Yds	Avg	Lg	TD
2015	Hou	1	1	6	69	11.5	17	0
2016	Hou	2	2	11	132	12.0	38	1
2018	Hou	1	1	5	37	7.4	13	0
2019	Hou	2	2	15	208	13.9	41	0
Playoff	Totals	6	6	37	446	12.1	41	1





Hopkins' Regular Season Single-Game Highs: Receptions - 14 at San Francisco (9/13/20) Receiving Yards - 238 vs. Tennessee (11/30/14) Long Reception - 76t vs. Washington (9/7/14) Touchdowns - 3 vs. Kansas City (10/8/17)

Rushes - 1 (Four times, last vs. Philadelphia, 12/20/20)

Rushing Yards - 12 vs. Denver (12/8/19) Longest Rush - 12 vs. Denver (12/8/19)

Hopkins' Playoff Single-Game Highs:

Receptions - 9 at Kansas City (1/12/20) Receiving Yards - 118 at Kansas City (1/12/20) Long Reception - 41 vs. Buffalo (1/4/20)

Touchdowns - 1 vs. Oakland (1/7/17)

# **NFL LEADERS SINCE 2013**

Since entering the NFL as a first-round pick in 2013, Titans wide receiver **DeAndre Hopkins** ranks among the league leaders in several receiving categories.

#### Most receptions since 2013:

Play	ver .	Current/Last Team	Receptions
1.	<b>DeAndre Hopkins</b>	Tennessee Titans	853
2.	Travis Kelce	Kansas City Chiefs	814
3.	Keenan Allen	Los Angeles Chargers	796
4.	Antonio Brown	Tampa Bay Buccaneers	777
5.	Julio Jones	Tampa Bay Buccaneers	770
6.	Davante Adams	Las Vegas Raiders	769
7.	Jarvis Landry	New Orleans Saints	713
8.	Stefon Diggs	Buffalo Bills	703
9.	Mike Evans	Tampa Bay Buccaneers	683
10.	Zach Ertz	Arizona Cardinals	682

#### Most receiving yards since 2013:

Play	/er	Current/Last Team	Receiving Yards
1.	Julio Jones	Tampa Bay Buccaneers	11,472
2.	DeAndre Hopkins	Tennessee Titans	11,298
3.	Mike Evans	Tampa Bay Buccaneers	10,425
4.	Travis Kelce	Kansas City Chiefs	10,344
5.	Antonio Brown	Tampa Bay Buccaneers	10,229
6.	Davante Adams	Las Vegas Raiders	9,637
7.	Keenan Allen	Los Angeles Chargers	9,287
8.	T.Y. Hilton	Dallas Cowboys	8,951
9.	Stefon Diggs	Buffalo Bills	8,812
10.	Brandin Cooks	Dallas Cowboys	8,616

#### Most receiving touchdowns since 2013:

Play	/er	Current/Last Team	Receiving TDs
1.	Davante Adams	Las Vegas Raiders	87
2.	Mike Evans	Tampa Bay Buccaneers	81
3.	Antonio Brown	Tampa Bay Buccaneers	76
4.	<b>DeAndre Hopkins</b>	Tennessee Titans	71
5.	Travis Kelce	Kansas City Chiefs	69
6.	Tyreek Hill	Miami Dolphins	63
7.	Jimmy Graham	New Orleans Saints	60
8.	Stefon Diggs	Buffalo Bills	59
9.	Marvin Jones	Detroit Lions	57
10.	Odell Beckham Jr.	Baltimore Ravens	56

## Most 100-yard receiving games since 2013:

	,	<u> </u>	400 1/
			100-Yard
Play	yer	Current/Last Team	Rec Games
1.	Julio Jones	Tampa Bay Buccaneers	50
2.	Antonio Brown	Tampa Bay Buccaneers	43
3.	DeAndre Hopkins	Tennessee Titans	39
	Davante Adams	Las Vegas Raiders	39
5.	Travis Kelce	Kansas City Chiefs	35
6.	Mike Evans	Tampa Bay Buccaneers	33
	Keenan Allen	Los Angeles Chargers	33
8.	Stefon Diggs	Buffalo Bills	31
9.	Amari Cooper	Cleveland Browns	30
10.	T.Y. Hilton	Dallas Cowboys	29
9.	Stefon Diggs Amari Cooper	Los Angeles Chargers Buffalo Bills Cleveland Browns	31 30

# **CONSECUTIVE GAMES WITH RECEPTION**

**DeAndre Hopkins** has at least one reception in all 145 games played during his career. That is the longest active streak in the NFL. It is also the fourth-longest streak to begin a career in the Super Bowl era (since 1966).

#### Most consecutive games with at least one reception, active streak:

Play	/er	Current Team	Games
1.	<b>DeAndre Hopkins</b>	Tennessee Titans	145
2.	Travis Kelce	Kansas City Chiefs	143
3.	Stefon Diggs	Buffalo Bills	119
4.	Zach Ertz	Arizona Cardinals	116
5.	Davante Adams	Las Vegas Raiders	114
6.	Allen Robinson	Pittsburgh Steelers	110
7.	Cole Beasley	New York Giants	101
8.	T.Y. Hilton	Dallas Cowboys	100
	Jamison Crowder	New York Giants	100
10.	George Kittle	San Francisco 49ers	82

# Consecutive games with a reception to begin a career, Super Bowl era (1966–present):

Play	yer	Position	Games	
1.	Marvin Harrison	WR	190	
2.	Keyshawn Johnson	WR	167	
3.	Marshall Faulk	RB	158	
4.	DeAndre Hopkins	WR	145 (active)	
5.	Jeremy Shockey	TE	136	
6.	Calvin Johnson	WR	135	
7.	Michael Crabtree	WR	120	
8.	Stefon Diggs	WR	119 (active)	
9.	Allen Robinson	WR	110 (active)	
10.	Randy Moss	WR	101	

# **RECEPTIONS PER GAME IN 2022**

**DeAndre Hopkins** totaled 64 receptions for 717 yards and three touchdowns in 2022 despite being limited to nine games. His average of 7.1 receptions per game ranked fourth in the NFL among all players.

#### Most receptions per game in 2022:

				Receptions
yer	Team	Games	Receptions	Per Game
Cooper Kupp	LA Rams	9	75	8.3
Justin Jefferson	Minnesota	17	128	7.5
Ja'Marr Chase	Cincinnati	12	87	7.3
DeAndre Hopkins	Arizona	9	64	7.1
Tyreek Hill	Miami	17	119	7.0
Chris Godwin	Tampa Bay	15	104	6.9
Stefon Diggs	Buffalo	16	108	6.8
Amon-Ra St. Brown	Detroit	16	106	6.6
Keenan Allen	LA Chargers	s 10	66	6.6
Travis Kelce (TE)	Kansas City	17	110	6.5
	Cooper Kupp Justin Jefferson Ja'Marr Chase DeAndre Hopkins Tyreek Hill Chris Godwin Stefon Diggs Amon-Ra St. Brown Keenan Allen	Cooper Kupp Justin Jefferson Ja'Marr Chase DeAndre Hopkins Tyreek Hill Chris Godwin Stefon Diggs Amon-Ra St. Brown Keenan Allen  LA Rams Minnesota Cincinnati Arizona Miami Tampa Bay Buffalo Detroit LA Chargers	Cooper KuppLA Rams9Justin JeffersonMinnesota17Ja'Marr ChaseCincinnati12DeAndre HopkinsArizona9Tyreek HillMiami17Chris GodwinTampa Bay15Stefon DiggsBuffalo16Amon-Ra St. BrownDetroit16Keenan AllenLA Chargers10	yer         Team         Games         Receptions           Cooper Kupp Justin Jefferson         LA Rams Minnesota         9         75           Ja'Marr Chase         Cincinnati         12         87           DeAndre Hopkins         Arizona         9         64           Tyreek Hill         Miami         17         119           Chris Godwin         Tampa Bay         15         104           Stefon Diggs         Buffalo         16         108           Amon-Ra St. Brown         Detroit         16         106           Keenan Allen         LA Chargers         10         66



# PLAYERS WITH 800/11,000/70

Through 2022, wide receiver DeAndre Hopkins was one of 22 players in NFL history to reach 800 receptions, 11,000 receiving yards and 70 touchdown catches during a career.

Players in NFL history with 800 receptions, 11,000 receiving yards and 70 touchdown catches:

Player	Receptions	Yards	Rec TDs	
Jerry Rice HOF	1,549	22,895	197	
Larry Fitzgerald	1,432	17,492	121	
Tony Gonzalez HOF	1,325	15,127	111	
Jason Witten	1,228	13,046	74	
Marvin Harrison HOF	1,102	14,580	128	
Cris Carter HOF	1,101	13,899	130	
Tim Brown HOF	1,094	14,934	100	
Terrell Owens HOF	1,078	15,934	153	
Anquan Boldin	1,076	13,779	82	
Reggie Wayne	1,070	14,345	82	
Andre Johnson	1,062	14,185	70	
Steve Smith	1,031	14,731	81	
Isaac Bruce HOF	1,024	15,208	91	
Hines Ward	1,000	12,083	85	
Randy Moss HOF	982	15,292	156	
Brandon Marshall	970	12,351	83	
Antonio Gates	955	11,841	116	
Andre Reed HOF	951	13,198	87	
Antonio Brown	928	12,291	83	
Torry Holt	920	13,382	74	
DeAndre Hopkins	853	11,298	71	
Irving Fryar	851	12,785	84	

HOF - Member of the Pro Football Hall of Fame

# **YOUNGEST TO 800 AND 11,000**

As a member of the Arizona Cardinals on Oct. 30, 2022, Hopkins' first catch of the game at Minnesota was the 800th reception of his career. Only two players in NFL history reached 800 receptions at a younger age than Hopkins (30 years, 146 days)—Larry Fitzgerald and Antonio Brown.

Youngest players in NFL history to reach 800 career receptions:

Pla	yer	Age Reaching 800 Receptions
1.	Larry Fitzgerald	30 years, 57 days
2.	Antonio Brown	30 years, 138 days
3.	DeAndre Hopkins	30 years, 146 days
4.	Jason Witten (TE)	30 years, 238 days
5.	Andre Johnson	31 years, 165 days

On Nov. 21, 2022, DeAndre Hopkins had 91 yards against the 49ers to surpass 11,000 receiving yards for his career. At 30 years, 168 days old, he became the fourth-youngest player in NFL history to reach the milestone.

Youngest players in NFL history to reach 11,000 career receiving yards:

Play	/er	Age Reaching 11,000 Yards
1.	Calvin Johnson	30 years, 33 days
2.	Larry Fitzgerald	30 years, 85 days
3.	Antonio Brown	30 years, 159 days
4.	DeAndre Hopkins	30 years, 168 days
5.	Randy Moss	30 years, 222 days

# **HOPKINS' CAREER 100-YARD RECEIVING GAMES**

Date	Opp	W/L	Rec.	Yds.	Avg.	Lg	<u>TD</u>
11/30/14	Tennessee	W	9	238	26.4	58t	2
10/29/17	at Seattle	L	8	224	28.0	72t	1
12/15/18	at NY Jets	W	10	170	17.0	45t	2
10/8/15	Indianapolis	L	11	169	15.4	34	0
9/30/18	at Indianapolis	W	10	169	16.9	30	1
12/20/20	Philadelphia	W	9	169	18.8	45	1
10/30/22	at Minnesota	L	12	159	13.3	33	1
10/4/15	at Atlanta	L	9	157	17.4	28	0
10/7/18	Dallas	W	9	151	16.8	49	0
9/13/20	at San Francisco	o W	14	151	10.8	33	0
12/10/17	San Francisco	L	11	149	13.5	29t	2
10/18/15	at Jacksonville	W	10	148	14.8	29	2
12/30/18	Jacksonville	W	12	147	12.3	43	0
9/27/20	Detroit	L	10	137	13.7	30	0
12/13/20	at NY Giants	W	9	136	15.1	41	0
10/11/20	at NY Jets	W	6	131	21.8	45	1
11/15/20	Buffalo	W	7	127	18.1	43t	1
11/27/17	at Baltimore	L	7	125	17.9	39	0
1/1/17	at Tennessee	L	7	123	17.6	51	0
12/8/19	Denver	L	7	120	17.1	43t	
12/15/19	at Tennessee	W	6	119	19.8	35	0
11/22/15	NY Jets	W	5	118	23.6	61t	2
1/12/20 *	at Kansas City	L	9	118	13.1	38	0
9/15/13	Tennessee	W	7	117	16.7	28	1
12/27/15	at Tennessee	W	7	117	16.7	44	1
9/21/14	at NY Giants	L	6	116	19.3	49	0
11/2/14	Philadelphia	L	6	115	19.2	45	1
9/18/16	Kansas City	W	7	113	16.1	35	
11/12/17	at LA Rams	L	7	111	15.9	36	0
9/9/19	at New Orleans	L	8	111	13.9	38	2
9/16/18	at Tennessee	L	6	110	18.3	31	1
10/27/19	Oakland	W	11	109	9.9	21	0
10/20/14	at Pittsburgh	L	6	108	18.0	32	0
10/1/17	Tennessee	W	10	107	10.7	21	1
10/20/19	at Indianapolis	L	9	106	11.8	21	1
11/4/18	at Denver	W	10	105	10.5	16t	1
12/23/18	at Philadelphia	L	9	104	11.6	18	0
10/25/20	Seattle	W	10	103	10.3	35t	1
10/20/22	New Orleans	W	10	103	10.3	18	Ó
9/27/15	Tampa Bay	W	8	101	12.6	29	1

\* Playoffs



GAME PREVIEW

# #15 • WR NICK WESTBROOK-IKHINE

6-2, 211, 4th Year, Indiana Click for complete bio

Wide receiver **Nick Westbrook-Ikhine** is in his fourth NFL season in 2023. He was originally signed by the Titans as a rookie free agent on May 7, 2020.

From the beginning of 2021, his second year in the NFL, through his third year, Westbrook-Ikhine led the Titans in receiving yards (873) and touchdown catches (seven), and his 63 receptions in that time tied for first place.



In 2022, Westbrook-Ikhine appeared in all 17 games with a career-high 13 starts. He posted 25 catches for 397 yards and three touchdowns.

In 2021, he played in 16 games with seven starts. He ranked second on the team and set career highs with 38 receptions, 476 receiving yards and four touchdown catches, and he added three tackles on special teams. Westbrook-Ikhine was named the team's 2021 recipient of the Ed Block Courage Award.

As a rookie in 2020, he appeared in 14 games with one start and totaled three receptions for 33 yards, two special teams tackles and one reception for a two-point conversion. In one playoff game, he registered two catches for 17 yards and a special teams tackle.

A native of Lake Mary, Fla., he appeared in 52 games with 36 starts at Indiana University, where he totaled 144 receptions for 2,226 yards with 16 touchdowns over four seasons. He ranked sixth in school history in catches, seventh in yardage and touchdowns, and tied for seventh in 100-yard receiving games (six). He became the seventh Hoosier to reach 125 receptions and 2,000 yards. As a senior in 2019, he caught 42 passes for 572 yards and five touchdowns.

#### Westbrook-Ikhine's Career Regular Season Statistics:

Year	Team	GP	GS	Rec	Yds	Avg	Lg	TD
2020	Ten	14	1	3	33	11.0	19	0
2021	Ten	16	7	38	476	12.5	46	4
2022	Ten	17	13	25	397	15.9	63t	3
Totals		47	21	66	906	13.7	63t	7

#### Westbrook-Ikhine's Career Postseason Statistics:

Year	Team	GP	GS	Rec	Yds	Avg	La	TD
2020	Ten	1	0	2	17	8.5	12	0
2021	Ten	1	0	0	0	_	0	0
Totals		2	0	2	17	8.5	12	

Westbrook-Ikhine's Regular Season Single-Game Highs:

Receptions - 7 vs. Houston (11/21/21)
Receiving Yards - 119 vs. Denver (11/13/22)
Long Reception - 63t vs. Denver (11/13/22)
Receiving Touchdowns - 2 vs. Denver (11/13/22)

Westbrook-Ikhine's Playoff Single-Game Highs:

Receptions - 2 vs. Baltimore (1/10/21) Receiving Yards - 17 vs. Baltimore (1/10/21) Long Reception - 12 vs. Baltimore (1/10/21)





Preseason Game 1: Titans at Bears

# TITANS OFFENSIVE LINEMEN

#### CENTERS

Name	Ht	Wt	Exp	College
Brewer, Aaron	6-1	295	4	Texas State
Levin, Corey	6-4	307	5	Chattanooga
Newman, Xavier	6-2	297	1	Baylor
	Brewer, Aaron Levin, Corey	Brewer, Aaron 6-1 Levin, Corey 6-4	Brewer, Aaron 6-1 295 Levin, Corey 6-4 307	Brewer, Aaron 6-1 295 4 Levin, Corey 6-4 307 5

#### **GUARDS**

Name	Ht	Wt	Exp	College
Brunskill, Daniel	6-5	300	5	San Diego State
Leglue, John	6-7	310	2	Tulane
Murray, Jimmy	6-5	318	3	Holy Cross
Radunz, Dillon	6-6	301	3	North Dakota State
Roos, Jordan	6-3	302	4	Purdue
Skoronski, Peter	6-4	313	R	Northwestern
	Brunskill, Daniel Leglue, John Murray, Jimmy Radunz, Dillon Roos, Jordan	Brunskill, Daniel 6-5 Leglue, John 6-7 Murray, Jimmy 6-5 Radunz, Dillon 6-6 Roos, Jordan 6-3	Brunskill, Daniel       6-5       300         Leglue, John       6-7       310         Murray, Jimmy       6-5       318         Radunz, Dillon       6-6       301         Roos, Jordan       6-3       302	Brunskill, Daniel     6-5     300     5       Leglue, John     6-7     310     2       Murray, Jimmy     6-5     318     3       Radunz, Dillon     6-6     301     3       Roos, Jordan     6-3     302     4

#### **TACKLES**

No.	Name	Ht	Wt	Exp	College
71	Dillard, Andre	6-5	315	5	Washington State
79	Duncan, Jaelyn	6-6	306	R	Maryland
66	Hubbard, Chris	6-4	295	10	Alabama-Birmingham
68	Johnson, Zack	6-6	301	1	North Dakota State
73	Murray, Justin	6-5	315	6	Cincinnati
61	Ojukwu, John	6-5	309	R	Boise State
78	Petit-Frere, Nicholas	6-5	316	2	Ohio State
76	Rupcich, Andrew	6-6	318	1	Culver-Stockton

# **#55 • OL AARON BREWER**

6-1, 295, 4th Year, Texas State Click for complete bio

**Aaron Brewer** is in his fourth NFL season in 2023. He was signed by the Titans as an undrafted free agent on May 7, 2020.

In 2022, Brewer played in every game and started every game for the first time in his career. He started 15 contests at left guard and two games at center, and he helped running back **Derrick Henry** finish second in the NFL with 1,538 rushing yards.



In 2021, he appeared in 12 games with a career-high five starts, including three starts at right guard and two starts at left guard.

As a rookie in 2020, he appeared in 12 games with one start at left guard (Nov. 22 at Baltimore) before landing on reserve/COVID-19 for the postseason.

The Dallas, Texas, native appeared in 48 games with 47 consecutive starts in four seasons at Texas State. During his college career, he started at least five games at every position on the offensive line. He totaled eight starts at left tackle, seven starts at left guard, 15 starts at center, five starts at right guard and 12 starts at right tackle.

As a senior, he started all 12 contests at right tackle and earned All-Sun Belt second-team recognition. He was the highest-graded offensive lineman in the Sun Belt Conference (82.8) by Pro Football Focus, surrendering just three combined sacks and hits in 496 snaps in pass protection.

#### Brewer's Career Regular Season Games Played/Games Started:

Year	Team	GP	GS	Starts by Position
2020	Ten	12	1	LG-1
2021	Ten	12	5	LG-2, RG-3
2022	Ten	17	17	LG-15, C-2
NFL To	tals	41	23	LG-18, RG-3, C-2

#### Brewer's Career Postseason Games Played/Games Started:

Year	Team	GP	GS	Starts by Position
2020	Ten	0	0	
2021	Ten	1	0	
Playof	f Totals	1	0	

# TennesseeTitans.com/Media

# #60 • OL DANIEL BRUNSKILL

6-5, 300, 5th Year, San Diego State Click for complete bio

**Daniel Brunskill** is in his fifth NFL season and his first campaign with the Titans in 2023. He was signed as an unrestricted free agent on March 20, 2023

Brunskill joined the Titans after spending four seasons (2019-22) with the San Francisco 49ers. In San Francisco, he appeared in 61 games and

totaled 42 starts, including starts at every offensive line position: one at left tackle, one at left guard, eight at center, 28 at right guard and four at right tackle. During his four years with San Francisco, the 49ers ranked fifth in the NFL in rushing yards (8,7720) and third in rushing touchdowns (84).

Brunskill also arrived in Tennessee with nine games of postseason experience, including a Super Bowl appearance during the 2019 season.

In 2022, Brunskill played in 14 contests with one start at left guard and one start at right guard. He contributed to an offense that ranked fifth in the league in total yards and sixth in scoring.

In 2021, he recorded a career-high 17 starts, all at right guard.

In 2017, Brunskill entered the NFL as an undrafted college free agent with the Atlanta Falcons. He spent two years on Atlanta's practice squad before signing with San Francisco in 2019.

The Valley Center, Calif., native played four seasons at San Diego State University (2013-16), where he appeared in 54 games with 32 starts. He switched from tight end to offensive line prior to his senior season and finished his college career with 15 receptions for 143 yards and three touchdowns.

Brunskill's Career Regular Season Games Played/Games Started:

Year	Team	GP	GS	Starts by Position
2019	SF	14	7	RT-4, RG-2, LT-1
2020	SF	16	16	RG-8, C-8
2021	SF	17	17	RG-17
2022	SF	14	2	RG-1, LG-1
NFL To	tals	61	42	RG-28, C-8, RT-4, LG-1, LT-1

#### Brunskill's Career Postseason Games Played/Games Started:

Year	Team	GP	GS	Starts by Position	
2019	SF	3	0	-	
2021	SF	3	3	RG-3	
2022	SF	3	0		
Playof	f Totals	9	3	RG-3	

# **#71 • OL ANDRE DILLARD**

6-5, 315, 5th Year, Washington State Click for complete bio

Andre Dillard is in his fifth NFL season and his first campaign with the Titans in 2023. He was signed as an unrestricted free agent on March 20, 2023.

Dillard joined the Titans after spending four seasons (2019-22) with the Philadelphia Eagles. In Philadelphia, he played in 43 games with nine starts,

including eight starts at left tackle and one start at right tackle.

In 2022, he appeared in 12 games and added three games played during the postseason. He was part of a team that won the NFC and advanced to Super Bowl LVII.

In 2021, the Eagles led the NFL in rushing offense (159.7 yards/game). Dillard recorded 15 games played and five starts.

As a rookie in 2019, Dillard played in every game and notched four starts—three at left tackle and one at right tackle.

The Eagles selected Dillard in the first round (22nd overall) of the 2019 NFL Draft following his career at Washington State, where he earned All-America honors as a senior after allowing one sack in 722 pass-blocking snaps. He played 42 games during his college career, including 39 starts at left tackle to end his college career for the Cougars.

He is a native of Woodinville, Wash.



Year	ieam	GP	GS	Starts by Position
2019	Phi	16	4	LT-3, RT-1
2020	Phi	0	0	
2021	Phi	15	5	LT-5
2022	Phi	12	0	
NFL To	tals	43	9	LT-8, RT-1

#### Dillard's Career Postseason Games Played/Games Started:

Year	Team	GP	GS	Starts by Position
2019	Phi	1	0	-
2021	Phi	1	0	
2022	Phi	3	0	
Playoff	Totals	5	0	

# **#78 • OL NICHOLAS PETIT-FRERE**

6-5, 316, 2nd Year, Ohio State *Click for complete bio* 

**Nicholas Petit-Frere** (pronounced "puh-TEET FRAIR") is in his second NFL season in 2023. He was selected by the Titans with the 69th overall pick in the third round of the 2022 NFL Draft.

As a rookie, Petit-Frere started 16 games at right tackle. He joined **Michael Roos** (2005), **Chance Warmack** (2013) and **Jack Conklin** (2016)

as the only offensive linemen in the franchise's "Titans era" (1999–present) to start at least 16 games as a rookie. Petit-Frere helped running back **Derrick Henry** rush for 1,538 yards, which ranked second in the NFL.

In four seasons at Ohio State, Petit-Frere saw action in 35 career games with 20 starts. He was a member of three consecutive Big Ten Conference championship teams (2018-20) and was a part of two Ohio State teams that qualified for the College Football Playoffs (2019-2020).

As a junior in 2021, he was named first team All-Big Ten by both the coaches and media after starting all 12 games at left tackle, helping Ohio State lead the nation in total offense and scoring offense. He added first-team All-American honors by the Football Writers Association of America and CBS Sports.

As a sophomore in 2020, he received second-team All-Big Ten honors after starting seven games at right tackle for the eighth-ranked rushing attack in the country. He was an Academic All-Big Ten selection.

Petit-Frere is a native of Tampa, Fla.

# Petit-Frere's Career Regular Season Games Played/Games Started:

Year	Team	GP	GS	Starts by Position	
2022	Ten	16	16	RT-16	
NFL To	tals	16	16	RT-16	





O I CO



# 6-4, 313, Rookie, Northwestern

Click for complete bio

Peter Skoronski was selected by the Titans with the 11th overall pick in the first round of the 2023 NFL Draft.

During a three-year career at Northwestern University, Skoronski started all 33 games at left tackle without missing a game. He earned secondteam All-Big Ten honors as a freshman and first-team

recognition in each of the next two seasons. He became the first offensive lineman in program history to earn two All-Big Ten first-team awards.

**#77 • OL PETER SKORONSKI** 

While he was a three-year starter at left tackle, he possesses the versatility to move inside to guard.

As a junior in 2022, he was named the Rimington-Pace Big Ten Offensive Lineman of the Year—the first ever by a Northwestern lineman after starting all 12 games at left tackle. He was the first player in school history to become a unanimous first-team All-American and was named first-team All-Big Ten by coaches and media. He finished as a finalist for the 2022 Outland Trophy, recognizing nation's best college interior lineman on both offense and defense.

When the Titans drafted Skoronski, he became Northwestern's highest draft selection since guard **Chris Hinton** went to Denver with the fourth pick in 1983, and he was the 11th player in program history to be picked in the first round.

His grandfather, Bob Skoronski Sr., was a left tackle for the Green Bay Packers, playing nine total seasons with the franchise. He was a permanent offensive captain for the Packers under Vince Lombardi and played on five NFL championship teams. In 1976, he was inducted into the Packers Hall of Fame. Bob Skoronski Jr., Peter's father, was an All-Ivy League football player at Yale.

Peter Skoronski attended Maine South High School in Park Ridge, III.

#### Skoronski's College Games Played/Games Started:

Year	Team	GP	GS	Starts by Position
2020	Northwestern	9	9	LT-9
2021	Northwestern	12	12	LT-12
2022	Northwestern	12	12	LT-12
Playoff	Totals	33	33	LT-33





No.	Name	Ht	Wt	Exp	College
96	Autry, Denico	6-5	285	10	Mississippi State
91	Brown, Shakel	6-3	295	R	Troy
94	Johnson, Jaleel	6-3	316	7	lowa
90	Jones, Naquan	6-3	313	3	Michigan State
69	McLendon Jr., TK	6-4	275	R	Eastern Kentucky
92	Peevy, Jayden	6-5	308	1	Texas A&M
72	Shelvin, Tyler	6-3	346	2	Louisiana State
98	Simmons, Jeffery	6-4	305	5	Mississippi State
93	Tart, Teair	6-2	304	4	Florida International

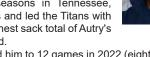
# **#96 • DL DENICO AUTRY**

6-5, 285, 10th Year, Mississippi State Click for complete bio

Preseason Game 1: Titans at Bears

Defensive lineman Denico Autry is in his 10th NFL season and his third season with the Titans in 2023. He was signed by the Titans as an unrestricted free agent on March 19, 2021.

During his first two seasons in Tennessee, Autry appeared in 29 games and led the Titans with 17 total sacks. It was the highest sack total of Autry's career in any two-year period.



Although injuries limited him to 12 games in 2022 (eight starts), he led the defense with eight sacks and a career-high 45 guarterback pressures. He also tallied 27 tackles, eight tackles for loss, four passes defensed, two forced fumbles and a blocked extra point.

Autry has been one of the NFL's best in blocking opponent kicks and punts. From 2014 to 2022, he recorded a league-high total of 10 blocks, including three field goals, six extra points and one punt. He blocked an extra point in 2022.

In 2021, Autry appeared in all 17 games with 11 starts and finished second on the team with nine sacks. His sack total tied his career high, matching the nine sacks he had in 2018 as a member of the Indianapolis Colts. He added 32 tackles, 44 quarterback pressures, 10 tackles for loss and six passes defensed.

After entering the NFL as a rookie free agent with the Oakland Raiders in 2014, Autry played four seasons with the Raiders (2014-17) and then three seasons with the Indianapolis Colts (2018-20). During that time he appeared in 96 games with 56 starts and amassed 200 tackles, 30.5 sacks, 53 quarterback hits, 17 passes defensed, three forced fumbles and three fumble recoveries.

In 2020, Autry collected 33 tackles, 7.5 sacks, 10 quarterback pressures and nine tackles for loss in 14 games with the Colts. His 13 starts were the second-highest total of his career (14 in 2019).

In 2018, Autry led the Colts with a career-best nine sacks in his first season in Indianapolis. He also posted career highs with 13 tackles for loss and two forced fumbles.

The Albemarle, N.C., native played in 26 games (23 starts) in two seasons at Mississippi State University, totaling 73 tackles, 16 tackles for loss, six sacks and three forced fumbles. He spent his first two collegiate seasons at East Mississippi Community College where he was an NJCAA All-American and national champion.

#### Autry's Career Regular Season Statistics:

Auti y	3 Carce	i iteg	uiai O	cason v	Julion	03.					
Year	Team	GP	GS	Tackle	Sack	QBP	TFL	Int	PD	FF	FR
2014	Oak	10	0	13	0.0	1	3	0	0	0	0
2015	Oak	14	8	29	3.0	7	6	0	4	0	0
2017	Oak	16	3	35	5.0	9	9	0	7	0	0
2018	Ind	12	11	37	9.0	11	13	0	1	2	1
2019	Ind	14	14	32	3.5	11	4	0	4	1	0
2020	Ind	14	13	33	7.5	10	9	0	0	0	0
2021	Ten	17	11	32	9.0	44	10	0	6	0	0
2022	Ten	12	8	27	8.0	45	8	0	4	2	0
Totals		125	75	275	47.5	142	68	0	29	5	3





#### Autry's Career Postseason Statistics:

Year	Team	GP	GS	Tackle	Sack	QBP	TFL	Int	PD	FF	FR
2016	Oak	1	0	3	0.0	0	2	0	1	0	0
2018	Ind	2	2	4	1.0	3	2	0	0	0	0
2020	Ind	1	1	4	1.5	2	1	0	0	1	0
2021	Ten	1	1	3	1.5	2	0	0	1	0	0
Totals		1	1	3	1.5	2	0	0	1	0	0

#### Autry's Regular Season Single-Game Highs:

**Tackles -** 9 vs. Houston (9/30/18) Sacks - 3 at Jacksonville (12/2/18)

Forced Fumbles - 2 at Jacksonville (12/2/18)

Fumble Recovery - 1 (Three times, last vs. Miami, 11/25/18) Pass Defensed - 2 (Three times, last at L.A. Rams, 11/7/21)

Tackles for Loss - 4 vs. Houston (9/30/18)

# Autry's Playoff Single-Game Highs:

Tackles - 4 (Three times, last at Buffalo, 1/9/21) Sacks - 1.5 (Twice, last vs. Cincinnati, 1/22/22)

Forced Fumbles - 1 at Buffalo (1/9/21)

Passes Defensed - 1 (Twice, last vs. Cincinnati, 1/22/22) Tackles for Loss - 2 (Twice, last at Kansas City, 1/12/19)

# **MOST TOTAL BLOCKS FROM 2014-2022**

Since entering the NFL in 2014, Denico Autry has recorded a total of 10 blocks, getting a hand on six extra point attempts, three field goals and one punt. Autry leads the NFL in total blocks during that time.

In 2021, Autry's first season in Tennessee, he was credited with a field goal block against the Miami Dolphins on Jan. 2.

In 2022, he blocked an extra point at Green Bay on Nov. 17.

Most total blocked field goals, extra points and punts from 2014 to 2022: Blocked

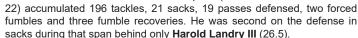
	Blocked							
ver er	FG	PAT	Punt	Total				
Denico Autry	3	6	1	10				
Henry Anderson	3	1	1	5				
Margus Hunt	2	3	0	5				
Ra'Shede Hageman	1	4	0	5				
William Gholston	2	2	0	4				
Vincent Taylor	3	1	0	4				
Shelby Harris	4	0	0	4				
Cory Littleton	0	0	4	4				
Derek Barnett	2	2	0	4				
(several tied)				3				
	Denico Autry Henry Anderson Margus Hunt Ra'Shede Hageman William Gholston Vincent Taylor Shelby Harris Cory Littleton Derek Barnett	Denico Autry         3           Henry Anderson         3           Margus Hunt         2           Ra'Shede Hageman         1           William Gholston         2           Vincent Taylor         3           Shelby Harris         4           Cory Littleton         0           Derek Barnett         2	rer         FG         PAT           Denico Autry         3         6           Henry Anderson         3         1           Margus Hunt         2         3           Ra'Shede Hageman         1         4           William Gholston         2         2           Vincent Taylor         3         1           Shelby Harris         4         0           Cory Littleton         0         0           Derek Barnett         2         2	Denico Autry         3         6         1           Henry Anderson         3         1         1           Margus Hunt         2         3         0           Ra'Shede Hageman         1         4         0           William Gholston         2         2         0           Vincent Taylor         3         1         0           Shelby Harris         4         0         0           Cory Littleton         0         0         4           Derek Barnett         2         2         0	rer         FG         PAT         Punt         Total           Denico Autry         3         6         1         10           Henry Anderson         3         1         1         5           Margus Hunt         2         3         0         5           Ra'Shede Hageman         1         4         0         5           William Gholston         2         2         0         4           Vincent Taylor         3         1         0         4           Shelby Harris         4         0         0         4           Cory Littleton         0         0         4         4           Derek Barnett         2         2         0         4			

# **#98 • DT JEFFERY SIMMONS**

6-4, 305, 5th Year, Mississippi State Click for complete bio

Defensive lineman Jeffery Simmons is in his fifth NFL season in 2023. He was selected by the Titans in the first round (19th overall) of the 2019 NFL Draft.

During his first four seasons, Simmons appeared in 56 games with 54 starts and earned two Pro Bowl berths. The two-time team captain (2021-



In 2022, Simmons appeared in 15 games and anchored a unit that ranked first in the NFL in rushing defense (76.9 opponent rushing yards per game). En route to his second consecutive Pro Bowl appearance, he totaled 53 tackles, 7.5 sacks, 43 quarterback pressures, nine tackles for loss, one forced fumble and a career-high seven passes defensed, which tied for the fourth-best mark among all NFL defensive linemen. Simmons and Arizona's J.J. Watt were the NFL's only players in 2022 with at least seven sacks and seven passes defensed.

Before the start of the 2021 season, Simmons was named a team captain for the first time in his career, and he went on to become one of six players on the roster to start all 17 games. He was named to his first career Pro Bowl and added Associated Press second-team All-Pro honors after setting career highs in several categories, including sacks (8.5), tackles (54), quarterback pressures (58), tackles for loss (12) and passes defensed (six). He led the squad in pressures and placed third in sacks. Among all defensive tackles in the NFL, his 8.5 sacks ranked sixth. In the divisional playoffs, he set a franchise postseason record with three sacks.

In 2020, Simmons appeared and started in 15 games. With three defensive fumble recoveries, he tied Chase Young for the most in the NFL in 2020 and was the first Titans defender with three fumble recoveries in a season since 2005, when linebacker Brad Kassell accomplished the feat. Simmons ranked second on the team with 19 quarterback pressures and added 49 tackles, three sacks, three tackles for loss, five passes defensed and one forced fumble. In the franchise's "Titans era" (since 1999), he became the first player to post at least three fumble recoveries, three sacks and five passes defensed in the same season. He also had three tackles and a tackle for loss in one playoff contest.

Simmons began his rookie season on the non-football injury list due to a knee injury he suffered during training in February 2019. He missed the first six games of the season before joining the 53-man roster in Week 7.





His rookie totals included 40 tackles, two sacks, two tackles for loss, 14 quarterback pressures and one pass defensed in nine games (seven starts). He added four tackles, three quarterback pressures and a fumble recovery in three playoff contests.

During a three-year career as a defensive tackle at Mississippi State, Simmons appeared in 38 contests with 28 starts. He finished his career ranked sixth in school history with 32.5 tackles for loss. He also tied for sixth in MSU annals with five forced fumbles and tied for fourth with three blocked kicks. His totals also included 163 tackles, seven sacks, seven passes defensed and two defensive touchdowns.

He was a first-team All-SEC selection as a sophomore and junior and was one of two players in the nation to be named a Bednarik Award Semifinalist in both 2017 and 2018.

As a junior in 2018, Simmons was named second-team All-American after totaling 63 tackles, 17 tackles for loss and two sacks. His 17 tackles for loss led the team, ranked fourth in the SEC and were the third-most in single-season school history.

During his sophomore season (2017), he set a career high with five sacks and added 12 tackles for loss. With three total blocked kicks and punts, he became the first SEC player since 2004 to lead the nation in the category.

Simmons is a native of Macon, Miss.

#### Simmons' Career Regular Season Statistics:

Year	GP	GS	Tackle	Sack	QBP	TFL	Int	PD	FF	<u>FR</u>
2019	9	7	40	2.0	14	2	0	1	0	0
2020	15	15	49	3.0	20	3	0	5	1	3
2021	17	17	54	8.5	58	12	0	6	0	0
2022	15	15	53	7.5	43	9	0	7	1	0
Totals	56	54	196	21.0	135	26	0	19	2	3

#### Simmons' Career Postseason Statistics:

Year	GP	GS	Tackle	Sack	QBP	TFL	Int	PD	FF	FR
2019	3	0	4	0.0	3	0	0	0	0	1
2020	1	1	3	0.0	0	1	0	0	0	0
2021	1	1	8	3.0	3	3	0	0	0	0
Totals	5	2	15	3.0	6	4	0	0	0	1

# Simmons' Regular Season Single-Game Highs:

Tackles - 7 vs. Cleveland (12/6/20)

Sacks - 3 at Los Angeles Rams (11/7/21)

Forced Fumbles - 1 (Twice, last vs. N.Y. Giants, 9/11/22)

Fumble Recoveries - 1 (Three times, last vs. Detroit, 12/20/20)

#### Simmons' Playoff Single-Game Highs:

Tackles - 8 vs. Cincinnati (1/22/22)

Sacks - 3 vs. Cincinnati (1/22/22)

Forced Fumbles - 1 (Twice, last vs. N.Y. Giants, 9/11/22)

Fumble Recoveries - 1 at Baltimore (1/11/20)

# 2021-22 TACKLES, SACKS & PASSES DEFENSED

**Jeffery Simmons** earned his first two Pro Bowl berths in 2021 and 2022. Over those two seasons, he was one of only four NFL players with at least 100 total tackles, 15 sacks and 10 passes defensed. The rest of the group included **Maxx Crosby**, **Cameron Heyward** and **T.J. Watt**. Simmons and Heyward were the only interior defensive linemen in the league to accomplish the feat.

NFL players with a minimum of 100 tackles, 15 sacks and 10 passes defensed from 2021 to 2022:

		Total		Passes	
Player	Team	Tackles	Sacks	Defensed	
Jeffery Simmons	Tennessee	107	16.0	13	
Maxx Crosby	Las Vegas	144	20.5	11	
Cameron Heyward	Pittsburgh	163	20.5	13	
T.J. Watt	Pittsburgh	103	28.0	12	

# **#93 • NT TEAIR TART**

6-2, 304, 4th Year, Florida International Click for complete bio

Nose tackle **Teair Tart** (first name pronounced "tee-AIR") is in his fourth NFL season in 2023. He joined the Titans as a rookie free agent following the 2020 NFL Draft.

Tart ascended in his first three seasons from an undrafted rookie with one start in 2020 to 16 starts in 2022. His statistics during his first three campaigns

included 55 tackles, 1.5 sacks, one interception and six passes defensed.

In 2022, Tart's 16 starts at nose tackle established a career high. He also established career-best totals with 34 tackles, 1.5 sacks, 22 quarterback pressures, five tackles for loss, one interception, six passes defensed and one fumble recovery. He helped the Titans finish with the NFL's top rushing defense (76.9 opponent rushing yards per game).

In 2021, he appeared in 11 games with 10 starts. His totals included 16 tackles, three quarterback pressures and two tackles for loss, giving him career highs in each category.

In 2020, he appeared in seven games as a rookie and totaled five tackles, two quarterback pressures, one tackle for loss, one pass defensed.

The Philadelphia, Pa., native appeared in 23 games with 10 starts over two seasons at Florida International, totaling 51 tackles, 19.0 tackles for loss, six sacks, one pass defensed, five quarterback pressures and two forced fumbles.

Tart also played at Ellsworth (lowa) Community College in 2017 and ASA (N.Y.) College in 2016.

#### Tart's Career Regular Season Statistics:

Year	GP	GS	Tackle	Sack	QBP	TFL	Int	PD	FF	FR
2020	7	1	5	0.0	2	1	0	1	0	0
2021	11	10	16	0.0	3	2	0	0	0	0
2022	16	16	34	1.5	22	5	1	6	0	1
Totals	34	27	55	1.5	27	8	1	7	0	1

## Tart's Career Postseason Statistics:

Year	GP	GS	Tackle	Sack	QBP	TFL	Int	PD	FF	FR
2020	0	0	0	0.0	0	0	0	0	0	0
2021	0	0	0	0.0	0	0	0	0	0	0
Totals	0	0	0	0.0	0	0	0	0	0	0

#### Tart's Regular Season Single-Game Highs:

Tackles - 6 vs. Dallas (12/29/22)

Sacks - 1 at Jacksonville (1/7/23)

Interceptions - 1 at Indianapolis (10/2/22)

Fumble Recoveries - 1 vs. Dallas (12/29/22)



# **TITANS** INSIDE LINEBACKERS

No.	Name	Ht	Wt	Exp	College
2	Al-Shaair, Azeez	6-2	228	5	Florida Atlantic
45	Campbell, Chance	6-2	232	2	Mississippi
50	Gibbens, Jack	6-3	242	1	Minnesota
57	Gifford, Luke	6-3	243	5	Nebraska
47	Niemann, Ben	6-2	235	6	lowa
41	Reese IV, Otis	6-3	214	R	Mississippi
56	Rice, Monty	6-0	233	3	Georgia
	-				_

# #2 • LB AZEEZ AL-SHAAIR

#### 6-2, 228, 5th Year, Florida Atlantic Click for complete bio

Linebacker Azeez Al-Shaair (name pronounced "uh-ZEEZ al-SHY-er") is in his fifth NFL season and his first campaign with the Titans in 2023. He was signed as an unrestricted free agent on March 20, 2023.



the San Francisco 49ers. He totaled 199 tackles, two sacks, 11 tackles for loss, two interceptions, seven passes defensed, two forced fumbles and three fumble recoveries.

In 2022, he appeared in 12 games with nine starts. San Francisco boasted the league's top-ranked defense, allowing only 300.6 yards and 16.2 points per game, both of which led the NFL.

In 2021, he set career marks with 13 starts, 103 tackles, two fumble recoveries and two sacks. He matched career highs with one interception and one forced fumble.

The Tampa, Fla., native entered the NFL in 2019 as undrafted college free agent from Florida Atlantic. During college, he was a four-year starter and recorded 397 tackles, 32.5 tackles for loss, 7.5 sacks, two forced fumbles and one interception. He earned all-conference honors following his junior season.

# Al-Shaair's Career Regular Season Statistics:

Year	Team	GP	GS	Tackle	Sack	QBP	TFL	Int	PD	FF	FR
2019	SF	15	4	11	0.0	0	0	0	0	0	0
2020	SF	16	5	34	0.0	1	1	1	2	1	0
2021	SF	13	13	102	2.0	5	9	1	5	1	2
2022	SF	12	9	44	0.0	3	1	0	0	0	1
Totals		56	31	191	2.0	9	11	2	7	2	3

#### Al-Shaair's Career Postseason Statistics:

Year	Team	GP	GS	Tackle	Sack	QBP	TFL	Int	PD	FF	FR
2021	SF	3	1	13	0.0	2	0	0	0	0	0
2022	SF	3	3	12	0.0	0	0	0	0	0	0
Totals		6	4	25	0.0	2	0	0	0	0	0

#### Al-Shaair's Regular Season Single-Game Highs:

**Tackles -** 15 at Seattle (12/5/21) Sacks - 1 at Cincinnati (12/12/21)

Tackle For Loss - 3 at Cincinnati (12/12/21)

Interceptions - 1 (Twice, last vs. Minnesota, 11/28/21)

Passes Defensed - 2 at Detroit (9/12/21)

Forced Fumbles - 1 (Twice, last at Seattle, 12/5/21)

Fumble Recoveries - 1 (Three times, last vs. Tampa Bay, 12/11/22)

#### Al-Shaair's Playoff Single-Game Highs:

Tackles - 7 vs. Dallas (1/22/23)



No.	Name	Ht	Wt	Exp	College
49	Key, Arden	6-5	240	6	Louisiana State
58	Landry III, Harold	6-2	252	6	Boston College
52	McCloud, Zach	6-2	235	1	Miami (Fla.)
42	Murphy, Caleb	6-3	254	R	Ferris State
59	Okuayinonu, Sam	6-1	269	2	Maryland
48	Rush, Thomas	6-3	251	R	Minnesota
99	Weaver, Rashad	6-4	259	3	Pittsburgh

# #49 • OLB ARDEN KEY

#### 6-5, 240, 6th Year, Louisiana State Click for complete bio

Preseason Game 1: Titans at Bears

Outside linebacker Arden Key is in his sixth NFL season and his first campaign with the Titans in 2023. He was signed by the Titans as an unrestricted free agent on March 20, 2023.

Key originally entered the NFL as a thirdround pick (87th overall) of the Oakland Raiders in 2018 and spent his first three campaigns with the

organization. He then spent the 2021 campaign with the San Francisco 49ers and the 2022 season with the Jacksonville Jaguars. His statistical totals during his first five NFL seasons included 98 tackles and 14 sacks in 71 games (13 starts).

In 2022, Key played 17 games with three starts for the Jaguars and totaled 27 tackles, 4.5 sacks, 38 quarterback pressures, five tackles for loss and a fumble recovery. His 38 pressures ranked second for the Jaguars, and over the last five weeks of the season, he posted 25 pressures, which ranked second in the league behind Nick Bosa over that time frame. He was a key figure in helping the Jaguars win the AFC South and advance to the divisional round of the playoffs.

In 2021, Key notched a career-best 6.5 sacks to go along with 22 tackles and 25 quarterback pressures in his lone season with the 49ers.

During a three-year career at Louisiana State University, Key totaled 21 sacks and 26.5 tackles for loss. As a sophomore, he earned all-conference honors, while setting the school record for sacks in a season (12.0).

He is a native of Atlanta, Ga.

#### Key's Career Regular Season Statistics:

<u>Year</u>	Team	GP	GS	<u>Tackle</u>	Sack	QBP	TFL	Int	PD	FF	<u>FR</u>
2018	Oak	16	10	30	1.0	13	4	0	0	0	0
2019	Oak	7	0	4	2.0	14	2	0	0	0	0
2020	LV	14	0	15	0.0	28	2	0	2	0	0
2021	SF	17	0	22	6.5	25	5	0	1	0	0
2022	Jax	17	3	27	4.5	38	5	0	2	0	1
NFL To	otals	71	13	98	14.0	118	18	0	5	0	1

#### Key's Career Postseason Statistics:

Year	Team	GP	GS	Tackle	Sack	QBP	TFL	Int	PD	FF	FR
2021	SF	3	0	2	0.0	3	0	0	0	0	0
2022	Jax	2	0	2	0.0	2	0	0	1	0	0
Playof	ff Totals	5	0	4	0.0	5	0	0	1	0	0

### Key's Regular Season Single-Game Highs:

Tackles - 4 (Three times, last at Tennessee, 12/11/22)

Sacks - 1.5 vs. Dallas (12/18/22)

Quarterback Pressures - 9 vs. Tennessee (1/7/23)

Fumble Recovery - 1 at Tennessee 12/11/22)

Passes Defensed - 1 (Five times, last vs. Baltimore, 11/27/22)

# Key's Playoff Single-Game Highs:

Tackles - 1 (Four times, last at Kansas City, 1/21/23) Passes Defensed - 1 vs. L.A. Chargers (1/14/23)



# **#58 • OLB HAROLD LANDRY III**

6-2, 252, 6th Year, Boston College Click for complete bio

Outside linebacker Harold Landry III is in his sixth NFL season in 2023. He was selected by the Titans in the second round (41st overall) of the 2018 NFL Draft after the Titans traded up 16 spots in the second round (57 to 41) in order to take the former Boston College standout.



Preseason Game 1: Titans at Bears

Landry was placed on injured reserve on Sept. 2, 2022, ending his fifth NFL season before Week 1.

From the start of his rookie campaign through 2021, Landry's 31 total sacks led the Titans. Other than Jevon Kearse (37), Landry produced the highest sack total by a Titans/Oilers player in his first four NFL seasons since individual sacks became an official NFL statistic in 1982.

From 2018 to 2021, Landry joined Pittsburgh's Cameron Heyward as the NFL's only players to be credited with at least 250 tackles (press box statistics), 30 sacks and two interceptions.

In 2021, Landry was named to his first Pro Bowl after starting all 17 games. He registered his third consecutive season to start every contest, extending his streaks to 64 consecutive games played and 52 consecutive starts. At the conclusion of 2021, his starting streak was the sixth-longest active streak in the NFL among all defensive players.

Landry's 12 sacks in 2021 led the Titans, ranked 10th in the NFL and established a career high. He became the first Titans player to record double-digit sacks in a season since Brian Orakpo (10.5) in 2016 and the first Titans player with 12 sacks in a season since Jason Babin (12.5) in 2010. Landry tied for second on the squad with 75 tackles, ranked second with a career-high 49 quarterback pressures, led the team with 14 tackles for loss, and added a forced fumble. He joined Micah Parsons, Aaron Donald and Heyward as the only NFL players in 2021 to post at least 75 tackles and 10 sacks.

Then, in the team's 2021 divisional playoff contest, he recorded 1.5 sacks. He improved his postseason career total to 4.5 sacks, becoming the organization's first player with at least four career postseason sacks since individual sacks became an official statistic in 1982.

In 2020, Landry recorded 16 starts for the second consecutive season. He led the team with 5.5 sacks, a then-career-high 32 quarterback pressures and a then-career-high 10 tackles for loss. He totaled 69 tackles and added one interception and a career-high five passes defensed. In one playoff contest, he led the team with 10 tackles and two sacks.

Landry started all 16 games in 2019 and led the Titans with nine sacks. His 28 quarterback pressures ranked second, and he added 81 tackles, four tackles for loss, one pass defensed, one forced fumble and two fumble recoveries. He also started all three postseason games and registered a sack and a team-high eight quarterback pressures.

As a rookie in 2018, he played in 15 games with three starts. His 4.5 sacks tied for third place on the team, and he also tied for second on the



defense with 18 quarterback pressures.

In 46 career games playing defensive end for Boston College, Landry totaled 160 tackles, 26 sacks, 47.5 tackles for loss, seven passes defensed, 10 forced fumbles, one fumble recovery and one interception. His 26 career sacks were exceeded in school history by only Mathias Kiwanuka (37.5 from 2002-05).

As a senior in 2017, Landry played and started eight games before a season-ending ankle injury ended his year. He finished second on the team with five sacks and totaled 38 tackles, 8.5 tackles for loss and two passes defensed.

In 2016, Landry set the school's single-season record with 16.5 sacks, which led the nation. He added seven forced fumbles, which also led the country, while his 22 tackles for loss ranked fifth nationally and ranked second all-time for the Eagles. His numerous honors included Walter Camp second-team All-America, AP second-team All-America and second-team All-ACC by the Atlantic Coast Sports Media Association and the league's head coaches.

He is a native of Spring Lake, N.C.

# Landry's Career Regular Season Statistics:

Year	GP	GS	Tackle	Sack	QBP	TFL	Int	PD	FF	FR
2018	15	3	46	4.5	18	2	0	2	1	0
2019	16	16	81	9.0	28	4	1	1	1	2
2020	16	16	69	5.5	29	10	1	5	0	0
2021	17	17	75	12.0	49	14	0	0	1	0
2022	0	0	0	0.0	0	0	0	0	0	0
Totals	64	52	271	31.0	127	30	2	8	3	2

#### Landry's Career Postseason Statistics:

Year	GP	GS	Tackle	Sack	QBP	TFL	Int	PD	FF	<u>FR</u>
2019	3	3	8	1.0	8	1	0	1	0	0
2020	1	1	10	2.0	4	1	0	0	0	0
2021	1	1	6	1.5	5	1	0	0	0	0
Totals	5	5	24	4.5	17	3	0	1	0	0

## Landry's Regular Season Single-Game Highs:

Tackles - 8 (Three times, last vs. Buffalo, 10/18/21)

Sacks - 2 (Three times, last vs. Buffalo, 10/18/21)

Quarterback Pressures - 9 at N.Y. Giants (12/16/18)

Interceptions - 1 (Twice, last vs. Jacksonville, 9/20/20)

Forced Fumbles - 1 (Three times, last at Indianapolis, 10/31/21)

Fumble Recovery - 1 (Twice, last vs. Tampa Bay, 10/27/19)

#### Landry's Playoff Single-Game Highs:

Tackles - 10 vs. Baltimore (1/10/21)

**Sacks -** 2 vs. Baltimore (1/10/21)

Quarterback Pressures - 5 vs. Cincinnati (1/22/22)

# 2021 NFL SACK LEADERS

With a career-high 12 sacks in 2021, Titans outside linebacker Harold Landry III ranked fifth in the AFC and 10th in the NFL.

In the franchise's "Titans era" (1999-present), his 12 sacks tied for the fourth-highest single-season total and were the most since Jason Babin produced 12.5 sacks in 2010.

#### Most sacks in 2021:

Play	/er	Team	Sacks
1.	T.J. Watt	Pittsburgh Steelers	22.5
2.	Robert Quinn	Chicago Bears	18.5
3.	Myles Garrett	Cleveland Browns	16.0
4.	Nick Bosa	San Francisco 49ers	15.5
5.	Trey Hendrickson	Cincinnati Bengals	14.0
6.	Micah Parsons	Dallas Cowboys	13.0
7.	Cameron Jordan	New Orleans Saints	12.5
	Matt Judon	New England Patriots	12.5
	Aaron Donald	Los Angeles Rams	12.5
10.	Harold Landry III	Tennessee Titans	12.0



# FRANCHISE SACK LEADERS

At the conclusion of the 2021 season, his fourth NFL season, Harold Landry III had 31 career sacks, a total that tied for 12th in franchise history. In the franchise's "Titans era" (1999-present), his sack total ranks

behind only Jevon Kearse (52), Jurrell Casey (51), Derrick Morgan (44.5) and Kyle Vanden Bosch (38.5).

#### Franchise career sack leaders\*:

Play	/er	Seasons	Sacks
1.	Elvin Bethea	1968–1983	105.0
2.	Ray Childress	1985–1995	75.5
3.	Jesse Baker	1979–1987	66.0
4.	William Fuller	1986–1993	59.0
5.	Sean Jones	1988–1993	57.5
6.	Jevon Kearse	1999–2003, 2008–2009	52.0
7.	Jurrell Casey	2011–2019	51.0
8.	Robert Brazile	1975–1984	48.0
9.	Ted Washington	1973–1982	45.0
10.	Derrick Morgan	2010–2018	44.5
11.	Kyle Vanden Bosch	2005–2009	38.5
12.	Harold Landry III	2018–2023	31.0
	Curley Culp	1974–1980	31.0

<sup>\*</sup> Individual sacks did not become an official NFL statistic until 1982.

# SACKS IN FIRST FOUR SEASONS

From the start of his rookie season in 2018 through 2021, Harold Landry III's 31 total sacks led the Titans. Other than Jevon Kearse (37.0 sacks from 1999 through 2001), Landry produced the highest sack total by a Titans/Oilers player in his first four NFL seasons since individual sacks became an official NFL statistic in 1982.

#### Most sacks for the Titans/Oilers in a player's first three NFL seasons, 1982-2020:

<u>Pla</u>	yer	Seasons	Sacks
1.	Jevon Kearse	1999-2002	37.0
2.	Harold Landry III	2018-2021	31.0
3.	Ray Childress	1985-1988	23.0
4.	Kenny Holmes	1997–2000	22.5
5.	Jurrell Casey	2011-2014	21.0
6.	Travis LaBoy	2004-2007	19.5
7.	Derrick Morgan	2010-2013	16.5
8.	Gary Walker	1995–1998	16.0
9.	(two tied)		15.5

# **CONSECUTIVE GAMES WITH A HALF SACK**

When Harold Landry III registered a sack against the New Orleans Saints on Nov. 14, he joined Jevon Kearse as the only Titans/Oilers players since individual sacks became an official NFL statistic in 1982 to produce at least a half sack in eight consecutive games. Kearse had a half sack or more in each of the final 10 games of his 1999 NFL Defensive Rookie of the Year campaign and in the first two games of his second season.

In 2019, Landry recorded five consecutive games with at least a half

Most consecutive games with at least a half sack for the Titans/Oilers (1982-present):

			Consecutive
Play	yer	Dates	Games
1.	Jevon Kearse	Oct. 31, 1999-Sept. 10, 2000	12
2.	Harold Landry III	Sept. 26, 2021-Nov. 14, 2021	8
3.	Sean Jones	Nov. 4, 1990-Dec. 23, 1990	7
	Kevin Carter	Dec. 16, 2002-Sept. 28, 2003	7
5.	Jevon Kearse	Sept. 28, 2003-Nov. 9, 2003	6
	William Fuller	Sept. 8, 1991-Oct. 20, 1991	6
7.	Harold Landry III	Oct. 27, 2019-Dec. 1, 2019	5
	Brian Orakpo	Sept. 18, 2016-Oct. 16, 2016	5
	Sean Jones	Nov. 1, 1992-Nov. 26, 1992	5
	Lee Williams	Sept. 13, 1992-Oct. 18, 1992	5

# **#99 • OLB RASHAD WEAVER**

6-4, 259, 3rd Year, Pittsburgh Click for complete bio

Preseason Game 1: Titans at Bears

Outside linebacker Rashad Weaver is in his third NFL season in 2023. He was selected by the Titans in the fourth round (135th overall) of the 2021

In 2022, he appeared in 16 games with four starts. His 5.5 sacks ranked fourth on the team, while his 39 quarterback pressures ranked third. His

totals also included 27 tackles, seven tackles for loss, six passes defensed, two forced fumbles and one fumble recovery.

As a rookie in 2021, Weaver totaled two tackles in two games before being placed on injured reserve on Sept. 28.

In four seasons at the University of Pittsburgh (2017-20), Weaver appeared in 35 games with 28 starts. He tallied 110 tackles, 34.5 tackles for loss, 17.0 sacks, nine passes defensed, 28 quarterback pressures, five forced fumbles and four fumble recoveries.

As a senior in 2020, he started nine games and totaled 35 tackles, 14.5 tackles for loss, 7.5 sacks, 12 quarterback pressures, two passes defensed, three forced fumbles and one fumble recovery. Weaver was also Awarded first team All-ACC honors and was a semifinalist for the Bednarik Award.

He is a native of Fort Lauderdale. Fla.

# Weaver's Career Regular Season Statistics:

Year	GP	GS	Tackle	Sack	QBP	TFL	Int	PD	FF	FR
2021	2	0	2	0.0	0	0	0	0	0	0
2022	16	4	27	5.5	39	7	0	6	2	1
Totals	18	4	29	5.5	39	7	0	6	2	1

Weaver's Regular Season Single-Game Highs:

Tackles - 4 vs. N.Y. Giants (9/11/22)

Sacks - 2 vs. N.Y. Giants (9/11/22)

Tackles for Loss - 2 vs. N.Y. Giants (9/11/22)

Forced Fumbles - 1 (Twice, last vs. Denver 11/13/22)

Fumble Recoveries - 1 at Jacksonville (1/7/23)

Passes Defensed - 2 vs. Jacksonville (12/11/22)





# **TITANS CORNERBACKS**

Name	Ht	Wt	Exp	College
Avery, Tre	5-11	181	2	Rutgers
Carter, Shyheim	5-10	194	1	Alabama
Farley, Caleb	6-2	197	3	Virginia Tech
Fulton, Kristian	5-11	197	4	Louisiana State
Garror, Eric	5-8	174	R	Louisiana-Lafayette
Jackson, Chris	5-10	193	4	Marshall
Jones Jr., Steven	5-10	188	R	Appalachian St.
Kendall, Anthony	5-10	177	R	Baldwin Wallace
Marsh, Armani	5-9	182	R	Washington State
McCreary, Roger	5-11	190	2	Auburn
Molden, Elijah	5-10	192	3	Washington
Murphy-Bunting, Sean	6-0	195	5	Central Michigan
	Avery, Tre Carter, Shyheim Farley, Caleb Fulton, Kristian Garror, Eric Jackson, Chris Jones Jr., Steven Kendall, Anthony Marsh, Armani McCreary, Roger Molden, Elijah	Avery, Tre       5-11         Carter, Shyheim       5-10         Farley, Caleb       6-2         Fulton, Kristian       5-11         Garror, Eric       5-8         Jackson, Chris       5-10         Jones Jr., Steven       5-10         Kendall, Anthony       5-10         Marsh, Armani       5-9         McCreary, Roger       5-11         Molden, Elijah       5-10	Avery, Tre       5-11       181         Carter, Shyheim       5-10       194         Farley, Caleb       6-2       197         Fulton, Kristian       5-11       197         Garror, Eric       5-8       174         Jackson, Chris       5-10       193         Jones Jr., Steven       5-10       188         Kendall, Anthony       5-10       177         Marsh, Armani       5-9       182         McCreary, Roger       5-11       190         Molden, Elijah       5-10       192	Avery, Tre       5-11       181       2         Carter, Shyheim       5-10       194       1         Farley, Caleb       6-2       197       3         Fulton, Kristian       5-11       197       4         Garror, Eric       5-8       174       R         Jackson, Chris       5-10       193       4         Jones Jr., Steven       5-10       188       R         Kendall, Anthony       5-10       177       R         Marsh, Armani       5-9       182       R         McCreary, Roger       5-11       190       2         Molden, Elijah       5-10       192       3

# **#26 • CB KRISTIAN FULTON**

5-11, 197, 4th Year, Louisiana State Click for complete bio

Cornerback Kristian Fulton is in his fourth NFL season in 2023. He was selected by the Titans in the second round (61st overall) of the 2020 NFL Draft.

In 2022, Fulton appeared and started in 11 games and established a career high with 48 tackles. He added one interception, five passes defensed, three tackles for loss, one forced fumble and one



fumble recovery. His five passes defensed gave him 20 for his career, which ranked second on the team from 2020 to 2022 behind only Kevin Byard (26).

In 2021, Fulton became a mainstay in the Titans lineup, starting all 13 games in which he played. He contributed two interceptions and tied for 11th in the NFL with a team-high 14 passes defensed. Among all players in their first two NFL seasons, his 14 passes defensed in 2021 tied for the league's fourth-highest total. He also contributed 40 tackles during the regular season and added six stops in the team's divisional playoff contest.

In 2020, Fulton appeared in six games with two starts as a rookie. He totaled 16 tackles, one interception, one pass defensed, one sack, one quarterback pressure and one tackle for loss. He also played in one postseason contest.

Prior to entering the NFL, the New Orleans, La., native was a twoyear starter at Louisiana State. He appeared in 28 games with 25 starts and finished his career with 65 tackles, 25 passes defensed and two

As a senior in 2019, he started all 15 games and posted 38 tackles, one tackle for loss, 15 passes defensed and one interception. He was recognized with second-team All-SEC honors from the Associated Press. In his final collegiate game, Fulton helped LSU secure a National Championship victory over Clemson with a career-high six tackles and one pass defensed.

#### Fulton's Career Regular Season Statistics:

Year	GP	GS	Tackle	Sack	QBP	TFL	Int	PD	FF	FR
2020	6	2	16	1.0	1	1	1	1	0	0
2021	13	13	40	0.0	0	0	2	14	0	0
2022	11	11	48	0.0	0	3	1	5	1	1
Totals	30	26	104	1.0	1	4	4	20	1	1

## Fulton's Career Postseason Statistics:

Year	GP	GS	Tackle	Sack	QBP	TFL	Int	PD	FF	FR
2020	1	0	0	0.0	0	0	0	0	0	0
2021	1	1	6	0.0	0	0	0	0	0	0
Totals	2	1	6	0.0	0	0	0	0	0	0

#### Fulton's Regular Season Single-Game Highs:

Tackles - 6 (Four times, last vs. Cincinnati, 11/27/22)

Sacks - 1 at Minnesota (9/27/20)

Interceptions - 1 (Four times, last at Houston, 10/30/22)

Fumble Recoveries - 1 at Indianapolis (10/2/22)

#### Fulton's Playoff Single-Game Highs:

Tackles - 6 vs. Cincinnati (1/22/22)

# MOST PASSES DEFENSED IN 2021

In his second NFL season, cornerback Kristian Fulton tied for 11th place in the NFL and led the Titans defense with 14 passes defensed. Among all players in their first two NFL seasons in 2021, he tied for the fourth-highest total behind only Trevon Diggs (21), A.J. Terrell (16) and Bryce Hall (16).

#### Most passes defensed in 2021:

Play	/er	Team P	asses Defensed
1.	J.C. Jackson	New England Patriots	23
2.	Trevon Diggs *	Dallas Cowboys	21
3.	Marshon Lattimore	New Orleans Saints	19
4.	James Bradberry	New York Giants	17
	Anthony Brown	Dallas Cowboys	17
6.	Jalen Ramsey	Los Angeles Rams	16
	Kendall Fuller	Washington Football Tea	ım 16
	A.J. Terrell *	Atlanta Falcons	16
	Bryce Hall *	New York Jets	16
	Xavien Howard	Miami Dolphins	16
11.	Kristian Fulton *	Tennessee Titans	14
	Chidobe Awuzie	Cincinnati Bengals	14
	Pat Surtain II *	Denver Broncos	14
	Eric Stokes *	Green Bay Packers	14

<sup>\*</sup> Rookie, first-year or second-year player in 2021

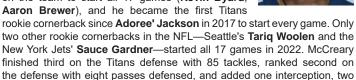


# **#21 • CB ROGER McCREARY**

5-11, 190, 2nd Year, Auburn Click for complete bio

Cornerback Roger McCreary is in his second NFL season in 2023. He was selected by the Titans in the second round (35th overall) of the 2022 NFL

As a rookie, McCreary was one of three players on the team to start all 17 games (Kevin Byard,



During four seasons at Auburn (2018-21), McCreary appeared in 43 games with 23 starts and posted 135 tackles, five interceptions, 35 passes defensed, 10 stops for loss, a forced fumble and two fumble recoveries.

As a senior in 2021, McCreary started 12 games at cornerback for the Tigers and collected a career-best 49 tackles, an interception, a sack, two stops for loss and a team-best 16 passes defensed. He was a first-team All-America selection by The Athletic, Associated Press, ESPN and Reese's Senior Bowl.

As a junior in 2020, he established career highs with three interceptions and seven tackles for loss.

McCreary is a native of Mobile, Ala.

tackles for loss and one quarterback pressure.

## McCreary's Career Regular Season Statistics:

Year	GP	GS	Tackle	Sack	QBP	TFL	Int	PD	FF	<u>FR</u>
2022	17	17	85	0.0	1	2	1	8	0	0
Totals	17	17	85	0.0	1	2	1	8	0	0

McCreary's Regular Season Single-Game Highs:

**Tackles - 11 at Buffalo (9/19/22)** 

Interceptions - 1 at Kansas City (11/6/22) Tackles for Loss - 1 at Indianapolis (10/2/22)

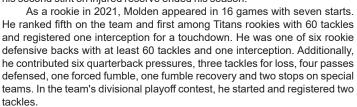
Passes Defensed - 2 at L.A. Chargers (12/18/22)

# #24 • CB ELIJAH MOLDEN

5-10, 192, 3rd Year, Washington Click for complete bio

Cornerback Elijah Molden is in his third NFL season in 2023. He was selected by the Titans in the third round (100th overall) of the 2021 NFL Draft.

In 2022, Molden was limited by injuries to two games and one start. He totaled five tackles, one quarterback pressure and one tackle for loss before his second stint on injured reserve ended his season.



Prior to arriving in Tennessee, Molden totaled 153 tackles, five interceptions, 25 passes defensed, four forced fumbles and two fumble recoveries in 44 games at the University of Washington. He earned first team All-Pac-12 honors on defense as a junior and senior and was named second team All-Pac-12 as an all-purpose/special teams player as a sophomore.

In 2020, Washington's football season was limited to four games due to the COVID-19 pandemic. Molden started all four contests and finished third on the squad with 26 tackles to go with one interception and two passes defensed.

In 2019, Molden set career highs with a team-high 79 tackles, four interceptions and three forced fumbles with the Huskies.

He is a native of West Linn, Oregon.



Preseason Game 1: Titans at Bears

#### Molden's Career Regular Season Statistics:

Year	GP	GS	Tackle	Sack	QBP	TFL	Int	PD	FF	FR
2021	16	7	60	0.0	6	3	1	4	1	1
2022	2	1	5	0.0	1	1	0	0	0	0
Totals	18	8	65	0.0	7	4	1	4	1	1

#### Molden's Career Postseason Statistics:

Year	GP	GS	Tackle	Sack	QBP	TFL	Int	PD	FF	<u>FR</u>
2021	1	1	2	0.0	0	0	0	0	0	0
Totals	1	1	2	0.0	0	0	0	0	0	

#### Molden's Regular Season Single-Game Highs:

Tackles - 8 (Three times, last at L.A. Rams, 11/7/21)

Interceptions - 1 at Indianapolis (10/31/21)

Passes Defensed - 2 at Indianapolis (10/31/21)

Forced Fumbles - 1 at Jacksonville (10/10/21) Fumble Recoveries - 1 vs. Miami (1/2/22)

Molden's Playoff Single-Game Highs:

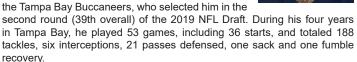
Tackles - 2 vs. Cincinnati (1/22/22)

# **#0 • CB SEAN MURPHY-BUNTING**

6-0, 195, 5th Year, Central Michigan Click for complete bio

Cornerback Sean Murphy-Bunting is in his fifth NFL season and his first campaign with the Titans in 2023. He was signed by the Titans as an unrestricted free agent on March 21, 2023.

Murphy-Bunting joined the Titans after spending his first four NFL seasons (2019-22) with



In 2022, he accounted for 31 tackles, two interceptions and seven passes defensed for a unit that ranked ninth in yards allowed, ninth in pass yards allowed and sixth in third-down defense.

He also appeared in six playoff games with the Buccaneers, including a win in Super Bowl LV. During the Buccaneers' championship run, he tallied three postseason interceptions—one in each of his first three playoff

The Macomb. Mich., native played three seasons at Central Michigan. University. Over his collegiate career, he tallied 104 tackles, seven interceptions, 15 passes defensed, four forced fumbles and a fumble recovery. During his junior season (2018), he earned all-conference honors and was named the Chippewas' Defensive Player of the Year.

#### Murphy-Bunting's Career Regular Season Statistics:

	,										
Year	Team	GP	GS	Tackle	Sack	QBP	TFL	Int	PD	FF	FR
2019	TB	16	10	43	1.0	1	1	3	8	1	0
2020	TB	16	13	66	0.0	5	3	1	3	1	1
2021	TB	9	8	42	0.0	0	1	0	3	1	0
2022	TB	12	5	27	0.0	1	1	2	7	1	0
NFL To	otals	53	36	178	1.0	7	6	6	21	4	1

# Murphy-Bunting's Career Postseason Statistics:

Year	Team	GP	GS	Tackle	Sack	QBP	TFL	Int	PD	FF	FR
2020	TB	4	4	19	0.0	0	1	3	5	0	0
2021	TB	1	0	4	0.0	0	0	0	0	0	1
2022	TB	1	1	6	0.0	0	0	0	0	0	0
Playof	ff Totals	6	5	29	0.0	0	1	3	5	0	1

# Murphy-Bunting's Regular Season Single-Game Highs:

Tackles - 10 vs. L.A. Rams (11/23/20)

Interceptions - 1 (Six times, last vs. Carolina, 1/1/23)

Passes Defensed - 2 (Four times, last vs. Carolina 1/1/23)

Quarterback Pressures - 2 at Las Vegas (10/25/20)

Forced Fumble - 1 (Four times, last vs. Carolina, 1/1/23)

Fumble Recovery - 1 vs. Atlanta (1/3/21)

# Murphy-Bunting's Playoff Single-Game Highs:

Tackles - 6 (Three times, last vs. Dallas, 1/16/23)

Interceptions - 1 (Three times, last at Green Bay, 1/24/21) Passes Defensed - 2 at New Orleans (1/17/21)





# TITANS SAFETIES

No.	Name	Ht	Wt	Ехр	College
44	Brown, Mike	6-1	215	1	Miami (Ohio)
31	Byard, Kevin	5-11	212	8	Middle Tennessee St.
38	Davis, Alonzo	6-1	203	R	Northern Arizona
37	Hooker, Amani	5-11	210	5	lowa
39	Jackson, Matthew	6-1	209	R	Eastern Kentucky
30	Jones, Tyreque	6-2	195	R	Boise State
20	Moore Jr., A.J.	5-11	200	6	Mississippi
29	Thompson, Josh	6-0	194	2	Texas

# #31 • S KEVIN BYARD

5-11, 212, 8th Year, Middle Tennessee State Click for complete bio

Safety **Kevin Byard** is in his eighth NFL season in 2023. He was selected by the Titans in the third round (64th overall) of the 2016 NFL Draft.

Byard is one of the team's most accomplished defenders and is among the NFL's most successful safeties since he entered the league. He is a four-time team captain, two-time Pro Bowl selection



and a two-time Associated Press first-team All-Pro. During his seven-year career, he has been a part of six winning seasons and four playoff berths.

With 27 career interceptions at the end of the 2022 season, Byard tied for the fourth-highest total in franchise history and the most for the franchise in its "Titans era," which began in 1999. Only former Oilers Jim Norton (45), Cris Dishman (31) and Fred Glick (30) have totaled more interceptions than Byard, who tied Tony Banfield, W.K. Hicks and Darryll Lewis with 27.

Over a six-year period from 2017 through 2022, Byard's 27 interceptions led all NFL safeties. The only player with more interceptions in that time was Miami Dolphins cornerback **Xavien Howard**, who had 28.

Byard did not miss a game from 2016 through 2022, totaling 114 games in the regular season and seven postseason games. At the conclusion of 2022, his 105 consecutive starts in the regular season was the leading current streak among all Titans players and trailed only New England's **Devin McCourty** (115) among all NFL defenders.

In 2022, Byard led the Titans with four interceptions and 106 tackles. It was his fifth total season (2017-19, 2021-22) and second consecutive season in which he led the squad in interceptions, and it was his third straight campaign (2020-22) leading the defense in tackles. Prior to 2021, no previous Titans/Oilers player had led the team in both interceptions and tackles in a single season, and Byard accomplished the feat in consecutive seasons from 2021 to 2022.

In 2021, Byard was announced as a starter to his second career Pro Bowl and earned first-team Associated Press All-Pro honors for the second time in his career. He joined **Bruce Matthews** (1999–2000) and **Albert Haynesworth** (2007–2008) as the franchise's only players in its Titans era to earn multiple first-team AP All-Pro honors.

Byard led the Titans in 2021 with five interceptions and 88 tackles, becoming the franchise's first player to lead the team in tackles and interceptions in the same season since the team began tracking individual tackle statistics in 1974. It was his second consecutive season to lead the club in tackles and the fourth time in his career he was the interceptions leader. Additionally, his 13 passes defensed ranked second on the team and made up the highest total among NFL safeties. He also was credited with one sack, two quarterback pressures, one tackle for loss, two forced fumbles, one fumble recovery and his first two career touchdowns—one on a fumble return and one on an interception return. He was the first Titans player with two defensive touchdowns in the same season since linebacker **Zach Brown** in 2012.

In 2020, Byard was a defensive team captain for the second consecutive season and the team's Walter Payton NFL Man of the Year nominee. His 111 tackles led the team and established a career high. Additionally, he registered one interception, seven passes defensed, two quarterback pressures, one tackle for loss and one forced fumble. In one playoff game

he produced five tackles, one pass defensed and a quarterback pressure.

Byard's 2019 totals included a team-leading five interceptions, 10 passes defensed, 91 tackles, one quarterback pressure and two tackles for loss. In three postseason games, he added 20 tackles and one interception.

In 2018, Byard finished with a team-leading four interceptions, 10 passes defensed, 96 tackles and two sacks. He also completed a touchdown pass on a memorable fake punt to help defeat the Houston Texans (Sept. 16).

Byard experienced a breakthrough second-year season in 2017. He was named to the Pro Bowl and earned first-team Associated Press All-Pro honors after tying Detroit's **Darius Slay** for the NFL lead with eight interceptions. He added a pair of fumble recoveries to pace the league with 10 total takeaways.

As a rookie in 2016, Byard played in every game, starting the final seven contests at free safety. His 63 tackles were the most by a Titans rookie safety since **Tank Williams'** 69 tackles in 2002. He also ranked second on the squad with 10 special teams tackles.

During a four-year career at Middle Tennessee State University, he appeared in 49 games and notched 46 starts at safety while becoming one of the most prolific defenders in school history. He set school records with 19 career interceptions, 377 interception return yards and four interception returns for touchdowns, and he finished sixth in MTSU history with 312 career tackles. In total, he had a hand in 25 turnovers (19 interceptions, five forced fumbles and one fumble recovery) during his career and added 17 career passes defensed and five tackles for loss. He was twice named first-team All-Conference USA.

As a senior in 2015, Byard appeared in 12 games with nine starts as a permanent team captain and was named first-team All-Conference USA for the second consecutive year. He ranked fourth on the team with 66 tackles and led the squad with four interceptions and six additional pass breakups.

The Lithonia, Ga., native set a career high in college with six interceptions as a junior and forced to fumbles the same season.

#### Byard's Career Regular Season Statistics:

Year	GP	GS	Tackle	Sack	QBP	TFL	Int	PD	FF	FR
2016	16	7	63	1.0	3	5	0	4	0	0
2017	16	16	87	0.0	3	4	8	18	0	2
2018	16	16	96	2.0	4	0	4	10	0	0
2019	16	16	91	0.0	1	2	5	10	0	0
2020	16	16	111	0.0	2	1	1	7	1	0
2021	17	17	88	1.0	2	1	5	13	2	1
2022	17	17	106	0.0	2	0	4	6	0	0
Totals	114	105	642	4.0	17	13	27	68	3	3

#### **Byard's Career Postseason Statistics:**

Year	GP	GS	Tackle	Sack	QBP	TFL	Int	PD	FF	FR
2017	2	2	16	0.0	0	0	0	0	0	0
2019	3	3	20	0.0	0	0	1	1	0	0
2020	1	1	5	0.0	1	0	0	1	0	0
2021	1	1	3	0.0	0	0	0	0	0	0
<b>Totals</b>	7	7	44	0.0	1	0	1	2	0	0

#### Byard's Regular Season Single-Game Highs:

Tackles - 16 vs. Washington (12/22/18)

Sacks - 1 (Four times, last at New England, 11/28/21)

Tackles For Loss - 2 (Twice, last at Miami, 10/8/17)

Interceptions - 3 at Cleveland (10/22/17)

Passes Defensed - 3 (Twice, last vs. Baltimore, 11/5/17)

Forced Fumbles - 1 (Twice, last vs. Kansas City, 10/24/21)

Fumble Recoveries - 1 (Three times, last at Jacksonville, 10/10/21)

#### Byard's Playoff Single-Game Highs:

Tackles - 11 at Baltimore (1/11/20)

Interceptions - 1 at Baltimore (1/11/20)

### FRANCHISE INTERCEPTION LEADERS

Titans safety **Kevin Byard** is tied with **Tony Banfield**, **W.K. Hicks** and **Darryll Lewis** and for fourth place on the franchise's all-time interceptions list. He is in third place among all franchise safeties and has more interceptions than any other player in the organization's "Titans era" (1999 to present).

Most career interceptions in franchise history:

Play	er (Position)	Years	Int	Yds	Avg	Lg	TD
1.	Jim Norton (S)	1960-68	45	592	13.2	56	1
2.	Cris Dishman (CB)	1988-96	31	348	11.2	43	1
3.	Fred Glick (S)	1961-66	30	390	13.0	45	1
4.	Kevin Byard (S)	2016-22	27	333	12.3	33	1
	Tony Banfield (CB)	1960-65	27	224	8.3	58	0
	W.K. Hicks (CB)	1964-69	27	457	16.9	62	0
	Darryll Lewis (CB)	1991-98	27	540	20.0	98t	5
8.	Mike Reinfeldt (S)	1976-83	26	375	14.4	39	0
9.	Michael Griffin (S)	2007-15	25	328	13.1	83t	1
	Ken Houston (S)	1967-72	25	650	26.0	78	9
11.	Zeke Moore (CB)	1967-77	24	444	18.5	74	2
12.	Willie Alexander (CB)	1971-79	23	379	16.5	95t	1
	Samari Rolle (CB)	1998-04	23	349	15.2	81t	1
14.	Marcus Robertson (S)	1991-00	22	428	19.5	69	0
15.	Gregg Bingham (LB)	1973-84	21	279	13.3	54	0

### **MOST INTERCEPTIONS FROM 2017-2022**

Since the beginning of the 2017 campaign, Titans safety **Kevin Byard** leads all safeties and ranks second in the NFL with 27 interceptions.

Most interceptions from 2017-2022:

Player		Interceptions		
1.	Xavien Howard	28		
2.	Kevin Byard	27		
3.	Justin Simmons	25		
	J.C. Jackson	25		
5.	Quandre Diggs	23		
6.	Jordan Poyer	22		
	Harrison Smith	22		
8.	Tyrann Mathieu	20		
	Darius Slay	20		
10.	Marcus Williams	19		
	Minkah Fitzpatrick	19		

### **CONSECUTIVE STARTS**

Titans safety **Kevin Byard** has never missed a game in his NFL career and has started every game since the 10th game of his rookie season in 2016.

Among all current defensive players, Byard's active consecutive starting streak ranks second in the NFL behind only New England's **Devin McCourty**.

Longest current starting streak among active NFL <u>defensive players</u>:

Play	ver .	Pos	Current Team	Active Consecutive Starting Streak
1.	Devin McCourty	DB	New England Patriots	115
2.	Kevin Byard	DB	Tennessee Titans	105
3.	Adrian Amos	DB	Green Bay Packers	84
4.	Leonard Floyd	LB	Los Angeles Rams	82
5.	DaQuan Jones	DL	Buffalo Bills	81
6.	Grady Jarrett	DL	Atlanta Falcons	76
7.	Jordan Hicks	LB	Minnesota Vikings	68
8.	Grover Stewart	DL	Indianapolis Colts	63
9.	Maxx Crosby	DL	Las Vegas Raiders	59
10.	Patrick Queen	LB	Baltimore Ravens	50
	Roquan Smith	LB	Baltimore Ravens	50

### MOST SEASONS LEADING FRANCHISE IN INTs

With **Kevin Byard** totaling four interceptions in 2022, he led the Titans in interceptions for the fifth time in his career. He previously led the squad in 2017, 2018, 2019 and 2021. Byard tied former cornerback **Darryll Lewis** (1994-98) as the only players in franchise history to lead the team in interceptions five times.

Most seasons leading the team (or tying for the team lead) in interceptions, franchise history:

Pla	yer	Seasons*	Total
1.	Kevin Byard	2017-2019, 2021-2022	5
	Darryll Lewis	1994–1998	5
3.	Michael Griffin	2008, 2010–2012	4
	Samari Rolle	1999–2001, 2003	4
5.	Jason McCourty	2011–2012, 2014	3
	Jim Norton	1961–1962, 1966	3

### **2022 TITANS TACKLE LEADERS**

In addition to leading the Titans with four interceptions in 2022, safety **Kevin Byard** also led the defense with 106 tackles. It was the third consecutive season in which Byard led the Titans in tackles after totaling 111 stops in 2020 and 88 tackles in 2021.

Titans tackle leaders in 2022:

Preseason Game 1: Titans at Bears

Play	/er	Position	Total	Solo	Assist	
1.	Kevin Byard	S	106	68	38	
2.	David Long	ILB	86	52	34	
3.	Roger McCreary	CB	84	70	14	
4.	Monty Rice	ILB	63	36	27	
5.	Andrew Adams	S	60	42	18	
6.	Jeffery Simmons	DT	54	25	29	
7.	Dylan Cole	ILB	50	34	16	
8.	Kristian Fulton	CB	48	35	13	
9.	Amani Hooker	S	46	39	7	
10.	Terrance Mitchell	CB	39	31	8	

### **TACKLES & INTERCEPTIONS, 2021-22**

With 194 total tackles and nine interceptions since the beginning of the 2021 season, Titans safety **Kevin Byard** is one of only two NFL players with at least 175 tackles and seven interceptions in that span. The other is Pittsburgh Steelers safety **Minkah Fitzpatrick**, who has 220 stops and eight interceptions.

Players with 175 tackles and eight interceptions from 2021 to 2022:

Player	Team	Tackles	Interceptions
Kevin Byard	Tennessee Titans	194	9
Minkah Fitzpatrick	Pittsburgh Steelers	220	8



### TennesseeTitans.com/Media

### INTERCEPTIONS IN FIRST SEVEN SEASONS

Titans safety Kevin Byard totaled 27 interceptions from the time he entered the NFL in 2016 as a third-round draft pick through 2022. Since the franchise's inaugural 1960 season, his total tied second among all franchise players in their first seven NFL seasons. Only Oilers safety Jim Norton (37) had more. Byard's 27 interceptions tied the seven-year totals of Tony Banfield, Cris Dishman and W.K. Hicks.

Most interceptions in a player's first seven seasons, franchise history:

Player		First 7 Seasons*	Interceptions	
1.	Jim Norton	1960-1966	37	
2.	Kevin Byard	2016-2022	27	
	Tony Banfield	1960-1965	27	
	Cris Dishman	1988-1994	27	
	W.K. Hicks	1964-1969	27	
6.	Fred Glick	1961-1965	26	
7.	Ken Houston	1967-1972	25	
	Mike Reinfeldt	1976-1982	25	
9.	Darryll Lewis	1991-1997	23	
	Samari Rolle	1998–2004	23	

<sup>\*</sup> Seven seasons or less if the player was with the team for fewer than seven seasons

### SEASON INTERCEPTIONS, TEAM HISTORY

Kevin Byard recorded a team-high eight interceptions in 2017. His total tied for seventh in franchise history and was the highest by any franchise player since Oilers cornerback Rishard Johnson picked off eight passes in 1990.

Most interceptions in a season, franchise history:

Pla	yer	Season	Position	Interceptions
1.	Mike Reinfeldt	1979	S	12
	Fred Glick	1963	S	12
3.	Miller Farr	1967	CB	10
4.	Ken Houston	1971	S	9
	W.K. Hicks	1965	CB	9
	Jim Norton	1961	S	9
7.	Kevin Byard	2017	S	8
	Richard Johnson	1990	CB	8
	Pete Jaquess	1964	CB	8
	Jim Norton	1962	S	8
	Tony Banfield	1961	CB	8

### **2017 NFL LEADERS**

Titans safety Kevin Byard tied for the NFL lead with eight interceptions in 2017, his second NFL season. He shared the top of the leaderboard with Detroit Lions cornerback Darius Slay.

### Most interceptions in 2017:

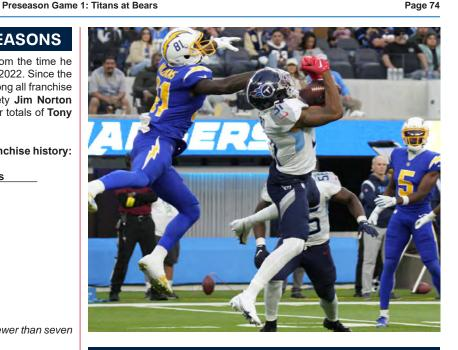
Player		Team	Position	Interceptions	
1.	Kevin Byard	Tennessee	S	8	
	Darius Slay	Detroit	CB	8	
3.	Eric Weddle	Baltimore	S	6	
	A.J. Bouye	Jacksonville	CB	6	
5.	(five tied)			5	

Additionally, Byard recorded two fumble recoveries on defense. His 10 total defensive takeaways were the most in the NFL.

Slay ranked second with nine takeaways, while Kansas City cornerback Marcus Peters tied Baltimore safety Eric Weddle for third place with seven takeaways

#### Most total defensive takeaways in 2017:

				Def. Fumble	Total
Pla	yer	Team	Interceptions	Recoveries	Takeaways
1.	Kevin Byard	Ten	8	2	10
2.	Darius Slay	Det	8	1	9
3.	Marcus Peters	KC	5	2	7
	Eric Weddle	Bal	6	1	7
5.	(four tied)				6



### **INTERCEPTIONS IN A GAME, TEAM HISTORY**

With three interceptions at Cleveland on Oct. 22, 2017, safety Kevin Byard tied a franchise record and became the ninth player in franchise history to record three interceptions in a regular season game.

Byard became the first NFL player in 2017 to record three interceptions in a game and the first NFL player to do so since Philadelphia Eagles safety Kurt Coleman at Washington on Oct. 16, 2011. He was the first Titans player to record three interceptions in a game since linebacker Keith Bulluck accomplished the feat at New Orleans on Monday night, Sept. 24, 2007.

Most interceptions in a game, franchise history:

Player (Pos)		Date	Opp	Int	Yds	Avg	TD
1.	Kevin Byard (S)	10/22/17	Cle	3	60	20.0	0
	Keith Bulluck (LB)	9/24/07	NO	3	51	17.0	0
	Samari Rolle (CB)	12/26/99	Jac	3	66	22.0	0
	Marcus Robertson (S	) 11/21/93	Cle	3	69	23.0	0
	Willie Alexander (CB)	11/14/71	Oak	3	40	13.3	0
	Ken Houston (S)	10/24/71	Pit	3	28	9.3	0
	Miller Farr (CB)	10/15/67	NYJ	3	128	42.7	1
	W.K. Hicks (CB)	10/31/65	Buf	3	50	16.7	0
	Jim Norton (S)	12/2/62	Den	3	22	7.3	0

### PLAYERS WITH INTERCEPTION & TD PASS

In a victory over the Houston Texans on Sept. 16, 2018, Kevin Byard completed a 66-yard touchdown pass to defensive back Dane Cruikshank.

Byard became the first defensive player in franchise history to record a touchdown pass. Additionally, Byard's touchdown pass was the longest by a defensive player in the Super Bowl era. The previous long was held by Los Angeles Rams defensive back Ed Meador, who had an 18-yard touchdown pass at Atlanta on Nov. 19, 1967.

Byard, who tied for the NFL lead in 2017 with eight interceptions, also became only the fifth player in the Super Bowl era to throw at least one touchdown pass and record at least one career interception.

NFL players in the Super Bowl era with at least one career interception and one career touchdown pass (1966 through 2018):

Player	NFL Seasons	Career Pass TDs	Career Interceptions
Kevin Byard	2016–2018	1	12
Randy Moss	1998-2012	2	1
Tom Myers	1972-1981	1	36
Eddie Meador	1966*-1970	1	26
Paul Krause	1966*–1979	1	63

<sup>\*</sup> Meador played from 1959-1970; Krause played from 1964-1979

**GAME PREVIEW** 



### #37 • S AMANI HOOKER

5-11, 210, 5th Year, Iowa Click for complete bio

Safety Amani Hooker is in his fifth NFL season in 2023. He was selected by the Titans in the fourth round (116th overall) of the 2019 NFL Draft.

In 2022, Hooker was limited to nine games due to injuries. He contributed 46 tackles, one interception, three passes defensed, one forced fumble, one fumble recovery, four quarterback pressures and one tackle for loss.



Preseason Game 1: Titans at Bears

Hooker appeared in 12 games in 2021 with a career-high 12 starts. He totaled a career-best 62 tackles, one tackle for loss, one interception, four passes defensed and one forced fumble. He added seven tackles and an interception in the team's divisional playoff contest.

In 2020, Hooker played 16 games with three starts. He tied **Malcolm** Butler for the team lead with four interceptions and ranked fourth on the team with seven special teams tackles. Additionally, he totaled one tackle for loss and eight passes defensed.

As a rookie in 2019, Hooker played as a reserve safety in all 16 games and collected 13 tackles while ranking third on the team with eight special teams tackles

During a three-year career at lowa, Hooker played in 36 games with 19 starts and totaled 125 tackles, six interceptions, a sack, 3.5 tackles for loss and nine passes defensed. He declared for the NFL Draft following his junior campaign.

Hooker is a native of Minneapolis, Minn.

#### Hooker's Career Regular Season Statistics:

Year	GP	GS	Tackle	Sack	QBP	TFL	Int	PD	FF	FR
2019	16	0	13	0.0	0	0	0	0	0	0
2020	16	3	44	0.0	0	1	4	8	0	0
2021	12	12	62	0.0	0	1	1	4	1	0
2022	9	9	46	0.0	4	1	1	3	1	1
Totals	53	24	165	0.0	4	3	6	15	2	1

### Hooker's Career Postseason Statistics:

Year	GP	GS	Tackle	Sack	QBP	TFL	Int	PD	FF	FR
2019	3	0	3	0.0	0	0	0	0	0	0
2020	1	0	0	0.0	0	0	0	0	0	0
2021	1	1	7	0.0	0	0	1	2	0	0
Totals	5	1	10	0.0	0	0	1	2	0	0

### Hooker's Regular Season Single-Game Highs:

**Tackles -** 12 at L.A. Rams (11/7/21)

Interceptions - 1 (Six times, last vs. N.Y. Giants, 9/11/22) Passes Defensed - 2 (Twice, last at Baltimore, 11/22/20)

### Hooker's Playoff Single-Game Highs:

Tackles - 7 vs. Cincinnati (1/22/22) Interceptions - 1 vs. Cincinnati (1/22/22) Passes Defensed - 2 vs. Cincinnati (1/22/22)

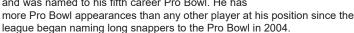
	TI SPEC		NS ALIS	
PUNTERS				
No. Name	Ht	Wt	Exp	College
4 Stonehouse, Ryan	5-10	193	2	Colorado State
KICKERS No. Name	Ht	Wt	Exp	College
6 Shudak, Caleb	5-7	177	1	lowa
40 Wolff, Trey	6-4	205	R	Texas Tech
LONG SNAPPERS No. Name	Ht	Wt	Exp	College
46 Cox Morgan	6-4	233	14	Tennessee

### #46 • LS MORGAN COX

6-4, 233, 14th Year, Tennessee Click for complete bio

Long snapper Morgan Cox is in his 14th NFL season and his third campaign with the Titans in 2023. He was signed by the Titans as an unrestricted free agent on March 19, 2021.

In 2022, Cox handled all of the team's long snapping duties for the second consecutive season and was named to his fifth career Pro Bowl. He has



His steady play in 2022 helped rookie punter Ryan Stonehouse lead the league and set a new NFL record with a 53.1-yard gross punting average. Stonehouse also finished fourth in the NFL and set a rookie record with a 44.0-vard net average. Meanwhile, kicker Randy Bullock made 17 of 20 field goals (85.0 percent) and made all 28 extra point attempts.

In 2021, Cox handled all of the team's long snapping duties in 17 regular season games and one postseason game. He helped Bullock finish ninth in franchise history with 120 points in a single season, including three game-winning field goals (Sept. 19 at Seattle, Oct. 31 at Indianapolis and Dec. 23 against San Francisco). He also snapped for punter Brett Kern, who had the league's third-best ratio of punts inside the 20 to touchbacks (18:1).

In his first 11 seasons, Cox appeared in 165 regular season games for the Baltimore Ravens, serving as the team's primary long snapper after entering the NFL as an undrafted free agent in 2010. He was selected to four Pro Bowls and was a part of five playoff teams in Baltimore, totaling 10 postseason games played.



In 2020, he earned his fourth career Pro Bowl selection. He helped kicker Justin Tucker record his fifth consecutive season with at least 130 points, tying the NFL record of consecutive seasons with 130-plus points. Tucker connected on 26 of 29 field goals (89.7 percent) and was 52 of 53 on extra points (98.1 percent). Cox also snapped on all 51 of Sam Koch's 51 punts, as Koch was the NFL's only punter to place at least 20 punts (22) inside in the 20-yard line and have no more than one touchback.

A native of Collierville, Tenn., Cox played 38 games in three seasons (2007-09) as the primary long snapper at the University of Tennessee.

### Cox's Career Regular Season Statistics:

Year	Team	GP	GS	SpT Tackles
2010	Bal	15	0	1
2011	Bal	16	0	0
2012	Bal	16	0	2
2013	Bal	16	0	2
2014	Bal	7	0	0
2015	Bal	16	0	0
2016	Bal	16	0	2
2017	Bal	16	0	1
2018	Bal	16	0	1
2019	Bal	16	0	0
2020	Bal	15	0	2
2021	Ten	17	0	1
2022	Ten	17	0	1
NFL Totals		199	0	13

### Cox's Career Postseason Statistics:

Year	Team	GP	GS	SpT Tackles
2011	Bal	2	0	0
2012	Bal	4	0	0
2018	Bal	1	0	0
2019	Bal	1	0	0
2020	Bal	2	0	0
2021	Ten	1	0	0
Playof	ff Totals	11	0	0

### **#4 • P RYAN STONEHOUSE**

5-10, 193, 2nd Year, Colorado State Click for complete bio

Punter Ryan Stonehouse is in his second NFL season in 2023. He was signed by the Titans as a rookie free agent on May 13, 2022.

In 2022, Stonehouse finished the season with a gross average of 53.10 yards per punt on 90 total punts (4,779 total yards). In doing so, he broke Sammy Baugh's single-season NFL record of 51.40

yards per punt, which was established in 1940 and was never matched among qualifiers (2.5 punts per team game) until Stonehouse's rookie campaign. Stonehouse's mark also surpassed Brett Kern's franchise record of 49.7 yards per punt in 2017.

With a net punting average of 44.03 yards per punt in 2022, Stonehouse also established a new NFL record for the highest net average by a rookie punter. He broke the record set by Indianapolis' Rigoberto Sanchez, who averaged 42.64 net yards per punt as a rookie in 2017. Stonehouse finished fourth in the NFL in net punting behind veterans Tommy Townsend (45.6), Michael Dickson (44.5) and Johnny Hekker (44.1). In franchise history, his net average ranked second for a single season, trailing only Kern's 44.6 net average in 2017.

Stonehouse's 90 punts in 2022 made up the NFL's second-highest total. Only Denver's Corliss Waitman (96) had more. The 90 punts by Stonehouse tied Craig Hentrich's 1999 number for the fourth-highest total in team annals behind Rich Camarillo (96 punts in 1994) and Cliff Parsley (93 in 1979; 91 in 1978).

Stonehouse appeared in 53 games over five seasons at Colorado State (2017-21) and set an NCAA career record with a 47.8-yard gross punting average. His career totals included 244 punts for 11,656 yards with 91 punts inside the 20. He totaled 106 punts of 50-plus yards and became the first player in Colorado State history to log 11,000 punting yards in a career.

During his final college season in 2021, Stonehouse appeared in 12 games and averaged 50.9 yards per attempt on 58 punts, including a careerlong 81-yard punt. He placed 27 punts inside the 20-yard line and totaled 32 punts of 50-plus yards en route to being named a second-team All-Mountain



West selection and a Ray Guy Award semifinalist. He is a native of La Verne, Calif.

Preseason Game 1: Titans at Bears

### Stonehouse's Career Regular Season Statistics:

Year	Team	GP	No	Blk	Yds	Avg	Lg	TB	ln20	Net
2022	Ten	17	90	0	4,779	53.1	74	9	30	44.0
Totals		17	90	0	4,779	53.1	74	9	30	44.0

### Stonehouse's Regular Season Single-Game Highs:

Punts - 8 (Three times, last vs. Denver 11/13/22)

Gross Avg. - 57.3 at Philadelphia (12/4/22)

Net Avg. - 48.4 at Washington (10/9/22)

**Long Punt -** 74 vs. Denver (11/13/22)

In20 - 4 (Three times, last at L.A. Chargers, 12/18/22)

### **NFL RECORD: SINGLE-SEASON AVERAGE**

In 1940, Washington's Sammy Baugh punted 35 times for 1,799 yards, averaging 51.40 yards per punt. Eighty-two seasons later, the mark still stood as the best qualifying single-season punting average in NFL history, until Titans rookie punter Ryan Stonehouse broke the record in 2022.

Stonehouse, an undrafted rookie from Colorado State University, averaged 53.10 yards per attempt on 90 total punts—1.70 yards per punt ahead of Baugh's number.

Prior to Stonehouse's rookie campaign, Baugh's mark was one of the NFL's longest-held records. In the 2022 NFL Record & Fact Book, only three single-season individual records predated Baugh's punting mark, and all three of those were later tied: most safeties in a season (two by Green Bay's Tom Nash in 1932 and subsequently tied 18 times), most fumbles returned for a touchdown in a season (two by Boston's Harold McPhail in 1934 and tied 44 times), and most opponent fumbles returned for a touchdown in a season (two by McPhail in 1934 and tied 41 times).

To qualify for the single-season average record, a punter needs a minimum of 2.5 attempts per team game.

### Highest single-season punting average (gross average) in NFL history (minimum 2.5 punts per team game):

`		3,				Punting
Play	/er	Team	Season	Punts	Yards	Average
1.	Ryan Stonehouse	Tennessee	2022	90	4,779	53.10
2.	Sammy Baugh	Washington	1940	35	1,799	51.40
3.	Shane Lechler	Oakland	2009	96	4,909	51.14
4.	Andy Lee	San Francisco	2011	78	3,970	50.90
5.	Corey Bojorquez	Buffalo	2020	41	2,082	50.78
6.	Shane Lechler	Oakland	2011	78	3,960	50.77
7.	Tommy Townsend	Kansas City	2022	53	2,672	50.42
8.	Brandon Fields	Miami	2012	74	3,715	50.20
9.	Thomas Morstead	New Orleans	2012	74	3,707	50.09
10.	A.J. Cole	Las Vegas	2021	64	3,202	50.03

### **NFL ROOKIE RECORD: NET AVERAGE**

Preseason Game 1: Titans at Bears

In addition to the NFL single-season gross punting average record he set in 2022, Titans punter **Ryan Stonehouse** also established a new record for net punting average in a season by a rookie. His 44.03 net yards per attempt exceeded the previous record of 42.64 yards, set by Indianapolis Colts rookie punter **Rigoberto Sanchez** in 2017.

### Highest net punting average by a rookie, NFL history:

Player		Team	Season	Net Avg	
1.	Ryan Stonehouse	Tennessee Titans	2022	44.03	
2.	Rigoberto Sanchez	Indianapolis Colts	2017	42.64	
3.	Michael Dickson	Seattle Seahawks	2018	42.47	
4.	Jamie Gillan	Cleveland Browns	2019	41.59	

### **2022 NFL PUNTING LEADERS**

Despite being a rookie, Titans punter **Ryan Stonehouse** led the NFL in punting average in 2022 and ranked fourth among the leaders in net punting average. He maintained his gross and net averages despite being ranked second in the NFL with 90 total punts. Only Denver's **Corliss Waitman** (96) had more punts than Stonehouse in 2022.

#### NFL gross punting average leaders in 2022:

Pla	yer	Team	Gross Punt Avg.
1.	Ryan Stonehouse	Tennessee Titans	53.10
2.	Tommy Townsend	Kansas City Chiefs	50.42
3.	Logan Cooke	Jacksonville Jaguars	49.34
4.	AJ Cole	Las Vegas Raiders	48.88
5.	Jake Camarda	Tampa Bay Buccaneer	rs 48.85
6.	Jack Fox	Detroit Lions	48.56
7.	Corey Bojorquez	Cleveland Browns	48.51
8.	Michael Dickson	Seattle Seahawks	48.47
9.	Johnny Hekker	Carolina Panthers	48.46
10.	Bryan Anger	Dallas Cowboys	48.40

### NFL net punting average leaders in 2022:

Play	/er	Team I	Net Punt Avg.
1.	Tommy Townsend	Kansas City Chiefs	45.58
2.	Michael Dickson	Seattle Seahawks	44.42
3.	Johnny Hekker	Carolina Panthers	44.12
4.	Ryan Stonehouse	Tennessee Titans	44.03
5.	AJ Cole	Las Vegas Raiders	43.90
6.	Logan Cooke	Jacksonville Jaguars	43.78
7.	Tress Way	Washington Commande	rs 42.89
8.	Bryan Anger	Dallas Cowboys	42.84
9.	Cameron Johnston	Houston Texans	42.59
10.	Drue Chrisman	Cincinnati Bengals	42.57

## SINGLE-GAME GROSS AVERAGE, TEAM HISTORY

Through only one season, **Ryan Stonehouse** has recorded four of the franchise's top 10 single-game gross punting averages (minimum four punts) since 1976. His best single-game average, 57.3 yards at Philadelphia on Dec. 4, 2022, ranks fifth in team history.

### Highest single-game gross punting average, since 1976 (min. 4 punts):

					Gross
Play	ver	Date	Opponent	Punts	Avg
1.	Brett Kern	10/25/20	Pittsburgh	4	60.5
2.	Greg Montgomery	12/27/92	Buffalo	5	59.2
3.	Greg Montgomery	9/19/93	at San Diego	5	57.6
4.	Craig Hentrich	11/4/01	Jacksonville	4	57.5
5.	Ryan Stonehouse	12/4/22	at Philadelphia	7	57.3
6.	Ryan Stonehouse	9/11/22	N.Y. Giants	6	57.0
7.	Brett Kern	9/24/17	Seattle	6	56.8
8.	Brett Kern	11/12/17	Cincinnati	6	56.5
9.	Ryan Stonehouse	12/18/22	at L.A. Chargers	7	56.0
10.	Ryan Stonehouse	9/19/22	at Buffalo	6	55.5

### FRANCHISE SINGLE-SEASON LEADERS

As a rookie in 2022, **Ryan Stonehouse** set franchise and NFL records with a 53.10 gross punting average. His 44.03 net average ranked second in franchise history, while his 90 punts tied for the fourth-highest figure for the organization.

Highest gross punting average in a season, franchise history:

Player		Season	<b>Gross Average</b>	
1.	Ryan Stonehouse	2022	53.10	
2.	Brett Kern	2017	49.71	
3.	Brett Kern	2012	47.59	
4.	Brett Kern	2015	47.44	
5.	Craig Hentrich	1998	47.22	
6.	Brett Kern	2019	47.08	
7.	Brett Kern	2018	47.07	
8.	Greg Montgomery	1992	46.92	
9.	Brett Kern	2014	46.80	
10.	Greg Montgomery	1993	45.59	

### Highest net punting average in a season, franchise history:

Play	/er	Season	Net Average	
1.	Brett Kern	2017	44.56	
2.	Ryan Stonehouse	2022	44.03	
3.	Brett Kern	2019	43.12	
4.	Brett Kern	2018	41.69	
5.	Brett Kern	2014	40.76	
6.	Brett Kern	2021	40.43	
7.	Brett Kern	2012	40.36	
8.	Brett Kern	2015	40.34	
9.	Brett Kern	2013	39.70	
10.	Brett Kern	2011	39.37	

### Most punts in a season, franchise history:

/er	Season	Punt	
Rich Camarillo	1994	96	
Cliff Parsley	1979	93	
Cliff Parsley	1978	91	
Ryan Stonehouse	2022	90	
Craig Hentrich	1999	90	
Craig Hentrich	2006	88	
John James	1984	88	
Lee Johnson	1986	88	
Brett Kern	2015	88	
Brett Kern	2014	88	
	Cliff Parsley Cliff Parsley Ryan Stonehouse Craig Hentrich Craig Hentrich John James Lee Johnson Brett Kern	Rich Camarillo       1994         Cliff Parsley       1979         Cliff Parsley       1978         Ryan Stonehouse       2022         Craig Hentrich       1999         Craig Hentrich       2006         John James       1984         Lee Johnson       1986         Brett Kern       2015	Rich Camarillo       1994       96         Cliff Parsley       1979       93         Cliff Parsley       1978       91         Ryan Stonehouse       2022       90         Craig Hentrich       1999       90         Craig Hentrich       2006       88         John James       1984       88         Lee Johnson       1986       88         Brett Kern       2015       88



# TennesseeTitans.com/Media

### DAILY TRAINING CAMP MEDIA SCHEDULE

The training camp media schedule is subject to change. Practices typically last two hours, and media availability generally takes place in-person immediately following practice. All practices take place at Ascension Saint Thomas Sports Park unless otherwise listed. Times listed are central unless otherwise indicated.



Monday, Aug. 7

9:30 a.m. ..... Practice

Tuesday, Aug. 8

9:15 a.m. ..... Practice

Wednesday, Aug. 9

No media access

Thursday, Aug. 10

9:15 a.m. ..... Practice

Friday, Aug. 11

No media access ..... Travel to Chicago

Saturday, Aug. 12

12 p.m. . . . . . Titans at Chicago Bears

Sunday, Aug. 13

TBA ..... Mike Vrabel press conference

Monday, Aug. 14

9:30 a.m. ..... Practice

Tuesday, Aug. 15

No media access ..... Travel to Minnesota

Wednesday, Aug. 16

12 p.m. ..... Practice with Minnesota Vikings

Thursday, Aug. 17

12 p.m. ..... Practice with Minnesota Vikings

Friday, Aug. 18

No media access

Saturday, Aug. 19

7 p.m. . . . . . . Titans at Minnesota Vikings

Sunday, Aug. 20

TBA ..... Mike Vrabel press conference

Monday, Aug. 21

No media access

Tuesday, Aug. 22

9:15 a.m. ..... Practice with New England Patriots

Wednesday, Aug. 23

9:15 a.m. ..... Practice with New England Patriots

Thursday, Aug. 24

No media access

Friday, Aug. 25

7:15 p.m. ..... Titans vs. New England Patriots

Saturday, Aug. 26

TBA ..... Mike Vrabel press conference

Schedule after Aug. 26 will be announced at a later date.

## CONTACT INFORMATION

Titans Practice Facility/Training Camp Site: **Ascension Saint Thomas Sports Park 460 Great Circle Road** Nashville, TN 37228

Nissan Stadium:

**One Titans Way** 

Nashville, TN 37213

Media Resources:

www.TennesseeTitans.com/media

Phone:

(615) 565-4000 (main)

(615) 565-4100 (media relations)

(615) 565-4200 (ticket office)

**Titans Football Communications:** 

Robbie Bohren

**Vice President of Football Communications** 

rbohren@titans.nfl.com

Jim Wyatt

Senior Writer/Editor

jwyatt@titans.nfl.com

**Dwight Spradlin** 

**Director of Football Communications** 

dspradlin@titans.nfl.com

**Jared Puffer** 

**Associate Director of Football Communications** 

jpuffer@titans.nfl.com

**Kaylee Connors** 

**Coordinator of Football Communications** 

kconnors@titans.nfl.com

**Travis McDaniel** 

**Football Communications Seasonal Assistant** 

tmcdaniel@titans.nfl.com



The OTP: Official Titans Podcast

Hosted by Mike Keith and Amie Wells, The OTP features contributions from TennesseeTitans.com senior writer/editor Jim Wyatt, Titans Radio analyst Dave McGinnis and various Titans players and guests each week.

### **TITANS TV PROGRAMMING**



### **Titans All Access**

Airs locally throughout the season on Nashville's FOX 17 on Friday nights at 10:35 p.m.

It also airs Saturdays in Nashville on MyTV 30 at 11 a.m. Titans All Access also has affiliates in Chattanooga, Knoxville, Memphis, Jackson, Huntsville, Ala., and Paducah, Ky.



### The Mike Vrabel Show

Airs throughout the season on Tuesday nights at 6:30 p.m. CT on WKRN Channel 2.



### **Titans Gameday**

Chris Harris, Dave McGinnis and Mike Keith get you the last word before kickoff on Titans Gameday, Sundays at 10:30am on WSMV4.

### **TITANS RADIO**



Titans Radio brings football to fans across the Mid-South in one of the NFL's largest radio networks, including Nashville flagship 104.5 The Zone. Play-by-play announcer **Mike Keith** connection with pro football across the Mid-South dates back to 1996, a year before the Oilers arrived in Tennessee, and he became the "Voice of the Titans" in 1999. Former Titans assistant coach and NFL head coach **Dave McGinnis** began serving as Titans Radio's color analyst in 2017, while Titans Radio gameday host **Rhett Bryan's** involvement with the broadcast dates back to 1997. **Amie Wells** has been reporting on the sidelines since 2018. Former Tennessee Volunteer and NFL offensive lineman **Ramon Foster** joins the Titans Radio crew in 2023.

### TITANS RADIO WEEKLY PROGRAMMING

### Monday:

Preseason Game 1: Titans at Bears

"The Mike Vrabel Show" | 6-7 p.m. | Titans Radio/104.5 The Zone

#### Tuesday:

"Mac Talk" with Dave McGinnis & Rhett Bryan | 6-7 p.m. | 104.5 The Zone

### Wednesday:

"Titans Tonight" with Keith Bulluck | 6-7 p.m. | Titans Radio/104.5 The Zone

### Sunday (Noon Kickoff):

"Countdown to Kickoff" | 10-11 a.m. | 104.5 The Zone "Titans Countdown" | 11 a.m.-12 p.m. | Titans Radio/104.5 The Zone "Titans Talkback" | 3-5 p.m. | 104.5 The Zone

### **TITANS RADIO AFFILIATES**

Flagship			
Nashville	WGFX	FM	104.5
Tennessee			
Camden	WRJB	FM	95.9
	WFWL	AM	1220
Chattanooga	WGOW	FM	102.3
		AM	1150
Clarksville	WKFN	AM	540
		FM	104.1
Cleveland	WCLE	FM	104.1
Columbia	WKOM	FM	101.7
Cookeville	WKXD	FM	106.9
Dickson	WDKN	AM	1260
Franklin	WAKM	AM	950
Greeneville	WIKQ	FM	103.1
Jackson	WZDQ	FM	102.3
Knoxville	WOKI	FM	98.7
Lebanon	WANT	FM	98.9
Lebanon	WCOR	AM	1490
Lewisburg	WJJM	FM	94.3
Manchester	WMSR	FM	107.9
		AM	1320
Memphis	WKIM	FM	98.9
Morristown	WCRK	FM	105.7
Nashville	WGFX	FM	104.5
Shelbyville	WZNG	FM	100.9
		AM	1400
Tri-Cities	WXSM	AM	640
Union City	WQAK	FM	105.7

Tennessee			
Waverly	WQMV	FM	93.5
•		AM	1060
Winchester	WCDT	AM	1340
Alabama			
Birmingham	WJOX	FM	94.5
Bridgeport	WJTW	AM	1480
Florence	WQLT	FM	107.3
Huntsville	WUMP	AM	730
		FM	103.9
Huntsville	WVNN	AM	770
		FM	92.5
Scottsboro	WWIC	AM	1050
Kentucky			
Benton	WCBL	AM	1290
Bowling Green	WPTQ	FM	105.3
Cadiz	WKDZ	FM	106.5
Columbia	WAIN	FM	101.9
		AM	1270
Henderson	WSON	AM	860
		FM	96.5
Madisonville	WWKY	FM	97.7
Owensboro	WVJS	FM	92.9
		AM	1420

Phi at TB (Mon)

ABC

Thursday, October 19, 2023

7:15p (ET)

#### 2023 NFL SCHEDULE Games grouped by start times and listed alpha-LAR at Cin (Mon) 8:15p (ET) **ESPN** Jax at NO (Thu) 7:15p (CT) Prime Video betically by home team. Times listed are local. Sunday, October 22, 2023 WEEK 4 Det at Bal 1:00p (ET) FOX WEEK 1 Thursday, September 28, 2023 LV at Chi 12:00p (CT) FOX Thursday, September 7, 2023 Det at GB (Thu) 7:15p (CT) Prime Video Cle at Ind 1:00p (ET) **CBS NBC** Det at KC (Thu) 7:20p (CT) Sunday, October 1, 2023 Buf at NE **CBS** 1:00p (ET) Sunday, September 10, 2023 Atl vs Jax (Wembley) 2:30p (BST) ESPN+ Was at NYG **CBS** 1:00p (ET) 1:00p (ET) Car at Atl FOX Mia at Buf 1:00p (ET) **CBS** Atl at TB 1:00p (ET) **FOX** Hou at Bal **CBS** 1:00p (ET) Min at Car 1:00p (ET) FOX Pit at LAR 1:05p (PT) FOX Cin at Cle 1:00p (ET) **CBS** Den at Chi 12:00p (CT) **CBS** Ari at Sea 1:05p (PT) FOX Jax at Ind 1:00p (ET) **FOX** Bal at Cle CBS CBS 1:00p (ET) GB at Den 2:25p (MT) TB at Min 12:00p (CT) **CBS CBS CBS** Pit at Hou 12:00p (CT) LAC at KC 3:25p (CT) Ten at NO 12:00p (CT) CBS LAR at Ind 1:00p (ET) FOX Mia at Phi 8:20p (ET) NBC\* SF at Pit 1:00p (ET) FOX TB at NO FOX 12:00p (CT) Monday, October 23, 2023 Ari at Was 1:00p (ET) **FOX** Was at Phi FOX SF at Min (Mon) 7:15p (CT) **ESPN** 1:00p (ET) GB at Chi 3:25p (CT) **FOX** FOX Cin at Ten 12:00p (CT) LV at Den 2:25p (MT) **CBS CBS** WEEK 8 LV at LAC 1:05p (PT) Mia at LAC 1:25p (PT) **CBS** NE at Dal 3:25p (CT) FOX Thursday, October 26, 2023 Phi at NF **CBS** 4:25p (ET) FOX Ari at SF 1:25p (PT) TB at Buf (Thu) 8:15p (ET) Prime Video **FOX** LAR at Sea 1:25p (PT) KC at NYJ **NBC** Sunday, October 29, 2023 8:20p (ET) Dal at NYG **NBC** 8:20p (ET) Hou at Car FOX Monday, October 2, 2023 1:00p (ET) Monday, September 11, 2023 **ESPN** FOX Sea at NYG (Mon) I AR at Dal 12:00p (CT) 8:15p (ET) Buf at NYJ (Mon) 8:15p (ET) ESPN/ABC Min at GB 12:00p (CT) FOX WEEK 5 NO at Ind 1:00p (ET) **FOX** WEEK 2 Thursday, October 5, 2023 NE at Mia **CBS** 1:00p (ET) Thursday, September 14, 2023 8:15p (ET) NYJ at NYG **CBS** Chi at Was (Thu) Prime Video 1:00p (ET) Min at Phi (Thu) 8:15p (ET) Prime Video Sunday, October 8, 2023 Jax at Pit **CBS** 1:00p (ET) Sunday, September 17, 2023 Jax vs Buf (Tottenham) 2:30p (BST) NFLN Atl at Ten 12:00p (CT) **CBS** FOX GB at Atl 1:00p (ET) Phi at Was FOX Hou at Atl 1:00p (ET) FOX 1:00p (ET) **CBS** LV at Buf 1:00p (ET) Car at Det FOX Cle at Sea FOX 1:00p (ET) 1:05p (PT) Bal at Cin **CBS** 1:00p (ET) Ten at Ind **CBS** Bal at Ari **CBS** 1:00p (ET) 1:25p (MST) FOX Sea at Det 1:00p (ET) NYG at Mia FOX KC at Den **CBS** 1:00p (ET) 2:25p (MT) FOX Ind at Hou 12:00p (CT) NO at NE 1:00p (ET) **CBS** Cin at SF 1:25p (PT) **CBS CBS** KC at Jax Bal at Pit 1:00p (ET) 1:00p (ET) CBS Chi at LAC 5:20p (PT) NBC\* FOX Chi at TB 1:00p (ET) Cin at Ari 1:05p (MST) FOX Monday, October 30, 2023 LAC at Ten **CBS** 12:00p (CT) Phi at LAR 1:05p (PT) **FOX** LV at Det (Mon) **ESPN** 8:15p (ET) FOX NYG at Ari 1:05p (MST) **CBS** NYJ at Den 2:25p (MT) SF at LAR FOX 1:05p (PT) KC at Min 3:25p (CT) **CBS** WEEK 9 **CBS** NYJ at Dal 3:25p (CT) NBC\* Dal at SF 5:20p (PT) Thursday, November 2, 2023 **CBS** Was at Den 2:25p (MT) Monday, October 9, 2023 Ten at Pit (Thu) 8:15p (ET) Prime Video **NBC** Mia at NE 8:20p (ET) **ESPN** GB at LV (Mon) 5:15p (PT) Sunday, November 5, 2023 Monday, September 18, 2023 Mia vs KC (Frankfurt) 3:30p (CET) **NFLN ESPN** NO at Car (Mon) 7:15p (ET) WEEK 6 Min at Atl 1:00p (ET) FOX ABC Cle at Pit (Mon) 8:15p (ET) Thursday, October 12, 2023 Sea at Bal 1:00p (ET) **CBS** Den at KC (Thu) Ari at Cle **CBS** 7:15p (CT) Prime Video 1:00p (ET) WEEK 3 LAR at GB Sunday, October 15, 2023 **FOX** 12:00p (CT) Thursday, September 21, 2023 **NFLN CBS** Bal vs Ten (Tottenham) 2:30p (BST) TB at Hou 12:00p (CT) 5:15p (PT) Prime Video NYG at SF (Thu) Was at Atl **CBS** Was at NE **FOX** 1:00p (ET) 1:00p (ET) Sunday, September 24, 2023 12:00p (CT) Min at Chi 12:00p (CT) FOX Chi at NO **CBS** Ind at Bal 1:00p (ET) **CBS** Sea at Cin **CBS CBS** 1:00p (ET) Ind at Car 4:05p (ET) Ten at Cle 1:00p (ET) **CBS** SF at Cle 1:00p (ET) FOX NYG at LV 1:25p (PT) **FOX** Atl at Det 1:00p (ET) FOX NO at Hou 12:00p (CT) FOX Dal at Phi 4:25p (ET) FOX NO at GB 12:00p (CT) FOX Ind at Jax 1:00p (ET) **CBS** Buf at Cin 8:20p (ET) NBC\* Hou at Jax 1:00p (ET) FOX Monday, November 6, 2023 Car at Mia 1:00p (ET) **CBS** Den at Mia 1:00p (ET) **CBS** Det at TB FOX 1:00p (ET) LAC at NYJ (Mon) 8:15p (ET) **FSPN** LAC at Min 12:00p (CT) FOX NE at LV **CBS** 1:05p (PT) NE at NYJ **CBS** 1:00p (ET) Ari at LAR 1:25p (PT) **FOX WEEK 10** Buf at Was 1:00p (ET) **CBS** Phi at NYJ 4:25p (ET) **FOX** Thursday, November 9, 2023 **CBS** Car at Sea 1:05p (PT) NYG at Buf 8:20p (ET) NBC\* Car at Chi (Thu) 7:15p (CT) Prime Video Dal at Ari 1:25p (MST) **FOX** Monday, October 16, 2023 Sunday, November 12, 2023 **FOX** Chi at KC 3:25p (CT) Dal at LAC (Mon) 5:15p (PT) **ESPN** Ind vs NE (Frankfurt) 3:30p (CET) **NFLN** Pit at LV 5:20p (PT) **NBC** Cle at Bal 1:00p (ET) FOX Monday, September 25, 2023 **CBS** Hou at Cin 1:00p (ET)

SF at Jax

FOX

1:00p (ET)

Preseason Game 1: Titans at Bears

FOX

**CBS** 

1:00p (ET)

3:05p (CT)

Mia at Was

Den at Hou

Det at Min

Was at NYJ

12:00p (CT)

1:00p (ET)

FOX

CBS

					202	22 N	FL DI	VIS
AFC East	W	L	Т	Pct	Home	Road	Conf	Div
y-Buffalo Bills	13	3	0	.813	7-1-0	6-2-0	9-2-0	4-2-0
x-Miami Dolphins	9	8	0	.529	6-2-0	3-6-0	7-5-0	3-3-0
New England Patriots	8	9	0	.471	4-4-0	4-5-0	6-6-0	3-3-0
New York Jets	7	10	0	.412	3-5-0	4-5-0	5-7-0	2-4-0
AFC North	w	L	Т	Pct	Home	Road	Conf	Div
y-Cincinnati Bengals	12	4	0	.750	6-1-0	6-3-0	8-3-0	3-3-0
x-Baltimore Ravens	10	7	0	.588	5-3-0	5-4-0	6-6-0	3-3-0
Pittsburgh Steelers	9	8	0	.529	4-4-0	5-4-0	5-7-0	3-3-0
Cleveland Browns	7	10	0	.412	4-4-0	3-6-0	4-8-0	3-3-0
AFC South	w	L	Т	Pct	Home	Road	Conf	Div
y-Jacksonville Jaguars	9	8	0	.529	5-3-0	4-5-0	8-4-0	4-2-0
Tennessee Titans	7	10	0	.412	3-5-0	4-5-0	5-7-0	3-3-0
Indianapolis Colts	4	12	1	.265	2-6-0	2-6-1	4-7-1	1-4-1
Houston Texans	3	13	1	.206	0-7-1	3-6-0	3-8-1	3-2-1
AFC West	w	L	Т	Pct	Home	Road	Conf	Div
y-Kansas City Chiefs	14	3	0	.824	7-1-0	7-2-0	9-3-0	6-0-0
x-Los Angeles Chargers	10	7	0	.588	5-3-0	5-4-0	7-5-0	2-4-0
Las Vegas Raiders	6	11	0	.353	4-4-0	2-7-0	5-7-0	3-3-0
Denver Broncos	5	12	0	.294	4-4-0	1-8-0	3-9-0	1-5-0

SIO	NAL STANDINGS								
<u>.</u>	NFC East	W	L	Т	Pct	Home	Road	Conf	Div
0	z-Philadelphia Eagles	14	3	0	.824	7-2-0	7-1-0	9-3-0	4-2-0
0	x-Dallas Cowboys	12	5	0	.706	8-1-0	4-4-0	8-4-0	4-2-0
0	x-New York Giants	9	7	1	.559	5-3-1	4-4-0	4-7-1	1-4-1
0	Washington Commanders	8	8	1	.500	4-5-0	4-3-1	5-6-1	2-3-1
<u>,</u>	NFC North	w	L	Т	Pct	Home	Road	Conf	Div
0	y-Minnesota Vikings	13	4	0	.765	8-1-0	5-3-0	8-4-0	4-2-0
0	Detroit Lions	9	8	0	.529	5-4-0	4-4-0	7-5-0	5-1-0
0	Green Bay Packers	8	9	0	.471	5-4-0	3-5-0	6-6-0	3-3-0
0	Chicago Bears	3	14	0	.176	2-7-0	1-7-0	1-11-0	0-6-0
<u>.</u>	NFC South	w	L	Т	Pct	Home	Road	Conf	Div
0	y-Tampa Bay Buccaneers	8	9	0	.471	5-4-0	3-5-0	8-4-0	4-2-0
0	Carolina Panthers	7	10	0	.412	5-4-0	2-6-0	6-6-0	4-2-0
1	New Orleans Saints	7	10	0	.412	4-5-0	3-5-0	5-7-0	2-4-0
1	Atlanta Falcons	7	10	0	.412	6-3-0	1-7-0	6-6-0	2-4-0
<u>.</u>	NFC West	W	L	Т	Pct	Home	Road	Conf	Div
0	y-San Francisco 49ers	13	4	0	.765	8-1-0	5-3-0	10-2-0	6-0-0
0	x-Seattle Seahawks	9	8	0	.529	5-4-0	4-4-0	6-6-0	4-2-0
0	Los Angeles Rams	5	12	0	.294	4-5-0	1-7-0	3-9-0	1-5-0
0	Arizona Cardinals	4	13	0	.235	1-8-0	3-5-0	3-9-0	1-5-0

x - Clinched Playoffs; y - Clinched Division; z - Clinched Home Field

	TITAN	IS OF	FENSI	VE AN	D DEF	ENSI	/E RAN	KINGS	S BA IF	HE WE	EEK AN	ID BA_	THE S	EASO	N _
2022 S	eason	NI	L <u>OFFEN</u>	SE	AF	C OFFEN	ISE	2022 S		N	L <u>DEFEN</u>	SE	AF	C DEFEN	ISE
Week	Орр.	Tot	Rush	Pass	Tot	Rush	Pass	Week	Орр.	Tot	Rush	Pass	Tot	Rush	Pass
1	NYG	14	18	9	7	7	7	1	NYG	23	30	4	13	15	1
2	at Buf	27	24T	25	14	11	14	2	at Buf	25T	31	17T	13T	16	7T
3	LV	25	20	23	14	9	13	3	LV	26	29	24	13	15	13
4	at Ind	29	20	26	15	9	15	4	at Ind	26	19	28T	13	13	14
5	at Was	30	20	29	16	9	16	5	at Was	26	8	30T	13	6	14T
6	Bye	31	21	28	16	10	16	6	Bye	28	5T	32	14	4T	16
7	Ind	31	20	29	16	9	16	7	Ind	26	4	31	14	3	16
8	at Hou	32	9	31	16	4	16	8	at Hou	14	2	24	6	1	11
9	at KC	32	8	31	16	4	16	9	at KC	21	2	30	11	1	15
10	Den	32	9	31	16	4	16	10	Den	23	2	31	12	1	16
11	at GB	29	16	21	15	5	16	11	at GB	18	1	30	8	1	15
12	Cin	29	12	29	15	5	16	12	Cin	21	3	30	11	2	15
13	at Phi	29t	15	30	15	6	16	13	at Phi	22	3	31	11	2	16
14	Jax	29	16	29	15	6	16	14	Jax	24T	3	31	13T	2	16
15	at LAC	29	15	29	15	6	16	15	at LAC	25	2	32	14	1	16
16	Hou	30	12	30	15	5	16	16	Hou	23	2	31	13	1	16
17	Dal	30	15	30	15	5	16	17	Dal	25	2	32	14	1	16
_18	at Jax	30	13	30	15	4	16	_18	at Jax	23	1	32	13	11	16
	egular sea			_							fensive ra	_			
	in 2022	30	13	30	15	4	16	1	in 2022	23	1	32	13	1	16
	in 2021	17	5	24	9	4	13		in 2021	12	2	25	5	2	12
	in 2020	2T	2	23	2T	2	10		in 2020	28	19	29	14	9	16
	in 2019	12	3	21	5	2	9		in 2019	21	12	24	11	7	13
	in 2018	25	7	29	11	3	14	1	in 2018	8	18	6	5	8	4
	in 2017	23	15	23	9	8	11		in 2017	13	4	25	5	1	12
	in 2016	11	3	25	5	2	11		in 2016	20	2	30	11	1	16
	in 2015	30	25	25T	16	10	14		in 2015	12	18	7	8	12	3
	in 2014	29	26	22	14	14	11		in 2014	27	31	15	16	15	9
	in 2013	22	14	21	11	7	11		in 2013	14	20	11	8	8	6
	in 2012	26	21	22	12	10	11		in 2012	27	24	26	15	11	14
	in 2011	17	31	12	8	16	5	Titans		18T	24	14	11	11	10
	in 2010	27	17	25	15	10	13		in 2010	26	20	29	13	10	14
	in 2009	12	2	23	6	2	10		in 2009	28	11T	31	14	5T	16
	in 2008	21	7	27	10	3	12		in 2008	7	6	9	3	3	4
	in 2007	21	5	27	10	3	14		in 2007	5	5	10	4	3	9
Titans	in 2006	27	5	30	12	3	15		in 2006	32	30	27	16	15	15
Titans	in 2005	17	23	9	10	12	5	Titans	in 2005	19	22	17	10	11	7
	in 2004	11	14	10	6	10	5		in 2004	27	18	26	13	11	12
	in 2003	8	26	5	4	14	3		in 2003	12	1	30	9	1	15
Titans	in 2002	17	11	20	9	7	11	Titans	in 2002	10	2	25	5	2	13
Titans	in 2001	8	12	8T	5	8	4	Titans	in 2001	25	5	31	15	3	16
Titans	in 2000	14	7	16	8	6	8	Titans	in 2000	1	3	1	1	2	1
Titans	in 1999	13	13	13T	6	9	5T	Titans	in 1999	17	10	25	12	6	15

1999

DEFENSE

Returns

## TENNESSEE TITANS OFFENSIVE AND DEFENSIVE STATS, 1999–2022 (REGULAR SEASON)

									1999	-2022	TITANS	6 - <u>OFF</u>	ENSE											
OFFENSE	2022	2021	2020	2019	2018	2017	2016	2015	2014	2013	2012	2011	2010	2009	2008	2007	2006	2005	2004	2003	2002	2001	2000	1999
GAMES (Won-Lost)	7-10	12-5	11-5	9-7	9-7	9-7	9-7	3-13	2-14	7-9	6-10	9-7	6-10	8-8	13-3	10-6	8-8	4-12	5-11	12-4	11-5	7-9	13-3	13-3
FIRST DOWNS	277	362	381	317	289	290	322	298	258	311	260	281	252	288	268	306	261	279	308	310	312	288	299	294
Rushing	104	134	142	104	106	97	115	66	75	103	70	71	73	115	108	118	105	72	85	84	112	87	107	109
Passing	153	194	203	177	156	157	175	195	159	172	166	185	155	154	143	171	133	191	200	211	182	179	167	167
Penalty	20	34	36	36	27	36	32	37	24	36	24	25	24	19	17	17	23	16	23	15	18	22	25	18
YDS GAINED (tot)	5,045	5,822	6,343	5,805	4,998	5,024	5,728	4,988	4,859	5,390	5,010	5,361	4,834	5,623	5,018	4,987	4,810	5,122	5,487	5,501	5,272	5,352	5,350	5,296
Avg per Game	296.8	342.5	396.4	362.8	312.4	314.0	358.0	311.8	303.7	336.9	313.1	335.1	302.1	351.4	313.6	311.7	300.6	320.1	342.9	343.8	329.5	334.5	334.4	331.0
RUSHING (net)	2,131	2,404	2,690	2,223	2,023	1,833	2,187	1,485	1,447	1,894	1,687	1,438	1,727	2,592	2,199	2,109	2,214	1,525	1,871	1,623	1,952	1,794	2,085	1,811
Avg per Game	125.4	141.4	168.1	138.9	126.4	114.6	136.7	92.8	90.4	118.4	105.4	89.9	107.9	162.0	137.4	131.8	138.4	95.3	116.9	101.4	122.0	112.1	130.3	113.2
Rushes	487	551	521	445	454	443	476	371	356	462	378	376	406	499	508	543	469	397	420	486	511	468	546	459
Yards per Rush	4.4	4.4	5.2	5.0	4.5	4.1	4.6	4.0	4.1	4.1	4.5	3.8	4.3	5.2	4.3	3.9	4.7	3.8	4.5	3.3	3.8	3.8	3.8	3.9
PASSING (net)	2,914	3,418	3,653	3,582	2,975	3,191	3,541	3,503	3,412	3,496	3,323	3,923	3,107	3,031	2,819	2,878	2,596	3,597	3,616	3,878	3,320	3,558	3,265	3,485
Avg per Game	171.4	201.1	228.3	223.9	185.9	199.4	221.3	218.9	213.3	218.5	207.7	245.2	194.2	189.4	176.2	179.9	162.3	224.8	226.0	242.4	207.5	222.4	204.1	217.8
Passes Att.	456	535	485	448	437	496	504	551	513	533	540	584	474	476	453	464	447	594	589	502	500	515	462	527
Completed	285	359	316	297	293	306	307	342	299	328	318	353	273	271	265	288	226	358	356	315	306	307	286	304
Pct Completed	62.5	67.1	65.2	66.3	67.0	61.7	60.9	62.1	58.3	61.5	58.9	60.4	57.6	56.9	58.5	62.1	50.6	60.3	60.4	62.7	61.2	59.6	61.9	57.7
Yards Gained	3,227	3,745	3,826	3,956	3,255	3,394	3,720	3,893	3,738	3,710	3,577	4,113	3,278	3,104	2,902	3,077	2,748	3,797	3,933	4,031	3,441	3,867	3,430	3,622
Sacked	49	47	25	56	47	35	28	54	50	37	39	24	27	15	12	30	29	31	44	25	21	43	28	25
Yards Lost	313	327	173	374	280	203	179	390	326	214	254	190	171	73	83	199	152	200	317	153	121	309	165	137
Had intercepted	11	14	7	8	12	17	11	17	16	16	16	14	15	15	9	17	19	14	19	9	15	17	16	13
Yards Opp Ret	179	252	81	204	219	262	203	263	214	132	260	167	120	121	88	116	250	293	306	264	179	163	236	227
Opp TDs on Int	1	0	0	0	1	2	3	3	1	1	4	3	1	0	0	0	2	4	2	3	2	2	3	2
PUNTS	90	58	50	78	75	75	77	88	89	79	83	86	77	69	87	73	88	78	79	71	66	85	76	90
Avg Yards	53.1	44.3	45.1	47.1	46.4	49.7	44.2	47.4	46.3	42.9	46.4	43.6	42.9	43.4	42.8	41.9	42.7	43.2	42.9	43.9	41.3	42.0	40.8	42.5
PUNT RETURNS	36	30	23	22	27	36	30	38	30	31	31	47	27	33	34	42	37	45	40	37	28	36	53	40
Avg Return	8.4	9.8	9.0	7.7	8.8	8.5	7.9	8.1	6.9	7.7	15.3	10.4	12.2	6.7	9.7	8.7	12.6	9.3	4.3	11.6	7.8	7.8	12.7	9.0
Returned for TD	0	0	0	0	0	0	0	0	0	0	3	1	1	0	0	0	3	1	0	1	0	0	1	1
KICKOFF RETURNS	37	40	38	30	23	28	33	33	48	44	63	32	64	69	52	52	79	70	79	68	50	71	47	56
Avg Return	21.4	19.5	20.2	21.3	32.0	22.1	19.1	20.6	23.4	24.9	23.6	26.0	24.3	20.5	25.4	21.1	23.2	24.2	19.7	19.1	19.6	19.9	26.1	18.6
Returned for TD	0	0	1	0	1	0	0	0	0	0	1	1	1	0	0	0	0	0	0	0	0	1	0	0
PENALTIES	111	103	86	99	82	85	110	93	111	101	106	104	128	98	108	101	94	125	110	110	112	119	107	114
Yards Penalized	956	973	783	932	727	785	1,012	779	961	900	847	960	1,040	821	855	773	803	1,002	923	887	891	1,025	870	1,069
FUMBLES BY	23	25	15	21	18	10	17	25	23	27	21	17	22	27	18	32	29	27	33	24	20	18	24	17
Fumbles Lost	12	11	5	9	6	8	7	16	10	9	12	8	14	16	8	17	7	12	12	12	10	11	14	9
Opp Fumbles	19	21	21	16	14	23	12	16	7	24	15	20	25	20	28	26	19	20	22	21	22	21	39	39
Opp Fum Lost	6	6	8	9	6	9	6	8	4	12	5	12	8	7	11	12	11	11	12	13	11	11	13	24
POSS. TIME (avg)	29:16	32:40	28:28	28:31	29:28	29:51	30:32	29:25	27:31	30:00	27:18	27:52	25:54	28:27	29:09	31:38	27:17	31:13	31:40	32:52	32:47	31:29	33:48	31:30
TOUCHDOWNS	34	49	62	54	34	33	46	37	28	41	36	34	40	39	41	28	36	33	41	48	42	39	38	46
Rushing	16	23	26	21	15	18	16	10	6	16	10	8	13	19	24	17	15	8	12	11	16	12	14	19
Passing	16	22	33	29	16	14	29	25	20	22	17	22	24	16	13	9	13	20	27	30	22	23	18	23
Returns	2	4	3	4	3	1	1	2	2	3	9	4	3	4	4	2	8	5	2	7	4	4	6	4
EXTRA-PT KICKS	32/33	43/47	51/53	50/52	28/31	31/33	39/41	29/31	27/27	41/41	35/35	34/34	38/38	37/37	40/40	28/28	32/32	30/32	39/39	43/44	36/36	34/35	37/38	43/43
2-PT CONVERSIONS	1/1	2/2	4/7	1/2	0/1	0/0	0/5	3/5	0/1	0/0	1/1	0/0	1/2	1/2	1/1	0/0	3/3	0/1	1/2	3/4	2/6	3/4	0/0	1/3
FIELD GOALS/FGA	20/24	26/32	20/28	8/18	26/30	35/42	22/24	14/16	19/22	25/29	25/31	29/32	24/26	27/32	29/33	35/39	22/28	23/29	19/27	32/37	25/31	20/28	27/33	21/25
POINTS SCORED	298	419	491	402	310	334	381	299	254	362	330	325	356	354	375	301	324	299	344	435	367	336	346	392
TURNOVER DIFF.	-3	-3	+11	+6	-1	-4	0	-14	-10	0	-4	+1	-4	-4	+14	0	+2	-6	-1	+13	+4	-4	0	+19

9 :	354	439	331	303	356	378	423	438	381	471	317	339	402	234	297	400	421	439	324	324	388	191	324
9 ;	331	391	335	298	323	324	317	357	329	358	324	356	323	276	268	329	294	318	275	297	300	215	300
3	90	113	95	98	68	70	101	119	108	122	111	107	89	81	80	121	89	99	79	75	79	62	81
5 2	204	247	213	182	231	227	192	211	191	210	187	214	210	166	165	181	180	189	167	197	192	134	193
1	37	31	27	18	24	27	24	27	30	26	26	35	24	29	23	27	25	30	29	25	29	19	26
78 5	,607	6,372	5,752	5,334	5,248	5,720	5,475	5,968	5,407	5,999	5,682	5,883	5,850	4,698	4,665	5,915	5,110	5,724	4,901	4,964	5,515	3,814	5,245
.6 3	29.8	398.3	359.5	333.4	328.0	357.5	342.2	373.0	337.9	374.9	355.1	367.7	365.6	293.6	291.6	369.7	319.4	357.8	306.3	310.3	344.7	238.4	327.8
07 1	,438	1,933	1,672	1,863	1,420	1,413	1,797	2,195	1,795	2,035	2,053	1,851	1,711	1,502	1,478	2,313	1,894	1,917	1,295	1,424	1,431	1,390	1,550
.9 8	34.6	120.8	104.5	116.4	88.8	88.3	112.3	137.2	112.2	127.2	128.3	115.7	106.9	93.9	92.4	144.6	118.4	119.8	80.9	89.0	89.4	86.9	96.9
0 3	368	427	415	429	398	356	462	515	446	483	461	474	402	403	369	506	449	421	342	372	405	387	383
4	3.9	4.5	4.0	4.3	3.6	4.0	3.9	4.3	4.0	4.2	4.5	3.9	4.3	3.7	4.0	4.6	4.2	4.6	3.8	3.8	3.5	3.6	4.0
	3 5 1 <b>78</b> 5 1.6 3 <b>07</b> 1	99 331 33 90 5 204 11 37 78 5,607 1.6 329.8 07 1,438 .9 84.6 00 368	9         331         391           3         90         113           5         204         247           1         37         31           78         5,607         6,372           1.6         329.8         398.3           07         1,438         1,933           .9         84.6         120.8           .0         368         427	9         331         391         335           3         90         113         95           5         204         247         213           1         37         31         27           78         5,607         6,372         5,752           1.6         329.8         398.3         359.5           07         1,438         1,933         1,672           .9         84.6         120.8         104.5           .0         368         427         415	9         331         391         335         298           3         90         113         95         98           5         204         247         213         182           1         37         31         27         18           78         5,607         6,372         5,752         5,334           16         329.8         398.3         359.5         333.4           07         1,438         1,933         1,672         1,683           9         84.6         120.8         104.5         116.4           10         368         427         415         429	9         331         391         335         298         323           3         90         113         95         98         68           5         204         247         213         182         231           1         37         31         27         18         24           78         5,607         6,372         5,752         5,334         5,248           1.6         329.8         398.3         359.5         333.4         328.0           07         1,438         1,933         1,672         1,863         1,420           .9         84.6         120.8         104.5         116.4         88.8           .0         368         427         415         429         398	9         331         391         335         298         323         324           3         90         113         95         98         68         70           5         204         247         213         182         231         227           1         37         31         27         18         24         27           78         5,607         6,372         5,752         5,334         5,248         5,720           07         1,438         1,933         1,672         1,863         1,420         1,413           .9         84.6         120.8         104.5         116.4         88.8         88.3           .0         368         427         415         429         398         356	9         331         391         335         298         323         324         317           3         90         113         95         98         68         70         101           5         204         247         213         182         231         227         192           1         37         31         27         18         24         27         24           78         5,607         6,372         5,752         5,334         5,248         5,720         5,475           16         329.8         398.3         359.5         333.4         328.0         357.5         342.2           07         1,438         1,933         1,672         1,863         1,420         1,413         1,793           9         84.6         120.8         104.5         116.4         88.8         88.3         112.3           10         368         427         415         429         398         356         462	9         331         391         335         298         323         324         317         357           3         90         113         95         98         68         70         101         119           5         204         247         213         182         231         227         192         211           1         37         31         27         18         24         27         24         27           78         5,607         6,372         5,752         5,334         5,248         5,720         5,455         5,968           16         329.8         398.3         359.5         333.4         328.0         357.5         342.2         373.0           07         1,438         1,933         1,672         1,863         1,420         1,413         1,772         2,195           9         84.6         120.8         104.5         116.4         88.8         88.3         112.3         137.2           10         368         427         415         429         398         356         462         515	9         331         391         335         298         323         324         317         357         329           3         90         113         95         98         68         70         101         119         108           5         204         247         213         182         231         227         192         211         191           1         37         31         27         18         24         27         24         27         30           78         5,607         6,372         5,752         5,343         5,248         5,720         5,475         5,665         5,407           1.6         329.8         398.3         359.5         333.4         328.0         357.5         342.2         373.0         337.9           9         84.6         120.8         104.5         116.4         88.8         88.3         112.3         137.2         112.2           9         368         427         415         429         398         356         462         515         446	9         331         391         335         298         323         324         317         357         329         358           3         90         113         95         98         68         70         101         119         108         122           5         204         247         213         182         231         227         192         211         191         210           1         37         31         27         18         24         27         24         27         30         26           1.6         329.8         389.3         359.5         5,345         5,248         5,720         5,475         5,665         5,407         5,999           1.6         329.8         398.3         359.5         333.4         328.0         357.5         342.2         373.0         337.9         374.9           07         1,438         1,933         1,672         1,863         1,420         1,413         1,797         2,195         1,795         2,035           9         84.6         120.8         104.5         116.4         88.8         88.3         112.3         137.2         112.2         127.2	9         331         391         335         298         323         324         317         357         329         358         324           3         90         113         95         98         68         70         101         119         108         122         111           5         204         247         213         182         231         227         192         211         191         210         187           1         37         31         27         18         24         27         24         27         30         26         26           1.6         398.6         359.5         5,334         5,248         5,720         5,455         5,668         5,407         5,999         5,682           1.6         329.8         398.3         359.5         333.4         328.0         357.5         342.2         373.0         337.9         374.9         355.1           107         1,438         1,933         1,672         1,863         1,420         1,413         1,797         2,195         1,795         2,035         2,053           1.9         84.6         120.8         104.5         116.4	9         331         391         335         298         323         324         317         357         329         358         324         356           3         90         113         95         98         68         70         101         119         108         122         111         107           5         204         247         213         182         231         227         192         211         191         210         187         214           1         37         31         27         18         24         27         24         27         30         26         26         35           1.6         398.8         359.5         333.4         328.0         357.5         342.2         373.0         37.9         374.9         355.1         367.7           07         1,438         1,933         1,672         1,863         1,420         1,413         1,797         2,195         1,795         2,035         2,053         1,851           1.9         84.6         120.8         104.5         116.4         88.8         88.3         112.3         137.2         112.2         127.2         128.3         11	9         331         391         335         298         323         324         317         357         329         358         324         356         323           3         90         113         95         98         68         70         101         119         108         122         111         107         89           5         204         247         213         182         231         227         192         211         191         210         187         214         210           1         37         31         27         18         24         27         24         27         30         26         26         35         24           1.6         398.3         359.5         333.4         328.0         357.5         342.2         37.0         37.9         374.9         356.1         367.7         365.6           07         1,438         1,933         1,672         1,863         1,420         1,413         1,797         2,195         1,795         2,035         2,053         1,851         1,711           .9         84.6         120.8         104.5         116.4         88.8         88.3	9         331         391         335         298         323         324         317         357         329         358         324         356         323         276           3         90         113         95         98         68         70         101         119         108         122         111         107         89         81           5         204         247         213         182         231         227         192         211         191         210         187         214         210         166           1         37         31         27         18         24         27         24         27         30         26         26         35         24         29           1.6         398.3         359.5         353.4         328.0         357.5         5,455         5,668         5,407         5,999         5,682         5,883         5,850         4,698           1.6         329.8         398.3         359.5         333.4         328.0         357.5         342.2         373.0         37.9         374.9         355.1         367.7         365.6         293.6           1.9	9         331         391         335         298         323         324         317         357         329         358         324         356         323         276         268           3         90         113         95         98         68         70         101         119         108         122         111         107         89         81         80           5         204         247         213         182         231         227         192         211         191         210         187         214         210         166         165           1         37         31         27         18         24         27         24         27         30         26         26         35         24         29         23           1.6         398.3         359.5         353.4         328.0         357.5         342.2         373.0         337.9         374.9         355.1         367.7         365.6         293.6         291.6           1.7         1,438         1,933         1,672         1,863         1,420         1,413         1,797         2,195         1,795         2,035         2,053 <t< td=""><td>9         331         391         335         298         323         324         317         357         329         358         324         356         323         276         268         329           3         90         113         95         98         68         70         101         119         108         122         111         107         89         81         80         121           5         204         247         213         182         231         227         192         211         191         210         187         214         210         166         165         181           1         37         31         27         18         24         27         24         27         30         26         26         35         24         29         23         27           1.6         398.3         359.5         5,752         5,248         5,720         5,475         5,968         5,407         5,999         5,682         5,883         5,850         4,695         291.6         369.7           1.6         329.8         398.3         359.5         333.4         328.0         357.5         342.2<!--</td--><td>9 331 391 335 298 323 324 317 357 329 358 324 356 323 276 268 329 294 318 390 113 95 98 68 70 101 119 108 122 111 107 89 81 80 121 89 5 204 247 213 182 231 227 192 211 191 210 187 214 210 166 165 181 180 187 37 31 27 18 24 27 24 27 30 26 26 35 24 29 23 27 25 18 5,607 6,372 5,752 5,334 5,248 5,720 5,475 5,968 5,407 5,999 5,682 5,883 5,850 4,698 4,665 5,915 5,110 18 24 27 30 37.0 37.0 37.0 37.0 37.0 37.0 37.0</td><td>9 331 391 335 298 323 324 317 357 329 358 324 356 323 276 268 329 294 318 39 90 113 95 98 68 70 101 119 108 122 111 107 89 81 80 121 89 99 55 204 247 213 182 231 227 192 211 191 210 187 214 210 166 165 181 180 189 180 180 180 180 180 180 180 180 180 180</td><td>9 331 391 335 298 323 324 317 357 329 358 324 356 323 276 268 329 294 318 275 38 390 113 95 98 68 70 101 119 108 122 111 107 89 81 80 121 89 99 79 55 204 247 213 182 231 227 192 211 191 210 187 214 210 166 165 181 180 189 167 187 31 27 18 24 27 24 27 30 26 26 35 24 29 23 27 25 30 29 18 56 398 3 350 35 35 35 35 35 35 35 35 35 35 35 35 35</td><td>9 331 391 335 298 323 324 317 357 329 358 324 356 323 276 268 329 294 318 275 297 3 90 113 95 98 68 70 101 119 108 122 111 107 89 81 80 121 89 99 79 75 5 204 247 213 182 231 227 192 211 191 210 187 214 210 166 165 181 180 189 167 197 1 37 31 27 18 24 27 24 27 30 26 26 35 24 29 23 27 25 30 29 25 25 30 29 25 30 30 30 30 30 30 30 30 30 30 30 30 30</td><td>9 331 391 335 298 323 324 317 357 329 358 324 356 323 276 268 329 294 318 275 297 300 30 30 90 113 95 98 68 70 101 119 108 122 111 107 89 81 80 121 89 99 79 75 79 5 204 247 213 182 231 227 192 211 191 210 187 214 210 166 165 181 180 189 167 197 192 1 37 31 27 18 24 27 24 27 30 26 26 26 35 24 29 23 27 25 30 29 25 29 20 20 20 20 20 20 20 20 20 20 20 20 20</td><td>9 331 391 335 298 323 324 317 357 329 358 324 356 323 276 268 329 294 318 275 297 300 215 3</td></td></t<>	9         331         391         335         298         323         324         317         357         329         358         324         356         323         276         268         329           3         90         113         95         98         68         70         101         119         108         122         111         107         89         81         80         121           5         204         247         213         182         231         227         192         211         191         210         187         214         210         166         165         181           1         37         31         27         18         24         27         24         27         30         26         26         35         24         29         23         27           1.6         398.3         359.5         5,752         5,248         5,720         5,475         5,968         5,407         5,999         5,682         5,883         5,850         4,695         291.6         369.7           1.6         329.8         398.3         359.5         333.4         328.0         357.5         342.2 </td <td>9 331 391 335 298 323 324 317 357 329 358 324 356 323 276 268 329 294 318 390 113 95 98 68 70 101 119 108 122 111 107 89 81 80 121 89 5 204 247 213 182 231 227 192 211 191 210 187 214 210 166 165 181 180 187 37 31 27 18 24 27 24 27 30 26 26 35 24 29 23 27 25 18 5,607 6,372 5,752 5,334 5,248 5,720 5,475 5,968 5,407 5,999 5,682 5,883 5,850 4,698 4,665 5,915 5,110 18 24 27 30 37.0 37.0 37.0 37.0 37.0 37.0 37.0</td> <td>9 331 391 335 298 323 324 317 357 329 358 324 356 323 276 268 329 294 318 39 90 113 95 98 68 70 101 119 108 122 111 107 89 81 80 121 89 99 55 204 247 213 182 231 227 192 211 191 210 187 214 210 166 165 181 180 189 180 180 180 180 180 180 180 180 180 180</td> <td>9 331 391 335 298 323 324 317 357 329 358 324 356 323 276 268 329 294 318 275 38 390 113 95 98 68 70 101 119 108 122 111 107 89 81 80 121 89 99 79 55 204 247 213 182 231 227 192 211 191 210 187 214 210 166 165 181 180 189 167 187 31 27 18 24 27 24 27 30 26 26 35 24 29 23 27 25 30 29 18 56 398 3 350 35 35 35 35 35 35 35 35 35 35 35 35 35</td> <td>9 331 391 335 298 323 324 317 357 329 358 324 356 323 276 268 329 294 318 275 297 3 90 113 95 98 68 70 101 119 108 122 111 107 89 81 80 121 89 99 79 75 5 204 247 213 182 231 227 192 211 191 210 187 214 210 166 165 181 180 189 167 197 1 37 31 27 18 24 27 24 27 30 26 26 35 24 29 23 27 25 30 29 25 25 30 29 25 30 30 30 30 30 30 30 30 30 30 30 30 30</td> <td>9 331 391 335 298 323 324 317 357 329 358 324 356 323 276 268 329 294 318 275 297 300 30 30 90 113 95 98 68 70 101 119 108 122 111 107 89 81 80 121 89 99 79 75 79 5 204 247 213 182 231 227 192 211 191 210 187 214 210 166 165 181 180 189 167 197 192 1 37 31 27 18 24 27 24 27 30 26 26 26 35 24 29 23 27 25 30 29 25 29 20 20 20 20 20 20 20 20 20 20 20 20 20</td> <td>9 331 391 335 298 323 324 317 357 329 358 324 356 323 276 268 329 294 318 275 297 300 215 3</td>	9 331 391 335 298 323 324 317 357 329 358 324 356 323 276 268 329 294 318 390 113 95 98 68 70 101 119 108 122 111 107 89 81 80 121 89 5 204 247 213 182 231 227 192 211 191 210 187 214 210 166 165 181 180 187 37 31 27 18 24 27 24 27 30 26 26 35 24 29 23 27 25 18 5,607 6,372 5,752 5,334 5,248 5,720 5,475 5,968 5,407 5,999 5,682 5,883 5,850 4,698 4,665 5,915 5,110 18 24 27 30 37.0 37.0 37.0 37.0 37.0 37.0 37.0	9 331 391 335 298 323 324 317 357 329 358 324 356 323 276 268 329 294 318 39 90 113 95 98 68 70 101 119 108 122 111 107 89 81 80 121 89 99 55 204 247 213 182 231 227 192 211 191 210 187 214 210 166 165 181 180 189 180 180 180 180 180 180 180 180 180 180	9 331 391 335 298 323 324 317 357 329 358 324 356 323 276 268 329 294 318 275 38 390 113 95 98 68 70 101 119 108 122 111 107 89 81 80 121 89 99 79 55 204 247 213 182 231 227 192 211 191 210 187 214 210 166 165 181 180 189 167 187 31 27 18 24 27 24 27 30 26 26 35 24 29 23 27 25 30 29 18 56 398 3 350 35 35 35 35 35 35 35 35 35 35 35 35 35	9 331 391 335 298 323 324 317 357 329 358 324 356 323 276 268 329 294 318 275 297 3 90 113 95 98 68 70 101 119 108 122 111 107 89 81 80 121 89 99 79 75 5 204 247 213 182 231 227 192 211 191 210 187 214 210 166 165 181 180 189 167 197 1 37 31 27 18 24 27 24 27 30 26 26 35 24 29 23 27 25 30 29 25 25 30 29 25 30 30 30 30 30 30 30 30 30 30 30 30 30	9 331 391 335 298 323 324 317 357 329 358 324 356 323 276 268 329 294 318 275 297 300 30 30 90 113 95 98 68 70 101 119 108 122 111 107 89 81 80 121 89 99 79 75 79 5 204 247 213 182 231 227 192 211 191 210 187 214 210 166 165 181 180 189 167 197 192 1 37 31 27 18 24 27 24 27 30 26 26 26 35 24 29 23 27 25 30 29 25 29 20 20 20 20 20 20 20 20 20 20 20 20 20	9 331 391 335 298 323 324 317 357 329 358 324 356 323 276 268 329 294 318 275 297 300 215 3

1999-2022 TITANS - DEFENSE

2022 2021 2020 2019 2018 2017 2016 2015 2014 2013 2012 2011 2010 2009 2008 2007 2006 2005 2004 2003 2002 2001 2000

Avg per Game	76.9	84.6	120.8	104.5	116.4	88.8	88.3	112.3	137.2	112.2	127.2	128.3	115.7	106.9	93.9	92.4	144.6	118.4	119.8	80.9	89.0	89.4	86.9	96.9
Rushes	390	368	427	415	429	398	356	462	515	446	483	461	474	402	403	369	506	449	421	342	372	405	387	383
Yards per Rush	3.4	3.9	4.5	4.0	4.3	3.6	4.0	3.9	4.3	4.0	4.2	4.5	3.9	4.3	3.7	4.0	4.6	4.2	4.6	3.8	3.8	3.5	3.6	4.0
OPP PASSING(net)	4,671	4,169	4,439	4,080	3,471	3,828	4,307	3,678	3,773	3,612	3,964	3,629	4,032	4,139	3,196	3,187	3,602	3,216	3,807	3,606	3,540	4,084	2,424	3,695
Avg per Game	274.8	245.2	277.4	255.0	216.9	239.3	269.2	229.9	235.8	225.8	247.8	226.8	252.0	258.7	199.8	199.2	225.1	201.0	237.9	225.4	221.3	255.3	151.5	230.9
Passes Att.	671	628	630	598	533	605	635	502	545	545	564	591	625	604	575	569	530	470	524	546	562	559	466	557
Completed	439	395	423	386	337	369	388	319	347	344	374	369	410	404	342	349	335	296	333	332	339	328	242	312
Pct Completed	65.4	62.9	67.1	64.5	63.2	61.0	61.1	63.5	63.7	63.1	66.3	62.4	65.6	66.9	59.5	61.3	63.2	63.0	63.5	60.8	60.3	58.7	51.9	56.0
Sacked	39	43	19	43	39	43	40	39	39	36	39	28	40	32	44	40	26	41	32	38	40	32	55	54
Yards Lost	264	316	154	276	248	272	278	271	222	227	241	180	272	224	262	241	148	246	220	223	213	175	337	305
INTERCEPTED BY	14	16	15	14	11	12	12	11	12	13	19	11	17	20	20	22	17	9	18	21	18	13	17	16
Yards Returned	149	128	189	158	120	154	68	164	122	113	358	179	198	433	351	358	282	129	285	312	198	78	285	257
Returned for TD	1	2	0	1	2	0	0	1	1	1	4	1	1	4	3	2	2	2	1	3	3	0	4	1
OPP PUNT RETURNS	5 59	22	20	30	33	41	36	47	43	35	39	36	35	29	32	31	33	32	31	30	28	36	28	45
Avg return	10.8	10.1	8.6	9.0	9.0	7.0	9.6	12.9	8.1	6.0	10.4	6.1	6.1	7.2	9.1	8.8	8.4	4.5	6.3	9.2	13.9	7.3	5.7	7.4
OPP KICKOFF RET	32	40	37	37	25	32	21	22	31	45	33	30	56	71	61	58	58	57	69	81	74	57	76	76
Avg return	20.3	20.3	22.2	23.7	27.8	23.4	22.0	27.2	27.6	24.4	26.1	22.7	24.8	24.1	25.0	24.2	21.8	22.6	20.1	18.8	20.0	24.9	20.9	21.0
OPP TOUCHDOWNS	41	38	55	39	32	36	43	51	48	40	55	34	32	48	25	35	46	51	52	35	40	46	20	39
Rushing	9	14	18	14	9	5	10	11	17	21	16	10	7	16	12	11	20	12	18	10	7	17	7	8
Passing	29	24	36	25	21	27	25	34	28	15	31	21	23	31	12	21	24	33	29	20	27	27	10	26

Score By Periods

# 🗑 TennesseeTitans.com/Media

## 2022 TENNESSEE TITANS REGULAR SEASON STATISTICS

Won 7, Lost	10				
Date	W-L	Score	ОТ	Opponent	Attendance
09/11	L	20-21		N.Y. Giants	67,805
09/19	L	7-41		at Buffalo	70,683
09/25	W	24-22		Las Vegas	68,649
10/02	W	24-17		at Indianapolis	65,781
10/09	W	21-17		at Washington	51,836
10/23	W	19-10		Indianapolis	69,459
10/30	W	17-10		at Houston	68,467
11/06	L	17-20	OT	at Kansas City	73,475
11/13	W	17-10		Denver	69,240
11/17	W	27-17		at Green Bay	77,506
11/27	L	16-20		Cincinnati	69,441
12/04	L	10-35		at Philadelphia	69,879
12/11	L	22-36		Jacksonville	68,409
12/18	L	14-17		at L.A. Chargers	70,240
12/24	L	14-19		Houston	66,634
12/29	L	13-27		Dallas	69,292
01/07	L	16-20		at Jacksonville	70,050

Statistic	Tenn.	Opp.
Total First Downs	277	339
Rushing	104	93
Passing	153	215
Penalty	20	31
3rd Down: Made/Att	80/219	77/225
3rd Down Pct.	36.5	34.2
4th Down: Made/Att	9/17	19/26
4th Down Pct.	52.9	73.1
Possession Avg.	29:16	30:44
Total Net Yards	5045	5978
Avg. Per Game	296.8	351.6
Total Plays	992	1100
Avg. Per Play	5.1	5.4
Net Yards Rushing	2131	1307
Avg. Per Game	125.4	76.9
Total Rushes	487	390
Net Yards Passing	2914	4671
Avg. Per Game	171.4	274.8
Sacked/Yards Lost	49/313	39/264
Gross Yards	3227	4935
Att./Completions	456/285	671/439
Completion Pct.	62.5	65.4
Had Intercepted	11	14
Punts/Average	90/53.1	84/45.1
Net Punting Avg.	90/44.0	84/40.5
Penalties/Yards	111/956	115/836
Fumbles/Ball Lost	23/12	19/6
Touchdowns	34	41
Rushing	16	9
Passing	16	29
Returns	2	3

Team Opponents		83 57	121 103	57 105	37 91	0 3		198 159
Scoring	TD	Rush	Rec	Ret	K-PAT	FG	s	PTS
Bullock	0	0	0	0	28/28	17/20	0	79
Henry	13	13	0	0			0	78
Hilliard	4	0	4	0			0	24
Okonkwo	3	0	3	0			0	20
Westbrook-Ikhine	3	0	3	0			0	18

Henry	13	13	0	0			0	78
Hilliard	4	0	4	0			0	24
Okonkwo	3	0	3	0			0	20
Westbrook-Ikhine	3	0	3	0			0	18
Burks	2	0	1	1b			0	12
Hooper	2	0	2	0			0	12
Tannehill	2	2	0	0			0	12
Woods	2	0	2	0			0	12
Shudak	0	0	0	0	1/1	3/4	0	10
Adams	1	0	0	1a			0	6
Swaim	1	0	1	0			0	6
Willis	1	1	0	0			0	6
Lambo	0	0	0	0	3/4	0/0	0	3
Team	34	16	16	2	32/33	20/24	0	298
Opponents	41	9	29	3	32/34	25/27	0	359

a - 76-yd interception return vs. Ind (10/23); b - fumble recovery in end zone vs. Cin (11/27)

2-Pt Conv: Okonkwo, TM 1-1, OPP 3-7

Sacks: Autry 8, Simmons 7.5, Walker 7, Weaver 5.5, Dupree 4, Edwards 3, Tart 1.5, Cole 1, N. Jones 1, Okuayinonu 0.5, TM 39, OPP 49

FUM/Lost: Henry 6/3, Dobbs 4/2, Tannehill 3/2, Willis 3/2, Philips 2/2, Board 1/0, Hooker 1/0, Kinsey 1/0, Thompson 1/0, Woods 1/1

GULAR SEAS		ДАЦ		,0			
Rushing	No.	Yds	Avq	Long	TD		
Henry	349	1538	4.4	56	13		
Hilliard	22	145	6.6	30	0		
Willis	27	123	4.6	17	1		
Tannehill	34	98	2.9	17	2		
Haskins	25	93	3.7	12	0		
Burks	4	47	11.8	20	0		
Dobbs	8	44	5.5	11	0		
Ward	5	25	5.0	12	0		
Chestnut	9	12	1.3	5	0		
McMath	1	4	4.0	4	0		
Okonkwo	3	2	0.7	6	0		
Team	487	2131	4.4	56	16		
Opponents	390	1307	3.4	68	9		
Receiving	No.	Yds	Avg	Long	TD		
Woods	53	527	9.9	41	2		
Hooper	41	444	10.8	24	2		
Burks	33	444	13.5	51	1		
Henry	33	398	12.1	69	0		
Okonkwo	32	450	14.1	48	3		
Westbrook-Ikhine	25	397	15.9	63t	3		
Hilliard	21	177	8.4	31	4		
Swaim	12	58	4.8	13	1		
Haskins	11	57	5.2	10	0		
Philips	8	78	9.8	21	0		
Conley	4	46	11.5	27	0		
Hollister	3	54	18.0	27	0		
Chestnut	3	41	13.7	33	0		
McMath	2	40	20.0	39	0		
Ward	2	7	3.5	4	0		
Board	1	6	6.0	6	0		
Kinsey	1	3	3.0	3	0		
Team	285 439	3227	11.3	69 75t	16 29		
Opponents	439	4935	11.2	751	29		
Interceptions	No.	Yds	Avg	Long	TD		
Byard	4	57	14.3	28	0		
Long	2	4	2.0	4	0		
Adams	1	76	76.0	76t	1		
Gibbens	1	7	7.0	7	0		
McCreary	1	4	4.0	4	0		
Mitchell	1	1	1.0	1	0		
Fulton	1	0	0.0	0	0		
Hooker	1	0	0.0	0	0		
Kalu	1	0	0.0	0	0		
Tart	1	0	0.0	0	0		
Team	14	149	10.6	76t	1		
Opponents	11	179	16.3	43t	1		
Punting	No.	Yds	Avg	Net	тв	In	Lg
Stonehouse	90	4779	53.1	44.0	9	30	74
Team	90	4779	53.1	44.0	9	30	74
Opponents	84	3789	45.1	40.5	4	32	69
Punt Returns	Ret	FC	Yds	Avg	Long	TD	
Board	14	5	147	10.5	19	0	
Woods	11	14	90	8.2	21	0	
Philips	5	2	62	12.4	46	0	
Hilliard	2	0	4	2.0	4	0	
Kinsey	2	3	0	0.0	0	0	
Hooker	1	0	0	0.0	0	0	
Thompson	1	0	0	0.0	0	0	
Team Opponents	36 59	24 11	303 636	8.4 10.8	46 27	0	
Opponents	55		000	10.0		Ü	
Kickoff Returns	No.	Yds	Avg	Long	TD		
Haskins	19	414	21.8	37	0		
Chestnut	10	215	21.5	33	0		
Board	4	82	20.5	22	0		
Cannon	2	33	16.5	19	0		
Hilliard	1	23	23.0	23	0		
Ward	1	25	25.0	25	0		
Team	37	792	21.4	37	0		
Opponents	32	648	20.3	54	0		
Field Goals	1_10	20.20	30 30	40.40	50+		
Field Goals	1-19	20-29	30-39	40-49	JU+		

Field Goals	1-19	20-29	30-39	40-49	50+
Bullock	0/0	5/5	5/5	6/8	1/2
Shudak	0/0	1/1	2/3	0/0	0/0
Team	0/0	6/6	7/8	6/8	1/2
Onnonents	0/0	7/7	10/10	6/7	2/3

 Opponents
 0/0
 7/7
 10/10
 6/7
 2/3

 Bullock: (46G,23G,47N) () (48G) (44G) () (27G,28G,38G,48G) (48N,29G) (44G) (35G) () (51N) () (37G,29G) (51G,39G,41G)
 (48N,29G) (44G) (35G) () (51G,39G,41G)

Passing	Att	Cmp	Yds	Cmp%	Yds/Att	TD	TD%	Int	Int%	Long	Sack/Lost	Rating
Tannehill	325	212	2536	65.2	7.80	13	4.0	6	1.8	69	33/238	94.6
Dobbs	68	40	411	58.8	6.04	2	2.9	2	2.9	39	6/26	73.8
Willis	61	31	276	50.8	4.52	0	0.0	3	4.9	48	10/49	42.8
Henry	2	2	4	100.0	2.00	1	50.0	0	0.0	3t	0/0	118.8
Team	456	285	3227	62.5	7.08	16	3.5	11	2.4	69	49/313	85.3
Opponents	671	439	4935	65.4	7.35	29	4.3	14	2.1	75t	39/264	93.0

Total

#### 2022 TENNESSEE TITANS REGULAR SEASON DEFENSIVE STATISTICS **TACKLES** INTERCEPTIONS **FUMBLES SACKS PLAYER** Tot Solo Sk Yds QBP **TFL** No Yds TD FR Yds Asst Byard, Kevin 0.0 0.0 Long Jr., David 0.0 0.0 0.0 McCreary, Roger 0.0 Rice, Monty 0.0 0.0 Adams, Andrew 0.0 0.0 76t 65.0 Simmons, Jeffery 7.5 Cole, Dylan 1.0 9.0 Fulton, Kristian 0.0 0.0 Hooker, Amani 0.0 0.0 Mitchell, Terrance 0.0 0.0 0.0 Kalu, Joshua 0.0 Tart, Teair 1.5 13.0 7.0 47.0 n n n Walker, DeMarcus Weaver, Rashad 5.5 27.0 Autry, Denico 8.0 56.0 Gibbens, Jack 0.0 0.0 n Avery, Tre 0.0 0.0 0.0 n Cunningham, Zach 0.0 n Strong, Kevin 0.0 0.0 Dupree, Bud 4.0 24.0 Edwards Jr., Mario 3.0 18.0 Schobert, Joe 0.0 0.0 n Jones, Naquan 1.0 1.0 Mabin, Greg 0.0 0.0 Okuayinonu, Sam 0.5 4.0 Farley, Caleb 0.0 0.0 Johnson Jr., Lonnie 0.0 0.0 0.0 Reid, John 0.0 n Amadi, Ugo 0.0 0.0 Molden, Elijah 0.0 0.0 Basham, Tarell 0.0 0.0 Adeniyi, Ola 0.0 0.0 Jones, Joe 0.0 0.0 Murchison, Larrell 0.0 0.0 Tuszka, Derrek 0.0 0.0 n n n n n n n Jackson, Chris 0.0 0.0 Ray, Wyatt 0.0 0.0 Hand, Da'Shawn n 0.0 0.0

76t

Legend:

264.0

A &	O OBECIAL	TEAMS STATISTICS
	C CDLI II AI	ILAME CIAIICIII.C

39.0

1,032

		TACKLE	S	FUM	BLES	В	LOCKS	
PLAYER	Tot	Solo	Asst	FF	FR	PAT	FG	PUNT
Jones, Joe	16	11	5	0	0	0	0	0
Cole, Dylan	14	8	6	0	0	0	0	0
Haskins, Hassan	13	9	4	0	0	0	0	0
Rader, Kevin	9	7	2	0	0	0	0	0
Okonkwo, Chig	7	5	2	0	0	0	0	0
Hilliard, Dontrell	7	4	3	0	0	0	0	0
Smith, Andre	6	4	2	0	0	0	0	0
Avery, Tre	6	3	3	0	1	0	0	0
Kalu, Joshua	4	4	0	0	0	0	0	0
Thompson, Josh	4	2	2	0	0	0	0	0
Hollister, Cody	4	1	3	0	0	0	0	0
Harris, Davontae	3	3	0	0	0	0	0	0
Rice, Monty	3	3	0	0	0	0	0	0
Adams, Andrew	2	2	0	0	0	0	0	0
Stonehouse, Ryan	2	2	0	0	0	0	0	0
Ward, Jonathan	2	2	0	0	0	0	0	0
Byard, Kevin	2	1	1	0	0	0	0	0
Johnson Jr., Lonnie	2	1	1	0	0	0	0	0
Cannon, Trenton	2	0	2	0	0	0	0	0
Cox, Morgan	1	1	0	0	0	0	0	0
Cunningham, Zach	1	1	0	0	0	0	0	0
Lambo, Josh	1	1	0	0	0	0	0	0
Gibbens, Jack	1	0	1	0	0	0	0	0
McMath, Racey	1	0	1	0	0	0	0	0
Autry, Denico	0	0	0	0	0	1	0	0
Board, C.J.	0	0	0	0	1	0	0	0
Kinsey, Mason	0	0	0	0	1	0	0	0
TEAM TOTALS:	113	75	38	0	3	1	0	0

### **MISCELLANEOUS STATISTICS**

		TACKLE	FUMBLES		
PLAYER	Tot	Solo	Asst	FF	FR
Tannehill, Ryan	2	2	0	0	0
Brewer, Aaron	1	1	0	0	0
Daley, Dennis	1	1	0	0	0
Hooper, Austin	1	1	0	0	0
Levin, Corey	1	1	0	0	0
McMath, Racey	1	1	0	0	0
Petit-Frere, Nicholas	1	1	0	0	0
Westbrook-Ikhine, Nick	1	1	0	0	1
Willis, Malik	1	1	0	0	1
Burks, Treylon	0	0	0	0	1
Dobbs, Joshua	0	0	0	0	2
Henry, Derrick	0	0	0	0	1
Jones, Ben	0	0	0	0	1
TEAM TOTALS:	10	10	0	0	7

Tot . . . . . Total Tackles Solo.... Unassisted Tackles Asst.... Assisted Tackles Quarterback Sacks Yards Lost on Sack Quarterback Pressure Tackle for Loss Int ..... Interceptions

Yds . . . . Interception Return Yards

Interceptions Return Touchdowns PD . . . . Passes Defensed

Forced Fumble FR . . . . . Fumble Recoveries Yds . . . . Yards on Fumble Returns

Boyle

Boyle

TEAM

Peterman

Claypool

OPPONENTS

25

1

377

481

139

33 25.0

33 25.0

56.0

1 100.0

223 2598 59.2 6.89 323 3840 67.2 7.98

5.56

4.13

1.00

## **2022 CHICAGO BEARS REGULAR SEASON STATISTICS**

Preseason Game 1: Titans at Bears

WON 3, LOST 14		* RUSHING	No. Yds Avg Long TD
09/11 W 19-10	San Francisco	62,159 Fields	160 1143 7.1 67t 8
09/18 L 10-27	at Green Bay	78,350 Montgomery	201 801 4.0 28 5
09/25 W 23-20	Houston	60,592 Herbert	129 731 5.7 63 4
10/02 L 12-20 10/09 L 22-29	at N.Y. Giants	74,044 V. Jones	9 103 11.4 42t 1 14 64 4.6 21 0
10/09 L 22-29 10/13 L 7-12	at Minnesota Washington	66,929 Evans 61,873 Claypool LG	9 59 6.6 15 0
10/24 W 33-14	at New England	65,878 Claypool TM	1 4 4.0 4 0
10/30 L 29-49	at Dallas	93,767 Ebner	24 54 2.3 11 0
11/06 L 32-35	Miami	62,377 St. Brown	6 54 9.0 41 0
11/13 L 30-31	Detroit	61,817 Pettis	2 37 18.5 29 0
11/20 L 24-27	at Atlanta	69,757 Kmet	2 9 4.5 8 0
11/27 L 10-31	at N.Y. Jets	77,963 Siemian	4 8 2.0 6 0
12/04 L 19-28	Green Bay	61,233 Peterman	2 7 3.5 6 0
12/18 L 20-25 12/24 L 13-35	Philadelphia Buffalo	48,423 Mooney 59,929 Smith-Marsette TM	1 2 2.0 2 0 1 -1 -1.0 -1 0
01/01 L 10-41	at Detroit	66,169 Boyle LG	2 -2 -1.0 -1 0
01/08 L 13-29	Minnesota	60,007 Boyle TM	2 -2 -1.0 -1 0
	Chi.	Opp. TEAM	558 3014 5.4 67t 18
TOTAL FIRST DOWN	NS 278	361 OPPONENTS	542 2674 4.9 58 31
Rushing	148	151 * RECEIVING	No. Yds Avg Long TD
Passing	109	184 Kmet	50 544 10.9 50t 7
Penalty	21	26 Claypool LG	46 451 9.8 31 1
3rd Down: Made		100/204 Claypool TM	14 140 10.0 31 0
3rd Down Pct.	40.9	49.0 Mooney	40 493 12.3 56 2
4th Down: Made		6/15 Montgomery	34 316 9.3 32 1
4th Down Pct. POSSESSION AVG.	32.0 29:31	40.0 St. Brown 30:29 Pettis	21 323 15.4 56 1 19 245 12.9 51t 3
TOTAL NET YARDS	5233	6390 Pringle	10 135 13.5 35t 2
Avg. Per Game	307.8	375.9 Herbert	9 57 6.3 25t 1
Total Plays	993	1043 Harry	7 116 16.6 49 1
Avg. Per Play	5.3	6.1 V. Jones	7 107 15.3 44 1
NET YARDS RUSHII	NG 3014	2674 Griffin	4 26 6.5 18 0
Avg. Per Game	177.3	157.3 Wesco	2 26 13.0 23 0
Total Rushes	558	542 Webster	2 14 7.0 8 0
NET YARDS PASSI	NG 2219	3716 Ebner	2 8 4.0 6 0
Avg. Per Game	130.5	218.6 Evans	1 33 33.0 33 0
Sacked/Yards		20/124 Smith-Marsette TM	1 15 15.0 15 0
Gross Yards	2598	3840 TEAM	223 2598 11.7 56 19
Att./Completio		481/323 OPPONENTS	323 3840 11.9 68 22
Completion Pc		67.2 * INTERCEPTIONS 14 E. Jackson	No. Yds Avg Long TD 4 44 11.0 26 0
Had Interceptor	ed 15 67/45.3	14 E. Jackson 51/48.7 Gordon	4 44 11.0 26 0 3 78 26.0 42 0
NET PUNTING AVG		51/48.7 GOIDGH TM	2 22 11.0 18 0
PENALTIES/YARDS	80/754	84/647 Houston-Carson	1 18 18.0 18 0
FUMBLES/BALL LO		25/9 Vildor	1 18 18.0 18 0
TOUCHDOWNS	37	57 Stroman	1 10 10.0 10 0
Rushing	18	31 Brisker	1 6 6.0 6 0
Passing	19	22 Morrow	1 5 5.0 5 0
Returns	0	4 Lewis LG	1 0 0.0 0 0
* SCORE BY PERIO	DDS Q1 Q2 Q3	Q4 OT PTS TEAM	14 201 14.4 42 0
TEAM	79 99 87		15 93 6.2 28 1
OPPONENTS	81 175 104		No. Yds Avg Net TB In Lg B
	TD-Ru-Pa-Rt K-PAT		66 3038 46.0 40.3 3 20 63 1
Santos			67 3038 45.3 40.3 3 20 63 1
Fields Kmet	8 8 0 0 7 0 7 0	0 48 OPPONENTS 0 42 * PUNT RETURNS	51 2485 48.7 42.9 5 15 83 0 Ret FC Yds Avg Long TD
Montgomery	6 5 1 0	0 36 Pettis	18 8 163 9.1 27 0
Herbert	5 4 1 0	0 30 V. Jones	5 1 35 7.0 19 0
Pettis	3 0 3 0	0 18 Ebner	0 1 0 0
Badgley TM	0 0 0 0 0/0	4/ 4 0 12 TEAM	23 10 198 8.6 27 0
V. Jones	2 1 1 0	0 12 OPPONENTS	31 20 281 9.1 31 0
Mooney	2 0 2 0	0 12 * KICKOFF RETURNS	No. Yds Avg Long TD
Pringle	2 0 2 0	0 12 V. Jones	22 607 27.6 63 0
Claypool LG	1 0 1 0	0 6 Ebner	10 226 22.6 30 0
Harry	1 0 1 0	0 6 Herbert	5 146 29.2 50 0
St. Brown	1 0 1 0 0 0	0 6 Smith-Marsette TM 0 2 TEAM	1 17 17.0 17 0 38 996 26.2 63 0
Wesco TEAM		0 2 TEAM 25/27 0 326 OPPONENTS	38 996 26.2 63 0 32 823 25.7 103t 1
			1-19 20-29 30-39 40-49 50+
	o, TM 1-5, OPP 4-		0/0 4/4 7/7 6/7 4/5
	4, Gipson 3, Ju.		0/ 0 2/ 2 1/ 1 1/ 1 0/ 0
	anborn 2, Robinso		0/0 6/6 8/8 7/8 4/5
	ammad 1, Quinn TM		0/0 8/9 4/7 6/7 3/6
J. Thomas 1, Was	tts 1, TM 20, OPP	58 Santos: ()(44G)(47G	,50G,30G)()(50G,43G,51G)()
	s 16/2, V. Jones		6G)(32G)(33G)(41G,56N)(22G)
Ebner 2/1, Monte	gomery 2/2, Musti	pher 2/0, (40G,28G,40B)()(37G	,35G)(23G)()
	l, Claypool(TM) 1		,30G)(29G,22G,40G,35G)(50G,
		Pettis 1/0, 43G,51G)()(42G,23G,	
	TM) 1/1, St. Brow		0B)()(37G,35G)(23G)()
Webster 1/0			(39G,23G)(44G,43G,37N)(53N,
		51B)(38C 28C 48N)()	
			()(29N)(25G)(40G,53G)(57G,
			()(29N)(25G)(40G,53G)(57G, 8N)(38N)(23G,41G)(28G,50G,41G)
* PASSING	Att Cm	53N)(24G,32G)(32G,3	8N)(38N)(23G,41G)(28G,50G,41G)
* PASSING Fields		53N)(24G,32G)(32G,3 p Yds Cmp% Yds/Att TD TD% In	8N)(38N)(23G,41G)(28G,50G,41G) t Int% Long Sack/Lost Rating
		53N)(24G,32G)(32G,3 p Yds Cmp% Yds/Att TD TD% In	8N)(38N)(23G,41G)(28G,50G,41G)  t Int% Long Sack/Lost Rating 3.5 56 55/359 85.2

1

0

4.0

25.0

0.0 1t

4.0 56

2.9 68 1/

0/

58/ 379

20/ 124

0

68.6

4.7

4.7

118.8

80.3

94.4

4.0

0.0

5.0 15 4.6 14

1 100.0

19

22



**GAME PREVIEW** 

**TEAM NOTES** 

PLAYER NOTES

## REGULAR SEASON: THE LAST TIME THE TENNESSEE TITANS ...

### **GAMES WON**

# WON BY SCORING IN THE LAST TWO MINUTES OF REGULATION

**By Titans**—Randy Bullock 44-yard FG (0:04 remaining) vs. San Francisco, 12/23/21 (W)

**By Opponents**—Cameron Dicker 43-yard field goal (0:04 remaining), at Los Angeles Chargers, 12/18/22 (L)

### **WON OVERTIME GAME**

By Titans—Tennessee 34, at Indianapolis 31, 10/31/21 (W)

By Opponents—at Kansas City 20, Tennessee 17, 11/6/22 (L)

#### **WON BY 20 OR MORE POINTS**

**By Titans**—at Tennessee 34, Miami 3, 1/2/22 (W)

**By Opponents**—Tennessee 10, at Philadelphia 35, 12/4/22 (L)

#### **WON BY SHUTOUT**

By Titans—at Tennessee 20, Jacksonville 0, 12/12/21 (W)

By Opponents—at Denver 16, Tennessee 0, 10/13/19 (L)

### **TEAM SCORING**

#### **SCORED 50 POINTS**

By Titans—Never in Titans era (since 1999)

By Oilers—Houston 58, vs. Cleveland 14, 12/9/90 (W)

By Opponents—at Houston 57, Tennessee 14, 10/1/17 (L)

### **SCORED 40 POINTS**

**By Titans**—at Houston 38, Tennessee 41, 1/3/21 (W)

**By Opponents**—Tennessee 7, at Buffalo 41, 9/19/22 (L)

### **SCORED 20 POINTS IN A QUARTER**

**By Titans**—21 points in second quarter, at Houston, 1/9/22 (W)

**By Opponents**—24 points in third quarter, at Buffalo, 9/19/22 (L)

### **SCORED 30 POINTS IN A HALF**

**By Titans**—35 points in first half, at Indianapolis, 11/29/20 (W)

**By Opponents**—38 points in first half, vs. Cleveland, 12/6/20 (L)

## SCORED TOUCHDOWNS ON OFFENSE, DEFENSE AND SPECIAL TEAMS

**By Titans**—One rushing, two interception returns, two punt returns, vs. Jacksonville, 12/30/12 (W)

By Opponents—Four passing, one interception return, two punt returns, at Oakland, 9/29/02 (L)

# SCORED A TOUCHDOWN ON FIRST OFFENSIVE POSSESSION

**By Titans**—Derrick Henry 3-yard run, vs. Jacksonville, 12/11/22 (L)

**By Opponents**—Joshua Kelley 1-yard run, at Los Angeles Chargers, 12/18/22 (L)

### TEAM YARDAGE TOTALS

#### 500 TOTAL NET YARDS

By Titans—at Seattle (532 yards), 9/19/21 (W)
By Opponents—vs. Kansas City (530 yards), 11/10/19 (W)

### **400 TOTAL NET YARDS**

By Titans—at Green Bay (408 yards), 11/17/22 (W)

By Opponents—vs. Jacksonville (428 yards), 12/11/22 (L)

### **TEAM DEFENSE**

### HELD OPPONENT WITHOUT A TOUCHDOWN

**By Titans**—at Tennessee 34, Miami 3, 1/2/22 (W)

By Opponents—at Denver 16, Tennessee 0, 10/13/19 (L)

# HELD OPPONENT TO 200 OR FEWER NET YARDS OF OFFENSE

**By Titans**—at Houston (161 yards), 10/30/22 (W)

**By Opponents**—at Buffalo (187 net yards), 9/19/22 (L)

# HELD OPPONENT TO 50 OR FEWER YARDS RUSHING

By Titans—at Jacksonville (19 yards), 1/7/23 (L)
By Opponents—at Denver (39 yards), 10/13/19

# HELD OPPONENT TO 100 OR FEWER NET YARDS PASSING

**By Titans**—at Miami (78 net yards), 10/8/17 (L) **By Opponents**—vs. Houston (88 net yards), 12/24/22 (L)

### SEVEN OR MORE SACKS BY TEAM

By Titans—at Arizona (8 sacks), 12/10/17 (L)
By Opponents—at N.Y. Jets (7 sacks), 10/3/21

#### **SIX OR MORE SACKS BY TEAM**

By Titans—vs. Denver (6 sacks), 11/13/22 (W)
By Opponents—at Philadelphia (6 sacks), 12/4/22 (L)

### **FIVE OR MORE SACKS BY TEAM**

By Titans—vs. Denver (6 sacks), 11/13/22 (W)
By Opponents—at Philadelphia (6 sacks), 12/4/22 (L)

# FORCED FIVE OR MORE OPPONENT TURNOVERS

**By Titans**—vs. N.Y. Jets (4 interceptions, 1 fumble), 12/17/12 (W)

**By Opponents**—vs. Houston (4 interceptions, 1 fumble), 11/21/21 (L)

# FORCED FOUR OR MORE OPPONENT TURNOVERS

**By Titans**—vs. Jacksonville (4 interceptions, 0 fumbles), 12/12/21 (W)

**By Opponents**—vs. Jacksonville (1 interception, 3 fumbles), 12/11/22 (L)

### **SPECIAL TEAMS**

### **KICKOFF RETURNED FOR TOUCHDOWN**

**By Titans**—A.J. Brown (42 yards) at Indianapolis, 11/29/20 (W)

By Opponents—Jakeem Grant (102 yards) at Miami, 9/9/18 (L)

### **OPENING KICKOFF RETURNED FOR TOUCHDOWN**

**By Titans**—Derrick Mason (101 yards) at Cincinnati, 11/18/01 (W)

**By Opponents**—Josh Huff (107 yards) at Philadelphia, 11/23/14 (L)

### PUNT RETURNED FOR TOUCHDOWN

**By Titans**—Darius Reynaud (twice—69 yards and 81 yards) vs. Jacksonville, 12/30/12 (W)

By Opponents—Jakeem Grant (74 yards) at Miami, 10/9/16 (W)

### FIELD GOAL BLOCKED

**By Titans**—Denico Autry vs. Miami (Jason Sanders), 1/2/22 (W)

**By Opponents**—Justin Reid, vs. Houston (Stephen Gostkowski), 10/18/20 (W)

#### FIELD GOAL BLOCKED, RETURNED FOR TD

**By Titans**—Tye Smith (63 yards) at Indianapolis (Adam Vinatieri's FG blocked by Dane Cruikshank), 12/1/19 (W)

**By Opponents**—Rob Morris (68 yards) at Indianapolis (Gary Anderson's FG blocked by Montae Reagor), 12/5/04 (L)

### **PUNT BLOCKED**

**By Titans**—Tim Shaw vs. Pittsburgh (Drew Butler), 10/11/12 (W)

**By Opponents**—E.J. Speed, vs. Indianapolis (Trevor Daniel), 11/12/20 (L)

### PUNT BLOCKED AND RETURNED FOR TD

**By Titans**—Jason McCourty vs. Indianapolis (Pat McAfee's punt blocked by Patrick Bailey and recovered in end zone by McCourty), 10/30/11 (W)

**By Opponents**—T.J. Carrie (6 yards), vs. Indianapolis (Trevor Daniel's punt blocked by E.J. Speed), 11/12/20 (L)

### **FIVE FIELD GOALS**

**By Titans**—Stephen Gostkowski (6) at Minnesota, 9/27/20 (W)

**By Opponents**—Nick Folk (5), at New England, 11/28/21 (L)

### **FOUR FIELD GOALS**

**By Titans**—Randy Bullock vs. Indianapolis, 10/23/22 (W)

**By Opponents**—Chris Boswell, at Pittsburgh, 12/19/21 (L)

### **THREE FIELD GOALS**

By Titans—Randy Bullock (3) at Jacksonville, 1/7/23 (L)

**By Opponents**—Riley Patterson (3), vs. Jacksonville, 12/11/22 (L)



### REGULAR SEASON: THE LAST TIME THE TENNESSEE TITANS ...

#### SUCCESSFUL ONSIDE KICK

By Titans-Rob Bironas kicks and Daimion Stafford recovers, vs. Arizona, 12/15/13 (L)

By Opponents—Connar Barth kicks and Adrian Amos recovers, at Chicago, 11/27/16 (W)

#### MISSED PAT

By Titans—Josh Lambo, at Green Bay, 11/17/22

By Opponents - Mason Crosby (kick blocked), at Green Bay, 11/17/22 (W)

### TWO-POINT CONVERSIONS

### TWO-POINT CONVERSION MADE

By Titans-Chig Okonkwo (pass from Ryan Tannehill) vs. Jacksonville, 12/11/22 (L)

By Opponents—Aaron Jones (pass from Aaron Rodgers), at Green Bay, 11/17/22 (W)

#### **TWO-POINT CONVERSION FAILED**

By Titans-vs. Cleveland (run failed), 12/6/20 (L)

By Opponents-vs. Houston (pass failed, 12/24/22 (L)

## INDIVIDUAL OFFENSIVE **PERFORMANCES**

### **INDIVIDUAL WITH 200 SCRIMMAGE YARDS**

By Titans-Derrick Henry (228 yards) at Houston, 10/30/22 (W)

By Opponents-Todd Gurley (276 yards), vs. Los Angeles Rams, 12/24/17 (L)

### RUSHING TOUCHDOWN AND RECEIVING **TOUCHDOWN**

By Titans—Derrick Henry (1 rushing, 1 receiving) at Carolina, 11/3/19 (L)

By Opponents-Nyheim Hines (1 rushing, 1 receiving), vs. Indianapolis, 11/12/20 (L)

### RUSHING TOUCHDOWN AND PASSING **TOUCHDOWN**

By Titans—Derrick Henry (1 passing, 1 rushing) at Green Bay, 11/17/22 (W)

By Opponents—Trevor Lawrence (3 passing, 1 rushing), vs. Jacksonville, 12/11/22 (L)

### INDIVIDUAL RUSHING

### **200 YARDS RUSHING**

By Titans-Derrick Henry (219 yards) at Houston, 10/30/22 (W)

By Opponents-Le'Veon Bell (204 yards) vs. Pittsburgh, 11/17/14 (L)

### **150 YARDS RUSHING**

By Titans-Derrick Henry (219 yards) at Houston, 10/30/22 (W)

By Opponents—Saguon Barkley (164 yards), vs. N.Y. Giants, 9/11/22 (L)

#### **100 YARDS RUSHING**

By Titans—Derrick Henry (109 yards) at Jacksonville, 1/7/23 (L)

By Opponents-Saquon Barkley (164 yards), vs. N.Y. Giants, 9/11/22 (L)

### CONSECUTIVE 100-YARD RUSHING GAMES

By Titans- Derrick Henry vs. Jacksonville, 12/11/22 (L); at Los Angeles Chargers, 12/18/22 (L); vs. Houston, 12/24/22 (L)

### 30 OR MORE CARRIES

By Titans-Derrick Henry (30 carries) at Jacksonville, 1/7/23 (L)

By Opponents-Melvin Gordon (32 carries) at San Diego, 11/6/16 (L)

### **RUSHING PLAY OF 80 OR MORE YARDS**

By Titans-Derrick Henry (94 yards) vs. Houston, 10/18/20 (W)

By Opponents-Lamar Miller (97 yards), at Houston, 11/26/18 (L)

### **RUSHING PLAY OF 50 OR MORE YARDS**

By Titans-Derrick Henry (50 yards) vs. Jacksonville, 12/11/22 (L)

By Opponents—Saguon Barkley (68 yards), vs. N.Y. Giants, 9/11/22 (L)

### THREE TOUCHDOWNS RUSHING

By Titans—Derrick Henry (3) vs. Buffalo, 10/18/21 (W)

By Opponents—Corey Dillon (4) at Cincinnati, 12/4/97 (L)

### TWO TOUCHDOWNS RUSHING

By Titans-Derrick Henry (2) at Kansas City, 11/6/22 (L)

By Opponents—Tyrod Taylor (2), vs. Houston, 11/21/21 (L)

### INDIVIDUAL PASSING

### **400 YARDS PASSING**

By Titans-Ryan Fitzpatrick (402 yards) vs. Arizona, 12/15/13 (L)

By Opponents—Patrick Mahomes (446 yards), at Kansas City, 11/6/22 (L)

#### 300 YARDS PASSING

By Titans—Ryan Tannehill (333 yards) at Green Bay, 11/17/22 (W)

By Opponents-Justin Herbert (313 yards), at Los Angeles Chargers, 12/18/22 (L)

### **CONSECUTIVE 300-YARD PASSING GAMES**

By Titans-Matt Hasselbeck vs. Baltimore (358 yards), 9/18/11 (W), vs. Denver (311 yards), 9/25/11 (W)

### **FIVE TOUCHDOWN PASSES**

By Titans-Steve McNair vs. Jacksonville, 12/26/99 (W)

By Opponents—Blake Bortles vs. Jacksonville, 12/6/15 (W)

### **FOUR TOUCHDOWN PASSES**

By Titans—Ryan Tannehill at Houston, 1/9/22 (W)

By Opponents—Josh Allen, at Buffalo, 9/19/22

#### **50 OR MORE PASS ATTEMPTS**

By Titans—Ryan Tannehill (52 att) vs. Houston, 11/21/21 (L)

By Opponents-Patrick Mahomes (68), at Kansas City, 11/6/22 (L)

### 40 OR MORE PASS ATTEMPTS

By Titans—Ryan Tannehill (52 att) vs. Houston, 11/21/21 (L)

By Opponents—Dak Prescott (41), vs. Dallas, 12/29/22 (L)

#### 30 OR MORE COMPLETIONS

By Titans-Ryan Tannehill (35 comp) vs. Houston, 11/21/21 (L)

By Opponents—Trevor Lawrence (30 comp), vs. Jacksonville, 12/11/22 (L)

### NO SACKS ALLOWED

**By Titans**—vs. Buffalo, 10/18/21 (W)

By Opponents—vs. Jacksonville, 12/11/22 (L)

### **COMPLETION OF 80 OR MORE YARDS**

By Titans-Ryan Tannehill (91 yards) at Oakland, 12/8/19 (W)

By Opponents—Jared Goff (80 yards), vs. Los Angeles Rams, 12/24/17 (L)

### **COMPLETION OF 50 OR MORE YARDS**

By Titans—Ryan Tannehill (69 and 51 yards) vs. Cincinnati, 11/27/22 (L)

By Opponents-Russell Wilson (66 yards), vs. Denver, 11/13/22 (W)

### INDIVIDUAL RECEIVING

### 200 YARDS RECEIVING

By Titans-Kenny Britt (225 yards) vs. Philadelphia, 10/24/10 (W)

By Opponents—DeAndre Hopkins (238 yards) at Houston, 11/30/14 (L)

### **150 YARDS RECEIVING**

By Titans-A.J. Brown (155 yards) at Indianapolis, 10/31/21 (W)

By Opponents-Evan Engram (162 yards), vs. Jacksonville, 12/11/22 (L)

### **100 YARDS RECEIVING**

By Titans—Treylon Burks (111 yards) at Green Bay, 11/17/22 (W)

By Opponents—CeeDee Lamb (100 yards), vs. Dallas, 12/29/22 (L)

### **CONSECUTIVE 100-YARD RECEIVING GAMES**

By Titans-A.J. Brown vs. Kansas City (133 yards), 10/24/21 (W), at Indianapolis (155 yards), 10/31/21 (W)

### **10 OR MORE RECEPTIONS**

By Titans-A.J. Brown (11 rec.) vs. San Francisco, 12/23/21 (W)

By Opponents-CeeDee Lamb (11 rec.), vs. Dallas, 12/29/22 (L)



### REGULAR SEASON: THE LAST TIME THE TENNESSEE TITANS ...

### **RECEPTION OF 80 OR MORE YARDS**

By Titans—A.J. Brown (91 yards) at Oakland, 12/8/19 (W)

**By Opponents**—Todd Gurley (80 yards), vs. Los Angeles Rams, 12/24/17 (L)

#### **RECEPTION OF 50 OR MORE YARDS**

**By Titans**—Treylon Burks (51 yards); Derrick Henry (69 yards) vs. Cincinnati, 11/27/22 (L)

**By Opponents**—Jalen Virgil (66 yards), vs. Denver, 11/13/22 (W)

### THREE TOUCHDOWN RECEPTIONS

**By Titans**—Kenny Britt vs. Philadelphia, 10/24/10 (W)

**By Opponents**—Stefon Diggs, at Buffalo, 9/19/22 (L)

### **TWO TOUCHDOWN RECEPTIONS**

**By Titans**—Austin Hooper at Green Bay, 11/17/22 (W)

By Opponents—Dalton Schultz, vs. Dallas, 12/29/22 (L)

## COMBINED OFFENSIVE PERFORMANCES BY TEAMMATES

# 100-YARD RUSHER AND 100-YARD RECEIVER IN A GAME

By Titans—Derrick Henry (182 rush.) and Julio Jones (128 rec.) at Seattle, 9/19/21 (W)

**By Opponents**—AJ Dillon (124 rush.) and Davante Adams (142 rec.), at Green Bay, 12/27/20 (L)

**By One Player (Opponent)**—Todd Gurley (118 rush. and 158 receiving), vs. Los Angeles Rams, 12/24/17 (L)

# 100-YARD RUSHER, 100-YARD RECEIVER AND 300-YARD PASSER IN A GAME

**By Titans**—Derrick Henry (182 rush.), Julio Jones (128 rec.) and Ryan Tannehill (347 pass.) at Seattle, 9/19/21 (W)

**By Opponents**—Todd Gurley (118 rush. and 158 rec.) and Jared Goff (301 pass.), vs. Los Angeles Rams, 12/24/17 (L)

## 300-YARD PASSER AND 100-YARD RECEIVER IN A GAME

**By Titans**— Ryan Tannehill (333 pass.) and Treylon Burks (111 rec.) at Green Bay, 11/17/22 (W)

**By Opponents**—Trevor Lawrence (368 pass.) and Evan Engram (162 rec.), vs. Jacksonville, 12/11/22 (L)

## 100-YARD RUSHER AND 300-YARD PASSER IN A GAME

**By Titans**—Derrick Henry (182 rush.) and Ryan Tannehill (347 pass.) at Seattle, 9/19/21 (W)

**By Opponents**— Gardner Minshew II (339 pass.) and James Robinson (102 rush.), vs. Jacksonville, 9/20/20 (W)

### **TWO 100-YARD RUSHERS IN A GAME**

**By Titans**—Dontrell Hilliard (131 yards) and D'Onta Foreman (109), at New England, 11/28/21 (L)

**By Opponents**—Arian Foster (115 yards) and Ben Tate (104 yards) vs. Houston, 10/23/11 (L)

#### TWO 100-YARD RECEIVERS IN A GAME

By Titans—Justin Hunter (109 yards) and Kendall Wright (103 yards) at Oakland, 11/24/13 (W)

**By Opponents**—A.J. Brown (119 rec.) and DeVonta Smith (102 rec.), at Philadelphia, 12/4/22 (L)

### INDIVIDUAL DEFENSE

### INTERCEPTION RETURNED FOR TOUCHDOWN

**By Titans**— Andrew Adams (76 yards) against Indianapolis, 10/23/22 (W)

**By Opponents**—Matt Milano (43 yards), at Buffalo, 9/19/22 (L)

### **FUMBLE RETURNED FOR TOUCHDOWN**

**By Titans**—Kevin Byard (30 yards) at Jacksonville, 10/10/21 (W)

**By Opponents**—Josh Allen (37 yards) at Jacksonville, 1/7/23 (L)

### **SAFETY SCORED**

By Titans—Browns quarterback Baker Mayfield sacked in end zone by Cameron Wake, at Cleveland, 9/8/19 (W)

**By Opponents**—Ryan Tannehill sacked in end zone by Romeo Okwara vs. Detroit, 12/20/20 (W)

### THREE INTERCEPTIONS

By Titans—Kevin Byard (3) at Cleveland, 10/22/17 (W)

**By Opponents**—Glover Quin (3) at Houston, 11/28/10 (L)

#### **TWO INTERCEPTIONS**

**By Titans**—Kevin Byard (2) vs. Dallas, 12/29/22 (L)

**By Opponents**—Desmond King (2), vs. Houston, 11/21/21 (L)

#### THREE SACKS

By Titans—Jeffery Simmons (3.0) at L.A. Rams, 11/7/21 (W)

By Opponents—Chandler Jones (5.0), vs. Arizona, 9/12/21 (L)

## POSTSEASON: THE LAST TIME THE TENNESSEE TITANS ...

### **GAMES WON (PLAYOFFS)**

# WON BY SCORING IN THE LAST TWO MINUTES OF REGULATION

**By Titans**—Gary Anderson 46-yard field goal with 0:29 remaining, at Baltimore, 1/3/04 (W)

**By Opponents**—Evan McPherson 52-yard field goal with 0:00 remaining, vs. Cincinnati, 1/22/22 (L)

### **WON OVERTIME GAME**

By Titans—Tennessee 34, vs. Pittsburgh 31, 1/11/03 (W)

**By Opponents**—at Buffalo 41, Houston 38, 1/3/93 (L)

### **WON BY 20 OR MORE POINTS**

By Titans/Oilers—Never Happened

**By Opponents**—at New England 35, Tennessee 14, 1/13/18 (L)

### **WON BY SHUTOUT**

By Titans/Oilers—Never Happened

By Opponents—Never Happened

### TEAM SCORING (PLAYOFFS)

### **SCORED 50 POINTS**

By Titans/Oilers—Never Happened

**By Opponents**—at Oakland 56, Houston 7, 12/21/69 (L)

### **SCORED 40 POINTS**

By Titans/Oilers—Never Happened

By Opponents—at Oakland 41, Tennessee 24, 1/19/03 (L)

### **SCORED 20 POINTS IN A QUARTER**

By Titans—Never in Titans era (since 1999)

By Oilers—21 points in second quarter, at Buffalo, 1/3/93 (L)

**By Opponents**—21 points in second quarter, at New England, 1/13/18 (L)

### SCORED 30 POINTS IN A HALF

By Titans/Oilers—Never Happened

**By Opponents**—35 points in second half, at Buffalo, 1/3/93 (L)

# SCORED TOUCHDOWNS ON OFFENSE. DEFENSE AND SPECIAL TEAMS

By Titans/Oilers—Never Happened

By Opponents—Never Happened

# SCORED A TOUCHDOWN ON FIRST OFFENSIVE POSSESSION

**By Titans**—Anthony Firkser 12-yard pass from Ryan Tannehill, at New England, 1/4/20 (W)

**By Opponents**—Bethel Johnson 41-yard pass from Tom Brady, at New England, 1/10/04 (L)

## TEAM YARDAGE TOTALS (PLAYOFFS)

### **500 TOTAL NET YARDS**

By Titans/Oilers—Never Happened

By Opponents—at Baltimore (530 yards), 1/11/20 (W)

### **400 TOTAL NET YARDS**

**By Titans**—vs. Pittsburgh (430 yards), 1/11/03

**By Opponents**—vs Baltimore (401 yards), 1/10/21 (L)

## TennesseeTitans.com/Media

### POSTSEASON: THE LAST TIME THE TENNESSEE TITANS ...

Preseason Game 1: Titans at Bears

### **TEAM DEFENSE (PLAYOFFS)**

### **HELD OPPONENT WITHOUT A TOUCHDOWN**

By Titans—Never in Titans era (since 1999)

**By Oilers**—Houston 10, at San Diego 3, 12/24/61 (W)

**By Opponents**—at San Diego 17, Tennessee 6, 1/6/08 (L)

## HELD OPPONENT TO 200 OR FEWER NET YARDS OF OFFENSE

**By Titans**—vs. Baltimore (134 net yards), 1/7/01 (L)

**By Opponents**—vs. Buffalo (194 net yards), 1/8/00 (W)

# HELD OPPONENT TO 50 OR FEWER YARDS RUSHING

By Titans—vs. Baltimore (50 yards), 1/10/09 (L) By Opponents—vs. Kansas City (39 yards), 1/16/94 (L)

# HELD OPPONENT TO 100 OR FEWER NET YARDS PASSING

By Titans—vs. Buffalo (97 net yards), 1/8/00 (W)

By Opponents—at Baltimore (83 net yards), 1/11/20 (W)

### **SEVEN OR MORE SACKS BY TEAM**

By Titans/Oilers—vs. Cincinnati (9 sacks), 1/22/22 (L)

**By Opponents**—at New England (8 sacks), 1/13/18 (L)

## **SPECIAL TEAMS (PLAYOFFS)**

### KICKOFF RETURNED FOR TOUCHDOWN

**By Titans**—Derrick Mason (80 yards) at Jacksonville, 1/23/00 (W)

By Opponents—Never Happened

### RETURNED OPENING KICKOFF FOR TOUCHDOWN

By Titans/Oilers—Never Happened

By Opponents—Never Happened

### **PUNT RETURNED FOR TOUCHDOWN**

By Titans/Oilers—Never Happened

By Opponents—Never Happened

### FIELD GOAL BLOCKED

By Titans/Oilers—Never Happened

**By Opponents**—Richard Seymour at New England (Gary Anderson), 1/10/04 (L)

### FIELD GOAL BLOCKED, RETURNED FOR TD

By Titans/Oilers—Never Happened

**By Opponents**—Anthony Mitchell (90 yards) vs. Baltimore (Al Del Greco's FG blocked by Keith Washington), 1/7/01 (L)

### **PUNT BLOCKED**

By Titans—Chris Coleman vs. Baltimore (Kyle Richardson, twice), 1/7/01 (L)

**By Opponents**—Jerry Olsavsky vs. Pittsburgh (Greg Montgomery), 12/31/89 (L)

#### PUNT BLOCKED AND RETURNED FOR TD

By Titans/Oilers—Never Happened

By Opponents—Never Happened

#### **FIVE FIELD GOALS**

By Titans/Oilers—Never Happened

By Opponents—Never Happened

### **FOUR FIELD GOALS**

**By Titans**—Al Del Greco at Indianapolis, 1/16/00 (W)

**By Opponents**—Evan McPherson, vs. Cincinnati, 1/22/22 (L)

### **THREE FIELD GOALS**

By Titans—Al Del Greco (4) at Indianapolis, 1/16/00 (W)

**By Opponents**—Evan McPherson (4), vs. Cincinnati, 1/22/22 (L)

### MISSED PAT (KICK)

By Titans/Oilers—Never Happened

By Opponents—David Treadwell (Wide Left) at Denver, 1/4/92 (L)

# TWO-POINT CONVERSIONS (PLAYOFFS)

#### **TWO-POINT CONVERSION MADE**

By Titans/Oilers—Never Happened

**By Opponents**—Plaxico Burress (pass from Hines Ward) vs. Pittsburgh, 1/11/03 (W)

### **TWO-POINT CONVERSION FAILED**

**By Titans**—vs. Cincinnati (run failed), 1/22/22 (L)

**By Opponents**—at Baltimore (pass failed), 1/11/20 (W)

## INDIVIDUAL OFFENSIVE PERFORMANCES (PLAYOFFS)

### **INDIVIDUAL WITH 200 SCRIMMAGE YARDS**

**By Titans**—Derrick Henry (202 yards) at Baltimore, 1/11/20 (W)

By Opponents—Never Happened

## RUSHING TOUCHDOWN AND RECEIVING TOUCHDOWN

By Titans—Never in Titans era (since 1999)

By Oilers—Allen Pinkett at Cleveland, 12/24/88 (W)

By Opponents—James White at New England, 1/13/18 (L)

# RUSHING TOUCHDOWN AND PASSING TOUCHDOWN

By Titans—Ryan Tannehill at Baltimore, 1/11/20 (W)

**By Opponents**—Patrick Mahomes at Kansas City, 1/19/20 (L)

# INDIVIDUAL RUSHING (PLAYOFFS)

#### **200 YARDS RUSHING**

By Titans/Oilers—Never Happened

By Opponents—Never Happened

### **150 YARDS RUSHING**

**By Titans**—Derrick Henry (195 yards) at Baltimore, 1/11/20 (W)

**By Opponents**—Paul Lowe (165 yards) vs. Los Angeles Chargers, 1/1/61 (W)

### **100 YARDS RUSHING**

**By Titans**—Derrick Henry (195 yards) at Baltimore, 1/11/20 (W)

**By Opponents**—Lamar Jackson (136 yards), vs. Baltimore, 1/10/21 (L)

#### CONSECUTIVE 100-YARD RUSHING GAMES

**By Titans**—Derrick Henry at New England (182 yards), 1/4/20 (W), at Baltimore (195 yards), 1/11/20 (W)

### 30 OR MORE CARRIES

By Titans—Derrick Henry (30) at Baltimore, 1/11/20 (W)

By Opponents—Never Happened

#### **RUSHING PLAY OF 80 OR MORE YARDS**

By Titans/Oilers—Never Happened

By Opponents—Never Happened

### **RUSHING PLAY OF 50 OR MORE YARDS**

**By Titans**—Derrick Henry (66 yards) at Baltimore, 1/11/20 (W)

By Opponents—Never Happened

### THREE TOUCHDOWNS RUSHING

By Titans/Oilers—Never Happened

By Opponents—Never Happened

### TWO TOUCHDOWNS RUSHING

By Titans—Steve McNair at Oakland, 1/19/03

**By Opponents**—Antowain Smith vs. Buffalo, 1/8/00 (W)

## INDIVIDUAL PASSING (PLAYOFFS)

### 400 YARDS PASSING

By Titans/Oilers—Never Happened

**By Opponents**—Kurt Warner (414 yards) vs. St. Louis, 1/30/00 (L)

#### 300 YARDS PASSING

**By Titans**—Steve McNair (338 yards) vs. Pittsburgh, 1/11/03 (W)

**By Opponents**—Joe Burrow (348 yards), vs. Cincinnati, 1/22/22 (L)

# CONSECUTIVE 300-YARD PASSING GAMES Playoffs:

By Titans/Oilers—Never Happened

## POSTSEASON: THE LAST TIME THE TENNESSEE TITANS ...

Preseason Game 1: Titans at Bears

#### **FIVE TOUCHDOWN PASSES**

By Titans/Oilers—Never Happened

**By Opponents**—Daryle Lamonica (6) at Oakland, 12/21/69 (L)

#### **FOUR TOUCHDOWN PASSES**

By Titans—Never in Titans era (since 1999)

By Oilers—Warren Moon at Buffalo, 1/3/93 (L)

**By Opponents**—Frank Reich at Buffalo, 1/3/93 (L)

### **50 OR MORE PASS ATTEMPTS**

By Titans—Never in Titans era (since 1999)

By Oilers—Warren Moon (50 att) at Buffalo,

By Opponents—Lamar Jackson (59 att), at Baltimore, 1/11/20 (W)

#### **40 OR MORE PASS ATTEMPTS**

**By Titans**—Kerry Collins (42 att) vs. Baltimore, 1/10/09 (L)

**By Opponents**—Lamar Jackson (59 att), at Baltimore, 1/11/20 (W)

#### 30 OR MORE COMPLETIONS

By Titans—Never in Titans era (since 1999)

**By Oilers**— Warren Moon (32 comp) vs. Kansas City, 1/16/94 (L)

By Opponents—Lamar Jackson (31 comp), at Baltimore, 1/11/20 (W)

#### NO SACKS ALLOWED

By Titans—at Baltimore, 1/3/04 (W)

By Opponents—at New England, 1/4/20 (W)

### **COMPLETION OF 80 OR MORE YARDS**

By Titans/Oilers—Never Happened

By Opponents—Never Happened

### **COMPLETION OF 50 OR MORE YARDS**

By Titans—Never in Titans era (since 1999)

By Oilers— Dan Pastorini (71 yards) at New England, 12/31/78 (L)

**By Opponents**—Joe Burrow (57 yards), vs. Cincinnati, 1/22/22 (L)

# INDIVIDUAL RECEIVING (PLAYOFFS)

### 200 YARDS RECEIVING

By Titans/Oilers—Never Happened

By Opponents—Never Happened

### **150 YARDS RECEIVING**

By Titans/Oilers—Never Happened

**By Opponents**—Isaac Bruce (162 yards) vs. St. Louis, 1/30/00 (L)

### **100 YARDS RECEIVING**

**By Titans**—A.J. Brown (142 yards) vs. Cincinnati, 1/22/22 (L)

**By Opponents**—Ja'Marr Chase (109 yards), vs. Cincinnati, 1/22/22 (L)

#### CONSECUTIVE 100-YARD RECEIVING GAMES

By Titans—Never in Titans era (since 1999)

**By Oilers**—Ernest Givins at Denver (111 yards), 1/4/92 (L), at Buffalo (117 yards), 1/3/93 (L)

### **10 OR MORE RECEPTIONS**

By Titans—Justin Gage (11 rec.) vs. Baltimore, 1/10/09 (L)

**By Opponents**—Danny Amendola (11 rec.) at New England, 1/13/18 (L)

#### RECEPTION OF 80 OR MORE YARDS

By Titans/Oilers—Never Happened

By Opponents—Never Happened

#### **RECEPTION OF 50 OR MORE YARDS**

By Titans—Never in Titans era (since 1999)

**By Oilers**—Ken Burrough (71 yards) at New England, 12/31/78 (L)

**By Opponents**—Ja'Marr Chase (57 yards), vs. Cincinnati, 1/22/22 (L)

#### THREE TOUCHDOWN RECEPTIONS

By Titans/Oilers—Never Happened

By Opponents—Andre Reed at Buffalo, 1/3/93 (L)

### **TWO TOUCHDOWN RECEPTIONS**

**By Titans/Oilers**—Corey Davis at New England, 1/13/18 (L)

By Opponents—Tyreek Hill, at Kansas City, 1/19/20 (L)

## COMBINED OFFENSIVE PERFORMANCES BY TEAMMATES (PLAYOFFS)

# 100-YARD RUSHER AND 100-YARD RECEIVER IN A GAME

By Titans/Oilers—Never Happened

By Opponents—Lamar Jackson (136 rush.) and Marquise Brown (109 rec.), vs. Baltimore, 1/10/21 (L)

## 100-YARD RUSHER, 100-YARD RECEIVER AND 300-YARD PASSER IN A GAME

By Titans/Oilers—Never Happened

By Opponents—Lamar Jackson (143 rush.), Lamar Jackson (365 pass.) and Marquis Brown (126 rec.), at Baltimore, 1/11/20 (W)

# 300-YARD PASSER AND 100-YARD RECEIVER IN A GAME

**By Titans**—Steve McNair (338 pass.) and Frank Wycheck (123 rec.) vs. Pittsburgh, 1/11/03 (W)

**By Opponents**—Joe Burrow (348 pass.) and Ja'Marr Chase (109 rec.), vs. Cincinnati, 1/22/22 (L)

## 100-YARD RUSHER AND 300-YARD PASSER IN A GAME

By Titans/Oilers—Never Happened

**By Opponents**—Lamar Jackson (143 rush. and 365 pass.), at Baltimore, 1/11/20 (W)

#### **TWO 100-YARD RUSHERS IN A GAME**

By Titans/Oilers—Never Happened

**By Opponents**—Hewritt Dixon (144 yards) and Pete Banaszak (116 yards) at Oakland, 12/31/67 (L)

### TWO 100-YARD RECEIVERS IN A GAME

By Titans—Never in Titans era (since 1999)

**By Oilers**—Mike Barber (112 yards) and Ken Burrough (103 yards) at Miami, 12/24/78 (W)

**By Opponents**—Chris Chambers (121 yards) and Vincent Jackson (114 yards) at San Diego, 1/6/08 (L)

## INDIVIDUAL DEFENSE (PLAYOFFS)

### **INTERCEPTION RETURNED FOR TOUCHDOWN**

**By Titans**—Logan Ryan (9 yards) at New England, 1/4/20 (W)

**By Opponents**—Will Demps (56 yards), at Baltimore, 1/3/04 (W)

#### **FUMBLE RETURNED FOR TOUCHDOWN**

By Titans/Oilers—Never Happened

By Opponents—Never Happened

### SAFETY SCORED

**By Titans**—Josh Evans and Jason Fisk (sacked Mark Brunell), at Jacksonville, 1/23/00 (W)

**By Opponents**— Dan Pastorini ran out of the End Zone, at Miami, 12/24/78 (W)

### **THREE INTERCEPTIONS**

By Titans—Never in Titans era (since 1999)

By Oilers—Vernon Perry (4\*) at San Diego, 12/29/79 (W)

By Opponents—Never Happened

### **TWO INTERCEPTIONS**

By Titans—Never in Titans era (since 1999)

**By Oilers**—Bubba McDowell vs. N.Y. Jets, 12/29/91 (W)

**By Opponents**—Johnny Robinson vs. Dallas Texans, 12/23/62 (L)

### THREE SACKS

**By Titans**—Jeffery Simmons vs. Cincinnati, 1/22/22 (L)

**By Opponents**—Willie McGinest at New England, 1/10/04 (L)

ROSTERS



### LAST TIME IN A SEASON THE TITANS ...

### **TEAM OFFENSE**

Ranked 1st in Overall Offense — 1990

Ranked 1st in Rushing Offense — 1967 (AFL)

 ${\bf Ranked~1st~in~Passing~Offense} - 1992$ 

#### **TEAM DEFENSE**

Ranked 1st in Overall Defense — 2000

Ranked 1st in Rushing Defense — 2022

Ranked 1st in Passing Defense — 2000

### **GAMES WON (REGULAR SEASON)**

10 Wins — 2021 (12-5)

**11 Wins** — 2021 (12-5)

**12 Wins** — 2021 (12-5) **13 Wins** — 2008 (13-3)

#### ADVANCED IN PLAYOFFS

Wild Card Round — 2021

Divisional Round — 2021

Conference Championship — 2019

Super Bowl — 1999

#### **RUSHING**

**1,000 Yards** — **Derrick Henry** (1,538), 2022

**1,500 Yards — Derrick Henry** (1,538), 2022 **2,000 Yards — Derrick Henry** (2,027), 2020

300 Attempts — Derrick Henry (349), 2022

400 Attempts — Eddie George (403), 2000

10 Touchdowns — Derrick Henry (13), 2022

15 Touchdowns — Derrick Henry (17), 2020

### **PASSING**

3,000 Yards — Ryan Tannehill (3,734), 2021

3,500 Yards — Ryan Tannehill (3,734), 2021

**4,000 Yards** — Warren Moon (4,690), 1991

**400** Attempts — Ryan Tannehill (531), 2021 **500** Attempts — Ryan Tannehill (531), 2021

**600 Attempts** — Warren Moon (655), 1991

20 Touchdowns — Ryan Tannehill (21), 2021

30 Touchdowns — Ryan Tannehill (33), 2020

90.0 Passer Rating — Ryan Tannehill (94.6), 2022

100.0 Passer Rating — Ryan Tannehill (106.5), 2020

#### **RECEIVING**

80 Receptions — Delanie Walker (94), 2015

90 Receptions — Delanie Walker (94), 2015

100 Receptions — Haywood Jeffires (100), 1991

**1,000 Yards** — A.J. Brown (1,075), 2020

**1,500 Yards** — Charlie Hennigan (1,546), 1964

**10 Touchdowns** — A.J. Brown (11), 2020

15 Touchdowns — Bill Groman (17), 1961

### **SCORING**

100 Points — Randy Bullock (120), 2021

110 Points — Randy Bullock (120), 2021

120 Points — Randy Bullock (120), 2021

130 Points — Ryan Succop (136), 2017

30 Field Goals — Ryan Succop (35), 2017 35 Field Goals — Ryan Succop (35), 2017

10 Touchdowns — Derrick Henry (13), 2022

15 Touchdowns — Derrick Henry (17), 2020

### **DEFENSE**

7 Interceptions — Kevin Byard (8), 2017

8 Interceptions — Kevin Byard (8), 2017

9 Interceptions — Mike Reinfeldt (12), 1979

10 Interceptions — Mike Reinfeldt (12), 1979

10 Sacks — Harold Landry III (12), 2021 12 Sacks — Harold Landry III (12), 2021 14 Sacks — Jevon Kearse (14.5), 1999

150 Tackles — Wesley Woodyard (172), 2017

175 Tackles — Keith Bulluck (180), 2002

200 Tackles — Gregg Bingham (212), 1980

## TITANS RECORDS AT A GLANCE

Team record holders in major statistical categories

#### **SCORING**

Points (Game) — 30 by Billy Cannon (5 TDs) at N.Y. Titans, 12/10/61

Points (Season) — 136 by Al Del Greco, 1998; by Ryan Succop, 2017

**Points (Career)** — 1,060 by Al Del Greco, 1991-00

Touchdowns (Game) — 5 by Billy Cannon at N.Y. Titans, 12/10/61

Touchdowns (Season) — 19 by Earl Campbell, 1979

Touchdowns (Career) — 81 by Derrick Henry, 2016-22

Field Goals (Game) — 8 by Rob Bironas at Hou., 10/21/07

Field Goals (Season) — 36 by Al Del Greco, 1998

Field Goals (Career) — 246 by Al Del Greco, 1991-00

### **RUSHING**

Rushing Yards (Game) — 250 by Derrick Henry at Hou., 1/3/21

Rushing Yards (Season) — 2,027 by Derrick Henry, 2020

Rushing Yards (Career) — 10,009 by Eddie George, 1996-03

Rushing Touchdowns (Game) — 4 by Earl Campbell vs. Mia., 11/20/78;

Lorenzo White vs. Cle., 12/9/90; Derrick Henry vs. Jax, 12/6/18

Rushing Touchdowns (Season) — 19 by Earl Campbell, 1979 Rushing Touchdowns (Career) — 78 by Derrick Henry, 2016-22

### **PASSING**

Passing Yards (Game) — 527 by Warren Moon at K.C., 12/16/90

Passing Yards (Season) — 4,690 by Warren Moon, 1991

Passing Yards (Career) — 33,685 by Warren Moon, 1984-93

Passing Touchdowns (Game) — 7 by George Blanda vs. N.Y. Titans, 11/19/61

Passing Touchdowns (Season) — 36 by George Blanda, 1961

Passing Touchdowns (Career) — 196 by Warren Moon, 1984-93

Passer Rating (Game) — 158.3 by Chris Chandler at Cin., 9/24/95

Passer Rating (Season) — 117.5 by Ryan Tannehill, 2019 Passer Rating (Career) — 100.5 by Ryan Tannehill, 2019-22

### **RECEIVING**

Receptions (Game) — 13 (three times, last by Drew Bennett at Oak., (12/19/04)

Receptions (Season) — 101 by Charlie Hennigan, 1964

Receptions (Career) — 542 by Ernest Givins, 1986-94

Receiving Yards (Game) — 272 by Charlie Hennigan at Bos., 10/13/61

Receiving Yards (Season) — 1,746 by Charlie Hennigan, 1961

Receiving Yards (Career) — 7,935 by Ernest Givins, 1986-94
Receiving Touchdowns (Game) — 3 (17 times, last by Kenny Britt vs.

Receiving Touchdowns (Career) — 51 by Charlie Hennigan, 1960-66

Phi.. 10/24/10)

Receiving Touchdowns (Season) — 17 by Bill Groman, 1961

## **PUNTING**

Punts (Game) — 11 (twice by Rich Camarillo, last at Pit., 12/3/95)

Punts (Season) — 96 by Rich Camarillo, 1994

Punts (Career) — 923 by Brett Kern, 2009-21

### **PUNT RETURNS**

Punt Return Yards (Game) — 160 by Darius Reynaud vs. Jax., 12/30/12

Punt Return Average (Season) — 15.4 by Billy Johnson, 1977

Punt Return Average (Career) — 13.2 by Billy Johnson, 1974-80

### **KICKOFF RETURNS**

Kickoff Return Yards (Game) — 240 by Bobby Jancik at Oak.,

Kickoff Return Average (Season) — 31.7 by Darius Jennings, 2018 Kickoff Return Average (Career) — 26.5 by Bobby Jancik, 1962-67

### **INTERCEPTIONS**

Interceptions (Game) — 3 (nine times, last by Kevin Byard at Cle., 10/22/17)

Interceptions (Season) — 12 by Freddy Glick, 1963; by Mike Reinfeldt, 1979

Interceptions (Career) — 45 by Jim Norton, 1960-68

### **SACKS**

Sacks (Game) — 4 (five times, last by William Fuller vs. Pit., 11/28/93)

Sacks (Season) — 17 by Elvin Bethea, 1973

Sacks (Career) - 105 by Elvin Bethea, 1968-83

**GAME PREVIEW** 

## TennesseeTitans.com/Media

### 2023 TENNESSEE TITANS TRANSACTIONS

Preseason Game 1: Titans at Bears

#### January 2

Placed on injured reserve - DB ANDREW ADAMS

Signed - S MIKE BROWN from the Cleveland Browns practice squad

Signed to the practice squad - DB NATE MEADORS

#### January 3

Signed to the practice squad - DT CURTIS BROOKS, CB SHYHEIM CARTER, OLB SAM OKUAYINONU

Relieved of their duties - offensive line coach KEITH CARTER, offensive coordinator TODD DOWNING, offensive skills assistant ERIK FRAZIER and secondary coach ANTHONY MIDGET

Signed to future contracts - DT CURTIS BROOKS, CB SHYHEIM CARTER, OL ZACK JOHNSON, WR MASON KINSEY, OLB ZACH McCLOUD, TE THOMAS ODUKOYA, OLB SAM OKUAYINONU, DT JAYDEN PEEVY, WR REGGIE ROBERSON JR., T ANDREW RUPCICH, K CALEB SHUDAK

#### January 12

Signed to a future contract - TE JUSTIN RIGG

#### January 17

Signed to a future contract - T JOHN LEGLUE

### January 18

Hired - RAN CARTHON as the franchise's 14th general manager

#### January 23

Signed to a future contract - NT TYLER SHELVIN

#### February 7

Elevated to offensive coordinator - TIM KELLY

Elevated to offensive line coach - JASON HOUGHTALING

Hired as passing game coordinator/quarterbacks coach - CHARLES LONDON

Hired as defensive pass game coordinator/cornerbacks coach - CHRIS **HARRIS** 

Hired as defensive quality control coach - JUSTIN HAMILTON

Hired as defensive quality control coach - LORI LOCUST

Moved to tight ends coach - TONY DEWS

Moved to pass game analyst - PAT O'HARA

Moved to run game analyst - LUKE STECKEL

#### February 21

Elevated to assistant director of sports performance - BRIAN BELL Elevated to assistant head coach - defense/defensive line coach -

#### TERRELL WILLIAMS

Elevated to director of football administration - JOHN STREICHER Hired as run game coordinator/running backs coach – JUSTIN OUTTEN

Terminated vested veterans - K RANDY BULLOCK, WR ROBERT WOODS

Terminated vested veterans failed physical – LB ZACH CUNNINGHAM, T **TAYLOR LEWAN** 

### March 10

Terminated vested veteran failed physical - C BEN JONES

#### March 16

Terminated vested veteran - OLB BUD DUPREE

Signed as exclusive rights free agent - DT NAQUAN JONES

Signed as free agent - WR NICK WESTBROOK-IKHINE

#### March 20

Signed as unrestricted free agents - LB AZEEZ AL-SHAAIR, OL DANIEL BRUNSKILL, T ANDRE DILLARD, LB LUKE GIFFORD, OLB ARDEN **KEY** 

### March 21

Signed as unrestricted free agent – CB SEAN MURPHY-BUNTING

Hired as offensive line assistant - MATT JONES

Hired as special teams assistant - ANTHONY LEVINE

Hired as special teams assistant - TOM QUINN

### March 31

Signed as unrestricted free agents - C/G COREY LEVIN, TE TREVON

#### **WESCO**

### April 4

Signed as restricted free agent - G/C AARON BREWER

Signed as unrestricted free agent - LB BEN NIEMANN

#### April 19

Signed as unrestricted free agent - WR CHRIS MOORE

#### April 27

Drafted - OL PETER SKORONSKI (first round, 11th overall)

### April 28

Traded - a 2023 second-round pick (41st overall), a 2023 third-round pick (72<sup>nd</sup> overall) and a 2024 third-round pick to the Arizona Cardinals for their 2023 second-round pick (33rd overall) and their 2023 third-round pick (81st

Drafted - QB WILL LEVIS (second round, 33rd overall), RB TYJAE SPEARS (third round, 81st overall)

#### April 29

Drafted - TE JOSH WHYLE (fifth round, 147th overall), OL JAELYN DUNCAN (sixth round, 186th overall), WR COLTON DOWELL (seventh round, 228th overall)

#### **May 12**

Signed - fifth-round choice TE JOSH WHYLE, sixth-round choice OL JAELYN DUNCAN and seventh-round choice WR COLTON DOWELL Signed undrafted free agents - DT SHAKEL BROWN, WR JACOB COPELAND, WR TRE'SHAUN HARRISON, S MATTHEW HARRISON, CB STEVEN JONES JR., S TYREQUE JONES, CB ANTHONY KENDALL, RB CHUCK McCLELLAND, DE TK McLENDON JR., OLB CALEB MURPHY, T JOHN OJUKWU, LB OTIS REESE IV, OLB THOMAS **RUSH** and **K TREY WOLFF** 

Signed free agents - DB ALONZO DAVIS, C JAMES EMPEY, DB ERIC GARROR, WR GAVIN HOLMES, WR KEARIS JACKSON and DB **ARMANI MARSH** 

Signed as free agent – TE ALIZÉ MACK

Signed - third-round choice RB TYJAE SPEARS

#### May 30

Signed - first-round choice OL PETER SKORONSKI

Signed as free agent - DT JALEEL JOHNSON

#### June 5

Signed as restricted free agent – NT TEAIR TART

#### July 20

Waived - RB CHUCK McCLELLAND

Signed - second-round choice QB WILL LEVIS

Declared physically unable to perform - CB CALEB FARLEY, OL DILLON **RADUNZ** 

Declared non-football illness - DB JOSH THOMPSON

Signed as free agent - WR DeANDRE HOPKINS

### July 26

Waived - DT CURTIS BROOKS

Signed as free agent - S A.J. MOORE JR.

### July 28

Waived – C JAMES EMPEY

Signed as free agent - OL CHRIS HUBBARD

Waived - WR JACOB COPELAND

Signed as free agent - C/G JIMMY MURRAY

#### August 3

Terminated vested veteran – OL JAMARCO JONES

Signed as free agent - T JUSTIN MURRAY

Page 94

## TENNESSEE TITANS UNOFFICIAL DEPTH CHART

### **OFFENSE**

WR	16	Treylon Burks	11	Chris Moore	13	Racey McMath
			80	Reggie Roberson Jr.	<u>82</u>	Tre'Shaun Harrison
					5	Kearis Jackson
TE	88	Trevon Wesco	87	Alizé Mack	86	Kevin Rader
					89	Thomas Odukoya
LT	71	Andre Dillard	<u>79</u>	<u>Jaelyn Duncan</u>	<u>61</u>	John Ojukwu
LG	<u>77</u>	Peter Skoronski	70	Jordan Roos	73	Justin Murray
					(75	Dillon Radunz)
С	55	Aaron Brewer	62	Corey Levin	67	Xavier Newman
					64	Jimmy Murray
RG	60	Daniel Brunskill	76	Andrew Rupcich	72	John Leglue
RT	66	Chris Hubbard	68	Zack Johnson	78	Nicholas Petit-Frere
TE	85	Chig Okonkwo	<u>81</u>	Josh Whyle	83	Justin Rigg
WR	10	DeAndre Hopkins	15	Nick Westbrook-Ikhine	18	Kyle Philips
			12	Mason Kinsey	14	Colton Dowell
					84	Gavin Holmes
QB	17	Ryan Tannehill	7	Malik Willis	8	Will Levis
RB	22	Derrick Henry	25	Hassan Haskins	32	<u>Tyjae Spears</u>
			33	Jonathan Ward	36	Julius Chestnut
				<b>DEFENSE</b>		
DE	96	Denico Autry	92	Jayden Peevy	69	TK McLendon Jr.
NT	93	Teair Tart	90	Naquan Jones	72	Tyler Shelvin
DT	98	Jeffery Simmons	94	Jaleel Johnson	91	Shakel Brown
OLB	49	Arden Key	99	Rashad Weaver	42	Caleb Murphy
ILB	2	Azeez Al-Shaair	45	Chance Campbell	47	Ben Niemann
					41	Otis Reese IV
ILB	50	Jack Gibbens	56	Monty Rice	57	Luke Gifford
OLB	58	Harold Landry III	59	Sam Okuayinonu	48	Thomas Rush
		•		·	52	Zach McCloud
СВ	0	Sean Murphy-Bunting /	21	Roger McCreary	35	Chris Jackson
			25	Armani Marsh	38	Alonzo Davis
S	31	Kevin Byard	24	Elijah Molden	28	Shyheim Carter
			30	Tyreque Jones	(29	Josh Thompson)
S	37	Amani Hooker	44	Mike Brown	20	A.J. Moore Jr.
					39	Matthew Jackson
СВ	26	Kristian Fulton	23	Tre Avery	<u>36</u>	Steven Jones Jr.
			40	Anthony Kendall	33	Eric Garror
					(3	Caleb Farley)
			SF	PECIAL TEAMS		
			<u> </u>	, <u>-</u> . <u></u> <u>-</u>		
K	6	Caleb Shudak	40	Trey Wolff		
ко	6	Caleb Shudak	40	Trey Wolff		
Р	4	Ryan Stonehouse	6	Caleb Shudak		
Н	4	Ryan Stonehouse	17	Ryan Tannehill		
PR	18	Kyle Philips	12	Mason Kinsey	32	Tyjae Spears
KOR	36	Julius Chestnut	25	Hassan Haskins	32	Tyjae Spears
LS	46	Morgan Cox				
-		5				

Rookies are underlined

As of Aug. 7, 2023

### **TITANS PRONUNCIATION GUIDE**

AZEEZ AL-SHAAIR (uh-ZEEZ al-SHY-er); TREYLON Burks (TRAY-lin); Kevin BYARD (BY-urd); HASSAN Haskins (huh-SAAN); XAVIER Newman (ZAY-vee-er); Thomas ODUKOYA (OH-due-COY-ah); John OJUKWU (oh-JOO-koo); Chig OKONKWO (oh-KAHN-kwoh); Sam OKUAYINONU (oh-KWAHN-new); Nicholas PETIT-FRERE (puh-TEET FRAIR); Dillon RADUNZ (RAY-dinz); Reggie ROBERSON Jr. (RAH-ber-son); Andrew RUPCICH (RUP-sitch); Caleb SHUDAK (SHOE-dak); Peter SKORONSKI (skuh-RON-ski); Ryan TANNEHILL (TAN-uh-hill); TEAIR Tart (tee-AIR); Nick Westbrook-IKHINE (uh-KEEN-ay); Josh WHYLE (WHY-lee)

#### TENNESSEE TITANS ROSTER BY EXPERIENCE **14TH YEAR** Andre Dillard т Chance Campbell ΙB **ROOKIE DRAFT PICKS** Morgan Cox LS Luke Gifford LB Julius Chestnut RB Colton Dowell WR Amani Hooker S Hassan Haskins RB Jaelyn Duncan OL John Leglue **12TH YEAR** Corey Levin C/G Т Will Levis QB Ryan Tannehill QB Sean Murphy-Bunting CB Roger McCreary CB Peter Skoronski OL Chig Okonkwo Jeffery Simmons Tyjae Spears DT TE RB Trevon Wesco TE Sam Okuayinonu OLB Josh Whyle TE 11TH YEAR DeAndre Hopkins WR Nicholas Petit-Frere OL Kyle Philips **4TH YEAR** WR **UNDRAFTED ROOKIES** Aaron Brewer G/C Tyler Shelvin **10TH YEAR** NT Shakel Brown DT Denico Autry OLB Kristian Fulton CB Ryan Stonehouse Ρ Alonzo Davis DB Josh Thompson Chris Hubbard Chris Jackson СВ DB Eric Garror DB OL Jordan Roos G Malik Willis QB Tre-Shaun Harrison WR DT **8TH YEAR Teair Tart** Matthew Harrison S S Jonathan Ward **1ST YEAR** WR Kevin Byard RB Gavin Holmes Derrick Henry RB Nick Westbrook-Ikhine WR Mike Brown S Kearis Jackson WR Shyheim Carter Chris Moore WR DB Steven Jones Jr. CB **3RD YEAR** Jack Gibbens LB Tyreque Jones S 7TH YEAR Caleb Farley CB Zack Johnson OL Anthony Kendall CB Jaleel Johnson DT Naquan Jones DT Mason Kinsey WR Armani Marsh DB Racev McMath Alizé Mack TK McLendon Jr. WR TE DE **6TH YEAR** Elijah Molden CB Zach McCloud **OLB** Caleb Murphy OLB John Ojukwu Arden Key OLB Jimmy Murray Xavier Newman C/G C/G Т Harold Landry III Kevin Rader Thomas Odukoya\* Otis Reese IV LB OLB TE ΤE A.J. Moore Jr. S Dillon Radunz OL Jayden Peevy DT Thomas Rush OLB Т LB Justin Rigg TE Trey Wolff Justin Murray Monty Rice K Ben Niemann LB Rashad Weaver OLB Reggie Roberson Jr. WR Andrew Rupcich \* NFL International Allocation Τ **5TH YEAR** Caleb Shudak Κ **2ND YEAR** Azeez Al-Shaair LB Tre Avery CB As of Aug. 7, 2023 WR Daniel Brunskill OL Treylon Burks

TENNES	SEE IIIANS ROS	IER BY DRAFI	ROUND
	ROUND 5		Jack Gibbens

Pos.

ΤE

WR

Year

2023

2022

Player

Josh Whyle

Kyle Philips

DOLIND 6

ROUND 1		
Player	Pos.	Year
Peter Skoronski	OL	2023
Treylon Burks	WR	2022
Caleb Farley	CB	2021
Andre Dillard	Τ	2019 (Phi)
Jeffery Simmons	DT	2019
DeAndre Hopkins	WR	2013 (Hou)
Ryan Tannehill	QB	2012 (Mia)
ROUND 2		
Player	Pos.	Year
Will Levis	QB	2023
Roger McCreary	CB	2022
Dillon Radunz	Т	2021
Kristian Fulton	CB	2020
Sean Murphy-Bunting	CB	2019 (TB)
Harold Landry III	OLB	2018
Derrick Henry	RB	2016
ROUND 3		
Player	Pos.	Year
Tyjae Spears	RB	2023
Nicholas Petit-Frere	OL	2022
Malik Willis	QB	2022
Elijah Molden	CB	2021
Monty Rice	LB	2021
Arden Key	OLB	2018 (Oak)
Kevin Byard	S	2016
ROUND 4		
Plaver	Pos.	Year
Hassan Haskins	RB	2022
Chig Okonkwo	TE	2022
Tyler Shelvin	NT	2021 (Cin)
Rashad Weaver	OLB	2021
Amani Hooker	S	2019
Trevon Wesco	TE	2019 (NYJ)
Jaleel Johnson	DT	2017 (Min)
Chris Moore	WR	2016 (Bal)
		( )

ROUND 6		
Player	Pos.	Year
Jaelyn Duncan	OL	2023
Chance Campbell	LB	2022
Corey Levin	C/G	2017
ROUND 7		
Player	Pos.	Year
Colton Dowell	WR	2023
Racey McMath	WR	2021
Chris Jackson	CB	2020
Alizé Mack	TE	2019 (NO)
UNDRAFTED	_	
Player	Pos.	Year
Shakel Brown	DT	2023
Alonzo Davis	DB	2023
Eric Garror	DB	2023
Tre-Shaun Harrison	WR	
Matthew Harrison	S	2023
Gavin Holmes	WR WR	2023
Kearis Jackson Steven Jones Jr.	WR CB	2023 2023
	S	
Tyreque Jones	S CB	2023
Anthony Kendall Armani Marsh	DB	2023 2023
TK McLendon Jr.	DE	
-	OLB	2023 2023
Caleb Murphy	T	2023
John Ojukwu Otis Reese IV	ı LB	
Thomas Rush	OLB	2023 2023
	K	2023
Trey Wolff Tre Avery	CB	2023
Mike Brown	S	2022 (Min)
Julius Chestnut	RB	2022 (WIIII) 2022
Julius Offestifut	KD	2022

<sup>\*</sup> NFL International Allocation

As of Aug. 7, 2023

FREE AGENTS (62)

Shyheim Carter (FA)

СВ

**HOW THE TENNESSEE TITANS WERE BUILT** 

Page 96

TRADES/WAIVERS (2)

YEAR 2023

TennesseeTitans.com/Media

**DRAFTEES (27)** 

Peter Skoronski (1)

	QB	Will Levis (2)	OL	Zack Johnson (FA)		
	RB	Tyjae Spears (3)	WR	Mason Kinsey (FA)		
	TE	Josh Whyle (5)	OLB TE	Zach McCloud (FA)		
	OL WR	Jaelyn Duncan (6) Colton Dowell (7)	OLB	Thomas Odukoya (FA) Sam Okuayinonu (FA)		
	****	Contribution (1)	DT	Jayden Peevy (FA)		
			WR	Reggie Roberson Jr. (FA)		
			OL	Andrew Rupcich (FA)		
			K	Caleb Shudak (FA)		
			TE	Justin Rigg (FA) John Leglue (FA)		
			OL NT	Tyler Shelvin (FA)		
			LB	Azeez Al-Shaair (UFA-SF)		
			OL	Daniel Brunskill (UFA-SF)		
			Т	Andre Dillard (UFA-PHI)		
			LB	Luke Gifford (UFA-DAL)		
			OLB	Arden Key (UFA-JAX)		
			CB TE	Sean Murphy-Bunting (UFA-TB) Trevon Wesco (UFA-CHI)		
			LB	Ben Niemann (UFA-ARZ)		
			WR	Chris Moore (UFA-HOU)		
			DT	Shakel Brown (FA)		
			WR	Tre'Shaun Harrison (FA)		
			S	Matthew Jackson (FA)		
			CB	Steven Jones Jr. (FA)		
			S CB	Tyreque Jones (FA) Anthony Kendall (FA)		
			DE	TK McLendon Jr. (FA)		
			OLB	Caleb Murphy (FA)		
			OL	John Ojukwu (FA)		
			LB	Otis Reese IV (FA)		
			OLB	Thomas Rush (FA)		
			K	Trey Wolff (FA)		
			DB C	Alonzo Davis (FA) James Empey (FA)		
			DB	Eric Garror (FA)		
			WR	Gavin Holmes (FA)		
			WR	Kearis Jackson (FA)		
			DB	Armani Marsh (FA)		
			TE	Alizé Mack (FA)		
			DT	Jaleel Johnson (FA)		
			WR S	DeAndre Hopkins (FA)		
			OL	A.J. Moore Jr. (FA) Chris Hubbard (FA)		
			C/G	Jimmy Murray (FA)		
			Т	Justin Murray (FA)		
2022	WR	Treylon Burks (1)	СВ	Tre Avery (FA)		
	CB	Roger McCreary (2)	RB	Julius Chestnut (FA)		
	OL	Nicholas Petit-Frere (3a)	LB	Jack Gibbens (FA)		
	QB	Malik Willis (3b)	C/G	Xavier Newman (FA)		
	RB TE	Hassan Haskins (4a) Chig Okonkwo (4b)	P TE	Ryan Stonehouse (FA) Kevin Rader (FA)		
	WR	Kyle Philips (5)	DB	Josh Thompson (FA)		
	LB	Chance Campbell (6b)	RB	Jonathan Ward (FA)		
		. ,	S	Mike Brown (FA)		
2021	СВ	Caleb Farley (1)	DL	Denico Autry (UFA-IND)	C/G	Corey Levin (W-NYJ)
	OL	Dillon Radunz (2)	LS	Morgan Cox (UFA-BAL)	1	•
	LB	Monty Rice (3a)	DT	Naquan Jones (FA)	1	
	CB	Elijah Molden (3b)	G	Jordan Roos (FA)	1	
	OLB WR	Rashad Weaver (4b) Racey McMath (6a)				
2020			0/0	Agran Brawer (FA)		
2020	CB CB	Kristian Fulton (2) Chris Jackson (7b)	G/C DT	Aaron Brewer (FA) Teair Tart (FA)		
	CB	OTITIS JACKSUII (TD)	WR	Nick Westbrook-Ikhine (FA)		
2019	DT	Jeffery Simmons (1)			QB	Ryan Tannehill (T-MIA)
_0.0	S	Amani Hooker (4)			QD	ryan familiani (TivilA)
2018	OLB	Harold Landry III (2)				
2016	RB	Derrick Henry (2c)				
	S	Kevin Byard (3)				
As of Aug.	7 2023					
o.,g.	. , _020					

		TE	NNFS!	SEE T	ITANS PO	OSIT	IONAL ROSTER -	OFFENSE				
			MINEO		IIAITOI	JOI11	IONALICOTER	OTTENOL				
QUARTERBACKS (3)												
8	Levis, Will	QB	6-4	229	6/27/99	R	Kentucky	Madison, Conn.	D2-'23			
17	Tannehill, Ryan	QB	6-4	217	7/27/88	12	Texas A&M	Big Spring, Texas	T (MIA)-'19			
7	Willis, Malik	QB	6-1	219	5/25/99	2	Liberty	Atlanta, Ga.	D3b-'22			
DUNA	IINO DACKO (E)											
36	IING BACKS (5) Chestnut, Julius	RB	5-11	228	10/26/00	2	Sacred Heart	Bowie, Md.	FA-'22			
36 25	Haskins, Hassan	RB	6-2	228	11/26/99	2	Michigan	St. Louis, Mo.	D4a-'22			
22	Henry, Derrick	RB	6-3	247	1/4/94	8	Alabama	Yulee, Fla.	D4a-22 D2c-'16			
32	Spears, Tyjae	RB	5-11	195	6/15/01	R	Tulane	Ponchatoula, La.	D3-'23			
33	Ward, Jonathan	RB	6-0	202	9/30/97	4	Central Michigan	Kankakee, III.	FA-'22			
00	rraid, condition	110	0 0	202	0,00,01		Contrai Mioringani	ramanos, m.	.,, 22			
WIDE	RECEIVERS (12)											
16	Burks, Treylon	WR	6-2	225	3/23/00	2	Arkansas	Warren, Ark.	D1-'22			
14	Dowell, Colton	WR	6-3	212	4/19/99	R	Tennessee-Martin	Lebanon, Tenn.	D7-'23			
82	Harrison, Tre'Shaun	WR	5-11	188	6/26/00	R	Oregon State	Seattle, Wash.	FA-'23			
84	Holmes, Gavin	WR	5-10	200	9/29/98	R	Baylor	Justin, Texas	FA-'23			
10	Hopkins, DeAndre	WR	6-1	212	6/6/92	11	Clemson	Central, S.C.	FA-'23			
5	Jackson, Kearis	WR	5-11	196	12/9/99	R	Georgia	Fort Valley, Ga.	FA-'23			
12	Kinsey, Mason	WR	5-11	200	8/29/98	1	Berry College	Demorest, Ga.	FA-'21			
13	McMath, Racey	WR	6-3	217	6/14/99	3	Louisiana State	New Orleans, La.	D6a-'21			
11	Moore, Chris	WR	6-1	200	6/16/93	8	Cincinnati	Tampa, Fla.	UFA (HOU)-'23			
18	Philips, Kyle	WR	5-11	189	6/17/99	2	UCLA	San Marcos, Calif.	D5-'22			
80	Roberson Jr., Reggie	WR	5-11	205	10/14/98	1	Southern Methodist	Desoto, Texas	FA-'22			
15	Westbrook-Ikhine, Nick	WR	6-2	211	3/21/97	4	Indiana	Lake Mary, Fla.	FA-'20			
TIOLIT	F ENDO (7)											
	FENDS (7)	<b>T</b> E	C 4	054	2/20/07	4	Natus Dames	Las Vanas Nav	EA 100			
87	Mack, Alizé	TE TE	6-4 6-6	251 253	3/29/97 5/5/97	1 1	Notre Dame	Las Vegas, Nev.	FA-'23 FA-'22			
89 85	Odukoya, Thomas Okonkwo, Chig	TE	6-3	238	9/8/99	2	Eastern Michigan Maryland	Almere, Netherlands Powder Springs, Ga.	D4b-'22			
86	Rader, Kevin	TE	6-4	250	4/26/95	3	Youngstown State	Pittsburgh, Pa.	FA-'22			
83	Rigg, Justin	TE	6-6	259	3/13/98	1	Kentucky	Springboro, Ohio	FA-'23			
88	Wesco, Trevon	TE	6-3	267	9/12/95	5	West Virginia	Martinsburg, W.Va.	UFA (CHI)-'23			
81	Whyle, Josh	TE	6-7	248	9/8/99	R	Cincinnati	Cincinnati, Ohio	D5-'23			
٠.	,,				0,0,00	• •	0	omoniman, omo	20 20			
CENT	ERS (3)											
55	Brewer, Aaron	G/C	6-1	295	10/28/97	4	Texas State	Dallas, Texas	FA-'20			
62	Levin, Corey	C/G	6-4	307	8/12/94	5	Chattanooga	Dacula, Ga.	FA-'21			
67	Newman, Xavier	C/G	6-2	297	8/4/99	1	Baylor	Desoto, Texas	FA-'22			
GUAF	RDS (6)											
60	Brunskill, Daniel	OL	6-5	300	1/27/94	5	San Diego State	Valley Center, Calif.	UFA (SF)-'23			
72	Leglue, John	OL	6-7	310	4/17/96	2	Tulane	Alexandria, La.	FA-'23			
64	Murray, Jimmy	C/G	6-5	318	5/5/95	3	Holy Cross	Wilmette, III.	FA-'23			
75 70	Radunz, Dillon	OL	6-6	301	3/28/98	3	North Dakota State	Becker, Minn.	D2-'21			
70 77	Roos, Jordan	G OL	6-3 6-4	302	7/6/93	4	Purdue	Celina, Texas	FA-'21 D1-'23			
77	Skoronski, Peter	OL	0-4	313	7/31/01	R	Northwestern	Park Ridge, III.	D1-23			
TACK	LES (8)											
71	Dillard, Andre	Т	6-5	315	10/3/95	5	Washington State	Woodinville, Wash.	UFA (PHI)-'23			
79	Duncan, Jaelyn	OL	6-6	306	7/8/00	R	Maryland	New Carrollton, Md.	D6-'23			
66	Hubbard, Chris	OL	6-4	295	4/23/91	10	Alabama-Birmingham	Columbus, Ga.	FA-'23			
68	Johnson, Zack	OL	6-6	301	1/19/97	1	North Dakota State	Blaine, Minn.	FA-'22			
73	Murray, Justin	Т	6-5	315	4/19/93	6	Cincinnati	Cincinnati, Ohio	FA-'23			
61	Ojukwu, John	OL	6-5	309	1/9/99	R	Boise State	Boise, Idaho	FA-'23			
78	Petit-Frere, Nicholas	OL	6-5	316	9/15/99	2	Ohio State	Tampa, Fla.	D3a-'22			
76	Rupcich, Andrew	OL	6-6	318	4/1/99	1	Culver-Stockton	Wonder Lake, III.	FA-'22			
LONG	SNAPPER (1)											
46	Cox, Morgan	LS	6-4	233	4/26/86	14	Tennessee	Collierville, Tenn.	UFA (BAL)-'21			
	EKICKERS (2)	.,	= .	,	4444				m			
6	Shudak, Caleb	K	5-7	177	11/19/97	1	lowa	Council Bluffs, Iowa	FA-'22			
40	Wolff, Trey	K	6-4	205	2/22/00	R	Texas Tech	Spring, Texas	FA-'23			

TennesseeTitans.com/Media

	TENNESSEE TITANS POSITIONAL ROSTER - DEFENSE										
DEFENSIVE LINEMEN (9)											
96	Autry, Denico	DL	6-5	285	7/15/90	10	Mississippi State	Albemarle, N.C.	LIEA (INID) 124		
91	Brown, Shakel	DT	6-3	295	12/4/98	R	• •	Miami, Fla.	UFA (IND)-'21 FA-'23		
94	Johnson, Jaleel	DT	6-3	316	7/12/94	7	Troy Iowa	Brooklyn, N.Y.	FA-23 FA-'23		
	·	DT				3		• .	FA-23 FA-'21		
90	Jones, Naquan		6-3	313	2/5/98		Michigan State	Evanston, III.			
69	McLendon Jr., TK	DE	6-4	275	2/27/99	R	Eastern Kentucky	Soperton, Ga.	FA-'23		
92	Peevy, Jayden	DT NT	6-5	308	9/3/99	1	Texas A&M	Bellaire, Texas	FA-'22		
72	Shelvin, Tyler		6-3	346	7/22/98	2	Louisiana State	Lafayette, La.	FA-'23		
98	Simmons, Jeffery	DL	6-4	305	7/28/97	5	Mississippi State	Macon, Miss.	D1-'19		
93	Tart, Teair	DT	6-2	304	2/28/97	4	Florida International	Philadelphia, Pa.	FA-'20		
LINE	BACKERS (14)										
2	Al-Shaair, Azeez	LB	6-2	228	8/4/97	5	Florida Atlantic	Tampa, Fla.	UFA (SF)-'23		
45	Campbell, Chance	LB	6-2	232	10/8/99	2	Mississippi	Ellicott City, Md.	D6b-'22		
50	Gibbens, Jack	LB	6-3	242	11/24/98	1	Minnesota	Bulverde, Texas	FA-'22		
57	Gifford, Luke	LB	6-3	243	8/28/95	5	Nebraska	Lincoln, Neb.	UFA (DAL)-'23		
49	Key, Arden	OLB	6-5	240	5/3/96	6	Louisiana State	Atlanta, Ga.	UFA (JAX)-'23		
58	Landry III, Harold	OLB	6-2	252	6/5/96	6	Boston College	Spring Lake, N.C.	D2-'18		
52	McCloud, Zach	OLB	6-2	235	4/22/98	1	Miami (Fla.)	Lantana, Fla.	FA-'22		
42	Murphy, Caleb	OLB	6-3	254	12/15/99	R	Ferris State	Dowagiac, Mich.	FA-'23		
47	Niemann, Ben	LB	6-2	235	7/27/95	6	Iowa	Sycamore, III.	UFA (ARZ)-'23		
59	Okuayinonu, Sam	OLB	6-1	269	5/1/98	2	Maryland	Lowell, Mass.	FA-'22		
41	Reese IV, Otis	LB	6-3	214	7/2/98	R	Mississippi	Leesburg, Ga.	FA-'23		
56	Rice, Monty	LB	6-0	233	1/8/99	3	Georgia	Huntsville, Ala.	D3a-'21		
48	Rush, Thomas	OLB	6-3	251	1/31/00	R	Minnesota	Marysville, Ohio	FA-'23		
99	Weaver, Rashad	OLB	6-4	259	11/10/97	3	Pittsburgh	Fort Lauderdale, Fla.	D4b-'21		
CORI	NERBACKS (12)										
23	Avery, Tre	СВ	5-11	181	2/26/97	2	Rutgers	Baltimore, Md.	FA-'22		
28	Carter, Shyheim	DB	5-10	194	12/15/97	1	Alabama	Kentwood, La.	FA-'22		
3	Farley, Caleb	CB	6-2	197	11/2/98	3	Virginia Tech	Maiden, N.C.	D1-'21		
26	Fulton, Kristian	CB	5-11	197	9/3/98	4	Louisiana State	New Orleans, La.	D2-'20		
33	Garror, Eric	DB	5-8	174	3/31/00	R	Louisiana-Lafayette	Mobile, Ala.	FA-'23		
35	Jackson, Chris	DB	5-10	193	4/13/98	4	Marshall	Tallahassee, Fla.	D7b-'20		
36	Jones Jr., Steven	СВ	5-10	188	1/1/99	R	Appalachian State	Rockingham, N.C.	FA-'23		
40	Kendall, Anthony	СВ	5-10	177	12/17/99	R	Baldwin Wallace	Port Richey, Fla.	FA-'23		
25	Marsh, Armani	DB	5-9	182	2/17/99	R	Washington State	Spokane, Wash.	FA-'23		
21	McCreary, Roger	СВ	5-11	190	2/10/00	2	Auburn	Mobile, Ala.	D2-'22		
24	Molden, Elijah	СВ	5-10	192	1/30/99	3	Washington	West Linn, Ore.	D3b-'21		
0	Murphy-Bunting, Sean	СВ	6-0	195	6/19/97	5	Central Michigan	Macomb, Mich.	UFA (TB)-'23		
CAFE							-				
	TIES (8)	c	6.4	045	417100	4	Miami (Ohi-)	Crand Danida Miala	EA 100		
44	Brown, Mike	S	6-1	215	4/7/99	1	Miami (Ohio) Middle Tennessee State	Grand Rapids, Mich.	FA-'22		
31	Byard, Kevin	S	5-11	212	8/17/93	8		, -	D3-'16		
38	Davis, Alonzo	DB	6-1	203	12/30/98	R	Northern Arizona	Los Angeles, Calif.	FA-'23		
37	Hooker, Amani	S	5-11	210	6/14/98	5	lowa	Minneapolis, Minn.	D4-'19		
39	Jackson, Matthew	S	6-1	209	11/9/98	R	Eastern Kentucky	Nashville, Tenn.	FA-'23		
30	Jones, Tyreque	S	6-2	195	1/4/99	R	Boise State	San Bernardino, Calif.	FA-'23		
20	Moore Jr., A.J.	S	5-11	200	12/15/95	6	Mississippi	Bassfield, Miss.	FA-'23		
29	Thompson, Josh	DB	6-0	194	10/20/98	2	Texas	Nacogdoches, Texas	FA-'22		
PUN1	TERS (1)										
4	Stonehouse, Ryan	Р	5-10	193	5/11/99	2	Colorado State	La Verne, Calif.	FA-'22		

As of Aug. 7, 2023

0	NAME	DOC					LPHABETICAL		ACOLUBED
0.	NAME Al-Shaair, Azeez	POS.	HT. 6-2	WT. 228	BIRTHDATE 8/4/97	<b>EXP.</b> 5	COLLEGE Florida Atlantic	HOMETOWN Tampa, Fla.	UFA (SF)-'23
6	Autry, Denico	DL	6-5	285	7/15/90	10	Mississippi State	Albemarle, N.C.	UFA (IND)-'21
3	Avery, Tre	CB	5-11	181	2/26/97	2	Rutgers	Baltimore, Md.	FA-'22
5	Brewer, Aaron	G/C	6-1	295	10/28/97	4	Texas State	Dallas, Texas	FA-'20
	Brown, Mike Brown, Shakel	S DT	6-1 6-3	215 295	4/7/99 12/4/98	1 R	Miami (Ohio) Troy	Grand Rapids, Mich. Miami, Fla.	FA-'22 FA-'23
1	Brunskill, Daniel	OL	6-5	300	1/27/94	5	San Diego State	Valley Center, Calif.	UFA (SF)-'23
3	Burks, Treylon	WR	6-2	225	3/23/00	2	Arkansas	Warren, Ark.	D1-'22
1	Byard, Kevin	S	5-11	212	8/17/93	8	Middle Tennessee State	Lithonia, Ga.	D3-'16
5	Campbell, Chance	LB	6-2	232	10/8/99	2	Mississippi	Ellicott City, Md.	D6b-'22
3	Carter, Shyheim	DB	5-10	194	12/15/97	1	Alabama	Kentwood, La.	FA-'22
30 2	Chestnut, Julius	RB LS	5-11	228	10/26/00 4/26/86	2	Sacred Heart	Bowie, Md. Collierville, Tenn.	FA-'22
6 8	Cox, Morgan Davis, Alonzo	DB	6-4 6-1	233 203	12/30/98	14 R	Tennessee Northern Arizona	Los Angeles, Calif.	UFA (BAL)-'21 FA-'23
1	Dillard, Andre	T	6-5	315	10/3/95	5	Washington State	Woodinville, Wash.	UFA (PHI)-'23
1	Dowell, Colton	WR	6-3	212	4/19/99	R	Tennessee-Martin	Lebanon, Tenn.	D7-'23
9	Duncan, Jaelyn	OL	6-6	306	7/8/00	R	Maryland	New Carrollton, Md.	D6-'23
3	Fulton, Kristian	CB	5-11	197	9/3/98	4	Louisiana State	New Orleans, La.	D2-'20
d	Garror, Eric	DB	5-8	174	3/31/00	R	Louisiana-Lafayette	Mobile, Ala.	FA-'23
,	Gibbens, Jack	LB LB	6-3	242	11/24/98	<u>1</u> 5	Minnesota	Bulverde, Texas	FA-'22
7	Gifford, Luke Harrison, Tre'Shaun	WR	6-3 5-11	243 188	8/28/95 6/26/00	s R	Nebraska Oregon State	Lincoln, Neb. Seattle, Wash.	UFA (DAL)-'23 FA-'23
io	Haskins, Hassan	RB	6-2	228	11/26/99	2	Michigan	St. Louis, Mo.	D4a-'22
2	Henry, Derrick	RB	6-3	247	1/4/94	8	Alabama	Yulee, Fla.	D2c-'16
	Holmes, Gavin	WR	5-10	200	9/29/98	R	Baylor	Justin, Texas	FA-'23
	Hooker, Amani	S	5-11	210	6/14/98	5	lowa	Minneapolis, Minn.	D4-'19
	Hopkins, DeAndre	WR	6-1	212	6/6/92	11	Clemson	Central, S.C.	FA-'23
5	Hubbard, Chris	OL	6-4	295	4/23/91	10	Alabama-Birmingham	Columbus, Ga.	FA-'23
	Jackson, Chris	DB WR	5-10	193	4/13/98	4	Marshall	Tallahassee, Fla.	D7b-'20
)	Jackson, Kearis Jackson, Matthew	S	5-11 6-1	196 209	12/9/99 11/9/98	R R	Georgia Eastern Kentucky	Fort Valley, Ga. Nashville, Tenn.	FA-'23 FA-'23
	Jackson, Matthew Johnson, Jaleel	S DT	6-3	316	7/12/94	7	lowa	Brooklyn, N.Y.	FA-'23
	Johnson, Zack	OL	6-6	301	1/19/97	1	North Dakota State	Blaine, Minn.	FA-'22
	Jones, Naquan	DT	6-3	313	2/5/98	3	Michigan State	Evanston, III.	FA-'21
d	Jones Jr., Steven	СВ	5-10	188	1/1/99	R	Appalachian State	Rockingham, N.C.	FA-'23
	Jones, Tyreque	S	6-2	195	1/4/99	R	Boise State	San Bernardino, Calif.	FA-'23
d	Kendall, Anthony	CB	5-10	177	12/17/99	R	Baldwin Wallace	Port Richey, Fla.	FA-'23
	Key, Arden Kinsey, Mason	OLB WR	6-5 5-11	240 200	5/3/96 8/29/98	6 1	Louisiana State Berry College	Atlanta, Ga. Demorest, Ga.	UFA (JAX)-'23 FA-'21
	Landry III, Harold	OLB	6-2	252	6/5/96	6	Boston College	Spring Lake, N.C.	D2-'18
0	Leglue, John	OL	6-7	310	4/17/96	2	Tulane	Alexandria, La.	FA-'23
	Levin, Corey	C/G	6-4	307	8/12/94	5	Chattanooga	Dacula, Ga.	FA-'21
	Levis, Will	QB	6-4	229	6/27/99	R	Kentucky	Madison, Conn.	D2-'23
	Mack, Alizé	TE	6-4	251	3/29/97	1	Notre Dame	Las Vegas, Nev.	FA-'23
id	Marsh, Armani	DB	5-9	182	2/17/99	R	Washington State	Spokane, Wash.	FA-'23
2	McCloud, Zach	OLB CB	6-2 5-11	235 190	4/22/98 2/10/00	1 2	Miami (Fla.) Auburn	Lantana, Fla. Mobile, Ala.	FA-'22 D2-'22
	McCreary, Roger McLendon Jr., TK	DE	6-4	275	2/10/00	Z R	Eastern Kentucky	Soperton, Ga.	FA-'23
3	McMath, Racey	WR	6-3	217	6/14/99	3	Louisiana State	New Orleans, La.	D6a-'21
	Molden, Elijah	CB	5-10	192	1/30/99	3	Washington	West Linn, Ore.	D3b-'21
)	Moore Jr., A.J.	S	5-11	200	12/15/95	6	Mississippi	Bassfield, Miss.	FA-'23
	Moore, Chris	WR	6-1	200	6/16/93	8	Cincinnati	Tampa, Fla.	UFA (HOU)-'23
	Murphy, Caleb	OLB	6-3	254	12/15/99	R	Ferris State	Dowagiac, Mich.	FA-'23
	Murphy-Bunting, Sean	CB	6-0	195	6/19/97	5 3	Central Michigan	Macomb, Mich.	UFA (TB)-'23
3	Murray, Jimmy Murray, Justin	C/G T	6-5 6-5	318 315	5/5/95 4/19/93	6	Holy Cross Cincinnati	Wilmette, III. Cincinnati, Ohio	FA-'23 FA-'23
,	Newman, Xavier	C/G	6-2	297	8/4/99	1	Baylor	Desoto, Texas	FA-'22
,	Niemann, Ben	LB	6-2	235	7/27/95	6	lowa	Sycamore, III.	UFA (ARZ)-'23
	Odukoya, Thomas	TE	6-6	253	5/5/97	1	Eastern Michigan	Almere, Netherlands	FA-'22
	Ojukwu, John	OL	6-5	309	1/9/99	R	Boise State	Boise, Idaho	FA-'23
	Okonkwo, Chig	TE	6-3	238	9/8/99	2	Maryland	Powder Springs, Ga.	D4b-'22
	Okuayinonu, Sam	OLB	6-1	269	5/1/98	2	Maryland	Lowell, Mass.	FA-'22
	Peevy, Jayden	DT	6-5	308	9/3/99	1 2	Texas A&M	Bellaire, Texas	FA-'22
	Petit-Frere, Nicholas Philips, Kyle	OL WR	6-5 5-11	316 189	9/15/99 6/17/99	2	Ohio State UCLA	Tampa, Fla. San Marcos, Calif.	D3a-'22 D5-'22
	Rader, Kevin	TE	6-4	250	4/26/95	3	Youngstown State	Pittsburgh, Pa.	FA-'22
	Reese IV, Otis	LB	6-3	214	7/2/98	R	Mississippi	Leesburg, Ga.	FA-'23
	Rice, Monty	LB	6-0	233	1/8/99	3	Georgia	Huntsville, Ala.	D3a-'21
	Rigg, Justin	TE	6-6	259	3/13/98	1	Kentucky	Springboro, Ohio	FA-'23
	Roberson Jr., Reggie	WR	5-11	205	10/14/98	1	Southern Methodist	Desoto, Texas	FA-'22
	Roos, Jordan	G	6-3	302	7/6/93	4	Purdue	Celina, Texas	FA-'21
	Rupcich, Andrew Rush, Thomas	OL OLB	6-6 6-3	318 251	4/1/99 1/31/00	1 R	Culver-Stockton Minnesota	Wonder Lake, III. Marysville, Ohio	FA-'22 FA-'23
d	Shelvin, Tyler	NT	6-3	346	7/22/98	2	Louisiana State	Lafayette, La.	FA-'23
-	Shudak, Caleb	K	5-7	177	11/19/97	1	lowa	Council Bluffs, Iowa	FA-23 FA-'22
	Simmons, Jeffery	DT	6-4	305	7/28/97	5	Mississippi State	Macon, Miss.	D1-'19
	Skoronski, Peter	OL	6-4	313	7/31/01	R	Northwestern	Park Ridge, III.	D1-'23
	Spears, Tyjae	RB	5-11	195	6/15/01	R	Tulane	Ponchatoula, La.	D3-'23
	Stonehouse, Ryan	P	5-10	193	5/11/99	2	Colorado State	La Verne, Calif.	FA-'22
	Tannehill, Ryan	QB DT	6-4	217	7/27/88	12	Texas A&M	Big Spring, Texas	T (MIA)-'19
0	Tart, Teair Ward, Jonathan	RB	6-2 6-0	304 202	2/28/97 9/30/97	4 4	Florida International Central Michigan	Philadelphia, Pa. Kankakee, III.	FA-'20 FA-'22
0	Weaver, Rashad	OLB	6-4	202 259	11/10/97	3	Pittsburgh	Fort Lauderdale, Fla.	D4b-'21
	Wesco, Trevon	TE	6-3	267	9/12/95	5	West Virginia	Martinsburg, W.Va.	UFA (CHI)-'23
	Westbrook-Ikhine, Nick	WR	6-2	211	3/21/97	4	Indiana	Lake Mary, Fla.	FA-'20
	Whyle, Josh	TE	6-7	248	9/8/99	R	Cincinnati	Cincinnati, Ohio	D5-'23
	Willis, Malik	QB	6-1	219	5/25/99	2	Liberty	Atlanta, Ga.	D3b-'22
s	Wolff, Trey	K	6-4	205	2/22/00	R	Texas Tech	Spring, Texas	FA-'23
IYS	ICALLY UNABLE TO PERFOR				4410100	6	Amount T	Maria Ma	D4 IC4
	Farley, Caleb	CB	6-2	197	11/2/98	3	Virginia Tech	Maiden, N.C.	D1-'21
	Radunz, Dillon FOOTBALL ILLNESS (1):	OL	6-6	301	3/28/98	3	North Dakota State	Becker, Minn.	D2-'21
44"		DB	6-0	194	10/20/98	2	Texas	Nacogdoches, Texas	FA-'22
	Thompson, Josh								

HEAD COACH: MIKE VRABEL

ASSISTANT COACHES: SHANE BOWEN (defensive coordinator), TIM KELLY (offensive coordinator), CRAIG AUKERMAN (assistant head coach/special teams coordinator), BRIAN BELL (assistant director of sports performance), SCOTT BOOKER (safeties), KYLAN BUTLER (offensive assistant), RYAN CROW (outside linebackers), TONY DEWS (tight ends), JUSTIN HAMILTON (defensive quality control), CHRIS (defensive pass game coordinator/cornerbacks), JASON HOUGHTALING (offensive line), MATT JONES (offensive line assistant), BOBBY KING (inside linebackers), ZAK KUHR (inside linebackers assistant), ANTHONY LEVINE (special teams assistant), LORI LOCUST (defensive quality control), CHARLES LONDON (pass game coordinator/quarterbacks), CLINTON McMILLAN (defensive ineine) assistant), ROB MOORE (wide receivers), PAT O'HARA (passing game analyst), JUSTIN OUTTEN (run game coordinator/running backs), FRANK PIRAINO (director of sports performance), TOM QUINN (special teams assistant), LOKE STOCKER (offensive assistant), JOHN STREICHER (director of football administration), MIKE SULLIVAN (assistant offensive line), TERRELL WILLIAMS (assistant offensive line) (assistant head coach - defense/defensive line)

Page 100

TennesseeTitans.com/Media

	TENNESSEE TITANS NUMERICAL ROSTER										
NO	NAME	POS.	HT.	WT.	AGE	EXP.	COLLEGE	HOMETOWN	ACQUIRED		
<b>NO.</b>	Sean Murphy-Bunting	CB	6-0	195	26	5	College Central Michigan	Macomb, Mich.	UFA (TB)-'23		
2	Azeez Al-Shaair	LB	6-2	228	26	5	Florida Atlantic	Tampa, Fla.	UFA (SF)-'23		
4	Ryan Stonehouse	P	5-10	193	24	2	Colorado State	La Verne, Calif.	FA-'22		
5 6	Kearis Jackson Caleb Shudak	WR K	5-11 5-7	196 177	23 25	R 1	Georgia Iowa	Fort Valley, Ga. Council Bluffs, Iowa	FA-'23 FA-'22		
7	Malik Willis	QB	6-1	219	24	2	Liberty	Atlanta, Ga.	D3b-'22		
8	Will Levis	QB	6-4	229	24	R	Kentucky	Madison, Conn.	D2-'23		
10 11	DeAndre Hopkins Chris Moore	WR WR	6-1 6-1	212 200	31 30	11 8	Clemson Cincinnati	Central, S.C. Tampa, Fla.	FA-'23 UFA (HOU)-'23		
12	Mason Kinsey	WR	5-11	200	24	1	Berry College	Demorest, Ga.	FA-'21		
13	Racey McMath	WR	6-3	217	24	3	Louisiana State	New Orleans, La.	D6a-'21		
14 15	Colton Dowell Nick Westbrook-Ikhine	WR WR	6-3 6-2	212 211	24 26	R 4	Tennessee-Martin Indiana	Lebanon, Tenn. Lake Mary, Fla.	D7-'23 FA-'20		
16	Treylon Burks	WR	6-2	225	23	2	Arkansas	Warren, Ark.	D1-'22		
17	Ryan Tannehill	QB	6-4	217	35	12	Texas A&M	Big Spring, Texas	T (MIA)-'19		
18 20	Kyle Philips A.J. Moore Jr.	WR S	5-11 5-11	189 200	24 27	2 6	UCLA Mississippi	San Marcos, Calif. Bassfield, Miss.	D5-'22 FA-'23		
21	Roger McCreary	СВ	5-11	190	23	2	Auburn	Mobile, Ala.	D2-'22		
22	Derrick Henry	RB	6-3	247	29	8	Alabama	Yulee, Fla.	D2c-'16		
23 24	Tre Avery Elijah Molden	CB CB	5-11 5-10	181 192	26 24	3	Rutgers Washington	Baltimore, Md. West Linn, Ore.	FA-'22 D3b-'21		
250	Hassan Haskins	RB	6-2	228	23	2	Michigan	St. Louis, Mo.	D4a-'22		
25d	Armani Marsh	DB	5-9	182	24	R	Washington State	Spokane, Wash.	FA-'23		
26	Kristian Fulton	CB	5-11	197	24	4	Louisiana State Alabama	New Orleans, La.	D2-'20		
28 30	Shyheim Carter Tyreque Jones	DB S	5-10 6-2	194 195	25 24	1 R	Boise State	Kentwood, La. San Bernardino, Calif.	FA-'22 FA-'23		
31	Kevin Byard	S	5-11	212	29	8	Middle Tennessee State	Lithonia, Ga.	D3-'16		
32	Tyjae Spears	RB	5-11	195	22	R	Tulane	Ponchatoula, La.	D3-'23		
33d 33o	Eric Garror Jonathan Ward	DB RB	5-8 6-0	174 202	23 25	R 4	Louisiana-Lafayette Central Michigan	Mobile, Ala. Kankakee, III.	FA-'23 FA-'22		
35	Chris Jackson	DB	5-10	193	25	4	Marshall	Tallahassee, Fla.	D7b-'20		
360	Julius Chestnut	RB	5-11	228	22	2	Sacred Heart	Bowie, Md.	FA-'22		
36d	Steven Jones Jr.	CB S	5-10 5-11	188 210	24 25	R 5	Appalachian State	Rockingham, N.C.	FA-'23 D4-'19		
37 38	Amani Hooker Alonzo Davis	DB	5-11 6-1	203	25 24	s R	Iowa Northern Arizona	Minneapolis, Minn. Los Angeles, Calif.	FA-'23		
39	Matthew Jackson	S	6-1	209	24	R	Eastern Kentucky	Nashville, Tenn.	FA-'23		
40d	Anthony Kendall	CB	5-10	177	23	R	Baldwin Wallace	Port Richey, Fla.	FA-'23		
40s 41	Trey Wolff Otis Reese IV	K LB	6-4 6-3	205 214	23 25	R R	Texas Tech Mississippi	Spring, Texas Leesburg, Ga.	FA-'23 FA-'23		
42	Caleb Murphy	OLB	6-3	254	23	R	Ferris State	Dowagiac, Mich.	FA-'23		
44	Mike Brown	S	6-1	215	24	1	Miami (Ohio)	Grand Rapids, Mich.	FA-'22		
45 46	Chance Campbell Morgan Cox	LB LS	6-2 6-4	232 233	23 37	2 14	Mississippi Tennessee	Ellicott City, Md. Collierville, Tenn.	D6b-'22 UFA (BAL)-'21		
47	Ben Niemann	LB	6-2	235	28	6	lowa	Sycamore, III.	UFA (ARZ)-'23		
48	Thomas Rush	OLB	6-3	251	23	R	Minnesota	Marysville, Ohio	FA-'23		
49 50	Arden Key	OLB LB	6-5 6-3	240 242	27 24	6 1	Louisiana State	Atlanta, Ga. Bulverde, Texas	UFA (JAX)-'23 FA-'22		
52	Jack Gibbens Zach McCloud	OLB	6-3 6-2	235	24 25	1	Minnesota Miami (Fla.)	Lantana, Fla.	FA-22 FA-'22		
55	Aaron Brewer	G/C	6-1	295	25	4	Texas State	Dallas, Texas	FA-'20		
56	Monty Rice	LB	6-0	233	24	3	Georgia	Huntsville, Ala.	D3a-'21		
57 58	Luke Gifford Harold Landry III	LB OLB	6-3 6-2	243 252	27 27	5 6	Nebraska Boston College	Lincoln, Neb. Spring Lake, N.C.	UFA (DAL)-'23 D2-'18		
59	Sam Okuayinonu	OLB	6-1	269	25	2	Maryland	Lowell, Mass.	FA-'22		
60	Daniel Brunskill	OL	6-5	300	29	5	San Diego State	Valley Center, Calif.	UFA (SF)-'23		
61 62	John Ojukwu Corey Levin	OL C/G	6-5 6-4	309 307	24 28	8 5	Boise State Chattanooga	Boise, Idaho Dacula, Ga.	FA-'23 FA-'21		
64	Jimmy Murray	C/G	6-5	318	28	3	Holy Cross	Wilmette, III.	FA-'23		
66	Chris Hubbard	OL	6-4	295	32	10	Alabama-Birmingham	Columbus, Ga.	FA-'23		
67	Xavier Newman Zack Johnson	C/G OL	6-2	297 301	24 26	1 1	Baylor North Dakota State	Desoto, Texas	FA-'22 FA-'22		
68 69	TK McLendon Jr.	DE	6-6 6-4	275	24	R	Eastern Kentucky	Blaine, Minn. Soperton, Ga.	FA-22 FA-'23		
70	Jordan Roos	G	6-3	302	30	4	Purdue	Celina, Texas	FA-'21		
71	Andre Dillard	T	6-5	315	27	5	Washington State	Woodinville, Wash.	UFA (PHI)-'23		
72o 72d	John Leglue Tyler Shelvin	OL NT	6-7 6-3	310 346	27 25	2	Tulane Louisiana State	Alexandria, La. Lafayette, La.	FA-'23 FA-'23		
73	Justin Murray	Т	6-5	315	30	6	Cincinnati	Cincinnati, Ohio	FA-'23		
76	Andrew Rupcich	OL	6-6	318	24	1	Culver-Stockton	Wonder Lake, III.	FA-'22		
77 78	Peter Skoronski Nicholas Petit-Frere	OL OL	6-4 6-5	313 316	22 23	R 2	Northwestern Ohio State	Park Ridge, III. Tampa, Fla.	D1-'23 D3a-'22		
78 79	Jaelyn Duncan	OL	6-6	306	23	Z R	Maryland	таттра, гта. New Carrollton, Md.	D3a-22 D6-'23		
80	Reggie Roberson Jr.	WR	5-11	205	24	1	Southern Methodist	Desoto, Texas	FA-'22		
81	Josh Whyle Tre'Shaun Harrison	TE WR	6-7 5-11	248 188	23	R	Cincinnati Oregon State	Cincinnati, Ohio Seattle, Wash.	D5-'23		
82 83	Justin Rigg	TE	5-11 6-6	188 259	23 25	R 1	Cregon State Kentucky	Seattle, Wash. Springboro, Ohio	FA-'23 FA-'23		
84	Gavin Holmes	WR	5-10	200	24	R	Baylor	Justin, Texas	FA-'23		
85	Chig Okonkwo	TE	6-3	238	23	2	Maryland	Powder Springs, Ga.	D4b-'22		
86 87	Kevin Rader Alizé Mack	TE TE	6-4 6-4	250 251	28 26	3 1	Youngstown State Notre Dame	Pittsburgh, Pa. Las Vegas, Nev.	FA-'22 FA-'23		
88	Trevon Wesco	TE	6-3	267	27	5	West Virginia	Martinsburg, W.Va.	UFA (CHI)-'23		
89	Thomas Odukoya	TE	6-6	253	26	1	Eastern Michigan	Almere, Netherlands	FA-'22		
90 91	Naquan Jones Shakel Brown	DT DT	6-3 6-3	313 295	25 24	3 R	Michigan State Troy	Evanston, III. Miami, Fla.	FA-'21 FA-'23		
92	Jayden Peevy	DT	6-5	295 308	23	1	Texas A&M	Bellaire, Texas	FA-23 FA-'22		
93	Teair Tart	DT	6-2	304	26	4	Florida International	Philadelphia, Pa.	FA-'20		
94	Jaleel Johnson	DT	6-3	316	29	7	lowa Minainai Chaha	Brooklyn, N.Y.	FA-'23		
96 98	Denico Autry Jeffery Simmons	DL DT	6-5 6-4	285 305	33 26	10 5	Mississippi State Mississippi State	Albemarle, N.C. Macon, Miss.	UFA (IND)-'21 D1-'19		
99	Rashad Weaver	OLB	6-4	259	25	3	Pittsburgh	Fort Lauderdale, Fla.	D4b-'21		
	ICALLY UNABLE TO PERFO						V		D4 104		
3 75	Caleb Farley Dillon Radunz	CB OL	6-2 6-6	197 301	24 25	3	Virginia Tech North Dakota State	Maiden, N.C. Becker, Minn.	D1-'21 D2-'21		
	FOOTBALL ILLNESS (1):	OL	0-0	JU I	۷۵		NOTH DANGE STATE	Decker, Willill.	D2- 2 I		
29	Josh Thompson	DB	6-0	194	24	2	Texas	Nacogdoches, Texas	FA-'22		
Active	Roster Count: 91	As of Au	ıg. 7, 2023								
, .5		, to or Au	.g, 2020								
HEAD	COACH: MIKE VRABEL										

HEAD COACH: MIKE VRABEL

ASSISTANT COACHES: SHANE BOWEN (defensive coordinator), TIM KELLY (offensive coordinator), CRAIG AUKERMAN (assistant head coach/special teams coordinator), BRIAN BELL (assistant director of sports performance), SCOTT BOOKER (safeties), KYLAN BUTLER (offensive assistant), RYAN CROW (outside linebackers), TONY DEWS (tight ends), JUSTIN HAMILTON (defensive quality control), CHRIS HARRIS (defensive pass game coordinator/cornerbacks), JASON HOUGHTALING (offensive line), MATT JONES (offensive line assistant), BOBBY KING (inside linebackers), ZAK KUHR (inside linebackers), ASON HOUGHTALING (offensive line), MATT JONES (offensive line assistant), BOBBY KING (inside linebackers), ZAK KUHR (inside linebackers), ANTHONY LEVINE (special teams assistant), LORI LOCUST (defensive quality control), CHARLES LONDON (pass game coordinator/quarterbacks), CLINTON McMILLAN (defensive line assistant), ROB MOORE (wide receivers), PAT O'HARA (passing game analyst), JUSTIN OUTTEN (run game coordinator/running backs), FRANK PIRAINO (director of sports performance), TOM QUINN (special teams assistant), TYLER ROUSE (sports performance assistant), LUKE STOCKER (offensive assistant), JOHN STREICHER (director of football administration), MIKE SULLIVAN (assistant offensive line), TERRELL WILLIAMS (assistant head coach - defense/defensive line)