

# **UPDATED BIOS**



BATES

LINEBACKER = 5'11" = 225 LBS = COLLEGE: AUBURN ACQUIRED: FREE AGENT - 2020 = NFL EXPERIENCE (NFL/TITANS): 8/4 HOMETOWN: OLIVE BRANCH, MISS. GAMES PLAYED/GAMES STARTED: 118/0 (PLAYOFFS: 6/0)

## Captain: 2018

**PRO:** Daren Bates is an athletic linebacker that has excelled on special teams coverage units during his NFL career. He joined the Titans in 2017 after spending time with the St. Louis Rams and Oakland Raiders. In 2018, he was named a Titans special teams captain for the first time. Bates, a former rookie free agent, will once again look to make his biggest impact as a core member of the Titans' special teams units and provide veteran depth in the linebacking corps.

#### CAREER HIGHLIGHTS:

• In 2018, Bates was a team captain (special teams) for the first time and tallied 10 special teams tackles.

• In 2017, Bates set a career high and ranked second on the team with 16 special teams tackles.

• Bates registered back-to-back seasons (2014-2015) of double-digit special teams tackles as a member of the St. Louis Rams.

#### TITANS TIDBITS:

• In 2018, Bates and NFL defensive end Armonty Bryant opened AstroKids Gym in Austin, Texas. The facility offers children's classes and camps based upon proprioceptive learning.

• Bates is a Memphis native and a huge Memphis Grizzlies fan.

For the My Cause, My Cleats campaign, Bates has worn specially designed cleats featuring the words "American Heart Association" to raise awareness for the organization's life-saving mission. His mother, Weslynn Bates, was a heart transplant recipient and lived some wonderful years following her surgery. She sadly passed away in 2015 at the age of 56.
Bates is a tattoo enthusiast and has 107 tattoos.

CAREER TRANSACTIONS:

• The Memphis, Tenn., native was originally signed by St. Louis Rams as an undrafted free agent on May 9, 2013.

- Signed by Oakland Raiders as a free agent on March 14, 2016.
- Signed by the Titans as an unrestricted free agent on March 11, 2017.
- Signed by the Houston Texans as a free agent on Aug. 23, 2020.
- Released by the Texans on Aug. 31, 2020.
- Signed by the Titans to their practice squad on Sept. 13, 2020.

• Activated from the practice squad to the active roster COVID-19 replacement on Oct. 13, 2020.

• Activated from the practice squad to the active roster COVID-19 replacement on Oct. 17, 2020.

• Activated from the practice squad to the active roster standard elevation on Oct. 24, 2020.

#### **SEASON RECAPS:**

**2020 (13/0 - Tennessee):** Tied for second on the team with eight special teams tackles. Has led or tied for the team lead in special teams tackles three times in 2020 (vs. HOU, at BAL, at JAX).

• Against Buffalo (10/13), made his season debut as a reserve on special teams.

• Against Houston (10/18), saw action as a reserve on special teams and notched a tackle on coverage units.

• Against Pittsburgh (10/25), played as a reserve on special teams and registered a tackle on coverage units.

• At Cincinnati (11/1), saw action as a reserve on special teams and collected a tackle on coverage units.

Against Chicago (11/8), registered two special teams tackles on coverage units.

• Against Indianapolis (11/12), saw action as a reserve on special teams.

• At Baltimore (11/22), led the team with two special teams tackles on

coverage units.

• At Indianapolis (11/29), saw action as a reserve on special teams.

• Against Cleveland (12/6), played as a reserve on special teams.

• At Jacksonville (12/13), led the team with a special teams tackle on coverage units.

- Against Detroit (12/20), saw action as a reserve on special teams.
- At Green Bay (12/27), played as a reserve on special teams.

• At Houston (1/3), saw action as a reserve on special teams in the Titans' division-clinching victory.

**2019** (13/0, 3/0 - Tennessee): Played in 13 games and led the team with 11 special teams tackles. Also registered a tackle on defense and a forced fumble with a fumble recovery on special teams. Was inactive for three contests. Appeared in all three postseason games and collected two special teams stops. Led or tied for the team lead in special teams tackles seven times in 2019 (at JAX, vs. TB, at CAR, vs. KC, vs. JAX, at IND, at HOU). Played in his 100th career regular season contest against Tampa Bay (10/27/19).

• At Cleveland (9/8), saw action as a reserve on special teams and as a fullback on the goalline. Collected a solo tackle at linebacker late in the game.

Against Indianapolis (9/15), registered a special teams tackle on coverage units.

• At Jacksonville (9/19), tied for the team lead with a special teams stop.

• At Atlanta (9/29), saw action on special teams.

- Against Buffalo (10/6), played as a reserve on special teams.
- At Denver (10/13), saw action as a reserve on special teams.
- Against L.A. Chargers (10/20), played as a reserve on special teams.

• Against Tampa Bay (10/27), saw action as a reserve on special teams in his 100th career regular season game and collected a tackle on coverage units.

• At Carolina (11/3), played as a reserve on special teams and tied for the team lead with two tackles on coverage units.

• Against Kansas City (11/10), saw action as a reserve on special teams and registered a tackle on coverage units.

• Against Jacksonville (11/24), played as a reserve on special teams and led the team with three special teams tackles, including a forced fumble and fumble recovery on kickoff coverage. Set up the Titans' fourth touchdown by stonewalling Michael Walker on a kickoff, while forcing and recovering a fumble at the Jaguars' seven-yard line in the third quarter.

• At Indianapolis (12/1), saw action as a reserve on special teams before leaving the game in the second quarter with an injury. Tied for the team lead with a special teams tackle on coverage units.

• At Oakland (12/8), was inactive.

Against Houston (12/15), was inactive.

• Against New Orleans (12/22), was inactive.

• At Houston (12/29), returned to the lineup as a reserve on special teams and tied for the team lead with a special teams stop.

• At New England (1/4), saw action on special teams.

• At Baltimore (1/11), played as a reserve on special teams and collected a tackle on coverage units.

- At Kansas City (1/19), saw action as a reserve on special teams and notched a tackle on coverage units.

**2018 (16/0 - Tennessee):** Appeared in all 16 games and ranked second on the team with 10 special teams tackles. Notched six tackles on defense. Led the team in special teams tackles twice in 2018 (at MIA, vs. BAL).

• At Miami (9/9), led the team with two special teams tackles.

• At Buffalo (10/7), played as a reserve at inside linebacker and on special

teams.

• Against Baltimore (10/14), saw action as a reserve at linebacker and amassed a career-best three tackles. Led the teams with three special teams tackles on coverage units.

• Against New England (11/11), played as a reserve on special teams and limited snaps at linebacker. Notched three tackles on defense late in the fourth quarter.

• At N.Y. Giants (12/16), collected two tackles on coverage units.

**2017 (16/0, 2/0 - Tennessee):** Saw action in all 16 games primarily on special teams in his first season with the Titans. Ranked second on the team with a career-best 16 special teams tackles. Played in both postseason contests and notched two special teams tackles. Led or tied for the team lead in special teams tackles four times in 2017 (vs. SEA, at MIA, vs. BAL, at PIT).

• Against Oakland (9/10), saw action as a reserve on special teams in his Titans debut.

• At Miami (10/8), saw action as a reserve on special teams and led the team with three special teams tackles.

• Against Baltimore (11/5), led the team with three special teams tackles on coverage units.

**2016 (16/0, 1/0 - Oakland):** In his first year with the team played in all 16 games as a reserve and registered seven stops on special teams.

• At New Orleans (9/11), made his Raiders debut, seeing action exclusively as a special teams player and recorded one tackle on the unit.

• At San Diego (12/18), led the team with two special teams tackles, his sixth and seventh of the season.

• At Houston (1/7), in his first career postseason appearance, earned limited playing time on defense while serving primarily as a contributing member of the special teams unit. Recorded a special teams tackle.

**2015 (15/0 - St. Louis):** Appeared in 15 games as a reserve primarily on special teams. Finished the season with three tackles, a fumble recovery and a pass defensed on defense. Ranked third on the team with 10 special teams tackles.

• At Arizona (10/4), recorded a season-high two tackles while adding his second career fumble recovery.

• At Cincinnati (11/29), earned his first career pass defensed.

**2014 (14/0 - St. Louis):** Saw action in 14 games, mostly on special teams. Notched a tackle on defense and 10 stops on special teams.

 At Washington (12/7), recorded his first tackle of the season with a solo stop.

• Against N.Y. Giants (12/21), blocked a Josh Brown field goal.

2013 (15/0 - St. Louis): Played in 15 games as a rookie on special teams and collected four special teams tackles and a fumble recovery for a score.
At Houston (10/13), grabbed his first career fumble recovery, which he returned 11 yards for a touchdown.

#### COLLEGE:

• Appeared in 49 games during his career at Auburn, totaling 316 tackles. Registered six double-digit tackle games in his collegiate career.

• As a senior, appeared in 12 games and recorded 94 tackles, two sacks, an interception and a touchdown.

• As a junior, started all 13 games and led the team with 104 tackles. Finished fourth in the SEC with eight tackles per game. Notched five double-digit tackle efforts, including three in the last four games of the season. Ranked third on team with 8.5 tackles for loss, 2.5 sacks and nine guarterback hurries.

• Moved to linebacker as a sophomore after playing safety as a freshman in 2009 and appeared in 12 games with nine starts. Ranked eighth on team with 48 tackles.

• As a freshman, started all 13 games at safety and totaled 70 tackles and one fumble recovery.

• Majored in philosophy at Auburn.

#### PERSONAL:

• Attended Olive Branch (Miss.) High School for his final high school campaign.

• As a senior, collected 90 tackles, four interceptions and had nearly 900 yards of total offense.

• Named to MHSAA All-Region 1 Class-5A team. Selected for the Commercial Appeal Shelby Metro All-Suburban team.

• Named BankPlus Player of the Week by the DeSoto Times following a 49-22 victory over Horn Lake in which he had 107 total yards and three touchdowns on offense and 10 tackles and one interception on defense.

• Played his freshman through junior years at Christian Brothers (Memphis, Tenn.) High School and was a two-time first-team Tennessee All-State safety.

• Follow Bates on Twitter at @DB\_5trey.

Follow Bates on Instagram at @weslynn\_son56.

• Born Daren Weston Bates on Nov. 27, 1990 in Memphis, Tenn.

## DAREN BATES' TITANS GAME-BY-GAME

2017 Tei	nnessee	Titans																	2019 Te	nnessee	Titans	6														
Date	Орр	W/L	P/S	Tot S	olo A	sst	Sk	- Yds	QBP	TFL	Int - \	Yds -	TD F	PD F	FI	FR - Y	ds :	SpT	Date	Орр	W/L	P/S	Tot S	iolo A	sst	Sk	- Yds	QBP	TFL	Int - '	Yds -	TD F	PD F	F FF	R - Yo	is SpT
Sept 10	Oak	L	р	0	0	0	0.0	0.0	0	0	0	0	0	0	0	0	0	0	Sept 8	@ Cle	W	р	1	1	0	0.0	0.0	0	0	0	0	0	0	0 (	0	0 0
Sept 17	@ Jax	W	р	0	0	0	0.0	0.0	0	0	0	0	0	0	0	0	0	0	Sept 15		L	p	0	0	0	0.0	0.0	0	0	0	0	0	0	0 0	0	0 1
Sept 24	Sea	W	p	0	0	0	0.0	0.0	0	0	0	0	0	0	0	0	0	1	Sept 19	@ Jax	L	p	0	0	0	0.0	0.0	0	0	0	0	0	0	0 0	0	0 1
Oct 1	@ Hou	L	p	0	0	0	0.0	0.0	0	0	0	0	0	0	0	0	0	0	Sept 29	@ Atl	Ŵ	b	0	0	0	0.0	0.0	0	0	0	0	0	0	0 (	0	0 0
Oct 8	@ Mia	L	p	0	0	0	0.0	0.0	0	0	0	0	0	0	0	0	0	3	Oct 6	Buf	ï	p	0	0	0	0.0	0.0	0	0 0	ů.	ů.	ñ	ñ	0 (	-	0 0
Oct 16	Ind	Ŵ	p	0	0	0	0.0	0.0	Ő	Ő	Õ	Ő	Ő	Õ	Õ	Õ	Õ	Õ	Oct 13	@ Den	Ĺ	p D	0	0	0	0.0	0.0	0	0	0	ñ	n	0	0 0	•	0 0
Oct 22	@ Cle	Ŵ	р D	ñ	Ő	Ő	0.0	0.0	0	Ő	Ő	ñ	ñ	ñ	0	ñ	Ő	ñ	Oct 20	LAC	Ŵ	۳	0	0	0	0.0	0.0	0	0	0	0	0	0		-	0 0
Nov 5	Bal	Ŵ	р D	0	0	0	0.0	0.0	0	0	0	0	0	0	0	0	0	3		TB		р	0	-	0			-	0	0	0	0	0		0	0 0
Nov 12	Cin	W	۳	0	0	0	0.0	0.0	0	0	0	0	0	0	0	0	0	2	Oct 27		W	р	•	0	-	0.0	0.0	0	0	0	0	0	0	0 0	0	0 1
			р	0	-	0			0	0	· ·	0	0	0	0	0	-	2	Nov 3	@ Car	L	р	0	0	0	0.0	0.0	0	0	0	0	0	0	0 (	-	0 2
Nov 16	@ Pit	L	р	0	0	•	0.0	0.0	•	•	0	0	0	0	0	0	0	1	Nov 10	KC	W	р	0	0	0	0.0	0.0	0	0	0	0	0	0	0 (	•	0 1
Nov 26	@ Ind	W	р	0	0	0	0.0	0.0	0	0	0	0	0	0	0	0	0	0	Nov 24	Jax	W	р	0	0	0	0.0	0.0	0	0	0	0	0	0	0 0	-	0 3
Dec 3	Hou	W	р	0	0	0	0.0	0.0	0	0	0	0	0	0	0	0	0	1	Dec 1	@ Ind	W	р	0	0	0	0.0	0.0	0	0	0	0	0	0	0 0	0	0 1
Dec 10	@ Ari	L	р	0	0	0	0.0	0.0	0	0	0	0	0	0	0	0	0	1	Dec 8	@ Oak	W	IA														
Dec 17	@ SF	L	р	0	0	0	0.0	0.0	0	0	0	0	0	0	0	0	0	1	Dec 15	Hou	L	IA														
Dec 24	LAR	L	р	0	0	0	0.0	0.0	0	0	0	0	0	0	0	0	0	1	Dec 22	NO	L	IA														
Dec 31	Jax	W	р	0	0	0	0.0	0.0	0	0	0	0	0	0	0	0	0	2	Dec 29	@ Hou	W	р	0	0	0	0.0	0.0	0	0	0	0	0	0	0 (	0	0 1
Totals		9-7	16/0	0	0	0	0.0	0.0	0	0	0	0	0	0	0	0	0	16	Totals		9-7	13/0	1	1	0	0.0	0.0	0	0	0	0	0	0	0 (	0	0 11
Playoffs																			Playoffs	;																
Jan 6	@ KC	W	р	0	0	0	0.0	0.0	0	0	0	0	0	0	0	0	0	1	Jan 4	@ NE	W	g	0	0	0	0.0	0.0	0	0	0	0	0	0	0 0	0	0 0
Jan 13	@ NE	L	p	0	0	0	0.0	0.0	0	0	0	0	0	0	0	0	0	1	Jan 11	@ Bal	W	p	0	0	0	0.0	0.0	0	0	0	0	0	0	0 0	n	0 1
Totals	6=	1-1	2/0	0	0	0	0.0	0.0	0	0	0	0	0		0	0	0	2	Jan 19	@ KC	ï	p	Ő	Ő	0	0.0	0.0	0	Ő	Ő	Ő	Õ	•	0 0		0 1
				-	•	•			•	•	-		•	•	-	•	•	-	Totals	(a) NO	2-1	3/0	Ő	Ő	Ő	0.0	0.0	0	0	Ő	Ő	Õ	Õ	0 0		0 2
2018 Te	nnessee	Titans																	Totals		<b>A</b> -1	0/0	v	v	v	0.0	0.0	v	v	v	v	•	•		•	• •
Date	Opp	W/L		Tot S	olo A	sst	Sk	- Yds	QBP	TFL	Int - Y	Yds -	TD F	D F	FF	R - Y	ds	SpT	2020 Te	nnessee	Titans	5														
Sept 9	@ Mia	L	p	0	0	0	0.0	0.0	0	0	0	0	0	0	0	0	0	2	Date	Opp	W/L	P/S	Tot S	iolo A	sst	Sk	- Yds	QBP	TFL	Int - '	Yds -	TD F	ם מי	F FF	<b>२</b> - Ya	is SpT
Sept 16	Hou	W	p	0	0	0	0.0	0.0	0	0	0	0	0	0	0	0	0	1	Sept 14							•		<b>4</b>								
Sept 23	@ Jax	W	D	0	0	0	0.0	0.0	0	0	0	0	0	0	0	0	0	0	Sept 20		W															
Sept 30	Phi	W	Ď	0	0	0	0.0	0.0	0	0	0	0	0	0	0	0	0	0	Sept 27	@ Min	Ŵ															
Oct 7	@ Buf	Ľ	р D	Ő	Ő	Ő	0.0	0.0	0	Ő	Ő	ñ	ñ	Ő	0	ñ	Ő	ñ	Oct 11	Buf	Ŵ	a a	0	0	0	0.0	0.0	0	٥	٥	٥	٥	٥	0 0	n	0 0
Oct 14	Bal	1	р D	3	1	2	0.0	0.0	0	0	0	ñ	0	0	0	0	0	3				r	-	v	-			0	0	0	0	0	0		•	• •
Oct 14 Oct 21	@ LAC	1	р р	0	0	2	0.0	0.0	0	0	0	0	0	0	0	0	0	0	Oct 18 Oct 25	Hou	W	р	0	0	0	0.0	0.0	-	U	0	0	0	0		-	•
Nov 5	@ Dal	W	р р	0	0	0	0.0	0.0	0	0	0	0	0	0	0	0	0	0	Oct 25	Pit	L	р	0	0	0	0.0	0.0	0	0	0	0	0	0	0 0	0	0 1
	0		۳	•	-	-			v	•	•	0	0	0	•	0	-	°	Nov 1	@ Cin	L	р	0	0	0	0.0	0.0	0	Ű	0	0	0	0	0 (	U	U 1
Nov 11	NE	W	р	3	2	1	0.0	0.0	0	0	0	U	U	0	0	0	0	0	Nov 8	Chi	W	р	0	0	0	0.0	0.0	0	0	0	0	0	0	U (	•	0 2
Nov 18	@ Ind	L	р	0	0	0	0.0	0.0	0	0	0	0	0	0	0	0	0	1	Nov 12	Ind	L	р	0	0	0	0.0	0.0	0	0	0	0	0	0	0 (	•	0 0
Nov 26	@ Hou	L	р	0	0	0	0.0	0.0	0	0	0	0	0	0	0	0	0	0	Nov 22	@ Bal	W	р	0	0	0	0.0	0.0	0	0	0	0	0	0	0 (	0	0 2
Dec 2	NYJ	W	р	0	0	0	0.0	0.0	0	0	0	0	0	0	0	0	0	0	Nov 29	@ Ind	W	р	0	0	0	0.0	0.0	0	0	0	0	0	0	0 (	0	0 0
Dec 6	Jax	W	р	0	0	0	0.0	0.0	0	0	0	0	0	0	0	0	0	1	Dec 6	Cle	L	р	0	0	0	0.0	0.0	0	0	0	0	0	0	0 (	0	0 0
Dec 16	@ NYG	W	р	0	0	0	0.0	0.0	0	0	0	0	0	0	0	0	0	2	Dec 13	@ Jax	W	p	0	0	0	0.0	0.0	0	0	0	0	0	0	0 (	0	0 1
Dec 22	Was	W	p	0	0	0	0.0	0.0	0	0	0	0	0	0	0	0	0	0	Dec 20	Det	W	p	0	0	0	0.0	0.0	0	0	0	0	0	0	0 0	0	0 0
Dec 30	Ind	L	p	0	0	0	0.0	0.0	0	0	0	0	0	0	0	0	0	0	Dec 27	@ GB	L	p	0	0	0	0.0	0.0	0	0	0	0	0	0	0 0	0	0 0
Totals		9-7	16/0	6	3	3	0.0	0.0	0	0	0	0	0	0	0	0	0	10	Jan 3	@ Hou	Ŵ	p	Ő	0	0	0.0	0.0	Ő	Ő	0	0	0	Õ	0 0	-	0 0
				-	-					-	-					-	-	-	Totals			13/0	Ő	Ő	Ő	0.0	0.0	0	Ő	Ő	Ő	Õ	•		-	0 8
																			- 101013		11-0	10/0	v	v	v	0.0	0.0	5	J	v	v	v	v		•	• •

## **DAREN BATES' NFL STATISTICS**

REGU	LAR SEASON	1		ТАС	KLES	;					INT	ERCE	ΡΤΙΟ	NS		FUN	/BLE	5	
Year	Team	GP	GS	Tot	Solo	Asst	Sk	Yds	QBP	TFL	No	Yds	Lg	TD	PD	FF	FR	Yds	SpT
2013	St. Louis	15	0	0	0	0	0.0	0.0	NA	NA	0	0	-	0	0	0	0	0	4
2014	St. Louis	14	0	1	1	0	0.0	0.0	NA	NA	0	0	-	0	0	0	0	0	10
2015	St. Louis	15	0	3	2	1	0.0	0.0	NA	NA	0	0	-	0	1	0	1	0	10
2016	Oakland	16	0	3	3	0	0.0	0.0	NA	NA	0	0	-	0	0	0	0	0	7
2017	Tennessee	16	0	0	0	0	0.0	0.0	0	0	0	0	0	0	0	0	0	0	16
2018	Tennessee	16	0	6	3	3	0.0	0.0	0	0	0	0	0	0	0	0	0	0	10
2019	Tennessee	13	0	1	1	0	0.0	0.0	0	0	0	0	0	0	0	0	0	0	11
2020	Tennessee	13	0	0	0	0	0.0	0.0	0	0	0	0	0	0	0	0	0	0	8
NFL T	otals	118	0	14	10	4	0.0	0.0	0	0	0	0	0	0	1	0	1	0	76
PLAY	OFFS			ТАС	KLES	;					INT	ERCE	ΡΤΙΟΙ	NS		FUN	/BLE	S	
Year	Team	GP	GS	Tot	Solo	∆cet	Sk	SPA	OBP	TEL	No	PhY	۱a	ТП	PD	FF	FR	Syde	SnT

Year	Team	GP	GS	Tot	Solo	Asst	Sk	Yds	QBP	TFL	No	Yds	Lg	TD	PD	FF	FR	Yds	SpT
2016	Oakland	1	0	0	0	0	0.0	0.0	NA	NA	0	0	-	0	0	0	0	0	1
2017	Tennessee	2	0	0	0	0	0.0	0.0	0	0	0	0	0	0	0	0	0	0	2
2019	Tennessee	3	0	0	0	0	0.0	0.0	0	0	0	0	0	0	0	0	0	0	2
NFL T	otals	6	0	0	0	0	0.0	0.0	0	0	0	0	0	0	0	0	0	0	5

#### Single-Game Highs


Tackles - 3 (Twice, last vs. New England 11/11/18) Fumble Recovery - 1 at Arizona (10/4/15) Passes Defensed - 1 at Cincinnati (11/29/15)

#### Playoff Single-Game Highs

Special Teams Tackles - 1 (Five times, last at Kansas City 1/19/20)

#### **Additional Statistics**

Blocked Field Goal - 1 (2014) Touchdowns - 1 (11-yard fumble return at Houston, 10/13/13) Special Teams Forced Fumble - 1 vs. Jacksonville (11/24/19) Special Teams Fumble Recovery - 1 vs. Jacksonville (11/24/19)



BATSON

WIDE RECEIVER = 5'8" = 175 LBS = COLLEGE: TEXAS TECH ACQUIRED: FREE AGENT - 2018 = NFL EXPERIENCE (NFL/TITANS): 3/3 HOMETOWN: OKLAHOMA CITY, OKLA. GAMES PLAYED/GAMES STARTED: 23/3 (PLAYOFFS: 0/0)

**PRO:** The Titans signed Cameron Batson as a rookie free agent following the 2018 NFL Draft. The 5-foot-8-inch, 180-pounder is a shifty route-runner with good burst and run-after-catch ability. The Texas Tech product also has experience in the return game having brought back both kickoffs and punts during his collegiate career. In four seasons with the Red Raiders, Batson collected 157 receptions for 1,499 yards and 14 touchdowns, while returning 22 kickoffs for 417 yards and 65 punts for 394 yards.

#### CAREER HIGHLIGHTS:

• In 2018, Batson made the Titans' active roster out of training camp as a rookie free agent. He appeared in 11 games with two starts at wide receiver and posted eight catches for 82 yards.

#### TITANS TIDBITS:

• Batson was the valedictorian of his class at Millwood (Okla.) High School, and at Texas Tech, he graduated cum laude with his accounting degree in just over three years. His valedictorian speech – he had 52 in his graduating class – focused on his class, along with his past, and his journey.

• Batson wasn't necessarily expecting to make the team's 53-man roster as a rookie free agent in 2018. So when he walked into general manager Jon Robinson's office during cutdown day, he was expecting the worst. But things took a nice turn, and then something happened even the GM had never experienced before. Robinson told Batson he'd made the team's 53-man roster, and an impromptu prayer broke out. "I sat there and prayed," Batson said, "and Jon bowed his head with me. He said, "That's the first time anyone had ever done that.' ... I just wanted to give God the glory, with everything that is going on good or bad, because without Him nothing is possible."

• He has a dog named Kookie, and runs an Instagram account for her @ms.kookiemonster.

• Batson was roommates with Kansas City Chiefs quarterback Patrick Mahomes at Texas Tech.

#### CAREER TRANSACTIONS:

• The Oklahoma City, Okla., native was signed by the Titans as an undrafted free agent on May 11, 2018.

 Waived by the Titans on Sept. 17, 2018 and signed to the team's practice squad a day later.

• Signed by the Titans to their active roster from the practice squad on Oct. 10, 2018.

• Waived by the Titans on Sept. 7, 2020 and signed to the team's practice squad two days later.

• Activated from the practice squad to the active roster standard elevation on Sept. 19, 2020.

• Activated from the practice squad to the active roster COVID-19 replacement on Oct. 17, 2020.

• Signed by the Titans to their active roster from the practice squad on Nov. 7, 2020.

#### **SEASON RECAPS:**

**2020 (12/1):** Scored his first career touchdown against Cleveland (12/6/20). • Against Jacksonville (9/20), returned to the lineup for the first time since 2018 and snared two passes for 26 yards. Rushed once for 11 yards on a jet sweep.

• At Minnesota (9/27), started at wide receiver.

• Against Houston (10/18), played as a reserve at wide receiver and hauled in one reception for 13 yards.

• Against Chicago (11/8), played as a reserve at wide receiver and caught one pass for six yards. Registered his first career kickoff return for 23 yards in the fourth quarter.

• Against Indianapolis (11/12), played as a reserve at wide receiver and snared two passes for eight yards. Returned two kickoffs for 60 yards. Kickstarted the Titans' initial touchdown drive with a 35-yard return on the opening kickoff of the game.

• At Baltimore (11/22), saw action as a reserve at wide receiver and caught two passes for 21 yards. Rushed for four yards on a direct snap. Returned three kickoffs for 47 yards. Kept the Titans' opening scoring drive alive with a 14-yard catch on third-and-11 in the first stanza.

• At Indianapolis (11/29), played as a reserve at wide receiver and rushed once for five yards out of the Wildcat formation. Returned one kickoff for 18 yards. Extended the Titans' fourth touchdown drive by taking a direct snap and gaining five yards off right end on third-and-one late in the second quarter.

• Against Cleveland (12/6), saw action as a reserve at wide receiver and caught three passes for 14 yards with his first career touchdown reception. Returned four kickoffs for 83 yards. Made a leaping eight-yard touchdown grab along the sideline in the end zone for his first career score with less than a minute remaining in the contest.

• At Jacksonville (12/13), played as a reserve at wide receiver and on special teams.

• Against Detroit (12/20), saw action as a reserve at wide receiver and as the punt returner.

• At Green Bay (12/27), played as a reserve at wide receiver and caught one pass for 12 yards.

• At Houston (1/3), saw action as a reserve at wide receiver in the Titans' division-clinching victory.

**2019** (0/0, 0/0): Spent the entire season on injured reserve after getting injured during training camp.

**2018 (11/2):** Appeared in 11 games with two starts at wide receiver as a rookie and recorded eight receptions for 82 yards. Carried the ball once for one yard. Returned three punts for four yards. Collected a special teams tackle on coverage units. Was inactive for two games. Spent three weeks on the team's practice squad. Saw action in his first career NFL game against Baltimore (10/14/18). Made his first career reception at L.A. Chargers in London (10/21/18). Made his first career start at Indianapolis (11/18/18).

• Against Baltimore (10/14), made his NFL debut as a reserve on special teams and returned one punt for zero yards.

• At Los Angeles Chargers in London (10/21), played as a reserve at wide receiver and hauled in his first NFL reception for no gain.

• At Dallas (11/5), saw action as a reserve at wide receiver and hauled in two receptions for 21 yards. Kept the Titans' second touchdown drive alive with a 12-yard grab on third-and-seven in the second quarter.

• Against New England (11/11), played as a reserve at wide receiver and collected two receptions for 36 yards. Hauled in a 26-yard reception with a toe-drag catch along the sideline in the third quarter.

• At Indianapolis (11/18), made his first career start at wide receiver and caught one pass for five yards. Rushed once for one yard.

• At Houston (11/26), saw action as a reserve at wide receiver and hauled in one reception for 13 yards. Collected a special teams stop on coverage units.

 $\bullet$  Against N.Y. Jets (12/2), started at wide receiver and caught one pass for seven yards.

#### COLLEGE:

• Appeared in 50 games over four seasons at Texas Tech and totaled 157 receptions for 1,499 yards and 14 touchdowns. Also returned 22 kickoffs for 417 yards and returned 65 punts for 394 yards.

• As a senior (2017), saw action in all 13 games with nine starts. Set a single-season career-high with 924 all-purpose yards. Caught 59 passes for 487 yards and five touchdowns. Returned 14 kicks for 308 yards and 17 punts for 91 yards. Also rushed six times for 38 yards. Named a semifinalist for the Campbell Award given to the best football scholar-athlete in the nation and named first-team Academic All-Big 12.

• As a junior (2016), appeared in all 12 games with 10 starts and his 60 receptions ranked second on the team and his 644 receiving yards ranked fourth on the squad. Scored eight touchdowns on the season. Returned 13 kickoffs for 308 yards and 17 punts for 157 yards. Named first-team Academic All-Big 12.

• As a sophomore (2015), saw action in all 13 games and finished the season with 29 receptions for 327 yards and one touchdown. Returned 13 punts for 81 yards. Named Academic All-Big 12 first-team honoree.

• As a true freshman (2014), played in 12 games and tallied nine receptions for 41 yards. Returned 18 punts for 65 yards.

• Graduated cum laude with a degree in accounting in 2017 from Texas Tech.

#### **PERSONAL:**

 Attended Millwood (Okla.) High School where he was named the Oklahoma Gatorade State Player of the Year and The Oklahoman's firstteam All-State selection.

• As a senior, passed for over 2,000 yards, rushed for over 1,200 yards

and returned four punts for touchdowns. As a defensive back, tallied 48 tackles and 19 career interceptions, including five interceptions he returned for touchdowns.

• Helped guide his high school basketball team to a state championship as a junior.

• Son of Ericka Batson and Willie Batson III and has twin sisters, Caira and Carmen.

- Follow Batson on Twitter at @KillaCam\_3\_.
- Follow Batson on Instagram at @Camb\_13.
- Born Cameron Malik Batson on Dec. 20, 1995 in Oklahoma City, Okla.

#### CAMERON BATSON'S GAME-BY-GAME

2018 Ten	nesse	e Titans			RE	CEIVING				2020 Ten	nesse	e Titans			RE	CEIVING			
Date		Opp.	W/L	P/S	No	Yds	Avg	Lg	TD	Date		Opp.	W/L	P/S	No	Yds	Avg	Lg	TD
Sept 9	@	Mia	L	IA			-			Sept 14	@	Den	W	PS					
Sept 16	-	Hou	W	IA						Sept 20		Jax	W	р	2	26	13.0	18	0
Sept 23	@	Jax	W	PS						Sept 27	@	Min	W	S	0	0	-	0	0
Sept 30	-	Phi	W	PS						Oct 13		Buf	W	R/C					
Oct 7	@	Buf	L	PS						Oct 18		Hou	W	р	1	13	13.0	13	0
Oct 14		Bal	L	р	0	0	-	0	0	Oct 25		Pit	L	PS					
Oct 21	@	LAC	L	р	1	0	0.0	0	0	Nov 1	@	Cin	L	PS					
Nov 5	@	Dal	W	р	2	21	10.5	12	0	Nov 8		Chi	W	р	1	6	6.0	6	0
Nov 11		NE	W	р	2	36	18.0	26	0	Nov 12		Ind	L	р	2	8	4.0	5	0
Nov 18	@	Ind	L	S	1	5	5.0	5	0	Nov 22	@	Bal	W	р	2	21	10.5	14	0
Nov 26	@	Hou	L	р	1	13	13.0	13	0	Nov 29	@	Ind	W	р	0	0	-	0	0
Dec 2		NYJ	W	S	1	7	7.0	7	0	Dec 6		Cle	L	р	3	14	4.7	8t	1
Dec 6		Jax	W	р	0	0	-	0	0	Dec 13	@	Jax	W	р	0	0	-	0	0
Dec 16	@	NYG	W	р	0	0	-	0	0	Dec 20		Det	W	р	0	0	-	0	0
Dec 22		Was	W	р	0	0	-	0	0	Dec 27	@	GB	L	р	1	12	12.0	12	0
Dec 30		Ind	L	р	0	0	-	0	0	Jan 3	@	Hou	W	р	0	0	-	0	0
Totals			9-7	11/2	8	82	10.3	26	0	Totals			11-5	12/1	12	100	8.3	18	1
										•									


				CAME	RON	BATSC	)N'S I	NFL ST	ATISTI	CS				
REGU	LAR SEASON				RECI	EIVING				RUSH	IING			
Year	Team	GP	GS	No	Yds	Avg	Lg	TD	Att	Yds	Avg	Lg	TD	
2018	Tennessee	11	2	8	82	10.3	26	0	1	1	1.0	1	0	
2019	Tennessee	0	0			Inj	ured Re	serve						
2020	Tennessee	12	1	12	100	8.3	18	1	4	20	5.0	11	0	
NFL T	otals	23	3	20	182	9.1	26	1	5	21	4.2	11	0	
REGU	LAR SEASON		Pl	JNT RET	URNS			KIC	KOFF RE	TURNS				
Year	Team	No	FC	Yds	Avg	Lg	TD	No	Yds	Avg	Lg	TD		
2018	Tennessee	3	1	4	1.3	5	0	0	0	-	0	0		
2019	Tennessee				In	jured Res	serve							
2020	Tennessee	0	1	0	-	0	0	11	231	21.0	35	0		
NFL T	otals	3	2	4	1.3	5	0	11	231	21.0	35	0		

#### Single-Game Highs

Receptions - 3 vs. Cleveland (12/6/20) Receiving Yards - 36 vs. New England (11/11/18) Long Reception - 26 vs. New England (11/11/18) Receiving Touchdown - 1 vs. Cleveland (12/6/20) Rushes - 1 (Five times, last vs. Cleveland 12/6/20) Rushing Yards - 11 vs. Jacksonville (9/20/20) Long Rush - 11 vs. Jacksonville (9/20/20) Kickoff Returns - 4 vs. Cleveland (12/6/20) Kickoff Return Yards - 83 vs. Cleveland (12/6/20) Kickoff Return Long - **35 vs. Indianapolis (11/12/20)** Punt Returns - 2 vs. Jacksonville (12/6/18) Punt Return Yards - 4 vs. Jacksonville (12/6/18) Punt Return Long - 5 vs. Jacksonville (12/6/18)

#### **Additional Career Statistics**

Special Teams Tackles - 1 (2018) Fumble Recovery - 1 (2020)



## BLASINGAME

FULLBACK/RUNNING BACK • 6'0" = 233 LBS = COLLEGE: VANDERBILT ACQUIRED: FREE AGENT - 2019 = NFL EXPERIENCE (NFL/TITANS): 2/2 HOMETOWN: NEW MARKET, ALA. GAMES PLAYED/GAMES STARTED: 21/10 (PLAYOFFS: 3/1)

**PRO:** The Titans signed fullback/running back Khari Blasingame off the Minnesota Vikings' practice squad during the 2019 season to provide depth in the backfield and on special teams. Blasingame originally signed with the Vikings as a rookie free agent following the 2019 NFL Draft and spent the first 10 weeks of his rookie campaign on the team's practice squad. The 6-foot, 233-pounder amassed 997 rushing yards and 15 rushing scores as well as 35 catches for 380 yards and two receiving touchdowns during his collegiate career at Vanderbilt.

#### **TITANS TIDBITS:**

• Blasingame enjoys playing the saxophone.

• Blasingame originally started his Vanderbilt career at linebacker before transitioning to running back as a sophomore in 2016.

• After his football career, Blasingame's goal is to become the CEO of a hospital or health care system. Once there, he wants to focus on improving health care outcomes for disadvantaged populations. He earned his undergraduate degree in medicine, health and society from Vanderbilt in 2017 and is working towards master's degree in education, after playing his final collegiate season in 2018 as a graduate student.

#### **CAREER TRANSACTIONS:**

• The New Market, Ala., native was originally signed by the Minnesota Vikings as a rookie free agent on May 3, 2019.

• Waived by the Vikings on Aug. 31, 2019 and signed to the team's practice squad a day later.

• Signed by the Titans to their active roster from the Minnesota Vikings' practice squad on Nov. 13, 2019.

#### **SEASON RECAPS:**

**2020 (15/7 - Tennessee):** Has tied for the team lead in special teams tackles twice in 2020 (vs. IND, vs. CLE).

• At Denver (9/14), saw action as a reserve at fullback and snared one catch for five yards.

• Against Jacksonville (9/20), started at fullback and saw action on special teams.

• At Minnesota (9/27), played as a reserve at fullback and helped the Titans collect 134 yards on the ground.

• Against Buffalo (10/13), missed the game while on reserve/COVID-19.

• Against Houston (10/18), started at fullback and helped open holes for Titans' rushers to gain 263 yards on the ground, including 212 rushing yards by Derrick Henry.

 Against Pittsburgh (10/25), played as a reserve at fullback and on special teams.

• At Cincinnati (11/1), saw action as a reserve at fullback and snared a reception for five yards. Returned one kickoff for 11 yards

• Against Chicago (11/8), started at fullback.

• Against Indianapolis (11/12), started at fullback and snared one pass for 13 yards. Registered a special teams tackle on coverage units.

• At Baltimore (11/22), started at fullback and helped open holes for Titans' ball carriers to gain 173 yards on the ground.

• At Indianapolis (11/29), started at fullback and blocked for Titans' rushers to gain 229 yards on 45 carries.

Against Cleveland (12/6), played as a reserve at fullback and on special teams. Tied for the team lead with a special teams stop on coverage units.
At Jacksonville (12/13), saw action at fullback and helped open holes for Titans' rushers to gain 249 yards on the ground, including a 215-yard performace by Derrick Henry.

· Against Detroit (12/20), started at fullback and helped block for Titans'

ball carriers to gain 195 yards and score three touchdowns on the ground.
At Green Bay (12/27), saw action as a reserve at fullback and on special teams. Notched a special teams tackle on coverage units.

• At Houston (1/3), played as a reserve at fullback and blocked for Derrick Henry to gain a franchise-record 250 rushing yards in the Titans' divisionclinching victory and in the process become the eighth player in NFL history to eclipse 2,000 rushing yards in a season.

**2019** (6/3, 3/1 - Tennessee): Saw action in six games with three starts at fullback during his rookie campaign. Caught four passes for 54 yards and collected two special teams tackles. Played in all three postseason contests with a start at fullback and notched two special teams tackles and a forced fumble on coverage units. Spent the first 10 weeks of the season on the Minnesota Vikings' practice squad before being signed by the Titans to their active roster on Nov. 13, 2019. Tied for the team lead in special teams tackles twice in 2019 (at IND, at NE). Made his first career start in his NFL debut against Jacksonville (11/24/19).

• Against Jacksonville (11/24), started at fullback in his NFL debut. Notched a special teams tackle on coverage units.

• At Indianapolis (12/1), played as a reserve at fullback and on special teams. Tied for the team lead with a special teams tackle on coverage units.

• At Oakland (12/8), saw action as a reserve at fullback and snared two receptions for 47 yards. Helped open holes for Titans' rushers to gain 161 yards on the ground. Set up the Titans' opening score with his first career catch, a 24-yard reception, in the first quarter. Got the Titans offense some breathing room with a 23-yard catch to the Tennessee 34-yard line in the third quarter.

• Against Houston (12/15), played as a reserve at fullback and caught one pass for no gain.

• Against New Orleans (12/22), started at fullback and helped the Titans amass 149 rushing yards on 26 carries.

• At Houston (12/29), started at fullback and caught one pass for seven yards. Helped open holes for Titans' rushers to gain 245 yards on the ground.

• At New England (1/4), started at fullback in his first career postseason game and blocked for Derrick Henry to amass 182 rushing yards. Tied for the team lead with a special teams tackle and a forced fumble on coverage units.

• At Baltimore (1/11), played as a reserve at fullback and helped open holes for Derrick Henry to collect a franchise postseason record 195 yards on the ground. Played as a reserve on special teams and collected a tackle on coverage units.

• At Kansas City (1/19), saw action as a reserve at fullback and on special teams.

#### COLLEGE:

• Helped revitalize Vanderbilt's football program, advancing to Independence Bowl against N.C. State in 2016 and Texas Bowl against Baylor in 2018. Capped his collegiate career with CoSIDA Academic All-District honors in 2017 and 2018 and SEC Academic Honor Roll recognition from 2015-17.

• As a graduate student (2018), played in all 13 games with two starts and rushed for 401 yards and five touchdowns on 96 attempts, while adding 25 receptions for 320 yards and a score.

• As a junior (2017), participated in 11 games with one start at running back. As the top reserve to Commodores all-time leading rusher Ralph Webb, produced 147 yards on 45 carries.

• As a sophomore (2016), after moving from linebacker to running back in spring drills, played in all 13 games at running back and on special team

return units. Finished the season second on the squad with 449 rushing yards and 10 rushing touchdowns on 97 carries. Also registered four receptions.

• As a redshirt freshman (2015), played in 11 games, contributing at inside linebacker and on special teams.

• In 2014, did not see action as a true freshman.

• Earned an undergraduate degree in medicine, health and society from Vanderbilt in May 2017, and is currently working toward a Master's of Education from Vanderbilt's Peabody College.

#### PERSONAL:

• Named second team All-State as a defensive back at Buckhorn (Huntsville, Ala.) High School.

• As a senior, posted 64 solo tackles and pair of interceptions as a safety. Also rushed for 966 yards and 10 touchdowns.

- · Started at cornerback during junior and sophomore seasons.
- Played baseball and did sprints and jumps on the track and field squad at Buckhorn.
- Served as school ambassador and member of National Honor Society.
- Son of Stanley and Tara Blasingame and has an older sister, Camara.
- Born Khari Thomas Blasingame on July 1, 1996 in Huntsville, Ala.

## KHARI BLASINGAME'S GAME-BY-GAME

2019 Ter	nnes	see Ti	tans			RU	SHING				R	ECEIVI	NG	
Date		Орр	W/L	P/S	Att	Yds	Avg	Lg	TD	No	Yds	Avg	Lg	TD
Nov 24		Jax	W	S	0	0	-	Ō	0	0	0	-	Ō	0
Dec 1	0	Ind	W	р	0	0	-	0	0	0	0	-	0	0
Dec 8	0	Oak	W	р	0	0	-	0	0	2	47	23.5	24	0
Dec 15		Hou	L	р	0	0	-	0	0	1	0	0.0	0	0
Dec 22		NO	L	S	0	0	-	0	0	0	0	-	0	0
Dec 29	0	Hou	W	S	0	0	-	0	0	1	7	7.0	7	0
Totals			4-2	6/3	0	0	-	0	0	4	54	13.5	24	0
Playoffs														
Jan 4	0	NE	W	S	0	0	-	0	0	0	0	-	0	0
Jan 11	0	Bal	W	р	0	0	-	0	0	0	0	-	0	0
Jan 19	0	KC	L	р	0	0	-	0	0	0	0	-	0	0
Totals			2-1	3/1	0	0	-	0	0	0	0	•	0	0

2020 Ter	nnes	see Tit	ans			RU	SHING				R	ECEIVII	١G	
Date		Орр	W/L	P/S	Att	Yds	Avg	Lg	TD	No	Yds	Avg	Lg	TD
Sept 14	@	Den	W	р	0	0	-	Ō	0	1	5	5.0	5	0
Sept 20	-	Jax	W	S	0	0	-	0	0	0	0	-	0	0
Sept 27	@	Min	W	р	0	0	-	0	0	0	0	-	0	0
Oct 13	-	Buf	W	R/C										
Oct 18		Hou	W	S	0	0	-	0	0	0	0	-	0	0
Oct 25		Pit	L	р	0	0	-	0	0	0	0	-	0	0
Nov 1	@	Cin	L	p	0	0	-	0	0	1	5	5.0	5	0
Nov 8	-	Chi	W	Ś	0	0	-	0	0	0	0	-	0	0
Nov 12		Ind	L	S	0	0	-	0	0	1	13	13.0	13	0
Nov 22	@	Bal	W	S	0	0	-	0	0	0	0	-	0	0
Nov 29	@	Ind	W	S	0	0	-	0	0	1	16	16.0	16	0
Dec 6	-	Cle	L	р	0	0	-	0	0	0	0	-	0	0
Dec 13	@	Jax	W	p	0	0	-	0	0	0	0	-	0	0
Dec 20	-	Det	W	Ś	0	0	-	0	0	0	0	-	0	0
Dec 27	@	GB	L	р	0	0	-	0	0	0	0	-	0	0
Jan 3	@	Hou	W	р	0	0	-	0	0	0	0	-	0	0
Totals			11-5	15/7	0	0	-	0	0	4	39	9.8	16	0

## **KHARI BLASINGAME'S NFL STATISTICS**

REGU	LAR SEASON				RUSI	HING				RECE	IVING			
Year	Team	GP	GS	No	Yds	Avg	Lg	TD	Att	Yds	Avg	Lg	TD	
2019	Tennessee	6	3	0	0	0.0	-	0	4	54	13.5	24	0	
2020	Tennessee	15	7	0	0	-	0	0	4	39	9.8	16	0	
NFL T	otals	21	10	0	0	-	0	0	8	93	11.6	24	0	
PLAYOFFS					RUSI	HING				RECE	IVING			
Year	Team	GP	GS	Att	Yds	Avg	Lg	TD	No	Yds	Avg	Lg	TD	
2019	Tennessee	3	1	0	0	0.0	-	0	0	0	0.0	-	0	
NFL T	otals	3	1	0	0	0.0	-	0	0	0	0.0	-	0	

#### Single-Game Highs

Receptions - 2 at Oakland (12/8/19) Receiving Yards - 47 at Oakland (12/8/19) Long Reception - 24 at Oakland (12/8/19)

#### Additional Statistics

Special Teams Tackles - 2 (2019), 1 (2020) Kickoff Returns - 1 for 11 yards at Cincinnati (11/1/20)

#### Additional Playoff Statistics

Special Teams Tackles - 2 (2019), 2 (2020) Special Teams Forced Fumble - 1 at New England (1/4/20)



**BREWER** 

CENTER • 6'1" • 274 LBS • COLLEGE: TEXAS STATE ACQUIRED: FREE AGENT - 2020 • NFL EXPERIENCE (NFL/TITANS): ROOKIE HOMETOWN: DALLAS, TEXAS GAMES PLAYED/GAMES STARTED: 12/1 (PLAYOFFS: 0/0)

**PRO:** The Titans signed Aaron Brewer as a rookie free agent following the 2020 NFL Draft. The 6-foot-1-inch, 274-pounder appeared in 48 games with 47 consecutive starts over four seasons (2016-19) at Texas State. The Dallas, Texas native brings versatility to the offensive line room, having made starts at center, left guard, right guard, left tackle and right tackle.

#### **TITANS TIDBITS:**

• As an extremely versatile athlete, Brewer has even taught himself to do backflips.

#### **CAREER TRANSACTIONS:**

• The Dallas, Texas native was signed by the Titans as a rookie free agent on May 7, 2020.

#### **SEASON RECAPS:**

**2020 (12/1):** Made his NFL debut at Denver (9/14/20). Started his first career NFL contest at Baltimore (11/22/20).

• At Denver (9/14), saw action as a reserve in his first NFL contest.

- Against Jacksonville (9/20), dressed but did not play.
- At Minnesota (9/27), was inactive.
- Against Buffalo (10/13), saw limited action as a reserve tight end in the jumbo package.
- Against Houston (10/18), suited up but did not play.
- Against Pittsburgh (10/25), saw limited action as an extra lineman on goalline packages.
- At Cincinnati (11/1), dressed but did not play.
- Against Chicago (11/8), saw action as a reserve on special teams.
- $\bullet$  Against Indianapolis (11/12), played as a reserve at center late in the game and as an extra tight end.
- At Baltimore (11/22), made his first career NFL start at left guard and helped open holes for Titans' ball carriers to gain 173 yards on the ground.
  At Indianapolis (11/29), saw action as an extra tight end in goalline

Packages.Against Cleveland (12/6), saw action as an extra tight end in short-

 Against Cleveland (12/6), saw action as an extra tight end in shortyardage formations.

• At Jacksonville (12/13), played as a reserve at left guard in the second half.

• Against Detroit (12/20), saw action as a reserve as an extra tight end.

 $\bullet$  At Green Bay (12/27), saw limited action at left guard late in the fourth quarter.

• At Houston (1/3), entered the game as a reserve at left guard in the third quarter after Rodger Saffold III left with an injury. Blocked for Derrick Henry to gain a franchise-record 250 rushing yards in the Titans' division-clinching victory and in the process become the eighth player in NFL history to eclipse 2,000 rushing yards in a season.

#### **COLLEGE:**

• In four seasons at Texas State (2016-19), appeared in 48 games with 47 consecutive starts along the offensive line. Brewer recorded starts at center, left guard, right guard, left tackle and right tackle.

• As a senior (2019), started all 12 games at right tackle. Earned All-Sun Belt second team recognition.

• As a junior (2018), started 12 games with six starts at center and six starts at left tackle. Named to the All-Sun Belt first team Offense by Pro Football Focus and earned honorable mention All-Sun Belt recognition by the league's coaches and media.

• As a sophomore (2017), started all 12 games on the offensive line. Made five starts at center, five games at right guard and two games at left tackle. Earned All-Sun Belt second team honors by Phil Steele and All-Sun Belt

third team recognition by the league's coaches and media.

• At Arkansas State (11/18), caught one pass for seven yards.

• As a freshman (2016), played in 12 games and made 11 starts on the offensive line. Started seven games at left guard and four games at center. Earned All-Sun Belt third team honors by Phil Steele and All-Sun Belt honorable mention recognition by the league's coaches and media.

Majored in general studies at Texas State.

#### PERSONAL:

- Attended Skyline (Texas) High School where he earned All-District 9-6A First-Team honors at guard.
- Rated a two-star recruit by Rivals.
- · Also competed in track and field.
- Son of Thedra and Keith Brewer.
- Follow Brewer on Twitter and Instagram @bigtime ab.
- Born Aaron Jamal Brewer on Oct. 28, 1997 in Dallas, Texas.

## AARON BREWER'S NFL STATISTICS

iS

1

#### **REGULAR SEASON**

Year	Team	GP	G
2020	Tennessee	12	
NFL T	otals	12	

## Starts Breakdown:

2020 - LG 1

#### Additional Career Statistics

Misc. Tackles -



A.J. BROW

WIDE RECEIVER • 6'1" • 226 LBS • COLLEGE: MISSISSIPPI ACQUIRED: 2ND ROUND - 2019 • NFL EXPERIENCE (NFL/TITANS): 2/2 HOMETOWN: STARKVILLE, MISS. GAMES PLAYED/GAMES STARTED: 30/23 (PLAYOFFS: 3/3)

Pro Bowl: 2020

**PRO:** The Titans selected A.J. Brown in the second round (51st overall) of the 2019 NFL Draft. The 6-foot-1-inch, 226-pounder owns a complete skill set as a wide receiver, excelling in route-running, blocking, and the ability to get open and catch the ball. As a rookie in 2019, he led all NFL rookies in receiving yards (1,051) and total touchdowns (nine), while his 20.2-yard receiving average ranked second among all players behind only Los Angeles Chargers veteran Mike Williams (20.4).

#### **CAREER HIGHLIGHTS:**

 In 2019, Brown led the Titans in every major receiving category, totaling 52 catches for 1,051 yards and eight touchdowns. Among all rookies in franchise history, he ranked third in receiving yards and fifth in receptions, and he tied for the third-highest receiving touchdown total.

• Brown led the 2019 NFL rookie class in receiving yards and total touchdowns, and he tied for the rookie lead in touchdown receptions. He also placed fifth among rookies in receptions. Among all NFL players in 2019—rookies and veterans—Brown finished second in receiving average (20.2), behind only the Los Angeles Chargers' Mike Williams (20.4).

In his first NFL game at Cleveland on Sept. 8, 2019, he recorded three catches for 100 yards, becoming the franchise's first player with 100 receiving yards in his first career game since Sid Blanks on Sept. 12, 1964.
In 2018, Brown started all 12 games in his final season at Ole Miss and set school single-season records in receiving yards (1,320) and catches (85). He led the SEC in both categories.

#### **TITANS TIDBITS:**

Brown was selected in the 19th round of the 2016 Major League Baseball Draft by the San Diego Padres as a centerfielder, and he participated in the team's extended spring training program each summer from 2016-18.
He has a dog, Bentley Juan Brown, and runs an Instagram account for him @bentleyjuan1.

• During a pre-draft visit to San Francisco, Brown was able to link up and work out with Hall of Fame NFL receiver and fellow Mississippian Jerry Rice. Rice took Brown on the horse trail at Edgewood Park in Redwood City, known as one of Rice's training sites, where the pair ran hills as part of their work out. Brown's hometown Starkville, Miss., and Rice's hometown Crawford, Miss., are a 30-minute drive apart.

• In every sport Brown played growing up, he wore jersey No. 1.

• Brown names the 2017 Egg Bowl as his most memorable college football moment. "Playing against Mississippi State in my hometown," he says, "Everything was great. We won, and I had six catches for 167 yards and one touchdown." After reaching the end zone, Brown yelled to the crowd, "This is my city."

• Brown briefly stopped playing football during junior high and his freshman year of high school. He returned to the field his sophomore year after his high school coach suggested he play again.

• He enjoys shooting pool in his free time.

• His transition from college to the pros was made easier due to his older sister, Reva, already living in Nashville before he was drafted by the Titans.

#### CAREER TRANSACTIONS:

• The Starkville, Miss., native was selected by the Titans in the second round (51st overall) the 2019 NFL Draft.

#### **SEASON RECAPS:**

**2020 (14/12):** Selected to his first career Pro Bowl. Led the team with 11 receiving touchdowns and tied Drew Bennett (11 touchdowns in 2004) for

the most touchdown catches in a season in the team's "Titans era." Led the team with a career-best 70 receptions and a career-high 1,075 receiving yards. Became the 11th player to reach 1,000 receiving yards in each of his first two NFL seasons. Became the fifth NFL player since 1970 with at least 2,000 receiving yards and 19 receiving touchdowns in their initial two seasons. Has led or tied for the team lead in receptions eight times in 2020 (vs. BUF, vs. PIT, vs. CHI, at IND, at JAX, vs. DET, at GB, at HOU). Has led the team in receiving yards seven times in 2020 (vs. BUF, vs. PIT, vs. CHI, at IND, at JAX, at GB, at HOU). Has at least one touchdown reception in 10 of the 14 games in which he has appeared in 2020. Has eight career 100-yard receiving performances, including four in 2020 (vs. PIT, vs. CHI, at JAX, at HOU). Became the franchise's third player to eclipse 1,500 career receiving yards before his 24th birthday at 23 years and 131 days old against Chicago (11/8/20). Became the fourth player in franchise history with at least eight touchdown receptions in back-to-back seasons. • At Denver (9/14), started at wide receiver and hauled in five passes for 39 yards.

• Against Jacksonville (9/20), was inactive.

• At Minnesota (9/27), was inactive.

• Against Buffalo (10/13), returned to the lineup as a reserve at wide receiver and led the team with seven receptions and 82 receiving yards with a touchdown. Got the Titans on the board early in the first quarter by getting open down the left sideline for a 16-yard touchdown grab in the end zone. Extended the Titans' third touchdown drive by drawing a defensive pass interference penalty on third-and-four late in the second quarter.

• Against Houston (10/18), started at wide receiver and snared five passes for 58 yards with two touchdowns. Registered the 10th and 11th touchdown receptions of his career. In doing so, he became the franchise's first player since the 1970 AFL-NFL merger to reach 10 career touchdown receptions in less than 20 career games. Increased the Titans lead to 14-0 with a six-yard touchdown reception late in the opening quarter. Sent the game to overtime with a seven-yard touchdown grab in the end zone with four seconds left to play in regulation.

• Against Pittsburgh (10/25), started at wide receiver and led the team with career-high tying 153 yards on six catches with a touchdown. Got open over the middle and hauled in a 73-yard catch-and-run touchdown in the third quarter.

At Cincinnati (11/1), started at wide receiver and collected four receptions for 24 yards with a touchdown. Cut the Bengals' lead to 24-14 by breaking tackles on the way to a nine-yard touchdown reception in the fourth quarter.
Against Chicago (11/8), started at wide receiver and led the team with four catches and 101 receiving yards with a score. Set up the Titans' opening field goal with a 38-yard catch-and-run reception down to the Bears' 28-yard line in the first quarter. Extended the Titans' first touchdown drive with a 17-yard catch on third-and-six in the second quarter. Got open down the left sideline and hauled in a 40-yard touchdown strike for a 10-0 advantage in the second stanza.

• Against Indianapolis (11/12), saw action as a reserve at wide receiver and caught one pass for 21 yards.

• At Baltimore (11/22), started at wide receiver and snared four receptions for 62 yards with a score. Drew a 39-yard pass interference penalty during the Titans' opening scoring drive in the first quarter. Bulldozed his way into the end zone for a 14-yard touchdown on third-and-10 with 2:26 remaining in the fourth quarter.

• At Indianapolis (11/29), started at wide receiver and led the team with four catches and 98 receiving yards with a touchdown. Scored another touchdown on a 42-yard kickoff return. Became the first player in franchise history with a receiving touchdown and a kickoff return touchdown in the same game. Gave the Titans a 14-7 advantage by getting loose over the

middle for a 69-yard catch-and-run touchdown late in the opening stanza. Sealed the victory by hauling in an onside kick and racing 42 yards for a touchdown late in the fourth quarter.

• Against Cleveland (12/6), started at wide receiver and grabbed four receptions for 87 yards. Set up the Titans' first score with a 40-yard catch over the middle early in the second quarter.

• At Jacksonville (12/13), started at wide receiver and led the team with seven catches and 112 receiving yards with a touchdown. Gave the Titans an early 7-0 lead with a one-handed grab for 37-yard touchdown reception on a flea-flicker in the first quarter. Reached 100 career receptions on a 13-yard reception in the second quarter.

• Against Detroit (12/20), started at wide receiver and tied for the team lead with five catches for 44 yards with a touchdown. Extended the Titans' opening touchdown drive with a six-yard catch on third-and-two in the first quarter. Got open for a two-yard touchdown pass and a 39-18 lead in the fourth quarter. Converted a third-and-four with a 12-yard reception during the Titans' final touchdown drive in the final stanza.

• At Green Bay (12/27), started at wide receiver and led the team with four catches and 43 receiving yards. Extended the Titans' initial scoring drive with a 10-yard catch on third-and-four late in the second quarter.

• At Houston (1/3), started at wide receiver and led the team with a careerhigh 10 receptions for a team-best 151 receiving yards with a touchdown in the Titans' division-clinching victory. Increased the Titans lead to 17-6 with a four-yard touchdown grab in the second quarter. Extended the Titans' opening touchdown drive of the second half with a 29-yard grab on thirdand-eight in the third quarter. Kept the Titans' season-long 19-play scoring drive alive with a pair of third-down conversions in the fourth quarter: an 11-yard catch on third-and-six and a five-yard reception on third-and-four. Set up the Titans' game-winning field goal with a 52-yard deep bomb to the Texans' 23-yard line with 10 seconds remaining in the game.

2019 (16/11, 3/3): Received all-rookie first team honors from the Pro Football Writers Association. Appeared in all 16 games with 11 starts at wide receiver. Led the team with 52 receptions, 1,051 receiving yards and eight receiving touchdowns. Led all NFL rookies with 1,051 receiving yards, ranked fifth among all rookies with 52 receptions and tied for first among all NFL rookies with eight touchdown receptions. Led all NFL rookies with five 100-yard receiving games in 2019. His 20.2-yard receiving average in 2019 ranked second among all qualifying NFL players. Also rushed three times for 60 yards with a rushing score. Started all three postseason contests and notched five catches for 64 yards to go along with one rush for nine yards. Led the team in receiving yards eight times (at CLE, at ATL, at CAR, vs. JAX, at IND, at OAK, vs. HOU, at HOU). Led or tied for the team lead in receptions six times (vs. LAC, vs. JAX, at IND, at OAK, vs. HOU, at HOU). Made his first career start in his NFL debut at Cleveland (9/8/19). Collected his first two receiving touchdowns at Atlanta (9/29/19). Became the first rookie in the "Titans era" (1999-present) to have five 100-yard receiving games. Became the first rookie in the "Titans era" (1999-present) with at least five touchdown receptions-he finished with eight. Ranked third in team history for receiving yards by a rookie, fifth in franchise history for receptions by a rookie and tied for third in franchise history for touchdown receptions by a rookie. Posted his fourth touchdown reception of the season of at least 50 yards at Houston (12/29/19), the first rookie to do so since Randy Moss (five in 1998). Named the AFC Offensive Rookie of the Month for December, after hauling in 21 receptions for 470 yards with four touchdowns.

• At Cleveland (9/8), started at wide receiver in his NFL debut and snared three catches for a team-best 100 yards. With his 100 receiving yards, he became the franchise's first player with 100 receiving yards in his first career game since Sid Blanks on Sept. 12, 1964. Got the Titans' opening scoring drive rolling with his first career reception, a 47-yard catch-and-run play, in the first quarter. Kickstarted the Titans' scoring drive early in the third quarter with a 51-yard reception over the middle.

• At Atlanta (9/29), led the team with 94 receiving yards on three catches, including a team-high two touchdowns. Became the first Titans rookie with two or more touchdown receptions in a game since Chris Sanders against the Denver Broncos on Nov. 26, 1995. Gave the Titans an early 7-0 lead with a 55-yard catch-and-run touchdown on the first play of the second possession. Made an acrobatic, toe-drag 11-yard touchdown reception in the corner of the end zone late in the first quarter.

• Against L.A. Chargers (10/20), tied for the team lead with six catches for 64 yards. Totaled three receptions for 42 yards during the Titans' touchdown drive late in the second quarter.

• Against Tampa Bay (10/27), gave the Titans a 27-23 lead with an eightyard touchdown grab on third-and-eight midway through the fourth quarter.

• At Carolina (11/3), led the team with 81 receiving yards on four catches. Extended the Titans' second touchdown drive with a beautiful over the shoulder catch on a 35-yard bomb.

• Against Jacksonville (11/24), led the team with four catches and a then career-high 135 receiving yards with a touchdown. Kickstarted the Titans' touchdown drive to open the second half with a 35-yard catch early in the third quarter. Increased the Titans lead to 35-3 with a career-long 65-yard catch-and-run touchdown in the third stanza.

• At Oakland (12/8), started at wide receiver and led the team with five catches, a career-high 153 receiving yards and two receiving scores. Gave the Titans a 14-7 advantage with a career-long 91-yard touchdown grab early in the second quarter. His 91-yard touchdown reception was the fourth-longest touchdown catch in franchise history and the longest since 1965. Increased the Titans lead to 21-14 with a physical 16-yard touchdown catch on third-and-13 in the second quarter.

• Against Houston (12/15), started at wide receiver and led the team with a career-high eight catches and 114 receiving yards with a touchdown. Got open deep and hauled in a 60-yard reception down the right sideline in the opening quarter. Extended the Titans' initial touchdown drive with a pair of third-down conversions: a nine-yard catch on third-and-five and an 11-yard reception on third-and-three in the third quarter. Evened the score at 14-14 with a five-yard touchdown grab early in the fourth quarter.

• Against New Orleans (12/22), started at wide receiver and hauled in a 34-yard catch to go along with a 49-yard rushing touchdown. Extended the Titans lead to 14-0 with a 49-yard touchdown jaunt on a reverse in the first quarter.

• At Houston (12/29), started at wide receiver and led the team with 124 receiving yards while tying for the team lead with four receptions and a receiving touchdown. Evened the score at 7-7 with a 51-yard catch-and-run touchdown down the right sideline on third-and-five in the opening quarter. Eclipsed 1,000 yards receiving for the season with a 24-yard grab from Marcus Mariota during the Titans' second touchdown drive. Set up the Titans' fourth touchdown with a 47-yard catch over double coverage down to the Houston one-yard line early in the fourth quarter.

• At New England (1/4), started at wide receiver in his first career postseason game and caught one pass for four yards.

• At Baltimore (1/11), started at wide receiver and hauled in one reception for nine yards.

• At Kansas City (1/19), started at wide receiver and grabbed three receptions for 51 yards. Kickstarted the Titans' first scoring drive with a 37-yard reception over the middle on the second play from scrimmage.

#### COLLEGE:

• In three seasons at Ole Miss (2016-18), appeared in 36 games and made 25 starts. He became the program's all-time leading receiver with 2,984 yards, ranked third in school history with 189 receptions, and placed fifth all-time with 19 touchdowns. Brown averaged 15.8 yards per catch and 82.9 yards per game, and he tallied the most 100-yard receiving games in Ole Miss history with 12. He became the third player in school history to top 1,000 yards in a single season and the only receiver in Ole Miss history to tally 60 or more receptions in back-to-back seasons.

• As a junior (2018), played and started all 12 games and set career highs and Ole Miss single-season receiving records with 85 receptions and 1,320 yards. His 1,320 receiving yards led the SEC, were seventh in the nation, and broke the Ole Miss record for single-season receiving yards that he had set in 2017. He added six touchdowns on the year. Brown had six games of 100-plus yards and caught seven or more passes in seven contests. Earned All-America honors from FWAA (second team), Phil Steele (second team), Associated Press (third team), and All-SEC first team honors (Associated Press, coaches). Named a Biletnikoff Award semifinalist and was a finalist for the C Spire Conerly Trophy.

• As a sophomore (2017), played and started all 12 games and caught 75 passes for 1,254 yards and a career-high 11 touchdowns. His 11 scores tied Ole Miss' single-season school record, led the SEC and ranked 11th in the nation. Posted six 100-yard games and became the third receiver in Ole Miss history to record a 1,000-yard season. Brown's 1,254 receiving yards led the SEC, ranked 10th in the nation, and broke the school record for a single season. Scored two touchdowns in four different contests. Earned All-America honors from Phil Steele (second team), Associated Press (third team), All-SEC first team honors (coaches, Associated Press, Phil Steele) and second team honors (Athlon). He was the 2017 recipient of the C Spire Conerly Trophy, and was a semifinalist for the Biletnikoff Award.

• Established an Ole Miss single-game record with 233 receiving yards at South Alabama (9/1/17) and tied a team record with 14 receptions against

#### Louisiana (11/11/17).

 As a freshman (2016), played in all 12 games with one start as a true freshman. He finished fifth on the team with 29 catches and 412 yards, and added a pair of touchdowns. He ranked fourth among SEC freshman with 2.4 catches per game and fifth with 34.4 receiving yards per game.

 Majored in broadcast journalism and minored in criminal justice and education at Ole Miss.

#### PERSONAL:

• Attended Starkville (Miss.) High School, where he was an Under Armour All-America selection and a consensus 4-star prospect by the major recruiting services.

• Ranked the No. 45 overall recruit by Scout, No. 47 by 24/7 Sports, No. 53 by Rivals, and No. 66 by ESPN.

• As a senior, caught 83 passes for 1,371 yards and 13 touchdowns en

route to leading Starkville to a 6A state championship.

• Named first team All-State by USA Today, The Clarion-Ledger, and the Mississippi Association of Coaches.

- Became the second player ever to be selected to both the Under Armour football and baseball All-American games.
- Also played baseball and basketball in high school. Brown batted over .360 for the Yellowjackets.
- List of favorites: (movie) "Bad Boys"; (TV show) "Martin"; (musician) "Kevin Gates"; (dessert) chocolate cake.
- Has two older sisters.
- · Son of Arthur Brown, Josette Robertson and Mellisa Smith.
- Follow Brown on Twitter at @Brown1arthur.
- Follow Brown on Instagram at @1k\_alwaysopen.
- Born Arthur Juan Brown on June 30, 1997 in Starkville, Miss.

### A.J. BROWN'S GAME-BY-GAME

2019 Ten	nesse	e Titans			RE	CEIVING			
Date		Opp.	W/L	P/S	No	Yds	Avg	Lg	TD
Sept 8	@	Cle	W	S	3	100	33.3	51	0
Sept 15		Ind	L	S	3	25	8.3	11	0
Sept 19	@	Jax	L	S	1	4	4.0	4	0
Sept 29	@	Atl	W	р	3	94	31.3	55t	2
Oct 6		Buf	L	S	2	27	13.5	14	0
Oct 13	@	Den	L	S	2	23	11.5	13	0
Oct 20		LAC	W	р	6	64	10.7	16	0
Oct 27		TB	W	р	2	11	5.5	8t	1
Nov 3	@	Car	L	р	4	81	20.3	35	0
Nov 10		KC	W	S	1	17	17.0	17	0
Nov 24		Jax	W	р	4	135	33.8	65t	1
Dec 1	@	Ind	W	S	3	45	15.0	16	0
Dec 8	0	Oak	W	S	5	153	30.6	91t	2
Dec 15		Hou	L	S	8	114	14.3	60	1
Dec 22		NO	L	S	1	34	34.0	34	0
Dec 29	@	Hou	W	S	4	124	31.0	51t	1
Totals	-		9-7	16/11	52	1,051	20.2	91t	8
Playoffs									
Jan 4	@	NE	W	S	1	4	4.0	4	0
Jan 11	@	Bal	W	S	1	9	9.0	9	0
Jan 19	0	KC	L	S	3	51	17.0	37	0
Totals	-		2-1	3/3	5	64	12.8	37	0

2020 Ten	nesse	e Titans			RE	CEIVING			
Date		Opp.	W/L	P/S	No	Yds	Avg	Lg	TD
Sept 14	@	Den	W	S	5	39	7.8	12	0
Sept 20		Jax	W	IA					
Sept 27	@	Min	W	IA					
Oct 13	-	Buf	W	р	7	82	11.7	16t	1
Oct 18		Hou	W	S	5	58	11.6	18	2
Oct 25		Pit	L	S	6	153	25.5	73t	1
Nov 1	@	Cin	L	S	4	24	6.0	9t	1
Nov 8		Chi	W	S	4	101	25.3	40t	1
Nov 12		Ind	L	р	1	21	21.0	21	0
Nov 22	@	Bal	W	S	4	62	15.5	25	1
Nov 29	0	Ind	W	S	4	98	24.5	69t	1
Dec 6		Cle	L	S	4	87	21.8	40	0
Dec 13	@	Jax	W	S	7	112	16.0	37t	1
Dec 20	-	Det	W	S	5	44	8.8	14	1
Dec 27	@	GB	L	S	4	43	10.8	12	0
Jan 3	@	Hou	W	S	10	151	15.1	52	1
Totals	-		11-5	14/12	70	1,075	15.4	73t	11

## **A.J. BROWN'S NFL STATISTICS**

REGU	LAR SEASON				REC	EIVING				RUSH	IING			
Year	Team	GP	GS	No	Yds	Avg	Lg	TD	Att	Yds	Avg	Lg	TD	
2019	Tennessee	16	11	52	1,051	20.2	91t	8	3	60	20.0	49t	1	
2020	Tennessee	14	12	70	1,075	15.4	73t	11	0	0	-	0	0	
NFL T	otals	30	23	122	2,126	17.4	91t	19	3	60	20.0	49t	1	
									-					

PLAY	DFFS				RECI	EIVING				RUSH	IING			
Year	Team	GP	GS	No	Yds	Avg	Lg	TD	Att	Yds	Avg	Lg	TD	
2019	Tennessee	3	3	5	64	12.8	37	0	1	9	9.0	9	0	
NFL T	otals	3	3	5	64	12.8	37	0	1	9	9.0	9	0	

#### Single-Game Highs

Receptions - 10 at Houston (1/3/21)

Receiving Yards - 153 (Twice, last vs. Pittsburgh 10/25/20) Long Reception - 91t at Oakland (12/8/19)

Receiving Touchdowns - 2 (Three times, last vs. Houston 10/18/20) Rushing Attempts - 1 (Three times, last vs. New Orleans 12/22/19)

Rushing Yards - 49 vs. New Orleans (12/22/19)

Long Rush - 49t vs. New Orleans (12/22/19)

Rushing Touchdowns - 1 vs. New Orleans (12/22/19)

#### Playoff Single-Game Highs

Receptions - 3 at Kansas City (1/19/20) Receiving Yards - 51 at Kansas City (1/19/20) Long Reception - 37 at Kansas City (1/19/20) Rushing Attempts - 1 at Baltimore (1/11/20) Rushing Yards - 9 at Baltimore (1/11/20) Long Rush - 9 at Baltimore (1/11/20)

#### **Additional Career Statistics**

Kickoff Returns - 1 for 42-yard touchdown at Indianapolis (11/29/20)

Misc. Tackles - 1 (2019), 1 (2020)



CORNERBACK • 5'11" = 190 LBS • COLLEGE: WEST ALABAMA ACQUIRED: UNRESTRICTED FREE AGENT (NEW ENGLAND) - 2018 NFL EXPERIENCE (NFL/TITANS): 7/3 • HOMETOWN: VICKSBURG, MISS. GAMES PLAYED/GAMES STARTED: 100/84 (PLAYOFFS: 11/7)

Super Bowl: 2014, 2016

Pro Bowl: 2015, 2016

**PRO:** The Titans entered the 2018 offseason looking to add more experience to their secondary. The club found just that when it signed two-time Super Bowl Champion and two-time Pro Bowler Malcolm Butler as an unrestricted free agent on March 16, 2018. The 5-foot-11-inch, 190-pounder arrived in Tennessee having collected nine total interceptions and 56 passes defensed in four seasons (2014-17) with the New England Patriots. Butler originally entered the league as a rookie free agent out of West Alabama.

#### CAREER HIGHLIGHTS:

• Butler is a two-time Super Bowl champion, having captured the title with the New England Patriots in 2014 and 2016.

• In 2019, he posted his fifth consecutive season with at least two interceptions, and his second consecutive season with an interception returned for a touchdown.

• In 2018, Butler led the Titans with 13 passes defensed and was second on the team with three interceptions in his first season with the Titans.

• In 2016, Butler was named to his second career Pro Bowl and received Associated Press second-team All-Pro honors after notching a career-high four interceptions and 17 passes defensed.

• In 2015, Butler made his first career Pro Bowl after posting 72 tackles, two interceptions and 15 passes defensed.

• As a rookie free agent in 2014, Butler was involved in one of the most clutch plays in Super Bowl history. With 26 seconds left in Super Bowl XLIX, he intercepted a pass intended for Ricardo Lockette at the goal line, preventing a go-ahead touchdown by the Seattle Seahawks, and sealing the Patriots' championship victory.

#### TITANS TIDBITS:

• Every offseason since 2015, Butler has hosted free skills and multi-sport experience camps in his hometown of Vicksburg, Miss., for 500 boys and girls in first through 12th grades.

In February 2017, the production company Narrative Capital acquired the rights to the story of Butler for a film tentatively titled "The Secondary."
Following Butler's crucial goal line interception to seal Super Bowl XLIX, Patriots quarterback Tom Brady, who received a 2015 Chevrolet Colorado as part of his Super Bowl XLIX MVP Award, requested Chevrolet award the truck directly to Butler.

• Prior to securing a rookie free agent tryout with the Patriots in 2014, Butler was operating the fryolator at a Popeye's restaurant.

#### CAREER TRANSACTIONS:

• The Vicksburg, Miss., native was signed by the New England Patriots as a rookie free agent on May 19, 2014.

• Signed by the Titans as a unrestricted free agent on March 16, 2018.

#### **SEASON RECAPS:**

**2020 (16/16 - Tennessee):** Led the team with 14 passes defensed and tied for the team lead with four interceptions. Finished second on the squad with a career-high 100 tackles. Has led or tied for the team lead in passes defensed nine times in 2020 (vs. JAX, at MIN, vs. BUF, vs. HOU, at CIN, vs. CHI, vs. IND, at JAX, at GB). Has led or tied for the team lead in tackles three times in 2020 (vs. JAX, vs. PIT, vs. CLE).

• At Denver (9/14), started at cornerback and collected three tackles.

• Against Jacksonville (9/20), started at cornerback and tied for the team lead with a career-high 11 tackles and two passes defensed. Broke up a third-and-three pass intended for Laviska Shenault Jr. in the opening quarter. Batted down a pass intended for Chris Conley in the end zone on the first play of the fourth quarter.

• At Minnesota (9/27), started at cornerback and registered four tackles and a team-best two passes defensed. Broke up a deep pass intended for Justin Jefferson in the end zone late in the second quarter. Forced the Vikings to settle for a field goal by defending a deep third-and-seven pass intended for Adam Thielen in the end zone two plays later.

• Against Buffalo (10/13), started at cornerback and tallied seven tackles, including a stop for loss, while grabbing two interceptions that were returned 97 yards. Registered his second career game with two interceptions. Got the early momentum by intercepting a Josh Allen third-and-four pass intended for Andre Roberts and raced 29 yards to the Buffalo 16-yard line setting up the Titans' first touchdown. Stopped Isaiah McKenzie for a seven-yard loss on a short pass in the third quarter. Picked off a Josh Allen pass intended for Gabriel Davis and manuevered his way 68 yards on the return down to the Bills' 12-yard line setting up another Titans' touchdown.

• Against Houston (10/18), started at cornerback and produced eight tackles and a pass defensed. Broke up a deep pass intended for Will Fuller V late in the fourth quarter.

• Against Pittsburgh (10/25), started at cornerback and tied for the team lead with eight tackles.

• At Cincinnati (11/1), started at cornerback and posted eight tackles and a passes defensed. Broke up a pass intended for A.J. Green early in the second quarter.

• Against Chicago (11/8), started at cornerback and tallied four tackles and a team-high two passes defensed. Broke up a pass intended for Allen Robinson late in the first quarter. Defended another pass intended for Robinson early in the second stanza.

• Against Indianapolis (11/12), started at cornerback and collected seven tackles and a pass defensed. Ended a potential Colts' scoring drive by dropping Jordan Wilkins for no gain on a fourth-and-one rush in the first quarter. Broke up and nearly intercepted a deep pass intended for Marcus Johnson in the end zone in the third quarter.

• At Baltimore (11/22), started at cornerback and totaled four tackles.

• At Indianapolis (11/29), started at cornerback and recorded four tackles.

• Against Cleveland (12/6), started at cornerback and led the team with eight tackles. Stuffed Kareem Hunt for no gain on a rush off left end in the third quarter.

• At Jacksonville (12/13), started at cornerback and notched three tackles and two passes defensed, including an interception. Intercepted a Mike Glennon deep pass intended for DJ Chark Jr. early in the third quarter. Knocked down a pass intended for Chark Jr. in the final stanza.

• Against Detroit (12/20), started at cornerback and produced nine tackles. Stuffed D'Andre Swift for no gain on a short pass in the right flat on the Lions first play from scrimmage.

• At Green Bay (12/27), started at cornerback and registered six tackles and an interception. Halted a Packers' drive by intercepting an Aaron Rodgers pass intended Davante Adams on third-and-11 early in the fourth quarter.

• At Houston (1/3), started at cornerback in his 100th career regular season game and notched six tackles in the Titans' division-clinching victory. Stopped Chad Hansen short of the goalline on a two-point conversion attempt in the third quarter.

**2019 (9/9, 0/0 - Tennessee):** Started nine games at cornerback and collected 30 tackles, two interceptions, including one he returned for a touchdown. Finished tied for second on the team with 10 passes defensed. Placed on injured reserve on Nov. 5, 2019. Led or tied for the team lead in passes defensed twice in 2019 (at DEN, at CAR).

• At Cleveland (9/8), started at cornerback and collected five tackles and an interception he returned 38 yards for a score. Picked off a Baker Mayfield pass intended for Jarvis Landry and returned the interception 38 yards for

a touchdown late in the fourth quarter.

• Against Indianapolis (9/15), started at cornerback and tallied seven tackles and a pass defensed. Broke up a third-and-seven pass intended for Deon Cain early in the third quarter.

• At Atlanta (9/29), started at cornerback and registered six tackles and a pass defensed. Stopped Devonta Freeman for a one-yard loss on a short pass in the fourth quarter.

• At Denver (10/13), started at cornerback and recorded two tackles and a team-best two passes defensed. Broke up a third-and-seven pass intended for Courtland Sutton in the opening stanza. Knocked down a pass intended for Emmanuel Sanders in the first quarter.

Against L.A. Chargers (10/20), started at cornerback and posted five tackles and a pass defensed. Combined with Wesley Woodyard to stuff Austin Ekeler for no gain on a rush off left end late in the opening quarter.
Against Tampa Bay (10/27), started at cornerback and tallied a tackle and an interception. Intercepted a Jameis Winston pass intended for Chris Godwin and returned it 23 yards to the Tampa Bay six-yard line late in the first quarter.

• At Carolina (11/3), started at cornerback and produced two passes defensed before leaving the game late in the second quarter with an injury.

**2018 (16/11 - Tennessee):** Played in all 16 games with 11 starts at cornerback in his first season with the Titans and led the team with 13 passes defensed. Ranked second on the team with three interceptions. Collected 56 tackles, a sack, three stops for loss, a quarterback pressure and a forced fumble. Led or tied for the team lead in passes defensed seven times (at MIA, vs. HOU, vs. BAL, at IND, vs. NYJ, vs. JAX, vs. IND). Tied for the team lead in sacks once (vs. PHI).

• At Miami (9/9), started at cornerback in his first game with the Titans and collected five tackles, an interception, a stop for loss and two passes defensed. Stuffed Kenyan Drake for a one-yard loss on a short pass to the flat in the second quarter. Intercepted a Ryan Tannehill pass intended for Mike Gesicki in the end zone and returned it 34 yards in the third quarter. Batted down a pass intended for Albert Wilson late in the third stanza.

• Against Houston (9/16), started at cornerback and tallied six tackles and two passes defensed. Broke up a pass intended for DeAndre Hopkins early in the first quarter. Batted down a pass intended for Hopkins during the Texans' final drive late in the fourth quarter.

• Against Philadelphia (9/30), started at cornerback and notched seven tackles, including a sack. Came off the edge on a blitz and dropped Carson Wentz for a nine-yard sack in the first quarter. Forced an Alshon Jeffery fumble that went out of bounds in the second quarter.

• Against Baltimore (10/14), played as a reserve at cornerback and amassed three tackles and two passes defensed. Broke up a deep pass intended for Michael Crabtree late in the second quarter.

• At Indianapolis (11/18), started at cornerback and collected two tackles and a pass defensed. Halted the Colts' opening drive by breaking up a third-and-nine pass intended for Ryan Grant in the first quarter.

• Against N.Y. Jets (12/2), started at cornerback and tallied six tackles, an interception and a stop for loss. Halted a Jets' drive by stonewalling Elijah McGuire for a four-yard loss on a short third-and-two swing pass in the fourth quarter. Sealed the victory by intercepting a Josh McCown pass intended for Chris Herndon late in the fourth quarter.

• Against Washington (12/22), started at cornerback and totaled three tackles, an interception returned for a score, a stop for loss and a quarterback pressure. Broke up a pass intended for Josh Doctson in the third quarter. Sealed the victory by intercepting a Josh Johnson pass and racing 56 yards as time expired in the game.

• Against Indianapolis (12/30), started at cornerback and registered six tackles and two passes defensed. Batted down a pass intended for Dontrelle Inman in the second quarter. Broke up a pass intended for Eric Ebron in the third stanza.

**2017 (16/15, 3/2 - New England):** Played in all 16 games with 15 starts at cornerback and amassed 60 tackles, two interceptions, a sack, 12 passes defensed and three forced fumbles. Saw action in all three postseason games with two starts and posted four tackles.

• Against Carolina (10/1), started at cornerback and led the team with eight tackles, while adding a pass defensed and a first quarter interception of Cam Newton that led to the Patriots first touchdown drive.

• At N.Y. Jets (10/15), started at cornerback and was a key contributor with four tackles, three passes defensed and an interception late in the second quarter that led to a Patriots touchdown to tie the game going into halftime. Also forced a fumble of Austin Seferian-Jenkins as he was going into the end zone for a fourth-quarter score which caused the fumble out of bounds

to be ruled a touchback and returned possession to the Patriots.

• Against Atlanta (10/22), contributed with six tackles and a pass defensed in a starting role at cornerback. The pass defensed came on a third-andone pass breakup of a Julio Jones fourth quarter target in the end zone which led to a fourth-down stop on the ensuing play for the Patriots.

• At Buffalo (12/3), made the start at cornerback and finished with a teamhigh eight tackles.

• At Pittsburgh (12/17), started at cornerback and finished with three tackles, including a key stop on the penultimate play of the game when he tackled Darrius Heyward-Bey inbounds to keep the clock running prior to Duron Harmon's game-sealing interception on the next play in the win.

• Against Buffalo (12/24), made the start at cornerback and finished with three tackles, a pass defensed and a 13-yard sack of Tyrod Taylor in the fourth quarter.

• Against Jacksonville (1/21), started at cornerback and finished with six tackles total and added a pass defensed in the AFC Championship victory.

**2016 (16/16, 3/3 - New England):** Earned his second career Pro Bowl invitation and named to the Associated Press All-Pro second team after starting all 16 regular season games and recording 63 tackles, one sack, and notched career-high four interceptions and 17 passes defensed. Also forced one fumble and recovered two others. Started all three postseason contests and posted 11 tackles and one pass defensed.

• Against Miami (9/18), led the team with eight tackles and one pass defensed.

• At Pittsburgh (10/23), picked off Landry Jones in the end zone during the first quarter to end a Steelers scoring threat. Finished the game with six tackles and three passes defensed.

• Against Seattle (11/13), led the defense with nine total tackles.

• At San Francisco (11/20), recorded his first ever NFL sack when he took down Colin Kaepernick. Added two tackles.

• At N.Y. Jets (11/27), forced and recovered a fumble to mark the first forced fumble and fumble recovery of his NFL career that led to a Patriots touchdown. Also added five total tackles.

• Against the Los Angeles Rams (12/4), picked off Jared Goff for seven yards. Added one total tackle and three passes defensed.

• Against N.Y. Jets (12/24), had his first career two-interception game in the win when he picked off Bryce Petty on third-and-11 in the first quarter and Ryan Fitzpatrick for a 21-yard gain at the end of the third stanza. Had three total takeaways in the game after adding a fumble recovery in the second quarter to mark the first time that a Patriots player has had three takeaways in the same game since Steve Gregory had three (one interception and two fumble recoveries at N.Y. Jets Nov. 22, 2012).

• Against Pittsburgh (1/22), recorded four tackles and a pass defensed in the AFC Championship.

**2015** (16/16, 2/2 - New England): Earned his first career Pro Bowl invitation after starting all 16 regular season contests and recording 72 tackles, two interceptions and 15 passes defensed. Started both playoff games and posted 12 tackles and three passes defensed.

• At Buffalo (9/20), recorded his first career regular season interception off a Tyrod Taylor pass. Also added six tackles and one pass defensed.

• At Indianapolis (10/18), recorded a single-game career-high nine tackles and two passes defensed.

• At N.Y. Giants (11/15), recorded two solo tackles and three passes defensed. Butler's three passes defensed came against Odell Beckham Jr., who Butler held to four receptions on 12 targets.

• Against Tennessee (12/20), recorded seven tackles, an interception and one pass defensed.

• Against Kansas City (1/16), made his first postseason start and recorded five tackles and one pass defensed in the playoff victory.

• At Denver (1/24), recorded a career playoff-high seven tackles and two passes defensed in the AFC Championship Game.

**2014 (11/1, 3/0 - New England):** Made the team as a rookie free agent and appeared in 11 regular season games with one start and totaled 14 tackles, four passes defensed and one special teams tackle. Was inactive for four games and did not play in another contest. Played as a reserve in all three playoff contests and made four tackles, one interception and three passes defensed.

• At Miami (9/7), made his NFL debut on special teams and at cornerback and recorded two tackles.

• Against Denver (11/2), saw significant playing time as a fourth cornerback and finished with four tackles and one pass defensed.

· Against Miami (12/14), made his first NFL start at defensive back and

notched two tackles.

Against Buffalo (12/28), posted four tackles and one special teams stop.
Against Seattle (2/1), sealed the Patriots' 28-24 Super Bowl XLIX win by intercepting Russell Wilson's pass intended for Ricardo Lockette in the end zone with 26 seconds left to play. He undercut a slant route, picked off the pass and returned it to the two-yard line. It was his first career NFL interception. Two plays before the interception, Butler swatted a deep pass intended for Jermaine Kearse, but Kearse was able to gather the tipped ball before Butler pushed him out of bounds at the five-yard line. Butler led the team with a game-high three passes defensed in just 18 defensive snaps and posted three tackles.

#### COLLEGE:

• Played two seasons at West Alabama after transferring from Hinds (Miss.) Community College. Was a two-time first team All-Gulf South Conference selection at cornerback as a junior and senior.

• Played in 25 games at West Alabama and compiled 94 tackles, seven interceptions, 27 passes defensed and blocked a field goal. Also returned kickoffs and punts.

As a senior (2013), named first-team All-Gulf South Conference selection at cornerback led the GSC with 18 passes defensed. Posted 45 tackles, two interceptions, one returned for a touchdown and blocked a field goal.
As a junior (2012), selected a first-team All-Gulf South Conference

selection after starting 12 games and tallying 49 tackles, five interceptions and 14 passes defensed. Intercepted three passes in a game against West Georgia.

• Recorded 43 tackles with three interceptions and 12 broken up passes as a sophomore at Hinds (Miss.) Community College. Averaged 15 yards per

interception return, including one for a score.

• Transferred to Alcorn State University before being invited back to Hinds Community College in 2011.

• Played in five games as a freshman (2010), making 22 tackles and picking off one pass at Hinds.

• Majored in physical education at West Alabama.

#### **PERSONAL:**

• Played for Coach Alonzo Stevens at Vicksburg (Miss.) High School and averaged five tackles per game as a senior.

• Despite only playing football as a freshman and senior at Vicksburg, Butler earned a scholarship to Hinds Community College in Raymond, Miss.

• Also participated in track & field at Vicksburg, where he competed in sprint events and jumps. Posted personal-bests of 12.07 seconds in the 100-meter dash, 1.83 meters (6'0") in the high jump, and 6.92 meters (22'8.5") in the long jump.

- Son of Deborah Butler and is one of five children.
- · Follow Butler on Twitter and Instagram at @Mac\_BZ.
- Born Malcolm Terel Butler on March 2, 1990, in Vicksburg, Miss.

									N	IA	LC	:0	LN		BU	TL	.Er	r's c	AM	E	BY	<b>′-</b> G	A	M	Ξ										
2014 Ne	w Englar	nd Pa	triots															2016 Ne	w Englar	nd Pa	triots														
Date	Орр	W/L	P/S	Tot S		sst	-	- Yds	QBP		Int - '				FR-	Yds	SpT	Date	Орр		P/S	Tot S	Solo A	sst	Sk	- Yds	QBP	TFL	Int - '	íds -1	rd p	D FF	FR-	Yds S	рT
Sept 7	@ Mia	L	р	2	2	0	0.0	0.0	NA	NA	0	0	0 (		0	0	0	Sept 11	@ Ari	W	S	4	3	1	0.0	0.0	NA	NA	0	0		2 0	0	0	0
Sept 14	0	W	р	1 0	1 0	0 0	0.0 0.0	0.0 0.0	NA NA	NA NA	0 0	0 0	0 0	• •	0 0	0 0	0	Sept 18	Mia	W	S	8	7	1	0.0	0.0	NA	NA	0	0	•	1 0	0	0	0
Sept 21 Sept 29		L	р р	1	1	0	0.0	0.0	NA	NA	0	0	0 0		0	0	0	Sept 22 Oct 2	Hou Buf	W	S S	4	2	2	0.0 0.0	0.0 0.0	NA NA	NA NA	0	0 0	0	1 0 0 0	0	0 0	0 0
Oct 5	Cin	Ŵ	r	1		0	0.0	0.0	IN/A	IN/A	0	0	0 1	5 0	0	0	0	Oct 2 Oct 9	@ Cle	Ŵ	S	3 1	1	0	0.0	0.0	NA	NA	0	0	0	0 0	0	0	0
Oct 12	@ Buf		DNP															Oct 16	Cin	Ŵ	S	3	2	1	0.0	0.0	NA	NA	0	0	0	4 0	0	0	0
Oct 16	NYJ	W																Oct 23	@ Pit	W	S	6	3	3	0.0	0.0	NA	NA	1	Õ	0	3 0	Ő	Ő	0
Oct 26	Chi	W	р	0	0	0	0.0	0.0	NA	NA	0	0	0 2	20	0	0	0	Oct 30	@ Buf	W	S	4	3	1	0.0	0.0	NA	NA	0	0	0	0 0	0	0	0
Nov 2	Den	W	р	4	4	0	0.0	0.0	NA	NA	0	0	0	1 0	0	0	0	Nov 13	Sea	L	S	9	7	2	0.0	0.0	NA	NA	0	0	0	0 0	0	0	0
Nov 16	@ Ind	W		0	0	0	0.0	0.0	NA	NA	0	0	0 (	0 0	0	0	0	Nov 20	@ SF	W	S	2	2	0	1.0	0.0	NA	NA	0	0	0	0 0	0	0	0
Nov 23	Det	W	IA															Nov 27	@ NYJ	W	S	5	5	0	0.0	0.0	NA	NA	0	0	0	0 1	1	0	0
Nov 30	@ GB	L	IA	0	0	0	0.0	0.0	NIA	NIA	0	0	0 (	n 0	٥	0	0	Dec 4	LA	W	S	1	1	0	0.0	0.0	NA	NA	1	7	0	3 0	0	0	0
Dec 7 Dec 14	@ SD Mia	W	p S	2	0 2	0	0.0 0.0	0.0 0.0	NA NA	NA NA	0 0	0 0	0 (		0 0	0	0	Dec 12	Bal	W	S	4 3	3	1	0.0	0.0	NA	NA	0	0	0	1 0	0	0	0
Dec 14 Dec 21	@ NYJ		n	0	2	0	0.0	0.0	NA	NA	0	0	0 0		0	0	0	Dec 18 Dec 24	@ Den NYJ	W	S S	3 0	3 0	0 0	0.0 0.0	0.0 0.0	NA NA	NA NA	0 2	0 21	-	0 0 2 0	0	0 0	0 0
Dec 28	Buf	ï	р D	4	3	1	0.0	0.0	NA	NA	0	0	0 0		0	0	1	Jan 1	@ Mia	W	S	6	3	3	0.0	0.0	NA	NA	0	0	-	2 0	0	0	0
Totals	Dui	12-4	4 11/1	14	13	1	0.0	0.0	NA	NA	Ő	Ő	0 4		Ő	Ő	1	Totals			16/16	63	48	15	1.0	0.0	NA	NA	4	28	0 1	• •	2	0	0
Playoffs	6																	Playoffs																	
Jan 10	Bal	W	р	0	0	0	0.0	0.0	NA	NA	0	0	0 (	0 0	0	0	0	Jan 14	Hou	W	S	5	5	0	0.0	0.0	NA	NA	0	0	0	0 0	0	0	0
Jan 18	Ind	W		1	1	0	0.0	0.0	NA	NA	0	0	0 (		0	0	0	Jan 22	Pit	W	S	4	3	1	0.0	0.0	NA	NA	0	0	0	1 0	0	0	0
Feb 1	Sea	W	-	3	3	0	0.0	0.0	NA	NA	1	3	0		0	0	0	Feb 5	Atl	W	S	2	1	1	0.0	0.0	NA	NA	0	0	-	0 0	0	0	0
Totals		3-0	3/0	4	4	0	0.0	0.0	NA	NA	1	3	0 3	30	0	0	0	Totals		3-0	3/3	11	9	2	0.0	0.0	NA	NA	0	0	0	1 0	0	0	0
2015 Ne	w Englar	nd Pa	triots															2017 Ne	w Englan	d Pat	riots														
Date	Opp		P/S	Tot S	Solo A	sst	Sk	- Yds	QBP	TFL	Int - `	Yds -1	rd PC	) FF	FR-	Yds	SpT	Date	Opp	W/L		Tot S	Solo A	sst	Sk	- Yds	QBP	TFL	Int - '	/ds -1	rd P	D FF	FR-	Yds S	рT
Sept 10	Pit	W	S	5	3	2	0.0	0.0	NA	NA	0	0	0 (	) ()	0	0	0	Sept 7	KC	L	S	4	4	0	0.0	0.0	NA	NA	0	0	0	0 0	0	0	0
Sept 20	<u> </u>	W		6	4	2	0.0	0.0	NA	NA	1	9	0	• •	0	0	0	Sept 17	@ NO	W	р	2	2	0	0.0	0.0	NA	NA	0	0	0	1 0	0	0	0
Sept 27		W	S	4	4	0	0.0	0.0	NA	NA	0	0	0 3		0	0	0	Sept 24	Hou	W	S	3	2	1	0.0	0.0	NA	NA	0	0	0	0 0	0	0	0
Oct 11	@ Dal	W	S	1	0	1	0.0	0.0	NA	NA	0	0	0	10	0	0	0	Oct 1	Car	L	S	8	7	1	0.0	0.0	NA	NA	1	-2	0	1 0	0	0	0
Oct 18 Oct 25	@ Ind NYJ	W	S S	9 6	7 4	2 2	0.0	0.0	NA NA	NA NA	0	0 0	0 2		0 0	0 0	0 0	Oct 5	@ TB	W	S	4	3	1	0.0	0.0	NA	NA	0	0	0	1 0	0	0	0
Oct 25 Oct 29	Mia	W		0 4	4	2	0.0 0.0	0.0 0.0	NA	NA	0	0	0 0		0	0	0	Oct 15 Oct 22	@ NYJ Atl	W	S S	4 6	4 6	0 0	0.0 0.0	0.0 0.0	NA NA	NA NA	1	1	0	3 1 1 0	0	0 0	0 0
Nov 8	Was	Ŵ	S	5	4	1	0.0	0.0	NA	NA	0	0	0 .	1 0	0	0	0	Oct 22 Oct 29	LAC	W	S	1	1	0	0.0	0.0	NA	NA	0	0	0	0 0	0	0	0
				-			0.0	0.0	NA	NA	0	0	0 3	• •	0	0	0	Nov 12	@ Den	W	S	3	3	0	0.0	0.0	NA	NA	0	0	0	1 0	0	0	0
			S	2	2	0	0.0						0 0	0 0	0	0	0	Nov 12	@ Oak	W	S	2	2	Ő	0.0	0.0	NA	NA	Õ	Õ	0	1 0	Ő	Ő	0
Nov 15 Nov 23	@ NYG Buf		S	2 3	2 3	0 0	0.0	0.0	NA	NA	0	0	0 1					NI 00						÷.						-	0	· ·	0	0	0
Nov 15	@ NYG	W 8	-	-	-					NA NA	0 0	0 0	0	1 0	0	0	0	Nov 26	Mia	W	S	4	3	1	0.0	0.0	NA	NA	0	0	0	2 1			
Nov 15 Nov 23	@ NYG Buf	G W W L L	S S S	3	-	0	0.0	0.0 0.0 0.0	NA NA NA		-	-	0	1 0 1 0	0 0	0 0	Ő	Dec 3	Mia @ Buf	W W	S S	4 8	3 7	1	0.0 0.0	0.0 0.0	NA NA	NA NA	0 0	0 0	0	2 1 0 0	0	0	0
Nov 15 Nov 23 Nov 29 Dec 6 Dec 13	@ NYG Buf @ Den Phi @ Hou	W W L L W	S S S S	3 7 2 1	3 7 2 1	0 0 0 0	0.0 0.0 0.0 0.0	0.0 0.0 0.0 0.0	NA NA NA NA	NA NA NA	0 0 0	0 0 0	0	1 0 1 0	0 0	0 0	0 0		@ Buf @ Mia	W L	S S	8 3	7 3	1 1 0	0.0 0.0	0.0 0.0	NA NA	NA NA	0	0		0 0 0 0	-	0	0
Nov 15 Nov 23 Nov 29 Dec 6 Dec 13 Dec 20	@ NYG Buf @ Den Phi @ Hou Ten	8 W W L U W W	S S S S	3 7 2 1 7	3 7 2 1 5	0 0 0 0 2	0.0 0.0 0.0 0.0 0.0 0.0	0.0 0.0 0.0 0.0 0.0	NA NA NA NA	NA NA NA NA	0 0 0 1	0 0 0 0	0	1 0 1 0 1 0	0 0 0	0 0 0	0 0 0	Dec 3 Dec 11 Dec 17	@ Buf @ Mia @ Pit	W L W	S S S	8 3 3	7 3 3	Ũ	0.0 0.0 0.0	0.0 0.0 0.0	NA NA NA	NA NA NA	0 0 0	0 0 0	0 0 0	0 0 0 0 0 0	0 0 0	0 0	0 0
Nov 15 Nov 23 Nov 29 Dec 6 Dec 13 Dec 20 Dec 27	@ NYG Buf @ Den Phi @ Hou Ten @ NYJ	W W L W W L	S S S S S S	3 7 2 1 7 3	3 7 2 1 5 2	0 0 0 0 2 1	0.0 0.0 0.0 0.0 0.0 0.0 0.0	0.0 0.0 0.0 0.0 0.0 0.0	NA NA NA NA NA	NA NA NA NA	0 0 0 1 0	0 0 0 0 0	0	1 0 1 0 1 0 1 0	0 0 0 0	0 0 0 0	0 0 0 0	Dec 3 Dec 11 Dec 17 Dec 24	@ Buf @ Mia @ Pit Buf	W L W W	S S S	8 3 3 3	7 3 3 3	0 0	0.0 0.0 0.0 1.0	0.0 0.0 0.0 13.0	NA NA NA NA	NA NA NA NA	0 0 0 0	0 0 0 0	0 0 0 0	0 0 0 0 0 0 0 1	0 0 0 0	0 0 0	0 0 0
Nov 15 Nov 23 Nov 29 Dec 6 Dec 13 Dec 20 Dec 27 Jan 3	@ NYG Buf @ Den Phi @ Hou Ten	W W L W W L L	S S S S S S S	3 7 2 1 7 3 7	3 7 2 1 5 2 5	0 0 0 2 1 2	0.0 0.0 0.0 0.0 0.0 0.0 0.0 0.0 0.0	0.0 0.0 0.0 0.0 0.0 0.0 0.0 0.0	NA NA NA NA NA NA	NA NA NA NA NA	0 0 0 1 0 0	0 0 0 0 0 0 0		1 0 1 0 1 0 1 0 0 0	0 0 0 0 0	0 0 0 0 0	0 0 0 0 0	Dec 3 Dec 11 Dec 17 Dec 24 Dec 31	@ Buf @ Mia @ Pit Buf NYJ	W L W W	S S S S	8 3 3 3 2	7 3 3 3 2	0 0 0	0.0 0.0 0.0 1.0 0.0	0.0 0.0 0.0 13.0 0.0	NA NA NA NA	NA NA NA NA	0 0 0 0 0	0 0 0 0 0	0 0 0 0 0	0 0 0 0 0 0 0 1 0 0	0 0 0 0 0	0 0 0 0	0 0 0 0
Nov 15 Nov 23 Nov 29 Dec 6 Dec 13 Dec 20 Dec 27 Jan 3 <b>Totals</b>	@ NYG Buf @ Den Phi @ Hou Ten @ NYJ @ Mia	W W L W W L L	S S S S S S	3 7 2 1 7 3 7	3 7 2 1 5 2	0 0 0 0 2 1	0.0 0.0 0.0 0.0 0.0 0.0 0.0	0.0 0.0 0.0 0.0 0.0 0.0	NA NA NA NA NA	NA NA NA NA	0 0 0 1 0	0 0 0 0 0	0	1 0 1 0 1 0 1 0 0 0	0 0 0 0	0 0 0 0	0 0 0 0	Dec 3 Dec 11 Dec 17 Dec 24 <u>Dec 31</u> Totals	@ Buf @ Mia @ Pit Buf NYJ	W L W W	S S S	8 3 3 3	7 3 3 3	0 0	0.0 0.0 0.0 1.0	0.0 0.0 0.0 13.0	NA NA NA NA	NA NA NA NA	0 0 0 0	0 0 0 0	0 0 0 0 0	0 0 0 0 0 0 0 1	0 0 0 0	0 0 0	0 0 0
Nov 15 Nov 23 Nov 29 Dec 6 Dec 13 Dec 20 Dec 27 Jan 3 Totals Playoffs	@ NYG Buf @ Den Phi @ Hou Ten @ NYJ @ Mia	W W L W W L L	S S S S S S 4 16/16	3 7 2 1 7 3 7	3 7 2 1 5 2 5	0 0 0 2 1 2	0.0 0.0 0.0 0.0 0.0 0.0 0.0 0.0 0.0	0.0 0.0 0.0 0.0 0.0 0.0 0.0 0.0	NA NA NA NA NA NA	NA NA NA NA NA	0 0 0 1 0 0	0 0 0 0 0 0 0		1 0 1 0 1 0 0 0 0 0 5 0	0 0 0 0 0	0 0 0 0 0	0 0 0 0 0	Dec 3 Dec 11 Dec 17 Dec 24 Dec 31 Totals Playoffs	@ Buf @ Mia @ Pit Buf NYJ	W L W W 13-3	S S S S 16/15	8 3 3 3 2	7 3 3 2 55	0 0 0 5	0.0 0.0 0.0 1.0 0.0 <b>1.0</b>	0.0 0.0 13.0 0.0 <b>13.0</b>	NA NA NA NA NA	NA NA NA NA NA	0 0 0 0 0 <b>2</b>	0 0 0 0 0 -1	0 0 0 0 0 0 0	0 0 0 0 0 0 0 1 0 0 <b>2</b> 3	0 0 0 0 0 0 0	0 0 0 0	0 0 0 0 0
Nov 15 Nov 23 Nov 29 Dec 6 Dec 13 Dec 20 Dec 27 Jan 3 <b>Totals</b>	@ NYG Buf @ Den Phi @ Hou Ten @ NYJ @ Mia	W W L W U L 12-4	S S S S S S 4 16/16	3 7 2 1 7 3 7 <b>72</b>	3 7 2 1 5 2 5 <b>57</b>	0 0 0 2 1 2 <b>15</b>	0.0 0.0 0.0 0.0 0.0 0.0 0.0 0.0 0.0	0.0 0.0 0.0 0.0 0.0 0.0 0.0 0.0 0.0	NA NA NA NA NA NA	NA NA NA NA NA NA	0 0 1 0 0 <b>2</b>	0 0 0 0 0 0 9	0 · · · · · · · · · · · · · · · · · · ·	1 0 1 0 1 0 0 0 0 0 5 0	0 0 0 0 0 0	0 0 0 0 0 0	0 0 0 0 0 0	Dec 3 Dec 11 Dec 17 Dec 24 <u>Dec 31</u> Totals	@ Buf @ Mia @ Pit Buf NYJ	W L W W	S S S S	8 3 3 2 <b>60</b>	7 3 3 3 2	0 0 0	0.0 0.0 0.0 1.0 0.0	0.0 0.0 0.0 13.0 0.0	NA NA NA NA	NA NA NA NA	0 0 0 0 0	0 0 0 0 0	0 0 0 0 0 0 0 0	0 0 0 0 0 0 0 1 0 0	0 0 0 0 0	0 0 0 0 0	0 0 0 0
Nov 15 Nov 23 Nov 29 Dec 6 Dec 13 Dec 20 Dec 27 Jan 3 <b>Totals</b> <b>Playoffs</b> Jan 16	@ NYG Buf @ Den Phi @ Hou Ten @ NYJ @ Mia	W W L W U L 12-4	S S S S S S 4 16/16 S S	3 7 2 1 7 3 7 <b>72</b> 5	3 7 2 1 5 2 5 <b>57</b>	0 0 0 2 1 2 <b>15</b>	0.0 0.0 0.0 0.0 0.0 0.0 0.0 0.0 0.0 0.0	0.0 0.0 0.0 0.0 0.0 0.0 0.0 0.0 0.0	NA NA NA NA NA NA NA	NA NA NA NA NA NA	0 0 0 1 0 0 <b>2</b> 0	0 0 0 0 0 0 <b>9</b> 0	0 · · · · · · · · · · · · · · · · · · ·	1 0 1 0 1 0 0 0 0 0 5 0 1 0 2 0	0 0 0 0 0 0	0 0 0 0 0 0 0	0 0 0 0 0 0 0	Dec 3 Dec 11 Dec 17 Dec 24 Dec 31 Totals Playoffs Jan 13	@ Buf @ Mia @ Pit Buf NYJ	W W W 13-3	S S S S 16/15 S	8 3 3 2 <b>60</b> 4	7 3 3 2 <b>55</b> 4	0 0 0 5	0.0 0.0 0.0 1.0 0.0 <b>1.0</b> <b>0.0</b>	0.0 0.0 13.0 0.0 <b>13.0</b> <b>13.0</b> 0.0	NA NA NA NA NA NA	NA NA NA NA NA	0 0 0 0 0 <b>2</b> 0	0 0 0 0 -1	0 0 0 0 0 0 0 0 0 1	0 0 0 0 0 1 0 0 <b>2 3</b> 0 0	0 0 0 0 0 0	0 0 0 0 0 0	0 0 0 0 0
Nov 15 Nov 23 Nov 29 Dec 6 Dec 13 Dec 20 Dec 27 Jan 3 <b>Totals</b> <b>Playoffs</b> Jan 16 Jan 24	@ NYG Buf @ Den Phi @ Hou Ten @ NYJ @ Mia	W U U W U L 12-4 W L	S S S S S S 4 16/16 S S	3 7 2 1 7 3 7 <b>72</b> 5 7	3 7 2 1 5 2 5 <b>57</b> 4 6	0 0 0 2 1 2 <b>15</b> 1 1	0.0 0.0 0.0 0.0 0.0 0.0 0.0 0.0 0.0 0.0	0.0 0.0 0.0 0.0 0.0 0.0 0.0 0.0 0.0 0.0	NA NA NA NA NA NA NA	NA NA NA NA NA NA NA	0 0 1 0 0 <b>2</b> 0 0	0 0 0 0 0 0 <b>9</b> 0 0	0 ( 0 ( 0 ( 0 ( 0 ( 0 ( 0 ( 0 ( 0 ( 0 (	1 0 1 0 1 0 0 0 0 0 5 0 1 0 2 0	0 0 0 0 0 0 0	0 0 0 0 0 0 0	0 0 0 0 0 0 0	Dec 3 Dec 11 Dec 17 Dec 24 <u>Dec 31</u> Totals Playoffs Jan 13 Jan 21	@ Buf @ Mia @ Pit Buf NYJ Ten Jax	W W W 13-3	S S S S 16/15 S S	8 3 3 2 <b>60</b> 4 6	7 3 3 2 <b>55</b> 4 4	0 0 0 5 0 2	0.0 0.0 0.0 1.0 0.0 <b>1.0</b> <b>0.0</b> 0.0 0.0	0.0 0.0 13.0 0.0 <b>13.0</b> <b>13.0</b> 0.0	NA NA NA NA NA NA	NA NA NA NA NA NA	0 0 0 0 0 2 0 0	0 0 0 0 0 -1	0 0 0 0 0 0 0 0 0 0 0 0	0 0 0 0 0 1 0 0 2 3 0 0 0 0	0 0 0 0 0 0 0	0 0 0 0 0 0	0 0 0 0 0 0

## **MALCOLM BUTLER'S GAME-BY-GAME**

2018 Ter	nnessee T	itans	6																2020 Te	nnessee	Titans	5														
Date	Орр	W/L	P/S	Tot S	Solo	Asst	Sk	- Yds	QBP	TFL	Int -	Yds -	TD I	PD I	FF F	R - ۱	/ds {	SpT	Date	Орр	W/L	P/S	Tot	Solo /	Asst	Sk	- Yds	QBP	TFL	Int -	Yds -	TD P	D F	FFF	l - Yds	SpT
Sept 9	@ Mia	L	S	5	4	1	0.0	0.0	0	1	1	34	0	1	0	0	0	0	Sept 14	@ Den	W	S	3	3	0	0.0	0.0	0	0	0	0	0	0	0 (	) (	0
Sept 16	Hou	W	S	6	6	0	0.0	0.0	0	0	0	0	0	2	0	0	0	0	Sept 20	Jax	W	S	11	8	3	0.0	0.0	0	0	0	0	0	2	0 (	) (	0
Sept 23	@ Jax	W	S	3	3	0	0.0	0.0	0	0	0	0	0	0	0	0	0	0	Sept 27	@ Min	W	S	4	4	0	0.0	0.0	0	0	0	0	0	2	0 (	) (	0
Sept 30	Phi	W	S	7	7	0	1.0	9.0	0	0	0	0	0	0	1	0	0	0	Oct 13	Buf	W	S	7	7	0	0.0	0.0	0	1	2	97	0	2	0 (	) (	0
Oct 7	@ Buf	L	S	1	0	1	0.0	0.0	0	0	0	0	0	0	0	0	0	0	Oct 18	Hou	W	S	8	8	0	0.0	0.0	0	0	0	0	0	1	0 (	) (	0
Oct 14	Bal	L	р	3	3	0	0.0	0.0	0	0	0	0	0	2	0	0	0	0	Oct 25	Pit	L	S	8	7	1	0.0	0.0	0	0	0	0	0	0	0 (	) (	0
Oct 21	@ LAC	L	р	1	1	0	0.0	0.0	0	0	0	0	0	0	0	0	0	0	Nov 1	@ Cin	L	S	8	4	4	0.0	0.0	0	0	0	0	0	1	0 0	) (	0
Nov 5	@ Dal	W	р	3	3	0	0.0	0.0	0	0	0	0	0	0	0	0	0	0	Nov 8	Chi	W	S	4	3	1	0.0	0.0	0	0	0	0	0	2	0 (	) (	0
Nov 11	NE	W	S	3	3	0	0.0	0.0	0	0	0	0	0	0	0	0	0	0	Nov 12	Ind	L	S	7	5	2	0.0	0.0	0	0	0	0	0	1	0 (	) (	0
Nov 18	@ Ind	L	S	2	2	0	0.0	0.0	0	0	0	0	0	1	0	0	0	0	Nov 22	@ Bal	W	S	4	4	0	0.0	0.0	0	0	0	0	0	0	0 0	) (	0
Nov 26	@ Hou	L	р	2	2	0	0.0	0.0	0	0	0	0	0	0	0	0	0	0	Nov 29	@ Ind	W	S	4	4	0	0.0	0.0	0	0	0	0	0	0	0 (	) (	0
Dec 2	NYJ	W	S	6	3	3	0.0	0.0	0	1	1	0	0	1	0	0	0	0	Dec 6	Cle	L	S	8	7	1	0.0	0.0	0	0	0	0	0	0	0 (	) (	0
Dec 6	Jax	W	S	4	3	1	0.0	0.0	0	0	0	0	0	2	0	0	0	0	Dec 13	@ Jax	W	S	3	3	0	0.0	0.0	0	0	1	11	0	2	0 (	) (	0
Dec 16	@ NYG		р	1	1	0	0.0	0.0	0	0	0	0	0	1	0	0	0	0	Dec 20	Det	W	S	9	8	1	0.0	0.0	0	0	0	0	0	0	0 (	) (	0
Dec 22	Was	W	S	3	3	0	0.0	0.0	1	1	1	56	1	1	0	0	0	0	Dec 27	@ GB	L	S	6	6	0	0.0	0.0	0	0	1	3	0	1	0 (	) (	0
Dec 30	Ind	L	S	6	5	1	0.0	0.0	0	0	0	0	0	2	0	0	0	0	Jan 3	@ Hou	W	S	6	5	1	0.0	0.0	0	0	0	0		-	0 (	) (	0
Totals		9-7	16/11	56	49	7	1.0	9.0	1	3	3	90	1	13	1	0	0	0	Totals		11-5	16/1	6 100	86	14	0.0	0.0	0	1	4	111	0 '	14	0 (	) (	0
2040 To	nnessee 1																																			
				T C	Nala		01	Vda		TEI	Int	Vda	-	י חח		-n \	/da (	от																		
Date Sept 8		W	P/S S	Tot S	3		0.0	- Yds 0.0	<u>чор</u> 0	0	Int -	38	1 1	1 10		0	rus	0																		
Sept 8 Sept 15	@ Cle Ind	VV I	S	7	5	2 2	0.0	0.0	0	0	0	30 0	0	1	0	0	0	0																		
		L	S	0	0	2	0.0	0.0	0	0	0	0	0	1	0	0	0	0																		
Sept 19 Sept 29	@ Jax @ Atl	Ŵ	S	6	6	0	0.0	0.0	0	0	0	0	0	1	0	0	0	0																		
Oct 6	Buf	1	S	4	2	1	0.0	0.0	0	0	0	0	0	0	0	0	0	0																		
Oct 6 Oct 13	@ Den	L	s S	4	3	1	0.0	0.0	0	0	0	0	0	2	0	0	0	0																		
Oct 13 Oct 20	LAC	Ŵ	S	2	1	1	0.0	0.0	0	0	0	0	0	2 1	0	0	0	0																		
Oct 20 Oct 27	TB	Ŵ	S	1	1	0	0.0	0.0	0	0	1	23	0	1	0	0	0	0																		
Nov 3	@ Car	L	S	0	0	0	0.0	0.0	0	0	0	23	0	2	0	0	0	0																		
Nov 10	KC	-	0	U	U	•		on injur	•	•	Nov	•	10	4	U	0	U	U																		
Totals	10	4-5	9/9	30	23	7	0.0	0.0	0	0	2			10	0	0	0	0																		
rotuis		4-0	010		20	'	0.0	0.0	v	v	-				v	v	v	v	1																	

## **MALCOLM BUTLER'S NFL STATISTICS**

REGU	LAR SEASON			ТАС	KLES						INT	ERCE	ΡΤΙΟΙ	NS		FUN	BLE	S	
Year	Team	GP	GS	Tot	Solo	Asst	Sk	Yds	QBP	TFL	No	Yds	Lg	TD	PD	FF	FR	Yds	SpT
2014	New England	11	1	14	13	1	0.0	0.0	NA	NA	0	0	-	0	3	0	0	0	1
2015	New England	16	16	67	56	11	0.0	0.0	NA	NA	2	9	9	0	15	0	0	0	0
2016	New England	16	16	63	48	15	1.0	0.0	NA	NA	4	28	21	0	17	1	2	0	0
2017	New England	16	15	60	55	5	1.0	13.0	NA	NA	2	-1	1	0	12	3	0	0	0
2018	Tennessee	16	11	56	49	7	1.0	9.0	1	3	3	90	56t	1	13	1	0	0	0
2019	Tennessee	9	9	30	23	7	0.0	0.0	0	0	2	61	38t	1	10	0	0	0	0
2020	Tennessee	16	16	100	86	14	0.0	0.0	0	1	4	111	68	0	14	0	0	0	0
NFL T	otals	100	84	390	330	60	3.0	22.0	1	4	17	298	68	2	84	5	2	0	1

PLAYO	DFFS			TAC	KLES						INT	ERCE	ΡΤΙΟ	NS		FUN	BLE	s	
Year	Team	GP	GS	Tot	Solo	Asst	Sk	Yds	QBP	TFL	No	Yds	Lg	TD	PD	FF	FR	Yds	SpT
2014	New England	3	0	4	4	0	0.0	0.0	NA	NA	1	3	3	0	3	0	0	0	0
2015	New England	2	2	12	10	2	0.0	0.0	NA	NA	0	0	-	0	3	0	0	0	0
2016	New England	3	3	11	9	2	0.0	0.0	NA	NA	0	0	-	0	1	0	0	0	0
2017	New England	3	2	10	8	2	0.0	0.0	NA	NA	0	0	-	0	1	0	0	0	0
2019	Tennessee	0	0	0	0	0	0.0	0.0	0	0	0	0	-	0	0	0	0	0	0
Playof	f Totals	11	7	37	31	6	0.0	0.0	NA	NA	1	3	3	0	8	0	0	0	0

#### Single-Game Highs

Tackles - 11 vs. Jacksonville (9/20/20) Interceptions - 2 (Twice, last vs. Buffalo 10/13/20) Interception Long - 56t vs. Washington (12/22/18) Sacks - 1 (Three times, last vs. Philadelphia 9/30/18) Passes Defensed - 4 vs. Cincinnati (10/16/16) Forced Fumbles - 1 (Five times, last vs. Philadelphia 9/30/18) Fumble Recoveries - 1 (Twice, last vs. N.Y. Jets 12/24/16)

#### Playoff Single-Game Highs

Tackles - 7 at Denver (1/24/15) Interceptions - 1 vs. Seattle (2/1/15) Interception Long - 3 vs. Seattle (2/1/15) Passes Defensed - 3 vs. Seattle (2/1/15)

#### Additional Statistics

Touchdown - 2 (56-yard interception return vs. Washington, 12/22/18; 38-yard interception at Cleveland, 9/8/19)



**PRO:** The Titans selected Kevin Byard with the first pick of the third round in the 2016 NFL Draft, and he is now considered one of the top safeties in the NFL. Following his second season, during which he tied for the NFL lead in interceptions (eight) and led the NFL in total takeaways (10), he was named first-team Associated Press All-Pro and earned his first Pro Bowl berth. From 2017 through 2019, no player had more interceptions than Byard, who totaled 17. The 5-foot-11-inch, 212-pound defender was named a team captain for the defense for the first time in 2019. A product of Middle Tennessee State University, Byard has a reputation as a sideline-to-sideline, ball-hawking safety who plays with tremendous intelligence and effort.

#### **CAREER HIGHLIGHTS:**

• From 2017 through 2019, Byard led the NFL with 17 interceptions.

• In 2019, Byard led the team in interceptions (five) for the third consecutive season, while starting every contest for the third consecutive season.

• In 2018, Byard led the team with four interceptions and ranked third on the team with 96 tackles and 10 passes defensed.

• In 2017, Byard was named to the Pro Bowl and earned first-team Associated Press All-Pro honors after tying Detroit's Darius Slay for the NFL lead with eight interceptions. He added a pair of fumble recoveries to pace the league with 10 total takeaways.

• His eight interceptions in 2017 tied for seventh in franchise history and made up the highest total by any franchise player since Oilers cornerback Richard Johnson picked off eight passes in 1990.

• In 2016, Byard saw action in all 16 games with seven starts and compiled 63 tackles, a sack, five tackles for loss, three quarterback pressures, four passes defensed and 10 special teams tackles. His seven starts were the most by a Titans rookie safety since Michael Griffin (10) in 2007.

#### **TITANS TIDBITS:**

• In July 2020, Byard was named the official spokesperson for the United Way of Greater Nashville. His first order of business was to participate in the organization's virtual Stuff the Bus school supply drive.

• Byard credits his mother, Artina Stanley, for much of his success. Following a divorce when Byard was in ninth grade, his mother moved with the children from Philadelphia to Atlanta. Although it was a financial struggle, Stanley worked long hours to make sure her children received what they needed. Byard claims he and his older brother "had to grow up really fast" as they helped their mother with taking care of the younger kids in the family. In May 2020, Byard was able to accomplish a goal of helping to purchase his mother her "forever home."

• During the 2019 offseason, Byard hosted 200-plus youngsters at the inaugural Kevin Byard Football Camp at Ensworth School. He plans to hold the camp—which is free—every year.

• The Titans had an inside track in their scouting of Byard. Titans general manager Jon Robinson received glowing reports on Byard from his friend and MTSU recruiting coordinator Steve Ellis. When Robinson was a linebackers coach at Nicholls State, Ellis was one of his pupils, and the two remained close through the years. Additionally, Patrick Callaway, college scout for the Titans, was Byard's high school teammate.

• Byard says his football role models are Ed Reed, Brian Dawkins and Troy Polamalu.

• Byard has aspirations to travel the world, and his bucket list includes setting foot on every continent.

#### CAREER TRANSACTIONS:

· The Lithonia, Ga., native was selected by the Titans in the third round

(64th overall) of the 2016 NFL Draft.

#### **SEASON RECAPS:**

**2020** (16/16): Ranks second in the NFL with 18 regular season interceptions since the beginning of the 2017 season. Led the team with a career-high 111 tackles. Has led or tied for the team lead in tackles four times in 2020 (at DEN, vs. IND, at JAX, at GB). Has led or tied for the team lead in passes defensed three times in 2020 (at DEN, at CIN, vs. DET). Has tied for the team lead in quarterback pressures once in 2020 (at CIN). • At Denver (9/14), started at safety and led the team with nine tackles. Also posted his first career forced fumble and a pass defensed. Gave the Titans offense great field position by forcing a Melvin Gordon III fumble that was recovered by Jeffery Simmons at the Broncos' 23-yard line early in the second quarter. Stuffed Gordon III for no gain on a rush off left end in the final stanza. Broke up a pass intended for Noah Fant late in the fourth quarter.

• Against Jacksonville (9/20), started at safety and posted three tackles.

• At Minnesota (9/27), started at safety and registered four tackles and a pass defensed. Sealed the victory by popping loose a deep pass intended for Adam Thielen that was then intercepted by Amani Hooker late in the fourth quarter.

• Against Buffalo (10/13), started at safety and tallied two tackles and a pass defensed. Halted a Bills' drive by breaking up a third-and-six pass intended for Stefon Diggs late in the first quarter.

• Against Houston (1018), started at safety and produced eight tackles. Stopped Brandin Cooks for no gain on a short pass near the goalline in the third quarter. Teamed with Jayon Brown to stonewall David Johnson for a two-yard loss on a rush off right tackle in the third stanza.

• Against Pittsburgh (10/25), started at safety and registered six tackles.

• At Cincinnati (11/1), started at safety and posted seven tackles, a quarterback pressure and a pass defensed. Broke up a pass intended for Tee Higgins in the third quarter.

• Against Chicago (11/8), started at safety and tallied seven tackles with a quarterback pressure.

• Against Indianapolis (11/12), started at safety and led the team with 10 tackles. Teamed with Kenny Vaccaro to stuff Jonathan Taylor for no gain on a rush off left guard in the third quarter.

• At Baltimore (11/22), started at safety and totaled seven tackles and a pass defensed. Broke up a pass intended for Mark Andrews in the end zone in the first quarter.

• At Indianapolis (11/29), started at safety and recorded seven tackles.

• Against Cleveland (12/6), started at safety and tallied six tackles.

At Jacksonville (12/13), started at safety and led the team with 11 tackles.
Against Detroit (12/20), started at safety and produced 11 tackles, including his first interception of the season, a stop for loss and another pass defensed. Teamed with David Long Jr. to stuff Adrian Peterson for a one-yard loss on a rush off left guard in the first quarter. Broke up a pass intended for T.J. Hockenson late in the first quarter. Intercepted a Chase Daniel pass intended for Danny Amendola late in the fourth quarter.

• At Green Bay (12/27), started at safety and tied for the team lead with nine tackles.

• At Houston (1/3), started at safety and notched four tackles in the Titans' division-clinching victory.

**2019** (16/16, 3/3): Started all 16 games for the third consecutive season and led the team and tied for fourth in the NFL with five interceptions. Tied for second on the squad with 10 passes defensed. Also posted 91 tackles, including two stops for loss, a quarterback pressure and five special teams tackles. Also caught one pass for 11 yards in 2019. Started all three

postseason contests and registered 20 tackles, an interception and a special teams tackle. Led or tied for the team lead in passes defensed four times (at ATL, vs. BUF, at IND, at HOU).

• At Cleveland (9/8), collected seven tackles and an interception. Intercepted a Baker Mayfield pass intended for Odell Beckham Jr. and returned it 28 yards early in the fourth quarter.

• At Atlanta (9/29), registered eight tackles and a team-best two passes defensed. Broke up a pass intended for Austin Hooper late in the third quarter.

• Against Buffalo (10/6), notched seven tackles and two passes defensed, including an interception. Set up the Titans' touchdown by intercepting a Josh Allen third-and-five pass in the third quarter. Halted a Bills' drive by knocking down a third-and-six pass intended for Dawson Knox late in the third quarter.

• At Denver (10/13), recorded three tackles and an interception. Notched a special teams tackle on coverage units. Halted a Broncos' drive by intercepting Joe Flacco's deep pass intended for Noah Fant and returning it 25 yards in the third quarter.

Against L.A. Chargers (10/20), posted eight tackles and a pass defensed.
Posted his first career reception on a fake punt. Halted the Chargers' opening drive by breaking up a fourth-and-two pass intended for Hunter Henry. Extended the Titans' opening scoring drive with an 11-yard reception from Brett Kern on the fake punt on fourth-and-eight in the opening stanza.
Against Jacksonville (11/24), notched a season-high 11 tackles and a special teams tackle on coverage units.

• At Indianapolis (12/1), posted four tackles, an interception and a quarterback pressure. Intercepted a Jacoby Brissett pass and returned it 21 yards to the Colts' 14-yard line setting up a Titans' field goal in the third quarter.

At Houston (12/29), recorded six tackles and an interception. Intercepted an A.J. McCarron pass intended for Jordan Akins late in the fourth quarter.
At New England (1/4), posted five tackles. Tied for the team lead with a special teams tackle on coverage units.

• At Baltimore (1/11), recorded 11 tackles and an interception. Intercepted a Lamar Jackson pass intended for Mark Andrews and returned it 31 yards setting up the Titans' opening touchdown in the first quarter. Stuffed Andrews for no gain on a short pass in the right flat early in the fourth quarter.

• At Kansas City (1/19), registered four tackles.

**2018** (16/16): Started all 16 games for the second consecutive season and led the team with four interceptions. Ranked third on the team with 96 tackles and 10 passes defensed. Collected two sacks, four quarterback pressures and six special teams tackles. Also posted a 66-yard touchdown pass on a fake punt. Led the team in tackles once (vs. WAS). Tied for the team lead in passes defensed six times (at MIA, vs. PHI, at DAL, vs. NE, at NYG, vs. WAS). Tied for the team lead in quarterback pressures once (vs. NYJ). Tied for the team lead in sacks once (at NYG). Set a career-high with 16 tackles against Washington (12/22/18).

• Against Houston (9/16), tallied four tackles. Gave the Titans a 7-0 lead with a 66-yard touchdown pass to Dane Cruikshank on a fake punt early in the first quarter. It was the longest touchdown pass by a defensive player in the Super Bowl era. Byard became the first primarily defensive player in franchise history to record a touchdown pass. Posted a special teams stop on coverage units.

• Against Philadelphia (9/30), tied a then career-high with 10 tackles, and added a quarterback pressure and a pass defensed.

• Against Baltimore (10/14), amassed five tackles, an interception and two quarterback pressures. Registered two special teams stops on coverage units. Teamed with Jayon Brown to stop Hayden Hurst for no gain on a jet sweep in the first quarter. Collected his first interception of the season on a Joe Flacco pass that was deflected by Logan Ryan late in the second quarter.

• At Dallas (11/5), posted five tackles with an interception. Stuffed Ezekiel Elliott for a one-yard loss on a rush off right end early in the first quarter. Halted a potential Cowboys' scoring drive by intercepting a pass intended for Amari Cooper in the back of the end zone in the first quarter.

• Against New England (11/11), notched five tackles and two passes defensed. Halted a Patriots' drive by knocking down a third-and-four pass intended for Jacob Hollister in the third quarter.

• Against Jacksonville (12/6), amassed three tackles, including a sack and a quarterback pressure. Ended a Jaguars' drive by sacking Cody Kessler for an eight-yard loss on third-and-nine in the first quarter.

 At N.Y. Giants (12/16), posted three tackles, including a sack, an interception and another pass defensed in the Titans' first shutout win since

2000. Collected a special teams tackle on coverage units. Ended the first half by sacking Eli Manning for a 10-yard loss on third-and-10. Halted a potential Giants' scoring drive by intercepting an Eli Manning pass intended for Russell Shepard on third-and-20 in the third quarter. Sealed the shutout by breaking up a fourth-and-goal pass intended for Evan Engram late in the fourth quarter.

• Against Washington (12/22), led the team with a career-best 16 tackles, an interception and another pass defensed. Broke up a deep pass over the middle intended for Michael Floyd in the third quarter. Intercepted a Josh Johnson third-and-three pass intended for Josh Doctson late in the fourth quarter.

**2017** (16/16, 2/2): Selected first-team Associated Press All-Pro at safety and named to his first career Pro Bowl. Started all 16 games and tied for the NFL lead with eight interceptions. Ranked second on the team with 18 passes defensed and third on the squad with a career-high 87 tackles. Notched three quarterback pressures, four tackles for loss and two fumble recoveries. Started both postseason contests and led the team with 16 tackles. Named AFC Defensive Player of the Week after tallying eight tackles and two interceptions against Jacksonville (12/31/17). Named AFC Defensive Player of the Week after tying a single-game franchise record with three interceptions at Cleveland (10/22/17). His eight interceptions in 2017 were the most by any franchise player since Oilers cornerback Richard Johnson picked off eight passes in 1990. Collected his first career NFL interception at Houston (10/1/17). Tied a career-high with 10 tackles at Houston (10/1/17). Led or tied for the team lead in passes defensed six times (at JAX, at HOU, at CLE, vs. CIN, at PIT, vs. JAX).

• At Jacksonville (9/17), collected nine tackles and a pass defensed. Combined with Derrick Morgan to stonewall Leonard Fournette for no gain on a rush off left end in the second quarter. Halted a Jaguars' drive by batting down a pass intended for Marcedes Lews on third-and-14 in the third quarter.

• At Houston (10/1), tied a career-high with 10 tackles while posting a teambest two passes defensed, including his first career interception. Broke up a pass intended for DeAndre Hopkins in the second quarter. Halted a potential Texans' scoring drive by intercepting a Deshaun Watson pass intended for DeAndre Hopkins just before halftime.

• At Miami (10/8), totaled four tackles, including two stops for loss and a fumble recovery. Stuffed Jarvis Landry for no gain on a short pass in the first quarter. Recovered a Jay Ajayi fumble that was forced by Adoree' Jackson and returned it six yards in the second quarter. Stuffed Ajayi for a one-yard loss on a rush off right guard in the final stanza.

• At Cleveland (10/22), named AFC Defensive Player of the Week after posting two tackles, including a stop for loss and a career-high three interceptions. Tied a single-game franchise record with three interceptions and the feat had only happened nine previous times in team annals. Stonewalled Duke Johnson for a three-yard loss on a short pass in the second quarter. Halted a potential Browns' scoring drive by intercepting a DeShone Kizer pass intended for Rashard Higgins late in the second quarter. Intercepted Kizer for a second time by jumping in front of a pass intended for Bryce Treggs early in the third quarter. Collected his third interception of the afternoon by picking off a Cody Kessler pass intended for David Njoku on third-and-13 in the fourth quarter.

• Against Baltimore (11/5), collected six tackles, two interceptions and another pass defensed. With three interceptions at Cleveland and two interceptions against the Ravens, became the first player in franchise history to record five interceptions in a two-game span. Intercepted a Joe Flacco pass intended for Breshad Perriman after Logan Ryan deflected the ball in the first quarter. Hauled in his second interception of the afternoon by picking off a deep pass intended for Benjamin Watson early in the third quarter. Batted down a deep pass intended for Mike Wallace in the end zone late in the fourth quarter.

• At Indianapolis (11/26), registered four tackles and a fumble recovery. Set up the Titans' first touchdown by pouncing on a Marlon Mack fumble on the Colts' four-yard line in the third quarter.

• Against Jacksonville (12/31), named AFC Defensive Player of the Week after tallying eight tackles and two interceptions. Picked off a Blake Bortles pass intended for Allen Hurns on third-and-nine early in the fourth quarter. Sealed the victory by intercepting a Bortles pass intended for James O'Shaughnessy with 10 seconds left in the game.

• At Kansas City (1/6), started at safety and recorded six tackles in his first career postseason game. Stuffed Kareem Hunt for no gain on a short pass in the left flat in the second quarter.

• At New England (1/13), started at safety and finished second on the team with 10 tackles. Teamed with Avery Williamson to stop James White for no

gain on a rush up the middle early in the second quarter.

**2016 (16/7):** Played in all 16 games with seven starts as a rookie and finished fifth on the team with 63 tackles. Ranked second on the squad with 10 special teams tackles. Collected a sack, five tackles for loss, three quarterback pressures and four passes defensed. Led or tied for the team lead in tackles twice in 2016 (at SD, vs. GB). Tied for the team lead in passes defensed twice in 2016 (vs. IND, at SD). Led or tied for the team lead in special teams tackles seven times in 2016 (vs. MIN, at DET, at MIA, vs. JAX, at SD, at CHI, vs. DEN). Appeared in his first career NFL game against Minnesota (9/11/16). Made his first NFL start at safety against Green Bay (11/13/16).

Against Minnesota (9/11), made his NFL debut as a reserve safety and collected four tackles, including a stop for loss. Notched a special teams tackle on coverage units. Burst through the line and stuffed Adrian Peterson for a five-yard loss on a rush off right tackle at the end of the third quarter.
Against Jacksonville (10/27), played significant snaps as a reserve at safety and posted five tackles, including two stops for loss. Tied for the team lead with a special teams tackle. Pounced on Chris Ivory for no gain after the running back recovered his own fumble late in the first quarter. Stuffed Blake Bortles for a one-yard loss on a rush off left end in the final quarter.

• At San Diego (11/6), saw significant action as a reserve at safety and tied for the team lead with a career-best 10 tackles, including a stop for loss and a pass defensed. Tied for the team lead with a special teams tackle on coverage units. Ended a Chargers' drive by breaking up a third-and-two pass intended for Antonio Gates late in the second quarter. Stuffed Melvin Gordon for a two-yard loss on a rush off left guard late in the second quarter.

• Against Green Bay (11/13), made his first career NFL start at safety and notched a team-leading nine tackles, including a sack. Ended a Packers' drive by registering his first career sack when he dropped Aaron Rodgers for an eight-yard loss on third-and-eight in the opening stanza.

• At Chicago (11/27), started at safety and registered seven tackles. Led the team with two special teams tackles on coverage units. Defended a deep pass intended for Cameron Meredith in the fourth quarter.

• Against Denver (12/11), started at safety and collected five tackles, two quarterback pressures and a pass defensed. Tied for the team lead with a special teams stop.

• Against Houston (1/1), started at safety and registered five tackles, including a stop for loss and a pass defensed. Broke up a pass intended for Alfred Blue in the first quarter. Stuffed Jonathan Grimes for no gain on a rush off left tackle on the final play of the first quarter. Stuffed Alfred Blue for no gain on a third-and-goal rush off right tackle in the fourth quarter.

#### **COLLEGE:**

• During a four-year career at Middle Tennessee State, he appeared in 49 games and notched 46 starts at safety. He set school records with 19 career interceptions, 377 interception return yards and four interception returns for touchdowns. He finished sixth in MTSU history with 312 career tackles. In 49 career games, he had a hand in 25 turnovers (19 interceptions, five forced fumbles and one fumble recovery). Had 17 additional career passes defensed and five tackles for loss. He was twice named first-team All-Conference USA.

• As a senior (2015), appeared in 12 games with nine starts as a permanent team captain. Ranked fourth on the team with 66 tackles and led the squad with four interceptions and six additional pass breakups. Ranked second among safeties with 718 snaps played. Named first-team All-Conference USA for the second consecutive season. Against North Texas on Nov. 21, 2015, he set the Middle Tennessee State record with his 18th career interception. He picked off another pass the following week to finish his career with 19 interceptions.

• As a junior (2014), played and started all 12 games and led the team with six interceptions. Ranked fourth on the team with 66 tackles, including three tackles for loss, and added four pass breakups, two forced fumbles and a blocked kick. Ranked seventh nationally and first in Conference USA in interceptions. Played a team-high 980 snaps. Named first-team All-

#### Conference USA.

• As a sophomore (2013), played and started all 13 games. Registered a career-best 106 tackles to finish second on the team. Led the team with five interceptions. Also finished with an additional five pass breakups, a forced fumble and a fumble recovery. Equaled his own school mark with two interceptions returned for touchdowns. Led the team with 996 snaps played. Voted honorable mention All-Conference USA.

• As a redshirt freshman (2012), started all 12 games and led the team with four interceptions. Tied for third on the team with 74 tackles and added two pass breakups, two forced fumbles and a hurry. Equaled the school record with two interception returns for touchdowns and set the single-season record for interception return yards with 167. Led the entire team with 925 total snaps played and had 80 or more snaps four times. Named FWAA Freshman All-American, second-team All-SBC. Against Troy (11/24), forced three turnovers in win with two interceptions and a forced fumble to go with a pass breakup and six tackles. Second pick went for 77 yards and game-winning score late in fourth quarter. Named the SBC Defensive Player of the Week and the College Performance Awards National Defensive Back of the Week.

As a freshman (2011), redshirted.

• Graduated in May 2015 with a degree in liberal studies.

#### PERSONAL:

• He splits time between Nashville and Lithonia, Ga., with his wife, Clarke, and their daughter, Eliana.

• Attended M.L. King (Lithonia, Ga.), where as a senior he totaled 94 tackles, two interceptions, two blocked punts, and two fumble recoveries on defense. On offense, he recorded 35 receptions for 723 yards and six touchdowns, as well as 245 rushing yards and two rushing touchdowns. Also returned 12 kickoffs for 350 yards and a touchdown.

• Voted Class AAAAA first-team all-state by the Atlanta Journal Constitution and the Associated Press. Earned all-region honors on offense and defense, while also garnering all-area and all-county accolades.

• Also lettered in track as a high school athlete.

• Byard has three brothers and three sisters and is the second oldest of the group.

• List of favorites: (TV show) "Martin"; (movie) "Wolf of Wall Street" and "Paid in Full"; (musician or band) Future; (food) Philadelphia cheesesteaks and hot wings; (childhood sports teams) Philadelphia 76ers; (athlete as a child) Allen Iverson; and (guilty pleasure) late-night snacks.

• Follow Byard on Twitter at @KB31\_Era.

• Follow Byard on Instagram at @kb31\_savage.

• Born Kevin Leon Byard Jr. on Aug. 17, 1993 in Philadelphia, Pa.

## **KEVIN BYARD'S GAME-BY-GAME**

2016 Tennessee Titans	Nov 26 @ Hou L S 4 2 2 0.0 0.0 0 0 0 0 0 0 0 0 1
Date Opp W/L P/S Tot Solo Asst Sk - Yds QBP TFL Int - Yds -TD PD FF FR - Yds SpT	Dec 2 NYJ W S 5 2 3 0.0 0.0 1 0 0 0 0 0 0 0 1
Sept 11 Min L p 4 3 1 0.0 0.0 0 1 0 0 0 0 0 0 1	Dec6 Jax W S 3 2 1 1.0 8.0 1 0 0 0 0 0 0 0 0
Sept 18 @ Det W p 2 2 0 0.0 0.0 0 0 0 0 0 0 0 0 2	Dec16 @ NYG W S 3 2 1 1.0 10.0 0 0 1 0 0 2 0 0 0 1
Sept 25 Oak L p 3 3 0 0.0 0.0 0 0 0 0 0 0 0 0 0 1	Dec 22 Was W S 16 10 6 0.0 0.0 0 0 1 1 0 2 0 0 0 0
Oct 2 @ Hou L p 1 1 0 0.0 0.0 0 0 0 0 0 0 0 0 0 0	Dec 30 Ind LS 10 6 4 0.0 0.0 0 0 0 0 0 0 0 0 0 0
Oct 9 @ Mia W p 2 2 0 0.0 0.0 0 0 0 0 0 0 0 0 1	Totals 9-7 16/16 96 64 32 2.0 18.0 4 0 4 1 0 10 0 0 0 6
Oct 16 Cle W p 2 2 0 0.0 0.0 0 0 0 0 0 0 0 0 0 0 0	
Oct 23 Ind L p 0 0 0 0.0 0.0 0 0 0 0 1 0 0 0 0	2019 Tennessee Titans
Oct 27 Jax W p 5 3 2 0.0 0.0 0 2 0 0 0 0 0 0 1 Nov 6 @ SD L p 10 5 5 00 00 0 1 0 0 0 1 0 0 1	Date Opp W/L P/S Tot Solo Asst Sk - Yds QBP TFL Int - Yds -TD PD FF FR - Yds SpT
	Sept 8 @ Cle W S 7 3 4 0.0 0.0 0 1 28 0 1 0 0 0 0
	Sept 15 Ind L S 4 4 0 0.0 0.0 0 0 0 0 0 0 0 1
	Sept 19 @ Jax L S 5 4 1 0.0 0.0 0 1 0 0 0 0 0 0 0 0
Nov 27         @ Chi         W         S         7         4         3         0.0         0.0         0	Sept 29 @ Ati W S 8 5 3 0.0 0.0 0 0 0 0 2 0 0 0 Oct6 Buf L S 7 5 2 0.0 0.0 0 0 1 5 0 2 0 0 0
Dec 18 @ KC W S 4 2 2 0.0 0.0 1 0 0 0 0 0 0 0 0 0 0 0	Oct6 Buf LS 7 5 2 0.0 0.0 0 0 1 5 0 2 0 0 0 Oct13 @Den LS 3 3 0 0.0 0.0 0 0 1 25 0 1 0 0 0 1
Dec 24 @ Jax L S 2 2 0 0.0 0.0 0 0 0 0 0 0 0 0 0 0 0 0 0	Oct 20 LAC W S 8 4 4 0.0 0.0 0 0 0 0 0 0 1 25 0 1 0 0 0 0
Jan 1 Hou W S 5 2 3 0.0 0.0 0 1 0 0 0 0 0 0 0 0 0 0	Oct 20 EAC W S 8 4 4 0.0 0.0 0 0 0 0 0 0 0 0 0 0 0 0 0 0
Joan P         Hou         H         G         G         Z         G         G         H         G <thg< th="">         G         <thg< t<="" td=""><td>Nov3 @Car L S 6 3 3 0.0 0.0 0 0 0 0 0 0 0 0 0 0 0 0 0 0</td></thg<></thg<>	Nov3 @Car L S 6 3 3 0.0 0.0 0 0 0 0 0 0 0 0 0 0 0 0 0 0
	Nov 3 @ Call E S 6 5 3 0.0 0.0 0 0 0 0 0 0 0 0 0 0 0 0 0 0 0
2017 Tennessee Titans	Novid RC W S 0 5 7 0.0 0.0 0 0 0 0 0 0 0 0 0 0 0 0 0 0 0
Date Opp W/L P/S Tot Solo Asst Sk - Yds QBP TFL Int - Yds -TD PD FF FR - Yds SpT	Dec1 @ Ind W S 4 1 3 0.0 0.0 1 0 1 21 0 1 0 0 0 0
Sept 10 Oak L S 9 7 2 0.0 0.0 1 0 0 0 0 0 0 0 0	Dec8 @ Oak W S 8 5 3 0.0 0.0 0 0 0 0 0 0 0 0 0 0
Sept17 @ Jax W S 9 8 1 0.0 0.0 0 0 0 0 1 0 0 0	Dec 15 Hou L S 2 1 1 0.0 0.0 0 0 0 0 0 0 0 0 0
Sept 24 Sea W S 1 0 1 0.0 0.0 1 0 0 0 1 0 0 0 0	Dec 22 NO L S 3 3 0 0.0 0.0 0 0 0 0 0 0 0 0 0 1
Oct 1 @ Hou L S 10 5 5 0.0 0.0 0 0 1 7 0 2 0 0 0 0	Dec 29 @ Hou W S 6 4 2 0.0 0.0 0 0 1 0 0 1 0 0 0
Oct8 @ Mia L S 4 3 1 0.0 0.0 0 2 0 0 0 0 1 6 0	Totals 9-7 16/16 91 57 34 0.0 0.0 1 2 5 79 0 10 0 0 0 5
Oct 16 Ind W S 3 3 0 0.0 0.0 0 0 0 0 0 0 0 0 0 0	Playoffs
Oct 22 @ Cle W S 2 2 0 0.0 0.0 0 1 3 60 0 3 0 0 0 0	Jan 4 @ NEW S 5 4 1 0.0 0.0 0 0 0 0 0 0 0 0 1
Nov 5 Bal W S 6 4 2 0.0 0.0 0 0 2 33 0 3 0 0 0 0	Jan 11 @ Bal W S 11 8 3 0.0 0.0 0 0 1 31 0 1 0 0 0 0
Nov 12 Cin W S 5 3 2 0.0 0.0 0 1 0 0 2 0 0 0 0	Jan 19 @ KC L S 4 3 1 0.0 0.0 0 0 0 0 0 0 0 0 0 0
Nov 16 @ Pit L S 1 1 0 0.0 0.0 0 0 0 0 3 0 0 0 0	Totals 2-1 3/3 20 15 5 0.0 0.0 0 0 1 31 0 1 0 0 0 1
Nov 26 @ Ind W S 4 3 1 0.0 0.0 0 0 0 0 0 0 1 0 0	
Dec 3 Hou W S 8 6 2 0.0 0.0 0 0 0 0 1 0 0 0 0	2020 Tennessee Titans
Dec 10 @ Ari L S 6 4 2 0.0 0.0 0 0 0 0 0 0 0 0 0 0 0 0 0 0 0	Date Opp W/L P/S Tot Solo Asst Sk - Yds QBP TFL Int - Yds -TD PD FF FR - Yds SpT
Dec 17 @ SF L S 5 4 1 0.0 0.0 0 0 0 0 0 0 0 0 0 0 0 0 0 0 0	Sept 14 @ Den W S 9 8 1 0.0 0.0 0 0 0 0 1 1 0 0 0
Dec 24 LAR L S 6 4 2 0.0 0.0 1 0 0 0 0 0 0 0 0 0 0 0 0 0 0 0	Sept 20 Jax W S 3 2 1 0.0 0.0 0 0 0 0 0 0 0 0 0 0 0 0 0 0 0
Dec 31         Sax         W         S         8         7         1         0.0         0.0         0         0         2         30         0         2         0         0         0         0         2         30         0         2         0         0         0         0         2         30         0         2         0         0         0         0         2         30         0         2         0         0         0         0         2         30         0         2         0         0         0         0         1         0         2         6         0         0         1         0         1         0         2         6         0         1         0         1         0         1         0         1         0         1         0         1         0         1         0         1         0         1         0         1         0         1         0         1         1         1         1         1         1         1         1         1         1         1         1         1         1         1         1         1 <th1< th=""> <th1< th="">         1</th1<></th1<>	
Playoffs	Oct 13         Buf         W         S         2         2         0         0.0         0         0         0         1         0
Jan 6 @ KC W S 6 5 1 0.0 0.0 0 0 0 0 0 0 0 0 0 0	Oct 78 Hou W S 8 6 2 0.0 0.0 0 0 0 0 0 0 0 0 0 0 0 0 0 0 0
Jan 13 @ NE L S 10 9 1 0.0 0.0 0 0 0 0 0 0 0 0 0 0 0	Nov 1 @ Cin L S 7 4 3 0.0 0.0 1 0 0 0 0 1 0 0 0 0
Juli 10         Will         L         O         I         O	Nov 8 Chi W S 7 4 3 0.0 0.0 1 0 0 0 0 0 0 0 0 0
	Nov 12 Ind L S 10 6 4 0.0 0.0 0 0 0 0 0 0 0 0 0 0
2018 Tennessee Titans	Nov 22 @ Bal W S 7 5 2 0.0 0.0 0 0 0 0 0 1 0 0 0 0
Date Opp W/L P/S Tot Solo Asst Sk - Yds QBP TFL Int - Yds -TD PD FF FR - Yds SpT	Nov 29 @ Ind W S 7 7 0 0.0 0.0 0 0 0 0 0 0 0 0 0 0 0
Sept9 @ Mia L S 5 4 1 0.0 0.0 0 0 0 0 1 0 0 0	Dec 6 Cle L S 6 4 2 0.0 0.0 0 0 0 0 0 0 0 0 0
Sept 16 Hou W S 4 3 1 0.0 0.0 0 0 0 0 0 0 0 0 1	Dec13 @ Jax W S 11 8 3 0.0 0.0 0 0 0 0 0 0 0 0 0
Sept 23 @ Jax W S 2 1 1 0.0 0.0 0 0 0 0 0 0 0 0 0 0	Dec 20 Det WS 11 6 5 0.0 0.0 0 1 1 0 0 2 0 0 0 0
Sept 30 Phi W S 10 7 3 0.0 0.0 1 0 0 0 1 0 0 0 0	Dec 27 @ GB L S 9 6 3 0.0 0.0 0 0 0 0 0 0 0 0 0
Oct 7 @ Buf L S 7 6 1 0.0 0.0 0 0 0 0 0 0 0 0 0	Jan 3 @ Hou W S 4 4 0 0.0 0.0 0 0 0 0 0 0 0 0 0 0
Oct 14         Bal         L         S         5         2         3         0.0         0         1         0         1         0         0         0         2	Totals 11-5 16/16 111 79 32 0.0 0.0 2 1 1 0 0 7 1 0 0 0
Oct 21 @ LAC L S 4 2 2 0.0 0.0 0 0 0 0 0 0 0 0 0 0	
Nov 5 @ Dal W S 5 4 1 0.0 0.0 0 0 1 0 0 1 0 0 0	
Nov 11 NE W S 5 4 1 0.0 0.0 0 0 0 0 2 0 0 0 0	
Nov 18 @ Ind L S 8 7 1 0.0 0.0 0 0 0 0 0 0 0 0 0	

## **KEVIN BYARD'S NFL STATISTICS**

REGU	LAR SEASON			TAC	KLES						INT	ERCE	PTIO	NS		FUN	/IBLE	S	
Year	Team	GP	GS	Tot	Solo	Asst	Sk	Yds	QBP	TFL	No	Yds	Lg	TD	PD	FF	FR	Yds	SpT
2016	Tennessee	16	7	63	42	21	1.0	8.0	3	5	0	0	Õ	0	4	0	0	0	10
2017	Tennessee	16	16	87	64	23	0.0	0.0	3	4	8	130	33	0	18	0	2	6	0
2018	Tennessee	16	16	96	64	32	2.0	18.0	4	0	4	1	1	0	10	0	0	0	6
2019	Tennessee	16	16	91	57	34	0.0	0.0	1	2	5	79	28	0	10	0	0	0	5
2020	Tennessee	16	16	111	79	32	0.0	0.0	2	1	1	0	0	0	7	1	0	0	0
NFL T	otals	80	71	448	306	142	3.0	26.0	13	12	18	210	33	0	49	1	2	6	21
PLAY	OFFS			ТАС	KLES	i					INT	ERCE	ΡΤΙΟ	NS		FUN	/IBLE	S	
Year	Team	GP	GS	Tot	Solo	Asst	Sk	Yds	QBP	TFL	No	Yds	Lg	TD	PD	FF	FR	Yds	SpT
2017	Tennessee	2	2	16	14	2	0.0	0.0	0	0	0	0	Ō	0	0	0	0	0	0
2019	Tennessee	3	3	20	15	5	0.0	0.0	0	0	1	31	31	0	1	0	0	0	1
2019	1011103300	0	0	20	10	0	0.0	0.0	<u> </u>	<u> </u>		0.1	• •	•		<u> </u>	0	0	

#### Single-Game Highs

Tackles - 16 vs. Washington (12/22/18) Interceptions - 3 at Cleveland (10/22/17) Sacks - 1 (Three times, last at N.Y. Giants 12/16/18) Tackles for Loss - 2 (Twice, last at Miami 10/8/17) Quarterback Pressures - 2 vs. Denver (12/11/16) Forced Fumble - 1 at Denver (9/14/20) Fumble Recovery - 1 (Twice, last at Indianapolis 11/26/17) Passes Defensed - 3 (Three times, last at Pittsburgh 11/16/17) Special Teams Tackles - 2 (Three times, last vs. Baltimore 10/14/18)

#### **Playoff Single-Game Highs**

Tackles - 11 at Baltimore (1/11/20) Interceptions - 1 at Baltimore (1/11/20) Special Teams Tackles - 1 at New England (1/4/20)

#### **Additional Statistics**

Pass Attempts - 1 for 66 yards and a touchdown vs. Houston (9/16/18)

Receptions - 1 for 11 yards vs. L.A. Chargers (10/20/19)



LINEBACKER • 6'1" • 235 LBS • COLLEGE: NEBRASKA ACQUIRED: FREE AGENT - 2020 • NFL EXPERIENCE (NFL/TITANS): 7/2 HOMETOWN: BONNE TERRE, MO. GAMES PLAYED/GAMES STARTED: 90/40 (PLAYOFFS: 1/1)

**PRO:** The Titans brought back free agent Will Compton during 2020 training camp to add depth and competition to the linebacker unit. The 6-foot-1-inch, 235-pounder is a hard-nosed defender that has a reputation as an aggressive, sure-tackling inside linebacker. He spent part of 2019 campaign with the Oakland Raiders after playing in 12 games with the Titans in 2018. Prior to his initial arrival in Tennessee, the University of Nebraska product spent his first five seasons as a member of the Washington Football Team after entering the NFL as a rookie free agent in 2013. Compton provides veteran leadership having served as a team captain for Washington in 2016.

#### **CAREER HIGHLIGHTS:**

• In 2018, Compton led the Titans with 11 special teams tackles.

• In 2016, Compton registered 104 tackles, five passes defensed, two fumble recoveries, one forced fumble and an interception.

• In 2015, Compton posted a career-best 122 tackles, a sack, an interception, six passes defensed and a fumble recovery.

 In 2014, Compton ranked second on Washington with 18 special teams stops.

#### **TITANS TIDBITS:**

• Prior to his first training camp as a rookie free agent, Compton typed out five personal goals in his iPad that he wanted to accomplish over the next five years. Although he truly never imagined being able to achieve each of the goals, he checked off all the boxes. They included playing a vital role on Washington, earning a starting spot, being named a captain, reaching a specific financial goal by age 27 and doing at least three speaking engagements a year despite no prior experience.

• Compton is the co-founder of the popular podcast Bussin' With The Boys with teammate Taylor Lewan. The two friends host guests on an old Monte Carlo Budweiser bus and discuss any and everything.

#### **CAREER TRANSACTIONS:**

• The Bonne Terre, Mo., native was originally signed by the Washington Football Team as a rookie free agent on May 2, 2013.

• Waived by Washington on Aug. 31, 2013 and signed to the team's practice squad a day later.

• Signed by Washington to their active roster from the practice squad on Dec. 24, 2013.

- Signed by the Titans as an unrestricted free agent on April 6, 2018.
- Signed by the New Orleans Saints as a free agent on Aug. 21, 2019.
- Waived injured by the Saints on Aug. 30, 2019.
- Signed by the Oakland Raiders as a free agent on Oct. 30, 2019.
- · Signed by the Titans as a free agent on Aug. 27, 2020.

• Released by the Titans on Oct. 26, 2020 and signed to the team's practice squad a day later.

• Activated from the practice squad to the active roster standard elevation on Nov. 21, 2020.

• Activated from the practice squad to the active roster standard elevation on Nov. 28, 2020.

• Signed by the Titans to their active roster from the practice squad on Dec. 1, 2020.

#### **SEASON RECAPS:**

**2020 (12/1 - Tennessee):** Has led the team in special teams tackles twice in 2020 (vs. PIT, vs. CLE).

• At Denver (9/14), saw significant action at linebacker after Rashaan Evans was ejected in the first quarter and collected three tackles.

• Against Jacksonville (9/20), played as a reserve on special teams.

At Minnesota (9/27), saw action as a reserve on special teams.
Against Buffalo (10/13), played as a reserve at linebacker and tallied a tackle.

• Against Houston (10/18), was inactive.

• Against Pittsburgh (10/25), led the team with two special teams tackles. Also saw action as a reserve at linebacker.

• At Baltimore (11/22), entered the game as a reserve at linebacker late in the second quarter and totaled six tackles.

• At Indianapolis (11/29), made his first start of the season at linebacker and recorded three tackles.

Against Cleveland (12/6), played as a reserve at linebacker and tallied a tackle. Tied for the team lead with a special teams stop on coverage units.
At Jacksonville (12/13), saw action as a reserve on special teams.

• Against Detroit (12/20), played as a reserve at linebacker and recovered a fumble. Completed a goalline stand by recovering a D'Andre Swift fumble at the Titans' three-yard line that was forced by DaQuan Jones in the second stanza.

• At Green Bay (12/27), registered a special teams tackle on coverage units.

• At Houston (1/3), saw action as a reserve on special teams in the Titans' division-clinching victory.

**2019 (9/4 - Oakland):** Joined the Raiders as a free agent on Oct. 30, 2019. Appeared in nine games with four starts and totaled 39 tackles and two special teams stops.

• Against Detroit (11/3), made his Raiders debut and recorded three tackles. Also recorded a stop on special teams.

• At N.Y. Jets (11/24), registered four tackles.

• Against Tennessee (12/8), made his first start for the Raiders at linebacker and registered three tackles.

• Against Jacksonville (12/15), started consecutive contests at middle linebacker and led the team with nine tackles.

• At L.A. Chargers (12/22), led the team in tackles for the second consecutive game, finishing with a season-high 12 tackles.

**2018 (12/2 - Tennessee):** Played in 12 games with two starts at linebacker in his first season with the Titans. Led the team with 11 special teams tackles. Posted 11 tackles and a pass defensed on defense. Was inactive for four contests. Led or tied for the team lead in special teams tackles five times in 2018 (at JAX, vs. PHI, at BUF, at NYG, vs. IND). Tied for the team lead in passes defensed once in 2018 (vs. PHI).

• At Miami (9/9), started at inside linebacker in his first game with the Titans and collected four tackles. Teamed with Kamalei Correa to stuff Kenyan Drake for a three-yard loss on a rush off right end late in the final stanza.

• Against Philadelphia (9/30), saw action as a reserve at linebacker and notched two tackles and a pass defensed. Led the team with two special teams tackles. Broke up a third-and-12 pass intended for Zach Ertz in overtime.

• At Buffalo (10/7), played as a reserve at linebacker and on special teams. Recorded two tackles on defense and notched a special teams stop on coverage units.

• At Houston (11/26), saw action as a reserve on special teams and collected a tackle and a forced fumble on coverage units. Forced a DeAndre Carter fumble that was recovered by the Texans on a kickoff return.

• At N.Y. Giants (12/16), played as a reserve on special teams and led the team with four tackles on coverage units.

• Against Indianapolis (12/30), played as a reserve on special teams and tied for the team lead with a tackle on coverage units.

**2017** (9/3 - Washington): Started three of the nine games in which he played and recorded 17 tackles and an interception. Collected four special teams tackles on coverage units. Was placed on injured reserve on Nov. 14, 2017.

• Against Dallas (10/29), recorded seven tackles.

• At Seattle (11/5), registered eight tackles, a career-high three passes defensed and his first interception of the season in a win.

**2016 (15/15 - Washington):** Voted a defensive captain prior to the season. Started all 15 games in which he appeared and compiled 104 tackles, five passes defensed, two fumble recoveries, one forced fumble and an interception. Posted two special teams tackle on coverage units. Was inactive for one game.

• At Pittsburgh (9/12), recorded 13 tackles in a start.

• Against Dallas (9/18), tied for team lead with 10 tackles in addition to registering a pass defensed.

• Against Cleveland (10/2), led the team with 11 tackles, a forced fumble and a fumble recovery in a win.

• Against Baltimore (10/9), tied for team lead with nine tackles and made the hit on the game-clinching fourth down incompletion in a win.

• Against Cincinnati (10/30), led the team with 10 tackles and recorded his second career interception in the London matchup.

• Against Green Bay (11/20), notched nine tackles and a fumble recovery in a win.

**2015 (16/10, 1/1 - Washington):** Played in all 16 regular season games with 10 starts and notched 122 tackles, a sack, an interception, six passes defensed and a fumble recovery. Collected five special teams tackles. Started his first postseason contest and amassed 12 tackles with a special teams tackle on coverage units.

• At N.Y. Giants (9/24), posted 14 tackles.

• At Atlanta (10/11), notched two tackles and recorded his first career fumble recovery.

• At New England (11/8), led the team with 10 tackles.

• At Philadelphia (12/26), registered nine tackles and his first career sack in a division-clinching win.

• At Dallas (1/3), registered five solo tackles and his first career interception in regular season finale.

• Against Green Bay (1/10), led the squad with 12 tackles in his postseason debut in the NFC Wild Card matchup.

**2014** (16/5 - Washington): Appeared in all 16 games with five starts and compiled 61 tackles, three quarterback pressures, two tackles for loss and a pass defensed. Finished second on the team with 18 special teams tackles.

• At Arizona (10/12), made his first career start at linebacker and recorded three tackles.

• Against Tennessee (10/19), started at linebacker and registered eight tackles.

• Against St. Louis (12/7), earned his third start of the season and posted a then-career-high 14 tackles.

• At N.Y. Giants (12/14), finished second on the team with 11 tackles.

• Against Philadelphia (12/20), recorded a career-high 15 tackles.

**2013 (1/0 - Washington):** Spent the first 16 weeks of the season on the team's practice squad. Signed to the team's active roster in Week 17.

• At N.Y. Giants (12/29), made his NFL debut on special teams and posted a tackle on coverage units.

#### COLLEGE:

• Appeared in 50 games with 37 starts as a linebacker at Nebraska and finished his career with 247 tackles, ranking 12th all-time for the Cornhuskers.

• Was a two-time All-Big Ten selection who posted four fumble recoveries, one interception returned for a touchdown, five sacks and 14.5 tackles for a loss during his career.

• As a senior (2012), named to the All-Big Ten team after recording a teamhigh three fumble recoveries and 110 tackles. Returned an interception 24 yards for a touchdown and had three sacks.

• As a junior (2011), played in all 13 games with 11 starts and recorded 82 tackles and seven tackles for a loss, earning an All-Big Ten selection. Had three games with at least 10 tackles, and recorded six or more stops in five Big Ten Conference contests.

• As a sophomore (2010), saw action in the final nine games with four starts and collected 15 tackles and one sack.

• As a redshirt freshman (2009), won the starting linebacker job and earned freshman All-Big 12 honors. Played in all 14 games with eight starts and helped Nebraska lead the nation in scoring defense with 40 tackles and half a sack.

• Redshirted in 2008.

• Graduated with a degree in business administration from Nebraska in December of 2011.

#### PERSONAL:

• Attended North County (Bonne Terre, Mo.) High School.

• As a senior, registered 107 tackles, four sacks, two interceptions, one forced fumble and one fumble recovery. On offense, had 500 rushing yards, 1,000 all-purpose yard and 14 touchdowns.

Received first-team all-state honors from Missouri Sportswriters and Broadcasters Association.

• As a junior, recorded 71 tackles and an interception, earning all-district and all-conference honors. Finished with 455 rushing yards and 855 receiving yards, earning first-team all-state honors as a receiver.

• Will's younger brother, Cody, was a member of the Nebraska wrestling team.

• Follow Compton on Twitter and Instagram at @\_willcompton.

• Born William Compton on Sept. 19, 1989 in Bonne Terre, Mo.

## WILL COMPTON'S GAME-BY-GAME

2014 Washington Redskins Date Opp W/L P/S Tot Solo Asst Sk - Yds QBP TFL	2017 Washington Redskins	
	Int - Yds -TD PD FF FR - Yds SpT Date Opp W/L P/S	Tot Solo Asst Sk - Yds QBP TFL Int - Yds -TD PD FF FR - Yds SpT
Sept 7 @ Hou L p 0 0 0 0.0 0.0 NA NA	0 0 0 0 0 0 0 NA Sept 10 Phi L p	0 0 0 0.0 0.0 NA NA 0 0 0 0 0 0 NA
Sept 14 Jax W p 0 0 0 0.0 0.0 NA NA	0 0 0 0 0 0 0 NA Sept 27 @ LAR W p	0 0 0.0 0.0 NA NA 0 0 0 0 0 0 NA
Sept 21 @ Phi L p 1 1 0 0.0 0.0 NA NA Sept 25 NYG L p 4 1 3 0.0 0.0 NA NA	0 0 0 0 0 0 0 NA Sept 24 Oak W S 0 0 0 0 0 0 0 NA Oct 2 @ KC L p	1 1 0 0.0 0.0 NA NA 0 0 0 0 0 0 NA 0 0 0 0.0 0.0 NA NA 0 0 0 0 0 0 NA
Oct6 Sea L p 2 2 0 0.0 0.0 NA NA	0 0 0 0 0 0 0 NA Oct2 @ KC L p 0 0 0 0 0 0 0 NA Oct15 SF W p	0 0 0 0.0 0.0 NA NA 0 0 0 0 0 0 0 NA
Oct 12 @ Ari L S 3 2 1 0.0 0.0 NA NA	0 0 0 0 0 0 0 NA Oct 23 @ Phi L p	0 0 0.0 0.0 NA NA 0 0 0 0 0 0 NA
Oct 19 Ten W S 8 5 3 0.0 0.0 NA NA	0 0 0 0 0 0 0 NA Oct 29 Dal L p	7 3 4 0.0 0.0 NA NA 0 0 0 0 0 0 NA
Oct 27 @ Dal W p 1 0 1 0.0 0.0 NA NA	0 0 0 0 0 0 0 NA Nov 5 @ Sea W S	8 7 1 0.0 0.0 NA NA 1 2 0 3 0 0 0 NA
Nov 2 @ Min L p 0 0 0 0.0 0.0 NA NA	0 0 0 0 0 0 0 NA Nov 12 Min L S	1 1 0 0.0 0.0 NA NA 0 0 0 0 0 0 NA
Nov 16 TB L p 0 0 0 0.0 0.0 NA NA Nov 23 @ SF L p 0 0 0 0.0 0.0 NA NA	0 0 0 0 0 0 0 NA <u>Nov 19 @ NO</u> 0 0 0 0 0 0 0 NA <b>Totals 4-5 9/3</b>	Placed on injured reserve on Nov. 14, 2017
Nov 30 @ Ind L p 0 0 0 0.0 0.0 NA NA	0 0 0 0 0 0 0 NA Totals 4-5 9/3 0 0 0 0 0 0 0 NA	17 12 5 0.0 0.0 NA NA 1 2 0 3 0 0 0 4
Dec 7 StL L S 14 7 7 0.0 0.0 NA NA	0 0 0 1 0 0 NA 2018 Tennessee Titans	
Dec 14 @ NYG L S 11 5 6 0.0 0.0 NA NA	0 0 0 0 0 0 0 NA Date Opp W/L P/S	Tot Solo Asst Sk - Yds QBP TFL Int - Yds - TD PD FF FR - Yds SpT
Dec 20 Phi W S 15 11 4 0.0 0.0 NA NA	0 0 0 0 0 0 0 NA Sept9 @ Mia L S	4 1 3 0.0 0.0 0 0 0 0 0 0 0 0 0 0
Dec 28 Dal L p 0 0 0 0.0 0.0 NA NA	0 0 0 0 0 0 0 NA Sept 16 Hou W S	2 2 0 0.0 0.0 0 0 0 0 0 0 0 0 0 0
Totals 4-12 16/5 59 34 25 0.0 0.0 NA NA	0 0 0 1 0 0 18 Sept 23 @ Jax W p	0 0 0 0.0 0.0 0 0 0 0 0 0 0 0 1
2015 Washington Redskins	Sept 30 Phi W p Oct 7 @ Buf L p	2 2 0 0.0 0.0 0 0 0 0 0 1 0 0 2 2 1 1 0.0 0.0 0 0 0 0 0 0 0 0 0 1
-	Int-Yds -TD PD FF FR-Yds SpT Oct 14 Bal L IA	2 1 0.0 0.0 0 0 0 0 0 0 0 0 0 0 0
Sept 13 Mia L p 0 0 0 0.0 0.0 NA NA	0 0 0 0 0 0 0 NA Oct 21 @ LAC L IA	
Sept 20 StL W p 3 2 1 0.0 0.0 NA NA	0 0 0 0 0 0 0 NA Nov 5 @ Dal W IA	
Sept 24 @ NYG L S 14 6 8 0.0 0.0 NA NA	0 0 0 0 0 0 0 NA Nov 11 NE W p	0 0 0 0.0 0.0 0 0 0 0 0 0 0 0 1
Oct 4 Phi W S 8 5 3 0.0 0.0 NA NA Oct 11 @ Atl L p 2 1 1 0.0 0.0 NA NA	0 0 0 0 0 0 0 NA Nov 18 @ Ind L IA 0 0 0 0 0 1 0 NA Nov 26 @ Hou I p	
Oct 11 @ Atl L p 2 1 1 0.0 0.0 NA NA Oct 18 @ NYJ L p 2 1 1 0.0 0.0 NA NA	0 0 0 0 0 1 0 NA Nov 26 @ Hou L p 0 0 0 0 0 0 0 NA Dec 2 NYJ W p	$\begin{array}{cccccccccccccccccccccccccccccccccccc$
Oct 25 TB W p 8 3 5 0.0 0.0 NA NA	0 0 0 0 0 0 0 NA Dec 6 Jax W p	
Nov 8 @ NE L p 10 3 7 0.0 0.0 NA NA	0 0 0 0 0 0 0 NA Dec 16 @ NYG W p	
Nov 15 NO W S 9 3 6 0.0 0.0 NA NA	0 0 0 1 0 0 NA Dec 22 Was W p	0 0 0 0.0 0 0 0 0 0 0 0 0 0 0 0
Nov 22 @ Car L S 13 6 7 0.0 0.0 NA NA	0 0 0 1 0 0 0 NA Dec 30 Ind L p	0 0 0 0.0 0.0 0 0 0 0 0 0 0 0 1
Nov 29         NYG         W         S         11         6         5         0.0         0.0         NA         NA           Dec 7         Dal         L         S         8         4         4         0.0         0.0         NA         NA	0 0 0 1 0 0 0 NA Totals 9-7 12/2	11 7 4 0.0 0.0 0 0 0 0 0 1 0 0 0 11
Dec 7 Dal L S 8 4 4 0.0 0.0 NA NA Dec 13 @ Chi W S 9 4 5 0.0 0.0 NA NA	0 0 0 1 0 0 0 NA 2019 Oakland Raiders	
Dec 20 Buf W S 7 5 2 0.0 0.0 NA NA	0 0 0 1 0 0 NA Date Opp W/L P/S	Tot Solo Asst Sk - Yds QBP TFL Int - Yds -TD PD FF FR - Yds SpT
Dec 26 @ Phi W S 9 5 4 1.0 7.0 NA NA	0 0 0 0 0 0 0 NA Nov 3 Det W p	· · · · · · · · · · · · · · · · · · ·
		3 3 0 0.0 0.0 0 0 0 0 0 0 0 0 1
Jan 3 @ Dal W S 5 5 0 0.0 0.0 NA NA	1 24 0 1 0 0 0 NA Nov 7 LAC W p	1 0 1 0.0 0.0 0 0 0 0 0 0 0 0 0 0
Jan 3 @ Dal W S 5 5 0 0.0 0.0 NA NA Totals 9-7 16/10 122 63 59 1.0 7.0 NA NA	1 24 0 6 0 1 0 5 Nov 17 Cin W p	1 0 1 0.0 0.0 0 0 0 0 0 0 0 0 0 0 0 0 0 0 0.0 0.
Jan 3 @ Dal W S 5 5 0 0.0 0.0 NA NA Totals 9-7 16/10 122 63 59 1.0 7.0 NA NA Playoffs	1 24 0 6 0 1 0 5 Nov 17 Cin W p Nov 24 @ NYJ L p	$ \begin{array}{cccccccccccccccccccccccccccccccccccc$
Jan 3         @ Dal         W         S         5         5         0         0.0         0.0         NA         NA           Totals         9-7         16/10         122         63         59         1.0         7.0         NA         NA           Playoffs         Jan 10         GB         L         S         12         5         7         0.0         0.0         NA         NA	1         24         0         6         0         1         0         5         Nov 17         Cin         W         p           0         0         0         0         0         1         Dec 1         @ KC         L         p	$ \begin{array}{cccccccccccccccccccccccccccccccccccc$
Jan 3         @ Dal         W         S         5         5         0         0.0         0.0         NA         NA           Totals         9-7         16/10         122         63         59         1.0         7.0         NA         NA           Playoffs         Jan 10         GB         L         S         12         5         7         0.0         0.0         NA         NA	1         24         0         6         0         1         0         5         Nov 17         Cin         W         p           0         0         0         0         0         1         Dec 1         @ NYJ         L         p           0         0         0         0         1         Dec 1         @ KC         L         p	$ \begin{array}{cccccccccccccccccccccccccccccccccccc$
Jan 3         @ Dal         W         S         5         5         0         0.0         0.0         NA         NA           Totals         9-7         16/10         122         63         59         1.0         7.0         NA         NA           Playoffs         Jan 10         GB         L         S         12         5         7         0.0         0.0         NA         NA           Totals         0-1         1/1         12         5         7         0.0         0.0         NA         NA           2016 Washington Redskins         E         V         S         12         5         7         0.0         0.0         NA         NA	1         24         0         6         0         1         0         5         Nov 17         Cin         W         p           0         0         0         0         0         1         Nov 24         @ NYJ         L         p           0         0         0         0         0         1         Dec 1         @ KC         L         p           0         0         0         0         0         1         Dec 8         Ten         L         S           Dec 15         Jax         L         S         Dec 22         @ LAC         W         S	$ \begin{array}{cccccccccccccccccccccccccccccccccccc$
Jan 3         @ Dal         W         S         5         5         0         0.0         0.0         NA         NA           Totals         9-7         16/10         122         63         59         1.0         7.0         NA         NA           Playoffs         Jan 10         GB         L         S         12         5         7         0.0         0.0         NA         NA           Totals         0-1         1/1         12         5         7         0.0         0.0         NA         NA           2016 Washington Redskins         Date         Opp         W/L         P/S         Tot Solo Asst         Sk         - Yds         QBP         TFL	1         24         0         6         0         1         0         5         Nov 17         Cin         W         p           0         0         0         0         0         1         0         0         0         1         p           0         0         0         0         0         1         1         p	$ \begin{array}{cccccccccccccccccccccccccccccccccccc$
Jan 3         @ Dal         W         S         5         5         0         0.0         0.0         NA         NA           Totals         9-7         16/10         122         63         59         1.0         7.0         NA         NA           Playoffs         Jan 10         GB         L         S         12         5         7         0.0         0.0         NA         NA           Totals         0-1         1/1         12         5         7         0.0         0.0         NA         NA           2016         Washington         Redskins         Jate         Opp         W/L         P/S         Tot Solo Asst         Sk         - Yds         QBP         TFL           Sept 12         Pit         L         S         13         5         8         0.0         0.0         NA         NA	1         24         0         6         0         1         0         5         Nov 17         Cin         W         p           0         0         0         0         0         1         0         0         0         1         p           0         0         0         0         0         1         1         p         Dec1         @ KC         L         p           0         0         0         0         0         1         1         Dec3         Ten         L         S           0         0         0         0         0         0         1         1         Dec3         Ten         L         S           Dec15         Jax         L         S         Dec22         @ LAC         W         S           Dec22         @ Den <l< td="">         S         Dec29         @ Den<l< td="">         S         Totals         4-5         9/4</l<></l<>	$ \begin{array}{cccccccccccccccccccccccccccccccccccc$
Jan 3         @ Dal         W         S         5         5         0         0.0         0.0         NA         NA           Totals         9-7         16/10         122         63         59         1.0         7.0         NA         NA           Playoffs         Jan 10         GB         L         S         12         5         7         0.0         0.0         NA         NA           Totals         0-1         1/1         12         5         7         0.0         0.0         NA         NA           2016 Washington Redskins         Date         Opp         W/L         P/S         Tot Solo Asst         Sk         - Yds         QBP         TFL           Sept 12         Pit         L         S         13         5         8         0.0         0.0         NA         NA           Sept 18         Dal         L         S         13         4         6         0.0         0.0         NA         NA	1         24         0         6         0         1         0         5         Nov 17         Cin         W         p           0         0         0         0         0         1         1         0         1	$ \begin{array}{cccccccccccccccccccccccccccccccccccc$
Jan 3         @ Dal         W         S         5         5         0         0.0         0.0         NA         NA           Totals         9-7         16/10         122         63         59         1.0         7.0         NA         NA           Playoffs	1         24         0         6         0         1         0         5         Nov 17         Cin         W         p           0         0         0         0         0         1         1         0         1	$ \begin{array}{cccccccccccccccccccccccccccccccccccc$
Jan 3         @ Dal         W         S         5         5         0         0.0         NA         NA           Totals         9-7         16/10         122         63         59         1.0         7.0         NA         NA           Playoffs         Jan 10         GB         L         S         12         5         7         0.0         0.0         NA         NA           Totals         0-1         1/1         12         5         7         0.0         0.0         NA         NA           Zotals         0-1         1/1         12         5         7         0.0         0.0         NA         NA           Zotals         Opp         W/L         P/S         Tot Solo Asst         Sk         - Yds         QBP         TFL           Sept 12         Pit         L         S         13         5         8         0.0         0.0         NA         NA           Sept 12         Pit         L         S         13         5         8         0.0         0.0         NA         NA           Sept 25         @NYG         W         S         2         1         1         0.0 </td <td>1         24         0         6         0         1         0         5         Nov 17         Cin         W         p           0         0         0         0         0         1         Nov 24         @ NYJ         L         p           0         0         0         0         0         1         Dec 1         @ KC         L         p           0         0         0         0         0         1         Dec 15         Jax         L         S           Int - Yds - TD         PD         FF         FR- Yds         SpT         Dec 29         @ Den         L         S           0         0         0         0         NA         O         Opp         NA         Ottals         4-5         9/4           0         0         0         0         NA         Opp         W/L         P/S           0         0         0         0         NA         Opp         W/L         P/S           0         0         0         0         NA         Opp         W/L         P/S           0         0         0         0         NA         Opp         W/L&lt;</td> <td>1       0.0       1       0.0       0.0       0<!--</td--></td>	1         24         0         6         0         1         0         5         Nov 17         Cin         W         p           0         0         0         0         0         1         Nov 24         @ NYJ         L         p           0         0         0         0         0         1         Dec 1         @ KC         L         p           0         0         0         0         0         1         Dec 15         Jax         L         S           Int - Yds - TD         PD         FF         FR- Yds         SpT         Dec 29         @ Den         L         S           0         0         0         0         NA         O         Opp         NA         Ottals         4-5         9/4           0         0         0         0         NA         Opp         W/L         P/S           0         0         0         0         NA         Opp         W/L         P/S           0         0         0         0         NA         Opp         W/L         P/S           0         0         0         0         NA         Opp         W/L<	1       0.0       1       0.0       0.0       0 </td
Jan 3         @ Dal         W         S         5         5         0         0.0         NA         NA           Totals         9-7         16/10         122         63         59         1.0         7.0         NA         NA           Playoffs         Jan 10         GB         L         S         12         5         7         0.0         0.0         NA         NA           Totals         0-1         1/1         12         5         7         0.0         0.0         NA         NA           Zotals         Opp         W/L         P/S         Tot Solo Asst         Sk         -Yds         QBP         TFL           Sept 12         Pit         L         S         13         5         8         0.0         0.0         NA         NA           Sept 12         Pit         L         S         13         5         8         0.0         0.0         NA         NA           Sept 22         @NYG         W         S         2         1         1         0.0         0.0         NA         NA           Oct 2         Gle         W         S         9         8         1	1         24         0         6         0         1         0         5         Nov 17         Cin         W         p           0         0         0         0         0         1         Nov 24         @ NYJ         L         p           0         0         0         0         0         1         Dec 1         @ KC         L         p           0         0         0         0         0         1         Dec 3         Ten         L         S           0         0         0         0         0         1         Dec 4         @ LAC         W         S           0         0         0         0         0         NA         Dec 29         @ Den         L         S           0         0         0         0         NA         Dec 29         @ Den         L         S           0         0         0         0         NA         Dec 29         @ Den         L         S           0         0         0         0         NA         Dec 29         @ Den         W/L         P/S           0         0         0         0         NA<	1         0.0         1         0.0         0.0         0 </td
Jan 3         @ Dal         W         S         5         5         0         0.0         NA         NA           Totals         9-7         16/10         122         63         59         1.0         7.0         NA         NA           Playoffs         Jan 10         GB         L         S         12         5         7         0.0         0.0         NA         NA           Totals         0-1         1/1         12         5         7         0.0         0.0         NA         NA           Zotals         0-1         1/1         12         5         7         0.0         0.0         NA         NA           Zotals         Opp         W/L         P/S         Tot Solo Asst         Sk         -Yds         QBP         TFL           Sept 12         Pit         L         S         13         5         8         0.0         0.0         NA         NA           Sept 18         Dal         L         S         13         5         6         0.0         0.0         NA         NA           Sept 12         Pit         L         S         10         4         6         0.0 <td>1         24         0         6         0         1         0         5         Nov 17         Cin         W         p           0         0         0         0         0         1         1         0         5         Nov 17         Cin         W         p           0         0         0         0         0         1         1         0         1         1         0         1         1         0         1         0         0         1         1         0         0         1         1         0         0         1         1         0         0         1         1         0         0         1         1         0         0         0         1         0         1         0         0         0         1         1         0         0         1         1         0         0         1         1         0         1</td> <td>1         0.0         1         0.0         0.0         0<!--</td--></td>	1         24         0         6         0         1         0         5         Nov 17         Cin         W         p           0         0         0         0         0         1         1         0         5         Nov 17         Cin         W         p           0         0         0         0         0         1         1         0         1         1         0         1         1         0         1         0         0         1         1         0         0         1         1         0         0         1         1         0         0         1         1         0         0         1         1         0         0         0         1         0         1         0         0         0         1         1         0         0         1         1         0         0         1         1         0         1	1         0.0         1         0.0         0.0         0 </td
Jan 3         @ Dal         W         S         5         5         0         0.0         0.0         NA         NA           Totals         9-7         16/10         122         63         59         1.0         7.0         NA         NA           Playoffs         Jan 10         GB         L         S         12         5         7         0.0         0.0         NA         NA           Totals         0-1         1/1         12         5         7         0.0         0.0         NA         NA           Zotals         Opp         W/L         P/S         Tot Solo Asst         Sk         -Yds         QBP         TFL           Sept 12         Pit         L         S         13         5         8         0.0         0.0         NA         NA           Sept 12         Pit         L         S         13         5         8         0.0         0.0         NA         NA           Sept 12         Oil W         S         2         1         1         0.0         0.0         NA         NA           Oct 2         Ole Bal         W         S         9         8         1 </td <td>1         24         0         6         0         1         0         5         Nov 17         Cin         W         p           0         0         0         0         0         1         0         0         1         0         0         1         1         0         1         1         0         1         1         0         1         1         0         0         1         1         0         1         1         0         0         1         1         0         1         1         0         0         1         1         0         0         0         1         1         0</td> <td>1         0.0         1         0.0         0.0         0<!--</td--></td>	1         24         0         6         0         1         0         5         Nov 17         Cin         W         p           0         0         0         0         0         1         0         0         1         0         0         1         1         0         1         1         0         1         1         0         1         1         0         0         1         1         0         1         1         0         0         1         1         0         1         1         0         0         1         1         0         0         0         1         1         0	1         0.0         1         0.0         0.0         0 </td
Jan 3         @ Dal         W         S         5         5         0         0.0         NA         NA           Totals         9-7         16/10         122         63         59         1.0         7.0         NA         NA           Playoffs         Jan 10         GB         L         S         12         5         7         0.0         0.0         NA         NA           Totals         0-1         1/1         12         5         7         0.0         0.0         NA         NA           Zotals         Opp         W/L         P/S         Tot S/o         Asst         Sk         -Yds         QBP         TFL           Sept 12         Pit         L         S         10         4         6         0.0         0.0         NA         NA           Sept 15         @NYG         W         S         2         1         1         0.0         0.0         NA         NA           Oct 2         Cle         W         S         9         8         1         0.0         0.0         NA         NA           Oct 3         @Bal         W         S         9         8	1         24         0         6         0         1         0         5         Nov 17         Cin         W         p           0         0         0         0         0         1         1         0         5         Nov 17         Cin         W         p           0         0         0         0         0         1         1         P         Dec 1         @ KC         L         p           0         0         0         0         0         1         1         Dec 1         @ KC         L         p           0         0         0         0         0         1         1         Dec 1         @ KC         L         p           0         0         0         0         0         NA         Dec 29         @ Den L         S         Dec 29         @ Den L         S           0         0         1         0         0         NA         Dec 29         @ Den W/L         P/S           0         0         0         0         0         NA         Dec 29         @ Den W/L         P/S           0         0         0         0         NA	1       0       1       0.0       0.0       0
Jan 3         @ Dal         W         S         5         5         0         0.0         NA         NA           Totals         9-7         16/10         122         63         59         1.0         7.0         NA         NA           Playoffs         Jan 10         GB         L         S         12         5         7         0.0         0.0         NA         NA           Totals         0-1         1/1         12         5         7         0.0         0.0         NA         NA           Zotals         Opp         W/L         P/S         Tot Solo Asst         Sk         -Yds         QBP         TFL           Sept 12         Pit         L         S         12         5         6         0.0         0.0         NA         NA           Sept 15         @Il         L         S         12         1         1         0.0         0.0         NA         NA           Oct 2         @Il         K         S         9         8         1         0.0         0.0         NA         NA           Oct 3         @Il         W         S         6         3         3	1         24         0         6         0         1         0         5         Nov 17         Cin         W         p           0         0         0         0         0         1         1         0         5         Nov 17         Cin         W         p           0         0         0         0         0         1         1         0         1         1         0         1         1         0         1         1         0         1         1         0         1         1         0         1         1         0         1         1         0         1         1         0         1         1         0         1         1         0         1         0         0         1         1         0         1         1         0         1         0         0         1         0         0         1         1         0         1         0         0         0         0         1         1         0         1         0         1         0         0         0         0         0         0         0         0         0         0         0         0	1         0.0         1         0.0         0.0         0 </td
Jan 3         @ Dal         W         S         5         5         0         0.0         0.0         NA         NA           Totals         9-7         16/10         122         63         59         1.0         7.0         NA         NA           Playoffs         Jan 10         GB         L         S         12         5         7         0.0         0.0         NA         NA           Totals         0-1         1/1         12         5         7         0.0         0.0         NA         NA           2016 Washington Redskins         Redskington Redskins         Problem         P/S         Tot Solo Asst         Sk         -Yds         QBP         TFL           Sept 12         Pit         L         S         13         5         8         0.0         0.0         NA         NA           Sept 12         Pit         L         S         13         5         8         0.0         0.0         NA         NA           Sept 25         @NYG         W         S         9         8         1         0.0         0.0         NA         NA           Oct2         Ge         Bal         S	1         24         0         6         0         1         0         5         Nov 17         Cin         W         p           0         0         0         0         0         1         0         0         1         1         0         1	1       0       1       0.0       0.0       0
Jan 3         @ Dal         W         S         5         5         0         0.0         NA         NA           Totals         9-7         16/10         122         63         59         1.0         7.0         NA         NA           Playoffs         Jan 10         GB         L         S         12         5         7         0.0         0.0         NA         NA           Totals         0-1         1/1         12         5         7         0.0         0.0         NA         NA           Totals         0-1         1/1         12         5         7         0.0         0.0         NA         NA           Strings         Colspan="6">Strings         Strings         NG         NA           Sept 18         Dal         L         S         10         4         6         0.0         0.0         NA         NA           Sept 3         Dal         L         S         7         2         0         0.0         NA         NA           Oct 2         Cle         W         S         11         5         6         0.0         0.0         NA         NA	1         24         0         6         0         1         0         5         Nov 17         Cin         W         p           0         0         0         0         0         1         0         9         0         1	1       0.0       1       0.0       0.0       0 </td
Jan 3         @ Dal         W         S         5         5         0         0.0         NA         NA           Totals         9.7         16/10         122         63         59         1.0         7.0         NA         NA           Playoffs         Jan 10         GB         L         S         12         5         7         0.0         0.0         NA         NA           Totals         0.1         1/1         12         5         7         0.0         0.0         NA         NA           Zotals         Opp         W/L         P/S         Tot Solo         Asst         Sk         -Yds         QBP         TFL           Sept 12         Pit         L         S         12         1         1         0.0         0.0         NA         NA           Sept 13         Dal         L         S         10         4         0.0         0.0         NA         NA           Sept 25         @NYG         W         S         2         1         1         0.0         0.0         NA         NA           Oct 2         Cle         W         S         9         8         1	1         24         0         6         0         1         0         5         Nov 17         Cin         W         p           0         0         0         0         0         1         0         5         Nov 17         Cin         W         p           0         0         0         0         0         1         1         P         Nov 24         @ NYJ         L         p           0         0         0         0         0         1         1         P         Dec 1         @ KC         L         p           0         0         0         0         0         0         1         S         Dec 15         Jax         L         S           0         0         0         0         0         NA         Dec 22         @ Den L         S           0         0         1         0         0         NA         Dec 29         @ Den L         S           0         0         0         0         NA         Sept 14         @ Den WL         P/S           0         0         0         0         0         NA         Sept 27         @ Min	1       0       1       0.0       0.0       0
Jan 3         @ Dal         W         S         5         5         0         0.0         NA         NA           Totals         9-7         16/10         122         63         59         1.0         7.0         NA         NA           Playoffs         Jan 10         GB         L         S         12         5         7         0.0         0.0         NA         NA           Totals         0-1         1/1         12         5         7         0.0         0.0         NA         NA           Opp         W/L         P/S         Tot Solo         Asst         Sk         -Yds         QBP         TFL           Sept 12         Pit         L         S         13         5         8         0.0         0.0         NA         NA           Sept 25         @NYG         W         S         2         1         1         0.0         0.0         NA         NA           Oct 2         Cle         W         S         11         5         6         0.0         0.0         NA         NA           Oct 23         @Det         L         S         7         5         2 <td>1         24         0         6         0         1         0         5         Nov 17         Cin         W         p           0         0         0         0         0         1         0         0         0         1         Nov 24         @ NYJ         L         p           0         0         0         0         0         1         1         0         1         0         0         1         1         0         0         1         1         0         1         1         0         0         1         1         0         0         1         1         0</td> <td><math display="block"> \begin{array}{cccccccccccccccccccccccccccccccccccc</math></td>	1         24         0         6         0         1         0         5         Nov 17         Cin         W         p           0         0         0         0         0         1         0         0         0         1         Nov 24         @ NYJ         L         p           0         0         0         0         0         1         1         0         1         0         0         1         1         0         0         1         1         0         1         1         0         0         1         1         0         0         1         1         0	$ \begin{array}{cccccccccccccccccccccccccccccccccccc$
Jan 3         @ Dal         W         S         5         5         0         0.0         0.0         NA         NA           Totals         9-7         16/10         122         63         59         1.0         7.0         NA         NA           Playoffs         Jan 10         GB         L         S         12         5         7         0.0         0.0         NA         NA           Totals         0-1         1/1         12         5         7         0.0         0.0         NA         NA           Opt W/L         P/S         Tot Solo         Set         Sk         -Yds         QBP         TFL           Sept 12         Pit         L         S         13         5         8         0.0         0.0         NA         NA           Sept 12         Dit         L         S         13         5         6         0.0         0.0         NA         NA           Sept 25         @NYG         W         S         2         1         1         0.0         0.0         NA         NA           Oct2         Cle         W         S         1         5         6 </td <td>1         24         0         6         0         1         0         5         Nov 17         Cin         W         p           0         0         0         0         0         0         1         0         0         0         0         1         Nov 24         @ NYJ         L         p           0         0         0         0         0         1         1         0         1         0         0         1         0         0         1         0         0         1         0         0         1         0         0         1         0         0         1         0</td> <td>1       0.0       1       0.0       0.0       0<!--</td--></td>	1         24         0         6         0         1         0         5         Nov 17         Cin         W         p           0         0         0         0         0         0         1         0         0         0         0         1         Nov 24         @ NYJ         L         p           0         0         0         0         0         1         1         0         1         0         0         1         0         0         1         0         0         1         0         0         1         0         0         1         0         0         1         0	1       0.0       1       0.0       0.0       0 </td
Jan 3         @ Dal         W         S         5         5         0         0.0         0.0         NA         NA           Totals         9-7         16/10         122         63         59         1.0         7.0         NA         NA           Playoffs         Jan 10         GB         L         S         12         5         7         0.0         0.0         NA         NA           Totals         0-1         1/1         12         5         7         0.0         0.0         NA         NA           Opt W/L         P/S         Tot Solo         Set         Sk         -Yds         QBP         TFL           Sept 12         Pit         L         S         13         5         8         0.0         0.0         NA         NA           Sept 12         Dit         L         S         13         5         6         0.0         0.0         NA         NA           Sept 25         @NYG         W         S         2         1         1         0.0         0.0         NA         NA           Oct2         Cle         W         S         1         5         6 </td <td>1         24         0         6         0         1         0         5         Nov 17         Cin         W         p           0         0         0         0         0         0         1         0         0         0         1         0         0         0         1         0         0         0         0         0         0         1         0         0         0         1         0         0         0         1         0</td> <td>1       0.0       1       0.0       0.0       0<!--</td--></td>	1         24         0         6         0         1         0         5         Nov 17         Cin         W         p           0         0         0         0         0         0         1         0         0         0         1         0         0         0         1         0         0         0         0         0         0         1         0         0         0         1         0         0         0         1         0	1       0.0       1       0.0       0.0       0 </td
Jan 3         @ Dal         W         S         5         5         0         0.0         0.0         NA         NA           Totals         9-7         16/10         122         63         59         1.0         7.0         NA         NA           Playoffs         Jan 10         GB         L         S         12         5         7         0.0         0.0         NA         NA           Totals         0-1         1/1         12         5         7         0.0         0.0         NA         NA           Off         1/1         12         5         7         0.0         0.0         NA         NA           Off         1/1         12         5         7         0.0         0.0         NA         NA           Date         Opp         W/L         P/S         Tot Solo         Sest         Sk         Yds         QBP         TFL           Sept 12         Pit         L         S         13         5         8         0.0         0.0         NA         NA           Sept 25         @ NYG         S         1         1         0.0         0.0	1         24         0         6         0         1         0         5         Nov 17         Cin         W         p           0         0         0         0         0         0         1         0         0         0         0         1         Nov 24         @ NYJ         L         p           0         0         0         0         0         1         1         0         1         0         0         1         0         0         1         0         0         1         0         0         1         0         0         1         0         0         1         0	1       0.0       1       0.0       0.0       0 </td
Jan 3         @ Dal         W         S         5         5         0         0.0         0.0         NA         NA           Totals         9-7         16/10         122         63         59         1.0         7.0         NA         NA           Playoffs         Jan 10         GB         L         S         12         5         7         0.0         0.0         NA         NA           Totals         0-1         1/1         12         5         7         0.0         0.0         NA         NA           Off Mathematication Redstand           Date         Opp         W/L         P/S         Tot Solo Assis         Sk         -Yds         QBP         TFL           Sept 12         Pit         L         S         13         5         8         0.0         0.0         NA         NA           Sept 25         @ NYG         W         S         2         1         1         0.0         0.0         NA         NA           Oct 2         Cle         W         S         1         5         6         0.0         0.0         NA         NA           Oct 20         @ Deat	1         24         0         6         0         1         0         5         Nov 17         Cin         W         p           0         0         0         0         0         0         1         0         0         0         0         1         Nov 24         @ NYJ         L         p           0         0         0         0         0         0         0         0         1         Decl 1         @ KC         L         p           0         0         0         0         0         0         0         1         S         Decl 1         @ KC         L         p           0         0         0         0         0         0         No         1         S         Decl 1         @ KC         L         S           0         0         0         0         0         NA         No         0         No         1         S         1         NA           0         0         0         0         0         NA         0         No         1         NA         0         Na         1         Na         1         Na         1         Na	1       0       1       0.0       0.0       0
Jan 3         @ Dal         W         S         5         5         0         0.0         0.0         NA         NA           Totals         9-7         16/10         122         63         59         1.0         7.0         NA         NA           Playoffs         Jan 10         GB         L         S         12         5         7         0.0         0.0         NA         NA           Totals         0-1         1/1         12         5         7         0.0         0.0         NA         NA           Off Mathematication Redstand           Date         Opp         W/L         P/S         Tot Solo Assis         Sk         -Yds         QBP         TFL           Sept 12         Pit         L         S         13         5         8         0.0         0.0         NA         NA           Sept 25         @ NYG         W         S         2         1         1         0.0         0.0         NA         NA           Oct 2         Cle         W         S         1         5         6         0.0         0.0         NA         NA           Oct 20         @ Deat	1         24         0         6         0         1         0         5         Nov 17         Cin         W         p           0         0         0         0         0         0         1         1         0         5         Nov 17         Cin         W         p           0         0         0         0         0         1         1         0         1         1         0         1         1         0         0         1         1         0         0         1         1         0         0         1         1         0         0         0         1         1         0         0         0         1         1         0	1       0       1       0.0       0.0       0

## WILL COMPTON'S NFL STATISTICS

REGU	LAR SEASON			ТАС	KLES						INT	ERCE	ΡΤΙΟΙ	NS		FUN	IBLE:	s	
Year	Team	GP	GS	Tot	Solo	Asst	Sk	Yds	QBP	TFL	No	Yds	Lg	TD	PD	FF	FR	Yds	SpT
2013	Washington	1	0	0	0	0	0.0	0.0	NA	NA	0	0	-	0	0	0	0	0	1
2014	Washington	16	5	59	34	25	0.0	0.0	NA	NA	0	0	-	0	1	0	0	0	18
2015	Washington	16	10	122	63	59	1.0	7.0	NA	NA	1	24	24	0	6	0	1	0	5
2016	Washington	15	15	104	60	44	0.0	0.0	NA	NA	1	5	5	0	5	1	2	0	2
2017	Washington	9	3	17	12	5	0.0	0.0	NA	NA	1	2	2	0	3	0	0	0	4
2018	Tennessee	12	2	11	7	4	0.0	0.0	0	0	0	0	0	0	1	0	0	0	11
2019	Oakland	9	4	39	25	14	0.0	0.0	NA	NA	0	0	0	0	0	0	0	0	2
2020	Tennessee	12	1	14	8	6	0.0	0.0	0	0	0	0	0	0	0	0	1	0	4
NFL To	otals	90	40	366	209	157	1.0	7.0	0	0	3	31	24	0	16	1	4	0	47
PLAY	DFFS			TAC	KLES						INT	ERCE	PTIO	NS		FUN	<b>IBLE</b>	S	
Year	Team	GP	GS	Tot	Solo	Asst	Sk	Yds	QBP	TFL	No	Yds	Lg	TD	PD	FF	FR	Yds	SpT
2015	Washington	1	1	12	5	7	0.0	0.0	0	0	0	0	-	0	0	0	0	0	1
NFL To	otals	1	1	12	5	7	0.0	0.0	0	0	0	0	-	0	0	0	0	0	1
Single	-Game Highs							Play	off Si	nale-	Game	High	c						


Single-Game Highs Tackles - 15 vs. Philadelphia (12/20/14) Sacks - 1 at Philadelphia (12/26/15) Interceptions - 1 (Three times, last at Seattle 11/5/17) Forced Fumbles - 1 vs. Cleveland (10/2/16) Fumble Recovery - 1 (Four times, last vs. Detroit 12/20/20) Passes Defensed - 3 at Seattle (11/5/17)

#### Playoff Single-Game Highs

Tackles - 12 vs. Green Bay (1/10/16) Special Teams Tackles - 1 vs. Green Bay (1/10/16)

#### Additional Career Statistics

Special Teams Forced Fumble - 1 at Houston (11/26/18)



## JACK AWFNR

DEFENSIVE LINE • 6'5" • 274 LBS • COLLEGE: PENN STATE ACOUIRED: UNRESTRICTED FREE AGENT (ATLANTA) - 2020 NFL EXPERIENCE (NFL/TITANS): 9/1 • HOMETOWN: LONDON, UNITED KINGDOM GAMES PLAYED/GAMES STARTED: 109/35 (PLAYOFFS: 1/0)

PRO: The Titans signed unrestricted free agent Jack Crawford in the 2020 offseason to strengthen the team's depth and experience on the defensive front. The 6-foot-5-inch, 274-pounder saw action in 93 games with 26 starts while totaling 132 tackles, 16 sacks and 30 quarterback hits during his first eight seasons with the Oakland Raiders (2012-13), Dallas Cowboys (2014-16) and the Atlanta Falcons (2017-19). A physically imposing player, Crawford was born in London, England and did not play football until his junior year of high school when he moved to the United States. His versatility will allow him to be a key component on the defensive line with the Titans, as he has experience playing both inside and at the end positions.

#### **CAREER HIGHLIGHTS:**

· In 2018, Crawford played in all 16 games with a career-best 11 starts for the Falcons and recorded career-bests with 35 tackles and six sacks.

· In 2016, Crawford saw action in all 16 games for the Cowboys and posted 27 tackles, 3.5 sacks, and 12 guarterback pressures.

· In 2015, Crawford played in all 16 games for the first time in his career and registered 18 tackles, four sacks which ranked fourth on the team, 10 quarterback pressures and three tackles for loss.

#### TITANS TIDBITS:

· Crawford was born in London, England and moved to the United States in 2005. That year as a junior in high school marked his first year playing football. He initially moved to the United States to pursue a career playing basketball.

#### CAREER TRANSACTIONS:

· The London, United Kingdom, native was selected by the Oakland Raiders in the fifth round (158th overall) of the 2012 NFL Draft.

• Released by the Raiders on Aug. 30, 2014.

• Signed by the Dallas Cowboys as a free agent on Sept. 2, 2014.

· Signed by the Atlanta Falcons as an unrestricted free agent on March 9, 2017.

• Signed by the Titans as an unrestricted free agent on April 8, 2020.

#### **SEASON RECAPS:**

quarterback hit. 2020 (16/9 - Tennessee): Tied for third on the team with two sacks. Registered a career-high seven tackles against Cleveland (12/6/20). Has sack of Drew Brees. tied for the team lead in sacks twice in 2020 (vs. JAX, at HOU). Has tied for the team lead in quarterback pressures once in 2020 (vs. IND). • At Denver (9/14), made his Titans debut as a reserve on the defensive front. placed on injured reserve on Oct. 3, 2017. · Against Jacksonville (9/20), started at defensive end and posted a sack and a quarterback pressure. Chased down and dropped Gardner Minshew the victory. II for a 20-yard sack in the second quarter. • At Minnesota (9/27), started at defensive end and registered a tackle. • Against Buffalo (10/13), started on the defensive front and tallied a tackle and a quarterback pressure. Against Houston (10/18), saw action as a reserve on the defensive front and 12 pressures. and produced a tackle and a guarterback pressure. · Against Pittsburgh (10/25), played as a reserve at defensive end and quarterback hit. registered two tackles. • At Cincinnati (11/1), saw action as a reserve on the defensive line in his 100th regular season contest. · Against Chicago (11/8), started at defensive end and tallied a tackle and two quarterback pressures. Halted the Bears' opening drive by combining

with Jayon Brown to stuff David Montgomery on a fourth-and-one rush in

the first quarter.

• Against Indianapolis (11/12), played as a reserve at defensive end and collected five tackles and a guarterback pressure.

• At Baltimore (11/22), started at defensive end.

• At Indianapolis (11/29), started at defensive end and recorded two tackles. · Against Cleveland (12/6), started at defensive end and tallied a career-high seven tackles, including a stop for loss and a forced fumble. Stonewalled Nick Chubb for a one-yard loss on a rush off left end late in the first quarter. Stuffed Kareem Hunt for no gain on a rush off right tackle

in the final period. Set up the Titans' final touchdown by forcing a Baker Mayfield fumble that was recovered by Kenny Vaccaro and returned 53 yards to the Browns' 13-yard line late in the fourth quarter.

• At Jacksonville (12/13), started at defensive end and notched two tackles and a quarterback pressure.

• Against Detroit (12/20), started at defensive end and produced a tackle and a quarterback pressure.

• At Green Bay (12/27), played as a reserve at defensive end and registered three tackles. Combined with Amani Hooker to stuff AJ Dillon for no gain on a rush off left tackle in the final stanza.

• At Houston (1/3), saw action as a reserve at defensive end and notched a sack and a quarterback pressure in the Titans' division-clinching victory. Dropped Deshaun Watson for an eight-yard sack late in the fourth quarter.

2019 (16/4 - Atlanta): Played all 16 games with four starts and recorded 27 tackles, one tackle for loss and a half sack.

• At Minnesota (9/8), notched four tackles in the regular season opener.

• Against L.A. Rams (10/20), posted four tackles.

• Against Jacksonville (12/22), collected a half sack and a quarterback hit.

2018 (16/11 - Atlanta): Saw action in all 16 games with a career-best 11 starts and recorded career-highs with 35 tackles and six sacks. Notched seven tackles for loss, a pass defensed, a forced fumble and nine guarterback hits.

• Against Cincinnati (9/30), posted four tackles and a half sack.

• Against Tampa Bay (10/14), collected two tackles, including a sack.

• Against N.Y. Giants (10/22), registered an eight-yard sack, his second in as many games.

• At Washington (11/4), tallied four tackles, including a pair of sacks and a

• At New Orleans (11/22), notched three tackles, including a three-yard

2017 (4/0, 0/0 - Atlanta): Played in four games in his first season with the Falcons and amassed five tackles and three quarterback hits before being

• Against Green Bay (9/17), collected two tackles and a quarterback hit in

2016 (16/10, 1/0 - Dallas): Saw action in all 16 games with a then careerhigh 10 starts, mostly at left defensive end, posting 27 tackles, 3.5 sacks, and 12 quarterback pressures. Finished fifth on the team with 3.5 sacks

· At Washington (9/18), posted four tackles, a six-yard sack and a

• Against Cincinnati (10/9), recorded two tackles and a half sack.

• Against Baltimore (11/20), notched a two-yard sack.

• At Philadelphia (1/1), collected three tackles, including a five-yard sack, a stop for loss and two quarterback hits in the regular season finale.

· Against Green Bay (1/15), made his postseason debut as a reserve and

notched a tackle.

2015 (16/1 - Dallas): Played in all 16 games for the first time in his career and registered then career-highs with 18 tackles, four sacks which ranked fourth on the team, 10 quarterback pressures and three tackles for loss.
Against Atlanta (9/27), made his first career NFL start and assisted on a

Against Atlanta (3/27), made his first career for a start and assisted on a tackle.
At New Orleans (10/4), had his first sack of the season to go along with

two tackles and a hurry as a reserve lineman.

Against New England (10/11), notched a sack and a pressure.

• At N.Y. Giants (10/25), collected a sack in his third straight game and added a pressure and a tackle.

• At Miami (11/22), posted a sack with a tackle.

• At Washington (1/3), tied his career-high with four tackles in the season finale.

**2014 (6/0 - Dallas):** Played in six games in his first season with the Cowboys and posted seven tackles, two sacks, a tackle for a loss, two pressures and a forced fumble. Was placed on injured reserve on Nov. 26, 2014. Was inactive for one contest.

• Against New Orleans (9/28), collected his first career sack when he took down the punter on a fake in the win.

• At Jacksonville (11/9), saw action in front of his countrymen for the win in London. Registered two tackles, a sack, his first career tackle for a loss, one pressure and his first career forced fumble.

**2013 (15/0 - Oakland):** Played both inside and outside in his second year on the Raiders defensive line, appearing in 15 games and contributing 12 tackles, two quarterback pressures and a tackle for loss. Was inactive for one contest.

• Against Washington (9/29), saw significant action along the defensive line, establishing a career-high with four solo tackles.

• Against Philadelphia (11/3), dropped Nick Foles for a four-yard loss in the fourth quarter. The play was originally ruled a sack, then reclassified as a tackle on a designed run.

**2012 (4/0 - Oakland):** Played in four games and posted five tackles as a rookie for the Raiders. Was inactive for 12 contests.

• Against Pittsburgh (9/23), made his NFL debut as a reserve and recorded his first two career tackles.

#### COLLEGE:

• Played four years at Penn State and saw action in 49 games with 33 starts and tallied 89 tackles, 14 sacks, 26.5 stops for loss, 11 passes defensed, three fumble recoveries and a forced fumble.

• As a senior (2011), started all 13 games and totaled 42 stops with 7.5 tackles, 6.5 sacks, six passes defensed and two fumble recoveries.

• As a junior (2010), played in 10 games with seven starts and compiled 14 tackles, with 4.5 tackles for loss and two sacks.

• As a sophomore (2009), started every game at defensive end and was among the Big Ten leaders in minus-yardage plays. Ranked ninth in the Big Ten with 14.5 tackles for losses and 10th with 5.5 sacks. Finished second on the team in minus-yardage hits, earning honorable-mention allconference honors. Posted 31 tackles, was tied for the team lead with two fumble recoveries, had one forced fumble and three pass breakups.

 As a freshman (2008), was one of only three true freshmen to play in every game. Saw action at defensive tackle and tight end and made four tackles with two pass breakups.

• Studied anthropology at Penn State.

JACK CRAWFORD'S GAME-BY-GAME 2012 Oakland Raiders Nov 11 @ Bal 1 IA P/S Tot Solo Asst Sk - Yds QBP TFL Int - Yds -TD PD FF FR - Yds SpT W/L Date Opp Nov 18 NO L 1 1 0 0.0 0.0 NA NA 0 0 0 0 0 0 0 р Sept 10 SD L IA Nov 25 L IA @ Cin Sept 16 @ Mia 1 IA Dec 2 Cle L IA Sept 23 Pit W р 2 1 1 0.0 0.0 NA NA 0 0 0 0 0 0 0 0 Dec 6 1 IA Den Sept 30 @ Den 2 1 1 0.0 0.0 NA NA 0 0 0 0 0 0 L 0 0 KC W IA р Dec 16 Oct 14 @ Atl IA Dec 23 @ Car L р 0 0 0 0.0 0.0 NΑ NA 0 ٥ 0 0 0 0 0 0 Oct 21 Jac W IA L DNP Dec 30 @ SD Oct 28 @ KC W IA 5 3 2 0.0 Totals 4-12 4/0 0.0 NA NA 0 0 0 0 0 0 0 0 Nov 4 TB L IA

#### PERSONAL:

• After moving to the United States from London, England as a junior in 2006, Crawford attended St. Augustine (Longport, N.J.) High School. He joined the football team and found immediate success.

• During his senior season, he emerged as a standout playing defensive end and tight end and earned all-area and All-Parochial honors. He collected 12 touchdown receptions his senior season.

Also played basketball and soccer.

• Follow Crawford on Twitter at @Sack\_Religious and on Instagram at @j crawford58.

• Born Jack Justin Crawford on Sept. 7, 1988 in London, England.

## JACK CRAWFORD'S GAME-BY-GAME CONT.

Date           Sept 1           Sept 2           Oct 2           Oct 30           Nov 6           Nov 13           Nov 22           Dec 1           Dec 11           Dec 21           Dec 21           Dec 21           Jan 1           Totals           Playof	Nov 11 Nov 22 Dec 7 Dec 13 Dec 13 Dec 2 Jan 3 Totals		Oct 27 Nov 2 Nov 9 Nov 2 Nov 2 Nov 2 Totals	2014 I Date Sept 7 Sept 1 Sept 2 Sept 2 Oct 5 Oct 12 Oct 12 Oct 19	Oct 27 Nov 3 Nov 11 Nov 2 Nov 2 Dec 8 Dec 13 Dec 2 Dec 2 Totals	Date Sept 8 Sept 1 Sept 2 Sept 2 Oct 6 Oct 13
8 @ V 5 Chi @ S Cin 6 @ G 0 Phi @ C 3 @ P 0 Bal 4 Was 6 Det 0 Bal 4 Was 6 Det 6 Det 6 GB	2 @ M 6 Car @ V 3 @ G 9 NYJ 7 @ B Was	Dallas C Opp 3 NYC 20 @ P 27 Atl @ N NE	Ari @J 3 @N 7 Phi	4 @ T 1 @ S 8 NO Hou 2 @ S	Phi 0 @ N 7 @ H 4 Ten 8 @ D 5 KC 2 @ S 9 Den	5 Jac 3 @ D 9 Was SD 8 @ K
0	Vas \ Vas \ GB Buf <b>5</b> <b>4</b>	owboy M G N Phi N IO IYG	ac \ IYG \	ien \ Stl \ Sea \	IYG Iou N Dal IYJ SD	nd \ Noen S
IIL         F           L         S           N         S           N         S           N         S           N         S           N         S           N         S           N         S           N         S           N         S           N         S           N         S           N         F           N         F           N         F           N         F           N         F           N         F           N         F           N         F           N         F           N         S           N         S	L F N F L F L F L F L F L F		L IA L IA N IA N IA L I- <b>3 6</b>		W F L F L F L F L F L F L F L F L F	//L Р И IA И IA L Р И Р L Р
//10		/S -				
3 4 0 1 2 2 1 0 0 1 3 0 4 3 2 5 1	0 3 1 2 1 0 2 4 <b>21</b>		8	0 1 3 0 2 2	1 0 1 1 0 2 0 0 0	
3 0 0 1 0 1 0 0 1 1 0 0 1 1 0 1 3 <b>1</b> 3 1	3 1 2 1 0 1 2	<mark>olo As</mark> 0 0 1 1 2 0	6	0 1 1 0 2	1 0 1 0 2 0 0 0	0 4 1 0
2 1 0 1 1 2 0 0 0 0 0 0 0 0 0 0 0 0 0 0	0 0 0 0 0 1 2	st 1 1 1 0 0		0 0 2 0 0	0 0 0 0 0 0 0 0 0	0 0 1 0
0.0 1.0 0.0 0.0 0.0 0.0 0.0 0.0	0.0 0.0 0.0 0.0 0.0 0.0 0.0	<b>Sk</b> - 0.0 0.0 0.0 1.0 1.0 1.0 0.0 0.0 0.0 0.0	uced o 2.0	<b>Sk</b> - 0.0 0.0 1.0 0.0 1.0 0.0 1.0 0.0 1.0 0.0 0	0.0 0.0 0.0 0.0 0.0 0.0 0.0 0.0 0.0 0.0	0.0 0.0 0.0 0.0 0.0
Yds 0.0 6.0 0.0 1.5 0.0 0.0 0.0 0.0 0.0 0.0 0.0 0.0 0.0 0	0.0 11.0 0.0 0.0 0.0 0.0 0.0 0.0 <b>29.0</b>			0.0 0.0 2.0 0.0 8.0 0.0	0.0 0.0 0.0 0.0 0.0 0.0 0.0 0.0 0.0 0.0	0.0 0.0 0.0 0.0 0.0
	NA NA NA NA NA NA NA	QBP NA NA NA NA NA NA	ed rese	QBP NA NA NA NA NA	NA NA NA NA NA NA NA NA NA	NA NA NA NA
TFL           0           1           0           1           1           1           1           1           1           1           1           1           1           1           1           1	NA NA NA NA NA NA NA	TFL NA NA NA NA NA NA NA	erve or NA	TFL NA NA NA NA NA	NA NA NA NA NA NA NA NA NA	TFL NA NA NA NA
0 0 0 0 0 0 0 0 0 0 0 0 0 0 0 0 0 0 0	0 0 0 0 0 0 0 0 0			Int - 0 0 0 0 0 0 0	0 0 0 0 0 0 0 0 0 0	Int - 0 0 0 0 0
Yds - 0 0 0 0 0 0 0 0 0 0 0 0 0 0 0 0 0 0 0	0 0 0 0 0 0 0 0 0			Yds - 0 0 0 0 0 0	0 0 0 0 0 0 0 0 0 0	0 0 0 0
0 0 0 0 0 0 0 0 0 0 0 0 0 0 0 0 0 0 0	0 0 0 0 0 0	<b>TD P</b> 0 0 0 0 0 0 0 0 0 0 0 0 0 0 0 0 0 0 0	) <u>14</u> 0	0 0 0 0	0 0 0 0 0 0 0 0 0 0	0 0 0 0 0
0 (0 0 (0 0 (0 0 (0 0 (0 0 (0 0 (0 0 (0	0 0 0 0 0 0 0 0 0 0 0 0 0 0 0 0 0 0		0 1	D FF 0 ( 0 1 0 ( 0 ( 0 ( 0 ( 0 (		0 ( 0 ( 0 ( 0 ( 0 (
)       0         )       0         )       0         )       0         )       0         )       0         )       0         )       0         )       0         )       0         )       0         )       0         )       0         )       0         )       0         )       0         )       0         )       0         )       0         )       0	) 0 ) 0 ) 0 ) 0 ) 0 ) 0 ) 0	<b>FR</b> 0 0 0 0 0 0 0 0 0 0 0 0 0 0	1 0	) 0   0 ) 0 ) 0	) 0 ) 0 ) 0 ) 0 ) 0 ) 0 ) 0 ) 0 ) 0 ) 0	) 0 ) 0 ) 0 ) 0 ) 0
0 0 0 0 0 0 0 0 0 0 0 0 0 0 0 0 0 0 0	0		0	- Yds 0 0 0 0 0 0 0	0 0 0 0 0 0 0 0 0	
0 0 0 0 0 0 0 0 0 0 0 0 0 0 0 0 0 0 0	0 0 0 0 0 0	<b>SpT</b> 0 0 0 0 0 0	0	0 0 0 0 0	0 0 0 0 0 0 0 0 0	0 0 0 0
Oct 16 Oct 25 Nov 1 Nov 8 Nov 22 Nov 22 Nov 29 Dec 6 Dec 13 Dec 20 Dec 27 Jan 3 <b>Totals</b>	Dec 29 Totals 2020 Te Date Sept 14	Sept 29 Oct 6 Oct 13 Oct 20 Oct 27 Nov 10 Nov 17 Nov 24 Nov 28 Dec 8 Dec 15 Dec 22	2019 At Date Sept 8 Sept 15 Sept 22 Sept 29	Nov 11 Nov 18 Nov 22 Dec 2 Dec 9 Dec 16 Dec 23 Dec 30 Totals	Date           Sept 6           Sept 16           Sept 23           Sept 30           Oct 7           Oct 14           Oct 22           Nov 4	2017 At Date Sept 10 Sept 17 Sept 24 Oct 1 Oct 15 Totals
Pit @ Cin Chi Ind	@ TB ennessee Opp @ Der Jax	Ten @ Hou @ Ari Stl Sea @ NO @ Can TB NO Car @ SF Jac	@ Ind	@ Cle Dal @ NO Bal @ GB Ari @ Ca @ TB	NO Cin @ Pit TB NYG @ Wa	GB
	W 7-9 Titan: W/L N W	L L L W	W/L L W	L L W W W	W/L U U U U W W S W	W/L W W
p p S p S S S S S P	p 16/4 s P/S p	P S S P P P P P P P P	p S S	p S S S S S S <b>16/11</b>	<b>P/S</b> p p S S S S S	<b>P/S</b> p p p p
1 2 0 1 5 0 2 7 2 1 3 1 3 1 <b>28</b>	0	1 1 4 1 0 3 2 2 1 0 1	<b>Tot</b> 4 1 1	2 2 3 2 3 4 3 1 <b>35</b>	1 0 1 4 1 2 2 4	Tot 0 2 1 2 5
0 2 0 2 6 2 1 1	0 6 Solo 0	0 1 0 1 0 2 0 0 0 0 0 0	Solo 1 0 1 0	2 1 2 1 0 0	1 0 3 1 1 1 4	0 1 0 2
1 0 1 3 0 0 1 0 0 2 0	1 18 <u>Asst</u> 0	1 0 4 0 3 0 2 1 0	<u>Asst</u> 3 1 0	0 2 0 1 3 3 1	1 1 1 1 1	1 1 0 F
0.0 0.0 0.0 0.0 0.0 0.0 0.0 0.0 0.0 0.0	0.0 0.5 Sk 0.0	0.0 0.0 0.0 0.0 0.0 0.0 0.0 0.0 0.0 0.0	0.0 0.0 0.0	0.0 0.0 1.0 0.0 0.0 0.5 0.0 <b>6.0</b>	0.0 0.0 0.5 0.0 1.0 1.0 2.0	0.0 0.0 0.0 0.0 Placed
0.0 0.0 0.0 0.0 0.0 0.0 0.0 0.0 0.0 0.0	0.0 <b>1.0</b>	0.0 0.0 0.0 0.0 0.0 0.0 0.0 0.0	- Yds 0.0 0.0 0.0 0.0	0.0 0.0 3.0 0.0 0.0 0.0 3.0 0.0 <b>35.0</b>	0.0 0.0 5.0 0.0 6.0 8.0 10.0	0.0 0.0 0.0 0.0
0 0 2 1 0 0 0 0 1 1 0 0 0 1 1 0 0 0 1 9	0 0 0 0 1 0 1 1 1	0 0 0 0 0 0 0 0 0 0 0 0	<b>QBP</b> 0 0 0	0 0 0 0 0 0 0 0 0 0	<b>QBP</b> 0 0 0 0 0 0 0 0 0 0 0 0 0 0 0 0 0 0 0	<b>QBP</b> 0 0 0 0 ed rese <b>0</b>
0 0 0 0 0 0 0 0 0 0 0 0 0 0 0 0 0 0 0	0 1 TFL 0	0 0 0 0 0 0 0 0 0 0 0 0 0 0 0	<b>TFL</b> 0 0 0	0 0 1 0 1 0 0 0 7	0 0 0 1 1 1 2	NA NA NA NA
0 0 0 0 0 0 0 0 0 0 0 0 0 0 0 0 0 0	0 0 Int - Y 0		<b>Int - Y</b> 0 0 0	0 0 0 0 0 1 0 1	0 0 0 0 0 0 0 0	Int - Y 0 0 0 0 0 0 0 0 0 0 0
0 0 0 0 0 0	0 /ds -T 0 0		0	6 0	0 0 0 0	0 0 0 0 , 2017
	0 0	0 0 0 0 0 0 0 0 0 0 0 0 0 1 0 1 0 1 0 0 0 0	<b>D</b> PD 0 0 0 0 0 0 0 0	0 0 0 0 0 0 0 0 0 0 0 0 0 0 0 1 0 0 0 1	<b>D PD</b> 0 0 0 0 0 0 0 0 0 0 0 0 0 0 0 0 0 0 0	0 1 0 1 0 0 0 0
) 0 ) 0 ) 1 ) 0 ) 0 ) 0 ) 0 ) 0	<b>b FF</b> <b>0</b> 0 <b>0</b> 0	0     0       0     0       0     0       0     0       1     0       1     0       1     0       1     0       0     0       0     0	) () ) () ) ()	1 0 ) 0	) 0 ) 0 ) 0 ) 0	1 0 1 0 0 0
0 0 0 0 0 0 0 0 0 0 0 0 0 0 0 0 0 0 0	0		<b>FR - 1</b> 0 0	0 0 0 0 0 0 0 0 0	FR - 1 0 0 0 0 0 0 0 0 0	<b>FR - 1</b> 0 0 0 0
0 0 0 0 0 0 0 0 0 0 0 0 0 0 0 0 0 0 0	0		Yds S 0 0 0	0 0 0 0 0 0 0 0 0	Yds S 0 0 0 0 0 0 0 0 0	Yds S 0 0 0 0 0
0 0 0 0 0 0 0 0 0 0 0 0 0 0 0 0 0 0 0	0	0 0 0 0 0 0 0 0 0 0 0 0	<b>5pT</b> 0 0 0	0 0 0 0 0 0 0 0 0	<b>5pT</b> 0 0 0 0 0 0 0	<b>5pT</b> 0 0 0 0

## **JACK CRAWFORD'S NFL STATISTICS**

REGU	LAR SEASON	1		ТАС	KLES						INT	ERCE	ΡΤΙΟΙ	NS		FUN	BLES	3	
Year	Team	GP	GS	Tot	Solo	Asst	Sk	Yds	QBP	TFL	No	Yds	Lg	TD	PD	FF	FR	Yds	SpT
2012	Oakland	4	0	3	2	1	0.0	0.0	NA	0	0	0	Ō	0	0	0	0	0	0
2013	Oakland	15	0	11	5	6	0.0	0.0	NA	1	0	0	0	0	0	0	0	0	4
2014	Dallas	6	0	8	6	2	2.0	10.0	NA	2	0	0	0	0	0	1	0	0	0
2015	Dallas	16	1	21	13	8	4.0	29.0	NA	7	0	0	0	0	0	0	0	0	0
2016	Dallas	16	10	25	13	12	3.5	14.5	NA	4	0	0	0	0	0	0	0	0	0
2017	Atlanta	4	0	5	3	2	0.0	0.0	NA	0	0	0	0	0	0	0	0	0	0
2018	Atlanta	16	11	35	19	16	6.0	35.0	NA	7	1	6	6	0	1	1	0	0	0
2019	Atlanta	16	4	24	6	18	0.5	1.0	NA	1	0	0	0	0	3	0	0	0	0
2020	Tennessee	16	9	28	20	8	2.0	28.0	9	3	0	0	0	0	0	1	0	0	0
NFL TO	otals	109	35	160	87	73	18.0	117.5	9	25	1	6	6	0	4	3	0	0	4

PLAY	OFFS			TAC	KLES						INT	ERCE	ΡΤΙΟ	NS		FUN	BLE	S	
Year	Team	GP	GS	Tot	Solo	Asst	Sk	Yds	QBP	TFL	No	Yds	Lg	TD	PD	FF	FR	Yds	SpT
2016	Dallas	1	0	1	0	1	0.0	0.0	NA	0	0	0	Ō	0	0	0	0	0	0
2017	Atlanta	0	0	0	0	0	0.0	0.0	NA	0	0	0	0	0	0	0	0	0	0
NFL T	otals	1	0	1	0	1	0.0	0.0	NA	0	0	0	0	0	0	0	0	0	0

#### Single-Game Highs

Tackles - 7 vs. Cleveland (12/6/20)

Sacks - 2 at Washington (11/4/18)

Tackles for Loss - 2 (Twice, last at Washington 11/4/18)

Forced Fumbles - 1 (Three times, last vs. Cleveland 12/6/20) Interceptions - 1 at Carolina (12/23/18)

Interception Return Yards - 6 at Carolina (12/23/18) Passes Defensed - 1 (Four times, last vs. New Orleans 11/28/19)

Special Teams Tackles - 2 at Houston (11/17/13)

#### Playoff Single-Game Highs

Tackles - 1 vs. Green Bay (1/15/17)

#### **Additional Career Statistics**

Punt Returns - 1 for -1 yard at N.Y. Giants (12/23/18)



COREY

WIDE RECEIVER • 6'3" • 209 LBS • COLLEGE: WESTERN MICHIGAN ACQUIRED: 1ST ROUND - 2017 • NFL EXPERIENCE (NFL/TITANS): 4/4 HOMETOWN: WHEATON, ILL.

GAMES PLAYED/GAMES STARTED: 56/48 (PLAYOFFS: 5/5)

PRO: The Titans selected Corey Davis with the fifth-overall pick in the 2017 NFL Draft, which was obtained in a 2016 trade with the Los Angeles Rams. During his first three seasons (2017-19), Davis led the Titans in total receptions (142), receiving yards (1,867) and receiving first downs (97), and his six touchdown catches tied for third place on the club. The 6-foot-3-inch, 209-pound wide receiver brings a complete skill set to his position, excelling in route running, making plays after the catch, and blocking. His 5,285 receiving yards at Western Michigan set an all-time FBS record, and he became the second player in FBS history to record 52 career receiving touchdowns. Davis became the highest drafted player from Western Michigan and the first first-rounder from the school since Jason Babin in 2004. The fifth pick was the highest selection ever used by the Titans/Oilers on a wide receiver by 11 slots, topping the 1998 choice of Kevin Dyson with the 16th pick.

#### **CAREER HIGHLIGHTS:**

· Davis' 2019 statistics included 43 receptions for 601 yards and a pair of touchdowns in 15 games. He added 68 yards and a touchdown on six receptions during the playoffs.

· In 2018, Davis led the Titans with 65 receptions, 891 receiving yards and four touchdowns. His yardage total ranked ninth among all AFC wide receivers.

• In a playoff game at New England on Jan. 13, 2018, Davis caught two touchdown passes to tie the franchise single-game postseason record (five previous times). He became the first player to accomplish the feat in the postseason since wide receiver Haywood Jeffires did so at Buffalo on Jan. 3, 1993. Davis was the first NFL rookie with two touchdown receptions in a playoff game since Panthers receiver Kelvin Benjamin on Jan. 10, 2015.

• In Week 1 of the 2017 season, Davis caught six passes for 69 yards. This reception total ranks second among all rookies in Week 1 games in the "Titans era" (1999-present).

· During his time at Western Michigan, Davis set an FBS all-time record with 5,285 career receiving yards.

· Davis set Western Michigan records for single-season touchdown receptions (19), single-game receiving yards (272), touchdown receptions in a bowl game (three), career receptions (332), career touchdown receptions (52) and career receiving yards (5,285).

#### **TITANS TIDBITS:**

· Davis and his six siblings survived a tough economic upbringing in Wheaton, III. While he has always maintained a loving relationship with his parents, Olasheni Timson and Michelle Davis, he made the decision as a high school junior to move into the home of Robin and Dan Graham, who became his legal guardians. Dan, Corey Davis' youth football coach, was an offensive lineman for the Tampa Bay Buccaneers. His son, Ryan Graham, played youth and high school football with Davis and currently plays quarterback at Northern Illinois.

· Davis' late brother, Titus, played football at Central Michigan and was signed by the Chargers as a rookie free agent in 2015. Titus also spent time with the Jets Bills and Bears

· One of Davis' favorite quotes is "Never die easy" by Walter Payton, who used the saying as the title to his autobiography.

#### CAREER TRANSACTIONS:

· The Wheaton, III., native was selected by the Titans in the first round (fifth overall) of the 2017 NFL Draft.

#### **SEASON RECAPS:**

2020 (14/12): Ranked second on the team with a career-best 984 receiving yards and career-high-tying 65 receptions. Established a new career high with five touchdown receptions in 2020. Has posted seven career 100yard receiving performances, including five in 2020 (at DEN, at CIN, at BAL, vs. CLE, vs. DET). Has led or tied for the team lead in receptions seven times in 2020 (at DEN, at MIN, vs. PIT, at CIN, vs. IND, at BAL, vs. CLE). Has led the team in receiving yards five times in 2020 (at DEN, at CIN, vs. IND, at BAL, vs. CLE). Posted career-highs with 11 catches and 182 receiving yards against Cleveland (12/6/20). Notched his 150th career reception and eclipsed the 2,000-yard career receiving mark against Jacksonville (9/20/20). Reached the 2,500-yard career receiving mark against Cleveland (12/6/20). Hauled in his 200th career reception and a career-long 75-yard touchdown catch against Detroit (12/20/20).

• At Denver (9/14), started at wide receiver and led the team with seven catches and 101 receiving yards. Extended the Titans' second touchdown drive with a seven-yard grab on third-and-two in the third quarter.

• Against Jacksonville (9/20), started at wide receiver and grabbed three receptions for 36 yards with a touchdown. Increased the lead to 14-0 with an acrobatic nine-yard touchdown catch in the back of the end zone in the first stanza. Reached 150 career receptions on his nine-vard touchdown catch and eclipsed the 2,000-yard career receiving mark on his 17-yard catch in the third quarter.

• At Minnesota (9/27), started at wide receiver and tied for the team lead with five catches for 69 yards. Hauled in a 38-yard reception over the middle down to the Vikings' eight-yard line setting up Derrick Henry's first touchdown in the third quarter. Kept a Titans' scoring drive alive with an eight-yard grab on third-and-two in the fourth quarter.

• Against Buffalo (10/13), missed the game while on reserve/COVID-19.

• Against Houston (10/18), missed the game while on reserve/COVID-19.

• Against Pittsburgh (10/25), started at wide receiver and tied for the team lead with six receptions for 35 yards with a touchdown. Got the Titans on the scoreboard with a four-yard touchdown catch on third-and-goal in the second quarter.

• At Cincinnati (11/1), started at wide receiver and led the team with eight receptions and 128 receiving yards with a touchdown. Hauled in a 27-yard catch down the left sideline in the first quarter. Got open in the end zone for a 12-yard, toe-drag touchdown in the final guarter.

• Against Chicago (11/8), started at wide receiver.

• Against Indianapolis (11/12), started at wide receiver and led the team with five receptions and 67 receiving yards. Extended the Titans' first touchdown drive with a 20-yard grab on third-and-two in the first quarter.

• At Baltimore (11/22), saw action as a reserve in his 50th career regular season game and led the team with five receptions and 113 receiving yards. Helped set up a Titans' field goal with a 50-yard reception along the right sideline in the third guarter.

• At Indianapolis (11/29), started at wide receiver and snared three receptions for 70 yards with all three of his catches resulting in first downs. Drew a 13-yard pass interference penalty on third-and-five and then on the next play hauled in a 21-yard catch to the Colts' four-yard line in the second quarter. Set up the Titans' fifth and final touchdown of the first half with a diving, 37-yard catch down to the Colts' one-yard line late in the second quarter.

• Against Cleveland (12/6), started at wide receiver and led the team with a career-best 11 receptions for a career-high 182 receiving yards with a touchdown. Became the first Titans player with 11 or more receptions in a game since Kendall Wright on Dec. 15, 2013. Reached the 2,500yard career receiving mark on his first reception. Got the Titans on the scoreboard with a leaping 17-yard touchdown grab in the second stanza. Set up the Titans' second touchdown with a 43-yard catch along the left sideline in the third quarter. Extended a Titans' touchdown drive in the fourth quarter with an 18-yard reception on fourth-and-11.

• At Jacksonville (12/13), started at wide receiver and snared three receptions for 34 yards.

• Against Detroit (12/20), started at wide receiver and led the team with 110 receiving yards on four catches with a touchdown. Answered the Lions' opening touchdown in the first stanza with a career-long 75-yard touchdown catch-and-run along the left sideline on the first play from scrimmage following the Detroit score. On his second catch of the day, he became the 17th player in franchise history to reach 200 career receptions. Extended the Titans' third touchdown drive with a seven-yard grab on third-and-four in the second quarter. Kept a Titans' scoring drive alive with a 14-yard catch on third-and-10 late in the second quarter.

• At Green Bay (12/27), started at wide receiver.

• At Houston (1/3), started at wide receiver and snared five receptions for 39 yards in the Titans' division-clinching victory. Kept the Titans' season-long 19-play scoring drive alive with a nine-yard grab on third-and-eight in the final stanza.

**2019** (15/11, 3/3): Played in 15 games with 11 starts at wide receiver and ranked second on the team with 601 receiving yards and 43 receptions to go along with two touchdowns. Started all three postseason contests at wide receiver and tied for the team lead with six catches for a teambest 68 receiving yards with a touchdown. Led or tied for the team lead in receptions four times (at ATL, vs. LAC, at HOU, at KC). Led the team in receiving yards twice (vs. LAC, at KC).

• Against Indianapolis (9/15), caught three passes for 38 yards. In the first quarter, recorded his 100th career catch on a six-yard grab. Set up the Titans' second touchdown with a 25-yard reception down to the Colts' three-yard line in the third quarter.

• At Atlanta (9/29), started at wide receiver and led the team with five catches for 91 yards with a touchdown. Extended the Titans' second touchdown drive with a 16-yard catch on third-and-15 in the first quarter. Increased the Titans lead to 24-7 with a 23-yard touchdown reception on third-and-five late in the second quarter.

• Against L.A. Chargers (10/20), started at wide receiver and tied for the team lead with six receptions for a team-best 80 receiving yards with a touchdown. Evened the score at 10-10 with an eight-yard touchdown catch late in the second quarter. Kept the Titans' final touchdown drive alive with a 38-yard catch-and-run reception on third-and-one in the final stanza.

• Against Kansas City (11/10), was inactive.

• Against Jacksonville (11/24), started at wide receiver and snared two receptions for 29 yards. Set up the Titans' opening touchdown with a 24-yard catch in the second quarter.

• At Oakland (12/8), started at wide receiver and grabbed two receptions for 34 yards. Helped set up the Titans' third touchdown with a 24-yard catch down to the Raiders' 13-yard line in the second quarter.

• Against Houston (12/15), played as a reserve at wide receiver and hauled in three passes for 57 yards. Helped set up the Titans first touchdown with a 16-yard reception in the third quarter.

• At Houston (12/29), started at wide receiver and tied for the team lead with four catches for 44 yards. Extended the Titans' second touchdown drive with a pair of third-down conversions: a 12-yard catch on third-and-nine and a five-yard grab to the Texans' one-yard line on third-and-two.

• At Baltimore (1/11), started at wide receiver and snared a touchdown. Extended the Titans lead to 21-6 by grabbing a three-yard touchdown pass from Derrick Henry out of the wildcat formation midway through the third stanza.

• At Kansas City (1/19), started at wide receiver and led the team with five catches and 65 receiving yards.

**2018** (16/16): Started all 16 games at wide receiver and led the team with 65 catches, 891 receiving yards and four receiving touchdowns which were all career-highs. Rushed six times for 55 yards. Led or tied for the team lead in receptions 10 times (at MIA, vs. HOU, vs. PHI, at BUF, at DAL, vs. NE, vs. NYJ, at NYG, vs. WAS, vs. IND). Led the team in receiving yards eight times (at MIA, at JAX, vs. PHI, at BUF, vs. NE, at HOU, at NYG, vs. IND). Posted two career 100-yard receiving performances (vs. PHI, vs. NE). Posted his first career regular season touchdown against Philadelphia (9/30/18).

• At Miami (9/9), led the team with six receptions and 62 receiving yards. Extended the Titans' first scoring drive with a 17-yard reception on thirdand-six in the first quarter. Kept the Titans' scoring drive alive with a

15-yard catch on third-and-nine on the first play of the fourth quarter.

• Against Houston (9/16), led the team with five receptions for 55 yards. Kept the Titans' second touchdown drive alive with a seven-yard catch on third-and-four late in the first quarter.

• At Jacksonville (9/23), snared two receptions for a team-high 34 yards. Kept the Titans' game-winning scoring drive alive with a 12-yard grab on third-and-five in the fourth quarter.

• Against Philadelphia (9/30), led the team with a career-best 161 receiving yards on a career-high nine receptions with his first career touchdown grab in the regular season. Became the third player in NFL history to score a touchdown in the final 10 seconds of overtime. Kept the Titans' initial scoring drive alive with a 28-yard grab on third-and-three in the first quarter. Extended the Titans' first touchdown drive with a 20-yard catch on third-and-one in the third stanza. Kickstarted a Titans' touchdown drive with a career-long 51-yard bomb from Marcus Mariota midway through the fourth quarter. Gave the Titans' 26-23 overtime victory with a leaping, 10-yard touchdown grab on third-and-10 with five seconds remaining in the extra session.

• At Dallas (11/5), led the team with six catches for 56 yards. Extended the Titans' initial touchdown drive with a 17-yard grab on third-and-nine in the opening quarter. Kept the Titans' final touchdown drive alive with an eight-yard catch on third-and-six in the fourth quarter.

• Against New England (11/11), led the team with seven catches and 125 receiving yards with a touchdown. Kickstarted the Titans' opening touchdown drive with a 24-yard grab over the middle. Increased the Titans lead to 14-3 with a 23-yard touchdown grab midway through the first quarter. Extended the Titans' third touchdown drive with a 20-yard reception on third-and-14 in the second quarter.

• At Houston (11/26), led the team with 96 receiving yards on four receptions, including a touchdown. On a 19-yard catch in the first quarter, reached the 1,000-yard receiving mark for his career. Took a reverse handoff from Derrick Henry and scampered 39 yards in the second quarter. Cut the Texans lead to 27-17 with a 48-yard touchdown catch on third-and-seven late in the third quarter.

• Against N.Y. Jets (12/2), snared three receptions for 42 yards with the game-winning touchdown. Gave the Titans a 26-22 lead with an 11-yard touchdown grab on third-and-seven with 36 seconds left in the game.

• At N.Y. Giants (12/16), tied for the team lead with three catches for a team-best 33 receiving yards. Converted a pair of third downs, an 11-yard catch on third-and-nine and a 17-yard reception on third-and-12, during the Titans' opening touchdown drive in the first quarter.

**2017** (11/9, 2/2): Played in 11 games with nine starts at wide receiver during his rookie campaign and recorded 34 receptions for 375 yards. Was inactive for five games. Started his first two career postseason contests and tied for the team lead with nine catches for 98 yards with a team-best two receiving touchdowns. Tied for the team lead in receptions twice in 2017 (at IND, vs. LAR). Led the team in receiving yards once in 2017 (vs. LAR). Appeared in his first career NFL game against Oakland (9/10/17). Made his first career NFL start at Jacksonville (9/17/17).

• Against Oakland (9/10), played as a reserve at wide receiver in his NFL debut and finished second on the team with six receptions for 69 yards. In the team's "Titans era" (1999-2017), his reception total ranks second among all rookies in Week 1 games. Only Tajaé Sharpe had more, with seven catches (9/11/16). Only Sharpe (76 yards) and Kenny Britt (85 yards on 9/10/09) had more receiving yards than Davis in a rookie Week 1 debut. Registered his first career reception and extended the Titans' opening touchdown drive with a leaping 23-yard catch down the right sideline on third-and-eight in the first quarter.

• At Jacksonville (9/17), made his first career start at wide receiver and caught one pass for four yards before leaving the game in the second quarter with an injury.

• Against Baltimore (11/5), returned to the lineup as a starter at wide receiver and snared two receptions for 28 yards. Helped set up the Titans' first touchdown of the afternoon with a 23-yard, toe-drag reception along the right sideline in the first quarter.

• At Pittsburgh (11/16), started at wide receiver and grabbed three receptions for 27 yards. Extended the Titans' first touchdown drive with a 15-yard, toe-drag reception along the sideline in the first quarter.

• At Indianapolis (11/26), started at wide receiver and tied for the team lead with four receptions for 39 yards. Hauled in a leaping 19-yard reception during the Titans' game-winning touchdown drive in the fourth guarter.

• Against Los Angeles Rams (12/24), started at wide receiver and tied for the team lead with six receptions for a team-best 91 receiving yards.

Extended the Titans' opening scoring drive with a leaping, 18-yard catch on third-and-six. Hauled in a season-long 37-yard reception.

• At Kansas City (1/6), started at wide receiver and hauled in four passes for 35 yards in his first career postseason game.

• At New England (1/13), started at wide receiver and grabbed five passes for 63 yards with his first two career touchdowns. Gave the Titans a 7-0 lead with an acrobatic, one-handed 15-yard touchdown catch with 1:14 left to play in the opening quarter. Kept the Titans' final touchdown drive alive with a 17-yard catch on fourth-and-11. Got open in the corner of the end zone and hauled in an 11-yard touchdown reception with 1:55 left to play in the fourth quarter.

#### COLLEGE:

• In four seasons at Western Michigan (2013-16), Davis played and started 50 games. He registered 332 career receptions for 5,285 yards and 52 touchdowns, setting the Mid-American Conference record in each category and becoming the only player in FBS history with 300 catches, 5,000 yards and 50 touchdowns. His 5,285 career receiving yards were the most in FBS history, and he ended his career ranked second all-time in FBS history with 52 career receiving touchdowns (60 by Jarett Dillard). Davis' 332 career receptions ranked fourth all-time in FBS annals.

• As a senior (2016), played and started 13 games and set career highs with 97 receptions, 1,500 receiving yards and 19 touchdowns. He helped his team win the MAC and go undefeated until a Cotton Bowl loss. He had five games of 100-plus yards and six games of two or more receiving touchdowns. His receiving yardage total ranked seventh in FBS, while his reception total was eighth. Named a Biletnikoff Award semifinalist and earned All-American honors from Associated Press (first-team), FWAA (first-team), Phil Steele (first-team), USA Today, Sporting News and Sports Illustrated. Named Mid-American Conference Offensive Player of the Year. At Ball State (11/1), posted 12 catches for a WMU-record 272 yards with three touchdowns and was named MAC Player of the Week.

• As a junior (2015), played and started 13 games and caught 90 passes for 1,436 yards and 12 touchdowns. Finished fifth in the nation and second in the MAC in receiving yards, and his 6.9 receptions per game ranked third in the league and 11th nationally. He ended the season with seven consecutive 100-yard games and nine total for the year and was named first-team AlI-MAC.

As a sophomore (2014), finished with 78 receptions for 1,408 yards and 15 touchdowns in 12 games (all starts). Ranked seventh in the nation and first in the MAC in receiving yards. Named first-team All-MAC and Phil Steele first-team All-MAC. Went over 100 yards receiving in eight games.
As a freshman (2013), played and started 11 games and set WMU freshman records for receiving yards (941), receptions (67) and 100-yard games (five). Named MAC Freshman of the Year, earned Freshman All-America honors from FWAA and College Football News, and was a second-team All-MAC selection.

• Majored in sports management at Western Michigan.

#### **PERSONAL:**

• Attended Wheaton-Warrenville (III.) High School, where he totaled 45 receptions and six receiving touchdowns as a senior. He added three touchdowns on returns and was named all-conference and all-area.

• Follow Davis on Twitter at @c\_davis\_81, on Instagram at @coreydavis84, and on Snapchat at coreydavis3.

• List of favorites: (TV show) "Game of Thrones"; (movie) "Friday Night Lights"; (musician) Future; (athlete as a child) Walter Payton; (food) deep dish pizza; and (song on his pregame playlist) "Over" by Drake.

· Born Corey Damon Davis on Jan. 11, 1995 in Chicago, Ill.

COREY DAVIS' GAME-BY-GAME																				
2017 Tennessee Titans					RECEIVING						2019 Tennessee Titans									
Date		Орр.	W/L	P/S	No	Yds	Avg	Lg	TD	Date		Opp.	W/L	P/S	No	Yds	Avg	Lg	TD	
Sept 10		Oak	L	р	6	69	11.5	23	0	Sept 8	@	Cle	W	S	0	0	-	0	0	
Sept 17	@	Jax	W	S	1	4	4.0	4	0	Sept 15	_	Ind	L	р	3	38	12.7	25	0	
Sept 24	-	Sea	W	IA						Sept 19	@	Jax	L	S	3	44	14.7	19	0	
Oct 1	0	Hou	L	IA						Sept 29	@	Atl	W	S	5	91	18.2	23t	1	
Oct 8	0	Mia	L	IA						Oct 6	0	Buf	L	р	2 3	28	14.0	23	0	
Oct 16 Oct 22	0	Ind Cle	W	IA IA						Oct 13 Oct 20	@	Den LAC	L W	p S	3 6	36 80	12.0 13.3	18 38	0 1	
Nov 5	@	Bal	W	S	2	28	14.0	23	0	Oct 20 Oct 27		TB	W	S	2	00 9	4.5	30 8	0	
Nov 12		Cin	W	S	4	48	14.0	23 19	0	Nov 3	@	Car	L	S	4	48	12.0	18	0	
Nov 12	@	Pit	Ľ	S	3	27	9.0	15	0	Nov 10	w	KC	Ŵ	IA	7	40	12.0	10	0	
Nov 16	@	Ind	Ŵ	S	4	39	9.8	19	0	Nov 24		Jax	Ŵ	S	2	29	14.5	24	0	
Dec 3	e	Hou	Ŵ	S	2	12	6.0	13	Õ	Dec 1	@	Ind	W	S	1	23	23.0	23	0 0	
Dec 10	@	Ari	Ľ	p	3	29	9.7	22	0	Dec 8	@	Oak	W	S	2	34	17.0	24	0	
Dec 17	0	SF	Ĺ	S	3	28	9.3	13	0	Dec 15	0	Hou	L	р	3	57	19.0	22	0	
Dec 24	-	LAR	L	S	6	91	15.2	37	0	Dec 22		NO	L	Ś	3	40	13.3	22	0	
Dec 31		Jax	W	S	0	0	-	0	0	Dec 29	0	Hou	W	S	4	44	11.0	16	0	
Totals			9-7	11/9	34	375	11.0	37	0	Totals			9-7	15/11	43	601	14.0	38	2	
Playoffs	_									Playoffs	_									
Jan 6	@	KC	W	S	4	35	8.8	13	0	Jan 4	@	NE	W	S	0	0	-	0	0	
Jan 13	0	NE	L	S	5	63	12.6	17	2	Jan 11	@	Bal	W	S	1	3	3.0	3t	1	
Totals			1-1	2/2	9	98	10.9	17	2	Jan 19 Totals	0	KC	2-1	S 3/3	5 6	65 68	13.0 <b>11.3</b>	22 22	01	
2018 Ten	nocco	o Titans			RF	CEIVING				TOLDIS			2-1	3/3	0	00	11.9	22	1	
Date	110330	Opp.	W/L	P/S				Lg	TD	2020 Ten	nesse	e Titans			RECEIVING					
Sept 9	@	Mia	L	S	6	62	10.3	18	0	Date		Opp.	W/L	P/S	No	Yds	Avg	Lg	TD	
Sept 16	Ŭ	Hou	W	S	5	55	11.0	18	0	Sept 14	@	Den	W	S	7	101	14.4	23	0	
Sept 23	@	Jax	W	S	2	34	17.0	22	0	Sept 20		Jax	W	S	3	36	12.0	17	1	
Sept 30		Phi	W	S	9	161	17.9	51	1	Sept 27	@	Min	W	S	5	69	13.8	38	0	
Oct 7	@	Buf	L	S	4	49	12.3	23	0	Oct 13		Buf	W	R/C						
Oct 14		Bal	L	S	1	24	24.0	24	0	Oct 18		Hou	W	R/C						
Oct 21	@	LAC	L	S	3	10	3.3	5	0	Oct 25	~	Pit	L	S	6	35	5.8	7	1	
Nov 5	@	Dal	W	S	6	56	9.3	17	0	Nov 1	@	Cin	L	S	8	128	16.0	27	1	
Nov 11	0	NE	W	S S	7	125	17.9	27 23	1 0	Nov 8 Nov 12		Chi	W	S	0	0 67	-	0	0 0	
Nov 18	@	Ind Hou	L	s S	2 4	30 96	15.0 24.0	23 48t	1	Nov 12 Nov 22	0	Ind Bal	L W	р	5 5	67 113	13.4 22.6	20 50	0	
Nov 26 Dec 2	@	NYJ	W	S	4	90 42	24.0 14.0	40L 22	1	Nov 22 Nov 29	@ @	Ind	W	p S	3	70	22.0	37	0	
Dec 2 Dec 6		Jax	W	S	2	42 21	14.0	13	0	Dec 6	w	Cle	L	S	11	182	23.3 16.5	43	1	
Dec 0 Dec 16	@	NYG	W	S	2	33	11.0	17	0	Dec 0 Dec 13	@	Jax	W	S	3	34	10.3	19	0	
Dec 10 Dec 22	<i>w</i>	Was	Ŵ	S	3	45	15.0	16	0	Dec 10 Dec 20	w.	Det	Ŵ	S	4	110	27.5	75t	1	
Dec 30		Ind	Ľ	S	5	48	9.6	18	0	Dec 27	@	GB	Ľ	S	0	0	-	0	0	
Totals			9-7	16/16	65	891	13.7	51	4	Jan 3	@	Hou	Ŵ	S	5	39	7.8	19	0	
					-				-	Totals	J		11-5	14/12	65	984	15.1	75t	5	

COREY DAVIS' NFL STATISTICS														
REGU	LAR SEASON				REC	EIVING								
Year	Team	GP	GS	No	Yds	Avg	Lg	TD	Att	Yds	Avg	Lg	TD	
2017	Tennessee	11	9	34	375	11.0	37	0	0	0	-	Ō	0	
2018	Tennessee	16	16	65	891	13.7	51	4	6	55	9.2	39	0	
2019	Tennessee	15	11	43	601	14.0	38	2	0	0	-	0	0	
2020	Tennessee	14	12	65	984	15.1	75t	5	0	0	-	0	0	
NFL Totals		56	48	207	2,851	13.8	75t	11	6	55	9.2	39	0	
PLAY	OFFS				REC	EIVING			RUSHING					
Year	Team	GP	GS	No	Yds	Avg	Lg	TD	Att	Yds	Avg	Lg	TD	
2017	Tennessee	2	2	9	98	10.9	17	2	0	0	-	0	0	
2019	Tennessee	3	3	6	68	11.3	22	1	0	0	-	0	0	
NFL Totals		5	5	15	166	11.1	22	3	0	0	-	0	0	

#### Single-Game Highs

Receptions - 11 vs. Cleveland 12/6/20) Receiving Yards - 182 vs. Cleveland 12/6/20) Long Reception - 51 vs. Philadelphia (9/30/18) Touchdowns - 1 (11 times, last vs. Detroit 12/20/20)

#### Playoff Single-Game Highs

Receptions - 5 (Twice, last at Kansas City 1/19/20) Receiving Yards - 65 at Kansas City (1/19/20) Long Reception - 22 at Kansas City (1/19/20) Touchdowns - 2 at New England (1/13/18)

#### Additional Career Statistics

Misc. Tackles - 1 (2017), 1 (2018), 1 (2019), **1 (2020)** Forced Fumble - 1 (2018)



DAVIS

OFFENSIVE LINEMAN = 6'3" = 316 LBS = COLLEGE: CHARLOTTE ACQUIRED: 3RD ROUND - 2019 = NFL EXPERIENCE (NFL/TITANS): 2/2 HOMETOWN: ASHBURN, VA.

GAMES PLAYED/GAMES STARTED: 29/28 (PLAYOFFS: 3/3)

**PRO:** The Titans selected Nate Davis in the third round (82nd overall) of the 2019 NFL Draft. The 6-foot-3-inch, 316-pounder brings quick feet and physicality to the trenches of the offensive line. The Ashburn, Va., native appeared in 13 games with 12 starts at right guard as a rookie, and also started all three postseason contests in 2019.

#### **CAREER HIGHLIGHTS:**

• As a rookie in 2019, Davis appeared in 13 games with 12 starts at right guard, assuming starting duties in Week 5. Davis also started all three playoff games.

#### **TITANS TIDBITS:**

• Growing up, Davis was 'always a pretty big kid.' He played on the offensive or defensive line during Pop Warner, and estimates that in the fourth grade he weighed around 200 pounds.

• Davis was invited to the 2019 Senior Bowl, which he credits for helping him during the draft process. He went head-to-head with defensive linemen from larger conferences, and as an athlete from a smaller conference, he credits his performance at the Senior Bowl for helping put his name into the conversation ahead of the draft.

• Davis' father purchased him a fishing rod as a child and would take him to the pond near their home in Ashburn, Va., to fish and relax.

• Davis is a car enthusiast who has a knack for identifying the year, make and model of a car. He lists his dream car as a Rolls-Royce.

#### CAREER TRANSACTIONS:

• The Ashburn, Va., native was selected by the Titans in the third round (82nd overall) of the 2019 NFL Draft.

#### **SEASON RECAPS:**

#### 2020 (16/16 - Tennessee):

• At Denver (9/14), started at right guard and was a part of an offensive front that allowed the Titans to amass 377 total yards. Member of a line that allowed just one sack on 43 pass attempts.

• Against Jacksonville (9/20), started at right guard and helped the offense post 354 total yards.

• At Minnesota (9/27), started at right guard and was a member of an offensive front that allowed the Titans to collect 134 yards on the ground.

• Against Buffalo (10/13), started at right guard and was a part of an offensive line that blocked for Titans' rushers to gain 139 yards on the ground while not allowing a sack on 28 pass attempts.

• Against Houston (10/18), started at right guard and helped the offense become the first unit in NFL history to have a passer reach 350 yards (364 by Ryan Tannehill) and a rusher reach 200 yards (212 by Derrick Henry) in a game.

• Against Pittsburgh (10/25), started at right guard.

• At Cincinnati (11/1), started at right guard and blocked for Titans' rushers to gain 218 yards on 29 carries.

• Against Chicago (11/8), started at right guard.

• Against Indianapolis (11/12), started at right guard and helped open holes for Titans' ball carriers to gain 157 rushing yards on 32 carries (4.9 avg.).

• At Baltimore (11/22), started at right guard and helped open holes for Titans' ball carriers to gain 173 yards on the ground.

• At Indianapolis (11/29), started at right guard and blocked for Titans' rushers to gain 229 yards on 45 carries. Member of an offensive front that allowed just one sack on 22 pass attempts.

• Against Cleveland (12/6), started at right guard.

• At Jacksonville (12/13), started at right guard and helped open holes

for Titans' rushers to gain 249 yards on the ground, including a 215-yard performace by Derrick Henry.

Against Detroit (12/20), started at right guard and helped block for Titans' ball carriers to gain 195 yards and score three touchdowns on the ground.
At Green Bay (12/27), started at right guard.

• At Houston (1/3), started at right guard and blocked for Derrick Henry to gain a franchise-record 250 rushing yards in the Titans' division-clinching victory and in the process become the eighth player in NFL history to eclipse 2,000 rushing yards in a season.

**2019** (13/12, 3/3): Played in 13 games with 12 starts at right guard and helped Derrick Henry lead the NFL with 1,540 rushing yards. Was inactive for the first three regular season contests. Started all three postseason contests at right guard. Appeared in his first career NFL contest at Atlanta (9/29/19). Made his first career NFL start against Buffalo (10/6/19).

At Atlanta (9/29), made his NFL debut as a reserve at right guard. Was a part of an offensive front that did not allow a sack on 27 pass attempts, while opening holes for Titans' ball carriers to gain 138 yards on the ground.
Against Buffalo (10/6), started his first career NFL contest at right guard.

• Against Kansas City (11/10), started at right guard and helped open holes for Titans' rushers to gain 225 yards on the ground.

• Against Jacksonville (11/24), started at right guard and blocked for Titans' ball carriers to gain 219 rushing yards.

• At Indianapolis (12/1), started at right guard and helped open holes for Derrick Henry to collect 149 rushing yards on 26 carries.

• At Oakland (12/8), started at right guard and was a part of an offensive front that blocked for Titans' ball carriers to gain 161 yards on the ground, while also not allowing a sack on 27 pass attempts.

• Against Houston (12/15), started at right guard and was a member of an offensive line that opened holes for Titans' rushers to gain 163 yards on the ground.

• Against New Orleans (12/22), started at right guard and helped the Titans amass 149 rushing yards on 26 carries.

• At Houston (12/29), started at right guard and was a part of an offensive front that blocked for Derrick Henry to amass 211 yards on the ground and become the NFL's leading rusher in 2019.

• At New England (1/4), started at right guard in his first career postseason game and was a member of an offensive front that opened holes for Derrick Henry to collect 182 yards on the ground.

• At Baltimore (1/11), started at right guard and was a part of an offensive line that blocked for Derrick Henry to collect a franchise postseason record 195 rushing yards.

#### COLLEGE:

• In four seasons at Charlotte (2015-18), Davis appeared in 41 career games with 37 starts. A four-year starter on the offensive line, Davis started at guard from 2015-17 before switching to right tackle for his senior season in 2018.

• As a senior (2018), appeared in eight games with seven starts at tackle. Blocked for the league's fifth-best rushing attack which averaged 159.9 yards per game. Helped create lanes for running back Benny LeMay to record a 1,000-yard season. Earned First Team All-C-USA recognition by Phil Steele and Second Team All-C-USA recognition by the league's coaches. Named Charlotte's Best Offensive Player for 2018 by SB Nation. • As a junior (2017), started all 12 games at right guard. Helped the 49ers rushing offense rank eighth in C-USA, averaging 166.2 yards per game. Was part of an offensive line that ranked fifth in sacks allowed with 22. Earned Honorable Mention All-C-USA honors.

As a sophomore (2016), saw action in nine games with eight starts at

right guard and helped the 49ers run game rank sixth in C-USA averaging 176.2 yards per game. Earned Honorable Mention All-C-USA honors.

• As a freshman (2015), appeared in all 12 games with 10 starts at right guard.

Redshirted in 2014.

Majored in Africana studies and minored in American studies at Charlotte.

#### **PERSONAL:**

• Attended Stone Bridge (Va.) High School and was a first-team all-state and 5A North All-Region First Team lineman. Davis was a four-year letterman in high school.

• Helped lead the Bulldogs to a Liberty District Championship as a senior in 2014.

• In 2013, he was named team MVP, captain, and first-team All-Liberty conference en route to helping the Bulldogs win the Virginia AAA Div. 5 Championship.

· Has one older sister, Kimberley.

Son of Ken and Natalie Davis.

• Follow Davis on Twitter at @Nate\_Davis73.

Follow Davis on Instagram at @Nate.Davis64.

• List of favorites: (TV show) "Black-ish"; (movie) "The Dark Knight"; (musician) Drake; (food) chicken wings; and (dessert) ice cream.

• Born Nathaniel Matthew Eugene Davis on Sept. 23, 1996 in York, Maine.

## NATE DAVIS' NFL STATISTICS

REGU	LAR SEASON		
Year	Team	GP	GS
2019	Tennessee	13	12
2020	Tennessee	16	16

 2020
 Tennessee
 16
 16

 NFL Totals
 29
 28

#### **PLAYOFFS**

Year	Team	GP	GS	
2019	Tennessee	3	3	
NFL T	otals	3	3	

#### Starts Breakdown:

2019 - RG 12 (Playoffs - RG 3); 2020 - RG 16

#### **Additional Career Statistics**

Misc. Tackles - 3 (2019)



DICKERSON

DEFENSIVE END = 6'5" = 292 LBS = COLLEGE: UCLA ACQUIRED: FREE AGENT - 2018 = NFL EXPERIENCE (NFL/TITANS): 3/3 HOMETOWN: SAN MATEO, CALIF. GAMES PLAYED/GAMES STARTED: 18/0 (PLAYOFFS: 3/0)

**PRO:** The Titans signed Matt Dickerson as a rookie free agent following the 2018 NFL Draft. He has appeared in 11 games, including three postseason contests in his first two NFL campaigns. The 6-foot-5-inch, 292-pounder is an athletic defensive lineman with good size that moves well along the line of scrimmage. In four seasons at UCLA, Dickerson saw action in 44 games and notched 97 tackles, seven tackles for loss, four passes defensed and 1.5 sacks.

#### TITANS TIDBITS:

• Dickerson originally committed to play for Notre Dame. However, his father, Clarence, was diagnosed with prostate cancer before he left for South Bend. Dickerson decided to stay in-state to play for the Bruins to be an hour flight from home rather than across the country. His father is in remission.

• Dickerson's father, Clarence, played college football at Henderson State (Ark.).

• Dickerson has a twin sister named Megan.

#### CAREER TRANSACTIONS:

 The San Mateo, Calif., native was signed by the Titans as an undrafted free agent on May 11, 2018.

- Released by the Titans on Oct. 19, 2019.
- Signed by the Titans as a free agent on Oct. 22, 2019.
- Released by the Titans on Oct. 26, 2019.
- Signed by the Titans as a free agent on Oct. 29, 2019.

#### **SEASON RECAPS:**

#### 2020 (10/0):

- At Denver (9/14), saw action as a reserve on the defensive front.
- Against Jacksonville (9/20), played as a reserve at defensive end.
- At Minnesota (9/27), was inactive.
- Against Buffalo (10/13), saw action as a reserve on the defensive front and tallied two tackles.

• Against Houston (10/18), was inactive.

- Against Pittsburgh (10/25), was inactive.
- At Cincinnati (11/1), was inactive.
- Against Chicago (11/8), was inactive.
- Against Indianapolis (11/12), was inactive.

• At Baltimore (11/22), entered the lineup as a reserve at defensive end and totaled two tackles.

• At Indianapolis (11/29), played as a reserve at defensive end and recorded a tackle and a guarterback pressure.

• Against Cleveland (12/6), saw action as a reserve at defensive end and tallied a tackle.

• At Jacksonville (12/13), played as a reserve at defensive end and notched a career-best three tackles.

• Against Detroit (12/20), saw action as a reserve at defensive end.

• At Green Bay (12/27), played as a reserve at defensive end and registered a tackle. Combined with Teair Tart to stop Aaron Jones for no gain on a rush off right guard in the third stanza.

• At Houston (1/3), saw action as a reserve at defensive end in the Titans' division-clinching victory.

2019 (5/0, 3/0): Saw action as a reserve in five games and posted two tackles, a quarterback pressure and a stop for loss. Was inactive for nine games. Saw action in all three postseason contests and notched a tackle.
Against Indianapolis (9/15), played as a reserve on the defensive front and tallied a quarterback pressure.

• Against Buffalo (10/6), saw action as a reserve on the defensive front and

notched a tackle.

• Against New Orleans (12/22), played as a reserve at defensive end and produced a tackle for loss. Teamed with Rashaan Evans to stonewall Latavius Murray for a one-yard loss on a rush off left guard in the final quarter.

• At New England (1/4), made his postseason debut as a reserve on the defensive front and posted a tackle.

• At Baltimore (1/11), saw limited action as a reserve at defensive end.

• At Kansas City (1/19), played limited snaps as a reserve on the defensive front.

**2018 (3/0):** Played in three games as a rookie and collected three tackles. Was inactive for 12 games and did not play in another contest. Saw action in his first career NFL game at Jacksonville (9/23/18).

At Jacksonville (9/23), made his NFL debut as a reserve at defensive end.
Against Baltimore (10/14), played as a reserve on the defensive front and amassed a tackle.

• Against Indianapolis (12/30), saw his first action since Week 6 as a reserve on the defensive front and registered two tackles.

#### COLLEGE:

• Appeared in 44 games with 16 starts over four seasons at UCLA and totaled 97 tackles, seven tackles for loss, four passes defensed and 1.5 sacks.

• As a senior (2017), started all seven games he saw action in before missing the remainder of the season due to injury. Recorded 21 tackles and a tackle for loss on the season. Posted a season-high five tackles three times as a senior, against Texas A&M (9/3), at Stanford (9/23) and at Arizona (10/14).

• As a junior (2016), appeared in 12 contests with eight starts along the defensive line and totaled 37 tackles and 1.5 tackles for loss. Notched a single-game career-high seven tackles at Washington State (10/15).

• As a sophomore (2015), saw action in all 13 games with one start and tallied 38 tackles, four tackles for loss, four passes defensed and a sack. Earned second-team Academic All-Conference recognition.

• As a freshman (2014), played in 12 contests as a reserve on the defensive front and on special teams. Credited with one tackle, a half tackle for loss and a half sack.

· Graduated from UCLA in 2017 with a degree in political science.

#### **PERSONAL:**

• Attended Juniperro Serra (Calif.) High School and played football for the first time as a freshman.

- · Son of Clarence and Pamela Dickerson.
- His hobbies include fishing and golfing.
- Follow Dickerson on Twitter at @doublemdicky.
- · Follow Dickerson on Instagram at @mattdicky.

· Born Matthew Miller Dickerson on Nov. 9, 1995 in San Francisco, Calif.

## MATT DICKERSON'S DEFENSIVE GAME-BY-GAME

2018 Ter																			Nov 24	Jax	W	IA															
Date	Орр		P/S	Tot S	olo A	sst	Sk	- Yds	QBP	TFL	Int - ۱	/ds -	TD I	PDF	FF	- R - Y	'ds S	зрТ	Dec 1	@ Ind	W	IA															
Sept 9	@ Mia	LD																	Dec 8	@ Oak	W	IA															
Sept 16	Hou	W	IA																Dec 15	Hou	L	IA															
Sept 23	@ Jax	W	р	0	0	0	0.0	0.0	0	0	0	0	0	0	0	0	0	0	Dec 22	NO	L	р	1	1	0	0.0	0.0	0	1	0	0	0	0	0	0	0	0
Sept 30	Phi	W	IA																Dec 29	@ Hou	W	IA															
Oct 7	@ Buf	L	IA																Totals		9-7	5/0	2	2	0	0.0	0.0	1	1	0	0	0	0	0	0	0	0
Oct 14	Bal	L	р	1	0	1	0.0	0.0	0	0	0	0	0	0	0	0	0	0	Playoff	6																	
Oct 21	@ LAC	L	IA																Jan 4	@ NE	W	р	1	0	1	0.0	0.0	0	0	0	0	0	0	0	0	0	0
Nov 5	@ Dal	W	IA																Jan 11	@ Bal	W	p	0	0	0	0.0	0.0	0	0	0	0	0	0	0	0	0	0
Nov 11	NE	W	IA																Jan 19	@ KC	L	p	0	0	0	0.0	0.0	0	0	0	0	0	0	0	0	0	0
Nov 18	@ Ind	L	IA																Totals		2-1	3/0	1	0	1	0.0	0.0	0	0	0	0	0	0	0	0	0	0
Nov 26	@ Hou	L	IA																																		
Dec 2	NYJ	W	IA																2020 Te	nnessee	Titans	6															
Dec 6	Jax	W																	Date	Орр	W/L	P/S	Tot S	Solo /	Asst	Sk	- Yds	QBP	TFL	Int - Y	íds -	TD F	PD I	FF F	FR - Y	ds S	рT
Dec 16	@ NYG	W	IA																Sept 14	@ Den	W	р	0	0	0	0.0	0.0	0	0	0	0	0	0	0	0	0	0
Dec 22	Was	W	IA																Sept 20	Jax	W	p	0	0	0	0.0	0.0	0	0	0	0	0	0	0	0	0	0
Dec 30	Ind	L	р	2	2	0	0.0	0.0	0	0	0	0	0	0	0	0	0	0	Sept 27	@ Min	W	IÀ															
Totals		9-7	3/0	3	2	1	0.0	0.0	0	0	0	0	0	0	0	0	0	0	Oct 13	Buf	W	р	2	0	2	0.0	0.0	0	0	0	0	0	0	0	0	0	0
																			Oct 18	Hou	W	IÀ															
2019 Ter	nessee	Titan	S																Oct 25	Pit	L	IA															
Date	Орр	W/L	P/S	Tot S	olo A	sst	Sk	- Yds	QBP	TFL	Int - ۱	/ds -	TD I	PD F	FF	R - Y	′ds S	ЗрТ	Nov 1	@ Cin	L	IA															
Sept 8	@ Cle	W	IA																Nov 8	Chi	W	IA															
Sept 15	Ind	L	р	0	0	0	0.0	0.0	1	0	0	0	0	0	0	0	0	0	Nov 12	Ind	L	IA															
Sept 19	@ Jax	L	IA																Nov 22	@ Bal	W	р	2	1	1	0.0	0.0	0	0	0	0	0	0	0	0	0	0
Sept 29	@ Atl	W	IA																Nov 29	@ Ind	W	p	1	0	1	0.0	0.0	1	0	0	0	0	0	0	0	0	0
Oct 6	Buf	L	р	1	1	0	0.0	0.0	0	0	0	0	0	0	0	0	0	0	Dec 6	Cle	L	p	1	0	1	0.0	0.0	0	0	0	0	0	0	0	0	0	0
Oct 13	@ Den	L	IA																Dec 13	@ Jax	W	p	3	3	0	0.0	0.0	0	0	0	0	0	0	0	0	0	0
Oct 20	LAC		NOR																Dec 20	Det	W	p	0	0	0	0.0	0.0	0	0	0	0	0	0	0	0	0	0
Oct 27	TB	W	NOR																Dec 27	@ GB	L	p	1	0	1	0.0	0.0	0	0	0	0	0	0	0	0	0	0
Nov 3	@ Car	L	р	0	0	0	0.0	0.0	0	0	0	0	0	0	0	0	0	0	Jan 3	@ Hou	W	p	0	0	0	0.0	0.0	0	0	0	0	0	0	0	0	0	0
Nov 10	KC	W	р	0	0	0	0.0	0.0	0	0	0	0	0	0	0	0	0	0	Totals		11-5	10/0	10	4	6	0.0	0.0	1	0	0	0	0	0	0	0	0	0
																			1																		

## **MATT DICKERSON'S NFL STATISTICS**

REGU	LAR SEASON			ТАС	KLES						INT	ERCE	ΡΤΙΟΙ	NS		FUN	BLE	S	
Year	Team	GP	GS	Tot	Solo	Asst	Sk	Yds	QBP	TFL	No	Yds	Lg	TD	PD	FF	FR	Yds	SpT
2018	Tennessee	3	0	3	2	1	0.0	0.0	0	0	0	0	Ō	0	0	0	0	0	0
2019	Tennessee	5	0	2	2	0	0.0	0.0	1	1	0	0	0	0	0	0	0	0	0
2020	Tennessee	10	0	10	4	6	0.0	0.0	1	0	0	0	0	0	0	0	0	0	0
NFL T	otals	18	0	15	8	7	0.0	0.0	2	1	0	0	0	0	0	0	0	0	0


PLAY	OFFS			TAC	KLES						INT	ERCE	ΡΤΙΟ	NS		FUN	/BLE	S	
Year	Team	GP	GS	Tot	Solo	Asst	Sk	Yds	QBP	TFL	No	Yds	Lg	TD	PD	FF	FR	Yds	SpT
2019	Tennessee	3	0	1	0	1	0.0	0.0	0	0	0	0	0	0	0	0	0	0	0
NFL T	otals	3	0	1	0	1	0.0	0.0	0	0	0	0	0	0	0	0	0	0	0

Single-Game Highs

#### Playoff Single-Game Highs

Tackles - 1 at New England (1/4/20)

Tackles - 3 at Jacksonville (12/13/20) Quarterback Pressures - 1 (Twice, last at Indianapolis 11/29/20) Tackles for Loss - 1 vs. New Orleans (12/22/19)



**JAMIL DOUGLAS** 

GUARD • 6'4" • 309 LBS • COLLEGE: ARIZONA STATE ACQUIRED: FREE AGENT - 2018 • NFL EXPERIENCE (NFL/TITANS): 3/2 HOMETOWN: CYPRESS, CALIF. GAMES PLAYED/GAMES STARTED: 46/11 (PLAYOFFS: 3/0)

**PRO:** The Titans signed offensive lineman Jamil Douglas to the practice squad during Week 5 of the 2018 season. The 6-foot-4-inch, 309-pounder was originally drafted by the Miami Dolphins in the fourth round (114th overall) of the 2015 NFL Draft and has also spent time with the New England Patriots, Atlanta Falcons and Indianapolis Colts. He appeared in 15 games with four starts at right guard and one at center for the Titans in 2019.

#### **CAREER HIGHLIGHTS:**

• In 2019, Douglas appeared in 15 games for the Titans and made four starts at right guard and one start at center. Made his postseason debut and saw action in all three playoff contests.

• Douglas helped open holes for Derrick Henry to lead the NFL with 1,540 rushing yards in 2019.

• In 2015, rookie Douglas saw action in a career-high 16 games for the Dolphins and made a career-high six starts with four at right guard and two at center.

#### TITANS TIDBITS:

• First name is pronounced "Juh-MILL."

Douglas was on the New England Patriots practice squad when the team won Super Bowl LI.

#### CAREER TRANSACTIONS:

The Cypress, Calif., native was selected by the Miami Dolphins in the fourth round (114th overall) of the 2015 NFL Draft.
Waived by the Dolphins on Sept. 3, 2016 and signed to the practice squad a day later.
Signed by the Dolphins to the active roster off of the practice squad on Sept. 29, 2016.
Waived by the Dolphins on Oct. 11, 2016.
Signed by the New England Patriots to the team's practice squad on Oct. 18, 2016.
Signed by the Patriots to a future's contract on Feb. 7, 2017.
Waived by the Patriots on Sept. 2, 2017.

Signed by the Atlanta Falcons to the team's practice squad on Sept. 5,

2017.Signed to the Falcons active roster off of the practice squad on Dec. 29, 2017.

- Waived by the Falcons on Sept. 2, 2018.
- Signed by the Indianapolis Colts to the practice squad on Sept. 3, 2018.
- Waived by the Colts on Sept. 10, 2018.
- · Signed by the Titans to the practice squad on Oct. 3, 2018.

#### **SEASON RECAPS:**

**2020 (14/0 - Tennessee):** Has tied the team lead in special teams tackles once in 2020 (vs. HOU).

• At Denver (9/14), was inactive.

• Against Jacksonville (9/20), was inactive.

• At Minnesota (9/27), made his season debut as a reserve on special teams.

• Against Buffalo (10/13), saw limited action as a reserve at left guard late in the game.

• Against Houston (10/18), played as a reserve on special teams and collected a tackle after a blocked field goal in the third quarter.

• Against Pittsburgh (10/25), saw action as a reserve on special teams.

• At Cincinnati (11/1), played as a reserve on special teams and two snaps at left guard after Rodger Saffold III left the game briefly in the fourth

quarter. • Against Chicago (11/8), saw significant action as a reserve at left guard after Rodger Saffold left the game in the second guarter with an injury. • Against Indianapolis (11/12), saw significant action as a reserve at left guard and center while helping open holes for Titans' ball carriers to gain 157 rushing yards on 32 carries (4.9 avg.). • At Baltimore (11/22), played as a reserve on special teams and one snap at center. • At Indianapolis (11/29), saw action as a reserve on special teams. • Against Cleveland (12/6), played as a reserve on special teams. • At Jacksonville (12/13), saw action as a reserve at center late in the fourth quarter. • Against Detroit (12/20), played as a reserve on special teams. • At Green Bay (12/27), saw action as a reserve on special teams and limited snaps at center late in the fourth quarter. • At Houston (1/3), played as a reserve on special teams in the Titans' division-clinching victory. 2019 (15/5, 3/0 - Tennessee): Played in 15 games with four starts at right guard and one start at center while helping Derrick Henry lead the NFL with 1,540 rushing yards. Dressed but did not play in one game. Saw action as a reserve in all three postseason contests. • At Cleveland (9/8), started at right guard in his Titans debut and opened holes for Titans' ball carriers to gain 123 yards on the ground. It marked his first start since his 2015 rookie season as a member of the Miami Dolphins. • Against Indianapolis (9/15), started at right guard. • At Jacksonville (9/19), started at right guard. • At Atlanta (9/29), started at right guard and was a part of an offensive front that did not allow a sack on 27 pass attempts, while opening holes for Titans' ball carriers to gain 138 yards on the ground. • Against L.A. Chargers (10/20), entered the game as a reserve at right guard in the second quarter and helped the offense amass 403 total yards. · Against Tampa Bay (10/27), saw significant action as a reserve at left guard after Rodger Saffold left the game in the first quarter with an injury. • At Carolina (11/3), made his first start of the season at center. • At New England (1/4), made his postseason debut as a reserve on special teams 2018 (0/0 - Atlanta, Indianapolis, Tennessee): Spent the preseason with the Atlanta Falcons before being waived during roster cuts. Signed by the Indianapolis Colts to the team's practice squad during Week 1 but was waived the following week. Signed by the Titans to the practice squad during Week 5 where he spent the remainder of the season. 2017 (0/0 - New England, Atlanta): Spent the preseason with the New England Patriots before being waived during roster cuts. Signed by the Atlanta Falcons to the team's practice squad during Week 1 where he spent majority of the season. Signed to the Falcons' active roster during Week 17 but did not appear in a contest.

**2016 (1/0 - Miami, New England):** Began the season on the Miami Dolphins practice squad. Was signed to the active roster and appeared in one contest before being waived in Week 6. Signed by the New England Patriots to the team's practice squad in Week 7 where he spent the rest of the season.

• At Cincinnati (9/29), saw action at guard as a reserve.

2015 (16/6 - Miami): Appeared in 16 games with six starts as a rookie.At Washington (9/13), made his NFL debut and started at right guard.

#### COLLEGE:

• In four seasons at Arizona State (2011-14), Douglas appeared in 53 games and made 40 consecutive starts. A three-year starter, Douglas made 27 starts at guard and 13 at tackle.

• As a senior (2014), started all 13 games at left tackle after switching over from guard. Earned All-Pac-12 First Team and Phil Steele's All-Pac-12 First Team recognition.

• As a junior (2013), started all 14 games at guard and named to the All-Pac-12 Second Team.

- As a sophomore (2012), started all 13 games at guard.
- As a redshirt freshman (2011), appeared in all 13 contests.
- As a freshman (2010), redshirted.

• Graduated from Arizona State in fall 2013 with a degree in criminal justice.

#### **PERSONAL:**

• Attended Cypress (Calif.) High School where he played tight end and halfback. He caught three passes for 79 yards and one touchdown as a senior.

- Follow Douglas on Twitter at @JamilDouglas\_.
- · Follow Douglas on Instagram at @jamil.
- Born Jamil Douglas on Feb. 28, 1992 in Cypress, Calif.

## **JAMIL DOUGLAS' NFL STATISTICS**

3

0

REGU	LAR SEASON		
Year	Team	GP	GS
2015	Miami	16	6
2016	Miami	1	0
2017	NE/ATL	PS	
2018	ATL/IND/TEN	PS	
2019	Tennessee	15	5
2020	Tennessee	14	0
NFL T	otals	46	11
PLAY	DFFS		
Year	Team	GP	GS
2019	Tennessee	3	0


#### Starts Breakdown:

**NFL** Totals

2015 - 4 RG, 2 C; 2019 - 4 RG, 1 C

#### **Additional Career Statistics**

Fumble Recovery - 1 (2019) Special Teams Tackles - 1 (2020)



## 

LINEBACKER • 6'1" • 240 LBS • COLLEGE: CAL POLY — SAN LUIS OBISPO ACQUIRED: UNRESTRICTED FREE AGENT (LOS ANGELES CHARGERS) - 2020 NFL EXPERIENCE (NFL/TITANS): 6/1 • HOMETOWN: MISSION VIEJO, CALIF. GAMES PLAYED/GAMES STARTED: 81/0 (PLAYOFFS: 2/0)

**PRO:** Nick Dzubnar is a savvy linebacker that has excelled on special teams coverage units during his NFL career. The 6-foot-1-inch, 240-pounder joined the Titans as a free agent in 2020 after spending time his first five seasons with the Chargers organization. Dzubnar, a former rookie free agent, will look to make his biggest impact as a core member of the Titans' special teams units having collected 61 special teams stops in 65 career games, as well as provide veteran depth in the linebacking corps.

#### CAREER HIGHLIGHTS:

• In 2019, Dzubnar appeared in all 16 games for the third time in his career, posting 12 special teams tackles.

• In 2018, Dzubnar collected 15 special teams tackles on coverage units and tied for the team lead with three special teams tackles in the 2018 postseason.

• In 2017, Dzubnar led the Chargers with a career-best 21 special teams tackles.

#### **TITANS TIDBITS:**

• Dzubnar feels he was better at hockey than football in high school. He participated as a Junior Anaheim Duck in his youth.

• Dzubnar's last name is pronounced duh-ZOOB-nar.

#### CAREER TRANSACTIONS:

• The Mission Viejo, Calif., native was originally signed by the San Diego Chargers as undrafted free agent on May 12, 2015.

• Waived by the Los Angeles Chargers on Sept. 4, 2017 and signed to the team's practice squad two days later.

• Signed by the Chargers to their active roster from the practice squad on Sept. 23, 2017.

• Signed by the Titans as an unrestricted free agent on March 26, 2020.

#### SEASON RECAPS:

**2020 (16/0 - Tennessee):** Led the team with 13 special teams tackles. Has led or tied for the team lead in special teams tackles five times in 2020 (vs. BUF, vs. HOU, vs. CLE, at GB, at HOU).

• At Denver (9/14), made his Titans debut as a reserve at linebacker and on special teams coverage units. Collected a tackle on defense. Stuffed Melvin Gordon III for no gain on a third-and-goal rush from the one-yard line in the second quarter.

Against Jacksonville (9/20), saw action as a reserve on special teams.

• At Minnesota (9/27), played as a reserve on special teams.

 Against Buffalo (10/13), led the team with three special teams tackles on coverage units.

 Against Houston (10/18), registered a special teams tackle on coverage units.

 Against Pittsburgh (10/25), posted a special teams tackle on coverage units.

• At Cincinnati (11/1), notched a special teams tackle on coverage units.

• Against Chicago (11/8), tallied a special teams tackle on coverage units.

• Against Indianapolis (11/12), played as a reserve on special teams.

• At Baltimore (11/22), totaled a special teams tackle on coverage units.

• At Indianapolis (11/29), played as a reserve on special teams.

 Against Cleveland (12/6), tied for the team lead with a special teams stop on coverage units.

• At Jacksonville (12/13), saw action as a reserve on special teams.

Against Detroit (12/20), collected a special teams tackle on coverage units.

• At Green Bay (12/27), led the team with two special teams tackles on coverage units.

• At Houston (1/3), notched a special teams tackle on coverage units in the Titans' division-clinching victory.

**2019 (16/0 - L.A. Chargers):** Saw action as a reserve in all 16 games and tallied 12 tackles on special teams.

• Against Indianapolis (9/8), appeared on special teams in his 50th career game.

• At Oakland (11/7), notched two tackles on special teams.

• At Jacksonville (12/8), recorded three tackles on special teams coverage units.

• Against Oakland (12/22), posted a pair of stops on special teams, reaching 60 career special teams tackles.

**2018 (16/0 - L.A. Chargers):** Appeared as a reserve in all 16 games and recorded 15 special teams tackles. Saw action in both postseason games and registered three special teams tackles.

• Against San Francisco (9/30), posted his third special teams tackle of the season. Provided a block on Desmond King II's 56-yard punt return at the end of the first half.

• At Pittsburgh (12/2), registered two special teams tackles, giving him 10 on the season. Threw a key block on Desmond King II's 73-yard punt return for a touchdown.

• Against Cincinnati (12/9), posted three tackles on special teams.

• At Denver (12/30), posted two special teams tackles.

• At Baltimore (1/6), made his NFL postseason debut in the wild card matchup and finished with a tackle on special teams.

• At New England (1/13), registered a pair of special teams tackles in the divisional playoff contest.

**2017** (13/0 - L.A. Chargers): Appeared in 13 games as a reserve and tallied a team-high 21 special teams tackles with 13 on kickoff coverage and eight on punt coverage. Was inactive for one contest. Spent the first two weeks of the season on the Chargers' practice squad. Named Pro Football Journal second team All-AFC as a special teamer.

• At N.Y. Giants (10/8), recorded two special teams tackles on kickoff coverage and one on punt coverage.

• Against Denver (10/22), registered two special teams tackles on punt coverage, including one that forced Denver to start the ensuing drive inside the 20-yard line.

• Against Buffalo (11/19), collected a season-high five special teams tackles on kickoff coverage with one pinning the Bills inside their 20.

• Against Washington (12/10), appeared in the 30th game of his career, totaling three special teams tackles on kickoff coverage, including one that pinned Washington inside their 20. Added another special teams tackle on punt coverage.

**2016 (4/0 - San Diego):** Appeared in four games, finishing with six tackles. Was inactive for one contest. Suffered a season-ending injury and was placed on injured reserve on Oct.10.

• At Indianapolis (9/25), posted a career-high four tackles.

2015 (16/0 - San Diego): Appeared in all 16 games as a reserve, finishing with two assisted tackles. Led the team with 13 special teams tackles.
At Green Bay (10/18), tied for a team high with two tackles on special teams.

Against Oakland (10/25), saw the first action of his career on defense and assisted on two tackles.

#### COLLEGE:

• Played four seasons (2011-14) at Cal Poly - San Luis Obispo, ending his Mustang career as the second-leading tackler in school history with 414 stops.

· Added 24 tackles for loss, four sacks, seven forced fumbles, five interceptions and 15 passes defensed.

· As a senior (2014), after setting a single-season school record with 167 tackles, earned All-America, first-team All-Big Sky and team MVP honors. · Finished sixth in voting for the Buck Buchanan Award, which recognizes the top defensive player in Football Championship Subdivision.

- · Recognized as third-team All-Big Sky as a junior and was named honorable mention All-Big Sky as a sophomore.
- · Redshirted during the 2010 campaign.

· Earned a degree in construction management from Cal Poly - San Luis Obispo.

#### PERSONAL:

Oct 13 Buf

Oct 18 Hou W

Oct 25 Pit L

Nov 1

Nov 8 Chi

Sept 27 @ Min

@ Cin L

W

W

W

р

р

р

р

р

р

0 0 0 0.0

0

0 0 0 0.0 0.0 Ο Λ 0 0 0 0 0 0 0 1

0 0 0 0.0 0.0 0 0 0 0 0 0 0 0 0

0 0 0 0.0 0.0 0 0 0 0 0 0 0 0 0 1

0 0 0 0.0 0.0

0 0 0.0

· Earned All-Orange County and All-CIF Southern Section Pac-5 honors at Mission Viejo (Calif.) High School.

· Recognized as a team captain, first-team All-League and as the league's Defensive MVP.

· Wrestled at 215 pounds and helped the school to its first league title since

0.0 0 0 0 0 0 0 0 0 0 0

0.0 0 0 0 0 0 0 0 0

0

0

0

1972.

- Was Senior class president and a four-year ASB member.
- · Grew up surfing, wrestling and playing hockey.
- · His brother-in-law is former Chargers offensive tackle Cory Lekkerkerker.

0 0 0 0

0 0 0 0 0 0 0

0 0

0 0 0 0 0 0 0 0 1

0 0

0

0.0 0 0 0 0 0 0 0 0 0 0

0.0

0

0

0 0 0

0

0

1

2

0 13

0 0 0

0

0

0 0 0 0 0 0 1

0 0 0 0

0 0 0

- · Follow Dzubnar on Twitter and Instagram at @NickDzubnar.
- Born Nicholas David Dzubnar on Aug. 15, 1991 in Anaheim, Calif.

									IC		2	ZU		TI,	A	IK	3		ANS	G G A	١V	124	БТ		14		Ξ.	
2020 Ter	nessee .	Titans																	Nov 12	Ind	L	р	0	0	0	0.0	0.0	0
Date	Орр	W/L	P/S	Tot S	olo A	sst	Sk	- Yds	QBP	TFL	Int -	Yds -	TD	PD	FF	FR-	Yds	SpT	Nov 22	@ Bal	W	p	0	0	0	0.0	0.0	0
Sept 14	@ Den	W	р	1	1	0	0.0	0.0	0	0	0	0	0	0	0	0	0	0	Nov 29	@ Ind	W	p	0	0	0	0.0	0.0	0
Sept 20	Jax	W	р	0	0	0	0.0	0.0	0	0	0	0	0	0	0	0	0	0	Dec 6	Cle	L	p	0	0	0	0.0	0.0	0

0 0 3

1

0

0 0 0 0

## **NICK DZUBNAR'S NFL STATISTICS**

@ Jax W

@ Hou W

L

@ GB

Dec 13

Dec 20 Det W

Dec 27

Jan 3

Totals

0

0 0 0 0.0 0.0 0 0 0 0 0 0 0 0 0 1

0 0 0 0.0 0.0 0 0 0 0 0 0 0 0

0 0 0 0.0 0.0 0 0 0

1 1

0 0 0.0

0 0.0

р

р

р

р

11-5 16/0

REGU	LAR SEASON			TAC	KLES						INT	ERCE	PTIO	NS		FUN	BLES	6	
Year	Team	GP	GS	Tot	Solo	Asst	Sk	Yds	QBP	TFL	No	Yds	Lg	TD	PD	FF	FR	Yds	SpT
2015	San Diego	16	0	2	0	2	0.0	0.0	0	0	0	0	-	0	0	0	0	0	13
2016	San Diego	4	0	6	3	3	0.0	0.0	0	0	0	0	-	0	0	0	0	0	0
2017	L.A. Charger	s 13	0	0	0	0	0.0	0.0	0	0	0	0	-	0	0	0	0	0	21
2018	L.A. Charger	s 16	0	0	0	0	0.0	0.0	0	0	0	0	-	0	0	0	0	0	15
2019	L.A. Charger	s 16	0	0	0	0	0.0	0.0	0	0	0	0	-	0	0	0	0	0	12
2020	Tennessee	16	0	1	1	0	0.0	0.0	0	0	0	0	0	0	0	0	0	0	13
NFL To	otals	81	0	9	4	5	0.0	0.0	0	0	0	0	0	0	0	0	0	0	74
PLAYC	DFFS			TAC	KLES						INT	ERCE	PTIO	NS		FUN	IBLES	5	
Year	Team	GP	GS	Tot	Solo	Asst	Sk	Yds	QBP	TFL	No	Yds	Lg	TD	PD	FF	FR	Yds	SpT
2018	L.A. Charger	's 2	0	0	0	0	0.0	0.0	0	0	0	0	-	0	0	0	0	0	3
NFL To	otals	2	0	0	0	0	0.0	0.0	0	0	0	0	-	0	0	0	0	0	3

#### Single-Game Highs

**Playoff Single-Game Highs** 

Special Teams Tackles - 2 at New England (1/13/19)

Tackles - 4 at Indianapolis (9/25/16) Special Teams Tackles - 5 vs. Buffalo (11/19/17)



RUNNING BACK • 5'10" • 203 LBS • COLLEGE: APPALACHIAN STATE ACQUIRED: 3RD ROUND - 2020 • NFL EXPERIENCE (NFL/TITANS): ROOKIE HOMETOWN: OAK HILL, FLA. GAMES PLAYED/GAMES STARTED: 5/0 (PLAYOFFS: 0/0)

**PRO:** The Titans selected Darrynton Evans in the third round (93rd overall) of the 2020 NFL Draft. The 5-foot-10-inch, 203-pounder brings a complete skill set to the running back corps, excelling in rushing between the tackles, blocking, and the ability to catch the ball out of the backfield. The Appalachian State product has also shown big-play ability having posted 11 rushes of at least 50 yards in his final two seasons for the Mountaineers. As a junior in 2019, Evans scored 24 total touchdowns which ranked third nationally.

#### CAREER HIGHLIGHTS:

• Evans was named the 2019 Sun Belt Offensive Player of the Year after posting 1,480 rushing yards and scoring 24 total touchdowns.

• In 2019, Evans joined Stanford's Christian McCaffrey (2015) and East Carolina's Chris Johnson (2007) as the only FBS players this millennium with at least 1,400 rushing yards, five touchdown receptions and a kickoff return for a score in the same season.

• In 2018, Evans was selected first-team All-Sun Belt after compiling a league-leading 1,187 rushing yards and nine total touchdowns. His 6.6-yards per carry was the third-best season average in Appalachian State history for a player with at least 150 attempts.

#### **TITANS TIDBITS:**

• In 2019, Evans' mother, Evelyn, a retired probation officer for the Department of Corrections, was diagnosed with endometrial cancer. Luckily, doctors caught it early, but she couldn't come to his games for half of the season because of treatment and needing to be close to home. But once she was cleared to attend, she didn't miss another game. At the NFL Scouting Combine in February, Evans raised money and brought awareness to ECANA (Endometrial Cancer Action Network for African-Americans) by getting pledges for every inch of his vertical leap. He raised more than \$3,200 with a vertical of 37 inches.

• Evans grew up with and went to high school with San Francisco 49ers running back Raheem Mostert, Tampa Bay Buccaneers safety D'Cota Dixon and Washington linebacker Cole Holcolmb. Mostert, who led the NFC champion 49ers in rushing in 2019, was among the first to reach out to Evans on social media during the draft, tweeting three simple words: "We built different!"

Evans got a headstart on the Titans' playbook during his final season at Appalachian State. Every year, the Mountaineer coaches study one NFL offense and incorporate some of its principles into their own playbook. It just so happened that App State chose the Titans prior to the 2019 season.
Evans earned a grade point average of 3.34 and was tabbed the Sun Belt's Top Scholar by Street & Smith magazine.

• Evans enjoys playing video games, particularly NBA2K, Call of Duty and Madden, solving rubix cubes and producing music in his spare time.

#### CAREER TRANSACTIONS:

• The Oak Hill, Fla., native was selected by the Titans in the third round (93rd overall) of the 2020 NFL Draft.

#### **SEASON RECAPS:**

**2020 (5/0):** Placed on injured reserve on Oct. 15, 2020. Activated from injured reserve designated to return on Dec. 7, 2020. Has tied for the team lead in special teams tackles once in 2020 (at HOU). Made his NFL debut at Minnesota (9/27/20). Scored his first career touchdown on a three-yard reception against Detroit (12/20/20).

• At Denver (9/14), was inactive.

• Against Jacksonville (9/20), was inactive.

• At Minnesota (9/27), played as a reserve at running back in his first NFL contest and carried the ball three times for nine yards.

• Against Buffalo (10/13), saw action as a reserve at running back and rushed twice for 12 yards before leaving the contest in the second stanza with an injury.

• At Jacksonville (12/13), was inactive.

• Against Detroit (12/20), returned to the lineup as a reserve at running back and carried the ball eight times for 30 yards. Caught two passes for 27 yards with his first career score. Set up a Titans' touchdown with a 24-yard catch down to the Lions' five-yard line in the fourth quarter. Gave the Titans a 46-25 lead with his first career touchdown on a three-yard scoring catch late in the final stanza.

• At Green Bay (12/27), played as a reserve at running back and as a kickoff returner. Rushed once for three yards and returned six kickoffs for 145 yards.

• At Houston (1/3), saw action as a reserve at kick returner and on special teams coverage units in the Titans' division-clinching victory. Returned one kickoff for 16 yards. Notched a special teams stop on punt coverage.

#### COLLEGE:

• In three on-field seasons at Appalachian State (2016, 2018-19), Evans appeared in 39 games and made 22 starts. He was a two-time All-Sun Belt first-team selection and was the Sun Belt's Offensive Player of the Year in 2019. Evans was a two-time Sun Belt Championship Game MVP and MVP of the 2019 New Orleans Bowl. He finished his career with 2,884 rushing yards (ninth all-time at Appalachian State) despite being the primary running back for just 23 career games. Set school records for most career rushes without a fumble (482) and single-season rushes without a fumble (255 in 2019). Had 4,642 all-purpose yards, including 1,439 yards on kickoff returns and 319 yards as a receiver, plus 14 passing yards on a forward-flipped jet sweep. Scored 34 total touchdowns with 25 rushing, six receiving and a program-record three as a kick returner. Totaled 11 runs of at least 50 yards in his final two seasons.

**AS A JUNIOR (2019),** named Sun Belt Offensive Player of the Year after producing 2,064 all-purpose yards, including 1,480 rushing on 255 carries, 198 receiving yards on 21 catches and 386 yards on 16 kickoff returns. Scored 24 total touchdowns (18 rushing, five receiving, one on a kickoff return) to rank third nationally, tie the Sun Belt's single-season record and post the second-highest single-season total in Appalachian State history. Made watch lists for Maxwell, Doak Walker Award and Paul Hornung awards.

• Against Charlotte (9/7), became the first player this millennium to post at least 200 rushing yards (239), score three rushing touchdowns and have a kickoff return for a touchdown (45 yards) in the same game.

• At North Carolina (9/21), rushed for three touchdowns and 78 yards in the 34-31 win.

• Against Louisiana-Monroe (10/19), rushed 17 times for 136 yards with a touchdown and added three catches for 41 yards with another score.

Against Texas State (11/23), carried the ball 21 times for 154 yards and completed one pass for 14 yards

• Against Louisiana (12/7), named MVP of the Sun Belt Championship Game after posting three touchdowns (one rushing, two on receptions) to help App State build a 21-0 lead in the first quarter.

• Against Alabama-Birmingham (12/21), selected as MVP of the New Orleans Bowl. Rushed 19 times for 157 yards with a touchdown.

AS A REDSHIRT SOPHOMORE (2018), named first-team All-Sun Belt after registering a league-leading 1,187 rushing yards on 179 attempts, even though he didn't become the team's primary running back until Game 5, following a season-ending injury to starter Jalin Moore. His 6.6-yards per carry was the third-best season average in Appalachian State history for a player with at least 150 attempts. His nine touchdowns included seven rushing, one receiving and one via a kickoff return. Caught 12 passes for 87 yards. Returned 15 kickoffs for 490 yards with a score. As the primary back over the final nine games, rushed for 1,060 yards for an average of 117.8 yards per game. Led the Sun Belt at 91.3 rushing yards per game and second at 135.7 all-purpose yards per game. Rushed for more than 100 yards in seven of the last nine games.

• At Penn State (9/1), posted a 100-yard kickoff return in the first quarter of an overtime loss in the season opener. It marked the second consecutive game with a kickoff return touchdown going back to the Camellia Bowl to end his true freshman season in 2016. The two scores occurred over a span of three returns.

• Against Louisiana (10/20), had a then career-high 183 rushing yards with a touchdown and added 20-yard touchdown catch in the regular season win.

• At Coastal Carolina (11/3), tallied 159 rushing yards on 27 carries with a score.

• Against Georgia State (11/17), rushed the ball 15 times for 127 yards with a touchdown.

• Against Louisiana (12/1), totaled 218 all-purpose yards to become the Sun Belt Championship MVP. Posted 111 rushing yards on 17 carries. Also had a 97-yard kickoff return to set up a short touchdown run.

AS A SOPHOMORE (2017), redshirted because of an injury.

**AS A FRESHMAN (2016),** played in the final 12 games of the season, contributing as a kickoff returner and as a backup running back. Rushed for 217 yards on 48 carries and hauled in six passes for 34 yards. Returned 25 kickoffs for 563 yards with a touchdown. Finished with 814 all-purpose yards.

• At Akron (9/24), carried the ball three times for 22 yards and caught one pass for 23 yards. Returned six kickoffs for 154 yards.

• Against Toldeo (12/17), returned a kickoff 94 yards for a touchdown in the Camellia Bowl win.

• Graduated with a degree in communication studies with a minor in sports science and coaching from Appalachian State.

#### **PERSONAL:**

• Attended New Smyrna Beach (Fla.) High School and was named honorable-mention 6A All-State and first-team All-Area as a team captain and two-time team MVP.

• Rushed for more than 1,600 yards and 25 touchdowns over his final two high school seasons despite missing six games due to injury.

As a senior (2105), recorded 940 rushing yards and nine touchdowns in just seven games. Participated in Central Florida East-West All-Star game.
As a junior (2014), had a breakout campaign, rushing for nearly 700 yards and 16 touchdowns before suffering a broken thumb that forced him to miss

the final three games of the season.Was an honor roll student and member of the National Honor Society.

Also participated in track (100, long jump, 200, 4x100), and played basketball.

• Son of Darry and Evelyn Evans and has two older sisters, Kristen and Dasmine, and an older brother, Darryl II.

• Follow Evans on Twitter and Instagram at @ItzLiveee

• Born Darrynton L.A. Evans on July 9, 1998 in Daytona Beach, Fla.

## **DARRYNTON EVANS' COLLEGE STATISTICS**

					RUSI	HING				RECE	IVING			
Year	Team	GP	GS	Att	Yds	Avg	Lg	TD	No	Yds	Avg	Lg	TD	
2016	Appalachian St.	12	0	48	217	4.5	25	0	6	34	5.7	23	0	
2017	Appalachian St.					Re	dshirted							
2018	Appalachian St.	13	8	179	1,187	6.6	79t	7	12	87	7.3	25	1	
2019	Appalachian St.	14	14	255	1,480	5.8	87t	18	21	198	9.4	58t	5	
Colleg	ge Totals	39	22	482	2,884	6.0	87t	25	39	319	8.2	58t	6	

				PUN	T RETUR	NS			KIC	KOFF RE	TURNS		
Year	Team	No	FC	Yds	Avg	Lg	TD	No	Yds	Avg	Lg	TD	
2016	Appalachian St.	0	0	0	0.0	-	0	25	563	22.5	94t	1	
2017	Appalachian St.					Re	dshirted						
2018	Appalachian St.	0	0	0	0.0	-	0	15	490	32.7	100t	1	
2019	Appalachian St.	0	0	0	0.0	-	0	16	386	24.1	45t	1	
Colleg	e Totals	0	0	0	0.0	-	0	56	1,439	25.7	100t	3	

#### Single-Game Highs

Rushes - 27 at Coastal Carolina (11/3/18) Rushing Yards - 234 vs. Charlotte (9/7/19) Long Rush - 87t vs. Charlotte (9/7/19) Rushing Touchdowns - 3 (Three times, last vs. Texas State 11/23/19) Receptions - 3 (Twice, last at Troy 11/29/19) Receiving Yards - 63 vs. Louisiana (12/7/19) Long Reception - 58t vs. Louisiana (12/7/19) Receiving Touchdowns - 2 vs. Louisiana (12/7/19) Kickoff Returns - 6 at Akron (9/24/16) Kickoff Return Yards - 154 at Akron (9/24/16) Long Kickoff Return - 100t at Penn State (9/1/18) Kickoff Return Touchdowns - 1 (Three times, last vs. Charlotte 9/7/19)

#### Additional Statistics

Passing - 1 for 1 for 14 yards vs. Texas State (11/23/19)

## **DARRYNTON EVANS' GAME-BY-GAME**

Att Yds 3 9 2 12	Avg L 3.0 6.0	Lg TD	<b>No</b>	0	Avg -	<b>Lg</b> 0	<b>TD</b> 0	Nov 22 Nov 29 Dec 6 Dec 13	@ @ @	Ind Cle	W W L W	IR IR IR IA										
		4 0	-	0	-	0	0	Dec 6	-	Cle	L	IR										
		4 0	-	0		0	0		@		L W											
		4 0	-	0	-	0	0	Dec 13	@	Jax	W	IA										
2 12	6.0	0 0																				
	0.0	90	0	0	-	0	0	Dec 20	-	Det	W	р	8	30	3.8	9	0	2	27	13.5	24	1
								Dec 27	0	GB	L	p	1	3	3.0	3	0	0	0	-	0	0
								Jan 3	0	Hou	W	р	0	0	-	0	0	0	0	-	0	0
								Totals	-		11-5	5/0	14	54	3.9	9	0	2	27	13.5	24	1
									Jan 3	Jan 3 @	Jan 3 🧕 Hou	Jan 3 @ Hou W	Jan 3 @ Hou W p	Jan 3 @ Hou W p 0	Jan 3 @ Hou W p 0 0	Jan 3 @ Hou W p 0 0 -	Jan 3 @ Hou W p 0 0 - 0	Jan 3 @ Hou W p 0 0 - 0 0	Jan 3 @ Hou W p 0 0 - 0 0	Jan 3 @ Hou W p 0 0 - 0 0 0 0	Jan 3 @ Hou W p 0 0 - 0 0 0 -	Jan 3 @ Hou W p 0 0 - 0 0 0 - 0

## DARRYNTON EVANS' NFL STATISTICS

REGU	LAR SEASON				RUSI	HING				RECE	IVING			
Year	Team	GP	GS	No	Yds	Avg	Lg	TD	Att	Yds	Avg	Lg	TD	
2020	Tennessee	5	0	14	54	3.9	9	0	2	27	13.5	24	1	
NFL T	otals	5	0	14	54	3.9	9	0	2	27	13.5	24	1	
				•										

REGU	LAR SEASON		Pl	JNT RET	URNS			KIC	KOFF RE	TURNS			
Year	Team	No	FC	Yds	Avg	Lg	TD	No	Yds	Avg	Lg	TD	
2020	Tennessee	0	0	0	-	0	0	9	206	22.9	31	0	
NFL T	IEL Totals		0	0	-	0	0	9	206	22.9	31	0	

#### Single-Game Highs

Rushes - 8 vs. Detroit (12/20/20) Rushing Yards - 30 vs. Detroit (12/20/20) Long Rush - 9 (Twice, last 8 vs. Detroit 12/20/20) Touchdowns -Receptions - 2 vs. Detroit (12/20/20) Receiving Yards - 27 vs. Detroit (12/20/20) Long Reception - 24 vs. Detroit (12/20/20) Touchdowns - 1 vs. Detroit (12/20/20)

#### Kickoff Returns - 6 at Green Bay (12/27/20) Kickoff Returb Yards - 145 at Green Bay (12/27/20) Long Kickoff Return - 31 at Green Bay (12/27/20)

#### Additional Statistics

Special Teams Tackles - 1 (2020)



**PRO:** The Titans traded up to select Rashaan Evans with the 22nd overall pick in the first round of the 2018 NFL Draft. The 6-foot-2 inch, 232-pound defender was identified as a playmaker that could quickly bolster the linebacking corps and develop into a leader on defense. He appeared in all but one game in his first two campaigns, including starts at inside linebacker in every game of 2019. He led the Titans defense with 139 tackles and 11 tackles for loss in his second season. At Alabama, Evans tied for a team-leading 74 tackles as a senior while helping the Crimson Tide capture a 2018 College Football Playoff National Championship title.

#### **CAREER HIGHLIGHTS:**

• In 2019, Evans started every game during the regular season and playoffs. He led the team with 139 tackles and 11 tackles for loss.

• As a rookie in 2018, Evans played in 15 games with seven starts at inside linebacker and totaled 63 tackles, six quarterback pressures, two tackles for loss and three passes defensed.

#### TITANS TIDBITS:

• Upon being drafted by Tennessee, Evans was reunited with former Crimson Tide teammate Derrick Henry. Henry phoned Evans immediately after he was selected with the 22nd pick to congratulate him.

• He has two pregame rituals. Evans prays before each game and pulls grass from the field early in pregame to get a feel for the turf.

• His nickname is 'Razor, because I cut up.'

• At Alabama, Evans shared the field with his brother, Alex, a member of the Crimson Tide spirit squad.

• Two of his football role models are DeMarcus Ware and Lawrence Taylor. He met Ware, who also is from Auburn, Ala., at the 2018 NFL Draft. He later had a chance to meet Taylor during a trip to Miami and calls each experience an "amazing moment."

• Growing up in rural Alabama, Evans would chase wild horses to work on improving his speed and athleticism.

• Evans' father, Alan, was a star running back at Auburn. Evans' mother, Chenavis, received four degrees from Auburn, including her doctorate. Evans' older sister was a cheerleader at Auburn, and despite the family ties including his cousins attending Auburn, Evans stuck with his gut and instead chose Alabama.

#### CAREER TRANSACTIONS:

• The Auburn, Ala., native was selected by the Titans in the first round (22nd overall) of the 2018 NFL Draft.

#### **SEASON RECAPS:**

**2020 (16/16):** Finished third on the team with 96 tackles. Has led the team in tackles twice in 2020 (vs. BUF, at BAL). Has led or tied for the team lead in quarterback pressures three times in 2020 (at BAL, vs. CLE, at GB). Has tied for the team lead in passes defensed twice in 2020 (at JAX, at HOU). • At Denver (9/14), started at linebacker and collected a tackle before being ejected late in the first quarter.

• Against Jacksonville (9/20), started at linebacker and posted seven tackles.

• At Minnesota (9/27), started at linebacker and registered seven tackles and a fumble recovery. Recovered a Dalvin Cook fumble that was forced by Johnathan Joseph and returned it 25 yards to the Vikings' 20-yard line setting up a Titans' field goal in the opening quarter.

• Against Buffalo (10/13), started at linebacker and led the team with eight tackles.

• Against Houston (10/18), started at linebacker and produced seven

tackles and a quarterback pressure. Combined with Jeffery Simmons to stuff David Johnson for no gain on a goalline rush in the second quarter. Shot through the line and stuffed David Johnson for no gain on a goalline rush in the fourth quarter.

• Against Pittsburgh (10/25), started at linebacker and registered five tackles and a pass defensed.

• At Cincinnati (11/1), started at linebacker and posted seven tackles. Combined with Jayon Brown to stop Samaje Perine for a one-yard loss on a rush off right guard in the fourth quarter.

• Against Chicago (11/8), started at linebacker and tallied four tackles, including a half sack and a quarterback pressure. Teamed with DaQuan Jones to drop Nick Foles for a sack early in the fourth quarter.

• Against Indianapolis (11/12), started at linebacker and collected six tackles. Finished off a goalline stand by stuffing Jordan Wilkins for no gain a fourth-down rush off right guard in the third quarter.

• At Baltimore (11/22), started at linebacker and led the team with nine tackles. Combined with Harold Landry III to stuff Lamar Jackson for no gain on a rush early in the fourth quarter.

• At Indianapolis (11/29), started at linebacker and recorded four tackles and a pass defensed. Broke up a pass intended for Zach Pascal on the first play of the fourth quarter.

• Against Cleveland (12/6), started at linebacker and tallied six tackles, including a stop for loss and a quarterback pressure. Teamed with Jeffery Simmons to stonewall Kareem Hunt for a one-yard loss on a rush up the middle in the opening stanza.

• At Jacksonville (12/13), started at linebacker and notched eight tackles, two passes defensed and a quarterback pressure. Ended a Jaguars' drive by breaking up a third-and-four pass intended for Laviska Shenault Jr. late in the first quarter. Batted down a deep pass intended for Keelan Cole Sr. in the second stanza.

Against Detroit (12/20), started at linebacker and produced eight tackles.
At Green Bay (12/27), started at linebacker and registered five tackles with a quarterback pressure.

• At Houston (1/3), started at linebacker and notched four tackles and a pass defensed in the Titans' division-clinching victory. Deflected a pass intended for David Johnson in the first quarter.

**2019** (16/16, 3/3): Started all 16 games at linebacker and led the team with a career-best 139 tackles and 11 stops for loss. Also posted 2.5 sacks, 11 quarterback pressures, a pass defensed and a fumble recovery he returned for a touchdown. Started all three postseason contests and recorded 22 tackles, two quarterback pressures and three stops for loss. Led the team in tackles seven times (at ATL, vs. BUF, at DEN, vs. LAC, vs. TB, at CAR, at NE). Tied for the team lead in sacks twice (vs. KC, vs. JAX).

• At Atlanta (9/29), led the team with 10 tackles, a half sack, a stop for loss and two quarterback pressures. Combined with Isaiah Mack to drop Matt Ryan for a five-yard sack in the final quarter.

• Against Buffalo (10/6), led the team with 10 tackles, including a stop for loss. Stonewalled Frank Gore for a one-yard loss in the first quarter.

• At Denver (10/13), led the team with 11 tackles. Forced the Broncos to kick a field goal by stonewalling Phillip Lindsay for no gain on a third-and-one rush in the second quarter.

• Against L.A. Chargers (10/20), led the team with 11 tackles, including a stop for loss and a quarterback pressure. Combined with Logan Ryan to stuff Melvin Gordon for a two-yard loss on a rush off right guard in the opening quarter. Combined with Jeffery Simmons to stop Gordon for no gain on first-and-goal during the final goal-line stand.

• Against Tampa Bay (10/27), led the team with a career-best 14 tackles, including a stop for loss. Shot through the line and stuffed Dare

Ogunbowale for a two-yard loss on a third-and-four rush up the middle in the middle late in the first quarter. Stonewalled Barkley for a four-yard loss the second quarter.

• At Carolina (11/3), led the team with 12 tackles to go along with a quarterback pressure.

• Against Kansas City (11/10), registered seven tackles, a sack, two stops for loss, two quarterback pressures and a fumble recovery he returned for a touchdown. Stopped Darwin Thompson for a one-yard loss on a rush off left end in the second quarter. Scooped up a Damien Williams' fumble that was forced by David Long Jr. and raced 53 yards for a touchdown, his first career score, in the second stanza. Halted a Chiefs' drive by dropping Patrick Mahomes for a five-yard sack on third-and-two late in the fourth quarter.

 Against Jacksonville (11/24), notched three tackles, a sack, a stop for loss and a quarterback pressure. Dropped Nick Foles for a six-yard sack late in the fourth guarter.

· Against New Orleans (12/22), started at linebacker and produced 10 tackles, including two stops for loss. Stuffed Alvin Kamara for a one-yard loss on a rush up the middle in the first quarter. Stopped Deonte Harris for no gain on a short pass in the fourth quarter. Teamed with Matt Dickerson to stonewall Latavius Murray for a one-yard loss on a rush off left guard in the final quarter.

• At New England (1/4), started at linebacker in his first career postseason game and led the team with 12 tackles, including a team-high three tackles for loss. Stuffed Rex Burkhead for a one-yard loss on a rush off left guard in the first quarter. Combined with Jayon Brown to stonewall Sony Michel for no gain on a rush off right tackle in the opening quarter. Stopped Michel for a one-yard loss on a first-and-goal rush off left tackle during the Titans' goal-line stand in the second guarter. Shot through the line and stuffed Michel for a two-yard loss on a third-and-goal rush during the Titans' goalline stand in the second quarter.

• At Baltimore (1/11), recorded nine tackles and two quarterback pressures. Stopped Mark Ingram II for no gain on a rush off right guard in the opening quarter.

• At Kansas City (1/19), started at linebacker but was in and out of the lineup because of injury. Registered a tackle on defense.

2018 (15/7): Played in 15 games with seven starts at linebacker as a rookie. Collected 63 tackles, six quarterback pressures, two tackles for loss and three passes defensed. Was inactive for one contest. Led the team in tackles twice (vs. BAL, vs. NYJ). Tied for the team lead in passes defensed once (vs. PHI). Saw action in his first career NFL game against Houston (9/16/18). Made his first career start at Jacksonville (9/23/18).

• Against Houston (9/16), made his NFL debut on special teams.

• At Jacksonville (9/23), made his first career start at linebacker and posted a tackle.

· Against Philadelphia (9/30), saw significant action as a reserve at linebacker and notched four tackles, a quarterback pressure and a pass defensed.

• Against Baltimore (10/14), started at linebacker and led the team with nine tackles, including a stop for loss. Combined with Brian Orakpo to stuff Alex Collins for a one-yard loss on a rush off right end in the first quarter. Stopped Gus Edwards for no gain on a rush off right tackle late in the fourth quarter.

· Against New England (11/11), played as a reserve at linebacker and notched two tackles, two guarterback pressures and a pass defensed. Combined with Austin Johnson to stop Sony Michel for no gain on a rush up the middle in the second quarter.

• At Houston (11/26), started at linebacker and recorded seven tackles and a quarterback pressure. Halted a Texans' drive by stuffing Alfred Blue for no gain on a third-and-one rush early in the fourth quarter.

• Against N.Y. Jets (12/2), played as a reserve at linebacker and led the team with eight tackles. Stuffed Isaiah Crowell for no gain on a rush off right guard in the second quarter. Ended a Jets' drive by stonewalling Crowell for no gain on a run up the middle on third-and-two in the second stanza. Stopped Elijah McGuire for no gain on a rush off right tackle in the fourth quarter.

· Against Jacksonville (12/6), saw action as a reserve at linebacker and amassed five tackles and a guarterback pressure. Shot through the line and stonewalled Leonard Fournette for no gain on a fourth-and-goal rush from the one-yard line in the second quarter. Combined with Adoree' Jackson to stuff Carlos Hyde for a two-yard loss on a short pass in the second quarter. • At N.Y. Giants (12/16), started at linebacker and posted five tackles, including a stop for loss and a guarterback pressure in the Titans' first shutout win since 2000. Stuffed Saquon Barkley for no gain on a rush up

on a rush off left end to begin the second half.

· Against Washington (12/22), played as a reserve at linebacker and totaled six tackles. Halted a drive by combining with Jayon Brown to stuff Adrian Peterson for no gain on a third-and-one rush off left guard in the first quarter.

• Against Indianapolis (12/30), saw action as a reserve at linebacker and registered three tackles and a pass defensed. Broke up a third-and-10 pass intended for T.Y. Hilton late in the second quarter.

#### COLLEGE:

• In four seasons at Alabama (2014-17), Evans appeared in 53 games with 14 starts and totaled 152 tackles, 15.0 sacks, 23.5 tackles for loss, five passes defensed, 19 quarterback hurries, two forced fumbles and two fumble recoveries. He started 14 games over his final two seasons and appeared in three CFP National Championship contests with two victories. • As a senior (2017), played and started 12 games and tied for the team lead in tackles with 74. He led the Crimson Tide with 13 tackles for loss despite missing a pair of games due to injury. Also posted seven quarterback hurries, six sacks, three passes defensed, one forced fumble and one fumble recovery. Named First Team All-American by the AFCA, Associated Press First Team All-SEC and Second Team All-SEC by conference coaches. Chosen as one of 15 semifinalists for the Butkus Award. Tabbed to the Nagurski Trophy Preseason Watch Lists and earned Second Team Preseason All-American recognition by Phil Steele.

· As a junior (2016), saw action in 14 games with two starts in his first season at inside linebacker, entering the starting lineup after an injury to Shaun Dion Hamilton. Totaled 53 tackles, four sacks, 4.5 tackles for loss, two passes defensed, six quarterback hurries, one forced fumble and one fumble recovery.

• As a sophomore (2015), saw action in 14 games as outside linebacker and on special teams. Totaled 10 tackles, four sacks, four tackles for loss and three guarterback hurries.

• As a freshman (2014), appeared in 13 games as a true freshman and totaled 15 tackles, a sack, two tackles for loss and three quarterback hurries.

· Graduated from Alabama in December 2017 with a degree in psychology.

#### **PERSONAL:**

• Attended Auburn (Ala.) High School where he became a five-star prospect. Ranked as the No. 2 outside linebacker in the nation and No. 52 overall player by ESPN. Rated as ESPN's No. 4 player in Alabama and No. 30 player in the Southeast Region. Named First Team 6A All-State by the Alabama Sports Writers Association as a senior, and named ASWA 6A Lineman of the Year.

• As a senior, finished with 77 tackles, 17.5 sacks, five passes defensed, three forced fumbles, one fumble recovery and one blocked punt.

Son of Chenavis and Alan Evans.

• Evans is the second oldest of five children. He has one younger brother and three sisters.

• List of favorites: (TV show) "Martin"; (movies) "Transformers"; (musicians) Green Day, Boys II Men, James Brown, Michael Jackson, Prince, Jodeci; (song on his pregame playlist) "No Heart" by 21 Savage; (athlete as a child) LeBron James; (food) chicken fettuccine; and (guilty pleasure) cheesecake. • Follow Evans on Twitter at @616evans4.

- · Follow Evans on Instagram at @r.blade .
- Born Alan Rashaan Evans on Nov. 8, 1995 in Auburn, Ala.

## **RASHAAN EVANS' DEFENSIVE GAME-BY-GAME**

2018 Tennessee Titans Date Opp W/L P/S Tot Solo Asst Sk - Yds QBP TFL Int - Yds -TD PD F																		
Date	Орр	W/L	P/S	Tot S	Solo /	Asst	Sk	- Yds	QBP	TFL	Int -	Yds -	٢D	PD	FF	FR	Yds	SpT
Sept 9	@ Mia	L	IA															
Sept 16	Hou	W	р	0	0	0	0.0	0.0	0	0	0	0	0	0	0	0	0	0
Sept 23	@ Jax	W	S	1	1	0	0.0	0.0	0	0	0	0	0	0	0	0	0	0
Sept 30	Phi	W	р	4	2	2	0.0	0.0	1	0	0	0	0	1	0	0	0	0
Oct 7	@ Buf	L	S	6	5	1	0.0	0.0	0	0	0	0	0	0	0	0	0	0
Oct 14	Bal	L	S	9	8	1	0.0	0.0	0	1	0	0	0	0	0	0	0	0
Oct 21	5 @ Dal W S 4 2							0.0	0	0	0	0	0	0	0	0	0	0
Nov 5	5 @ Dal W S 4 2 11 NE W p 2 2							0.0	0	0	0	0	0	0	0	0	0	0
Nov 11	11 NE W p 2 2 18 @Ind L p 1 1							0.0	2	0	0	0	0	1	0	0	0	0
Nov 18	@ Ind	p	1	0	0.0	0.0	0	0	0	0	0	0	0	0	0	0		
Nov 26	@ Hou	L	S	7	4	3	0.0	0.0	1	0	0	0	0	0	0	0	0	0
Dec 2	NYJ	W	р	8	6	2	0.0	0.0	0	0	0	0	0	0	0	0	0	0
Dec 6	Jax	W	р	5	4	1	0.0	0.0	1	0	0	0	0	0	0	0	0	0
Dec 16	@ NYG	W	S	5	4	1	0.0	0.0	1	1	0	0	0	0	0	0	0	0
Dec 22	Was	W	р	6	2	4	0.0	0.0	0	0	0	0	0	0	0	0	0	0
Dec 30	Ind	L	p	3	0	3	0.0	0.0	0	0	0	0	0	1	0	0	0	0
Totals		9-7	15/7	63	42	21	0.0	0.0	6	2	0	0	0	3	0	0	0	0
	inessee						~	<b>V</b> .1.		<b>TF</b> 1	1.4						<b>V</b> .1.	A. T
Date	Opp	W/L W	P/S S		Solo /	ASST 2		- Yds	QBP	<b>TFL</b>		Yds -	0	1	<b>FF</b>	<u>-к</u> .	• Yds	-
Sept 8	@ Cle	L	s S	8 6	6 4	2	0.0 0.0	0.0 0.0	0 0	1	0 0	0 0	0	0	0	0	0	0 0
Sept 15	Ind	-	s S	0 7	4	2 5		0.0	-		-	-	-	-	-	-	-	-
Sept 19	@ Jax	L W	s S	10	2	5 2	0.0 0.5	0.0 2.5	1	0	0 0	0	0 0	0	0	0	0 0	0 0
Sept 29 Oct 6	@ Atl Buf		s S	10	0 8	2		2.5	-		-	v	~	v	0	v	-	-
		L	s S	10	8 7	4	0.0		0	1	0	0	0 0	0	0	0	0	0
Oct 13 Oct 20	@ Den LAC	L W	s S	11	8	4	0.0 0.0	0.0 0.0	0 1	0	0 0	0	0	0 0	0 0	0 0	0 0	0 0
		W	s S		-	-					-	v	-	-	-	-	-	
Oct 27 Nov 3	TB @ Cor		S S	14 12	6 9	8 3	0.0	0.0	0	1	0	0	0	0	0	0	0	0
	@ Car	L	-		-	-	0.0	0.0	1	0	0	0	0	0	0	0	0	0
Nov 10 Nov 24	KC	W	S S	7 3	3 1	4	1.0	5.0	2 1	2	0	0	0	0	0	1	53t	0
INOV 24	Jax	VV	5	3	1	2	1.0	6.0	1	1	0	0	0	0	0	0	0	0

Dec 1	@ Ind	W	S	4	2	2	0.0	0.0	1	0	0	0	0	0	0	0	0	0
Dec 8	@ Oak	W	S	7	5	2	0.0	0.0	0	0	0	0	0	0	0	0	0	0
Dec 15	Hou	L	S	12	5	7	0.0	0.0	2	0	0	0	0	0	0	0	0	0
Dec 22	NO	L	S	10	6	4	0.0	0.0	0	2	0	0	0	0	0	0	0	0
Dec 29	@ Hou	W	S	7	4	3	0.0	0.0	0	1	0	0	0	0	0	0	0	0
Totals		9-7	16/16	139	84	55	2.5	13.5	11	11	0	0	0	1	0	1	53t	0
Playoffs																		
Jan 4	@ NE	W	S	12	8	4	0.0	0.0	0	3	0	0	0	0	0	0	0	0
Jan 11	@ Bal	W	S	9	8	1	0.0	0.0	2	0	0	0	0	0	0	0	0	0
Jan 19	@ KC	L	S	1	0	1	0.0	0.0	0	0	0	0	0	0	0	0	0	0
Totals		2-1	3/3	22	16	6	0.0	0.0	2	3	0	0	0	0	0	0	0	0
2020 Ter	inessee 1																	
Date	Орр	W/L	P/S	Tot S	Solo A	Asst	Sk	- Yds	QBP	TFL	Int -	Yds	-TD	PD	FF	FR-	Yds	SpT
Sept 14	@ Den	W	S	1	0	1	0.0	0.0	0	0	0	0	0	0	0	0	0	0
Sept 20	Jax	W	S	7	6	1	0.0	0.0	0	0	0	0	0	0	0	0	0	0
Sept 27	@ Min	W	S	7	4	3	0.0	0.0	0	0	0	0	0	0	0	1	25	0
Oct 13	Buf	W	S	8	6	2	0.0	0.0	0	0	0	0	0	0	0	0	0	0
Oct 18	Hou	W	S	7	5	2	0.0	0.0	1	0	0	0	0	0	0	0	0	0
Oct 25	Pit	L	S	5	2	3	0.0	0.0	0	0	0	0	0	1	0	0	0	0
Nov 1	@ Cin	L	S	7	3	4	0.0	0.0	0	0	0	0	0	0	0	0	0	0
Nov 8	Chi	W	S	4	1	3	0.5	0.5	1	0	0	0	0	0	0	0	0	0
Nov 12	Ind	L	S	6	4	2	0.0	0.0	0	0	0	0	0	0	0	0	0	0
Nov 22	@ Bal	W	S	9	5	4	0.0	0.0	1	0	0	0	0	0	0	0	0	0
Nov 29	@ Ind	W	S	4	3	1	0.0	0.0	0	0	0	0	0	1	0	0	0	0
Dec 6	Cle	L	S	6	3	3	0.0	0.0	1	1	0	0	0	0	0	0	0	0
Dec 13	@ Jax	W	S	8	6	2	0.0	0.0	1	0	0	0	0	2	0	0	0	0
Dec 20	Det	W	S	8	5	3	0.0	0.0	0	0	0	0	0	0	0	0	0	0
Dec 27	@ GB	L	S	5	3	2	0.0	0.0	1	0	0	0	0	0	0	0	0	0
Jan 3	@ Hou	W	S	4	4	0	0.0	0.0	0	0	0	0	0	1	0	0	0	0
Totals		11-5	16/16	96	60	36	0.5	0.5	6	1	0	0	0	5	0	1	25	0

## **RASHAAN EVANS' NFL STATISTICS**

REGU	LAR SEASON			TAC	KLES						INT	ERCE	ΡΤΙΟ	NS		FUN	BLE	S	
Year	Team	GP	GS	Tot	Solo	Asst	Sk	Yds	QBP	TFL	No	Yds	Lg	TD	PD	FF	FR	Yds	SpT
2018	Tennessee	15	7	63	42	21	0.0	0.0	6	2	0	0	-	0	3	0	0	0	0
2019	Tennessee	16	16	139	84	55	2.5	13.5	11	11	0	0	0	0	1	0	1	53t	0
2020	Tennessee	16	16	96	60	36	0.5	0.5	6	1	0	0	0	0	5	0	1	25	0
NFL T	otals	47	39	298	186	112	3.0	14.0	23	14	0	0	0	0	9	0	2	53t	0

PLAY	OFFS			TAC	KLES						INT	ERCE	ΡΤΙΟ	NS		FUN	<b>IBLE</b>	S	
Year	Team	GP	GS	Tot	Solo	Asst	Sk	Yds	QBP	TFL	No	Yds	Lg	TD	PD	FF	FR	Yds	SpT
2019	Tennessee	3	3	22	16	6	0.0	0.0	2	3	0	0	Ō	0	0	0	0	0	0
NFL T	otals	3	3	22	16	6	0.0	0.0	2	3	0	0	0	0	0	0	0	0	0

#### Single-Game Highs

Tackles - 14 vs. Tampa Bay (10/27/19) Sacks - 1 (Twice, last vs. Jacksonville 11/24/19) Tackles for Loss - 2 (Twice, last vs. New Orleans 12/22/19) Quarterback Pressures - 2 (Four times, vs. Houston 12/15/19) Fumble Recovery - 1 (Twice, last at Minnesota 9/27/20) Passes Defensed - 2 at Jacksonville (12/13/20)

#### Playoff Single-Game Highs

Tackles - 12 at New England (1/4/20) Tackles For Loss - 3 at New England (1/4/20)

#### **Additional Statistics**

Touchdowns - 1, 53-yard fumble return vs. Kansas City (11/10/19)



**FIRKSER** 

TIGHT END = 6'2" = 246 LBS = COLLEGE: HARVARD ACQUIRED: FREE AGENT - 2018 = NFL EXPERIENCE (NFL/TITANS): 3/3 HOMETOWN: MANALAPAN, N.J. GAMES PLAYED/GAMES STARTED: 43/2 (PLAYOFFS: 3/0)

**PRO:** The Titans signed Anthony Firkser during the 2018 offseason to add competition and depth to the tight end position. The 6-foot-2-inch, 246-pounder out of Harvard appeared in 15 contests with one start during his second season in Tennessee in 2019. He was originally signed as a rookie free agent by the New York Jets following the 2017 NFL Draft and has also spent time on the Kansas City Chiefs practice squad.

#### **CAREER HIGHLIGHTS:**

 In his second season with the Titans, Firkser appeared in a career-best 15 games and posted 14 receptions for 204 yards with a touchdown.

In 2019, Firkser made his postseason debut and appeared in all three games while leading the team with two touchdown catches. He became the first NFL player from Harvard to score a touchdown in a postseason game.
In 2018, Firkser made his NFL debut against Houston (9/16) and scored his first career touchdown against New York Jets (12/2). He appeared in 12 contests on the season.

#### **TITANS TIDBITS:**

• Firkser grew up playing basketball and both roller and ice hockey at elite levels and didn't begin playing football until his sophomore year of high school.

• In the offseason, Firkser volunteers with his former high school football coach to help train and give advice to aspiring young football players in his hometown community of Manalapan, N.J.

#### CAREER TRANSACTIONS:

• The Manalapan, N.J., native was originally signed by the New York Jets as an undrafted free agent on May 5, 2017.

• Released by the Jets on Sept. 2, 2017.

• Signed by the Kansas City Chiefs to the team's practice squad on Nov. 29, 2017.

• Signed by the Chiefs to a future's contract on Jan. 8, 2018.

· Released by the Chiefs on April 30, 2018.

• Signed by the Titans as a free agent on May 14, 2018 following a rookie minicamp tryout.

• Waived by the Titans on Sept. 17, 2018 and signed to the team's practice squad a day later.

• Signed by the Titans to their active roster from the practice squad on Oct. 9, 2018.

#### **SEASON RECAPS:**

**2020 (16/1 - Tennessee):** Ranked fourth on the team with a career-high 39 receptions and a career-best 387 receiving yards. Registered a career-best eight receptions and 113 receiving yards against Houston (10/18/20). Has led the team lead in receptions once in 2020 (vs. HOU). Has led the team in receiving yards once in 2020 (vs. HOU).

• At Denver (9/14), saw action as a reserve at tight end and hauled in two receptions for five yards.

• Against Jacksonville (9/20), played as a reserve at tight end and snared four catches for 45 yards. Extended the Titans' second touchdown drive with a 14-yard grab on third-and-six in the first quarter. Hauled in a 16-yard pass setting up a 51-yard Stephen Gostkowski field goal as time expired in the first half. Drew a key pass interference penalty on third-and-five during during the game-winning scoring drive in the fourth quarter.

• At Minnesota (9/27), saw action as a reserve at tight end.

• Against Buffalo (10/13), started at tight end and hauled in three passes for 19 yards. Kept the Titans' third touchdown drive alive with a 12-yard catch on third-and-four in the second quarter.

• Against Houston (10/18), played as a reserve at tight end and led the team with career-bests in receptions (8) and receiving yards (118) to go along with a touchdown. Totaled two catches for 30 yards during the game-tying drive late in the fourth quarter. Gave the Titans a 7-0 lead with a seven-yard touchdown catch in the opening stanza. Kept the Titans' third touchdown drive alive with a five-yard grab on third-and-five in the second quarter. Hauled in a career-long 45-yard reception over the middle in the third quarter.

• Against Pittsburgh (10/25), saw action as a reserve at tight end and caught two passes for seven yards.

• At Cincinnati (11/1), played as a reserve at tight end and collected two receptions for 36 yards.

• Against Chicago (11/8), saw action as a reserve at tight end and caught three passes for 19 yards. Extended the Titans' first touchdown drive with a nine-yard catch on third-and-seven in the second quarter. Extended the Titans' final touchdown drive with a 12-yard reception on third-and-four in the final stanza.

• Against Indianapolis (11/12), played as a reserve at tight end and caught one pass for five yards. Kept a Titans' scoring drive alive with a five-yard catch on third-and-two early in the second quarter.

• At Baltimore (11/22), saw action as a reserve at tight end and hauled in four receptions for 33 yards. Hauled in a 12-yard catch on third-and-10 late in the third quarter to extend a Titans' scoring drive.

• At Indianapolis (11/29), played as a reserve at tight end.

• Against Cleveland (12/6), saw action as a reserve at tight end and grabbed five receptions for 51 yards. Extended a Titans' touchdown drive in the fourth guarter with a six-yard grab on third-and-five.

• At Jacksonville (12/13), played as a reserve at tight end and caught one pass for five yards.

• Against Detroit (12/20), saw action as a reserve at tight end and snared one reception for 20 yards. Converted a critical third-and-11 to extend a touchdown drive with 20-yard reception late in the third quarter.

• At Green Bay (12/27), played as a reserve at tight end and caught one pass for 11 yards.

• At Houston (1/3), saw action as a reserve at tight end and snared two receptions for 18 yards in the Titans' division-clinching victory. Extended the Titans' opening touchdown drive of the second half with a 12-yard catch on third-and-10 in the third quarter.

**2019** (15/1, 3/0 - Tennessee): Saw action in 15 games with one start at tight end and hauled in 14 passes for 204 yards with a touchdown. Was inactive for one contest. Played as a reserve in all three postseason games and snared three receptions for 45 yards with a team-best two receiving touchdowns. Tied for the team lead in receptions twice in 2019 (at IND, at NE). Led the team in receiving yards once in 2019 (at NE).

• At Denver (10/13), played as a reserve at tight end and snared one reception for 25 yards. Made a leaping 25-yard grab over the middle on third-and-12 late in the fourth quarter.

• Against L.A. Chargers (10/20), saw action as a reserve at tight end and hauled in one pass for 27 yards. Helped set up a Titans' touchdown with a 27-yard catch late in the third stanza.

• Against Tampa Bay (10/27), played as a reserve at tight end and hauled in three receptions for 43 yards.

• Against Kansas City (11/10), played as a reserve at tight end and snared three receptions for 36 yards with a touchdown. Cut the Chiefs' lead to 10-7 with a diving nine-yard touchdown catch in the second quarter. Set up the game-winning score with a 20-yard grab over the middle with less than a minute remaining in the fourth quarter.

• At Indianapolis (12/1), saw action as a reserve at tight end and tied for the

team lead with three catches for 22 yards. Extended the Titans' opening touchdown drive with a four-yard grab on third-and-two in the first quarter. • At Oakland (12/8), played as a reserve at tight end and hauled in one reception for 39 yards. Set up a Titans' field goal attempt with a career-long 39-yard reception late in the second quarter.

• Against Houston (12/15), made his first career start at tight end and posted one catch for seven yards.

• At New England (1/4), played as a reserve at tight end in his postseason debut and tied for the team lead with two catches for a team-best 23 yards and a touchdown. Became the first NFL player from Harvard to score a touchdown in a postseason game. Gave the Titans a 7-3 lead with a 12-yard touchdown grab on third-and-10 in the first quarter. Converted a key third-and-eight with an 11-yard catch along the sideline allowing the offense to run more clock late in the fourth quarter.

• At Kansas City (1/19), played as a reserve at tight end and snared a touchdown. Cut the Chiefs' lead to 35-24 with a 22-yard touchdown reception in the final quarter.

**2018 (12/0 - Tennessee):** Played in 12 games in his first season with the Titans. Collected 19 receptions for 225 yards with a touchdown. Was inactive for one contest. Spent three weeks on the team's practice squad early in the season. Tied for the team lead in receptions twice in 2018 (vs. BAL, vs. NYJ). Tied for the team lead in receiving yards once in 2018 (at IND). Saw action in his first career NFL game against Houston (9/16/18). Registered his first career touchdown against N.Y. Jets (12/2/18).

• Against Houston (9/16), made his NFL debut as a reserve tight end and on special teams.

• Against Baltimore (10/14), played as a reserve at tight end and tied for the team lead with two receptions for 25 yards. Snared his first career reception on an 18-yard pass on third-and-six in the second quarter.

• Against New England (11/11), saw action as a reserve at tight end and hauled in one reception for 11 yards. Extended the Titans' third touchdown drive with a leaping, 11-yard grab on third-and-two late in the second quarter.

• At Indianapolis (11/18), played as a reserve at tight end and tied for the team lead with 44 receiving yards on three catches. Extended the Titans' touchdown drive with a 28-yard reception on third-and-eight in the fourth quarter.

• At Houston (11/26), saw action as a reserve at tight end and set career highs with four receptions and 52 receiving yards.

• Against N.Y. Jets (12/2), played as a reserve at tight end and snared three catches for 42 yards with his first career touchdown. Cut the Jets' lead to 16-6 with his first career touchdown, a 12-yard reception, just before halftime. Hauled in a 25-yard catch during the Titans' game-winning touchdown drive.

• Against Jacksonville (12/6), saw action as a reserve at tight end and snagged three passes for 27 yards. Kept the Titans' initial touchdown drive of the second half alive with a 10-yard catch on third-and-eight in the third quarter.

• Against Washington (12/22), saw action as a reserve at tight end and hauled in two receptions for 16 yards. Kept the Titans' second scoring drive alive with a 12-yard catch-and-run reception on third-and-11 in the second quarter.

**2017 (0/0 - Kansas City):** Spent training camp with the Jets but was released prior to the start of the regular season. Signed to the Chiefs practice squad for the final five weeks of the regular season and during the playoffs.

#### COLLEGE:

• Appeared in 29 games with 24 starts over four seasons at Harvard (2013-16) and caught 99 passes for 1,559 yards and 14 touchdowns. Ranks 12th all-time in school history in receptions, ninth all-time in receiving yards and sixth all-time in touchdown receptions. Named to the All-Ivy League second team as both a junior and sophomore.

• As a senior (2016), started all 10 games for Harvard and made 45 receptions for 702 yards and seven touchdowns.

• As a junior (2015), started nine games and caught 22 passes for 372 yards and three touchdowns. Named to the All-Ivy League second team for the second consecutive season.

• As a sophomore (2014), appeared in 10 games for Harvard and made 32 catches for 485 yards and four touchdowns. Tied for first on the team in touchdown receptions and ranked second on the squad in both catches and yards. Named to the All-Ivy second team.

• As a freshman (2013), did not see game action.

• Graduated from Harvard in 2017 with a degree in applied mathematics.

#### **PERSONAL:**

• Attended Manalapan (N.J.) High School, where he was named All-Shore Offensive Player of the Year as a senior wide receiver. Also was a two-time All-Shore first team selection.

• Set Manalapan's records in receptions (110), receiving yards (2,118) and touchdown receptions (19).

· Was also a four-year letter winner in basketball.

• He enjoys pencil drawings, jigsaw puzzles and playing online collectible card games.

• Brother, Josh, played football at Wagner.

Son of Alex and Donna Firkser.

- Follow Firkser on Instagram at @asapfirk.
- Born Anthony Paul Firkser on Feb. 19, 1995 in Manalapan, N.J.

						ANTH	ONY	FIR	KSE	R'S G/		IE-B	Y-G	AME					
2018 Ten	nesse	e Titans			RE	CEIVING				Nov 24		Jax	W	р	0	0	-	0	0
Date		Орр.	W/L	P/S	No	Yds	Avg	Lg	TD	Dec 1	0	Ind	W	р	3	22	7.3	13	0
Sept 9	@	Mia	L	IA			-	-		Dec 8	0	Oak	W	р	1	39	39.0	39	0
Sept 16		Hou	W	р	0	0	-	0	0	Dec 15		Hou	L	S	1	7	7.0	7	0
Sept 23	@	Jax	W	PS						Dec 22		NO	L	р	0	0	-	0	0
Sept 30		Phi	W	PS						Dec 29	0	Hou	W	р	1	5	5.0	5	0
Oct 7	@	Buf	L	PS						Totals			9-7	15/1	14	204	14.6	39	1
Oct 14		Bal	L	р	2	25	12.5	18	0	Playoffs									
Oct 21	@	LAC	L	р	0	0	-	0	0	Jan 4	@	NE	W	р	2	23	11.5	12t	1
Nov 5	@	Dal	W	р	0	0	-	0	0	Jan 11	@	Bal	W	р	0	0	-	0	0
Nov 11		NE	W	р	1	11	11.0	11	0	Jan 19	0	KC	L	р	1	22	22.0	22t	1
Nov 18	@	Ind	L	р	3	44	14.7	28	0	Totals			2-1	3/0	3	45	15.0	22t	2
Nov 26	@	Hou	L	р	4	52	13.0	20	0										
Dec 2		NYJ	W	р	3	42	14.0	25	1	2020 Ten	nesse	e Titans			RE	CEIVING			
Dec 6		Jax	W	р	3	27	9.0	16	0	Date		Орр.	W/L	P/S	No	Yds	Avg	Lg	TD
Dec 16	@	NYG	W	р	0	0	-	0	0	Sept 14	0	Den	W	р	2	5	2.5	6	0
Dec 22		Was	W	р	2	16	8.0	12	0	Sept 20		Jax	W	р	4	45	11.3	16	0
Dec 30		Ind	L	р	1	8	8.0	8	0	Sept 27	0	Min	W	р	0	0	-	0	0
Totals			9-7	12/0	19	225	11.8	28	1	Oct 13		Buf	W	S	3	19	6.3	12	0
										Oct 18		Hou	W	р	8	113	14.1	45	1
2019 Teni	nesse					CEIVING				Oct 25		Pit	L	р	2	7	3.5	4	0
Date		Opp.	W/L	P/S	No	Yds	Avg	Lg	TD	Nov 1	0	Cin	L	р	2	36	18.0	26	0
Sept 8	@	Cle	W	р	0	0	-	0	0	Nov 8	-	Chi	W	р	3	19	6.3	12	0
Sept 15	_	Ind	L	р	0	0	-	0	0	Nov 12		Ind	L	p	1	5	5.0	5	0
Sept 19	@	Jax	L	р	0	0	-	0	0	Nov 22	0	Bal	W	p	4	33	8.3	12	0
Sept 29	@	Atl	W	IA						Nov 29	Õ,	Ind	W	р	0	0	-	0	0
Oct 6	-	Buf	L	р	0	0	-	0	0	Dec 6	Ŭ	Cle	L	р	5	51	10.2	14	0
Oct 13	@	Den	L	р	1	25	25.0	25	0	Dec 13	@	Jax	W	p	1	5	5.0	5	0
Oct 20		LAC	W	р	1	27	27.0	27	0	Dec 20	0	Det	W	p	1	20	20.0	20	0
Oct 27	~	TB	W	р	3	43	14.3	23	0	Dec 27	@	GB	L	p	1	11	11.0	11	0
Nov 3	@	Car	L	р	0	0	-	0	0	Jan 3	@	Hou	Ŵ	p	2	18	9.0	12	Õ
Nov 10		KC	W	р	3	36	12.0	20	1	Totals	0		11-5	16/1	39	387	9.9	45	1

## **ANTHONY FIRKSER'S NFL STATISTICS**

REGU	LAR SEASON				RECI	EIVING				RUSH	IING			
Year	Team	GP	GS	No	Yds	Avg	Lg	TD	Att	Yds	Avg	Lg	TD	
2017	Kansas City					Pra	actice So	quad			-	-		
2018	Tennessee	12	0	19	225	11.8	28	1	0	0	-	0	0	
2019	Tennessee	15	1	14	204	14.6	39	1	0	0	-	0	0	
2020	Tennessee	16	1	39	387	9.9	45	1	0	0	-	0	0	
NFL T	otals	43	2	72	816	11.3	45	3	0	0	-	0	0	

PLAY	OFFS				REC	EIVING				RUSH	IING		
Year	Team	GP	GS	No	Yds	Avg	Lg	TD	Att	Yds	Avg	Lg	TD
2019	Tennessee	3	0	3	45	15.0	22t	2	0	0	-	Ō	0
NFL T	otals	3	0	3	45	15.0	22t	2	0	0	-	0	0

#### Single-Game Highs


Receptions - 8 vs. Houston (10/18/20) Receiving Yards - 113 vs. Houston (10/18/20) Long Reception - 45 vs. Houston (10/18/20) Touchdowns - 1 (Three times, last vs. Houston 10/18/20)

#### Playoff Single-Game Highs

Receptions - 2 at New England (1/4/20) Receiving Yards - 23 at New England (1/4/20) Long Reception - 22t at Kansas City (1/19/20) Touchdowns - 1 (Twice, last at Kansas City 1/19/20)

#### Additional Career Statistics

Misc. Tackles - 1 (2020)



TONTA FOREMAN RUNNING BACK • 6'1" • 236 LBS • COLLEGE: TEXAS

ACQUIRED: FREE AGENT - 2020 • NFL EXPERIENCE (NFL/TITANS): 3/1 HOMETOWN: TEXAS CITY, TEXAS GAMES PLAYED/GAMES STARTED: 17/1 (PLAYOFFS: 1/0)

**PRO:** The Titans signed D'Onta Foreman to the practice squad during Week 4 of the 2020 season to bring depth and experience to the running back corps. The 6-foot-1-inch, 236-pounder was originally drafted by the Houston Texans in the third round (89th overall) of the 2017 NFL Draft. The University of Texas product has appeared in 11 NFL contests with one start over two seasons (2017-18) for the Texans and posted 326 rushing yards on 85 carries with two rushing touchdowns, as well as eight catches for 111 yards with a receiving score. The Texas City, Texas native has also spent time with the Indianapolis Colts prior to arriving in Tennessee.

#### TITANS TIDBITS:

• Foreman was a consensus All-American in 2016, making him the first Texas running back to earn those honors since Ricky Williams in 1998. Foreman also won the 2016 Doak Walker Award, the 2016 Earl Campbell Tyler Rose Award, and was a 2016 Heisman Trophy candidate.

• His twin brother, Armanti, was a wide receiver for the Longhorns.

• Foreman's son, D'Onta Jr., was born prematurely in September 2016 and passed away on Nov. 5, 2016 due to an intestinal infection. On the day of his passing, Foreman carried Texas to a road win at Texas Tech and rushed 33 times for 341 yards and three touchdowns, all career-high marks. "It was just something about that game, it was like, 'I'm doing it for my son. I'm leaving it all out here," Foreman said.

• Foreman founded the D'Onta Foreman Family Foundation, which advocates for fathers to become more involved in their children's lives.

#### CAREER TRANSACTIONS:

• The Texas City, Texas native was originally selected by the Houston Texans in the third round (89th overall) of the 2017 NFL Draft.

- Waived by the Texans on Aug. 4, 2019.
- Claimed off of waivers by the Indianapolis Colts on Aug. 5, 2019.
- Waived by the Colts on Aug. 24, 2019.
- Signed by the Titans to the team's practice squad on Sept. 29, 2020.

 Activated from the practice squad to the active roster standard elevation on Oct. 31, 2020.

• Signed by the Titans to their active roster from the practice squad on Nov. 7, 2020.

#### **SEASON RECAPS:**

#### 2020 (6/0 - Tennessee):

• At Cincinnati (11/1), made his Titans debut as a reserve at running back and rushed five times for 37 yards. It was his first appearance in an NFL contest since 2018.

• Against Chicago (11/8), played as a reserve at running back and carried the ball fives times for 11 yards.

• Against Indianapolis (11/12), saw action as a reserve at running back and rushed seven times for 18 yards while adding a touchdown reception. Gave the Titans and early 7-0 lead with a five-yard touchdown catch in the right flat in the opening stanza.

• At Baltimore (11/22), saw limited action at running back and rushed once for one yard.

• At Indianapolis (11/29), played as a reserve at running back and rushed four times for 28 yards.

• Against Cleveland (12/6), saw action as a reserve on special teams.

• At Jacksonville (12/13), was inactive.

Against Detroit (12/20), was inactive.

At Green Bay (12/27), was inactive.

• At Houston (1/3), was inactive.

**2019** (0/0 - Indianapolis): Spent a portion of training camp with the Colts before being waived-injured.

**2018 (1/0; 1/0 - Houston):** Appeared in one game and one postseason contest while with the Houston Texans. Finished with two receptions for 28 yards and one touchdown, and rushed seven times for -1 yard in the regular season. Carried the ball once for three yards in the playoffs. Was on the physically unable to perform list Weeks 1-13. Was inactive for Weeks 14-15 and Week 17.

• At Philadelphia (12/23), caught two passes for 28 yards and one touchdown, his first career receiving score, in his season debut.

• Against Indianapolis on Wild Card Weekend (1/5/19), carried the ball once for three yards.

**2017 (10/1 - Houston):** Saw action in 11 games with one start as a rookie before being placed on injured reserve. Rushed 78 times for 327 yards and two touchdowns, and caught six passes for 83 yards.

• Against Jacksonville (9/10), made his NFL debut and carried the ball once for four yards.

- At New England (9/24), tallied eight rushes for 25 yards and made two catches for a career-best 65 yards. Led the team with 90 all-purpose yards.

Against Tennessee (10/1), recorded a career-high 13 carries for 45 yards.
Against Cleveland (10/15), carried the ball 12 times for 59 yards including a career-long 39-yard gain.

• At Los Angeles Rams (11/12), made his first career start and rushed seven times for 18 yards.

• Against Arizona (11/19), carried the ball 10 times for a career-high 65 yards and two touchdowns. Also caught three passes for 15 yards.

#### COLLEGE:

• Played in 28 games with 10 starts over three seasons at the University of Texas (2014-16). Totaled 433 carries for 2,782 yards and 20 touchdowns as a Longhorn. His 2,782 rushing yards ranks ninth in school history. Posted 15 career 100-yard rushing games, including a school-best 13 consecutive performances to end his career at Texas. Added 13 receptions for 146 yards.

• As a junior (2016), appeared in 11 games with 10 starts and carried the ball 323 times for 2,028 yards and 15 touchdowns. Posted 100-yard rushing games in all 11 contests. Added seven catches for 75 yards. His 2,028 rushing yards were the second-most in program history and in the top 20 for most in a single season in NCAA history. Was a consensus All-American, making him the first Texas running back to earn that honor since Ricky Williams in 1998. Awarded the 2016 Doak Walker Award, the 2016 Earl Campbell Tyler Rose Award, and finished eighth in Heisman Trophy voting. Was a unanimous first-team All-Big 12 selection by conference coaches and Associated Press. Earned first-team All-American recognition by Associated Press, Sporting News, Football Writers Association of America, American Football Coaches Association, ESPN.com, Sports Illstrated, FOX Sports, CBS Sports, Phil Steele and USA Today.

• As a sophomore (2015), saw action in 10 games and rushed 95 times for 681 yards and five touchdowns. Added five receptions for 64 yards. Finished eighth in the Big 12 with a team-high 681 rush yards. Ranked seventh in the league with four 100-yard games. Earned second-team Academic All-Big 12 recognition.

• As a true freshman (2014), played in seven games as a reserve and on special teams. Rushed 15 times for 73 yards and caught one seven-yard pass.

#### **PERSONAL:**

• Attended Texas City (Texas) High School where he rushed for 4,382 yards and 61 touchdowns in his career.

- · Four-time district honoree and named second-team 4A All-State as a running back by the Associated Press as a senior in 2013 after rushing for 2,102 yards and 31 touchdowns on 202 carries.
- Shared District 24-4A MVP honors with his twin brother, Armanti, in 2013.
- Tabbed first-team All-District 24-4A as a running back and second-team All-District 24-4A as a linebacker as a junior in 2012. Rushed 112 times for
- 1,073 and 18 touchdowns.
- · Ranked as the No. 67 running back nationally and No. 143 player in Texas by 247 Sports.
- · Has one brother, Armanti.

- · Has a daughter, Nike, and a son, Master.
- · Son of Derrick Foreman and Shawn Smith.
- · Follow Foreman on Twitter @D33\_foreman and Instagram at

@iamdeeforeman.

• Born D'Onta Foreman on April 24, 1996 in Texas City, Texas.

	D'ONTA FORLIMAN'S														r 5 G/	11	/ 1 = -	БЛ	-GA		-								
2017 Ho	usto	on Texa	ns		RUSH	HING			R	ECEIV	NG				Nov 26		Ten	WF	PUP						I				
Date		Орр	W/L	P/S	Att	Yds	Avg	Lg	TD	No	Yds	Avg	Lq	TD	Dec 2		Cle	WF	PUP										
Sept 10		Jax	L	р	1	4	4.0	4	0	0	0	-		0	Dec 9		Ind	L	IA										
Sept 14	@	Cin	W	p	12	40	3.3	9	0	0	0	-	-	0	Dec 15	@	NYJ	W	IA										
Sept 24	0	NE	L	р	8	25	3.1	5	0	2	65	32.5	34	0	Dec 23		Phi	L	р	7	-1	-0.1	2	0	2	28	14.0	20t	1
Oct 1	-	Ten	W	p	13	45	3.5	16	0	0	0	-	-	0	Dec 30	-	Jax	W	IÀ										
Oct 8		KC	L	р	4	34	8.5	25	0	1	3	3.0	3	0	Totals			11-5	1/0	7	-1	-0.1	2	0	2	28	14.0	20t	1
Oct 15		Cle	W	р	12	59	4.9	39	0	0	0	-	-	0															
Oct 29	@	Sea	L	р	0	0	-	-	0	0	0	-	-	0	Playoffs														
Nov 5		Ind	L	р	11	37	3.4	8	0	0	0	-	-	0	Date		Орр	W/L	P/S	Att	Yds	Avg	Lg	TD	No	Yds	Avg	Lg	TD
Nov 12	0	LAR	L	S	7	18	2.6	6	0	0	0	-	-	0	Jan 5		Ind	L	р	1	3	3.0	3	0	0	0	-	-	0
Nov 19		Ari	W	р	10	65	6.5	34t	2	3	15	5.0	8	0	Totals			0-1	1/0	1	3	3.0	3	0	0	0	-	•	0
Nov 27	0	Bal	L		Pl	aced o	n injure	d rese	rve on	Nov. 2	22, 201	7																	
Dec 3	c3 @ Ten L c10 SF L c17 @ Jax L														2020 Ter	nnes	see Tit				RUS	SHING					ECEIVII	NG	
Dec 10			L												Date		Орр	W/L	P/S	Att	Yds	Avg	Lg	TD	No	Yds	Avg	Lg	TD
Dec 17	@		L												Oct 13		Buf		PS										
Dec 25		Pit	L												Oct 18		Hou		PS										
Dec 31	0	Ind	L												Oct 25		Pit		PS										
Totals			4-12	10/1	78	327	4.2	39	2	6	83	13.8	34	0	Nov 1	@	Cin	L	р	5	37	7.4	15	0	0	0	-	0	0
		_			_					_					Nov 8		Chi	W	р	5	11	2.2	3	0	0	0		0	0
2018 Ho	usto					USHIN					ECEIV				Nov 12	_	Ind	L	р	7	18	2.6	8	0	1	5	5.0	5t	1
Date	_	Орр	W/L		Att	Yds	Avg	Lg	TD	No	Yds	Avg	Lg	TD	Nov 22	@	Bal	W	р	1	1	1.0	1	0	0	0	-	0	0
Sept 9	@		LP												Nov 29	@	Ind	W	р	4	28	7.0	12	0	0	0	-	0	0
Sept 16	@		LP												Dec 6	~	Cle	L	р	0	0	-	0	0	0	0	-	0	0
Sept 23	~	NYG	LP												Dec 13	@	Jax	W	IA										
Sept 30	@	Ind	WP	÷.											Dec 20	~	Det	W	IA										
Oct 7		Dal	WP												Dec 27	@	GB	L	IA										
Oct 14	~	Buf	WP												Jan 3	0	Hou	W	IA		0.5	4.0	45	•		-			_
Oct 21 Oct 25	@	Jax	WP												Totals			8-5	6/0	22	95	4.3	15	0	1	5	5.0	5t	1
LICT 75		Mia	WΡ	ïU۲											1														
	0	Dam																											
Nov 4	@	Den	WP																										
	@ @	Den Was	W P W P																										

D'ONTA FORFMAN'S GAME-RY-GAME

				D'ON	TA FO	REMA	N'SN	FL STA	TISTIC	S					
REGU	LAR SEASON				RUSI	HING				RECE	IVING				
Year	Team	GP	GS	No	Yds	Avg	Lg	TD	Att	Yds	Avg	Lg	TD		
2017	Houston	10	1	78	327	4.2	39	2	6	83	13.8	34	0		
2018	2020         Tennessee         6         0         22         95         4.3         15         0         1         5         5.0         5t         1														
2020	Tennessee	6	0	1	5	5.0	5t	1							
NFL T	otals	17	1	107	421	2	9	116	12.9	34	2				
PLAY	OFFS				R	USHING			RE		G				
Year	Team	GP	GS	No	Yds	Avg	Lg	TD	Att	Yds	Avg	Lg	TD		
2018	Houston	1	0	1	3	3.0	3	0	0	0	-	-	0		
NFL T	otals	1	0	1	3	3.0	3	0	0	0	-	-	0		
Single	-Game Highs														

Rushes - 13 vs. Tennessee (10/1/17) Rushing Yards - 65 vs. Arizona (11/19/17) Long Rush - 39 vs. Cleveland (10/15/17) Rushing Touchdowns - 2 vs. Arizona (11/19/17) Receptions - 3 vs. Arizona (11/19/17) Receiving Yards - 65 at New England (9/24/17) Long Reception - 34 at New England (9/24/17) Receiving Touchdowns - 1 (Twice, last vs. Indianapolis 11/12/20)

### Playoff Single-Game Highs

Rushes - 1 vs. Indianapolis (1/5/19) Rushing Yards - 3 vs. Indianapolis (1/5/19) Long Rush - 3 vs. Indianapolis (1/5/19)



**FULTON** 

CORNERBACK = 5'11" = 197 LBS = COLLEGE: LOUISIANA STATE ACQUIRED: 2ND ROUND - 2020 = NFL EXPERIENCE: ROOKIE HOMETOWN: NEW ORLEANS, LA. GAMES PLAYED/GAMES STARTED: 6/2 (PLAYOFFS: 0/0)



**PRO:** The Titans selected Kristian Fulton with the 61st overall pick in the second round of the 2020 NFL Draft. The 5-foot-11 inch, 197-pound defender displays excellent speed when defending vertical routes and has the versatility to play both outside and in the slot. The New Orleans, La., native helped guide the Tigers to a CFP National Championship title as a senior in 2019. A two-year starter at Louisiana State, Fulton appeared in 28 games with 25 starts and finished his career with 65 tackles, 25 passes defensed and two interceptions.

#### CAREER HIGHLIGHTS:

• As a senior in 2019, Fulton helped LSU secure a National Championship victory over Clemson with a career-high six tackles and one pass defensed. He earned second-team All-SEC honors as a senior.

#### **TITANS TIDBITS:**

• Fulton's older brother, Keith Fulton, played wide receiver at LSU. Kristian and Keith were teammates in 2018.

• Fulton wears jersey No. 26 to fuel his competitive fire. "It just reminds me every day that I had eight corners selected before me," Fulton told the Official Titans Podcast. Two plus six equals eight, "So, if you add it up, it's a reminder for me every day."

• His grandfather, Louis Fulton, passed away from coronavirus complications on April 6, 2020, just 18 days before Fulton was drafted.

#### **CAREER TRANSACTIONS:**

• The New Orleans, La., native was selected by the Titans in the second round (61st overall) of the 2020 NFL Draft.

#### **SEASON RECAPS:**

**2020** (6/2): Placed on injured reserve on Oct. 31, 2020. Activated from injured reserve designated to return on Dec. 15, 2020. Made his NFL debut at Denver (9/14/20). Collected his first career interception against Jacksonville (9/20/20). Made his first career start against Houston (10/18/20). Has tied for the team lead in sacks once in 2020 (at MIN).

• At Denver (9/14), played as a reserve at cornerback in his first NFL contest and collected four tackles.

• Against Jacksonville (9/20), saw action as a reserve at cornerback and posted three tackles and his first career NFL interception. Registered his first career interception off a deflected Gardner Minshew II pass and raced 44 yards to the Jaguars' 30-yard line setting up the Titans second touchdown.

• At Minnesota (9/27), played as a reserve at cornerback and registered two tackles, a sack and a quarterback pressure. Posted his first career sack by dropping Kirk Cousins for a seven-yard loss in the final quarter.

• Against Buffalo (10/13), was inactive after coming off reserve/COVID-19 earlier in the day.

• Against Houston (10/18), made his first career start at cornerback and produced three tackles.

Against Pittsburgh (10/25), started at cornerback and registered three tackles before leaving the game late in the second quarter with an injury.
Against Detroit (12/20), was inactive.

• At Green Bay (12/27), was inactive.

• At Houston (1/3), returned to the lineup as a reserve at cornerback and notched a tackle in the Titans' division-clinching victory.

#### COLLEGE:

 During a three-year career at Louisiana State, played in 28 games with 25 starts and totaled 65 tackles, two tackles for loss, 25 passes defensed,

two interceptions and one forced fumble.

**AS A SENIOR (2019),** started all 15 games and posted 38 tackles, one tackle for loss, 15 passes defensed and one interception. Earned second-team All-SEC recognition by the Associated Press.

Against Florida (10/12), recorded three tackles and one pass defensed.
At Mississippi State (10/19), tallied three tackles, two passes defensed

and one interception. Allowed one reception on five targets.

• At Alabama (11/9), amassed two tackles and one pass defensed. Allowed one reception on two targets.

• Against Georgia (12/7), posted one tackle and one pass defensed in the SEC Championship. Allowed one reception on five targets.

• Against Clemson (1/13/20), notched a career-high six tackles, one tackle for loss and one pass defensed en route to winning a National Championship.

**AS A JUNIOR (2018),** started 10 games and tallied 25 tackles, one tackle for loss, 10 passes defensed, one interception and one forced fumble.

• Against Miami (9/2), recorded three tackles and two passes defensed in his first game since 2016.

• Against Southeastern Louisiana (9/8), posted a then career-high five tackles.

• Against Louisiana Tech (9/22), notched three tackles, two passes defensed and one forced fumble.

Against Georgia (10/13), made one tackle and his first career interception.
At Arkansas (11/10), amassed one tackle, one tackle for loss and one pass defensed before suffering a season-ending injury.

AS A SOPHOMORE (2017), did not see game action.

AS A FRESHMAN (2016), appeared in three games and totaled two tackles.

• Against Missouri (10/1), saw action in his first career game and posted one tackle.

• Graduated from Louisiana State in December 2019 with a degree in sports administration.

#### **PERSONAL:**

• Attended Archbishop Rummel (Metairie, La.) High School where he was a five-star prospect by 247Sports and a four-star prospect by Rivals, Scouts and ESPN.

• Listed as the No. 1 overall prospect in Louisiana by Rivals and 247 Sports, and the No. 3 corner in the nation by ESPN and Scout.

• Earned Defensive Player of the Year honors on the New Orleans Times Picayune All-Metro list as a senior.

• Named the New Orleans Advocate's Defensive Player of the Year as a junior after tallying 11 interceptions.

• Also played basketball and ran track (hurdles, long jump and triple jump).

• List of favorites: (TV show) "Snowfall," "Power," "Ozark," and "Martin"; (movies) "Harlem Nights," "Maze Runner," and "Harry Potter"; (musicians) Meek Mill and Kodak Black.

• Follow Fulton on Twitter and Instagram at @Kriss1\_.

Son of Michelle and Keith Fulton.

- Has two brothers and one sister.
- Born Kristian Michael Shaw Fulton on Sept. 3, 1998 in New Orleans, La.

## **KRISTIAN FULTON'S COLLEGE STATISTICS**

SEASC	DN .		TAC	KLES						INT	ERCE	ΡΤΙΟΙ	NS		FUN	BLE	S	
Year	Team GP	GS	Tot	Solo	Asst	Sk	Yds	QBP	TFL	No	Yds	Lg	TD	PD	FF	FR	Yds	
2016	Louisiana State 3	0	2	1	1	0.0	0.0	N/A	0	0	0	-	-	0	0	0	0	
2018	Louisiana State 10	10	25	20	5	0.0	0.0	N/A	1.0	1	0	0	0	10	1	0	0	
2019	Louisiana State 15	15	38	28	10	0.0	0.0	N/A	1.0	1	0	0	0	15	0	0	0	
Totals	28	25	65	49	16	0.0	0.0	N/A	2.0	2	0	0	0	25	1	0	0	

#### **Single-Game Highs**

Tackles - 6 vs. Clemson (1/13/20)

Interceptions - 1 (Two times, last at Mississippi State 10/19/19)


Tackles for Loss - 1 (Two times, last vs. Clemson 1/13/20) Passes Defensed - 2 (Six times, last vs. Texas A&M 11/30/19)

 W
 p
 1
 1
 0
 0.0
 0
 0
 0
 0
 0
 0
 0
 0
 0
 0
 0
 0
 0
 0
 0
 0
 0
 0
 0
 0
 0
 0
 0
 0
 0
 0
 0
 0
 0
 0
 0
 0
 0
 0
 0
 0
 0
 0
 0
 0
 0
 0
 0
 0
 0
 0
 0
 0
 0
 0
 0
 0
 0
 0
 0
 0
 0
 0
 0
 0
 0
 0
 0
 0
 0
 0
 0
 0
 0
 0
 0
 0
 0
 0
 0
 0
 0
 0
 0
 0
 0
 0
 0
 0
 0
 0
 0
 0
 0
 0
 0
 0
 0
 0
 0
 0
 0
 0
 0
 0
 0

## **KRISTIAN FULTON'S DEFENSIVE GAME-BY-GAME**

2020 Ter	nessee .	Titans	;																Dec 6	Cle	L	IR
Date	Орр	W/L	P/S	Tot S	Solo A	sst	Sk	- Yds	QBP	TFL	Int -	Yds -	TD	PD	FF	FR-	Yds	SpT	Dec 13	@ Jax	W	IR
Sept 14	@ Den	W	р	4	3	1	0.0	0.0	0	0	0	0	0	0	0	0	0	0	Dec 20	Det	W	IA
Sept 20	Jax	W	р	3	3	0	0.0	0.0	0	0	1	44	0	1	0	0	0	0	Dec 27	@ GB	L	IA
Sept 27	@ Min	W	р	2	2	0	1.0	7.0	1	1	0	0	0	0	0	0	0	0	Jan 3	@ Hou	W	р
Oct 13	Buf	W	R/C																Totals	-	11-5	6/2
Oct 18	Hou	W	S	3	3	0	0.0	0.0	0	0	0	0	0	0	0	0	0	0				
Oct 25	Pit	L	S	3	2	1	0.0	0.0	0	0	0	0	0	0	0	0	0	0				
Nov 1	@ Cin	L	IR																			
Nov 8	Chi	W	IR																			
Nov 12	Ind	L	IR																			
Nov 22	@ Bal	W	IR																			
Nov 29	@ Ind	W	IR																			
	-																					

	KRISTIA	N FULTO	N'S NFL	STATISTICS		
REGULAR SEASON	TACKLES			INTERCEPTION	S FU	IMBLES
Year Team GP G	S Tot Solo As	t Sk Yds	GBP TFL	No Yds Lg	TD PD FF	FR Yds SpT
2020 Tennessee 6	2 16 14	2 1.0 7.0	) 1 1	1 44 44	0 1 0	0 0 0
NFL Totals 6	2 16 14	2 1.0 7.0	) 1 1	1 44 44	0 1 0	0 0 0
Single-Game Highs Tackles - 4 at Denver (9/14/2 Interceptions - 1 vs. Jackson Interception Long - 44 vs. Jac Passes Defensed - 1 vs. Jac Sacks - 1 at Minnesota (9/27	nville (9/20/20) icksonville (9/20/20) :ksonville (9/20/20)					



# GOSTKOWSKI

KICKER = 6'1" = 215 LBS = COLLEGE: MEMPHIS ACQUIRED: FREE AGENT - 2020 = NFL EXPERIENCE (NFL/TITANS): 15/1 HOMETOWN: MADISON, MISS.

GAMES PLAYED/GAMES STARTED: 219/0 (PLAYOFFS: 28/0)

Super Bowl: 2014, 2016, 2018

Pro Bowl: 2008, 2013, 2014, 2015

**PRO:** The Titans signed veteran kicker Stephen Gostkowski following training camp in early September 2020. After entering the NFL as a fourth-round pick of the New England Patriots in 2006, the 6-foot-1-inch, 215-pounder spent the next 14 years with the club, earning four Pro Bowl selections and three Super Bowl championships. He became the franchise's all-time leading scorer with 1,775 points over 204 regular season games and also added 205 points in the postseason to rank second in NFL history in playoff scoring. At the end of the 2019 campaign, his 87.4 percent success rate on field goals made him the fifth-most accurate kicker in NFL history.

#### **CAREER HIGHLIGHTS:**

• Finished his Patriots' career as the franchise's all-time leader with 1,775 career points and 374 field goals. Enters 2020 in 12th place on the NFL's all-time scoring list and 15th in field goals.

• During his time in New England (2006-19), Gostkowski hit 374 of 428 career field goal attempts, and his 87.4 percent accuracy rate is the highest in Patriots history and is fifth-best in NFL history.

• Gostkowski has been selected to the Pro Bowl four times (2008, 13-15), named Associated Press All-Pro first team in 2008 and 2015 and AP All-Pro second team in 2014.

With 151 points in 2015, Gostkowski became one of three players to lead the league in scoring for at least five seasons, and with 156 points in 2017, became the first player in NFL history with five separate 150-point seasons.
In 2013, Gostkowski finished with a career-high and NFL-leading 158 points, surpassing Gino Cappelletti's Patriots record of 155 set in 1964. The 158 points tied for fifth-most in NFL history among kickers. Also broke his own Patriots single-season record and led the NFL with 38 successful field goals, tied for sixth-most in NFL history.

• Gostkowski became the first player in NFL history to reach the 1,000-point plateau in under 120 games (119).

• Gostkowski converted 478 consecutive extra points in the regular season from 2006-16, an NFL record.

• Gostkowski is tied for second all-time with 39 postseason field goals and second on the NFL postseason points list with 205.

#### TITANS TIDBITS:

• Coming out of high school, Gostkowski received an athletic scholarship to pitch for the University of Memphis baseball team. He made the football team as a walk-on and finished his college career as the team's all-time leading scorer with 369 points.

#### CAREER TRANSACTIONS:

• The Madison, Miss., native was originally selected by the New England Patriots in the fourth round (118th overall) of the 2006 NFL Draft.

• Signed by the Patriots as an unrestricted free agent on April 10, 2019.

Released by the Patriots on March 23, 2020.

• Signed by the Titans as a free agent on Sept. 3, 2020.

#### **SEASON RECAPS:**

**2020 (15/0 - Tennessee):** Has connected on 12 career game-winning field goals (including playoffs), including three in 2020 (at DEN, vs. JAX, at MIN). Became the first player since the 1970 NFL-AFL merger to kick a game-winning field goal in the final two minutes of regulation in each of his team's first three games of the season. Named AFC Special Teams Player of the Week after connecting on a career-best six-of-six field goals (39, 31, 30, 51, 54, 55) and his lone extra point chance tying his career-high with 19 points for Week 3 at Minnesota (9/27/20). Named AFC Special Teams

Player of the Month for September after making good on nine of 12 field goals, including game-winning field goals in each of the Titans' victories.
At Denver (9/14), made his Titans debut and connected on one of four field goals (25) and one of two extra point chances. Posted four touchbacks on four kickoffs. Gave the Titans a 16-14 victory by nailing a 25-yard field goal with 17 seconds remaining in the game.

• Against Jacksonville (9/20), nailed both field goals (51, 49) and three of four extra points. Posted five touchbacks on six kickoffs. Increased the Titans lead to 24-10 with a 51-yard field goal as time expired in the first half. Made good on a 49-yard game-winning field goal with 1:36 remaining in the game. Became the first kicker since Adam Vinatieri with New England in 1999 to make a game-winning field goal in the final two minutes of regulation in each of his team's first two games of a season.

• At Minnesota (9/27), named AFC Special Teams Player of the Week after connecting on a career-best six-of-six field goals (39, 31, 30, 51, 54, 55) and his lone extra point chance tying his career-high with 19 points. In his 15-year career, he previously made five total field goals on two occasions, most recently against Kansas City on Oct. 14, 2018. Hit three field goals of at least 50 yards in distance for the first time in his career. Gave the Titans an early 3-0 lead with a 39-yard field goal in the first quarter. Extended the Titans' lead to 6-0 with a 31-yard field goal in the opening stanza. Nailed a 30-yard field goal which cut the Vikings advantage to 14-9 in the second quarter. Made a 51-yard field goal midway through the third quarter to cut the Vikings' lead to 17-12. Trimmed the Minnesota lead to 30-28 with a 54-yard field goal in the stanza.

• Against Buffalo (10/13), connected on all six extra point chances in the victory.

• Against Houston (10/18), made good on all four extra point chances. Missed a field goal (37) and had another attempt blocked (27). Collected four touchbacks on six kickoffs.

• Against Pittsburgh (10/25), converted one of two field goals (51) and all three extra point tries. Cut the Steelers lead to 27-17 with a 51-yard field goal late in the third quarter.

• At Cincinnati (11/1), connected on both extra point chances and had a 53-yard field goal hit off the upright.

• Against Chicago (11/8), made good on his lone field goal (40) and all three extra point chances. Gave the Titans a 3-0 lead with a 40-yard field goal in the opening quarter.

• Against Indianapolis (11/12), connected on one of two field goals (50) and both extra point chances. Gave the Titans a 10-3 advantage with a 50-yard field goal early in the second quarter.

• At Baltimore (11/22), made good on all three field goals (40, 40, 22) and his lone extra point chance. Cut the Ravens' lead to 14-10 with a 40-yard field goal with less than a minute remaining in the second quarter. Nailed another 40-yard field goal in the third stanza. Inched the Titans closer with a 22-yard field goal making the score 21-16 early in the fourth quarter.

• At Indianapolis (11/29), made goal on his lone field goal attempt (49) and all six extra point chances. Increased the Titans' lead to 38-14 with a 49-yard field goal late in the third quarter.

• Against Cleveland (12/6), connected on all three extra point chances. Posted four touchbacks on six kickoffs with two failed onside kicks.

• At Jacksonville (12/13), made good on his lone field goal attempt (53) and all four extra point opportunities. Nailed a 53-yard field goal to increase the Titans lead to 17-3 as time expired in the first half. Improved his season totals to seven successful field goals in eight attempts from 50 yards and beyond in 2020. His previous career high for the most field goals in a season of 50-plus yards was five in 2013 with the New England Patriots.

• Against Detroit (12/20), made good on his lone field goal (38) and all five extra point chances. Notched a special teams tackle on kickoff coverage. Nailed a 38-yard field goal as time expired in the first half to give the Titans a 24-15 halftime lead.

• At Green Bay (12/27), connected on both of his extra point opportunities to give him 100 points on the season. It marks his 13th career season with at least 100 points.

• At Houston (1/3), missed the game while on reserve/COVID-19.

**2019** (4/0, 0/0 - New England): Played in four regular season contests and converted seven of eight field goal attempts and 11 of 15 extra points before being placed on injured reserve on Oct. 2.

• Against Pittsburgh (9/8), contributed to the season-opening victory by making all four of his field goal attempts and all three extra points.

At Miami (9/15), made a 28-yard field goal and four extra points in the win.
Against N.Y. Jets (9/22), converted three of four extra point attempts and a 37-yard field goal in the win. Registered seven touchbacks on nine kickoffs.

**2018 (16/0, 3/0 - New England):** Played in all 16 regular season games and converted 27 of 32 field goal attempts and 49 of 50 extra points, good for fifth in the NFL with 130 points. Appeared in all three playoff contests and successfully converted five of six field goals and all 10 extra point attempts. Earned AFC Special Teams Player of the Month for October after converting 11 of 12 field goal attempts, 15 of 15 extra points and booting 17 touchbacks over a four-game span during the month.

• Against Kansas City (10/14), connected on all five of his field goal attempts to tie a career-high, including a game-winning 28-yard attempt as time expired to give the Patriots the win. Also converted a 50-yard field goal with three minutes remaining to push the Patriots lead to seven before Kansas City tied the game on the next possession, leading to the game-winning kick by Gostkowski on the ensuing possession. Also made all four of his extra point attempts. His 19 points tied a single-game career high.

• At N.Y. Jets (11/25), converted field goal attempts of 34 and 32 yards and all three extra point attempts in the victory.

• At Kansas City (1/20), made his lone field goal attempt of 47 yards and made all four extra point attempts in the AFC Championship victory.

• Against the L.A. Rams (2/3), nailed field goals of 42 and 41 yards, with the latter effectively icing the game with under two minutes left to play by extending the New England lead to two scores in the Super Bowl LIII victory. Also converted his lone extra point attempt.

**2017 (16/0, 3/0 - New England):** Played in all 16 regular season games and converted 37 of 40 field goal attempts and 45 of 47 extra points, finishing second in the NFL in scoring with 156 points. Appeared in all three postseason contests and converted three-of-five field goals and 11-of-12 extra points.

• Against Carolina (10/1), converted all four field goal attempts including a then-franchise record 58-yard field goal at the end of the first half that was the longest field goal ever made at Gillette Stadium. Also made both extra point attempts.

• Against L.A. Chargers (10/29), made four of six field goal attempts, including a 26-yarder with 1:08 left in the fourth quarter that gave the Patriots an eight-point lead in their victory. Also converted his lone extra point attempt.

• At Oakland (11/19), named AFC Special Teams Player of the Week following his performance in the Week 11 win in Mexico City, in which he set a new franchise record by converting a 62-yard field goal. Converted all three extra point attempts and all four field goal attempts. Also converted a 51-yard attempt, marking the third time in his career he successfully converted two 50-yard attempts in a single game. His 15 total points moved him into the top-20 all-time in total points.

**2016 (16/0, 3/0 - New England):** Played in all 16 regular season games and converted 27 of 32 field goals and 46 of 49 extra points. Appeared in all three postseason contests, converting all seven field goal attempts and seven of nine extra point attempts. His 28 points helped move him into third place on the all-time postseason scoring list with 160 points. Earned AFC Special Teams Player of the Week honors following his performances in a Week 1 victory at Arizona and Week 13 win vs. Los Angeles.

• At Arizona (9/11), converted all three field goal attempts, including a 47-yarder, a 53-yarder and the game-winning 32-yarder, and connected on both extra point attempts in the season-opener. Earned AFC Special Teams Player of the Week honors for his Week 1 performance.

• At Buffalo (10/30), finished the game with two successful field goal

attempts, including a 51-yard field goal in the win. Was perfect on extra point attempts, converting all five tries.

• At N.Y. Jets (11/27), made good on three of four field goal attempts in the win, including a 41-yarder in the fourth quarter to pull within one point of the Jets in a 22-17 comeback victory. Also was successful on his lone extra point try.

• Against Los Angeles (12/4), converted all four field goal attempts and both extra points. Earned his second AFC Special Teams Player of the Week award of the season for his performance.

• At Denver (12/18), accounted for 10 of the Patriots 16 points in the win after making good on three of three field goal attempts and succeeding on the game's lone extra point attempt.

• Against N.Y. Jets (12/24), became the 30th NFL player to reach 300 career field goals with a 29-yard field goal in the first quarter of the win. Finished the day two of two on field goal attempts and made good on all five extra point attempts.

• Against Houston (1/14), moved past Jerry Rice into sole possession of fourth place in most postseason points in NFL history after making good on two field goal attempts and four extra points to put up 10 total points in the Divisional Round victory. Also tied Adam Vinatieri with 26 field goals made in Patriots postseason history.

• Against Pittsburgh (1/22), became the Patriots' all-time leader in postseason field goals after his 31-yard field goal in the first quarter of the AFC Championship Game. Finished the day three of three on field goal attempts and three of four on extra point attempts.

• Against Atlanta (2/5), successfully converted field goals of 41 and 33 yards in Super Bowl LI and kickoff duty limited Atlanta's field position throughout the game, especially in the fourth quarter. Moved into fourth all-time in postseason field goals with 31, becoming one of only four players in NFL history with 30 postseason field goals.

**2015** (16/0, 2/0 - New England): Selected to his fourth career Pro Bowl. Earned Associated Press All Pro first-team honors, named to the Sporting News All-Pro team and to the Pro Football Writers Association All-NFL team. Played in all 16 regular season games and led the NFL in scoring (151 points) for the fourth consecutive season and fifth time in his career. Became the first player in NFL history with four seasons of 150 or more points and entered 2016 with an NFL record 463 consecutive extra points made. Moved past Adam Vinatieri (263) to become the Patriots all-time leader with 276 field goals and set a new team record by converting 31 consecutive field goals. Earned AFC Special Teams Player of the Month honors for September and AFC Special Teams Player of the Week following his performances in Week 7 and Week 10. Appeared in both playoff games, converting three of four extra point attempts and all four field goal attempts.

• Against Jacksonville (9/27), converted all six extra points and all three field goals in the win.

• At Dallas (10/11), converted three of three field goals and all three extra point attempts in the win, including a career-long 57-yarder that tied Adam Vinatieri's record for the longest field goal in team history.

• At N.Y. Giants (11/15), connected on two of two field goals and three of three extra points in the win. Gostkowski's second field goal was from 54 yards with one second remaining in the game. The kick marked the seventh game-winning field goal of his career.

• At Denver (11/29), converted three of three extra points and a 47-yard field goal in the snow during the final seconds of the fourth quarter to send the game into overtime.

• Against Philadelphia (12/6), made all four extra point attempts and executed a successful onside kick in the fourth quarter, marking the third successful onside kick of his career.

**2014 (16/0, 3/0 - New England):** Named to his third career Pro Bowl and earned Associated Press All-Pro second-team honors after leading the league in points (156) and field goals made (35). Also set a team record with his 94.6 field goal percentage (35-of-37).

• Against Cincinnati (10/5), connected on a career high five of five field goals and tacked on four of four extra points for a career-high 19 points in the win.

• At Buffalo (10/12), converted three of four field goals, including a seasonlong 53-yarder, and tacked on four extra points in the win.

• Against Detroit (11/23), passed Gino Cappelletti for second on the Patriots all-time scoring list after converting two-of-two field goals and tacking on four-of-four extra points in the win.

• Against Miami (12/14), became the Patriots all-time leading scorer (1,165 points) after converting two-of-two field goals and five-of-five extra points in

#### the win.

• Against Baltimore (1/10), converted five of five extra points in the AFC Divisional win, becoming just the seventh player in NFL history with at least 100 kicking points in the postseason.

• Against Indianapolis (1/18), made a 21-yard field goal and tacked on six of six extra points in the AFC Championship Game win, becoming just the 11th player to make at least 20 career postseason field goals.

• Against Seattle (2/1), converted four-of-four extra points in the Super Bowl XLIX win to tie Adam Vinatieri (117) for most postseason kicking points in Patriots history and move into fourth place on the NFL's alltime postseason kicking points list. Kicked touchbacks on all five kickoff attempts in the Super Bowl, becoming the first kicker in NFL history to prevent a kickoff return in a Super Bowl in NFL history.

**2013** (16/0, 2/0 - New England): Earned Pro Bowl honors for the second time in his career. Played in all 16 regular season games and finished first in the NFL with 158 total points, a single-season career high and a Patriots team record, surpassing the 155 total points scored by Gino Cappelletti in 1964. Became one of six players in NFL history to lead the league in scoring in three separate seasons. Converted 38 of 41 field goals, setting the franchise record for most field goals in a season. His 92.7 conversion rate was second-highest in team history. The 38 field goals tied for fifthmost in a single season in NFL history. Reached the 1,000 point mark in his 119th career game, the only player in NFL history to reach that mark in fewer than 120 games. Set a then career-high with 21 consecutive field goals made in 2013, falling just two games shy of Adam Vinatieri's franchise record. Earned AFC Special Teams Player of the Month honors for October. Played in both playoff games and converted all six extra points and the lone field goal he attempted.

• At Buffalo (9/8), nailed a game-winning 35-yard field goal with five seconds left to give the Patriots a 23-21 season-opening win.

• Against New Orleans (10/13), connected on all three field goal attempts, including a then career-long 54-yarder in the third quarter.

• At N.Y. Jets (10/20), successfully converted three extra points and two field goal attempts, including a 44-yard try with 16 seconds left to tie the score and send the game into overtime.

• Against Denver (11/24), hit his third career regular season game-winning field goal in overtime to cap a Patriots 34-31 comeback win. Also set a new team record by scoring in his 102nd straight game.

• At Houston (12/1), connected on a game-winning field goal for the second straight game and fourth time in his regular-season career. Ended his then career-long streak of 21 straight conversions when he missed a 55-yard attempt in the second quarter. It was the second-longest streak in a single season in team history.

• Against Cleveland (12/8), made his 200th career field goal and reached 30 field goals in a season for the second time after setting the franchise record with 36 in 2008. Squibbed the first onside kick recovered by the Patriots since 1995, and first that led to a win since 1964, with 1:01 left that led to the game-winning touchdown. Gostkowski's 50-yard field goal in the fourth quarter was his 13th in 2013 of 40 or more yards to set a new team mark.

• At Baltimore (12/22), became the third player in team history to reach 1,000 points after two extra points in the first quarter, joining Adam Vinatieri (1,158) and Gino Cappelletti (1,130).

• Against Indianapolis (1/11), converted all six extra point attempts in the Divisional Playoff and was forced into punting duties for the first time in his career after Ryan Allen left in the second quarter with a shoulder injury and did not return. Finished with five punts for 209 yards (41.8 avg), including two 50-plus yard kicks.

**2012** (16/0, 2/0 - New England): Finished the regular season with an NFL-best and then-career-high 153 points, connecting on all 66 extra point attempts and 29 of 35 field goals.

• Against Arizona (9/16), hit four-of-five field goal attempts. Became the first player in Patriots history to connect on two 50-yard field goals in the same game when he drilled a 51-yarder in the third quarter and tied his career long with a 53-yarder in the fourth quarter.

• Against N.Y. Jets (10/21), converted two key field goals in the overtime win. The first was a 43-yard field goal to tie the game as time expired in regulation; the second was a 48-yarder in overtime to give the Patriots a 29-26 lead and the eventual victory.

**2011 (16/0, 3/0 - New England):** Played in all 16 games and finished the regular season 59 for 59 on extra points and 28 for 33 on field goal attempts, scoring 143 points, fourth most in team history. Added six special

teams tackles. Appeared in all three playoff games, kicking 10 extra points and successfully converting five field goal attempts.

• At N.Y. Jets (11/13), connected on field goals from 36, 37 and a seasonlong 50 yards, accounting for a season-high 13 points in the 37-16 win. Made two special teams tackles.

• Against Miami (12/24), made a touchdown-saving special teams tackle during the third quarter of the Patriots 17-point come-from-behind win.

• Against Baltimore (1/22), made all three field goal attempts from 29, 35 and 24 yards and both extra points in a three-point AFC Championship win.

2010 (8/0, 0/0 - New England): Played in the first eight games of the season, converting 10 of 13 field goal attempts and all 26 of his attempted extra points. Placed on injured reserve with a thigh injury on Nov. 10, 2010.
Against Baltimore (10/17), nailed a game-winning 35-yard field goal with 1:56 remaining in overtime, marking his first career game-winning overtime field goal in his first career opportunity. Also made a 24-yard field goal to tie the game at 20 with 1:51 remaining in regulation and a 26-yard field goal in the first quarter.

**2009** (16/0, 1/0 - New England): Kicked in all 16 games and connected on 26 of 31 field goals and 47 of 47 extra points for 125 total points. Finished the season with 513 career points to move into fourth place on the franchise scoring list.

• Against Buffalo (9/14), recovered a key fumble in the fourth quarter of the season-opener, diving on a Leodis McKelvin fumble on a kickoff return that was forced by Pierre Woods, giving the Patriots possession at the 31-yard line to help set up the go-ahead touchdown in a come-from-behind 25-24 Patriots win.

• Against Atlanta (9/27), passed Stanley Morgan (408 points) to move into fifth place on the Patriots all-time scoring list during the victory. Tied his career-high with four field goals in the win over the Falcons.

• At Denver (10/11), set a then-career-long with a 53-yard field goal, besting a 52-yard field goal he had vs. Chicago (11/26/06).

• Against Tennessee (10/18), tied a team record with eight extra points.

• Against Miami (11/8), named AFC Special Teams Player of the Week after tying his then-career-high with four field goals (30, 38, 34 and 40) in the Patriots 27-17 victory.

• Against Carolina (12/13), went over 100 points on the season with two field goals and two extra points. His 47-yard field goal was the 100th field goal of his career.

**2008 (16/0 - New England):** Selected to the Pro Bowl for the first time in his career and named to the Associated Press All-Pro first team. Set a Patriots single-season record and led the NFL with 36 field goals. Led the NFL with 148 points, the most by a Patriots player since the 1970 AFL-NFL merger and the second highest total in team history (Gino Cappelletti, 155 in 1964). Connected on 90 percent of his field goal tries (36 of 40), tying the third highest single-season field goal percentage in team history. Also selected as an All-Pro by ESPN.com, SI.com, The Sporting News and Pro Football Weekly. Named AFC Special Teams Player of the Month for the month of October, when he made nine of 10 field goal attempts.

• At N.Y. Jets (9/14), tied a then single-game career high with four field goals attempted.

• Against Arizona (12/21), set a then-single-game career high with 17 points (five extra point attempts and four field goals) in a snowstorm.

**2007 (16/0, 3/0 - New England):** Finished with a then-career-high 137 points for the season while successfully making 21 of 24 field goal attempts. Set a then-NFL record for extra point attempts while going a perfect 74 for 74.

• At Dallas (10/14), tallied a season-high 12 points while going six of six on extra point attempts and two of two on field goal attempts.

• At Buffalo (11/18), set career-highs in extra points made and extra points attempted with eight in the Patriots' dominating 56-10 win.

• At N.Y. Giants (12/29), tied a season-high with 12 points in the season finale, kicking a season-high three field goals and knocking in three extra points to finish the season a perfect 74 for 74 in extra point attempts.

• Against Jacksonville (1/12), connected on all four extra point attempts while making one-of-two field goal tries in the Patriots win in the AFC Divisional Playoff.

**2006 (16/0, 3/0 - New England):** Saw action in all 16 regular season contests and three postseason games and made good on 20 of 26 field goals and 43 of 44 extra point opportunities in his rookie season. Made 18 of his last 21 field goal attempts in the regular season. Finished fifth in the

AFC with 12 touchbacks. Connected on all eight of his field goal attempts in the 2006 postseason.

 Against Buffalo (9/10), connected on his first career NFL field goal from 32 yards out in the Patriots 19-17 victory.

 Against Houston (12/17), made on all four field goal attempts and all of his extra point opportunities.

• Against N.Y. Jets (1/7), made good on all three field goal attempts and all four extra point opportunities in the Wild Card game.

• At San Diego (1/14), gave the Patriots a 3-0 lead with a 50-yard field goal in the first quarter of the Divisional Playoff game. Then connected on his first career game-winning field goal from 31 yards out to give the Patriots a 24-21 lead with 1:10 remaining in the fourth quarter.

• At Indianapolis (1/21) in the AFC Championship Game, gave the Patriots a 31-28 lead with a 28-yard field goal in the fourth quarter. Nailed a 43-yard field goal with 3:49 left to play in the game, giving the Patriots a 34-31 lead.

#### COLLEGE:

• Finished his collegiate career placing 13th in NCAA Division 1-A history with 369 points and 14th with 70 successful field goals.

 His 369 career points set a Memphis record, shattering the old mark of 263 points by Joe Allison (1990-93).

 Made 70 of 92 field goals during his career, good for a 76.1 percent accuracy rate.

• Over his final two seasons, made 85.7 percent of his field goal attempts (42-of-49).

• Held the top three spots on the Tigers' single-season record list for points scored by a kicker, totaling 101 points in 2003, 108 in 2004 and 101 in 2005.

• His 44 successful extra points in 2003 topped the old school singleseason record of 42 by John Cobb (1949), and his 48 extra points in 2004 broke the previous record of 44, which he had established a year earlier.

· Majored in exercise and sport science at Memphis.

#### **PERSONAL:**

• Attended Madison (Miss.) Central High School, where he lettered for four years in football and soccer and three years in baseball.

• Earned all-state honors in all three sports.

· Holds the school record for the longest field goal at 55 yards.

• Completed his prep baseball career with a 16-2 record and a 1.00 ERA, leading Madison Central to the 2002 Mississippi state championship.

Also played baseball at the University of Memphis.

• Stephen and his wife, Hallie, have two sons, Slayden Kyle and Gannon William, and a daughter, Lyla.

• Born Stephen Carroll Gostkowski on Jan. 28, 1984 in Baton Rouge, La.

2006 Ne	w Engla	nd Pat	riots																					
			P.	AT		FG		1	-19	20	-29	30	-39	40	-49	5	60+					Kic	koffs	
Date	Орр	W/L	Ма	Att	Ma	Att	Pct	Ма	Att	Ма	Att	Ма	Att	Ma	Att	Ма	Att	LG	Pts	Kick-by-Kick	No	InEZ	ΤB	PctTB
Sept 10	Buf	W	2	2	1	1	100.0	0	0	0	0	1	1	0	0	0	0	32	5	32	4	4	0	0.0
Sept 17	@ NY.	W	3	3	1	2	50.0	0	0	1	2	0	0	0	0	0	0	20	6	20, 29b	5	3	1	20.0
Sept 24	Den	L	1	1	0	1	0.0	0	0	0	0	0	1	0	0	0	0	0	1	37b	2	1	1	50.0
Oct 1	@ Cin	W	5	5	1	2	50.0	0	0	1	1	0	0	0	1	0	0	24	8	48n, 24	7	6	4	57.1
Oct 8	Mia	W	2	2	2	2	100.0	0	0	0	0	2	2	0	0	0	0	35	8	31, 31	5	3	1	20.0
Oct 22	@ Buf	W	4	4	0	0	0.0	0	0	0	0	0	0	0	0	0	0	0	4		5	3	1	20.0
Oct 30	@ Min	W	4	4	1	1	100.0	0	0	1	1	0	0	0	0	0	0	23	7	23	6	1	1	16.7
Nov 5	Ind	L	2	2	2	3	66.7	0	0	1	1	0	1	1	1	0	0	49	8	49, 36n, 26	5	0	0	0.0
Nov 12	NYJ	L	0	0	2	2	100.0	0	0	1	1	1	1	0	0	0	0	31	6	31, 21	4	1	0	0.0
Nov 19	@ GB	W	5	5	0	0	0.0	0	0	0	0	0	0	0	0	0	0	0	5		6	3	0	0.0
Nov 26	Chi	W	2	2	1	1	100.0	0	0	0	0	0	0	0	0	1	1	52	5	52	4	2	0	0.0
Dec 3	Det	W	2	2	2	2	100.0	0	0	2	2	0	0	0	0	0	0	27	8	25, 27	5	0	0	0.0
Dec 10	@ Mia	L	0	0	0	0	0.0	0	0	0	0	0	0	0	0	0	0	0	0		1	1	1	100.0
Dec 17	Hou	W	4	4	4	4	100.0	0	0	1	1	3	3	0	0	0	0	36	16	26, 32, 31, 21	9	3	1	11.1
Dec 24	@ Jax	W	3	3	1	2	50.0	0	0	0	0	0	0	1	2	0	0	48	6	48, 49n	5	2	1	20.0
Dec 31	@ Ten	W	4	5	2	3	66.7	0	0	2	2	0	1	0	0	0	0	28	10	28, 26, 33n	8	2	0	0.0
Totals		12-4	43	44	20	26	76.9	0	0	10	11	7	10	2	4	1	1	52	103		81	35	12	15.0
Playoffs																								
Jan 1	NYJ	W	4	4	3	3	100.0	0	0	2	2	0	0	1	1	0	0	40	13	20, 40, 28	8	3	1	14.3
Jan 14	@ SD	W	1	1	3	3	100.0	0	0	0	0	2	2	0	0	1	1	50	10	50, 34, 31	6	0	0	0.0
Jan 21	@ IND		4	4	2	2	100.0	0	0	1	1	0	0	1	1	0	0	43	10	28, 43	7	4	2	28.6
Totals		2-1	9	9	8	8	100.0	0	0	3	3	2	2	2	2	1	1	50	33		21	7	3	15.0

2007 New England Patriots PAT FG 1-19 20-29 30-39 40-49 50+																								
			P.	AT		FG		1.	-19	20	-29	30	-39	4(	)-49	(	50+					Kio	koffs	
Date	Орр	W/L	Ма	Att	Ma	Att	Pct	Ma	Att	Ма	Att	Ма	Att	Ма	Att	Ма	Att	LG	Pts	Kick-by-Kick	No	InEZ	ΤB	PctTB
Sept 9	@ NY.	JW	5	5	1	1	100.0	0	0	1	1	0	0	0	0	0	0	22	8	22	7	5	1	14.3
Sept 16	SD	W	5	5	1	2	50.0	0	0	1	1	0	0	0	1	0	0	24	8	41n, 24	7	2	1	14.3
Sept 23	Buf	W	5	5	1	1	100.0	0	0	1	1	0	0	0	0	0	0	24	8	24	7	5	2	28.6
Oct 1	@ Cin	W	4	4	2	2	100.0	0	0	0	0	2	2	0	0	0	0	36	10	31, 36	7	3	1	14.3
Oct 7	Cle	W	4	4	2	2	100.0	0	0	2	2	0	0	0	0	0	0	25	10	20, 25	7	0	0	0.0
Oct 14	@ Dal	W	6	6	2	2	100.0	0	0	1	1	0	0	1	1	0	0	45	12	45, 22	9	6	2	22.2
Oct 21	@ Mia	W	7	7	0	0	0.0	0	0	0	0	0	0	0	0	0	0	0	7		8	5	3	37.5
Oct 28	Was	W	7	7	1	1	100.0	0	0	0	0	1	1	0	0	0	0	36	10	36	9	2	2	22.2
Nov 4	@ Ind	W	3	3	1	1	100.0	0	0	0	0	1	1	0	0	0	0	34	6	34	5	3	2	40.0
Nov 18	@ Buf	W	8	8	0	0	0.0	0	0	0	0	0	0	0	0	0	0	0	8		9	1	0	0.0
Nov 25	Phi	W	4	4	1	2	50.0	0	0	1	1	0	1	0	0	0	0	23	7	23, 32n	6	2	0	0.0
Dec 3	@ Bal	W	3	3	2	2	100.0	0	0	1	1	1	1	0	0	0	0	38	9	21, 38	6	2	1	16.7
Dec 9	Pit	W	4	4	2	3	66.7	0	0	1	1	0	0	1	2	0	0	42	10	48n, 42, 28	7	2	0	0.0
Dec 16	NYJ	W	2	2	2	2	100.0	0	0	1	1	1	1	0	0	0	0	34	8	26, 34	5	0	0	0.0
Dec 23	Mia	W	4	4	0	0	0.0	0	0	0	0	0	0	0	0	0	0	0	4		5	0	0	0.0
Dec 29	@ NY(	GΨ	3	3	3	3	100.0	0	0	0	0	2	2	1	1	0	0	45	12	37, 45, 37	8	0	0	0.0
Totals	-	16-0	74	74	21	24	87.5	0	0	10	10	8	9	3	5	0	0	45	137		112	38	15	13.4
Playoffs																								
Jan 12	Jax	W	4	4	1	2	50.0	0	0	0	0	1	2	0	0	0	0	35	7	35n, 35	6	2	1	16.7
Jan 20	SD	W	3	3	0	0	0.0	0	0	0	0	0	0	0	0	0	0	0	3		4	1	0	0.0
Feb 3	NYG	L	2	2	0	0	0.0	0	0	0	0	0	0	0	0	0	0	0	2		3	1	0	0.0
Totals		2-1	9	9	1	2	50.0	0	0	0	0	1	2	0	0	0	0	35	12		13	4	1	7.7

### 2008 New England Patriots

		PAT				FG		1-	-19	20	-29	30	-39	40	-49	5	60+					Kic	koffs	
Date	Орр	W/L	Ма	Att	Ма	Att	Pct	Ма	Att	Ма	Att	Ма	Att	Ma	Att	Ma	Att	LG	Pts	Kick-by-Kick	No	InEZ	ΤB	PctTB
Sept 7	KC	W	2	2	1	1	100.0	0	0	0	0	1	1	0	0	0	0	37	5	37	4	2	0	0.0
Sept 14	@ NY.	JW	1	1	4	4	100.0	0	0	3	3	1	1	0	0	0	0	37	13	21, 37, 28, 27	6	6	5	83.3
Sept 21	Mia	L	1	1	2	2	100.0	0	0	0	0	1	1	1	1	0	0	44	7	37, 44	4	1	1	25.0
Oct 5	@ SF	W	3	3	3	3	100.0	0	0	0	0	1	1	2	2	0	0	49	12	35, 40, 49	7	4	3	42.9
Oct 12	@ SD	L	1	1	1	2	50.0	0	0	0	0	0	0	1	2	0	0	47	4	48n, 47	3	1	1	33.3
Oct 20	Den	W	5	5	2	2	100.0	0	0	0	0	1	1	1	1	0	0	40	11	31, 40	8	2	1	12.5
Oct 26	StL	W	2	2	3	3	100.0	0	0	1	1	1	1	1	1	0	0	41	11	30, 27, 41	5	2	1	20.0
Nov 2	@ Ind	L	0	0	3	3	100.0	0	0	2	2	1	1	0	0	0	0	35	9	29, 35, 25	5	2	1	20.0
Nov 9	Buf	W	2	2	2	3	66.7	0	0	0	0	2	2	0	1	0	0	37	8	32, 49n, 37	5	1	1	20.0
Nov 13	NYJ	L	2	2	3	3	100.0	0	0	0	0	1	1	2	2	0	0	47	11	42, 31, 47	8	2	1	14.29
Nov 23	@ Mia	W	6	6	2	2	100.0	0	0	0	0	2	2	0	0	0	0	30	12	30, 30	9	5	1	11.1
Nov 30	Pit	L	1	1	1	2	50.0	0	0	1	2	0	0	0	0	0	0	29	4	29, 27n	3	0	0	0.0
Dec 7	@ Sea	W	1	1	3	3	100.0	0	0	1	1	0	0	1	1	1	1	50	10	50, 42, 27	6	0	0	0.0
Dec 14	@ Oak	W	7	7	0	0	0.0	0	0	0	0	0	0	0	0	0	0	0	7		8	2	0	0.0
Dec 21	Ari	W	5	5	4	4	100.0	0	0	1	1	3	3	0	0	0	0	38	17	38, 35, 24, 30	10	0	0	0.0
Dec 28	@ Buf	W	1	1	2	3	66.7	0	0	1	2	1	1	0	0	0	0	33	7	33, 26n, 23	4	1	1	25.0
Totals		11-5	40	40	36	40	90.0	0	0	10	12	16	16	9	11	1	1	50	148		95	31	17	18.1

2009 Ne	w Engla	and Pat																						
Dete	•	14//	1.1	AT		FG	<b>D</b> -4	1.00	-19	1	-29	1	)-39	1	-49		50+		<b>D</b> 1-	Kiala haa Kiala	L N .		koffs	D. (TD
Date Cart 11	Орр	W/L	Ma	Att	Ma	Att	Pct	Ma	Att	Ma	Att	Ma	Att	Ma	Att	Ma	Att	LG	Pts	Kick-by-Kick	No	InEZ	TB	PctTB
Sept 14	Buf	W	1	1	2	3	66.7	0	0	2	2	0	0	0	1	0	0	28	7	41n, 20, 28	5	4	1	20.0
Sept 20	@ NY		0	0	3	3	100.0	0	0	2	2	0	0	1	1	0	0	45	9	45, 25, 29	4	2	0	0.0
Sept 27	Atl	W	2	2	4	4	100.0	0	0	2	2	2	2	0	0	0	0	33	14	21, 33, 22, 33	7	4	2	28.6
Oct 4	Bal	W	3	3	2	2	100.0	0	0	0	0 0	2 0	2 0	0	0	0	0	33	9	32, 33	6	6	2	33.3
Oct 11	@ Dei		2	2 8		2 2	50.0	0	0 0	0	0	1		0	1 0	1	1	53	5	53, 40n	5	4 2	3 2	60.0
Oct 18	Ten	W	8 5	о 5	1	2	50.0 0.0	0	0			0	2 0	0	0	0 0	0 0	33 0	11 5	39n, 33	10 6	2	2	20.0
Oct 25	@ TB				-					0	0									20 20 24 40				50.0
Nov 8	Mia	W	1	1 4	4	4 2	100.0 100.0	0	0 0	0 0	0 0	3 2	3 2	1 0	1 0	0 0	0 0	40 36	13	30, 38, 34, 40 31, 36	6 7	3 6	2 3	33.3 42.9
Nov 15 Nov 22	@ Ind NYJ	L W	4	4	1	2	50.0	0	0	1	1	2	2	0	1	0	0	26	10 7	26, 40n	6	4	3 1	42.9 16.7
Nov 22 Nov 30	@ NO		2	4	1	2	50.0 50.0	0	0	0	0	1	1	0	0	0	1	36	5	36, 50n	4	4	0	0.0
Dec 6	@ Mia		3	3	0	0	0.0	0	0	0	0	0	0	0	0	0	0	0	3	50, 501	4	2	0	0.0
Dec 0 Dec 13	Car	W	2	2	2	2	100.0	0	0	0	0	0	0	2	2	0	0	48	8	48, 47	5	0	0	0.0
Dec 13 Dec 20	@ Buf		2	2	1	1	100.0	0	0	0	0	1	1	0	0	0	0	30	5	30	4	0	0	0.0
Dec 27	Jax	Ŵ	5	5	0	0	0.0	0	0	0	0	0	0	0	0	0	0	0	5	00	6	2	1	16.7
Jan 3	@ Hoi		3	3	2	2	100.0	0	0	0	Ő	0	Ő	1	1	1	1	51	9	51, 43	6	3	1	16.7
Totals	6	10-6	47	47	26	31	83.9	0	Û	7	7	12	13	5	8	2	3	53	125		91	47	21	23.1
Playoffs						•.		Ū	•					Ť	•	-	•				•.			
Jan 10	Bal	L	2	2	0	1	0.0	0	0	0	0	0	0	0	1	0	0	0	2	44n	3	1	0	0.0
Totals		0-1	2	2	0	1	0.0	0	0	0	0	0	0	0	1	0	0	0	2		3	1	0	0.0
			1															1			1			
2010 Ne	w Engla	and Pat	riots																					
				AT		FG			-19		-29		)-39		-49		50+						koffs	
Date	Орр	W/L	Ма	Att	Ма	Att	Pct	Ma	Att	Ma	Att	Ma	Att	Ма	Att	Ма	Att	LG	Pts	Kick-by-Kick		InEZ	TB	PctTB
Sept 12	Cin	W	5	5	1	3	33.3	0	0	0	0	1	1	0	1	0	1	32	8	32, 47n, 56n	7	3	3	42.9
Sept 19	@ NY		2	2	0	1	0.0	0	0	0	0	0	1	0	0	0	0	0	2	37n	3	1	1	33.3
Sept 26	Buf	W	5	5	1	1	100.0	0	0	0	0	0	0	1	1	0	0	43	8	43	6	3	1	16.7
Oct 4	@ Mia		5	5	2	2	100.0	0	0	1	1	1	1	0	0	0	0	30	11	23, 30	7	7	5	71.4
Oct 17	Bal	W	2	2	3	3	100.0	0	0	1	1	2	2	0	0	0	0	38	11	38, 24, 35	6	5	3	50.0
Oct 24	@ SD		2	2	3	3	100.0	0	0	0	0	2	2	1	1	0	0	40	11	40, 35, 35	6	4	1	16.7
Oct 31	Min	W	4	4	0	0	0.0	0	0 0	0	0 0	0 0	0 0	0	0 0	0	0 0	0	4		5	1	1	20.0
Nov 7	@ Cle	e L	1	1	0	0	0.0	-	•	0 n iniuro	u d reser	-	v	-	0	0	0	0	1		2	0	0	0.0
Totals		6-2	26	26	10	13	76.9	0		2 n	2	6	100. 10 7	2010	3	0	1	43	56		42	24	15	35.7
		• -			1			1		-	_	-	-	-	•	-	-	1			1			
2011 Ne	w Engla	and Pat	riots																					
				AT		FG			-19		-29		)-39		-49		50+						koffs	
Date	Орр	W/L	Ма	Att	Ma	Att	Pct	Ма	Att	Ма	Att	Ма	Att	Ма	Att	Ма	Att	LG	Pts	Kick-by-Kick	No	InEZ	TB	PctTB
Sept 12	@ Mia		5	5	1	2	50.0	0	0	1	1	0	0	0	1	0	0	20	8	48n, 20	7	4	1	14.3
Sept 18	SD	W	3	3	2	2	100.0	0	0	1	1	0	0	1	1	0	0	47	9	22, 47	6	5	3	50.0
Sept 25	@ Buf		4	4	1	1	100.0	0	0	1	1	0	0	0	0	0	0	23	7	23	6	6	5	83.3
Oct 2	@ 0a		4	4	1	1	100.0	0	0	0	0	0	0	1	1	0	0	44	7	44	6	4	1	16.7
Oct 9	NYJ	W	3	3	3	3	100.0	0	0	2	2	0	0	1	1	0	0	44	12	44, 24, 28	7	7	2	28.6
Oct 16	Dal	W	2	2	2	2	100.0	0	0	1	1	1	1	0	0	0	0	31	8	31, 26	5	4	3	60.0
Oct 30	@ Pit		2	2	1	2	50.0	0	0	0	0	0	0	1	2	0	0	46	5	46, 42n	5	2	0	0.0
Nov 6	NYG	L	2	2	2	3	66.7	0	0	0	1	1	1	1	1	0	0	45	8	27n, 32, 45	5	3	1	20.0
Nov 13	@ NY		4	4	3	3	100.0	0	0	1	1	1	1	0	0	1	1	50 21	13 10	50, 36, 27 21, 10	8	4	2	25.0
Nov 21	KC @ Phi	W	4	4	2	2	100.0	1	1	1	1	0 0	0 1	0 1	0	0	0	21	10	21, 19 30p 45	7 7	4	1 5	14.3
Nov 27	@ Phi		5 4	5 4	1	2	50.0	0	0	0	0	0 1	1		1	0	0	45 20	8 7	39n, 45	6	7 6	5 4	71.4
Dec 4 Dec 11	Ind @Wa	W	4	4 4	1	1 2	100.0 100.0	0 0	0 0	0 2	0 2	0	1	0 0	0 0	0 0	0 0	39 24		39 23 24	6	6 3	4 0	66.7 0.0
Dec 11 Dec 18	@ Wa @ Dei		4 5	4 5	2	2	100.0	0	0	2	2	0 1	1	0	0	0	0	24 34	10 11	23, 24 21, 34	0 7	3 7	0 3	0.0 42.9
Dec 18 Dec 24	@ Del Mia	W	5 3	э 3	2	2	66.7	0	0	0	0	0	0	2	2	0	1	54 45	9	51n, 45, 42	6	7 5	3 3	42.9 50.0
Jan 1	Buf	W	5	5 5	2	2	100.0	0	0	1	1	0	0	2	2	0	0	45 47	9 11	47, 20	9	9	3 7	77.8
Totals	Dui	13-3	59	59	28	33	84.8	1	1	12	13	5	6	9	11	1	2	50	143	TI, 20	103	80	41	40.6
Playoffs		10-0	00	00	20	00	J-1.0	'	'	14	10	5	0	3		1	4	00	140		100	00	71	-v.v
Jan 14	Den	W	6	6	1	1	100.0	0	0	1	1	0	0	0	0	0	0	20	9	20	8	6	4	50.0
Jan 22	Bal	Ŵ	2	2	3		100.0	0	0	2	2	1	1	0	0	0	0	35	11	29, 35, 24	6	5	5	83.3
Feb 5	NYG	Ľ	2	2	1	1	100.0	0	Ő	1	1	0	0	Ũ	0	Ũ	Ő	29	5	29	4	1	1	25.0
Totals		2-1	10	10	5		100.0	0	0	4	4	1	1	0	0	0	0	35	25		18	12	10	55.6
									l												* 			

2012 Nev	w Engla	nd Pat	riots																					
	Ũ		P/	AT		FG		1-	-19	20	-29	30	-39	40	)-49	5	50+					Kic	koffs	
Date	Орр	W/L	Ма	Att	Ма	Att	Pct	Ма	Att	Ма	Att	Ма	Att	Ма	Att	Ма	Att	LG	Pts	Kick-by-Kick	No	InEZ	ΤВ	PctTB
Sept 9	@ Ten	W	4	4	2	2	100.0	0	0	1	1	1	1	0	0	0	0	31	10	25, 31	7	6	3	42.9
Sept 16	Ari	L	0	0	4	5	80.0	0	0	0	0	1	1	1	2	2	2	53	12	46, 34, 51, 53, 42n	6	5	4	66.7
Sept 23	@ Bal	L	3	3	3	3	100.0	0	0	1	1	1	1	1	1	0	0	49	12	37, 49, 20	7	5	3	42.9
Sept 30	@ Buf	W	7	7	1	3	33.3	0	0	0	0	1	1	0	2	0	0	30	10	49n, 42n, 30	9	9	8	88.9
Oct 7	Den	W	4	4	1	1	100.0	0	0	1	1	0	0	0	0	0	0	23	7	23	6	5	2	33.3
Oct 14	@ Sea	L	2	2	3	3	100.0	0	0	1	1	2	2	0	0	0	0	35	11	25, 35, 35	6	6	4	66.7
Oct 21	NYJ	W	3	3	2	2	100.0	0	0	0	0	0	0	2	2	0	0	48	9	43, 48	5	4	1	20.0
Oct 28	@ StL	W	6	6	1	1	100.0	0	0	1	1	0	0	0	0	0	0	26	9	26	8	5	3	37.5
Nov 11	Buf	W	4	4	3	3	100.0	0	0	1	1	0	0	2	2	0	0	48	13	43, 48, 27	8	8	6	75.0
Nov 18	Ind	W	8	8	1	2	50.0	0	0	0	0	1	2	0	0	0	0	31	11	36n, 31	10	4	3	30.0
Nov 22	@ NYJ	W	7	7	0	1	0.0	0	0	0	0	0	1	0	0	0	0	0	7	39n	8	7	1	12.5
Dec 2	@ Mia	W	2	2	3	4	75.0	0	0	1	1	1	1	1	2	0	0	43	11	49n, 43, 32, 20	6	6	5	83.3
Dec 10	Hou	W	6	6	0	0	0.0	0	0	0	0	0	0	0	0	0	0	0	6		7	7	5	71.4
Dec 12	SF	L	4	4	2	2	100.0	0	0	0	0	1	1	1	1	0	0	41	10	32, 41	7	4	1	16.7
Dec 23	@ Jax	W	2	2	3	3	100.0	0	0	1	1	1	1	1	1	0	0	49	11	25, 49, 38	6	2	1	16.7
Dec 30	Mia	W	4	4	0	0	0.0	0	0	0	0	0	0	0	0	0	0	0	4		5	4	2	40.0
Totals		12-4	66	66	29	35	82.9	0	0	8	8	10	12	9	13	2	2	53	153		111	87	52	47.3
Playoffs																								
Jan 13	Hou	W	5	5	2	2	100.0	0	0	0	0	2	2	0	0	0	0	38	11	37, 38	8	6	3	37.5
Jan 20	Bal	L	1	1	2	2	100.0	0	0	1	1	1	1	0	0	0	0	31	7	31, 25	3	0	0	0.0
Totals		1-1	6	6	4	4	100.0	0	0	1	1	3	3	0	0	0	0	38	18		11	6	3	27.3

2013 New England Patriots PAT FG 1-19 20-29 30-39 40-49														50+					K:	koffs				
D.4	•	14//					D.4												<b>D</b> 4-	Kiele Inc. Kiele	L N.			
Date	Opp	W/L	Ma	Att	Ma	Att	Pct	Ma	Att	Ma	Att	Ma	Att	Ma	Att	Ma	Att	LG	Pts	Kick-by-Kick		InEZ	TB	PctTB
Sept 8	@ Buf		2	2	3	3	100.0	0	0	0	0	2	2	1	1	0	0	48	11	48, 33, 35	6	6	5	83.3
Sept 12	NYJ	W	1	1	2	3	66.7	0	0	1	1	1	1	0	1	0	0	30	7	21, 30, 43n	4	4	4	100.0
Sept 22	TB	W	2	2	3	3	100.0	0	0	0	0	1	1	1	1	1	1	53	11	53, 46, 33	5	5	5	100.0
Sept 29	@ Atl	W	3	3	3	3	100.0	0	0	1	1	0	0	2	2	0	0	49	12	48, 22, 49	7	7	6	85.7
Oct 6	@ Cin	L	0	0	2	2	100.0	1	1	0	0	0	0	1	1	0	0	42	6	42, 19	3	3	2	66.7
Oct 13	NO	W	3	3	3	3	100.0	0	0	1	1	1	1	0	0	1	1	54	12	35, 54, 23	7	6	4	57.1
Oct 20	@ NY.	JL	3	3	2	2	100.0	0	0	0	0	1	1	1	1	0	0	44	9	39, 44	6	6	5	83.3
Oct 27	Mia	W	3	3	2	2	100.0	0	0	0	0	1	1	1	1	0	0	48	9	34, 48	6	5	3	50.0
Nov 3	Pit	W	7	7	2	2	100.0	0	0	1	1	1	1	0	0	0	0	32	13	20, 32	10	6	4	40.0
Nov 13	@ Car	L	2	2	2	2	100.0	0	0	1	1	0	0	1	1	0	0	42	8	42, 26	5	5	2	40.0
Nov 24	Den	W	4	4	2	2	100.0	0	0	0	0	2	2	0	0	0	0	31	10	31, 31	7	4	4	57.1
Dec 1	@ Hou	u W	4	4	2	3	66.7	0	0	0	0	0	0	0	0	2	3	53	10	55n, 53, 53	7	7	5	71.4
Dec 8	Cle	W	1	1	2	2	100.0	0	0	0	0	1	1	0	0	1	1	50	7	33, 50	6	3	2	40.0
Dec 15	@ Mia	L	2	2	2	3	66.7	0	0	2	2	0	0	0	1	0	0	23	8	22, 48n, 23	5	3	2	40.0
Dec 22	@ Bal		5	5	2	2	100.0	0	0	0	0	0	0	2	2	0	0	45	11	45, 42	8	8	6	75.0
Dec 29	Buf	W	2	2	4	4	100.0	0	0	1	1	2	2	1	1	0	0	43	14	43, 35, 29, 35	7	6	6	85.7
Totals		12-4	44	44	38	41	92.7	1	1	8	8	13	13	11	13	5	6	54	158	· · ·	99	84	65	66.3
Playoffs																								
Jan 11	Ind	W	5	5	0	0	0.0	0	0	0	0	0	0	0	0	0	0	0	5		7	7	7	100.0
Jan 19	@ Der	n L	1	1	1	1	100.0	0	0	0	0	0	0	1	1	0	0	47	4	47	4	2	2	66.7
Totals	Ŭ	1-1	6	6	1	1	100.0	0	0	0	0	0	0	1	1	0	0	47	9		11	9	9	90.0

	•				FG		1-	-19	20	-29	30	-39	40	-49	5	50+					Kic	koffs		
Date	Орр	W/L	Ма	Att	Ма	Att	Pct	Ма	Att	Ма	Att	Ма	Att	Ma	Att	Ма	Att	LG	Pts	Kick-by-Kick	No	InEZ	ΤB	PctTB
Sept 7	@ Mia	L	2	2	2	2	100.0	0	0	0	0	0	0	2	2	0	0	47	8	45, 47	5	4	2	40.0
Sept 14	@ Min	W	3	3	3	3	100.0	0	0	1	1	0	0	2	2	0	0	48	12	48, 47, 27	7	5	4	57.1
Sept 21	Oak	W	1	1	3	3	100.0	0	0	2	2	1	1	0	0	0	0	36	10	21, 20, 36	4	4	4	100.0
Sept 29	@ KC	L	2	2	0	0	0.0	0	0	0	0	0	0	0	0	0	0	0	2		3	2	1	33.3
Oct 5	Cin	W	4	4	5	5	100.0	1	1	1	1	1	1	2	2	0	0	48	19	48, 19, 23, 47, 35	10	8	3	30.0
Oct 12	@ Buf	W	4	4	3	4	75.0	0	0	0	0	0	1	2	2	1	1	53	13	36n, 42, 53, 40	7	7	5	71.4
Oct 16	NYJ	W	3	3	2	2	100.0	0	0	0	0	2	2	0	0	0	0	39	9	39, 36	5	5	3	60.0
Oct 26	Chi	W	6	6	3	3	100.0	0	0	2	2	1	1	0	0	0	0	39	15	23, 27, 39	10	8	5	50.0
Nov 2	Den	W	4	4	3	3	100.0	0	0	1	1	0	0	2	2	0	0	49	13	49, 29, 45	9	3	3	33.3
Nov 16	@ Ind	W	6	6	0	0	0.0	0	0	0	0	0	0	0	0	0	0	0	6		7	6	5	71.4
Nov 23	Det	W	4	4	2	2	100.0	0	0	0	0	1	1	1	1	0	0	43	10	35, 43	6	6	5	83.3
Nov 30	@ GB	L	3	3	0	1	0.0	0	0	0	0	0	0	0	1	0	0	0	3	47n	4	2	0	0.0
Dec 7	@ SD	W	2	2	3	3	100.0	0	0	2	2	1	1	0	0	0	0	38	11	22, 22, 38	6	5	4	66.7
Dec 14	Mia	W	5	5	2	2	100.0	0	0	0	0	2	2	0	0	0	0	36	11	35, 36	8	6	6	75.0
Dec 21	@ NYJ	W	2	2	1	1	100.0	0	0	1	1	0	0	0	0	0	0	24	5	24	4	2	1	25.0
Dec 28	Buf	L	0	0	3	3	100.0	0	0	1	1	1	1	1	1	0	0	44	9	24, 44, 35	4	3	2	50.0
Totals		9-7	31	33	35	42	83.3	0	0	10	10	7	7	16	20	2	5	52	136		80	66	47	58.8

Playoffs																							
Jan 10	Bal	W	5	5	0	0	0.0	0	0	0	0	0	0	0	0	0	0	0	5	6	2	0	0.0
Jan 18	Ind						100.0													8	6	4	50.0
Feb 1	Sea	W	4	4	0	0	0.0	0	0	0	0	0	0	0	0	0	0	0	4	5	5	5	100.0
Totals		3-0	15	15	1	1	100.0	0	0	1	1	0	0	0	0	0	0	21	18	19	13	9	47.4

2015 Ne	w Englai	na Pat	riots																					
			Р	AT		FG		1.	-19	20	-29	30	-39	40	-49	5	60+					Kic	koffs	
Date	Орр	W/L	Ма	Att	Ма	Att	Pct	Ма	Att	LG	Pts	Kick-by-Kick	No	InEZ	ΤB	PctTB								
Sept 10	Pit	W	4	4	0	0	0.0	0	0	0	0	0	0	0	0	0	0	0	4		5	5	4	80.0
Sept 20	@ Buf	W	4	4	4	4	100.0	0	0	2	2	0	0	1	1	1	1	50	16	46, 21, 50, 25	9	8	7	77.8
Sept 27	Jax	W	6	6	3	3	100.0	0	0	1	1	0	0	2	2	0	0	46	15	46, 20, 46	10	9	7	70.0
Oct 11	@ Dal	W	3	3	3	3	100.0	0	0	0	0	1	1	1	1	1	1	57	12	49, 57, 34	7	7	6	85.7
Oct 18	@ Ind	W	4	4	2	2	100.0	0	0	0	0	1	1	1	1	0	0	40	10	40, 35	7	7	6	85.7
Oct 25	NYJ	W	3	3	3	3	100.0	0	0	1	1	1	1	1	1	0	0	46	12	38, 46, 24	7	7	5	71.4
Oct 29	Mia	W	4	4	2	2	100.0	0	0	0	0	1	1	0	0	1	1	52	10	52, 36	7	7	5	71.4
Nov 8	Was	W	3	3	2	2	100.0	0	0	2	2	0	0	0	0	0	0	21	9	21, 21	6	4	2	40.0
Nov 15	@ NYC	G W	3	3	2	2	100.0	0	0	0	0	1	1	0	0	1	1	54	9	31, 54	6	5	3	50.0
Nov 23	Buf	W	2	2	2	3	66.7	0	0	0	0	2	2	0	0	0	1	35	8	35, 54n, 35	5	4	3	60.0
Nov 29	@ Den	L	3	3	1	1	100.0	0	0	0	0	0	0	1	1	0	0	47	6	47	4	4	2	50.0
Dec 6	Phi	L	4	4	0	0	0.0	0	0	0	0	0	0	0	0	0	0	0	4		3	1	0	0.0
Dec 13	@ Hou	W	3	3	2	2	100.0	0	0	0	0	0	0	2	2	0	0	49	9	43, 49	6	6	5	83.3
Dec 20	Ten	W	3	3	4	5	80.0	0	0	0	0	2	2	2	3	0	0	43	15	43, 48	8	7	6	75.0
Dec 27	@ NYJ	L	2	2	2	2	100.0	0	0	0	0	1	1	1	1	0	0	44	8	43, 48n, 38, 42, 32	6	5	5	83.3
Jan 3	@ Mia		1	1	1	2	50.0	0	0	0	0	1	1	0	1	0	0	34	4		3	3	3	100.0
Totals		12-4	52	52	33	36	91.7	0	0	6	6	11	11	12	14	4	5	57	151		99	89	69	71.1
Playoffs																								
Jan 16	KC	W	3	3	2	2	100.0	0	0	0	0	1	1	1	1	0	0	40	9	40, 32	6	6	3	50.0
Jan 24	@ Den	L	0	1	2	2	100.0	0	0	0	0	1	1	1	1	0	0	46	6	46, 38	5	4	4	100.0
Totals		1-1	3	4	4	4	100.0	0	0	0	0	2	2	2	2	0	0	46	15		11	10	7	70.0

#### 2016 New England Patriots

2015 New England Patriots

			P	AT		FG		1.	-19	20	-29	30	)-39	40	)-49	5	60+					Kie	ckoffs	
Date	Орр	W/L	Ма	Att	Ма	Att	Pct	Ma	Att	Ма	Att	Ma	Att	Ma	Att	Ма	Att	LG	Pts	Kick-by-Kick	No	InEZ	ΤB	PctTB
Sept 11	@ Ari	W	2	2	3	3	100.0	0	0	0	0	1	1	1	1	1	1	53	11	47, 53, 32	6	4	2	33.3
Sept 18	Mia	W	4	4	1	2	50.0	0	0	0	0	1	2	0	0	0	0	34	7	34, 39n	6	6	5	83.3
Sept 22	Hou	W	3	3	2	2	100.0	0	0	2	2	0	0	0	0	0	0	25	9	24, 25	6	4	3	50.0
Oct 2	Buf	L	0	0	0	1	0.0	0	0	0	0	0	0	0	1	0	0	0	0	48n	1	1	1	100.0
Oct 9	@ Cle	W	4	4	1	2	50.0	0	0	0	0	1	1	0	0	0	1	31	7	50n, 31	6	2	2	33.3
Oct 16	Cin	W	3	4	2	2	100.0	0	0	0	0	1	1	1	1	0	0	46	9	46, 31	7	5	4	57.1
Oct 23	@ Pit	W	3	4	0	0	0.0	0	0	0	0	0	0	0	0	0	0	0	3		5	3	2	40.0
Oct 23	@ Buf	W	5	5	2	2	100.0	0	0	0	0	1	1	0	0	1	1	51	11	51, 32	7	5	4	57.1
Nov 23	Sea	L	3	3	1	1	100.0	0	0	0	0	1	1	0	0	0	0	30	6	30	5	3	3	60.0
Nov 20	@ SF	W	3	4	1	1	100.0	0	0	0	0	1	1	0	0	0	0	38	6	38	6	5	5	83.3
Nov 27	@ NY.	JW	1	1	3	4	75.0	0	0	2	2	0	1	1	1	0	0	41	10	28, 39n, 29, 41	6	4	3	50.0
Dec 4	LAR	W	2	2	4	4	100.0	0	0	1	1	0	0	3	3	0	0	48	14	28, 48, 45, 45	7	7	3	42.9
Dec 12	Bal	W	4	4	0	0	0.0	0	0	0	0	0	0	0	0	0	0	0	4		5	5	3	60.0
Dec 18	@ Der	n W	1	1	3	3	100.0	0	0	1	1	0	0	2	2	0	0	45	10	45, 40, 21	5	4	3	60.0
Dec 24	NYJ	W	5	5	2	2	100.0	0	0	2	2	0	0	0	0	0	0	29	11	29, 22	8	4	4	50.0
Jan 1	@ Mia		3	3	2	3	66.7	0	0	1	1	0	0	1	1	0	1	40	9	40, 26, 52n	7	5	5	71.4
Totals		14-2	46	49	27	32	84.4	0	0	9	9	7	9	9	10	2	4	53	127		93	67	52	55.9
Playoffs																								
Jan 14	Hou	W	4	4	2	2	100.0	1	1	0	0	0	0	1	1	0	0	43	10	19, 43	7	4	4	57.1
Jan 22	Pit	W	3	4	3	3	100.0	0	0	1	1	1	1	1	1	0	0	47	12	31, 47, 26	8	6	5	62.5
Feb 5	Atl	W	0	1	2	2	100.0	0	0	0	0	1	1	1	1	0	0	41	6	41, 33	6	1	0	0.0
Totals		3-0	7	9	7	7	100.0	1	1	1	1	2	2	3	3	0	0	47	28		21	11	9	45.0

#### 2017 New England Patriots 20-29 30-39 PAT FG 1-19 40-49 50+ Kickoffs Pct LG Pts Kick-by-Kick PctTB Date Орр W/L Ма Att Ма Att Ma Att Ма Att Ма Att Ma Att Ma Att No InEZ ΤB Sept 7 KC 100.0 25, 32 33.3 Sept 17 @ NO W 3 100.0 12 28, 24, 27 28.6 33.3 Sept 24 Hou W 0.0 Oct 1 Car L 3 100.0 12 41, 35, 58 50.0 13 27, 23, 45, 48 Oct 5 @ TB W 100.0 83.3 2 50.0 @NYJ W 6 47n, 28 40.0 Oct 15 Oct 22 Atl W 3 100.0 11 29, 21, 38 16.7 LAC W 13 25, 36, 43n, 43, 43n, 26 Oct 29 6 66.7 33.3 Nov 12 @ Den W 2 100.0 12.5 11 25, 28 Nov 19 @ Oak W 4 100.0 62, 51, 40, 29 85.7 Nov 26 Mia W 0.0 33.3

Dec 3 Dec 11 Dec 17	@ Buf @ Mia @ Pit	W	2 2 1	2 2 2	3 2 2		100.0 100.0 100.00	0 0 0	0 0 0	0 0 0	0 0 0	2 1 1	2 1 1	0 1 1	0 1 1	1 0 0	1 0 0	50 46 46	11 8 7	50, 31, 39 46, 33 32, 46	6 5 6	5 1 2	3 1 1	50.0 25.0 16.7
Dec 24 Dec 31	Buf NYJ	W	4	4 3	3	3	100.0 100.0	0 0	0 0	1	1	1	1	1	1	0	0	40 21	13 6	21, 40, 34 21	8	6 1	6 1	75.0 20.0
Totals		13-3	3 45	3 47	37	40	92.5	0	0	16	16	9	9	8	11	4	4	62	156	21	99	60	40	<u>40.8</u>
Playoffs																								
Flayons																								
Jan 13	Ten	W	5	5	0	1	0.0	0	0	0	0	0	0	0	0	0	1	0	5	53n	6	5	2	33.3
		W W	5 3	5 3	0 1	1 1	0.0 100.0	0 0	0 0	0 0	0 0	0 1	0 1	0 0	0 0	0 0	1 0	0 31	5 6	53n 31	6 5	5 4	2 3	33.3 60.0
Jan 13	Ten		5 3 3	-	0 1 2	1 1 3		•		0 0 1	0 0 2	0 1 0	0 1 0	0 0 1	0 0 1	0 0 0	1 0 0	0 31 45	-		6 5 7	4	2 3 3	

#### 2018 New England Patriots

2010 140	w Liiyia	nu rai	11013																					
	PAT				FG		1-19		20-29		30-39		40-49		5	50+					Kic	koffs		
Date	Орр	W/L	Ма	Att	Ма	Att	Pct	Ма	Att	Ма	Att	Ма	Att	Ма	Att	Ма	Att	LG	Pts	Kick-by-Kick	No	InEZ	ΤB	PctTB
Sept 9	Hou	W	3	3	2	2	100.0	0	0	0	0	2	2	0	0	0	0	39	9	39, 35	6	4	1	16.7
Sept 16	@ Jax	L	2	2	2	3	66.7	0	0	1	1	0	0	1	1	0	1	46	8	54n, 29, 46	5	3	2	40.0
Sept 23		L	1	1	1	1	100.0	0	0	0	0	1	1	0	0	0	0	36	4	36	3	3	3	100.0
Sept 30	Mia	W	5	5	1	1	100.0	0	0	1	1	0	0	0	0	0	0	20	8	20	7	6	5	71.4
Oct 4	Ind	W	5	5	1	1	100.0	0	0	0	0	0	0	1	1	0	0	45	8	45	7	6	6	85.7
Oct 14	KC	W	4	4	5	5	100.0	0	0	2	2	1	1	1	1	1	1	50	19	48, 24, 39, 50, 28	9	6	4	44.4
Oct 21	@ Chi	W	5	5	1	1	100.0	0	0	1	1	0	0	0	0	0	0	29	8	29	7	6	3	42.9
Oct 29	@ Buf	W	1	1	4	5	80.0	0	0	2	2	1	1	1	1	0	1	40	13	25, 40, 28, 50n, 25	7	4	4	57.1
Nov 4	ĞΒ	W	4	4	1	1	100.0	0	0	1	1	0	0	0	0	0	0	28	7	28	6	4	4	66.7
Nov 11	@ Ten	L	1	1	1	2	50.0	0	0	0	0	0	0	0	0	1	2	52	4	52, 52n	3	1	1	33.3
Nov 24	@ NY.		3	3	2	2	100.0	0	0	0	0	2	2	0	0	0	0	34	9	34, 32	6	5	4	66.7
Dec 2	Min	W	3	3	1	2	50.0	0	0	1	1	0	0	0	1	0	0	20	6	20, 48n	5	3	3	60.0
Dec 9	@ Mia	L	3	4	2	3	66.7	0	0	1	1	1	1	0	1	0	0	32	9	42n, 32, 22	7	6	5	71.4
Dec 16	@ Pit	L	1	1	1	1	100.00	0	0	0	0	1	1	0	0	0	0	33	4	33	3	2	2	66.7
Dec 23	Buf	W	3	3	1	1	100.0	0	0	1	1	0	0	0	0	0	0	24	6	24	5	2	1	20.0
Dec 30	NYJ	W	5	5	1	1	100.0	0	0	0	0	1	1	0	0	0	0	38	8	38	7	3	2	28.6
Totals		11-5	49	50	27	32	84.4	0	0	11	11	10	10	4	6	2	5	52	130		93	64	50	53.8
Playoffs																								
Jan 13	LAC	W	5	5	2	2	100.0	0	0	1	1	1	1	0	0	0	0	30	11	28, 30	8	2	2	25.0
Jan 20	@ KC	W	4	4	1	1	100.0	0	0	0	0	0	0	1	1	0	0	47	7	47	6	2	1	16.7
Feb 3	LAR	W	1	1	2	3	66.7	0	0	0	0	0	0	2	3	0	0	42	7	46n, 42, 41	4	3	3	75.0
Totals		3-0	10	10	5	6	83.3	0	0	1	1	1	1	3	4	0	0	47	25		18	7	6	33.3

#### 2019 New England Patriots

		PAT			FG		1-19		20-29		30-39		40-49		50+					Kic		ckoffs		
Date	Орр	W/L	Ма	Att	Ма	Att	Pct	Ma	Att	Ma	Att	Ма	Att	Ма	Att	Ма	Att	LG	Pts	Kick-by-Kick	No	InEZ	ΤB	PctTB
Sept 8	Pit	W	3	3	4	4	100.0	0	0	1	1	2	2	1	1	0	0	41	15	25, 41, 35, 39	8	6	6	75.0
Sept 15	@ Mia	W	4	6	1	2	50.0	0	0	1	1	0	0	0	1	0	0	28	7	48n, 28	8	8	7	87.5
Sept 22	NYJ	W	3	4	1	1	100.0	0	0	0	0	1	1	0	0	0	0	37	6	37	6	6	6	100.0
Sept 29	@ Buf	W	1	2	1	1	100.0	0	0	1	1	0	0	0	0	0	0	23	4	23	4	3	2	50.0
	-	Placed on injured reserve on Oct. 2, 2019																						
Totals		4-0	11	15	7	8	87.5	0	0	3	3	3	3	1	2	0	0	41	32		26	23	21	80.8

#### 2020 Tennessee Titans

		PAT			T FG			1	-19	20-29		30-39		40-49		5	50+					Kickoffs		
Date	Орр	W/L	Ма	Att	Ма	Att	Pct	Ма	Att	Ма	Att	Ма	Att	Ма	Att	Ма	Att	LG	G Pts Kick-by-Kick		No	InEZ	ΤB	PctTB
Sept 14	@ Den	W	1	2	1	4	25.0	0	0	1	1	0	0	0	3	0	0	25	4	47wr, 44b, 42wl, 25	4	4	4	100.0
Sept 20	Jax	W	3	4	2	2	100.0	0	0	0	0	0	0	1	1	1	1	51	9	51, 49	6	5	5	83.3
Sept 27	@ Min	W	1	1	6	6	100.0	0	0	0	0	3	3	0	0	3	3	55	19	39, 31, 30, 51, 54, 55	9	7	7	77.8
Oct 13	Buf	W	6	6	0	0	-	0	0	0	0	0	0	0	0	0	0	-	6		7	4	1	14.3
Oct 18	Hou	W	4	4	0	2	0.0	0	0	0	1	0	1	0	0	0	0	-	4	27b, 37wr	6	5	4	66.7
Oct 25	Pit	L	3	3	1	2	50.0	0	0	0	0	0	0	0	1	1	1	51	6	51, 45wr	5	4	4	80.0
Nov 1	@ Cin	L	2	2	0	1	0.0	0	0	0	0	0	0	0	0	0	1	-	2	53ru	4	0	0	0.0
Nov 8	Chi	W	3	3	1	1	100.0	0	0	0	0	0	0	1	1	0	0	40	6	40	5	3	2	40.0
Nov 12	Ind	L	2	2	1	2	50.0	0	0	0	0	0	0	0	1	1	1	50	5	50, 44wr	4	2	1	25.0
Nov 22	@ Bal	W	1	1	3	3	100.0	0	0	1	1	0	0	2	2	0	0	40	10	40, 40, 22	7	7	5	71.4
Nov 29	@ Ind	W	6	6	1	1	100.0	0	0	0	0	0	0	1	1	0	0	49	9	49	8	7	6	75.0
Dec 6	Cle	L	3	3	0	0	-	0	0	0	0	0	0	0	0	0	0	-	3		6	4	4	66.7
Dec 13	@ Jax	W	4	4	1	1	100.0	0	0	0	0	0	0	0	0	1	1	53	7	53	5	4	4	80.0
Dec 20	Det	W	5	5	1	1	100.0	0	0	0	0	1	1	0	0	0	0	38	8	38	8	7	4	50.0
Dec 27	@ GB	L	2	2	0	0	-	0	0	0	0	0	0	0	0	0	0	-	2		3	0	0	0.0
Jan 3	@ Hou	W			2 0 0			Re		eserve/COVID														
Totals		10-5	46	48	18	26	69.2	0	0	2	3	4	5	5	10	7	8	55	100		87	63	51	58.6

## **STEPHEN GOSTKOWSKI'S NFL STATISTICS**

					كخطر	فسلطه							عكف		والترقي ال								L,
REGU	LAR SEASON		P	AT		FG		1-	19	20	-29	30-	-39	40-			0+				Kick	offs	
Date	Team	GP	Ма	Att	Ма	Att	Pct	Ма	Att	Ма	Att	Ма	Att	Ма	Att	Ма	Att	LG	Pts	No	InEZ	ΤВ	PctTB
2006	New England	16	43	44	20	26	76.9	0	0	10	11	7	10	2	4	1	1	52	103	81	35	12	15.0
2007	New England	16	74	74	21	24	87.5	0	0	10	10	8	9	3	5	0	0	45	137	112	38	15	13.4
2008	New England	16	40	40	36	40	90.0	0	0	10	12	16	16	9	11	1	1	50	148	95	31	17	18.1
2009	New England	16	47	47	26	31	83.9	0	0	7	7	12	13	5	8	2	3	53	125	91	47	21	23.1
2010	New England	8	26	26	10	13	76.9	0	0	2	2	6	7	2	3	0	1	43	56	42	24	15	35.7
2011	New England	16	59	59	28	33	84.8	1	1	12	13	5	6	9	11	1	2	50	143	103	80	41	40.6
2012	New England	16	66	66	29	35	82.9	0	0	8	8	10	12	9	13	2	2	53	153	111	87	52	47.3
2013	New England	16	44	44	38	41	92.7	1	1	8	8	13	13	11	13	5	6	54	158	99	84	65	66.3
2014	New England	16	51	51	35	37	94.6	1	1	11	11	10	11	12	13	1	1	53	156	99	76	53	53.5
2015	New England	16	52	52	33	36	91.7	0	0	6	6	11	11	12	14	4	5	57	151	99	89	69	71.1
2016	New England	16	46	49	27	32	84.4	0	0	9	9	7	9	9	10	2	4	53	127	93	67	52	55.9
2017	New England	16	45	47	37	40	92.5	0	0	16	16	9	9	8	11	4	4	62	156	99	60	40	40.8
2018	New England	16	49	50	27	32	84.4	0	0	11	11	10	10	4	6	2	5	52	130	93	64	50	53.8
2019	New England	4	11	15	7	8	87.5	0	0	3	3	3	3	1	2	0	0	41	32	26	23	21	80.8
2020	Tennessee	15	46	48	18	26	69.2	0	0	2	3	4	5	5	10	7	8	55	100	87	63	51	58.6
NFL T	otals 2	219	699	712	392	454	86.3	3	3	125	130	131	144	101	134	32	43	62 <sup>-</sup>	1,875	1,330	868	574	43.2
PLAY				AT		FG		. 1-			-29	30-		40-		. 50	· .			_	Kick		
Date		GP	Ма	Att	Ма	Att	Pct	Ма	Att	Ма	Att	Ма	Att	Ма		Ма	Att		Pts	No	InEZ		PctTB
2006	New England	3	9	9	8	8	100.0	0	0	3	3	2	2	2	2	1	1	50	33	21	7	3	15.0
2007	New England	3	9	9	1	2	50.0	0	0	0	0	1	2	0	0	0	0	35	12	13	4	1	7.7
2009	New England	1	2	2	0	1	0.0	0	0	0	0	0	0	0	1	0	0	0	2	3	1	0	0.0
2011	New England	3	10	10	5	5	100.0	0	0	4	4	1	1	0	0	0	0	35	25	18	12	10	55.6
2012	New England	2	6	6	4	4	100.0	0	0	1	1	3	3	0	0	0	0	38	18	11	6	3	27.3
2013	New England	2	6	6	1	1	100.0	0	0	0	0	0	0	1	1	0	0	47	9	11	9	9	90
2014	New England	3	15	15	1	1	100.0	0	0	1	1	0	0	0	0	0	0	21	18	19	13	9	47.4
2015	New England	2	3	4	4	4	100.0	0	0	0	0	2	2	2	2	0	0	46	15	11	10	7	70
2016	New England	3	7	9	7	7	100.0	1	1	1	1	2	2	3	3	0	0	47	28	21	11	9	45
2017	New England	3	11	12	3	5	60.0	0	0	1	2	1	1	1	1	0	1	45	20	18	13	8	44.4
<u>2018</u>	New England	3	10	10	5	6	83.3	0	0	1	1	1	1	3	4	0	0	47	25	18	7	6	33.3
Playof	ff Totals	28	88	92	39	44	88.6	1	1	12	13	13	14	12	14	1	2	50	205	164	93	65	40.6

#### Single-Game Highs

Field Goals Made - 6 at Minnesota (9/27/20) Field Goal Attempts - 6 (Twice, last at Minnesota 9/27/20) Longest Field Goal - 62 at Oakland (11/19/17) PATs Made - 8 (Three times, last vs. Indianapolis 11/18/12) PATs Attempted - 8 (Three times, last vs. Indianapolis 11/18/12) Points - 19 (Three times, last at Minnesota 9/27/20) Consecutive Field Goals Made - 31 (12/7/14-11/23/15) Consecutive Extra Points Made - 478 (2006-16) Touchbacks - 8 at Buffalo (9/30/12)

#### **Additional Career Statistics**

Special Teams Tackles - 3 (2006), 3 (2007), 2 (2008), 6 (2009), 1 (2010), 6 (2011), 3 (2012), 1 (2013), 2 (2014), 3 (2019), 1 (2020) Fumble Recovery - 1 vs. Buffalo (9/14/09)

#### Playoff Single-Game Highs

Field Goals Made - 3 (Four times, last vs. Pittsburgh 1/22/17) Field Goals Attempts - 3 (Six times, last vs. Los Angeles Rams 2/3/19) Longest Field Goal - 50 at San Diego Chargers (1/14/07) PATs Made - 6 (Twice, last vs. Indianapolis 1/18/15) PATs Attempted - 6 (Twice, last vs. Indianapolis 1/18/15) Points - 13 vs. New York Jets (1/7/07)

#### Additional Career Playoff Statistics

Punts - 5 for 209 yards, 41.8 avg., 36.6 net avg., 1 TB, 2 In 20, 53 Lg vs. Indianapolis (1/11/14)


Special Teams Tackles - 1 vs. Houston (1/13/13), 1 vs. Philadelphia (2/4/18)

#### Game-Winning Field Goals\*

1/14/07 at San Diego<sup>^</sup> (31 yards) 10/17/10 vs. Baltimore (35 yards, OT) 10/21/12 vs. N.Y. Jets (48 yards, OT) 9/8/13 at Buffalo (35 yards) 11/24/13 vs. Denver (31 yards, OT) 12/1/13 at Houston (53 yards) 11/15/15 at N.Y. Giants (54 yards) 9/11/16 at Arizona (32 yards) 10/14/18 vs. Kansas City (28 yards) 9/14/20 at Denver (25 yards) 9/20/20 vs. Jacksonville (49 yards) 9/27/20 at Minnesota (55 yards)

\* A game-winning field goal is defined as one that was the final score of the game and gave the kicker's team the lead at any time in the fourth quarter or overtime.

^ Denotes postseason game



Pro Bowl: 2019, 2020



RUNNING BACK = 6'3" = 247 LBS = COLLEGE: ALABAMA ACQUIRED: 2ND ROUND = 2016 = NFL EXPERIENCE (NFL/TITANS): 5/5 HOMETOWN: YULEE, FLA.

GAMES PLAYED/GAMES STARTED: 78/47 (PLAYOFFS: 5/5)

#### Captain: 2020

**PRO:** The Titans selected Heisman Trophy winner Derrick Henry in the second round of the 2016 NFL Draft out of the University of Alabama. The 6-foot-3-inch, 247-pounder is a powerful, downhill runner who displays tremendous speed and balance. In 2019, Henry was the NFL's leading rusher with 1,540 yards and 16 rushing scores. He racked up 3,833 rushing yards and scored 38 rushing touchdowns during his first four NFL seasons, including back-to-back 1,000-yard seasons in 2018 and 2019. At Alabama, the Heisman Trophy winner set numerous school and SEC records while leading his team to a National Championship in 2015.

#### CAREER HIGHLIGHTS:

• In 2019, Henry was the NFL's leading rusher with a career-best 1,540 rushing yards on a career-high 303 carries for a career-high 16 rushing touchdowns.

• In 2019, Henry received numerous awards and recognition, including the NFL's FedEx Ground Player of the Year, second-team All-Pro by the Associated Press and his first career Pro Bowl selection.

• In 2019, led the AFC, ranked third in the NFL, and led the team with a career-high 18 total touchdowns.

• Ranked second in the AFC and fourth in the NFL with a career-high 1,746 yards from scrimmage in 2019.

• In 2019, Henry recorded eight 100-yard rushing performances including the postseason.

• In 2019, moved into fifth place on the franchise's all-time rushing touchdowns list after passing Lorenzo White (29) against Kansas City (11/10/19). In the same game, Henry also became the ninth player in franchise history to reach 3,000 career rushing yards.

• In Week 17 of the 2019 season, he was named AFC Offensive Player of the Week after his performance at Houston (12/29/19), where he rushed a season-high 32 times for a season-best 211 yards with three touchdowns to secure the NFL's rushing title.

• In 2019, became the sixth player in franchise history with at least 12 touchdowns in two or more consecutive seasons.

• In 2019, joined Napoleon Kaufman (1997-99) and Robert Smith (1997-2000) as the only players in NFL history to record a rushing touchdown of at least 70 yards in three consecutive seasons.

• Passed Steve McNair (3,439 career rushing yards) for sixth place on the team's all-time rushing list, and later passed Hoyle Granger (3,514) for fifth place on the team's all-time rushing list in 2019.

• In 2019, Henry started all three of the team's playoff games and finished the postseason with 83 carries for a league-best 446 yards and two touchdowns, all of which set career-highs. His 446 rushing yards in the postseason ranked second in franchise playoff history behind Eddie George's 449 rushing yards during the 1999 playoffs.

• In 2019, during Wild Card Weekend at New England (1/4/20), Henry set a then-franchise playoff record with 182 rushing yards on 34 carries and a touchdown, which marked the second-most yards on the road in an NFL playoff game since 1950. The following week during the Divisional Round at Baltimore (1/11/20), set a franchise playoff record with 195 rushing yards on 30 carries.

• In 2018, Henry was named to the PFWA All-AFC team after setting then single-season career highs in carries (215), rushing yards (1,059), rushing long (99t), and touchdowns (12).

• 2018 marked Henry's first career 1,000-yard season. He finished sixth in the NFL in rushing yards.

• In 2018, named AFC Offensive Player of the Week for Week 13 after collecting a franchise-best 238 rushing yards with a franchise-tying four

rushing touchdowns against Jacksonville on Thursday Night Football (12/6). In the same game, he scored four rushing touchdowns to tie the franchise's single-game record (Earl Campbell, Lorenzo White).

• In Week 13 of the 2018 season, recorded the second 99-yard touchdown run in NFL history (Tony Dorsett). The run also set the mark for the longest touchdown run in franchise history and tied for the longest scrimmage play in NFL history. He also became the second player in NFL history with a rushing touchdown of at least 90 yards and a rushing touchdown of at least 50 yards in the same game (Chris Johnson).

• In 2018, named AFC Offensive Player of the Month for December after registering 97 carries for 625 yards and eight touchdowns.

• In 2018, became the seventh NFL player since the 1970 AFL-NFL merger with at least four rushing touchdowns and at least 200 rushing yards in a game (Clinton Portis, Barry Sanders, Doug Martin, Jonas Gray, Mike Anderson and Corey Dillon). Henry became the first to accomplish the feat in fewer than 20 carries (17).

• In 2017, Henry led the Titans with 744 rushing yards on 176 carries, and he rushed for five touchdowns for the second consecutive season.

• In the team's Wild Card playoff victory at Kansas City on Jan. 6, 2018, Henry recorded a franchise postseason record of 191 scrimmage yards (156 rushing, 35 receiving), breaking a 57-year-old postseason record set on Jan. 1, 1961, when Billy Cannon had 178 scrimmage yards against the Los Angeles Chargers. Henry's 156 rushing yards ranked second in franchise postseason history (162 by Eddie George on Jan. 16, 2000).

• In 2016, Henry rushed for 490 yards and five touchdowns to become the third rookie for the franchise in the "Titans era" to score at least five touchdowns in a season, joining Vince Young (seven rushing touchdowns in 2006) and Chris Johnson (nine rushing and one receiving in 2008).

• Despite playing just three seasons and not seeing extensive action in his first campaign at Alabama, Henry finished his career as the school's all-time rushing leader with 3,591 yards.

• As a senior in 2015, Henry claimed the Heisman Trophy and led his team to the College Football Playoff National Championship. He also won the Doak Walker and Maxwell Award and was selected as the Walter Camp Player of the Year after rushing for an Alabama and Southeastern Conference record 2,219 yards.

#### **TITANS TIDBITS:**

In high school, Henry broke the 51-year-old national high school rushing record with 12,124 yards after compiling 4,261 rushing yards as a senior.
Henry sealed an Iron Bowl victory with an epic, career-best 271 rushing yards against the Tigers in 2015. He put the Crimson Tide on his back by carrying the ball a school-record 46 times. His 271 rushing yards were 11 more yards than Auburn had in total offense (260). He ended the game with 14 consecutive rushes to run out the clock.

• His late grandmother, Gladys Henry, helped raise him and played a key inspirational role in his development. In 2018, he fulfilled a promise to her and graduated from Alabama with his bachelor's degree. He has a portrait tattoo of her on his chest.

• Gladys Henry nicknamed him "Shocka" as a baby because he "shocked the whole family" when he was born.

· Henry has been growing out his hair since he was in elementary school.

#### CAREER TRANSACTIONS:

• The Yulee, Fla., native was selected by the Titans in the second round (45th overall) the 2016 NFL Draft.

#### **SEASON RECAPS:**

2020 (16/16): Selected to his second career Pro Bowl. Led the NFL with a franchise-record 2,027 rushing yards becoming the eighth player in NFL history to eclipse 2,000 rushing yards in a season. Became the first player since LaDainian Tomlinson (2006-07) to lead the NFL in rushing yards in consecutive seasons. Became the fifth all-time NFL player to lead the NFL in rushing yards, attempts and rushing touchdowns in consecutive seasons and the first since 1967-68. Led the NFL with 2,141 yards from scrimmage which ranks second in franchise history. Led the NFL with a career-high 17 rushing touchdowns. Has 23 career 100-yard rushing performances (including the playoffs), including 10 in 2020 (at DEN, at MIN. vs. HOU. at CIN. vs. IND. at BAL. at IND. at JAX. vs. DET. at HOU). Has led the team in rushing yards 16 times in 2020 (at DEN, vs. JAX, at MIN, vs. BUF, vs. HOU, vs. PIT, at CIN, vs. CHI, vs. IND, at BAL, at IND, vs. CLE, at JAX, vs. DET, at GB, at HOU). Named AFC Offensive Player of the Month for October after averaging a league-high 114.7 rushing yards per game, totaling an AFC-high 344 yards on 61 attempts and scoring an NFL-best five rushing touchdowns. Became the third player in franchise history to rush for 1,200 yards and 10 touchdowns in at least two consecutive seasons. Passed Lorenzo White (4,079 career rushing yards) for fourth place on the franchise's all-time rushing list at Minnesota (9/27/20). Became the fourth player in franchise history to hit 40 career rushing touchdowns at Minnesota (9/27/20). Registered his 50th career touchdown (rushing and receiving) at Baltimore (11/22/20), becoming the fifth player in franchise history to score at least 50 career touchdowns of any kind. Became the first player in NFL history with multiple game-winning overtime touchdowns in a single season (vs. HOU, at BAL). Went over the 5,000-yard career rushing mark and became the fourth player in franchise history to reach the plateau at Indianapolis (11/29/20). Logged his fourth career game with at least 200 rushing yards and two touchdowns at Jacksonville (12/13/20), becoming the NFL's first player to record four such performances, breaking Jim Brown's NFL record of three games that was later matched by Barry Sanders and LaDainian Tomlinson. Became the NFL's fifth player to rush for at least 175 and two touchdowns three times in a season, joining Baltimore's Jamal Lewis (2003), the New York Giants' Joe Morris (1986), San Diego's LaDainian Tomlinson (2006) and Miami's Ricky Williams (2002).

• At Denver (9/14), led the team with 116 rushing yards on 31 carries. Caught three passes for 15 yards out of the backfield. Became the third player in franchise history to record 10 consecutive regular season games with at least 80 scrimmage yards. Extended the Titans' initial scoring drive with an 11-yard rush on third-and-one in the second guarter.

• Against Jacksonville (9/20), rushed 25 times for 84 yards. Became the second player in franchise history to record 11 consecutive regular season games with at least 80 scrimmage yards. Extended the Titans' third touchdown drive with a seven-yard run on third-and-three in the second guarter.

• At Minnesota (9/27), rushed 26 times for 119 yards with two touchdowns. Snared two passes for 11 yards. Extended the Titans' scoring drive in the second quarter with a one-yard rush on fourth-and-one. Cut the Vikings' lead to 24-19 with a one-yard touchdown plunge in the third quarter. Gave the Titans a 25-24 lead with a one-yard touchdown rumble late in the third stanza.

• Against Buffalo (10/13), started at running back and carried the ball 19 times for 57 yards with two touchdowns. It was his 10th career game with at least two rushing touchdowns. Caught one pass for six yards. Gave the Titans a 14-7 advantage with a one-yard touchdown plunge on the third play of the second quarter. Increased the Titans lead to 35-16 with a nine-yard touchdown jaunt off right end in the final quarter.

• Against Houston (10/18), named AFC Offensive Player of the Week after recording 22 carries for a team-best 212 yards and two touchdowns, recording his third career 200-yard rushing game. His 212 rushing yards rank fifth in franchise history, and he now owns three of the top six single-game rushing performances in team annals. Kickstarted the Titans' second touchdown drive with a 34-yard run up the middle in the first quarter. Extended the Titans' second touchdown drive with a wo-yard rumble on third-and-one in the opening quarter. Allowed the Titans to regain the lead with a 94-yard touchdown run in the fourth quarter. Became the fifth NFL player to record two career rushing touchdowns of 90 or more yards. Kickstarted the Titans' game-winning drive with a 53-yard catch-and-run down the right sideline in overtime. Sealed the 42-36 victory with a game-winning five-yard touchdown run out the Wildcat formation in overtime.

• Against Pittsburgh (10/25), started at running back and rushed 20 times for 75 yards with a score. Caught two passes out of the backfield. Cut the Steelers lead to 27-24 with a one-yard touchdown plunge in the fourth

#### quarter.

• At Cincinnati (11/1), led the team with 112 rushing yards on 18 carries with a score. Rushed seven times for 46 yards during the Titans' initial scoring drive in the second quarter. Extended the Titans initial touchdown drive with a four-yard run on third-and-one. Cut the Bengals' lead to 10-7 with a three-yard touchdown jaunt off right guard in the second quarter. Kept the Titans' second touchdown drive alive with a seven-yard run on third-and-one in the fourth quarter.

• Against Chicago (11/8), rushed 21 times for a team-high 68 yards. Extended the Titans' first touchdown drive with a two-yard run on third-and-two in the second quarter. Kickstarted the Titans' final touchdown drive with a 26-yard jaunt off right end in the fourth quarter.

• Against Indianapolis (11/12), led the team with 103 rushing yards on 19 carries. Hauled in one pass for six yards.

• At Baltimore (11/22), carried the ball 28 times for 133 yards with the gamewinning score, his 50th career touchdown. Extended a Titans' scoring drive with a three-yard run on third-and-one late in the second quarter. Ran for a 24-yard gain in the fourth quarter, which put him over the 1,000-yard rushing mark for the third consecutive season. Gave the Titans a 30-24 victory with a 29-yard game-winning, walkoff touchdown run in overtime.

At Indianapolis (11/29), led the team with 178 rushing yards on 27 carries with three rushing scores. Extended his streak to eight consecutive regular season road games with at least 100 rushing yards. Registered his third career game with at least three rushing touchdowns. Caught two passes for seven yards. Gave the Titans an early 7-0 lead by taking a sweep lateral and sprinting 12 yards for the opening touchdown. Increased the Titans lead to 21-14 with a one-yard touchdown run off right end in the second quarter. On his second touchdown of the day, he passed Charlie Hennigan (51) for fourth place on the franchise's all-time touchdowns list. Kickstarted the Titans' fourth touchdown drive with a 31-yard jaunt off right tackle in the second stanza. Slashed his way to an 11-yard touchdown run and a 28-14 lead with less than two minutes remaining in the first half.
Against Cleveland (12/6), rushed 15 times for 60 yards and caught one pass for nine yards.

• At Jacksonville (12/13), carried the ball 26 times for 215 yards (8.3 avg.) with two touchdowns. Logged his fourth career game with at least 200 rushing yards and two touchdowns, becoming the NFL's first player to record four such performances, breaking Jim Brown's NFL record of three games that was later matched by Barry Sanders and LaDainian Tomlinson. Registered his ninth consecutive road game with at least 100 rushing yards. Caught two passes for seven yards out of the backfield. Increased the Titans lead to 14-3 with a 36-yard touchdown run up the middle late in the second quarter. Set up the Titans third touchdown of the day with a 47-yard scamper down to the Jaguars' five-yard line early in the third stanza. Gave the Titans a commanding 31-3 advantage with a one-yard touchdown plunge in the third quarter.

• Against Detroit (12/20), rushed 24 times for 147 yards with a touchdown. Caught two passes for five yards. Gave the Titans an early 7-0 lead with a three-yard score off left end for his 15th rushing touchdown of the season. With the touchdown, he joined Terrell Davis (1997-98), Shaun Alexander (2004-05) and Larry Johnson (2005-06) as the only players in NFL history to rush for 1,500 yards and 15 touchdowns in two consecutive seasons. Set up a Titans' touchdown with a 33-yard run down to the Lions' three-yard line on third-and-one on the first play of the fourth quarter. Increased the Titans' lead to 32-18 with a two-point conversion plunge early in the fourth quarter.

• At Green Bay (12/27), rushed 23 times for 98 yards.

• At Houston (1/3), carried the ball 34 times for a franchise-record 250 rushing yards with two touchdowns in the Titans' division-clinching victory and in the process became the eighth player in NFL history to eclipse 2,000 rushing yards in a season. Became the first player in NFL history with five career games with at least 200 rushing yards and two rushing touchdowns. Gave the Titans a 10-3 lead with a 52-yard touchdown jaunt off right tackle on the first play of the second quarter. Set up the Titans' second touchdown of the afternoon with a 28-yard run to the Texans' one-yard line in the second stanza. Extended the Titans' lead to 24-9 with a six-yard touchdown in the third quarter with a 45-yard rumble down the right sideline to the Houston five-yard line in the third quarter.

**2019** (15/15, 3/3): Named the NFL's FedEx Ground Player of the Year. Named second-team All-Pro by the Associated Press. Selected to his first career Pro Bowl. Started 15 games at running back and led the NFL with a career-best 1,540 rushing yards. Led the AFC, ranked third in NFL and led the squad with a career-high 18 total touchdowns. Hauled in 18 receptions

for 206 yards with two receiving touchdowns. Ranked second in the AFC and fourth in the NFL with a career-best 1,746 yards from scrimmage. Has posted 24 rushing touchdowns in his past 20 regular season games, which leads the NFL in that time period. Finished with the fourth-best rushing yardage total in franchise history and second in franchise history with 16 rushing touchdowns. Was inactive for one contest. Started all three playoff contests and finished the postseason with 83 rushing attempts for a league-best 446 yards and two touchdowns. His rushing yardage total ranked second in franchise postseason history behind Eddie George's 449 rushing yards during the 1999 playoffs. Hauled in five passes for 21 yards and threw a three-yard touchdown pass. Led the team in rushing yards 17 times in 2019 (at CLE. vs. IND. at ATL. vs. BUF. at DEN. vs. LAC. vs. TB. at CAR, vs. KC, vs. JAX, at IND, at OAK, vs. HOU, at HOU, at NE, at BAL, at KC). Tied for the team lead in receptions once in 2019 (at BAL). With two rushing touchdowns against Kansas City (11/10/19), passed Lorenzo White (29) for fifth place on the franchise's all-time rushing touchdowns list. Became the sixth player in franchise history with at least 12 touchdowns in two or more consecutive seasons. With his 74-yard touchdown run against Jacksonville (11/24/19), he joined Napoleon Kaufman (1997-1999) and Robert Smith (1997-2000) as the only players in NFL history to record a rushing touchdown of at least 70 yards in three consecutive seasons. Passed Steve McNair (3,439 career rushing yards) for sixth place on the team's all-time rushing list and later passed Hoyle Granger (3,514) for fifth place on the team's all-time rushing list at Oakland (12/8/19). Set a franchise playoff record with 182 rushing yards at New England (1/4/20) and then reset it with 195 rushing yards at Baltimore (1/11/20).

• At Cleveland (9/8), started at running back and rushed a game-high 19 times for a team-best 84 yards with a touchdown. Snared one reception for a career-best 75-yard touchdown. It was his first career performance with a rushing touchdown and receiving touchdown in a game. Gave the Titans a 10-6 lead with a one-yard touchdown plunge in the second quarter. Answered a Browns touchdown with a 75-yard touchdown reception on a screen to give the Titans a 22-13 lead late in the third quarter.

• Against Indianapolis (9/15), started at running back and led the team with 82 rushing yards on 15 carries with a touchdown. Caught two passes for 12 yards. Gave the Titans a 14-13 lead with a one-yard touchdown plunge in the third stanza.

• At Atlanta (9/29), started at running back and led the team with 100 rushing yards on 27 carries. Hauled in one reception for eight yards out of the backfield.

• Against Buffalo (10/6), started at running back and led the team with 78 rushing yards on 20 carries with a touchdown. Rumbled for 24 yards on a rush off right end late in the first quarter. Evened the score at 7-7 with a one-yard touchdown plunge on third-and-one in the third quarter.

• Against L.A. Chargers (10/20), started at running back and led the team with 90 rushing yards on 22 rushes with a touchdown. Snagged one reception for 18 yards. Extended the Titans' lead to 23-13 with an 11-yard touchdown rumble off left end in the fourth quarter. On an eight-yard run in the fourth quarter, he passed Ronnie Coleman (2,769 career rushing yards) for ninth place on the franchise's all-time rushing list.

• At Carolina (11/3), started at running back and carried the ball 13 times for 63 yards with a touchdown. Snared three passes for 36 yards with a receiving score. During the Titans' initial touchdown drive in the third quarter, rushed seven times for 47 yards and finished the march with an eight-yard touchdown run up the middle. Cut the Panthers' lead to 24-14 with a 23-yard touchdown reception on a screen early in the final quarter.

• Against Kansas City (11/10), started at running back and rushed 23 times for a then-season-best 188 rushing yards with two touchdowns. Caught two passes for three yards. Gave the Titans a 20-19 with a 68-yard touchdown run up the middle in the third quarter. On his 68-yard touchdown, became the ninth player in franchise history to reach 3,000 career rushing yards. Cut the Chiefs' lead to 29-27 with a one-yard touchdown plunge midway through the fourth quarter.

• Against Jacksonville (11/24), started at running back and rushed 19 times for 159 yards with two touchdowns. Caught one pass for 16 yards. Set up the Titans' second touchdown with a pass to Jonnu Smith which drew a 16-yard pass interference penalty in the end zone in the third quarter. Broke the game open with a 74-yard touchdown run down the left sideline in the third quarter. Less than 30 seconds later after a Titans' fumble recovery on the ensuing kickoff, gave the team a commnading 28-3 lead with a seven-yard touchdown plunge.

• At Indianapolis (12/1), started at running back and carried the ball 26 times for 149 yards with a touchdown. Tied for the team lead with three receptions for 17 yards. Posted his third consecutive 100-yard+ rushing performance. Kept the Titans' opening touchdown drive alive with a three-

yard run on third-and-one in the first quarter. Kickstarted the Titans' second touchdown march with a 34-yard run off right end in the third stanza. Cut the Colts lead to 17-14 with a 13-yard touchdown jaunt on fourth-and-one in the third quarter.

• At Oakland (12/8), started at running back and posted his fourth consecutive 100-yard rushing performance with a team-best 103 yards on the ground on 18 carries with two rushing scores. Caught one pass for six yards. Extended the Titans' first touchdown drive with a 12-yard rumble on third-and-one in the opening quarter. Evened the score at 7-7 with a 12-yard touchdown run off left end in the opening quarter. Gave the Titans a 28-21 lead with a 10-yard touchdown jaunt up the middle in the third stanza.

• At Houston (12/29), named AFC Offensive Player of the Week. Rushed a season-high 32 times for a season-best 211 yards with three touchdowns to become the NFL's leading rusher in 2019. Carried the ball seven times for 46 yards during the Titans' touchdown march to start the second half. Increased the Titans lead to 21-7 with a three-yard touchdown plunge in the third quarter. Gave the Titans a 28-14 advantage with a one-yard touchdown run early in the final stanza. Sealed the victory and captured the 2019 NFL rushing title with a 53-yard touchdown jaunt late in the fourth quarter.

• At New England (1/4), started at running back and led the team with a then franchise playoff record 182 rushing yards on 34 carries with a touchdown. Snared a 22-yard reception out of the backfield. Rushed for the second-most yards on the road in an NFL playoff game since 1950. Fueled the Titans' opening touchdown march with seven carries for 49 yards. Kickstarted the Titans' second touchdown drive with a 29-yard jaunt off right tackle in the second quarter. Set up the Titans' socond touchdown with a 22-yard catch on a screen down to the Patriots' one-yard line late in the second quarter. Gave the Titans a 14-13 lead with a one-yard touchdown plunge late in the second stanza. Accounted for all 75 yards during the Titans' second touchdown drive.

At Baltimore (1/11), started at running back. Collected a franchise postseason record 195 rushing yards on 30 carries and threw his first career touchdown pass. Tied for the team lead with two catches for seven yards. Set up the Titans' third touchdown of the afternoon with a 66-yard jaunt up the middle to the Ravens' six-yard line in the third quarter. Extended the Titans lead to 21-6 with a three-yard touchdown pass to Corey Davis out of the wildcat formation midway through the third stanza.
At Kansas City (1/19), started at running back and rushed 19 times for 69 yards with a touchdown. Hauled in two passes for minus-eight yards. Gave the Titans a 10-0 lead with a four-yard touchdown run on a direct snap in the first quarter. Extended the Titans' second touchdown drive with a three-yard run on third-and-one in the second stanza.

2018 (16/12): Named to the PFWA's All-AFC team. Played in all 16 games with 12 starts at running back. Led the team and tied for the AFC lead with a then career-best 12 rushing touchdowns. Led the team and ranked second in the AFC with a then career-high 1,059 rushing yards on 215 carries. Hauled in 15 receptions for 99 yards. Completed two of three passes for 14 yards. Set a franchise record with 238 rushing yards and tied a franchise mark with four rushing touchdowns, including an NFL-recordtying 99-yard rushing score against Jacksonville (12/6/18). Led the team in rushing yards eight times in 2018 (vs. HOU, at JAX, at BUF, vs. NE, at IND, vs. JAX, at NYG, vs. WAS). Named AFC Offensive Player of the Week after collecting a franchise-best 238 rushing yards with a franchisetying four rushing touchdowns against Jacksonville (12/6/18). Named AFC Offensive Player of the Month for December 2018 after registering 97 carries for 625 yards and eight touchdowns. Henry authored one of only four calendar months for the franchise since 1970 in which a player rushed for at least 600 yards.

• Against Houston (9/16), started at running back and led the team with 18 carries and 56 rushing yards. Posted his first career completion with a toss to Taywan Taylor for eight yards on a play out of the Wildcat formation. Extended the Titans' second scoring drive with a five-yard jaunt out of the Wildcat on third-and-one in the first guarter.

• At Los Angeles Chargers in London (10/21), started at running back and carried the ball 12 times for 33 yards with a touchdown. Snared two receptions for 32 yards out of the backfield. Ignited the Titans' second scoring drive with a 21-yard catch in the second stanza. Cut the Chargers' lead to 17-13 with a one-yard touchdown plunge with 9:43 left to play in the third quarter. Kept the Titans' final touchdown drive alive with a three-yard run on third-and-one in the fourth quarter.

• Against New England (11/11), started at running back and led the team with 58 rushing yards on 11 carries with a then career-high-tying

two rushing scores. Extended the Titans lead to 24-10 with a one-yard touchdown plunge late in the second quarter. Sealed the Titans' victory with a 10-yard touchdown run out of the Wildcat to make the score 34-10 in the fourth quarter.

· Against Jacksonville (12/6), named AFC Offensive Player of the Week after rushing 17 times for a franchise-best 238 rushing yards with a franchise-tying four rushing touchdowns. His 238 rushing yards set a new franchise record, breaking Chris Johnson's mark of 228 yards against the Jaguars on Nov. 1, 2009. Became the seventh NFL player since the 1970 AFL-NFL merger with at least four rushing touchdowns and at least 200 rushing yards in a game. Matched Johnson as the only players in NFL history with a rushing touchdown of at least 90 yards and a rushing touchdown of at least 50 yards in the same game. Gave the Titans an early 7-0 lead with a three-yard touchdown plunge in the first quarter. Gave the Titans a commading 13-2 lead with an NFL record-tying long 99-yard touchdown jaunt that featured multiple stiff arms in the second quarter. Notched his third rushing touchdown of the evening with a 16-yard rumble up the middle in the third quarter. Tied the franchise record with his fourth rushing score on a 54-yard sprint down the right sideline in the third stanza. With his four touchdowns in the game, he set a new career high with nine rushing touchdowns on the season.

• At N.Y. Giants (12/16), started at running back and posted a career-high 33 rushes for 170 yards and two touchdowns. Grabbed one reception out of the backfield. Recorded a team-best 10 first downs. Gave the Titans an early 7-0 lead with a one-yard touchdown plunge on fourth-and-goal in the first stanza. On a 22-yard run in the second quarter, surpassed 2,000 career rushing yards. Increased the Titans lead to 14-0 with his second one-yard touchdown run of the afternoon with 2:20 left to play in the third quarter.

• Against Washington (12/22), started at running back and rushed 21 times for 84 yards with a touchdown. Caught one pass for eight yards. Gave the Titans an early 6-3 lead with a one-yard touchdown plunge in the first quarter. Set up the Titans' game-winning touchdown with an 18-yard rumble down to the Redskins' two-yard line in the final stanza.

• Against Indianapolis (12/30), started at running back and led the team with 93 rushing yards on 16 carries. Hauled in one reception for 13 yards. Set up a Titans' touchdown by rumbling 33 yards to the Colts' 22-yard line late in the third quarter.

**2017 (16/2, 2/2):** Saw action in all 16 games with two starts at running back and led the team with a career-best 744 rushing yards on 176 carries. Tied for second on the squad with five rushing touchdowns. Caught 11 passes for 136 yards with a touchdown. Started his first two career postseason contests and led the squad with 184 rushing yards on 35 carries with a touchdown. Recorded five catches for 56 yards. Led the team in rushing yards eight times in 2017 (at JAX, vs. IND, vs. BAL, vs. CIN, at PIT, at IND, vs. HOU, at KC). Had three 100-yard rushing performances (including the playoffs) in 2017 (vs. IND, vs. HOU, at KC). Collected a career-best 131 rushing yards against Indianapolis (10/16/17). Set a new single-game postseason franchise record with 191 scrimmage yards at Kansas City (1/6/18), breaking a 57-year-old record.

• At Jacksonville (9/17), saw action as a reserve at running back and led the team with a then career-best 92 rushing yards on 14 carries with a touchdown. Posted 87 of his rushing yards in the second half. Kept the Titans' second scoring drive alive with a two-yard run on third-and-one in the second quarter. Gave the Titans a 16-3 lead with a punishing 17-yard touchdown run up the middle with 6:36 left to play in the third quarter. Extended the Titans' final touchdown drive with a three-yard plunge on third-and-one in the final quarter.

• Against Indianapolis (10/16), saw action as a reserve at running back and led the team with a career-best 131 rushing yards on a career-high 19 rushes with a touchdown. Caught one pass for 14 yards out of the backfield. Sealed the Titans' win with a 72-yard touchdown rumble down the left sideline on third-and-five with 47 second left to play in the game.

• Against Baltimore (11/5), played as a reserve at running back and led the team with 26 rushing yards on eight carries including a touchdown. Caught two passes for 10 yards. Increased the Titans lead to 16-6 with a one-yard touchdown run on third-and-one in the second quarter. Extended the Titans' game-winning touchdown drive with a six-yard catch on third-and-three in the fourth quarter.

• At Indianapolis (11/26), saw action as a reserve at running back and led the team with 79 rushing yards on 13 carries. Hauled in one reception for 10 yards out of the backfield. During the team's game-winning drive in the fourth quarter, posted five carries for 42 yards and one reception for 10 yards. Helped seal the game with a 16-yard run on the first play after the

two-minute warning.

• Against Houston (12/3), played as a reserve at running back and led the team with 109 rushing yards on 11 carries with a score. Set up the Titans' first touchdown with a 24-yard rumble down to the Texans' nine-yard line. Extended the Titans' second touchdown drive with a three-yard run on fourth-and-one late in the third quarter. Clinched the victory with a 75-yard touchdown run on third-and-five late in the fourth quarter.

• At Arizona (12/10), started at running back as the team opened in a twoback set and rushed eight times for 20 yards with a touchdown. Gave the Titans a 7-0 lead with a six-yard touchdown run off left end with 7:16 remaining in the first half.

• Against Jacksonville (12/31), started at running back and carried the ball a career-high 28 times for 51 yards. Led the team with 66 receiving yards and a touchdown. Gave the Titans a 6-0 lead with a 66-yard touchdown catch on a screen pass early in the second quarter.

• At Kansas City (1/6), started at running back and led the team with 156 rushing yards on 23 carries with a touchdown in his first career postseason game. Caught two passes for 35 yards out of the backfield. His 191 scrimmage yards set a new single-game postseason record for the franchise, breaking a 57-year-old record. Cut the Chiefs' lead to 21-16 with a 35-yard touchdown jaunt with 14:08 left to play in the game. Sealed the victory with a 22-yard rumble for a first down on third-and-10 with 1:53 remaining in the game.

**2016 (15/2):** Played in 15 games with two starts at running back as a rookie and ranked second on the team with 490 rushing yards on 110 carries with five touchdowns. Became the third rookie for the franchise in the "Titans era" to score at least five touchdowns in a season. Hauled in 13 receptions for 137 yards. Did not play in one contest after suffering an injury in pregame warmups. Led the team in rushing yards twice (at CHI, vs. HOU). Tied for the team lead in receptions once (vs. JAX). Appeared in his first career NFL game and started at running back against Minnesota (9/11/16). Posted his first career touchdown against Jacksonville (10/27/16).

• Against Minnesota (9/11), made his NFL debut and started in a tworunning back set. Carried the ball five times for three yards and caught two passes for 41 yards. Set up the Titans' opening field goal by hauling in his first career catch and reversing field for a 29-yard gain in the first quarter.

• At Detroit (9/18), played as a reserve at running back and rushed nine times for 40 yards. Caught one pass for nine yards. Extended the Titans' first scoring drive with a five-yard jaunt on third-and-one late in the opening stanza.

• At Miami (10/9), started at running back as the team opened the game in a two-running back set. Rushed seven times for 54 yards with a long rush of 22 yards. Set up the Titans' second touchdown with a 22-yard dash up the middle in the second quarter.

• Against Jacksonville (10/27), played significant snaps as a reserve at running back and rushed 16 times for 60 yards with his first career touchdown. Tied for the team lead with four receptions for 37 yards. Increased the Titans lead to 17-0 with his first career rushing touchdown on a six-yard run off right end in the second quarter. Kept the Titans' final scoring drive alive with a two-yard rumble on third-and-one on the first play of the fourth quarter.

At San Diego (11/6), did not play after being injured in pregame warmups.
At Chicago (11/27), played as a reserve at running back and led the team with 60 rushing yards on eight carries with a touchdown. Evened the score at 7-7 with an 11-yard touchdown run off left tackle with four seconds left to play in the first quarter.

At Kansas City (12/18), played as a reserve at running back and carried the ball nine times for 58 yards with two touchdowns. Carried the ball five times for 41 yards during the Titans' initial touchdown drive that was punctuated by his four-yard touchdown run with 11:58 left to play in the second quarter. Cut the Chiefs' lead to 17-16 with his second touchdown of the afternoon, a one-yard jaunt, with 3:12 left to play in the fourth quarter.
Against Houston (1/1), played as a reserve at running back and led the team with a career-best 65 rushing yards on 15 carries with a touchdown. Caught one pass for three yards. Kept the Titans' final touchdown drive alive with a 14-yard run on third-and-one in the third quarter. Gave the Titans a 21-7 advantage with a two-yard touchdown jaunt with 4:44 left to play in the third stanza.

#### COLLEGE:

• In three seasons at Alabama (2013-15), Henry played in 39 games and totaled 602 carries for a school-record 3,591 yards and 42 rushing touchdowns and added 285 yards on 17 career receptions with three

receiving scores. Henry won numerous awards including the Heisman Trophy, the Doak Walker Award, Walter Camp Award, and Maxwell Award. During Alabama's victory over Clemson in the 2016 College Football Playoff National Championship, he broke Shaun Alexander's record for most career rushing yards in Alabama history.

 As a junior (2015), claimed the Crimson Tide's second Heisman Trophy and led his team to the College Football Playoff National Championship. Also won the Doak Walker and Maxwell Award and was selected as the Walter Camp Player of the Year. Named a unanimous first team All-American and first team All-SEC by the league's coaches and the Associated Press. Selected as the SEC Offensive Player of the Year by both outlets. Rushed for a school- and Southeastern Conference record 2,219 yards, which led the nation and was the fifth most in a single-season by an FBS player in college football history. Averaged 147.9 yards per game, which was second in the country. His 28 rushing touchdowns were a national best and an SEC record, snapping Tim Tebow and Tre Mason's old mark of 23. Led the SEC in rushing in conference games with a 179.2 yards per game average, including 13 touchdowns. Had multiple rushing touchdowns in nine games and set the Alabama single-season record with 10 100-yard rushing games and four 200-yard games, which broke Bobby Humphrey's school record (3) set in 1986. Only the third running back in SEC history (Herschel Walker and Bo Jackson) to have four 200yard games in a single season. Set the school record with 11 consecutive games with a rushing touchdown and finished his career 20 straight, which was the most in the SEC history. Caught 11 passes for 91 yards. Accounted for a team-high 109 first down rushes on a school-record 395 carries. Was a five-time SEC Offensive Player of the Week (Wisconsin, Georgia, Texas A&M, Mississippi State and Auburn).

• At Auburn (11/28/15), produced a Heisman-worthy performance as he rushed his way past the Tigers on the Plains to the tune of a careerhigh 271 yards on the ground on a school-record 46 carries. Scored a touchdown on his 46th and final carry on a 25-yard jaunt that capped 14 straight rushes to end the game. Earned Walter Camp National Player of the Week honors and SEC Player of the Week accolades.

• Against Clemson (1/11/16), rushed for 158 yards and three touchdowns as the Crimson Tide claimed a 45-40 victory to win the national championship. Carried 36 times, including a 50-yard touchdown scamper in the first quarter and then sealed the win with a one-yard plunge with 1:07 remaining in the game.

• As a sophomore (2014), finished the year with 990 rushing yards on 172 carries with 11 rushing touchdowns. Had five receptions for 133 yards and two receiving touchdowns. Played in all 14 games with two starts and had 21 explosive rushes of 12 yards or more while converting 47 first downs, including four on third down. Three of his five receptions were explosive, taking screen passes 29, 41 and 52 yards.

• As a freshman (2013), as a true freshman saw action in 12 games and totaled 382 rushing yards on 35 carries for a 10.9 yards per carry average. Rushed 10 times (28.6 percent) for 12 yards or more while converting 17 first downs. Took his one pass reception to the end zone for a 61-yard catch and run in the Sugar Bowl. Contributed three tackles on special teams. Registered two 100-yard game (111 vs. Arkansas and 100 vs. Oklahoma).

· Graduated from Alabama in May 2018 with a degree in communications.

#### **PERSONAL:**

• Single, splits time between Nashville and Yulee, Fla.

• Attended Yulee (Fla.) High School, where he was five-star prospect that was listed as the nation's No. 1 athlete and No. 4 running back prospect.

 Was a member of the 2012 All-USA Football Team, chosen by USA Today and also was named the 2012 Maxwell Football Club National High School Player of the Year.

• Broke Ken Hall's 51-year-old national high school rushing record with 12,124 yards after rushing for 4,261 yards as a senior in 2012. Was a Parade Magazine All-American and the publication's National Player of the Year.

• Played for the East squad in the U.S. Army All-American Bowl, rushing for 53 yards with a touchdown and a two-point conversion.

• Named MaxPreps National Player of the Year and first-team All-American after finishing his high school career with 153 rushing touchdowns, which ranks fifth all time, including 55 scores in 2012.

• Set the Florida high school record with a 510-yard performance against Jacksonville Jackson and averaged 9.2 yards per carry and 327.8 yards per game as a senior.

• Named 2012 first-team All-State selection by the Associated Press and was the Player of the Year on the All-First Coast team.

• Named the 2012 Columbus (Ohio) Touchdown Club National High School Player of the Year as a senior.

• As a junior (2011), rushed for 2,610 yards and 34 scores to earn first-team All-Coast honors from the Florida Times-Union.

• As a sophomore (2010) was named first-team All-Coast running back after rushing for 2,788 yards and 38 touchdowns while averaging 8.9 yards per attempt.

• As a freshman (2009), rushed for 2,465 yards and 26 scores.

• Also played basketball and ran track (100, 400, 4x100, 4x400) in high school.

• As a standout track & field athlete, he competed as a sprinter and posted a personal-best time of 11.11 seconds in the 100-meter dash at the 2011 FHSAA 2A District 3 Championships, where he placed seventh.

• List of favorites: (movie) "Remember the Titans"; (musician) Kevin Gates; (place to get away) anywhere with his family; (food) wings; (athletes as a child) LaDainian Tomlinson and Eddie George; (sports teams as a child) New York Yankees, Los Angeles Lakers.

- Has a dog, Nino.
- Follow Henry on Twitter at @kinghenry\_2.
- Follow Henry on Instagram at @last\_king\_2.
- Born Derrick Lamar Henry, Jr. on Jan. 4, 1994 in Yulee, Fla.

# DERRICK HENRY'S GAME-BY-GAME

2016 Ter						RU	SHING				R	ECEIVI	NG	
Date		Орр	W/L	P/S	Att	Yds	Avg	Lg	TD	No	Yds	Avg	Lg	TD
Sept 11		Min	L	S	5	3	0.6	5	0	2	41	20.5	29	0
Sept 18	0	Det	W	р	9	40	4.4	9	0	1	9	9.0	9	0
Sept 25		Oak	L	р	10	45	4.5	13	0	0	0	-	0	0
Oct 2	@	Hou	L	p	3	9	3.0	6	0	0	0	-	0	0
Oct 9	(Q	Mia	W	S	7	54	7.7	22	0	0	0	-	0	0
Oct 16	-	Cle	W	р	2	7	3.5	4	0	2	20	10.0	12	0
Oct 23		Ind	L	p	1	3	3.0	3	0	0	0	-	0	0
Oct 27		Jax	W	p	16	60	3.8	15	1	4	37	9.3	15	0
Nov 6	@	SD	L[	DNP										
Nov 13	-	GB	W	р	9	31	3.4	19	0	0	0	-	0	0
Nov 20	@	Ind	L	p	0	0	-	0	0	0	0	-	0	0
Nov 27	Õ.	Chi	W	p.	8	60	7.5	17	1	0	0	-	0	0
Dec 11	-	Den	W	p	12	42	3.5	6	0	1	5	5.0	5	0
Dec 18	@	KC	W	p.	9	58	6.4	15	2	0	0	-	0	0
Dec 24	Ō,	Jax	L	p	4	13	3.3	10	0	2	22	11.0	11	0
Jan 1	5	Hou	W	p.	15	65	4.3	14	1	1	3	3.0	3	0
Totals			9-7	15/2	110	490	4.5	22	5	13	137	10.5	29	0

2017 Ter	ept 10         Oak         L         p           ept 17         @         Jax         W         p           ept 17         @         Jax         W         p           ept 17         @         Jax         W         p           ept 24         Sea         W         p           lot 1         @         Hou         L         p           lot 18         @         Mia         L         p           lot 16         Ind         W         p           lot 22         @         Cle         W         p           lot 25         Bal         W         p         lov 12         Cin         W           lov 12         Cin         W         p         lov 16         @         Pit         L         p           lov 26         Ind         W         p         Hou         W         p           lec 3         Hou         W         p         G         G         Ari         L         S		RUS	SHING				R	ECEIVI	NG				
Date		Орр	W/L	P/S	Att	Yds	Avg	Lg	TD	No	Yds	Avg	Lg	TD
Sept 10		Oak	L	р	6	25	4.2	8	0	0	0	-	0	0
Sept 17	@	Jax	W	р	14	92	6.6	17t	1	0	0	-	0	0
Sept 24		Sea	W	р	13	54	4.2	25	0	1	10	10.0	10	0
Oct 1	@	Hou	L	р	6	7	1.2	3	0	0	0	-	0	0
Oct 8	@	Mia	L	р	4	9	2.3	11	0	0	0	-	0	0
Oct 16		Ind	W	р	19	131	6.9	72t	1	1	14	14.0	14	0
Oct 22	@	Cle	W	р	13	13	1.0	9	0	2	11	5.5	8	0
Nov 5		Bal	W	р	8	26	3.3	10	1	2	10	5.0	6	0
Nov 12		Cin	W	р	11	52	4.7	23	0	0	0	-	0	0
Nov 16	@	Pit	L	р	7	32	4.6	16	0	0	0	-	0	0
Nov 26	@	Ind	W	р	13	79	6.1	16	0	1	10	10.0	10	0
Dec 3		Hou	W	р	11	109	9.9	75t	1	0	0	-	0	0
Dec 10	@	Ari	L	S	8	20	2.5	9	1	0	0	-	0	0
Dec 17	@	SF	L	р	7	19	2.7	10	0	2	9	4.5	8	0
Dec 24		LAR	L	р	8	25	3.1	10	0	1	6	6.0	6	0
Dec 31		Jax	W	S	28	51	1.8	13	0	1	66	66.0	66t	1
Totals			9-7	16/2	176	744	4.2	75t	5	11	136	12.4	66t	1
Playoffs														
Jan 6	@	KC	W	S	23	156	6.8	35t	1	2	35	17.5	29	0
Jan 13	@	NE	L	S	12	28	2.3	4	0	3	21	7.0	14	0
Totals			1-1	2/2	35	184	5.3	35t	1	5	56	11.2	29	0

2018 Ter	nnes	see Ti	tans			RUS	SHING				R	ECEIVI	NG	
Date		Орр	W/L	P/S	Att	Yds	Avg	Lg	TD	No	Yds	Avg	Lg	TD
Sept 9	@	Mia	L	S	10	26	2.6	5	0	1	5	5.0	5	0
Sept 16		Hou	W	S	18	56	3.1	9	0	0	0	-	0	0
Sept 23	@	Jax	W	S	18	57	3.2	14	0	0	0	-	0	0
Sept 30		Phi	W	S	8	24	3.0	14	0	2	7	3.5	13	0
Oct 7	@	Buf	L	S	11	56	5.1	14	0	0	0	-	0	0
Oct 14		Bal	L	S	7	21	3.0	6	0	1	5	5.0	5	0
Oct 21	0	LAC	L	S	12	33	2.8	7	1	2	32	16.0	21	0
Nov 5	0	Dal	W	S	6	27	4.5	13	1	2	5	2.5	3	0
Nov 11		NE	W	S	11	58	5.3	14	2	0	0	-	0	0
Nov 18	@	Ind	L	р	9	46	5.1	16	0	0	0	-	0	0

s ga	N	E-I	3Y-(	GA	M :	3								
Nov 26	@	Hou	L	р	8	30	3.8	8	0	2	19	9.5	11	0
Dec 2	0	NYJ	W	p	10	40	4.0	12	1	2	5	2.5	4	0
Dec 6		Jax	W	p	17	238	14.0	99t	4	0	0	-	0	0
Dec 16	@	NYG	W	Ś	33	170	5.2	22	2	1	0	0.0	0	0
Dec 22	-	Was	W	S	21	84	4.0	18	1	1	8	8.0	8	0
Dec 30		Ind	L	S	16	93	5.8	33	0	1	13	13.0	13	0
Totals			9-7	16/12	215	1,059	4.9	99t	12	15	99	6.6	21	0
2019 Teni	nes	see Tit	ans			RUS	SHING				R	ECEIVI	NG	
Date		Opp	W/L	P/S	Att	Yds	Avg	Lg	TD	No	Yds	Avg	Lg	TD
Sept 8	@	Cle	W	S	19	84	4.4	18	1	1	75	75.0	75t	1
Sept 15	-	Ind	L	S	15	82	5.5	18	1	2	12	6.0	9	0
Sept 19	@	Jax	L	S	17	44	2.6	11	1	1	2	2.0	2	0
Sept 29	0	Atl	W	S	27	100	3.7	16	0	1	8	8.0	8	0
Oct 6		Buf	L	S	20	78	3.9	24	1	0	0	-	0	0
Oct 13	@	Den	L	S	15	28	1.9	6	0	1	5	5.0	5	0
Oct 20		LAC	W	S	22	90	4.1	12	1	1	18	18.0	18	0
Oct 27		ΤB	W	S	16	75	4.7	34	0	1	8	8.0	8	0
	@	Car	L	S	13	63	4.8	12	1	3	36	12.0	23t	1
Nov 10		KC	W	S	23	188	8.2	68t	2	2	3	1.5	6	0
Nov 24		Jax	W	S	19	159	8.4	74t	2	1	16	16.0	16	0
	@	Ind	W	S	26	149	5.7	34	1	3	17	5.7	9	0
	@	Oak	W	S	18	103	5.7	24	2	1	6	6.0	6	0
Dec 15		Hou	L	S	21	86	4.1	23	0	0	0	-	0	0
Dec 22	~	NO	L	IA					•		•			
	@	Hou	W	S	32	211	6.6	53t	3	0	0	-	0	0
Totals			9-7	15/15	303	1,540	5.1	74t	16	18	206	11.4	75t	2
Playoffs	0		W	S	34	100	E A	29	1	1	22	22.0	22	0
	@	NE	W	S	34 30	182 195	5.4 6.5	29 66	0	2	22	22.0 3.5	22	0
-	@ @	Bal KC	L	s S	30 19	195 69	0.5 3.6	00 13	1	2	-8	3.5 -4.0	-2	0
Totals	w	NU	2-1	3/3	83	446	5.0 5.4	66	2	5	-0 21	4.2	-2	0
0000 T						DU								
2020 Teni Date	nes	See In Opp	ans W/L	P/S	Att	Yds	SHING Avg	Lg	TD	No	Yds	ECEIVI Avg	Lg	TD
	@	Den	W	S	31	116	3.7	<b>Ly</b> 13	0	3	15	5.0	<b>-</b> 9 6	0
Sept 20	e	Jax	Ŵ	S	25	84	3.4	14	0	0	0	-	0	0
	@	Min	Ŵ	S	26	119	4.6	16	2	2	11	5.5	6	0
Oct 13	e	Buf	Ŵ	S	19	57	3.0	12	2	1	6	6.0	6	Õ
Oct 18		Hou	W	S	22	212	9.6	94t	2	2	52	26.0	53	Õ
Oct 25		Pit	L	S	20	75	3.8	17	1	2	-3	-1.5	-1	Õ
	@	Cin	Ĺ	S	18	112	6.2	21	1		0	-	0	0
Nov 8	0	Chi	W	S	21	68	3.2	26	0	0	0	-	0	0
Nov 12		Ind	L	S	19	103	5.4	20	0	1	6	6.0	6	0
	@	Bal	W	S	28	133	4.8	29t	1	1	-1	-1.0	-1	0
	@	Ind	W	S	27	178	6.6	31	3	2	7	3.5	4	0
Dec 6	2	Cle	L	S	15	60	4.0	10	0	1	9	9.0	9	0
Dec 13	@	Jax	W	S	26	215	8.3	47	2	2	7	3.5	6	0
Dec 20	-	Det	W	S	24	147	6.1	33	1	2	5	2.5	6	0
Dec 27	@	GB	L	S	23	98	4.3	10	0	0	0	-	0	0
	@	Hou	W	S	34	250	7.4	52t	2	0	0	-	0	0
Totals			11-5	16/16	378	2,027	5.4	94t	17	19	114	6.0	53	0

				DER	RICK H	IENR'	<b>''S</b> NF	<b>FL STA</b>	ristic	S				
REGU	LAR SEASON				RUSI	HING				RECE	IVING			
Year	Team	GP	GS	Att	Yds	Avg	Lg	TD	No	Yds	Avg	Lg	TD	
2016	Tennessee	15	2	110	490	4.5	22	5	13	137	10.5	29	0	
2017	Tennessee	16	2	176	744	4.2	75t	5	11	136	12.4	66t	1	
2018	Tennessee	16	12	215	1,059	4.9	99t	12	15	99	6.6	21	0	
2019	Tennessee	15	15	303	1,540	5.1	74t	16	18	206	11.4	75t	2	
2020	Tennessee	16	16	378	2,027	5.4	94t	17	19	114	6.0	53	0	
NFL T	otals	78	47	1,182	5,860	5.0	99t	55	76	692	9.1	75t	3	
PLAY	OFFS				RUSI	HING				RECE	IVING			
Year	Team	GP	GS	Att	Yds	Avg	Lg	TD	No	Yds	Avg	Lg	TD	
2017	Tennessee	2	2	35	184	5.3	35t	1	5	56	11.2	29	0	
2019	Tennessee	3	3	83	446	5.4	66	2	5	21	4.2	22	0	
NFL T	otals	5	5	118	630	5.3	66	3	10	77	7.7	29	0	

#### Single-Game Highs

Rushes - 34 at Houston (1/3/21)

Rushing Yards - **250 at Houston (1/3/21)** Long Rush - 99t vs. Jacksonville (12/6/18) Touchdowns - 4 vs. Jacksonville (12/6/18) Receptions - 4 vs. Jacksonville (10/27/16) Receiving Yards - 75 at Cleveland (9/8/19) Long Reception - 75t at Cleveland (9/8/19) Touchdowns - 1 (Three times, last at Carolina 11/3/19)

#### Additional Statistics


Pass Attempts - 2 for 3 for 14 yards (2018) Tackles - 4 (2018), 1 (2019) Two-Point Conversions - 1 run (2020) Fumble Recoveries - 1 (2020)

### Playoff Single-Game Highs

Rushes - 34 at New England (1/4/20) Rushing Yards - 195 at Baltimore (1/11/20) Long Rush - 66 at Baltimore (1/11/20) Touchdowns - 1 (Three times, last at Kansas City 1/19/20) Receptions - 3 at New England (1/13/18) Receiving Yards - 35 at Kansas City (1/6/18) Long Reception - 29 at Kansas City (1/6/18)

#### Additional Playoff Statistics

Pass Attempts - 1 for 1 for 3-yard touchdown at Baltimore (1/11/20) Fumble Recoveries - 1 (2019)



DEFENSIVE BACK • 5'11" • 210 LBS • COLLEGE: IOWA ACQUIRED: 4TH ROUND - 2019 • NFL EXPERIENCE (NFL/TITANS): 2/2 HOMETOWN: MINNEAPOLIS, MINN. GAMES PLAYED/GAMES STARTED: 32/3 (PLAYOFFS: 3/0)

**PRO:** The Titans traded up to select Amani Hooker with the 116th overall pick in the fourth round of the 2019 NFL Draft. The 5-foot-11-inch, 210-pound defender was coveted for his versatility, having played safety, and a hybrid linebacker/cornerback position at Iowa. As a rookie with the Titans, he played in all 16 games and collected 13 tackles, while ranking third on the team with eight special teams tackles.

#### CAREER HIGHLIGHTS:

• In 2019, Hooker played as a reserve safety in all 16 games as a rookie and collected 13 tackles while ranking third on the team with eight special teams tackles.

• As a junior in 2018, Hooker received the Tatum-Woodson award given to the best defensive back in the Big Ten.

#### TITANS TIDBITS:

• Hooker was named a finalist for Minnesota's Mr. Football in 2015. Yet he had just two FBS scholarship offers. When the in-state university showed hesitancy after multiple workouts, Hooker knew he belonged at lowa saying, "love who loves me."

• In February 2019, Hooker helped crowdfund about \$1,200 for the Park Center high school football program through a Pledge-It campaign raising a dollar amount for every inch of his vertical jump at the NFL Scouting Combine. His 37-inch jump ranked fifth among safeties and equaled money for better equipment at his alma mater.

• Amani's brother, Quinton, played basketball for North Dakota and helped take the team to the NCAA tournament his senior year. Quinton was Minnesota's Mr. Basketball in high school and currently plays basketball professionally in France.

#### CAREER TRANSACTIONS:

• The Minneapolis, Minn., native was selected by the Titans in the fourth round (116th overall) of the 2019 NFL Draft.

#### **SEASON RECAPS:**

**2020 (16/3):** Tied for the team lead with four interceptions. Ranked fourth on the team with seven special teams tackles. Has tied for the team lead in passes defensed twice at 2020 (at BAL, at HOU). Has tied for the team lead in special teams tackles once in 2020 (at HOU). Collected his first career interception at Minnesota (9/27/20). Made his first career NFL start at Baltimore (11/22/20).

• At Denver (9/14), tied for the team lead with a stop on special teams.

• Against Jacksonville (9/20), played as a reserve at safety and posted two tackles and a pass defensed. Broke up a deep pass intended for Collin Johnson in the end zone late in the second quarter.

• At Minnesota (9/27), saw action as a reserve at safety and registered a tackle and his first career interception. Sealed the victory by intercepting a deep pass intended for Adam Thielen that was originally deflected by Kevin Byard late in the fourth quarter.

• Against Buffalo (10/13), played as a reserve at safety and tallied two tackles. Posted a special teams stop on coverage units.

• Against Houston (10/18), saw action as a reserve at safety and produced a tackle.

• Against Pittsburgh (10/25), played as a reserve at safety and registered three tackles and two passes defensed, including an interception. Notched a special teams tackle on coverage units. Broke up a pass intended for James Conner in the second quarter. Intercepted a Ben Roethlisberger pass in the end zone that was initially deflected by Jayon Brown late in the final quarter.

• At Cincinnati (11/1), saw action as a reserve at safety and posted a tackle. Recorded a special teams tackle on coverage units.

• Against Chicago (11/8), played as a reserve at safety and tallied a careerhigh seven tackles. Registered two special teams tackles on coverage units. Sealed the victory by recovering an onside kick late in the fourth quarter.

• Against Indianapolis (11/12), played as a reserve at safety and collected a tackle.

• At Baltimore (11/22), made his first career start at safety and totaled six tackles with an interception and another pass defensed. Defended a deep pass intended for Marquise Brown in the end zone in the second quarter. Intercepted Lamar Jackson's deep pass intended for Devin Duvernay late in the third quarter.

• At Indianapolis (11/29), played as a reserve at safety and recorded a pass defensed. Ended a Colts' drive by breaking up a third-and-seven pass intended for Trey Burton early in the third quarter.

• Against Cleveland (12/6), saw action as a reserve at safety and tallied two tackles. Combined with Kenny Vaccaro to stuff Kareem Hunt for no gain on a third-and-10 reception in the fourth quarter.

• At Jacksonville (12/13), started at safety and notched seven tackles, including a stop for loss. Rushed for a first down on a four-yard carry on a fake punt. Stuffed James Robinson for a one-yard loss on a rush up the middle early in the first quarter.

• Against Detroit (12/20), started at safety and produced seven tackles.

• At Green Bay (12/27), played as a reserve at safety and registered two tackles. Combined with Jack Crawford to stuff AJ Dillon for no gain on a rush off left tackle in the final stanza.

• At Houston (1/3), saw action as a reserve at safety and notched two tackles and an interception in the Titans' division-clinching victory. Collected a special teams tackle on coverage units. Intercepted a Deshaun Watson pass intended for Brandin Cooks in the first quarter.

**2019** (16/0, 3/0): Played as a reserve safety in all 16 games as a rookie and collected 13 tackles. Ranked third on the team with eight special teams tackles. Saw action as a reserve in all three postseason contests and notched three tackles on defense and a special teams stop on coverage units. Caught one pass for 28 yards on a fake punt. Tied for the team lead in special teams tackles five times in 2019 (at JAX, vs. BUF, vs. TB, at IND, at HOU). Appeared in his first career NFL contest at Cleveland (9/8/19).

• At Cleveland (9/8), made his NFL debut as a reserve at safety and on special teams. Notched a stop on special teams coverage units.

• At Jacksonville (9/19), saw action as a reserve at safety and on special teams. Tied for the team lead with a special teams stop.

At Atlanta (9/29), played as a reserve at safety and registered four tackles.
Against Tampa Bay (10/27), saw action as a reserve at safety and tallied a tackle. Notched a special teams tackle on coverage units.

• Against Kansas City (11/10), saw action as a reserve at safety and registered two tackles.

• Against Jacksonville (11/24), played as a reserve at safety and on special teams. Notched two tackles on special teams coverage units.

• At Indianapolis (12/1), saw action as a reserve at safety and posted two tackles. Tied for the team lead with a special teams tackle on coverage units.

• At Oakland (12/8), saw significant action as a reserve at safety and amassed three tackles.

• Against Houston (12/15), played as a reserve at safety and on special teams.

• At Houston (12/29), played as a reserve at safety and on special teams. Tied for the team lead with a special teams stop on coverage units. • At New England (1/4), saw action as a reserve safety in his postseason debut and posted two tackles.

• At Kansas City (1/19), saw action as a reserve at safety and on special teams. Posted a special teams tackle on coverage units and hauled in his first career reception on a fake punt. Extended the Titans' final touchdown drive with a 28-yard reception from Brett Kern on a fake punt in the fourth quarter.

#### COLLEGE:

During a three-year career at Iowa, played in 36 games with 19 starts and totaled 125 tackles, six interceptions, a sack, 3.5 tackles for Ioss and nine passes defensed. Declared for the NFL Draft following his junior campaign.
As a junior (2018), named Tatum-Woodson Defensive Back of the Year in the Big Ten. Selected second-team All-America by The Associated Press and USA Today and All-Big Ten by league coaches and media. Selected as Roy Carver Most Valuable Player for the Iowa defense. Started all 13 games and shared the team lead with four interceptions and seven pass break-ups, while ranking second with 65 tackles.

• As a sophomore (2017), saw action in 10 games with six starts and recorded 56 tackles, two interceptions with a touchdown return, and two passes defensed. Named to Associated Press All-Bowl team following his performance in Pinstripe Bowl win over Boston College.

• As a freshman (2016), saw action in all 13 games, primarily on special teams, recording three solo tackles and one assist.

 Majored in sports and recreation management with a minor in entrepreneurship at lowa.

#### **PERSONAL:**

• Attended Parker Center (Brooklyn Park, Minn.), High School where he played primarily safety and wide receiver, but also lined up as cornerback, running back, quarterback and linebacker.

 As a senior, was selected Conference MVP, named first-team All-State and was a finalist for "Mr. Football."

• In his final high school campaign, the team captain set the school record for interceptions in a season (11) and helped team post a 9-3 record, while

reaching state playoffs.

• Named second-team All-State as a junior and third-team All-State as a sophomore and was selected first-team All-Conference for three straight seasons.

· Also played basketball.

• List of favorites: (TV show) "Naruto"; (movies) "Transformers" series; (musician) Drake; (meal) My mom's chicken and rice; (dessert) My mom's brownies or her scotcheroos; (childhood sports team) Miami Heat because of Dwyane Wade and LeBron James; and (hidden talent) Fortnite.

- Follow Hooker on Twitter at @amaniball.
- Follow Hooker on Instagram at @amanihooker27.
- Born Amani Corvelle Hooker on June 14, 1998 in Minneapolis, Minn.

#### AMANI HOOKER'S DEFENSIVE GAME-BY-GAME

20	19 Ten	nessee	Titans	5																T	2020 Ter	nessee 1	Titans	5															
Di	ite	Орр	W/L	P/S	Tot S	iolo A	Asst	Sk	- Yds	QBP	TFL	Int - `	Yds -	TD	PD	FF I	FR - `	/ds :	SpT		Date	Орр	W/L	P/S	Tot S	Solo A	sst	Sk	- Yds	QBP	TFL	Int -	Yds -	TD	PD	FF	FR - ۱	/ds S	рT
Se	ept 8	@ Cle	W	р	0	0	0	0.0	0.0	0	0	0	0	0	0	0	0	0	1		Sept 14	@ Den	W	р	0	0	0	0.0	0.0	0	0	0	0	0	0	0	0	0	1
Se	ept 15	Ind	L	р	0	0	0	0.0	0.0	0	0	0	0	0	0	0	0	0	0		Sept 20	Jax	W	p	2	2	0	0.0	0.0	0	0	0	0	0	1	0	0	0	0
Se	ept 19	@ Jax	L	р	0	0	0	0.0	0.0	0	0	0	0	0	0	0	0	0	1		Sept 27	@ Min	W	p	1	1	0	0.0	0.0	0	0	1	3	0	1	0	0	0	0
Se	ept 29	@ Atl	W	р	4	3	1	0.0	0.0	0	0	0	0	0	0	0	0	0	0		Oct 13	Buf	W	p	2	2	0	0.0	0.0	0	0	0	0	0	0	0	0	0	1
0	ct 6	Buf	L	р	0	0	0	0.0	0.0	0	0	0	0	0	0	0	0	0	1		Oct 18	Hou	W	p	1	1	0	0.0	0.0	0	0	0	0	0	0	0	0	0	0
0	ct 13	@ Den	L	р	0	0	0	0.0	0.0	0	0	0	0	0	0	0	0	0	0		Oct 25	Pit	L	p	3	2	1	0.0	0.0	0	0	1	0	0	2	0	0	0	1
0	ct 20	LAC	W	р	1	1	0	0.0	0.0	0	0	0	0	0	0	0	0	0	0		Nov 1	@ Cin	L	p	1	0	1	0.0	0.0	0	0	0	0	0	0	0	0	0	1
0	ct 27	TB	W	р	1	0	1	0.0	0.0	0	0	0	0	0	0	0	0	0	1		Nov 8	Chi	W	p	7	5	2	0.0	0.0	0	0	0	0	0	0	0	0	0	2
N	ov 3	@ Car	L	р	0	0	0	0.0	0.0	0	0	0	0	0	0	0	0	0	0		Nov 12	Ind	L	p	1	1	0	0.0	0.0	0	0	0	0	0	0	0	0	0	0
N	ov 10	KC	W	р	2	1	1	0.0	0.0	0	0	0	0	0	0	0	0	0	0		Nov 22	@ Bal	W	S	6	3	3	0.0	0.0	0	0	1	6	0	2	0	0	0	0
N	ov 24	Jax	W	р	0	0	0	0.0	0.0	0	0	0	0	0	0	0	0	0	2		Nov 29	@ Ind	W	р	0	0	0	0.0	0.0	0	0	0	0	0	1	0	0	0	0
D	ec 1	@ Ind	W	р	2	2	0	0.0	0.0	0	0	0	0	0	0	0	0	0	1		Dec 6	Cle	L	р	2	1	1	0.0	0.0	0	0	0	0	0	0	0	0	0	0
D	ec 8	@ Oak	W	р	3	1	2	0.0	0.0	0	0	0	0	0	0	0	0	0	0		Dec 13	@ Jax	W	S	7	5	2	0.0	0.0	0	1	0	0	0	0	0	0	0	0
D	ec 15	Hou	L	р	0	0	0	0.0	0.0	0	0	0	0	0	0	0	0	0	0		Dec 20	Det	W	S	7	5	2	0.0	0.0	0	0	0	0	0	0	0	0	0	0
D	ec 22	NO	L	р	0	0	0	0.0	0.0	0	0	0	0	0	0	0	0	0	0		Dec 27	@ GB	L	р	2	1	1	0.0	0.0	0	0	0	0	0	0	0	0	0	0
D	ec 29	@ Hou	W	р	0	0	0	0.0	0.0	0	0	0	0	0	0	0	0	0	1		Jan 3	@ Hou	W	р	2	1	1	0.0	0.0	0	0	1	2	0	1	0	0	0	1
To	tals		9-7	16/0	13	8	5	0.0	0.0	0	0	0	0	0	0	0	0	0	8		Totals		11-5	16/3	44	30	14	0.0	0.0	0	1	4	11	0	8	0	0	0	7
PI	ayoffs																																						
Ja	n 4	@ NE	W	р	2	0	2	0.0	0.0	0	0	0	0	0	0	0	0	0	0																				
Ja	n 11	@ Bal	W	р	1	0	1	0.0	0.0	0	0	0	0	0	0	0	0	0	0																				
Ja	n 19	@ KC	L	р	0	0	0	0.0	0.0	0	0	0	0	0	0	0	0	0	1																				
To	tals		2-1	3/0	3	0	3	0.0	0.0	0	0	0	0	0	0	0	0	0	1																				
																				1																			

					AM/	ANI H	100	KER	'S N	IFL S	TAT	ISTI	CS						
REGU	ILAR SEASON			ТАС	KLES						INT	ERCE	ΡΤΙΟΙ	NS		FUN	BLE:	S	
Year	Team	GP	GS	Tot	Solo	Asst	Sk	Yds	QBP	TFL	No	Yds	Lg	TD	PD	FF	FR	Yds	SpT
2019	Tennessee	16	0	13	8	5	0.0	0.0	0	0	0	0	Ō	0	0	0	0	0	8
2020	Tennessee	16	3	44	30	14	0.0	0.0	0	1	4	11	6	0	8	0	0	0	7
NFL T	otals	32	3	57	38	19	0.0	0.0	0	1	4	11	6	0	8	0	0	0	15
PLAY	OFFS			TAC	KLES						INT	ERCE	PTIO	NS		FUN	<b>IBLE</b>	S	
PLAY Year	OFFS Team	GP	GS		KLES Solo		Sk	Yds	QBP	TFL	INT No	ERCE Yds	PTIOI Lg	NS TD	PD	FUN FF	IBLE: FR	-	SpT
		<b>GP</b> 3	<b>GS</b> 0				<b>Sk</b> 0.0	<b>Yds</b> 0.0	<b>QBP</b> 0	<b>TFL</b>					<b>PD</b>			-	<b>SpT</b> 1
Year	Team Tennessee			Tot	Solo	Asst	_			<b>TFL</b> 0 <b>0</b>	No	Yds			<b>PD</b> 0			Yds	<u>SpT</u> 1 1
<u>Year</u> 2019	Team Tennessee	3	0	<b>Tot</b> 3	<b>Solo</b> 0	Asst 3	0.0	0.0	0	0	<b>No</b>	<b>Yds</b> 0	<b>Lg</b>	<b>TD</b>	0	<b>FF</b>	<b>FR</b> 0	<b>Yds</b> 0	1

Single-Game Highs

Tackles - 7 (Three times, last vs. Detroit 12/20/20) Interceptions - 1 (Four times, last at Houston 1/3/21) Passes Defensed - 2 (Twice, last at Baltimore 11/22/20) Special Teams Tackles - 2 (Twice, last vs. Chicago 11/8/20)

#### Additional Statistics

Rushes - 1 for 4 yards at Jacksonville (12/13/20)

Playoff Single-Game Highs

Tackles - 2 at New England (1/4/20) Special Teams Tackles - 1 at Kansas City (1/19/20)

## Additional Playoff Statistics

Receptions - 1 for 28 yards at Kansas City (1/19/20)



**PRO:** The Titans added the versatile and electric Adoree' Jackson with the 18th overall pick in the first round of the 2017 NFL Draft, and Jackson proceeded to start every game during his rookie season at cornerback while also serving as the team's primary returner. He has played in 43 games during his first three NFL campaigns and has collected 176 tackles and 41 passes defensed, including two interceptions. The 5-foot-11-inch, 185-pound playmaker possesses game-breaking speed but is also a proven and willing tackler.

#### CAREER HIGHLIGHTS:

• In 2019, Jackson saw action in 11 games with 10 starts at cornerback and posted 40 tackles, seven passes defensed and two stops for loss.

• In 2018, Jackson set single-season career highs in tackles (69) and interceptions (2). His two interceptions ranked third on the team.

• In 2018, he appeared in all 16 games for the second consecutive season.

• In 2017, Jackson was the first rookie cornerback for the team in the "Titans era" (1999–present) to record 16 starts. His 1,260 total plays (1,017 defensive snaps, 231 special teams snaps and 12 offensive snaps) ranked second in the NFL among all players behind only Arizona Cardinals safety Tyrann Mathieu (1,261).

• Jackson led the Titans with 23 passes defensed as a rookie.

• Jackson was awarded the 2016 Jim Thorpe Award as college football's top defensive back.

• During his three-year stint at Southern California, he scored 15 total touchdowns in four different ways: via reception (six), interception (one), punt return (four) and kickoff return (four).

• At Southern California, Jackson tied two NCAA records with eight career touchdowns on kick returns and nine touchdowns on all runbacks. He also set USC career records with 2,141 kickoff return yards and 79 kickoff returns.

#### TITANS TIDBITS:

Jackson was a long jumper and sprinter on USC's track team in the springs of 2015 and 2016, winning the Pac-12 outdoor long jump title both years (and placing second in the Pac-12 100 meters in 2016) and earning All-American status both years after twice placing fifth in the NCAA long jump. He also placed 10th in the long jump during the U.S. Olympic Trials.
Jackson lists his parents, Chris and Vianca Jackson, as the people that inspire him the most. "They've always steered me in the right direction. All of their experiences and guidance helped get me where I'm at."

• Vianca Jackson, a survivor of breast cancer, served as the team's Honorary 12th Titan prior to the team's 2017 Breast Cancer Awareness Game (Oct. 16).

• Jackson's father, Chris Jackson, is the ultimate grill master and can be found at Titans home games smoking turkey legs, Cornish hams, chicken, rabbits, alligator and frog legs for a pre-game tailgate among family and friends, as well as a post-game meal with players and coaches. He makes all of his own rubs and sauces and has been cooking since 1984.

• Jackson, business partner James Moore, and Jay Levine co-founded Kor Media Entertainment (KME), a Los Angeles-based entertainment agency under the Warner Brothers Digital umbrella. Their tagline is "Where Creatives Come to Play" and their goal is to create culture relevance for both creators and brands through interactive and labs with a focus on gaming and esports.

• Jackson is a Reese's Peanut Butter Cups enthusiast. He names creator Harry Burnett Reese as a historical person he would have loved to meet.

"He's a genius. That's by far and away my favorite candy. I eat that like it ain't nothing."

• Jackson watched the movie "Space Jam" continuously as a child to the point he memorized most of the movie.

• During the 2018 offseason, Jackson worked with Microsoft to host children from the Boys & Girls Club in Nashville and Los Angeles at parties where they could compete with him in video games Fortnite and Forza Motorsport.

• In May 2018, Jackson and his business partner James Moore paid for the burial costs of Jaylon McKenzie, an eighth-grade football player who was killed by a stray bullet. McKenzie, a St. Louis, III., native, grew up idolizing Jackson.

#### CAREER TRANSACTIONS:

• The East St. Louis, III., native was selected by the Titans in the first round (18th overall) of the 2017 NFL Draft.

#### **SEASON RECAPS:**

**2020** (3/2): Placed on injured reserve on Sept. 14, 2020. Activated from injured reserve designated for return on Nov. 11, 2020.

- Against Indianapolis (11/12), was inactive.
- At Baltimore (11/22), was inactive.
- At Indianapolis (11/29), was inactive.
- Against Cleveland (12/6), was inactive.
- At Jacksonville (12/13), was inactive.
- Against Detroit (12/20), made his season debut as a reserve at cornerback and produced two tackles.
- At Green Bay (12/27), started at cornerback and registered six tackles.
- At Houston (1/3), started at cornerback and notched four tackles in the Titans' division-clinching victory.

**2019** (11/10, 3/3): Played in 11 games with 10 starts at cornerback and posted 40 tackles, seven passes defensed and two stops for loss. Returned three punts for 26 yards and two kickoffs for 23 yards. Was inactive for five games. Started all three postseason contests and collected nine tackles and a team-best six passes defensed. Led or tied for the team lead in passes defensed four times in 2019 (at CAR, vs. JAX, at NE, at BAL).

• At Atlanta (9/29), started at cornerback and registered four tackles and a pass defensed. Ended the Falcons' opening drive by breaking up a third-and-six pass intended for Calvin Ridley in the first stanza.

• Against Buffalo (10/6), started at cornerback and notched two tackles and a pass defensed. Ended a Bills' drive by breaking up a third-and-nine pass intended for Dawson Knox in the second quarter.

• At Carolina (11/3), started at cornerback and produced three tackles, a stop for loss and two passes defensed. Stopped Jarius Wright for a seven-yard loss on a reverse in the opening stanza. Broke up a deep pass intended for Curtis Samuel in the third quarter.

• Against Kansas City (11/10), started at cornerback and registered seven tackles and two passes defensed. Broke up a deep shot intended for Tyreek Hill early in the fourth quarter. Batted down a deep pass intended for Hill late in the final quarter.

• Against Jacksonville (11/24), started at cornerback and notched a careerbest 10 tackles, including a stop for loss and a pass defensed. Stonewalled Leonard Fournette for a three-yard loss on a rush off left end in the opening stanza. Stuffed Dede Westbrook for no gain on a short pass late in the third quarter. Defended a deep pass intended for Keelan Cole late in the fourth quarter.

• At Indianapolis (12/1), started at cornerback and posted a tackle before

leaving the game early in the second quarter with an injury. Stuffed Jonathan Williams for no gain on a rush off right end in the first quarter.

• At New England (1/4), returned to the lineup as a starter at cornerback and posted two tackles and two passes defensed. Ended a Patriots' drive by breaking up a third-and-six pass intended for N'Keal Harry late in the third quarter.

• At Baltimore (1/11), started at cornerback and recorded three tackles and a team-best four passes defensed. Knocked down a deep pass intended for Marquise Brown down the right sideline in the second quarter. Deflected a deep pass intended for Miles Boykin in the third stanza. Broke up a deep pass intended for Chris Moore late in the fourth quarter.

**2018** (16/13): Played in all 16 games with 13 starts at cornerback. Ranked third on the team with two interceptions and second on the squad with 11 passes defensed. Collected 69 tackles, three stops for loss and a quarterback pressure. Returned 16 punts for 148 yards. Tied for the team lead in passes defensed five times in 2018 (vs. HOU, at JAX, at BUF, vs. NE, vs. WAS). Collected his first career interception against Houston (9/16/18).

• Against Houston (9/16), started at cornerback and tallied eight tackles, an interception and two passes defensed. Teamed with Derrick Morgan to stuff Lamar Miller for a two-yard loss on a short pass in the first quarter. Posted his first career interception with a leaping grab on a Deshaun Watson deep pass intended for DeAndre Hopkins in the end zone during the second quarter.

• At Jacksonville (9/23), played as a reserve at cornerback and posted a pass defensed before leaving the game in the second quarter with an injury. Broke up a pass intended for Austin Seferian-Jenkins in the first stanza.

• At Buffalo (10/7), started at cornerback and recorded two tackles and an interception. Picked off a Josh Allen pass intended for Andre Holmes and returned it seven yards in the fourth quarter.

• Against New England (11/11), started at cornerback and notched five tackles, including a stop for loss, and two passes defensed. Stuffed Josh Gordon for no gain on a short pass in the first quarter. Halted a Patriots' drive by breaking up a deep pass intended for Josh Gordon on third-and-six in the second stanza. Knocked down a pass intended for Gordon in the fourth quarter.

• Against Jacksonville (12/6), started at cornerback and amassed five tackles, a stop for loss and a pass defensed. Broke up a deep pass intended for James O'Shaughnessy late in the first quarter. Combined with Rashaan Evans to stuff Carlos Hyde for a two-yard loss on a short pass in the second quarter.

• At N.Y. Giants (12/16), started at cornerback and posted four tackles, including a stop for loss, a quarterback pressure and a pass defensed in the Titans' first shutout win since 2000. Stopped Sterling Shepard for a one-yard loss on a short pass in the third quarter.

• Against Washington (12/22), started at cornerback and totaled four tackles and two passes defensed. Returned one punt for 16 yards. Broke up a third-and-seven pass intended for Jamison Crowder in the third quarter. Knocked down a pass intended for Michael Floyd late in the final stanza.

**2017 (16/16, 2/2):** Started all 16 games at cornerback as a rookie and led the team with 23 passes defensed. Registered 67 tackles, a quarterback pressure, four tackles for loss and three forced fumbles. Returned 34 punts for 290 yards (8.5 avg.) and 25 kickoffs for 578 yards (23.1 avg.). Started his first two career postseason contests and tallied seven tackles and three passes defensed. Returned four punts for 18 yards and six kickoffs for 126 yards. Tied for the team lead in tackles once in 2017 (at PIT). Led or tied for the team lead in passes defensed eight times in 2017 (vs. OAK, at JAX, vs. BAL, vs. CIN, at SF, vs. LAR, vs. JAX, at NE). Appeared in his first career NFL game and made his first career start against Oakland (9/10/17).

• Against Oakland (9/10), started at cornerback in his NFL debut and posted five tackles and a team-high two passes defensed. Returned one kickoff for 35 yards and one punt for five yards. Broke up a pass intended Amari Cooper late in the first quarter. Halted a Raiders' drive by defending a third-and-three pass intended for Michael Crabtree in the third quarter.

• At Jacksonville (9/17), collected six tackles, including a stop for loss and a pass defensed. Set up the Titans first touchdown of the afternoon with an electric 46-yard punt return in the third quarter.

• At Miami (10/8), totaled two tackles, a forced fumble and a pass defensed. Returned two punts for 14 yards and one kickoff for 21 yards. Forced an Ajayi fumble that was recovered by Kevin Byard in the second quarter. • Against Indianapolis (10/16), recorded two tackles and a pass defensed. Brought back two kickoffs for 46 yards with a long return of 40 yards to kickstart the Titans' opening scoring drive.

• Against Baltimore (11/5), collected five tackles, a team-high four passes defensed and a stop for loss. Returned two punts for 22 yards and one kickoff for four yards. Helped set up the Titans' opening field goal with a 20-yard rush off left guard in the first quarter.

• Against Cincinnati (11/12), recorded five tackles, including two stops for loss, and a team-best two passes defensed. Carried the ball three times for 30 yards out of the backfield. Returned three kickoffs for 71 yards and three punts for 17 yards. Totaled a season-high 118 all-purpose yards which was the most all-purpose yards by a non-offensive Titans player since defensive back/returner Chris Carr had 144 yards (all on kickoff and punt returns) at the Detroit Lions on Nov. 27, 2008.

• At Pittsburgh (11/16), tied for the team lead with nine tackles. Notched two passes defensed and a forced fumble. Returned five kickoffs for 103 yards and one punt for 10 yards. Carried the ball once for five yards. Forced an Antonio Brown fumble that was recovered by Pittsburgh late in the second quarter.

• At San Francisco (12/17), started at cornerback and posted six tackles, a team-high three passes defensed and a quarterback pressure. Returned one kickoff for 21 yards.

• Against Los Angeles Rams (12/24), notched a tackle and a pass defensed. Kickstarted the Titans' touchdown drive with a season-long 57-yard kickoff return in the third quarter.

• Against Jacksonville (12/31), tallied four tackles, two passes defensed and a forced fumble. Returned four punts for 19 yards with a long return of 16 yards. Halted a Jaguars' drive by breaking up a pass intended for Keelan Cole on third-and-four in the first quarter. Knocked down a pass intended for Dede Westbrook early in the second quarter. Punched out the ball from Keelan Cole and the fumble was recovered by Jayon Brown late in the second quarter.

• At Kansas City (1/6), recorded four tackles and a pass defensed in his first career postseason game. Returned two kickoffs for 43 yards and three punts for 18 yards.

#### COLLEGE:

• In three seasons at Southern California, posted 139 tackles, 29 passes defensed, six interceptions including one for a touchdown, six stops for loss, three fumble recoveries and two forced fumbles on defense. Notched 39 receptions for 628 yards with six touchdowns and 15 carries for 92 yards on offense. As a return specialist, notched 79 kickoff returns for 2,141 yards with four touchdowns and 46 punt returns for 578 yards with four touchdowns on special teams. In his career, he scored 15 touchdowns in four different ways: via reception (six), interception (one), punt return (four) and kickoff return (four). Registered 37 career starts (34 at cornerback, one at safety, one at wide receiver and one concurrently at cornerback and wide receiver).

• Tied the NCAA records for most career touchdowns on kick returns (eight) and all runbacks (nine). Owns the USC career records for kickoff return yardage (2,141 yards) and kickoff returns (79) and his 27.1 career kick return average is second in USC annals. Ranks fifth on USC's all-time punt return list (578 yards) and his four career punt return touchdowns is tied for the school record.

• As a junior (2016), started all 13 games at cornerback, and collected 55 tackles, a team-best 11 deflections, a team-high five interceptions, a team-best two fumble recoveries and two tackles for loss on defense. Returned 26 kickoffs for 767 yards with two touchdowns and 20 punts for 315 yards with two touchdowns on special teams. Notched seven carries for 51 yards and two receptions for 76 yards with a touchdown while playing 18 plays on offense. Ranked second nationally in punt return touchdowns (two, first in Pac-12), second in kickoff return touchdowns (two, first in Pac-12), 18th in interceptions (0.4, third in Pac-12) and 19th in passes defended (1.2, third in Pac-12).

• Won the 2016 Thorpe Award and was among four finalists for the Hornung Award and four finalists for the Lott IMPACT Trophy. Was named a 2016 consensus All-American first teamer by AP (cornerback), Football Writers (punt returner), Football Coaches (all-purpose player), Walter Camp (defensive back; second team kick returner), Sporting News (cornerback), ESPN (all-purpose player), Sports Illustrated (all-purpose player; second team returner), Phil Steele (punt returner; second team all-purpose player and third team defensive back and kick returner) and a second teamer by

#### USA Today (returner).

 Named the 2016 Pac-12 Defensive Player of the Year and made the All-Pac-12 first team at two positions (defensive back and return specialist).

• As a team captain, named USC's 2016 Most Valuable Player (the first Trojan to repeat as team MVP since 2004-05 and only the ninth to win the honor twice since the award was first presented in 1967), as well as USC's Special Teams Player of the Year and Defensive Perimeter Player of the Year.

• As a sophomore (2015), started 12 games at cornerback, one contest at safety and one game at wide receiver. Notched 35 tackles, eight pass deflections, a forced fumble and an interception for a touchdown on defense. Registered 27 receptions for 414 yards with two touchdowns and seven carries for 36 yards on offense. Recorded 30 kickoff returns for 690 yards and 24 punt returns for 251 yards with two touchdowns on special teams. He was the only player nationally with at least 400 receiving yards, 600 kickoff return yards, 200 punt return yards and 30 tackles.

• Was named to the 2015 All-Pac-12 first team (defensive back) and second team (return specialist), AP All-Pac-12 first team (defensive back) and Phil Steele All-Pac-12 first team (defensive back) and second team (punt returner). He was also named USC's MVP.

• As a freshman (2014), made an impact on defense, offense and special teams as a cornerback, wide receiver and returner. Appeared in all 13 games with 10 starts at cornerback and one start concurrently at wide receiver. Recorded 49 tackles, including four stops for losses, 10 passes defensed, a forced fumble and a fumble recovery on defense. Added 10 receptions for 138 yards with three touchdowns and one carry for five yards on offense. Posted 23 kickoff returns for 684 yards with two touchdowns and two punt returns for 12 yards.

• Named Sporting News Freshman All-American first team, USA Today Freshman All-American first team and ESPN.com True Freshman All-American first team.

• Named the 2014 Pac-12 Defensive Freshman of the Year and made All-Pac-12 honorable mention (all-purpose player).

Majored in communications with a real estate minor at Southern California.

#### **PERSONAL:**

 Attended Serra (Gardena, Calif.) High School and was named 2013 USA Today All-USA first team, Parade All-American first team, Prep Star All-American Dream Team, Max Preps All-American first team, Student Sports All-American first team, ESPN 300, Max Preps All-American Medium Schools first team, Cal-Hi Sports California Mr. Football, Cal-Hi Sports All-State first team, Max Preps All-State Division II first team, All-CIF Western Division Defensive Player of the Year, Los Angeles Times All-Area, Orange County Register Fab 15 first team, South Bay Daily Breeze All-South Bay Player of the Year, Wave Newspapers All-West Region Player of the Year and All-Mission League MVP.

• As a senior (2013), played wide receiver, running back, defensive back and return specialist. He ran for 639 yards on 66 carries with five touchdowns and caught 38 passes for 812 yards with seven touchdowns on offense, plus he had 36 tackles, six interceptions (three for touchdowns), eight deflections and a forced fumble on defense and he had three additional touchdowns on returns. He played in the 2013 CIF Western Division final and had a 92-yard punt return and a 93-yard kickoff return in the game.

As a junior (2012), he was named Cal-Hi Sports All-State first team, Cal-

Hi Sports All-State Junior first team, All-CIF Western Division Defensive Player of the Year, Los Angeles Times All-Area, South Bay Daily Breeze All-South Bay Player of the Year, Los Angeles Wave Player of the Year and All-Mission League Defensive MVP. He had 33 receptions for 546 yards with five touchdowns and 175 yards on seven carries with five touchdowns on offense, plus he had 56 tackles, five interceptions, seven passes defensed, two forced fumbles and a fumble recovery on defense and averaged 37.8 yards on 12 punts. Serra won the 2012 CIF Western Division and he had a 78-yard touchdown run on a fake punt in the game. Serra also won the CIF state championship Division II bowl game and he had a 95-yard run on a fake punt in the game.

• As a sophomore (2011), had two receptions for 39 yards and made 23 tackles, six interceptions and 10 pass deflections.

• During his freshman year in high school, he went to Belleville (III.) East High School. He moved to California prior to his sophomore year in high school.

• Was also on Serra's track team and finished with career bests of 10.68 in the 100 meters, 21.59 in the 200 and 25-5.25 in the long jump. Serra won the 2013 CIF state championship while he placed second in the long jump at 24-7. He won the 2012 state long jump title at 20-0.5 and was named the 2012 Cal-Hi Sports California Sophomore Athlete of the Year and 2013 Cal-Hi Sports California Junior Athlete of the Year.

• Was also a guard on Serra's basketball team.

• List of favorites: (movie) "Space Jam"; (TV show) Food Network shows, "Love & Hip Hop," "Scandal," "How To Get Away with Murder"; (musician or band) Drake, ASAP Rocky; (food) Chinese food and Imo's Pizza; (guilty pleasure) Reese's Peanut Butter Cups; (sports teams as a child) Chicago Bulls, St. Louis Rams, St. Louis Cardinals and (athlete as a child) Reggie Bush.

Follow Jackson on Twitter, Instagram and Snapchat at @AdoreeKnows.
Born Adoree' Jackson on Sept. 18, 1995 in East St. Louis, III.

## **ADOREE' JACKSON'S DEFENSIVE GAME-BY-GAME**

2017 Te	nnessee	Titans	;																2019 Ter	nnessee .	Titans	5															
Date	Орр	W/L	P/S	Tot S	Solo A	Asst	Sk	- Yds	QBP	TFL	Int - '	Yds -	TD	PD I	FF	FR - ۱	Yds S	SpT	Date	Орр	W/L	P/S	Tot S	Solo A	sst	Sk	- Yds	QBP	TFL	Int - `	Yds -	TD P	D	FF FF	۲d - ۲d	s Sp1	Γ
Sept 10	Oak	L	S	5	5	0	0.0	0.0	0	0	0	0	0	2	0	0	0	0	Sept 8	@ Cle	W	S	5	4	1	0.0	0.0	0	0	0	0	0	0	0 (	)	0 (	0
Sept 17	@ Jax	W	S	6	5	1	0.0	0.0	0	1	0	0	0	1	0	0	0	0	Sept 15	Ind	L	S	1	1	0	0.0	0.0	0	0	0	0	0	0	0 (	)	0 (	C
Sept 24	Sea	W	S	5	5	0	0.0	0.0	0	0	0	0	0	2	0	0	0	0	Sept 19	@ Jax	L	р	2	2	0	0.0	0.0	0	0	0	0	0	0	0 (	)	0 (	)
Oct 1	@ Hou	L	S	3	3	0	0.0	0.0	0	0	0	0	0	1	0	0	0	0	Sept 29	@ Atl	W	S	4	4	0	0.0	0.0	0	0	0	0	0	1	0 (	)	0 (	)
Oct 8	@ Mia	L	S	2	1	1	0.0	0.0	0	0	0	0	0	1	1	0	0	0	Oct 6	Buf	L	S	2	2	0	0.0	0.0	0	0	0	0	0	1	0 (	)	0 (	C
Oct 16	Ind	W	S	2	2	0	0.0	0.0	0	0	0	0	0	1	0	0	0	0	Oct 13	@ Den	L	S	3	3	0	0.0	0.0	0	0	0	0	0	0	0 (	)	0 (	)
Oct 22	@ Cle	W	S	5	4	1	0.0	0.0	0	0	0	0	0	0	0	0	0	0	Oct 20	LAC	W	S	2	1	1	0.0	0.0	0	0	0	0	0	0	0 (	)	0 (	J
Nov 5	Bal	W	S	5	5	0	0.0	0.0	0	1	0	0	0	4	0	0	0	0	Oct 27	TB	W	IA															
Nov 12	Cin	W	S	5	3	2	0.0	0.0	0	2	0	0	0	2	0	0	0	0	Nov 3	@ Car	L	S	3	3	0	0.0	0.0	0	1	0	0	0	2	0 (	)	0 (	C
Nov 16	@ Pit	L	S	9	8	1	0.0	0.0	0	0	0	0	0	2	1	0	0	0	Nov 10	KC	W	S	7	7	0	0.0	0.0	0	0	0	0	0	2	0 (	)	0 0	0
Nov 26	@ Ind	W	S	1	1	0	0.0	0.0	0	0	0	0	0	0	0	0	0	0	Nov 24	Jax	W	S	10	8	2	0.0	0.0	0	1	0	0	0	1	0 (	)	0 (	0
Dec 3	Hou	W	S	4	3	1	0.0	0.0	0	0	0	0	0	1	0	0	0	0	Dec 1	@ Ind	W	S	1	1	0	0.0	0.0	0	0	0	0	0	0	0 (	)	0 (	J
Dec 10	@ Ari	L	S	4	3	1	0.0	0.0	0	0	0	0	0	0	0	0	0	0	Dec 8	@ Oak	W	IA															
Dec 17	@ SF	L	S	6	6	0	0.0	0.0	1	0	0	0	0	3	0	0	0	0	Dec 15	Hou	L	IA															
Dec 24	LAR	L	S	1	0	1	0.0	0.0	0	0	0	0	0	1	0	0	0	0	Dec 22	NO	L	IA															
Dec 31	Jax	W	S	4	4	0	0.0	0.0	0	0	0	0	0	2	1	0	0	0	Dec 29	@ Hou	W	IA															
Totals		9-7	16/16	67	58	9	0.0	0.0	1	4	0	0	0	23	3	0	0	0	Totals		9-7	11/10	40	36	4	0.0	0.0	0	2	0	0	0	7	0 (	)	0 (	)
Playoffs	i																		Playoffs																		
Jan 6	@ KC	W	S	4	4	0	0.0	0.0	0	0	0	0	0	1	0	0	0	0	Jan 4	@ NE	W	S	2	2	0	0.0	0.0	0	0	0	0	0	2	0 (	)	0 (	C
Jan 13	@ NE	L	S	3	2	1	0.0	0.0	0	0	0	0	0	2	0	0	0	0	Jan 11	@ Bal	W	S	3	3	0	0.0	0.0	0	0	0	0	0	4	0 (	)	0 (	0
Totals		1-1	2/2	7	6	1	0.0	0.0	0	0	0	0	0	3	0	0	0	0	Jan 19	@ KC	L	S	4	4	0	0.0	0.0	0	0	0	0	0	0	0 (	)	0 (	0
																			Totals		2-1	3/3	9	9	0	0.0	0.0	0	0	0	0	0	6	0 (	)	0 (	0
	nnessee						•											_																			
Date	Орр			Tot S	5010 A			- Yds		TFL										nnessee																	
Sept 9	@ Mia	L	р	4	4	0	0.0	0.0	0	0	0	0	0	0	0	0	0	0	Date	Орр			Tot S	Solo A	lsst	Sk	- Yds	QBP	TFL	Int - '	Yds -	TD P	PD F	FF FF	? - Yd	s Sp1	[
Sept 16	Hou	W	S	8	8	0	0.0	0.0	0	0	1	0	0	2	0	0	0	0	Sept 14	@ Den	W																
Sept 23	@ Jax	W	р	0	0	0	0.0	0.0	0	0	0	0	0	1	0	0	0	0	Sept 20		W																
Sept 30	Phi	W	S	4	3	1	0.0	0.0	0	0	0	0	0	0	0	0	0	0	Sept 27	@ Min	W																
Oct 7	@ Buf	L	р	2	2	0	0.0	0.0	0	U	1	1	U	1	U	U	0	0	Oct 13	Buf		IR															
Oct 14	Bal	L	S	ð	6	2	0.0	0.0	0	U	U	0	U	U	U	0	0	0	Oct 18	Hou	W	IR															
Oct 21	@ LAC	L	S	1	1	0	0.0	0.0	0	0	0	0	0	0	0	0	0	0	Oct 25	Pit																	
Nov 5	@ Dal	W	S	4	4	0	0.0	0.0	0	0	0	U	U	0	0	0	0	0	Nov 1	@ Cin	L	IR															
Nov 11	NE	W	S	57	4	1	0.0	0.0	0	1	U	0	U	2	U	0	0	0	Nov 8	Chi	W	IR															
Nov 18	@ Ind	L	S	1	6	1	0.0	0.0	0	0	U	0	U	0	0	0	0	0	Nov 12	Ind		IA															
Nov 26	@ Hou	L	S	3	2	1	0.0	0.0	0	0	U	0	U	U	U	0	0	0	Nov 22	@ Bal	W	IA															
Dec 2	NYJ	W	S	1	1	0	0.0	0.0	0	0	U	0	U	0	0	0	0	0	Nov 29	@ Ind	W	IA															
Dec 6	Jax	W	S	5	5	0	0.0	0.0	0	1	U	0	U	1	U	0	0	0	Dec 6	Cle	L	IA															
Dec 16	@ NYG		S	4	3	1	0.0	0.0	1	1	0	0	0	1	0	0	0	0	Dec 13	@ Jax	W	IA									•	•					
Dec 22	Was	W	S	4	4	0	0.0	0.0	0	0	0	0	0	2	0	0	0	0	Dec 20	Det	W	р	2	1	1	0.0	0.0	0	0	0	0	0	0	0 (	-	0 (	-
Dec 30	Ind	L	S	3	3	0	0.0	0.0	0	0	0	0	0	1	0	0	0	0	Dec 27	@ GB	L	S	6	4	2	0.0	0.0	0	0	0	0	0		0 (		0 (	
Totals		9-/	16/13	69	62	7	0.0	0.0	1	3	2	7	0	11	0	0	0	0	Jan 3	@ Hou		S	4	4	0	0.0	0.0	0	0	0	0	0	0	0 (		-	0
																			Totals		11-5	3/2	12	9	3	0.0	0.0	0	0	0	0	0	0	0 (	)	0 (	0

## ADOREE' JACKSON'S RETURN GAME-BY-GAME

	nessee Tita			T RETI					KI	CKOFF	RETU	RNS			Nov 11	NE	W	S	3	1	42	14.0	15	0	0	0	-	0	0
Date	Орр	W-L	P/S	No	FC	Yds	Avg	Lg	TD	No	Yds	Avg	Lg	TD	Nov 18	@ Ind	L	S	0	1	0	-	0	0	0	0	-	0	(
Sept 10	Oak	L	S	1	0	5	5.0	5	0	1	35	35.0	35	0	Nov 26	@ Hou	L	S	2	1	19	9.5	16	0	0	0		0	(
Sept 17	@ Jax	W	S	2	2	55	27.5	46	0	0	0	-	0	0	Dec 2	NYJ	W	S	0	2	0		0	0	0	0		0	(
Sept 24	Sea	W	S	5	0	51	10.2	22	0	2	27	13.5	25	0	Dec 6	Jax	W	S	1	0	8	8.0	8	0	0	0		0	0
Oct 1	@ Hou	L	S	1	0	3	3.0	3	0	3	71	23.7	48	0	Dec 16	@ NYG	W	S	1	0	8	8.0	8	0	0	0		0	0
Oct 8	@ Mia	L	S	2	1	14	7.0	12	0	1	21	21.0	21	0	Dec 22	Was	W	S	1	1	16	16.0	16	0	0	0		0	0
Oct 16	Ind	W	S	0	0	0	-	0	0	2	46	23.0	40	0	Dec 30	Ind	L	S	2	0	10	5.0	10	0	0	0		0	0
Oct 22	@ Cle	W	S	3	0	20	6.7	12	0	0	0	-	0	0	Totals		9-7	16/13	16	9	148	9.3	26	0	0	0		0	0
Nov 5	Bal	W	S	2	1	22	11.0	13	0	1	4	4.0	4	0															
Nov 12	Cin	W	S	3	2	17	5.7	9	0	3	71	23.7	32	0	2019 Ten	nessee Tita	ans	PUN	T RETU	JRNS				KI	CKOFF	RETU	RNS		
Nov 16	@ Pit	L	S	1	0	10	10.0	10	0	5	103	20.6	36	0	Date	Орр	W-L	P/S	No	FC	Yds	Avg	Lg	TD	No	Yds	Avg	Lg	TD
Nov 26	@ Ind	W	S	2	1	7	3.5	7	0	1	15	15.0	15	0	Sept 8	@ Cle	W	S	0	0	0		Ő	0	1	23	23.0	23	0
Dec 3	Hou	W	S	2	0	41	20.5	25	0	0	0	-	0	0	Sept 15	Ind	L	S	2	0	26	13.0	17	0	0	0		0	0
Dec 10	@ Ari	L	S	3	0	14	4.7	14	0	2	55	27.5	29	0	Sept 19	@ Jax	L	р	1	1	0	0.0	0	0	0	0		0	0
Dec 17	@ SF	L	S	1	0	0	0.0	0	0	1	21	21.0	21	0	Sept 29	@ Atl	W	S	0	0	0		0	0	0	0		0	0
Dec 24	LAR	L	S	2	0	12	6.0	11	0	3	109	36.3	57	0	Oct 6	Buf	L	S	0	0	0		0	0	0	0		0	0
Dec 31	Jax	W	S	4	2	19	4.8	16	0	0	0		0	0	Oct 13	@ Den	L	S	0	0	0		0	0	0	0		0	0
Totals		9-7	16/16	34	9	290	8.5	46	0	25	578	23.1	57	0	Oct 20	LAC	W	S	0	0	0		0	0	0	0		0	0
Playoffs															Oct 27	TB	W	IA											
Jan 6	@ KC	W	S	3	1	18	6.0	13	0	2	43	21.5	24	0	Nov 3	@ Car	L	S	0	0	0		0	0	0	0		0	0
Jan 13	@ NE	L	S	1	1	0	0.0	0	0	4	83	20.8	25	0	Nov 10	KC	W	S	0	0	0	-	0	0	0	0		0	0
Totals		1-1	2/2	4	2	18	4.5	13	0	6	126	21.0	25	0	Nov 24	Jax	W	S	0	0	0		0	0	1	0		0	0
															Dec 1	@ Ind	W	S	0	0	0	-	0	0	0	0		0	0
2018 Tenr	nessee Tita	ins	PUN	T RETI	URNS				KI	CKOFF	RETU	RNS			Dec 8	@ Oak	W	IA											
Date	Орр	W-L	P/S	No	FC	Yds	Avg	Lg	TD	No	Yds	Avg	Lg	TD	Dec 15	Hou	L	IA											
Sept 9	@ Mia	L	р	1	0	26	26.0	26	0	0	0	-	0	0	Dec 22	NO	L	IA											
Sept 16	Hou	W	S	1	1	2	2.0	2	0	0	0	-	0	0	Dec 29	@ Hou	W	IA											
Sept 23	@ Jax	W	р	1	0	6	6.0	6	0	0	0	-	0	0	Totals	Ŭ	9-7	11/10	3	1	26	8.7	17	0	2	23	11.5	23	0
Sept 30	Phi	W	S	0	0	0	-	0	0	0	0	-	0	0	Playoffs														
Oct 7	@ Buf	L	р	0	0	0	-	0	0	0	0	-	0	0	Jan 4	@ NE	W	S	0	0	0		0	0	0	0		0	0
Oct 14	Bal	L	S	0	0	0	-	0	0	0	0	-	0	0	Jan 11	@ Bal	W	S	0	0	0	-	0	0	0	0	-	0	0
Oct 21	@ LAC	L	S	1	1	0	0.0	0	0	0	0	-	0	0	Jan 19	@ KC	L	S	0	0	0		0	0	0	0		0	0
Nov 5	@ Dal	W	S	2	1	11	5.5	11	0	0	0	-	0	0	Totals	0	2-1	3/3	0	0	0	-	0	0	0	0		0	0

5		
NS	FUMBLES	
TD PD	FF FR Yds	SpT
0 23	3 0 0	0
0 11	0 0 0	0
0 7	0 0 0	0
0 0	0 0 0	0
0 41	3 0 0	0
RNS		
-	ТП	
<u> </u>		
- 0		
1.5 23	0	
2.3 80		
NS	FUMBLES	
TD PD	FF FR Yds	<u>SpT</u>
0 3	0 0 0	0
0 6	0 0 0	0
09	0 0 0	0
DNC		
	тр	
	-	
1.0 25	U	
e		
	/19/20)	
	,	
	ID         PD           0         23           0         11           0         7           0         0           0         41           RNS         Lg           3.1         57           -         0           1.5         23           2.3         80           NS         TD           0         3           0         6           0         9           RNS         Lg           1.0         25           1.0         25           ansas City 1	NS         FUMBLES           TD         PD         FF         FR         Yds         Yds <thyds< th=""> <thyds< th=""> <thyds< th=""></thyds<></thyds<></thyds<>

Interceptions - 1 (Twice, last at Buffalo 10/7/18) Passes Defensed - 4 vs. Baltimore (11/5/17) Tackle for Loss - 2 vs. Cincinnati (11/12/17) Forced Fumble - 1 (Three times, last vs. Jacksonville 12/31/17) Punt Returns - 5 vs. Seattle (9/24/17) Punt Return Yards - 55 at Jacksonville (9/17/17) Punt Return Long - 46 at Jacksonville (9/17/17) Kickoff Returns - 5 at Pittsburgh (11/16/17)

Kickoff Return Yards - 109 vs. L.A. Rams (12/24/17)

Kickoff Return Long - 57 vs. L.A. Rams (12/24/17)

Kickoff Return Yards - 83 at New England (1/13/18)

Punt Returns - 3 at Kansas City (1/6/18)

Punt Return Yards - 18 at Kansas City (1/6/18)

Kickoff Returns - 4 at New England (1/13/18)

#### **Additional Statistics**

Rushing - 1 for 20 yards vs. Baltimore (11/5/17), 3 for 30 yards vs. Cincinnati (11/12/17), 1 for 5 yards at Pittsburgh (11/16/17)



# JACKSON

DEFENSIVE BACK = 5'10" = 193 LBS = COLLEGE: MARSHALL ACQUIRED: 7TH ROUND - 2020 = NFL EXPERIENCE: ROOKIE HOMETOWN: TALLAHASSEE, FLA. GAMES PLAYED/GAMES STARTED: 11/3 (PLAYOFFS: 0/0)



**PRO:** The Titans selected Chris Jackson with the 243rd overall pick in the seventh round of the 2020 NFL Draft. The 5-foot-10 inch, 193-pounder was coveted for his versatility with experience at both corner and safety, as well as for his speed and ball disruption skills. The Tallahassee, Fla., native was a four-year starter at Marshall where his 45 passes defensed rank first in program history. He started 48 games from 2016-19 and tallied 189 tackles, 6.5 tackles for loss, two sacks, seven interceptions with one returned for a touchdown, 45 passes defensed, and two fumble recoveries with one returned for a score for the Thundering Herd.

#### CAREER HIGHLIGHTS:

• Jackson's 45 passes defensed rank first in Marshall history and his 48 career starts rank 14th in program history.

• Jackson earned all-conference recognition each year of his collegiate career: named to the Conference USA first team all-conference team after recording a team-high 11 passes defensed as a senior in 2019, earned second team all-conference honors at defensive back as a junior in 2018, garnered all-conference team honorable mention recognition as a sophomore in 2017, and he was named to the Conference USA All-Freshman team in 2016.

#### **TITANS TIDBITS:**

• A two-time state track champion in high school, Jackson runs a 4.47 second 40-yard dash. 'I still work out like a track athlete when I can,' Jackson said. 'I watch it a lot and keep up with it.'

• Jackson lived with and was primarily raised by his paternal grandmother, Delores Madison, after his mother was killed by a home invader when Jackson was 10 years old.

• He has a love of cars that he attributes to his father and uncle, the latter of which does competitive drag racing. Jackson lists his top three cars as a 1969 Camaro, a 1984 Buick Grand National and a Ferrari F40.

#### **CAREER TRANSACTIONS:**

• The Tallahassee, Fla., native was selected by the Titans in the seventh round (243rd overall) of the 2020 NFL Draft.

#### **SEASON RECAPS:**

2020 (11/3): Made his NFL debut and his first career NFL start at Denver (9/14/20). Has led the team in special teams tackles once in 2020 (at CIN).
At Denver (9/14), started at cornerback in his first career NFL contest and collected a tackle. Became the franchise's first rookie drafted in the seventh round or later to start a Week 1 game since Sept. 10, 1989, when Oilers ninth-round rookie tight end Bob Mrosko started at Minnesota.

• Against Jacksonville (9/20), played as a reserve at cornerback and posted six tackles.

• At Minnesota (9/27), was inactive.

• Against Buffalo (10/13), started at cornerback and tallied four tackles and a pass defensed. Combined with Larrell Murchison to stuff Devin Singletary for a three-yard loss on a rush up the middle in the first quarter. Ended a Bills' drive by deflecting a third-and-nine pass intended for Stefon Diggs in the second stanza.

• Against Houston (10/18), was inactive.

• Against Pittsburgh (10/25), played as a reserve at cornerback and registered three tackles.

• At Cincinnati (11/1), started at cornerback and posted four tackles, including a stop for loss. Led the team with two special teams tackles on coverage units. Stuffed Giovani Bernard for a three-yard loss on a rush off left tackle in the second stanza.

• Against Chicago (11/8), played as a reserve at cornerback.

- Against Indianapolis (11/12), saw action as a reserve on special teams and at cornerback.
- At Baltimore (11/22), posted a special teams tackle on coverage units.
- At Indianapolis (11/29), missed the game while on reserve/COVID-19.
- Against Cleveland (12/6), missed the game while on reserve/COVID-19.
- At Jacksonville (12/13), returned to the lineup as a reserve at cornerback.
  Against Detroit (12/20), played as a reserve at cornerback and produced
- three tackles.
- At Green Bay (12/27), saw action as a reserve on special teams.
- At Houston (1/3), was inactive.

#### COLLEGE:

• During a four-year career at Marshall, started 48 games and posted 189 tackles, 6.5 tackles for loss, 2.0 sacks, seven interceptions with one returned for a touchdown, 45 passes defensed and two fumble recoveries with one returned for a score on kickoff coverage for the Thundering Herd. Jackson's 45 passes defensed rank first in Marshall history and his 48 career starts rank 14th in program history. He earned all-conference recognition in all four of his collegiate seasons.

**AS A SENIOR (2019),** started 11 games and recorded 25 tackles, one interception and a team-high 11 passes defensed. Earned first team all-conference recognition.

- Against Cincinnati (9/28), had a season-high five tackles.
- At Charlotte (11/23), notched two tackles and one interception.

• Against Florida International (11/30), tallied three tackles and three passes defensed.

**AS A JUNIOR (2018)**, started all 13 games and posted 61 tackles, one interception, 15 passes defensed and one fumble recovery. Earned second team all-conference honors at defensive back.

• At Old Dominion (10/13), tied a career-high with 10 tackles and posted a career-high four passes defensed.

• Against Florida Atlantic (10/20), amassed six tackles, one interception and three passes defensed.

**AS A SOPHOMORE (2017)**, started 12 games and tallied 62 tackles, 2.5 tackles for loss, one half sack, a team-high three interceptions for 108 yards and one touchdown, a team-high 10 passes defensed and recovered one fumble on kickoff coverage that he returned for a score. Named all-conference honorable mention.

• Against Miami (Ohio) (9/2), posted eight tackles, an interception which he returned 72 yards for a touchdown and one pass defensed.

• Against Kent State (9/16), amassed six tackles, 0.5 tackle for loss, and a 32-yard interception.

• At Charlotte (10/7), notched five tackles, 0.5 tackle for loss, one interception and two passes defensed.

• Against Old Dominion (10/14), recorded six tackles and one fumble recovery on special teams that he returned for a 15-yard touchdown.

AS A FRESHMAN (2016), started all 12 games as a true freshman and tallied 41 tackles, four tackles for loss, 1.5 sacks, two interceptions and nine passes defensed. Named to the Conference USA All-Freshman team. • Against Florida Atlantic (10/15), recorded five tackles, 1.5 tackles for loss, one half sack, one interception and one pass defensed.

• Against Charlotte (10/22), posted a season-high eight tackles, two tackles for loss, one sack and one 31-yard interception.

• At Missouri (10/1), saw action in his first career game and posted one

tackle.

• Graduated from Marshall in December 2019 with a degree in criminal justice.

#### PERSONAL:

• Attended FAMU Developmental Research (Tallahassee, Fla.) School where he was rated as a two-star prospect by Rivals.

• Named a Florida 2A All-State wide receiver as a senior in 2015. Also played safety.

- Jackson was a two-time Florida state high school track champion in the
- 110-meter hurdles and was a runner up in the 300-meter hurdles.
- Also played basketball.

 List of favorites: (TV show) "Spongebob Squarepants"; (movies) "Shrek," and "Coming to America"; (musician) Kanye West.

- Follow Jackson on Twitter @C3Jack and on Instagram @\_3cjack.
- Son of D'Wayne Jackson and Tanesha Overstreet.
- Has two brothers and two sisters.

				Un	NIS	JAG	130	N 3	UUL	LEG	ESI		5110						
SEASO	ОN			ТАС	KLES						INT	ERCE	PTIO	NS		FUN	BLE	S	
Year	Team	GP	GS	Tot	Solo	Asst	Sk	Yds	QBP	TFL	No	Yds	Lg	TD	PD	FF	FR	Yds	
2016	Marshall	12	12	41	22	19	1.5	7	0	4.0	2	36	31	0	9	0	0	-	
2017	Marshall	12	12	62	31	31	0.5	3	0	2.5	3	108	72t	1	10	0	1	15t	
2018	Marshall	13	13	61	40	21	0.0	-	0	0.0	1	21	21	0	15	0	1	2	
2019	Marshall	11	11	25	17	8	0.0	-	0	0.0	1	35	35	0	11	0	0	-	
Totals		48	48	189	110	79	2.0	10	0	6.5	7	200	72t	1	45	0	2	17	

CHDIS JACKSON'S COLLEGE STATISTICS

#### **Single-Game Highs**

Tackles - 10 (Two times, last at Old Dominion 10/13/18) Interceptions - 1 (Seven times, last at Charlotte 11/23/19) Tackles for Loss - 1.5 vs. Florida Atlantic (10/15/16) Sacks - 1.0 vs. Charlotte (10/22/16) Passes Defensed - 4 at Old Dominion (10/13/18)

2020 Ter	nessee 1	Titans																	Dec 6	Cle	L	R/C														
Date	Орр	W/L	P/S	Tot S	olo A	sst	Sk ·	- Yds	QBP	TFL	Int - \	Yds -	TD I	PD I	FF F	-R - Y	'ds S	SpT	Dec 13	@ Jax	W	р	0	0	0	0.0	0.0	0	0	0	0	0	0	0	0	0
Sept 14	@ Den	W	S	1	0	1	0.0	0.0	0	0	0	0	0	0	0	0	0	0	Dec 20	Det	W	p	3	2	1	0.0	0.0	0	0	0	0	0	0	0	0	0
Sept 20	Jax	W	р	6	3	3	0.0	0.0	0	0	0	0	0	0	0	0	0	0	Dec 27	@ GB	L	p	0	0	0	0.0	0.0	0	0	0	0	0	0	0	0	0
Sept 27	@ Min	W	IĂ																Jan 3	@ Hou	W	IÅ														
Oct 13	Buf	W	S	4	3	1	0.0	0.0	0	0	0	0	0	1	0	0	0	0	Totals	0	11-5	11/3	21	12	9	0.0	0.0	0	1	0	0	0	1	0	0	0
Oct 18	Hou	W	IA																																	
Oct 25	Pit	L	р	3	2	1	0.0	0.0	0	0	0	0	0	0	0	0	0	0																		
Nov 1	@ Cin	L	S	4	2	2	0.0	0.0	0	1	0	0	0	0	0	0	0	2																		
Nov 8	Chi	W	р	0	0	0	0.0	0.0	0	0	0	0	0	0	0	0	0	0																		
Nov 12	Ind	L	p	0	0	0	0.0	0.0	0	0	0	0	0	0	0	0	0	0																		
Nov 22	@ Bal	W	p	0	0	0	0.0	0.0	0	0	0	0	0	0	0	0	0	1																		
Nov 29	@ Ind	W	R/C																																	

## **CHRIS JACKSON'S NFL STATISTICS**

REGUI	AR SEASON			ТАС	KLES						INT	ERCE	ΡΤΙΟΙ	NS		FUN	BLE	S	
Year	Team	GP	GS	Tot	Solo	Asst	Sk	Yds	QBP	TFL	No	Yds	Lg	TD	PD	FF	FR	Yds	SpT
2020	Tennessee	11	3	21	12	9	0.0	0.0	0	1	0	0	Ō	0	1	0	0	0	3
NFL To	otals	11	3	21	12	9	0.0	0.0	0	1	0	0	0	0	1	0	0	0	3
Tackles Tackle Passes	Game Highs - 6 vs. Jacks For Loss - 1 a Defensed - 1 I Teams Tackl	t Cin vs. E	cinna Buffalo	ti (11/ o (10/1	1/20)  3/20)	/1/20)													

Born Christopher D'Wayne Jackson on April 13, 1998 in Minneapolis, Minn.



JONES

CENTER = 6'3" = 308 LBS = COLLEGE: GEORGIA ACQUIRED: UNRESTRICTED FREE AGENT (HOU) - 2016 NFL EXPERIENCE (NFL/TITANS): 9/5 = HOMETOWN: BRENT, ALA. GAMES PLAYED/GAMES STARTED: 143/122 (PLAYOFFS: 8/8)

#### Community Man of the Year: 2019

**PRO:** The Titans signed Ben Jones early in the 2016 free agency period to bring veteran leadership and experience to the center position and he has provided just that during his tenure with the club. The 6-foot-3-inch, 308-pounder was originally selected by the Houston Texans in the fourth round (99th overall) of the 2012 NFL Draft. The University of Georgia product is a versatile player, having started contests at center and both guard spots in his first four seasons with the Texans.

#### **CAREER HIGHLIGHTS:**

 Jones has started games at center, left guard and right guard during his NFL career and has opened holes for an 1,000-yard rusher in five different seasons.

• In 2019, Jones started 15 games at center and helped Derrick Henry lead the NFL with 1,540 rushing yards.

 In Week 9 of the 2019 season, Jones missed the first game of his eightyear NFL career when he was inactive due to injury. It ended his streak of 120 consecutive games played and 88 consecutive starts. At the time, Jones' consecutive games streak tied Kansas City's Mitchell Schwartz for the longest active streak in the NFL among offensive linemen, and his starting streak ranked first in the NFL among all centers.

• In Week 11 of the 2019 season, Jones returned to the lineup and started his 100th career game.

• Jones made a career-high three postseason starts in 2019.

• In 2018, Jones started all 16 games at center, registering five consecutive seasons with a start in every contest (2014-15 with Houston).

Jones appeared in his 100th career game in Week 4 of the 2018 season.
As of the completion of the 2018 season, among NFL offensive linemen listed as centers, Jones ranked first in the NFL with 80 consecutive games started. He had played in 112 consecutive games, which at this point tied for the longest active consecutive games streak among NFL offensive linemen.

• In 2016, Jones centered all 16 games in his first campaign with the Titans and was a part of an offensive front that blocked for the NFL's third-ranked rushing attack which averaged 136.7 rush yards per game.

• In 2015, Jones transitioned to his natural position of center and started all 16 games and the playoff contest for the Texans.

• In 2014, Jones started all 16 contests at left guard.

 As a rookie in 2012, Jones started the final 10 games of the season at right guard and was named the Texans Rookie of the Year.

#### TITANS TIDBITS:

• Jones switched from jersey #61 to #60 prior to his senior season at Georgia, to honor his father, Steve, a former collegiate star, who was killed in a helicopter crash when he was 10 years old.

 Jones' pregame ritual consists of walking barefoot on the field "to get a feel for the turf." The routine began before one game with his brother in high school and after enjoying success that night, it has continued ever since.

• When he was 10 years old, Jones suffered a blow to the head with a baseball bat. The impact caused a blood clot to develop on his brain and fractured his skull. The injury kept him out of all athletic activity for a year, proving to be a challenging time for an active and athletic boy. Although it was a tough period in his life, Ben says this time turned him into the man he is today. As soon as he was cleared for activities, Jones threw himself into being the best athlete he could be.

• In 2017, Jones established The Jones Mission Fund at The Community Foundation to provide at-risk youth with opportunities they might otherwise

not have through grants, additional resources and educational opportunities. • For the past three offseasons, Jones and his wife has hosted the annual Ben Jones Celebrity Clay Shoot. The three events combined have raised more than \$400,000 benefitting The Jones Mission Fund.

• Jones hosts a free Friday Night Lights youth football camp in his native Alabama every June.

• Jones sponsors a trip to a Titans game each fall for the seniors of his high school's football team in Alabama. The experience includes round trip transportation from his hometown, tickets, a private tailgate, swag bags, and a meet-and-greet with a tour of the Titans practice facility after the game with Jones.

• Jones' brother, Clay, played baseball for the University of Alabama and then was drafted by the Detroit Tigers.

#### **CAREER TRANSACTIONS:**

• A native of Brent, Ala., Jones was originally selected by the Houston Texans in the fourth round (99th overall) of the 2012 NFL Draft.

• Signed by the Titans as an unrestricted free agent on March 10, 2016.

#### **SEASON RECAPS:**

#### 2020 (16/16 - Tennessee):

• At Denver (9/14), started at center and was a part of an offensive front that allowed the Titans to amass 377 total yards. Member of a line that allowed just one sack on 43 pass attempts.

• Against Jacksonville (9/20), started at center and helped the offense post 354 total yards.

• At Minnesota (9/27), started at center and was a member of an offensive front that allowed the Titans to collect 134 yards on the ground.

• Against Buffalo (10/13), started at center and was a part of an offensive line that blocked for Titans' rushers to gain 139 yards on the ground while not allowing a sack on 28 pass attempts.

Against Houston (10/18), started at center and helped the offense become the first unit in NFL history to have a passer reach 350 yards (364 by Ryan Tannehill) and a rusher reach 200 yards (212 by Derrick Henry) in a game.
Against Pittsburgh (10/25), started at center.

• At Cincinnati (11/1), started at center and blocked for Titans' rushers to gain 218 yards on 29 carries.

• Against Chicago (11/8), started at center.

• Against Indianapolis (11/12), started at center and helped open holes for Titans' ball carriers to gain 157 rushing yards on 32 carries (4.9 avg.).

• At Baltimore (11/22), started at center and helped open holes for Titans' ball carriers to gain 173 yards on the ground.

• At Indianapolis (11/29), started at center and blocked for Titans' rushers to gain 229 yards on 45 carries. Member of an offensive front that allowed just one sack on 22 pass attempts.

• Against Cleveland (12/6), started at center.

• At Jacksonville (12/13), started at center and helped open holes for Titans' rushers to gain 249 yards on the ground, including a 215-yard performace by Derrick Henry.

• Against Detroit (12/20), started at center and helped block for Titans' ball carriers to gain 195 yards and score three touchdowns on the ground.

• At Green Bay (12/27), started at center.

• At Houston (1/3), started at center and blocked for Derrick Henry to gain a franchise-record 250 rushing yards in the Titans' division-clinching victory and in the process become the eighth player in NFL history to eclipse 2,000 rushing yards in a season.

2019 (15/15, 3/3 - Tennessee): Started 15 games at center and helped Derrick Henry lead the NFL with 1,540 rushing yards. Was inactive for

one game ending his streak of 120 consecutive games played and 88 consecutive starts. Started all three postseason contests at center.

• At Cleveland (9/8), started at center and opened holes for Titans' ball carriers to gain 123 yards on the ground.

• At Atlanta (9/29), started at center and was a part of an offensive front that did not allow a sack on 27 pass attempts, while opening holes for Titans' ball carriers to gain 138 yards on the ground.

• Against L.A. Chargers (10/20), started at center and helped the offense amass 403 total yards.

• At Carolina (11/3), was inactive, ending his streak of 120 consecutive games played and 88 consecutive starts.

• Against Kansas City (11/10), started his 100th career game at center and helped open holes for Titans' rushers to gain 225 yards on the ground.

• Against Jacksonville (11/24), started at center and blocked for Titans' ball carriers to gain 219 rushing yards.

• At Indianapolis (12/1), started at center and helped open holes for Derrick Henry to collect 149 rushing yards on 26 carries.

• At Oakland (12/8), started at center and was a part of an offensive front that blocked for Titans' ball carriers to gain 161 yards on the ground, while also not allowing a sack on 27 pass attempts.

• Against Houston (12/15), started at center and was a member of an offensive line that opened holes for Titans' rushers to gain 163 yards on the ground.

• At Houston (12/29), started at center and was a part of an offensive front that blocked for Derrick Henry to amass 211 yards on the ground and become the NFL's leading rusher in 2019.

At New England (1/4), started at center and was a member of an offensive front that opened holes for Derrick Henry to collect 182 yards on the ground.
At Baltimore (1/11), started at center and was a part of an offensive line that blocked for Derrick Henry to collect a franchise postseason record 195 rushing yards.

**2018 (16/16 - Tennessee):** Started all 16 games at center for the third consecutive season with the Titans. Played in his 100th consecutive career NFL contest against Philadelphia (9/30/18).

• At Miami (9/9), started at center and was a member of an offensive front that did not allow a sack on 38 pass attempts.

At Jacksonville (9/23), started at center and was a part of an offensive front that opened holes for Titans' rushers to gain 150 yards on the ground.
Against Philadelphia (9/30), started at center in his 100th consecutive contest and was a part of an offensive line that helped amass 397 total

yards. • At Los Angeles Chargers in London (10/21), started at center and helped block for Titans' ball carriers to gain 164 yards on the ground.

• At Dallas (11/5), started at center and helped the Titans' offense accumulate 340 total yards.

• Against New England (11/11), started at center and was a part of an offensive front that opened holes for Titans' rushers to gain 150 yards on the ground.

 $\bullet$  Against N.Y. Jets (12/2), started at center and switched to left guard at the start of the third quarter.

• Against Jacksonville (12/6), started at center and helped open holes for Titans' ball carriers to gain 264 yards on the ground, including a franchisebest 238 rushing yards by Derrick Henry. Part of an offensive front that allowed just one sack for zero yards on 24 pass attempts.

• At N.Y. Giants (12/16), started at center and helped block for Titans' rushers to amass 215 yards, including a 170-yard performance by Derrick Henry.

• Against Indianapolis (12/30), started at center and was a member of an offensive front that did not allow a sack on 29 pass attempts.

**2017 (16/16, 2/2 - Tennessee):** Started all 16 games and both postseason contests at center in his second campaign with the Titans. Among NFL offensive linemen presently listed as centers, ranks second in the NFL with 64 consecutive games started.

• Against Oakland (9/10), started at center and was a part of an offensive line that helped produce 350 total yards and allow just one sack on 41 pass attempts.

At Jacksonville (9/17), started at center, his 50th consecutive start, and opened holes for a rushing attack that amassed 179 yards on 36 carries (5.0 avg.). Member of a unit that allowed just one sack on 27 pass attempts.
Against Seattle (9/24), started at center and helped block for Titans' ball carriers to collect 195 rushing yards on 35 carries (5.6 avg.). Member of an offensive front that did not allow a sack on 32 pass attempts.

• Against Indianapolis (10/16), started at center and was a member of an

offensive front that helped produce 473 total yards and allow just one sack for one yard on 32 pass attempts.

• Against Cincinnati (11/12), started at center and helped open holes for Titans' rushers to gain 180 yards on the ground.

 $\bullet$  At Indianapolis (11/26), started at center and was a part of an offensive front that did not allow a sack on 25 pass attempts.

• Against Houston (12/3), started at center and helped open holes for Titans' ball carriers to gain 198 yards on 25 carries with two scores on the ground.

• At Kansas City (1/6), started at center and helped open holes for Titans' ball carriers to gain 202 rushing yards on 31 carries (6.5 avg.) in the Wild Card matchup.

**2016 (16/16 - Tennessee):** Started all 16 games at center in his first season with the Titans and was a part of an offensive front that blocked for the NFL's third-ranked rushing attack which averaged 136.7 rush yards per game.

• Against Minnesota (9/11), made his Titans debut as the starting center.

• At Detroit (9/18), started at center and blocked for an offense that amassed 363 total yards in a 16-15 comeback win.

• Against Oakland (9/25), started at center and was a part of an offensive line that helped produce 393 total yards and allow just one sack on 33 pass attempts.

• At Miami (10/9), started at center and was a member of an offensive front that opened holes for Titans' rushers to gain 235 yards on the ground and did not allow a sack on 29 pass attempts.

• Against Cleveland (10/16), started at center and blocked for an offense that compiled a season-high 407 total yards, including 137 rushing yards.

• Against Jacksonville (10/27), started at center and opened holes for Titans' ball carriers to accumulate 214 yards on the ground. Was a part of an offensive front that did not allow a sack in 23 pass attempts.

• At San Diego (11/6), started at center and was a part of an offensive line that did not allow a sack on 43 pass attempts.

• Against Green Bay (11/13), started at center and blocked for an offense that amassed 446 total yards and six touchdowns in a 47-25 victory against the Packers.

• At Chicago (11/27), started at center and was a member of an offensive front that did not allow a sack on 23 pass attempts. Blocked for Titans' ball carriers to gain 149 yards on the ground.

• Against Denver (12/11), started at center and was a part of an offensive line that opened holes for Titans' rushers to amass 180 rushing yards on 42 carries in a 13-10 victory over the Broncos.

• At Kansas City (12/18), started at center and helped pave the way for Titans' ball carriers to gain 148 yards on the ground. Member of an offensive front that allowed just one sack for zero yards on 33 pass attempts.

**2015** (16/16, 1/1 - Houston): Started all 16 games at center and in Wild Card Game against Kansas City (1/9). Extended his streak of consecutive regular season games played to 64, which is the second-longest active streak among NFL centers.

**2014 (16/16 - Houston):** Started all 16 games at left guard in his third season with the Texans.

**2013 (16/1 - Houston):** Played in all 16 games with one start for the Texans.

• At San Francisco (10/6), started at right guard and blocked for a ground game that produced 131 yards.

**2012 (16/10, 2/2 - Houston):** Appeared in all 16 games with 10 starts as a rookie. Was originally drafted as a center, but worked his way into a starting role at right guard. Was a part of seven 100-yard rushing performances by Arian Foster for the NFL's seventh-ranked offense.

• Against Miami (9/9), made his Texans and NFL debut on special teams in the season opener.

At Jacksonville (9/17), saw action at right guard and was part of an offensive line that cleared the way for Texans running backs to rush for 216 yards and three touchdowns while not allowing Matt Schaub to be sacked.
At Denver (9/23), helped provide protection for Matt Schaub, enabling him to tie a career-high with four touchdown passes.

• At N.Y. Jets (10/8), helped Arian Foster rush for a season-high 157 yards and a touchdown.

#### COLLEGE:

• Finished his collegiate career ranked third in Georgia history with 49 starts.

• Was a two-time All-SEC selection by the league's coaches and four-time SEC Offensive Lineman of the Week during his career. Was named to Georgia's Team of the Decade.

• As a senior (2011), earned All-SEC first-team honors and was rated the nation's second-best center in the draft by The NFL Draft Report. Named second-team All-SEC honoree by the Associated Press, Phil Steele and the league's coaches for his senior season.

• In his final collegiate season, served as a team captain and started all 14 games at center.

• As a junior (2010), appeared in 13 games making 12 starts. Earned All-SEC second-team honors from The NFL Draft Report.

• As a sophomore (2009), started all 13 games and was named All-SEC second-team by the league's coaches.

• As a freshman (2008), appeared in 13 games making 10 starts at center and was selected a Freshman All-American and Freshman All-SEC. Named Freshman All-American first-team by College Football News, adding second-team honors from The Sporting News and Phil Steele.

Member of the fall 2009 Georgia Athletic Director's Honor Roll.

Majored in Health & Physical Education at Georgia.

#### **PERSONAL:**

Attended Bibb County High School in Centreville, Ala., where he earned Super Prep All-Dixie Team, Prep Star All-Southeast Region and Alabama Sports Writers Association Class 5A first-team All-State honors as a senior.
Was a standout first baseman and pitcher on Bibb County's baseball team, where in 2007 he was selected to the Tuscaloosa News West Alabama Baseball All-Star squad. Had a .345 career batting average and collected a school-record 48 RBI in 2007.

• Follow Jones on Instagram at @jones60ben.

• Born Benjamin Jones on July 2, 1989 in Birmingham, Ala.

## **BEN JONES' NFL STATISTICS**

REGU	LAR SEASON		
Year	Team	GP	GS
2012	Houston	16	10
2013	Houston	16	1
2014	Houston	16	16
2015	Houston	16	16
2016	Tennessee	16	16
2017	Tennessee	16	16
2018	Tennessee	16	16
2019	Tennessee	15	15
2020	Tennessee	16	16
NFL T	otals	143	122
PLAY	OFFS		
Year	Team	GP	GS
2012	Houston	2	2
2015	Houston	1	1
2017	Tennessee	2	2
<u>2019</u>	Tennessee	3	3
NFL T	otals	8	8

#### Starts Breakdown:


2012 - RG 10 (Playoffs - RG 2); 2013 - RG 1; 2014 - LG 16; 2015 - C 16 (Playoffs - C 1); 2016 - C 16; 2017 - C 16 (Playoffs - C 2); 2018 - C 16; 2019 - C 15 (Playoffs - C 3); 2020 - C 16

#### **Additional Career Statistics**

Tackles - 2 (2014), 1 (2015), **1 (2020)** Fumble Recoveries - 1 (2013)

#### Additional Career Playoff Statistics

Misc. Tackles - 2 (2015), 1 (2019)



JONES

DEFENSIVE LINEMAN • 6'4" • 322 LBS • COLLEGE: PENN STATE ACQUIRED: 4TH ROUND - 2014 • NFL EXPERIENCE (NFL/TITANS): 7/7 HOMETOWN: JOHNSON CITY, N.Y. GAMES PLAYED/GAMES STARTED: 99/93 (PLAYOFFS: 3/3)

**PRO:** Seeking a big, physical and versatile defensive lineman, the Titans selected Penn State's DaQuan Jones in the fourth round of the 2014 NFL Draft. Since then, he has become one of the mainstays of the Titans defensive lineup, appearing in all 16 games in four of his first six seasons, including every game in 2018 and 2019. Jones offers an impressive combination of size, athleticism, intelligence and power. The 6-foot-4-inch, 322-pounder earned a full-time role as a 3-4 defensive end by his second season but has the ability to play multiple spots on the line. He was signed to a new multi-year contract extension in 2018.

#### CAREER HIGHLIGHTS:

• In 2019, Jones started all 16 games for the fourth time in his career and for the second consecutive season. He achieved career highs with 21 guarterback pressures and three passes defensed.

• In 2018, Jones started all 16 games for the third time in his career. His 39 tackles made up the second-highest total of his career and included a career-high four tackles for loss.

• In 2016, Jones joined Brian Orakpo as the only two Titans to start every game from 2015–2016.

• Against Houston in the 2016 season finale (1/1/17), recovered a Tom Savage fumble in the end zone for his first career touchdown.

• In 2015, Jones was one of four members of the team to start all 16 games, holding down a spot at defensive end for the duration of the campaign. He totaled 67 tackles, 15 quarterback pressures, two tackles for loss and a fumble recovery.

• As a rookie in 2014, Jones played in seven games with one start. He posted his first career sack against Indianapolis on Dec. 28.

• As a senior at Penn State, Jones earned first-team All-Big Ten Conference honors and was named Penn State's Outstanding Senior Player and the recipient of the team's Reid-Robinson Award. He was one of the team's leaders who opted to stay with the program during a time of turmoil.

#### TITANS TIDBITS:

• Jones has a reputation as an upbeat, positive influence. "I've always had that positive mindset, even when things weren't as good," he says. "The guys laugh at me sometimes because I'm always smiling ... It's not that I'm happy all the time, but I just feel like in today's world, if you let anything get you down, it will. The smallest thing will turn into the biggest problem if you let it, so I just try my best to keep a positive mindset."

• Jones majored in criminal justice at Penn State and spent a portion of his 2013 summer as an intern observing the Spring Township Police Department near State College.

• Jones entered the Penn State program after being rated the second-best offensive lineman in the nation during his playing days at Johnson City High School. He switched to the other side of the ball and made an immediate impact as a true freshman.

• Jones lists his father, Steve, as the most inspirational person in his life. Steve raised DaQuan as a single father and one of his father's greatest traits is that he works extremely hard in everything he does. Steve works as an executive chef at Cornell University.

• Jones is in the process of launching his own non-profit organization called "Create Your Legacy." In June 2019, he hosted the DaQuan Jones Create Your Legacy Football Camp for more than 100 kids ages 11-18 at Johnson City (N.Y.) High School.

• Jones has four dogs, one of which he named Titan.

#### CAREER TRANSACTIONS:

• The Johnson City, N.Y., native was selected by the Titans in the fourth

round (112th overall) of the 2014 NFL Draft.

#### **SEASON RECAPS:**

**2020 (16/16):** Tied for third on the team with two sacks. Has led the team in sacks once in 2020 (vs. IND). Has tied for the team lead in quarterback pressures twice in 2020 (at CIN, vs. IND).

• At Denver (9/14), started on the defensive front and collected two tackles.

Against Jacksonville (9/20), started at nose tackle and posted four tackles.
At Minnesota (9/27), started at nose tackle and registered two tackles and two quarterback pressures.

 $\bullet$  Against Buffalo (10/13), started on the defensive front and tallied two tackles.

• Against Houston (10/18), started at nose tackle and produced four tackles, including a sack, another tackle for loss and a quarterback pressure. Combined with Harold Landry III to drop Deshaun Watson for a three-yard sack early in the first quarter. Teamed with Jeffery Simmons to stuff David Johnson for a one-yard loss on a rush off left tackle in the first quarter.

• Against Pittsburgh (10/25), started on the defensive front and registered three tackles.

• At Cincinnati (11/1), started at nose tackle and posted two tackles and a quarterback pressure.

• Against Chicago (11/8), started at nose tackle and tied a career-high with seven tackles, including a half sack, two stops for loss and two quarterback pressures. Stuffed David Montgomery for a one-yard loss on a rush off right tackle in the first quarter. Halted a Bears' drive by stonewalling Montgomery for no gain on a third-and-two rush in the second quarter. Stopped Montgomery for a two-yard loss on a rush up the middle in the second quarter. Teamed with Rashaan Evans to drop Nick Foles for a sack early in the fourth quarter.

• Against Indianapolis (11/12), started on the defensive front and collected five tackles, including a sack and a quarterback pressure. Dropped Philip Rivers for an 11-yard sack late in the second quarter. Stuffed Jonathan Taylor for no gain on a rush up the middle in the third stanza.

• At Baltimore (11/22), started at nose tackle and totaled a tackle.

• At Indianapolis (11/29), started at nose tackle and recorded four tackles and a quarterback pressure.

Against Cleveland (12/6), started at nose tackle and tallied three tackles.
At Jacksonville (12/13), started at nose tackle and notched a tackle, a tackle for loss, a quarterback pressure and a blocked a field goal. Blocked Aldrick Rosas' 53-yard field goal attempt early in the first stanza.

• Against Detroit (12/20), started at nose tackle and produced three tackles, a forced fumble and a quarterback pressure. Completed a goalline stand by forcing a D'Andre Swift fumble at the Titans' one-yard line that was recovered by Will Compton in the second stanza.

• At Green Bay (12/27), started at nose tackle and registered two tackles. Stonewalled AJ Dillon for no gain on a rush off right tacklein the fourth quarter.

• At Houston (1/3), started on the defensive front and notched four tackles in the Titans' division-clinching victory. Combined with David Long Jr. to stuff David Johnson for no gain on a short pass in the third stanza.

**2019** (16/16, 3/3): Started all 16 games at nose tackle and ranked third on the team with 21 quarterback pressures. Also posted 50 tackles, a sack, a stop for loss and three passes defensed. Started all three postseason contests and notched nine tackles, a half sack and three quarterback pressures. Tied for the team lead in sacks once (vs. BUF). Tied for the team lead in quarterback pressures twice (at ATL, vs. LAC). Tied for the team lead in passes defensed once (vs. JAX).

• At Cleveland (9/8), collected three tackles, a stop for loss and a

quarterback pressure. Teamed with Sharif Finch to stuff Nick Chubb for a three-yard loss on a rush off left guard in the opening quarter.

• At Atlanta (9/29), registered a tackle and a career-best four quarterback pressures.

• Against Buffalo (10/6), notched three tackles, including a sack and two quarterback pressures. Halted a Bills' drive by chasing Josh Allen out of bounds for a sack on third-and-seven in the opening quarter. Stuffed Frank Gore for no gain on a rush off right tackle in the second stanza.

• Against L.A. Chargers (10/20), posted three tackles, while tying for the team lead with four quarterback pressures. Stonewalled Melvin Gordon for no gain on a rush off left guard in the second quarter.

• At Carolina (11/3), started at defensive end and produced six tackles, a quarterback pressure and a pass defensed. Batted down a Kyle Allen pass at the line of scrimmage early in the second quarter.

• Against Jacksonville (11/24), notched two tackles, including a quarterback pressure and a pass defensed. Batted down a pass intended for Ben Koyack at the line of scrimmage in the second quarter.

• Against Houston (12/15), totaled five tackles and a quarterback pressure. Stuffed Carlos Hyde for no gain on a rush off right tackle in the third quarter. Stonewalled Hyde for no gain on a rush up the middle late in the fourth quarter.

• At New England (1/4), made his postseason debut as a starter at defensive end and posted three tackles. Stopped Rex Burkhead at the one-yard line on second-and-goal during the Titans' goalline stand in the second quarter.

At Baltimore (1/11), recorded two tackles and two quarterback pressures.
At Kansas City (1/19), registered four tackles, including a half sack and a quarterback pressure. Teamed with Jurrell Casey to sack Patrick Mahomes in the fourth quarter.

**2018** (16/16): Started all 16 games at defensive end and collected 39 tackles, 14 quarterback pressures, a career-best four tackles for loss and a pass defensed. Tied for the team lead in quarterback pressures once (vs. IND).

• Against Philadelphia (9/30), notched two tackles and three quarterback pressures. Teamed with Derrick Morgan to stop Jay Ajayi for no gain on a rush off right tackle in the fourth quarter.

• At Buffalo (10/7), tied a career-high with seven tackles, including two stops for loss and two quarterback pressures. Stonewalled LeSean McCoy for a two-yard loss on a rush off left end in the first quarter. Burst through the line and leveled LeSean McCoy for a five-yard loss on a rush off right guard in the second stanza. Combined with Jurrell Casey to stop Chris lvory for a two-yard loss on a rush up the middle in the third quarter.

• Against Baltimore (10/14), started at defensive end and amassed three tackles, a quarterback pressure and a pass defensed. Stonewalled Alex Collins for a two-yard loss on a rush up the middle in the second stanza. Knocked down a third-and-nine pass intended for Mark Andrews early in the fourth quarter.

• At Los Angeles Chargers in London (10/21), started at defensive end and tallied three tackles, including a stop for loss and a quarterback pressure. Shot through the line and dropped Austin Ekeler for a three-yard loss on a rush off left tackle early in the final stanza.

• At N.Y. Giants (12/16), started at defensive end and posted two tackles and a quarterback pressure in the Titans' first shutout win since 2000.

**2017** (12/12, 0/0): Started 12 games at defensive end and posted 36 tackles, a career-high 3.5 sacks, nine quarterback pressures and a stop for loss. Placed on injured reserve on Dec. 4, 2017. Registered a career-high two sacks at Indianapolis (11/26/17). Led the team in sacks twice (at IND, vs. HOU).

• Against Oakland (9/10), posted four tackles. Stuffed DeAndré Washington for no gain on a rush off left guard in the second quarter.

At Miami (10/8), totaled six tackles. Stuffed Kenyan Drake for no gain on a rush off left end in the second quarter. Teamed with Erik Walden to stuff Jay Ajayi for a one-yard loss on a rush off left guard in the fourth quarter.
At Indianapolis (11/26), started at defensive end in his 50th career game and registered five tackles, including a career-best two sacks, a stop for loss and three quarterback pressures. Dropped Jacoby Brissett for an

eight-yard sack on third-and-10 during the Colts' opening drive of the game. Stuffed Frank Gore for a three-yard loss on a rush up the middle in the first quarter. Sacked Brissett for a one-yard loss in the second stanza.

• Against Houston (12/3), produced three tackles, including a team-best 1.5 sacks and a quarterback pressure. Left the game early in the third quarter with an injury. Combined with Avery Williamson to stuff Lamar Miller for no gain on a rush off left guard in the first quarter. Dropped Tom Savage for

a seven-yard sack late in the second quarter. Halted a Texans' drive by teamming with Brian Orakpo to sack Tom Savage for a eight-yard loss on third-and-10 late in the second quarter.

**2016** (16/16): Started all 16 games at defensive end for the second consecutive season and collected 29 tackles, 1.5 sacks, eight quarterback pressures, a stop for loss and a fumble recovery for a touchdown. Tied for the team lead in sacks once (at KC). Notched his first career NFL touchdown with a fumble recovery in the end zone against Houston (1/1/17).

• At Miami (10/9), registered a tackle for loss. Stonewalled Kenyan Drake for a two-yard loss on a rush off right tackle late in the second quarter.

• Against Indianapolis (10/23), collected three tackles. Teamed with David Bass to stuff Frank Gore for no gain on a rush off right guard in the fourth quarter.

• At San Diego (11/6), tied a career-high with seven tackles and a quarterback pressure. Stopped Melvin Gordon for no gain on a goal line rush off left guard in the third quarter.

• Against Green Bay (11/13), notched three tackles, including a sack and two quarterback pressures. Ended a Packers' drive by sacking Aaron Rodgers for a 10-yard loss on third-and-13 in the opening stanza.

• Against Denver (12/11), collected a tackle. Combined with Brice McCain to stuff Justin Forsett for a two-yard loss on a rush off right tackle in the fourth quarter.

• At Kansas City (12/18), tallied a half sack and a quarterback pressure. Teamed with Brian Orakpo to drop Alex Smith for a four-yard sack in the third quarter.

• At Jacksonville (12/24), posted four tackles. Stuffed Corey Grant for no gain on a rush off right guard in the opening stanza.

• Against Houston (1/1), registered a tackle and a fumble recovery that resulted in his first career touchdown. Recovered a Tom Savage fumble in the end zone after a Sean Spence strip-sack to give the Titans an early 7-0 lead with 9:57 left to play in the opening stanza.

**2015** (16/16): Started all 16 games at defensive end and registered 67 tackles, 15 quarterback pressures, two stops for loss and a fumble recovery. Tied for the team lead in quarterback pressures twice (vs. BUF, at NYJ).

• At Tampa Bay (9/13), led all Titans defensive linemen with a career-high seven tackles, including a stop for loss. Teamed with Karl Klug to stuff Doug Martin for no gain on a rush off right guard at the end of the first quarter. Stuffed Jorvorskie Lane for no gain on a rush off right guard in the third quarter. Combined with Wesley Woodyard to stuff Bobby Rainey for a two-yard loss on a rush up the middle in the fourth quarter.

• Against Buffalo (10/11), posted three tackles and two quarterback pressures. Combined with Zach Brown to stonewall Cierre Wood for no gain on a rush off left end in the second stanza.

• At Houston (11/1), registered six tackles and a quarterback pressure. Combined with Derrick Morgan to stop Alfred Blue for no gain on a rush off right tackle in the second quarter.

• At New Orleans (11/8), totaled five tackles and two quarterback pressures. Combined with Angelo Blackson to stuff Mark Ingram for no gain on a goalline rush early in the second quarter. Halted a Saints' drive by combining with Michael Griffin to stuff Mark Ingram for no gain on a third-and-one rush early in the third quarter. Stonewalled Mark Ingram for no gain on a rush off right guard late in the third quarter.

• Against Carolina (11/15), tallied four tackles, including a stop for loss. Crashed through the line and dropped Jonathan Stewart for a five-yard loss on rush off left guard in the second quarter.

• Against Oakland (11/29), recorded two tackles, a fumble recovery and a quarterback pressure. Recovered a Derek Carr botched snap in the fourth quarter.

• At New England (12/20), tallied five tackles and a quarterback pressure. Combined with Avery Williamson to stuff Brandon Bolden for no gain on a rush off right tackle in the final stanza. Stonewalled Joey losefa for a oneyard loss on a rush up the middle late in the fourth quarter.

**2014** (7/1): Appeared in seven games with one start at defensive end during his rookie campaign and registered 13 tackles, a sack, three quarterback pressures, two stops for loss and a forced fumble. Was inactive for eight games and did not play in one contest. Made his NFL debut at Indianapolis (9/28/14). Made his first career NFL start and notched his first career sack against Indianapolis (12/28/14). Led the team in sacks once (vs. IND).

• At Indianapolis (9/28), made his NFL debut as a reserve defensive tackle and amassed his first career tackle.

• At Philadelphia (11/23), saw action as a reserve defensive tackle and amassed two tackles, including a stop for loss. Stuffed Chris Polk for a two-yard loss on a rush up the middle in the final stanza.

• At Jacksonville (12/18), saw action as a reserve at defensive end and registered two tackles, including a stop for loss. Combined with Avery Williamson to stuff Toby Gerhart for no gain on a rush up the middle in the fourth quarter.

 Against Indianapolis (12/28), registered his first career NFL start and tallied a career-high six tackles, his first career sack, a forced fumble and two quarterback pressures. Dropped Andrew Luck for a seven-yard sack while forcing a fumble that was recovered by the Colts in the first quarter.

#### COLLEGE:

• Started 23 of 46 games at Penn State, with all of his starting assignments coming during the last two seasons. Jones finished his career with 92 tackles, adding 4.5 sacks for minus 28 yards, 15.5 stops for losses totaling 55 yards, two fumble recoveries and a pass deflection.

• As a senior (2013), was first-team All-Big Ten Conference by the league's coaches and second-team All-Conference by the media and BTN.com. Was named Penn State's Outstanding Senior Player and the recipient of the team's Reid-Robinson Award. Also named to the Outland Trophy Watch List. Named Most Valuable Player by his teammates after the season. Started all 12 games at defensive tackle, finishing fifth on the team with a career-high 56 tackles (33 solos). His tackle total was the most for any interior defensive lineman in the Big Ten during the 2013 campaign. Added three sacks for minus 21 yards and led the Nittany Lions with 11.5 stops for losses of 42 yards and also recovered one fumble.

• As a junior (2012), secured a starting role during training camp and started the first 11 games at defensive tackle. Recorded 22 tackles, with an assisted sack, two stops for losses of six yards, a fumble recovery and a pass deflection. Played an instrumental role for a defense that ranked second in the Big Ten Conference and 16th nationally in scoring defense at 19.1 points per game, as the Nittany Lions held six teams to 17 or fewer points.

• As a sophomore (2011), was a top reserve at defensive tackle and played in all 13 games, recording eight tackles.

• As a freshman (2010), held out of the initial four games for a possible redshirt season, but his play in practice and potential got him on the field.

Made his debut in the Big Ten-opener at Iowa and played in the final nine games. Was one of seven true freshmen to play, registering six tackles, including a sack and two tackles for loss.

· Majored in criminal justice at Penn State.

#### **PERSONAL:**

• Married to Alexis, the couple splits time between Nashville and Johnson City, N.Y., with their daughter, Mya.

• Attended Johnson City (N.Y.) Senior High School and was rated as the second-best offensive lineman in the state by Rivals.com.

• Was a standout on both sides of the ball and earned four-star prospect status from Scout.com. Recorded 60 tackles as a senior.

• Totaled 70 tackles during his junior season, and also posted three sacks and recovered four fumbles.

• Served as football and basketball team captain and was also a member of the track and field team throwing the shot put.

• List of favorites: (movie) "Captain America: The Winter Soldier"; (TV show) "Supernatural"; (actor) Martin Lawrence; (music artist) Jay-Z; (school subject) criminal justice; (car) Mercedes S Class; (video game) NBA 2K; (food) dad's chicken parmesan; (book) "The Five People You Meet in Heaven" by Mitch Albom; and (pro sports team as a child) Philadelphia Eagles.

Follow Jones on Twitter at @RiDQulous\_98.

Follow Jones on Instagram at @dqj\_90.

• Born DaQuan Steven Jones on Dec. 27, 1991 in Johnson City, N.Y.

## DaQUAN JONES' GAME-BY-GAME

2014 Tei	nnessee '	Titans	6															
Date	Opp	W/L	P/S	Tot S	Solo /	Asst	Sk	- Yds	QBP	TFL	Int -	Yds -	-TD	PD	FF	FR-	Yds	SpT
Sept 7	@ KC	W	IA															
Sept 14	Dal	L	IA															
Sept 21	@ Cin	L	IA															
Sept 28	@ Ind	Ĺ	p	1	0	1	0.0	0.0	0	0	0	0	0	0	0	0	0	0
Oct 5	Cle	Ĺ	IA		Ŭ		0.0	0.0	v	v	Ŭ	v	0	v	v	v	v	v
Oct 12	Jax	ŴC																
Oct 12 Oct 19	@ Was	L		1	0	1	0.0	0.0	0	0	0	0	0	0	0	0	0	0
	Hou		р IA	1	0		0.0	0.0	0	0	0	0	0	0	0	0	0	U
Oct 26		L		0	0	0	0.0	0.0	0	0	0	0	0	0	0	0	0	0
Nov 9	@ Bal	L	р	0	0	0	0.0	0.0	0	0	0	0	0	0	0	0	0	0
Nov 17	Pit	L	IA															
Nov 23	@ Phi	L	р	2	1	1	0.0	0.0	0	1	0	0	0	0	0	0	0	0
Nov 30	@ Hou	L	IA															
Dec 7	NYG	L	IA															
Dec 14	NYJ	L	р	1	1	0	0.0	0.0	1	0	0	0	0	0	0	0	0	0
Dec 18	@ Jax	L	р	2	1	1	0.0	0.0	0	1	0	0	0	0	0	0	0	0
Dec 28	Ind	L	S	6	4	2	1.0	1.0	2	0	0	0	0	0	1	0	0	0
Totals		2-14	7/1	13	7	6	1.0	1.0	3	2	0	0	0	0	1	0	0	0
2015 Tei	nnessee '	Titans	6															
Date	Орр	W/L	P/S	Tot S	Solo /	Asst	Sk	- Yds	QBP	TFL	Int-	Yds -	-TD	PD	FF	FR-	Yds	SpT
Sept 13	@ TB	W	S	7	7	0	0.0	0.0	0	1	0	0	0	0	0	0	0	0
Sept 20	@ Cle	L	S	2	2	0	0.0	0.0	1	0	0	0	0	0	0	0	0	0
Sept 27	Ind	L	S	4	2	2	0.0	0.0	0	0	0	0	0	0	0	0	0	0
Oct 11	Buf	Ĺ	S	3	1	2	0.0	0.0	2	Ő	Ő	0	Ő	Ő	Ő	0	0	Ő
Oct 18	Mia	Ĺ	S	6	2	4	0.0	0.0	0	Ő	Ő	0	Ő	Ő	Ő	0	0	0
Oct 25	Atl	Ĺ	S	4	2	2	0.0	0.0	0	0	0	0	0	0	0	0	0	0
Nov 1	@ Hou	Ĺ	S	6	5	1	0.0	0.0	1	0	0	0	0	0	0	0	0	0
Nov 8	@ NO	Ŵ	S	5	4	1	0.0	0.0	2	0	0	0	0	0	0	0	0	0
Nov 15	Car	L	S	4	1	3	0.0	0.0	1	1	0	0	0	0	0	0	0	0
Nov 19	@ Jax	L	S	3	3	0	0.0	0.0	2	0	0	0	0	0	0	0	0	0
Nov 29	Oak	L	S	2	1	1	0.0	0.0	1	0	0	0	0	0	0	1	0	0
Dec 6	Jax	W	S	3	1	2	0.0	0.0	1	0	0	0	0	0	0	0	0	0
Dec 13	@ NYJ	L	S	3	3	0	0.0	0.0	2	0	0	0	0	0	0	0	0	0
Dec 20	@ NE	L	S	5	4	1	0.0	0.0	1	0	0	0	0	0	0	0	0	0
Dec 27	Hou	L	S	5	3	2	0.0	0.0	1	0	0	0	0	0	0	0	0	0
Jan 3	@ Ind	L	S	5	4	1	0.0	0.0	0	0	0	0	0	0	0	0	0	0
Totals		3.13	16/16	67	45	22	0.0	0.0	15	2	0	0	0	0	0	1	0	0
		5-15	10/10	07	75	44	0.0	0.0	15	4	•	U	U	v	•		•	v
				07	-5	22	0.0	0.0	15	2	v	U	U	U	v	'	U	v
2016 Tei	nnessee	Titans	6											-		-		
2016 Tei Date	Орр	Titans W/L	s P/S	Tot S	Solo	Asst	Sk	- Yds	QBP	TFL	Int -	Yds	-TD	PD	FF	FR-	Yds	SpT
<b>2016 Te</b> Date Sept 11	<b>Opp</b> Min	Titans W/L	9 P/S S	Tot S	<b>Solo</b> /	Asst 1	<b>Sk</b>	- Yds 0.0	QBP 1	TFL 0	Int - 0	Yds 0	- <b>TD</b> 0	<b>PD</b> 0	<b>FF</b> 0	<b>FR</b> - 0	Yds 0	<b>SpT</b> 0
2016 Ter Date Sept 11 Sept 18	Орр	Titans W/L	<b>P/S</b> S S	<b>Tot S</b> 1	<mark>Solo</mark> / 0 0	<b>Asst</b> 1 1	<b>Sk</b> 0.0 0.0	- Yds 0.0 0.0	<b>QBP</b> 1 0	<b>TFL</b> 0 0	<b>Int -</b> 0 0	<b>Yds</b> 0 0	- <b>TD</b> 0 0	<b>PD</b> 0 0	<b>FF</b> 0 0	<b>FR</b> - 0 0	<b>Yds</b> 0 0	<b>SpT</b> 0 0
2016 Ter Date Sept 11 Sept 18 Sept 25	<b>Opp</b> Min	Titans W/L	<b>P/S</b> S S S	Tot \$ 1 1 1	<b>Solo</b> / 0 0	Asst 1 1 1	<b>Sk</b>	- Yds 0.0 0.0 0.0	<b>QBP</b> 1 0 0	<b>TFL</b> 0 0 0	Int - 0 0 0	<b>Yds</b> 0 0 0	- <b>TD</b> 0 0 0	<b>PD</b> 0 0 0	<b>FF</b> 0 0 0	<b>FR</b> - 0 0 0	<b>Yds</b> 0 0 0	<b>SpT</b> 0 0
2016 Ter Date Sept 11 Sept 18	Opp Min @ Det	Titans W/L L W	<b>P/S</b> S S	<b>Tot S</b> 1	<mark>Solo</mark> / 0 0	<b>Asst</b> 1 1	<b>Sk</b> 0.0 0.0	- Yds 0.0 0.0	<b>QBP</b> 1 0	<b>TFL</b> 0 0	<b>Int -</b> 0 0	<b>Yds</b> 0 0	- <b>TD</b> 0 0	<b>PD</b> 0 0	<b>FF</b> 0 0	<b>FR</b> - 0 0	<b>Yds</b> 0 0	<b>SpT</b> 0 0
2016 Ter Date Sept 11 Sept 18 Sept 25	Opp Min @ Det Oak	Titans W/L L W L	<b>P/S</b> S S S	Tot \$ 1 1 1	<b>Solo</b> / 0 0	Asst 1 1 1	<b>Sk</b> 0.0 0.0 0.0	- Yds 0.0 0.0 0.0	<b>QBP</b> 1 0 0	<b>TFL</b> 0 0 0	Int - 0 0 0	<b>Yds</b> 0 0 0	- <b>TD</b> 0 0 0	<b>PD</b> 0 0 0	<b>FF</b> 0 0 0	<b>FR</b> - 0 0 0	<b>Yds</b> 0 0 0	<b>SpT</b> 0 0
2016 Ter Date Sept 11 Sept 18 Sept 25 Oct 2	Opp Min @ Det Oak @ Hou	Titans W/L L W L	<b>P/S</b> S S S S	<b>Tot S</b> 1 1 1 3	Solo / 0 0 0 3	Asst 1 1 1 0	<b>Sk</b> 0.0 0.0 0.0 0.0	- Yds 0.0 0.0 0.0 0.0	<b>QBP</b> 1 0 0	<b>TFL</b> 0 0 0	Int - 0 0 0 0	<b>Yds</b> 0 0 0 0	- <b>TD</b> 0 0 0	PD 0 0 0 0	<b>FF</b> 0 0 0 0	<b>FR</b> - 0 0 0 0	<b>Yds</b> 0 0 0 0	<b>SpT</b> 0 0 0
2016 Ter Date Sept 11 Sept 18 Sept 25 Oct 2 Oct 9	Opp Min @ Det Oak @ Hou @ Mia	Titans W/L U U L L W	<b>P/S</b> S S S S S S	Tot \$ 1 1 1 3 1	Solo / 0 0 3 1	Asst 1 1 1 0 0	<b>Sk</b> 0.0 0.0 0.0 0.0 0.0	- Yds 0.0 0.0 0.0 0.0 0.0	<b>QBP</b> 1 0 0 0 0	<b>TFL</b> 0 0 0 0 1	Int - 0 0 0 0 0	Yds - 0 0 0 0 0	- <b>TD</b> 0 0 0 0	PD 0 0 0 0 0	<b>FF</b> 0 0 0 0 0	<b>FR</b> - 0 0 0 0 0	Yds 0 0 0 0 0	<b>SpT</b> 0 0 0 0 0
<b>2016 Ter</b> <b>Date</b> Sept 11 Sept 18 Sept 25 Oct 2 Oct 2 Oct 9 Oct 16	Opp Min @ Det Oak @ Hou @ Mia Cle	Titans W/L W L L W W	<b>P/S</b> S S S S S S S	<b>Tot S</b> 1 1 1 3 1 1	Solo / 0 0 3 1 1	Asst 1 1 1 0 0 0	<b>Sk</b> 0.0 0.0 0.0 0.0 0.0 0.0	- Yds 0.0 0.0 0.0 0.0 0.0 0.0	<b>QBP</b> 1 0 0 0 1 1	<b>TFL</b> 0 0 0 0 1 0	Int - 0 0 0 0 0 0	Yds 0 0 0 0 0 0	- <b>TD</b> 0 0 0 0 0	PD 0 0 0 0 0 0 0	<b>FF</b> 0 0 0 0 0 0	<b>FR</b> - 0 0 0 0 0 0	Yds 0 0 0 0 0 0	<b>SpT</b> 0 0 0 0 0
<b>2016 Ter</b> <b>Date</b> Sept 11 Sept 18 Sept 25 Oct 2 Oct 9 Oct 16 Oct 23 Oct 27	Opp Min @ Det Oak @ Hou @ Mia Cle Ind Jax	Titans W/L W L L U W W	<b>P/S</b> S S S S S S S S	Tot 5 1 1 3 1 1 3	Solo / 0 0 3 1 1 2	Asst 1 1 0 0 0 1	<b>Sk</b> 0.0 0.0 0.0 0.0 0.0 0.0 0.0	- Yds 0.0 0.0 0.0 0.0 0.0 0.0 0.0	<b>QBP</b> 1 0 0 0 1 1 0	<b>TFL</b> 0 0 0 1 1 0	Int - 0 0 0 0 0 0 0 0	Yds 0 0 0 0 0 0 0 0	- <b>TD</b> 0 0 0 0 0 0 0	PD 0 0 0 0 0 0 0 0	<b>FF</b> 0 0 0 0 0 0 0 0	FR - 0 0 0 0 0 0 0 0	Yds 0 0 0 0 0 0 0 0	<b>SpT</b> 0 0 0 0 0 0 0
<b>2016 Ter</b> <b>Date</b> Sept 11 Sept 18 Sept 25 Oct 2 Oct 9 Oct 16 Oct 23 Oct 27 Nov 6	Opp Min @ Det Oak @ Hou @ Mia Cle Ind Jax @ SD	Titans W/L W L U W W L W	<b>P/S</b> S S S S S S S S S S	Tot \$ 1 1 1 3 1 1 3 1 1 3 1 1 3 1 1 3 1 1 1 3 1	Solo / 0 0 3 1 1 2 0	Asst 1 1 0 0 0 1 1	<b>Sk</b> 0.0 0.0 0.0 0.0 0.0 0.0 0.0	- Yds 0.0 0.0 0.0 0.0 0.0 0.0 0.0 0.0 0.0	<b>QBP</b> 1 0 0 0 1 1 0 2	<b>TFL</b> 0 0 0 1 0 0 0 0	Int - 0 0 0 0 0 0 0 0 0	Yds 0 0 0 0 0 0 0 0 0 0	-TD 0 0 0 0 0 0 0 0 0	PD 0 0 0 0 0 0 0 0 0 0	<b>FF</b> 0 0 0 0 0 0 0 0 0	<b>FR</b> - 0 0 0 0 0 0 0 0 0	Yds 0 0 0 0 0 0 0 0 0	<b>SpT</b> 0 0 0 0 0 0 0 0 0
<b>2016 Ter</b> <b>Date</b> Sept 11 Sept 18 Sept 25 Oct 2 Oct 9 Oct 16 Oct 23 Oct 27 Nov 6 Nov 13	Opp Min @ Det Oak @ Hou @ Mia Cle Ind Jax @ SD GB	Titans W/L W L W W U W L W	<b>P/S</b> S S S S S S S S S S S S S S	Tot \$ 1 1 1 3 1 1 3 1 1 7 3	<b>Solo</b> 0 0 3 1 1 2 0 6	Asst 1 1 1 0 0 0 1 1 1 1 2	<b>Sk</b> 0.0 0.0 0.0 0.0 0.0 0.0 0.0 0.0 0.0 0.	- Yds 0.0 0.0 0.0 0.0 0.0 0.0 0.0 0.0 0.0 10.0	<b>QBP</b> 1 0 0 0 1 0 1 2 1 2	<b>TFL</b> 0 0 0 1 0 0 0 0 0 0	Int - 0 0 0 0 0 0 0 0 0 0 0 0	Yds 0 0 0 0 0 0 0 0 0 0 0 0 0	-TD 0 0 0 0 0 0 0 0 0 0 0	PD 0 0 0 0 0 0 0 0 0 0 0 0 0	FF 0 0 0 0 0 0 0 0 0 0 0 0 0	<b>FR</b> - 0 0 0 0 0 0 0 0 0 0 0	Yds 0 0 0 0 0 0 0 0 0 0 0 0	<b>SpT</b> 0 0 0 0 0 0 0 0 0 0 0
2016 Ter Date Sept 11 Sept 18 Sept 25 Oct 2 Oct 9 Oct 16 Oct 23 Oct 27 Nov 6 Nov 13 Nov 20	Opp Min @ Det Oak @ Hou @ Mia Cle Ind Jax @ SD GB @ Ind	Titans W/L W L W W L W L W L	<b>P/S</b> S S S S S S S S S S S S S S S S S S	Tot 5 1 1 1 3 1 1 3 1 7 3 0	Solo / 0 0 3 1 1 2 0 6 1 0	Asst 1 1 1 0 0 0 0 1 1 1 2 0	<b>Sk</b> 0.0 0.0 0.0 0.0 0.0 0.0 0.0 0.0 0.0 0.	- Yds 0.0 0.0 0.0 0.0 0.0 0.0 0.0 0.0 0.0 10.0 0.0	<b>QBP</b> 1 0 0 0 1 0 1 2 1 2 0	<b>TFL</b> 0 0 0 1 0 0 0 0 0 0 0	Int - 0 0 0 0 0 0 0 0 0 0 0 0 0 0	Yds 0 0 0 0 0 0 0 0 0 0 0 0 0 0 0	-TD 0 0 0 0 0 0 0 0 0 0 0 0 0	PD 0 0 0 0 0 0 0 0 0 0 0 0 0 0	FF 0 0 0 0 0 0 0 0 0 0 0 0 0	<b>FR</b> - 0 0 0 0 0 0 0 0 0 0 0 0	Yds 0 0 0 0 0 0 0 0 0 0 0 0 0 0	<b>SpT</b> 0 0 0 0 0 0 0 0 0 0 0 0 0
2016 Ter Date Sept 11 Sept 18 Sept 25 Oct 2 Oct 9 Oct 16 Oct 23 Oct 23 Oct 27 Nov 6 Nov 6 Nov 13 Nov 20 Nov 27	Opp Min @ Det Oak @ Hou @ Mia Cle Ind Jax @ SD GB @ Ind @ Chi	Titans W/L W L W W L W L W L W	<b>P/S</b> S S S S S S S S S S S S S S S S S S	<b>Tot 5</b> 1 1 1 1 3 1 1 3 1 7 3 0 0	Solo ) 0 0 3 1 1 2 0 6 1 0 0 0	Asst 1 1 1 0 0 0 1 1 1 1 2 0 0	<b>Sk</b> 0.0 0.0 0.0 0.0 0.0 0.0 0.0 0.0 0.0 0.	- Yds 0.0 0.0 0.0 0.0 0.0 0.0 0.0 0.0 10.0 1	<b>QBP</b> 1 0 0 0 0 1 0 2 1 2 0 0 0 0 0 0 0 0 0 0	<b>TFL</b> 0 0 0 1 0 0 0 0 0 0 0 0 0 0 0 0 0 0 0	Int - 0 0 0 0 0 0 0 0 0 0 0 0 0 0	Yds 0 0 0 0 0 0 0 0 0 0 0 0 0 0 0	-TD 0 0 0 0 0 0 0 0 0 0 0 0 0 0 0	PD 0 0 0 0 0 0 0 0 0 0 0 0 0 0 0 0	FF 0 0 0 0 0 0 0 0 0 0 0 0 0 0 0 0	<b>FR</b> - 0 0 0 0 0 0 0 0 0 0 0 0 0 0	Yds 0 0 0 0 0 0 0 0 0 0 0 0 0 0 0 0	<b>SpT</b> 0 0 0 0 0 0 0 0 0 0 0 0 0 0
2016 Ter Date Sept 11 Sept 18 Sept 25 Oct 2 Oct 9 Oct 16 Oct 23 Oct 27 Nov 6 Nov 13 Nov 20 Nov 27 Dec 11	Opp Min @ Det Oak @ Hou @ Mia Cle Ind Jax @ SD GB @ Ind @ Chi Den	Titans W/L W L W W L W L W L W L W	<b>P/S</b> S S S S S S S S S S S S S S S S S S	Tot 5 1 1 3 1 1 3 1 7 3 0 0 1	Solo / 0 0 3 1 1 2 0 6 1 0 0 0	Asst 1 1 0 0 0 1 1 1 2 0 0 1	<b>Sk</b> 0.0 0.0 0.0 0.0 0.0 0.0 0.0 0.0 1.0 0.0 0	- Yds 0.0 0.0 0.0 0.0 0.0 0.0 0.0 0.0 10.0 0.0	<b>QBP</b> 1 0 0 0 1 0 1 2 1 2 0 0 0 0 0 0 0 0 0 0	<b>TFL</b> 0 0 0 1 0 0 0 0 0 0 0 0 0 0 0 0 0 0 0	Int - 0 0 0 0 0 0 0 0 0 0 0 0 0 0 0	Yds 0 0 0 0 0 0 0 0 0 0 0 0 0 0 0 0 0	-TD 0 0 0 0 0 0 0 0 0 0 0 0 0 0 0 0	PD 0 0 0 0 0 0 0 0 0 0 0 0 0 0 0 0 0 0	FF 0 0 0 0 0 0 0 0 0 0 0 0 0 0 0 0 0	<b>FR</b> - 0 0 0 0 0 0 0 0 0 0 0 0 0 0 0 0	Yds 0 0 0 0 0 0 0 0 0 0 0 0 0 0 0 0 0	<b>SpT</b> 0 0 0 0 0 0 0 0 0 0 0 0 0 0 0 0
2016 Tel Date Sept 11 Sept 18 Sept 25 Oct 2 Oct 9 Oct 16 Oct 23 Oct 27 Nov 6 Nov 27 Nov 27 Dec 11 Dec 18	Opp Min @ Det Oak @ Hou @ Mia Cle Ind Jax @ SD GB @ Ind @ Chi Den @ KC	Titans W/L W L W W L W L W W W W W W	<b>P/S</b> S S S S S S S S S S S S S S S S S S S	<b>Tot S</b> 1 1 1 1 3 1 1 3 1 7 3 0 0 1 1 1	<b>Solo</b> 0 0 3 1 1 2 0 6 1 0 0 0 0 0	Asst 1 1 0 0 0 1 1 1 2 0 0 0 1 1	<b>Sk</b> 0.0 0.0 0.0 0.0 0.0 0.0 0.0 0.0 0.0 0.	- Yds 0.0 0.0 0.0 0.0 0.0 0.0 0.0 0.0 0.0 0.	<b>QBP</b> 1 0 0 0 0 1 1 0 2 1 2 0 0 0 1 1 1 1 1 1	<b>TFL</b> 0 0 0 1 0 0 0 0 0 0 0 0 0 0 0 0 0 0 0	Int - 0 0 0 0 0 0 0 0 0 0 0 0 0 0 0 0 0 0	Yds 0 0 0 0 0 0 0 0 0 0 0 0 0 0 0 0 0 0 0	-TD 0 0 0 0 0 0 0 0 0 0 0 0 0 0 0 0 0	PD 0 0 0 0 0 0 0 0 0 0 0 0 0 0 0 0 0 0 0	FF 0 0 0 0 0 0 0 0 0 0 0 0 0 0 0 0 0 0	FR - 0 0 0 0 0 0 0 0 0 0 0 0 0 0 0 0 0 0	Yds 0 0 0 0 0 0 0 0 0 0 0 0 0 0 0 0 0 0 0	<b>SpT</b> 0 0 0 0 0 0 0 0 0 0 0 0 0 0 0 0 0 0 0
2016 Tel Date Sept 11 Sept 18 Sept 25 Oct 2 Oct 2 Oct 2 Oct 16 Oct 23 Oct 27 Nov 6 Nov 13 Nov 20 Nov 27 Nov 27 Dec 11 Dec 18 Dec 24	Opp Min @ Det Oak @ Hou @ Mia Cle Ind Jax @ SD GB @ Ind @ Chi Den @ KC @ Jax	Titans WL W L W W L W L W W L W W L W U L	<b>P</b> /S S S S S S S S S S S S S S S S S S S S	<b>Tot S</b> 1 1 1 1 3 1 1 3 1 1 7 3 0 0 1 1 4	Solo / 0 0 3 1 1 2 0 6 1 0 0 0 0 0 3	Asst 1 1 1 0 0 0 1 1 1 2 0 0 0 1 1 1 1	<b>Sk</b> 0.0 0.0 0.0 0.0 0.0 0.0 0.0 0.0 0.0 0.	- Yds 0.0 0.0 0.0 0.0 0.0 0.0 0.0 0.0 0.0 0.	QBP 1 0 0 0 0 1 2 1 2 0 0 0 0 1 2 0 0 0 1 2 0 0 0 1 1 2 0 0 0 0 0 0 0 0 0 0 0 0 0	<b>TFL</b> 0 0 0 1 0 0 0 0 0 0 0 0 0 0 0 0 0 0 0	Int - 0 0 0 0 0 0 0 0 0 0 0 0 0 0 0 0 0 0 0	Yds 0 0 0 0 0 0 0 0 0 0 0 0 0 0 0 0 0 0 0	-TD 0 0 0 0 0 0 0 0 0 0 0 0 0 0 0 0 0 0 0	PD 0 0 0 0 0 0 0 0 0 0 0 0 0 0 0 0 0 0 0	FF 0 0 0 0 0 0 0 0 0 0 0 0 0 0 0 0 0 0	FR - 0 0 0 0 0 0 0 0 0 0 0 0 0 0 0 0 0 0 0	Yds 0 0 0 0 0 0 0 0 0 0 0 0 0 0 0 0 0 0 0	<b>SpT</b> 0 0 0 0 0 0 0 0 0 0 0 0 0 0 0 0 0 0 0
2016 Ter Date Sept 11 Sept 18 Sept 25 Oct 2 Oct 9 Oct 16 Oct 23 Oct 27 Nov 6 Nov 6 Nov 13 Nov 20 Nov 27 Dec 11 Dec 18 Dec 24 Jan 1	Opp Min @ Det Oak @ Hou @ Mia Cle Ind Jax @ SD GB @ Ind @ Chi Den @ KC	Titans WL W L W W L W U W U W W U W W W W W W	<b>P/S</b> S S S S S S S S S S S S S S S S S S S	<b>Tot S</b> 1 1 1 1 3 1 1 3 1 1 3 1 1 3 0 0 1 1 4 1	Solo / 0 0 3 1 1 2 0 6 1 0 0 0 0 0 3 1	Asst 1 1 1 0 0 0 1 1 1 2 0 0 0 1 1 1 1 0	<b>Sk</b> 0.0 0.0 0.0 0.0 0.0 0.0 0.0 0.0 0.0 0.	- Yds 0.0 0.0 0.0 0.0 0.0 0.0 0.0 0.0 0.0 0.	QBP 1 0 0 0 0 1 1 2 2 1 1 2 0 0 0 0 1 0 0 0 1 0 0 0	TFL           0	Int - 0 0 0 0 0 0 0 0 0 0 0 0 0 0 0 0 0 0 0	Yds 0 0 0 0 0 0 0 0 0 0 0 0 0 0 0 0 0 0 0	-TD 0 0 0 0 0 0 0 0 0 0 0 0 0 0 0 0 0 0 0	PD 0 0 0 0 0 0 0 0 0 0 0 0 0 0 0 0 0 0 0	FF 0 0 0 0 0 0 0 0 0 0 0 0 0 0 0 0 0 0	FR - 0 0 0 0 0 0 0 0 0 0 0 0 0 0 0 0 0 0 0	Yds 0 0 0 0 0 0 0 0 0 0 0 0 0 0 0 0 0 0 0	<b>SpT</b> 0 0 0 0 0 0 0 0 0 0 0 0 0 0 0 0 0 0 0
2016 Tel Date Sept 11 Sept 18 Sept 25 Oct 2 Oct 2 Oct 2 Oct 16 Oct 23 Oct 27 Nov 6 Nov 13 Nov 20 Nov 27 Nov 27 Dec 11 Dec 18 Dec 24	Opp Min @ Det Oak @ Hou @ Mia Cle Ind Jax @ SD GB @ Ind @ Chi Den @ KC @ Jax	Titans WL W L W W L W L W W L W W L W U L	<b>P</b> /S S S S S S S S S S S S S S S S S S S S	<b>Tot S</b> 1 1 1 1 3 1 1 3 1 1 7 3 0 0 1 1 4	Solo / 0 0 3 1 1 2 0 6 1 0 0 0 0 0 3	Asst 1 1 1 0 0 0 1 1 1 2 0 0 0 1 1 1 1	<b>Sk</b> 0.0 0.0 0.0 0.0 0.0 0.0 0.0 0.0 0.0 0.	- Yds 0.0 0.0 0.0 0.0 0.0 0.0 0.0 0.0 0.0 0.	QBP 1 0 0 0 0 1 2 1 2 0 0 0 0 1 2 0 0 0 1 2 0 0 0 1 1 2 0 0 0 0 0 0 0 0 0 0 0 0 0	TFL 0 0 0 1 1 0 0 0 0 0 0 0 0 0 0 0 0 0 0	Int - 0 0 0 0 0 0 0 0 0 0 0 0 0 0 0 0 0 0 0	Yds 0 0 0 0 0 0 0 0 0 0 0 0 0 0 0 0 0 0 0	-TD 0 0 0 0 0 0 0 0 0 0 0 0 0 0 0 0 0 0 0	PD 0 0 0 0 0 0 0 0 0 0 0 0 0 0 0 0 0 0 0	FF 0 0 0 0 0 0 0 0 0 0 0 0 0 0 0 0 0 0	FR - 0 0 0 0 0 0 0 0 0 0 0 0 0 0 0 0 0 0 0	Yds 0 0 0 0 0 0 0 0 0 0 0 0 0 0 0 0 0 0 0	<b>SpT</b> 0 0 0 0 0 0 0 0 0 0 0 0 0 0 0 0 0 0 0
2016 Ter Date Sept 11 Sept 18 Sept 25 Oct 2 Oct 9 Oct 16 Oct 23 Oct 27 Nov 6 Nov 27 Nov 6 Nov 27 Dec 11 Dec 18 Dec 24 Jan 1 Totals	Opp Min @ Det Oak @ Hou @ Mia Cle Ind Jax @ SD GB @ Ind @ Chi Den @ KC @ Jax Hou	Titans W/L W L W W L W U W W U W W W W S 9-7	<b>P/S</b> S S S S S S S S S S S S S S S S S S	<b>Tot S</b> 1 1 1 1 3 1 1 3 1 1 3 1 1 3 0 0 1 1 4 1	Solo / 0 0 3 1 1 2 0 6 1 0 0 0 0 0 3 1	Asst 1 1 1 0 0 0 1 1 1 2 0 0 0 1 1 1 1 0	<b>Sk</b> 0.0 0.0 0.0 0.0 0.0 0.0 0.0 0.0 0.0 0.	- Yds 0.0 0.0 0.0 0.0 0.0 0.0 0.0 0.0 0.0 0.	QBP 1 0 0 0 0 1 1 2 2 1 1 2 0 0 0 0 1 0 0 0 1 0 0 0	TFL           0	Int - 0 0 0 0 0 0 0 0 0 0 0 0 0 0 0 0 0 0 0	Yds 0 0 0 0 0 0 0 0 0 0 0 0 0 0 0 0 0 0 0	-TD 0 0 0 0 0 0 0 0 0 0 0 0 0 0 0 0 0 0 0	PD 0 0 0 0 0 0 0 0 0 0 0 0 0 0 0 0 0 0 0	FF 0 0 0 0 0 0 0 0 0 0 0 0 0 0 0 0 0 0	FR - 0 0 0 0 0 0 0 0 0 0 0 0 0 0 0 0 0 0 0	Yds 0 0 0 0 0 0 0 0 0 0 0 0 0 0 0 0 0 0 0	<b>SpT</b> 0 0 0 0 0 0 0 0 0 0 0 0 0 0 0 0 0 0 0
2016 Ter Date Sept 11 Sept 18 Sept 25 Oct 2 Oct 2 Oct 2 Oct 27 Nov 6 Nov 13 Nov 20 Nov 27 Dec 11 Dec 18 Dec 24 Jan 1 Totals 2017 Ter	Opp Min @ Det Oak @ Hou @ Mia Cle Ind Jax @ SD GB @ Ind @ Chi Den @ KC @ Jax Hou	Titans W/L U W U U W U W U W W W W W W W W W W W V S Titans	P/S S S S S S S S S S S S S S S S S S S	<b>Tot 5</b> 1 1 1 1 3 1 1 3 1 1 3 1 7 3 0 0 1 1 4 1 <b>29</b>	<b>Solo</b> 0 0 3 1 1 2 0 6 1 0 0 0 0 0 3 1 <b>18</b>	Asst 1 1 1 0 0 0 1 1 1 1 2 0 0 0 1 1 1 1 0 0 1 1	Sk           0.0           1.5	- Yds 0.0 0.0 0.0 0.0 0.0 0.0 0.0 0.0 0.0 0.	QBP 1 0 0 0 0 1 1 2 2 1 2 2 0 0 0 0 0 0 0 0	TFL           0           0           1           0           1	Int - 0 0 0 0 0 0 0 0 0 0 0 0 0 0 0 0 0 0 0	Yds 0 0 0 0 0 0 0 0 0 0 0 0 0 0 0 0 0 0 0	-TD 0 0 0 0 0 0 0 0 0 0 0 0 0 0 0 0 0 0 0	PD 0 0 0 0 0 0 0 0 0 0 0 0 0 0 0 0 0 0 0	<b>FF</b> 0 0 0 0 0 0 0 0 0 0 0 0 0 0 0 0 0 0	FR - 0 0 0 0 0 0 0 0 0 0 0 0 0 0 0 0 0 0 0	Yds 0 0 0 0 0 0 0 0 0 0 0 0 0 0 0 0 0 0 0	<b>SpT</b> 0 0 0 0 0 0 0 0 0 0 0 0 0 0 0 0 0 0 0
2016 Ter Date Sept 11 Sept 13 Sept 25 Oct 2 Oct 2 Oct 23 Oct 27 Nov 6 Nov 13 Nov 20 Nov 27 Dec 11 Dec 18 Dec 24 Jan 1 Totals 2017 Ter Date	Opp Min @ Det Oak @ Hou @ Mia Cle Ind Jax @ SD GB @ Ind @ Chi Den @ KC @ Jax Hou	Titans W/L W W W W W W W W W W W W Titans W/L	P/S S S S S S S S S S S S S S S S S S S	Tot \$ 1 1 1 1 3 1 1 3 1 1 3 1 1 3 0 0 1 1 4 1 29 Tot \$	Solo         0           0         0           0         1           1         2           0         6           1         0           0         0           0         3           1         0           0         0           0         0           0         0           1         1           1         1           1         1           1         1           1         1           1         1           1         1           1         1	Asst 1 1 0 0 1 1 1 2 0 0 1 1 1 1 0 0 1 1 1 1	Sk 0.0 0.0 0.0 0.0 0.0 0.0 0.0 0.0 0.0 0.	- Yds 0.0 0.0 0.0 0.0 0.0 0.0 0.0 0.0 0.0 0.	QBP 1 0 0 0 1 0 0 2 1 1 2 0 0 0 0 1 1 2 0 0 0 8 8 QBP	TFL 0 0 0 0 1 0 0 0 0 0 0 0 0 0 0 0 0 0 1 1 TFL	Int - 0 0 0 0 0 0 0 0 0 0 0 0 0 0 0 0 0 0 0	Yds 0 0 0 0 0 0 0 0 0 0 0 0 0 0 0 0 0 0 0	-TD 0 0 0 0 0 0 0 0 0 0 0 0 0 0 0 0 0 0 0	PD 0 0 0 0 0 0 0 0 0 0 0 0 0 0 0 0 0 0 0	FF 0 0 0 0 0 0 0 0 0 0 0 0 0 0 0 0 0 0	FR - 0 0 0 0 0 0 0 0 0 0 0 0 0 0 0 0 0 0 0	Yds 0 0 0 0 0 0 0 0 0 0 0 0 0 0 0 0 0 0 0	SpT 0 0 0 0 0 0 0 0 0 0 0 0 0 0 0 0 0 0 0
2016 Ter Date Sept 11 Sept 13 Sept 25 Oct 2 Oct 9 Oct 16 Oct 23 Oct 27 Nov 6 Nov 6 Nov 73 Nov 20 Nov 27 Dec 11 Dec 18 Dec 24 Jan 1 Totals 2017 Ter Date Sept 10	Opp Min @ Det Oak @ Mia Cle Ind Jax @ SD GB @ Ind @ Chi Den @ KC @ Jax Hou	Titans W/L W W W W W W W W W W W W U Titans W/L L	<b>P/S</b> S S S S S S S S S S S S S S S S S S	Tot 5 1 1 1 3 1 1 3 1 1 3 1 7 3 0 0 1 1 1 4 1 29 Tot 5 4	Solo         0           0         0           0         1           1         2           0         6           1         0           0         0           0         3           1         1           0         0           0         0           0         0           0         0           1         18           Solo         1	Asst 1 1 1 0 0 0 1 1 1 2 0 0 1 1 1 1 0 0 1 1 1 1	Sk           0.0           1.5           Sk           0.0	- Yds 0.0 0.0 0.0 0.0 0.0 0.0 0.0 0.0 0.0 0.	QBP 1 0 0 0 1 0 0 2 1 1 2 0 0 0 0 0 1 1 0 0 0 0	TFL 0 0 0 0 1 0 0 0 0 0 0 0 0 0 0 0 0 0 0	Int - 0 0 0 0 0 0 0 0 0 0 0 0 0 0 0 0 0 0 0	Yds 0 0 0 0 0 0 0 0 0 0 0 0 0 0 0 0 0 0 0	-TD 0 0 0 0 0 0 0 0 0 0 0 0 0 0 0 0 0 0 0	PD 0 0 0 0 0 0 0 0 0 0 0 0 0 0 0 0 0 0 0	FF 0 0 0 0 0 0 0 0 0 0 0 0 0 0 0 0 0 0	FR - 0 0 0 0 0 0 0 0 0 0 0 0 0 0 0 0 0 0 0	Yds 0 0 0 0 0 0 0 0 0 0 0 0 0 0 0 0 0 0 0	SpT         0           0         0           0         0           0         0           0         0           0         0           0         0           0         0           0         0           0         0           0         0           0         0           0         0           0         0           0         0           0         0           0         0           0         0           0         0
2016 Ter Date Sept 11 Sept 18 Sept 25 Oct 2 Oct 9 Oct 16 Oct 23 Oct 27 Nov 6 Nov 6 Nov 73 Nov 20 Nov 27 Dec 11 Dec 18 Dec 24 Jan 1 Totals 2017 Ter Date Sept 10 Sept 10 Sept 10 Sept 11 Sept 1	Opp Min @ Det Oak @ Hou @ Mia Cle Ind Jax @ SD GB @ Ind @ Chi Den @ Koz @ SD GB @ Jax Hou Nonessee Opp Oak @ Jax	Titans W/L W W W W W W W W W W W W Titans W/L W	<b>P/S</b> S S S S S S S S S S S S S S S S S S	Tot 5 1 1 1 3 1 1 3 1 1 3 1 1 3 1 7 3 0 0 1 1 4 1 29 Tot 5 4 1	Solo 7 0 0 3 1 1 2 0 6 1 0 0 0 0 3 1 1 8 0 0 0 1 1 8 0 0 1 1 1 8 0 0 0 1 1 1 1	Asst 1 1 1 0 0 1 1 1 2 0 0 1 1 1 0 1 1 1 2 0 0 1 1 1 1 2 0 0 1 1 1 1 2 0 0 0 1 1 1 1 1 1 1 1 1 1 1 1 1	Sk           0.0	- Yds 0.0 0.0 0.0 0.0 0.0 0.0 0.0 0.0 0.0 0.	QBP 1 0 0 0 0 1 1 0 2 1 1 2 0 0 0 0 1 1 0 0 0 0	TFL           0	Int - 0 0 0 0 0 0 0 0 0 0 0 0 0 0 0 0 0 0 0	Yds 0 0 0 0 0 0 0 0 0 0 0 0 0 0 0 0 0 0 0	-TD 0 0 0 0 0 0 0 0 0 0 0 0 0 0 0 0 0 0 0	PD 0 0 0 0 0 0 0 0 0 0 0 0 0 0 0 0 0 0 0	FF 0 0 0 0 0 0 0 0 0 0 0 0 0 0 0 0 0 0	FR - 0 0 0 0 0 0 0 0 0 0 0 0 0 0 0 0 0 0 0	Yds 0 0 0 0 0 0 0 0 0 0 0 0 0 0 0 0 0 0 0	SpT 0 0 0 0 0 0 0 0 0 0 0 0 0 0 0 0 0 0 0
2016 Ter Date Sept 11 Sept 18 Sept 25 Oct 2 Oct 9 Oct 16 Oct 23 Oct 27 Nov 6 Nov 13 Nov 20 Nov 27 Dec 11 Dec 18 Dec 24 Sept 10 Sept 17 Sept 24	Opp Min @ Det Oak @ Hou @ Hou @ Mia Cle Ind Jax @ SD GB @ Ind @ Chi Den @ Kou @ Jax Hou Passee Opp Oak @ Jou @ Mou @ Mia @ Hou @ Mia @ SD @ Hou @ Hou @ Mia @ SD @ SD @ Hou @ Ind @ SD @ SD @ Ind @ SD @ SD	Titans <u>W/L</u> W L W W W W W W W U W W W U W W U W W U W W W U W W U W W W W W W W W W W W W W	▶ P/S S S S S S S S S S S S S S	Tot 5 1 1 1 3 1 1 7 3 0 0 0 1 1 1 2 9 <b>Tot States and States</b>	<b>Solo</b> 0 0 0 3 1 1 2 0 6 1 0 0 0 0 3 1 <b>1</b> <b>2</b> 0 <b>6</b> 1 0 0 0 <b>3</b> 1 <b>1</b> <b>2</b> 0 <b>6</b> <b>1</b> <b>1</b> <b>2</b> <b>0</b> <b>1</b> <b>1</b> <b>1</b> <b>2</b> <b>0</b> <b>1</b> <b>1</b> <b>1</b> <b>2</b> <b>0</b> <b>1</b> <b>1</b> <b>1</b> <b>1</b> <b>1</b> <b>1</b> <b>1</b> <b>1</b>	Asst 1 1 1 0 0 0 1 1 1 2 0 0 1 1 1 0 1 1 1 2 0 0 1 1 1 2 0 0 1 1 1 1 2 0 0 0 1 1 1 1 1 1 1 1 1 1 1 1 1	Sk           0.0	- Yds 0.0 0.0 0.0 0.0 0.0 0.0 0.0 0.0 0.0 0.	QBP 1 0 0 0 0 1 1 0 2 1 2 0 0 0 0 0 0 0 0 0	TFL           0	Int - 0 0 0 0 0 0 0 0 0 0 0 0 0 0 0 0 0 0 0	Yds 0 0 0 0 0 0 0 0 0 0 0 0 0 0 0 0 0 0 0	-TD 0 0 0 0 0 0 0 0 0 0 0 0 0 0 0 0 0 0 0	PD 0 0 0 0 0 0 0 0 0 0 0 0 0 0 0 0 0 0 0	FF 0 0 0 0 0 0 0 0 0 0 0 0 0 0 0 0 0 0	FR - 0 0 0 0 0 0 0 0 0 0 0 0 0 0 0 0 0 0 0	Yds 0 0 0 0 0 0 0 0 0 0 0 0 0 0 0 0 0 0 0	<b>SpT</b> 0 0 0 0 0 0 0 0 0 0 0 0 0 0 0 0 0 0 0
2016 Ter Date Sept 11 Sept 18 Sept 25 Oct 2 Oct 2 Oct 2 Oct 27 Nov 6 Nov 13 Nov 20 Nov 27 Nov 6 Nov 73 Nov 20 Nov 27 Dec 11 Dec 18 Dec 24 Jan 1 Totals 2017 Ter Date Sept 10 Sept 12 Sept 24 Jan 1 Totals	Opp Min @ Det Oak @ Hou @ Mia Cle Ind Jax @ SD GB @ Ind Den @ Chi Den @ Chi Den @ Chi Den @ Chi Den @ Chi Den @ Chi Den @ Chi Den @ Chi Det SB @ Gut Det SB @ Gut Det Det SB @ Gut Det SB @ Gut Det SB @ Gut Det SB @ Gut Det SB @ Hou SB @ Gut Det SB @ Hou SB @ Gut Det SB @ Hou SB @ SB @ SB @ SB @ SB @ SB @ SB @ SB @	Titans W/L W U W W W W W W W W W W W W W	▶ P/S SSSSSSSSSSSSSSSS 16/16 P/S SSSSSSSSSSSSSSSSSSSSSSSSSSSSSSSSSS	Tot 5 1 1 1 3 1 1 7 3 0 0 0 1 1 1 2 9 <b>Tot States and Stat</b>	Solo 7 0 0 0 3 1 1 2 0 6 1 0 0 0 0 0 0 0 3 1 1 8 5000 7 1 1 1 0 1	Asst 1 1 1 0 0 0 1 1 1 1 2 0 0 1 1 1 1 0 0 1 1 1 1	Sk           0.0	- Yds 0.0 0.0 0.0 0.0 0.0 0.0 0.0 0.0 0.0 0.	QBP 1 0 0 0 0 1 2 2 0 0 0 0 0 0 0 0 0 0 0 0 0	TFL           0	Int - 0 0 0 0 0 0 0 0 0 0 0 0 0 0 0 0 0 0 0	Yds 0 0 0 0 0 0 0 0 0 0 0 0 0 0 0 0 0 0 0	-TD 0 0 0 0 0 0 0 0 0 0 0 0 0 0 0 0 0 0 0	PD 0 0 0 0 0 0 0 0 0 0 0 0 0 0 0 0 0 0 0	FF 0 0 0 0 0 0 0 0 0 0 0 0 0 0 0 0 0 0	FR - 0 0 0 0 0 0 0 0 0 0 0 0 0 0 0 0 0 0 0	Yds 0 0 0 0 0 0 0 0 0 0 0 0 0 0 0 0 0 0 0	SpT         0           0         0         0           0         0         0         0           0         0         0         0         0           0         0         0         0         0         0           0
2016 Ter Date Sept 11 Sept 13 Sept 25 Oct 2 Oct 9 Oct 16 Oct 23 Nov 6 Nov 13 Nov 20 Nov 27 Dec 11 Dec 18 Dec 24 Jan 1 Totals 2017 Ter Date Sept 10 Sept 17 Sept 24 Oct 1 Oct 8	Opp Min @ Det Oak @ Hou @ Mia Cle Ind Jax @ SD GB @ Ind Jax @ Chi Den @ Chi Den @ Chi Den @ Chi Den @ Chi Den @ Chi Den @ Chi Den @ Chi @ Det Mia @ Mia @ Out Mia @ Out Mia @ Out Mia @ Out @ Mia @ Out @ Mia @ Out @ Mia @ Out @ Mia @ Out @ Mia @ Chi Det Oak @ Mia @ Chi Det Oak @ Mia @ Chi Det Oak @ Mia @ Chi Det Oak @ Mia @ Chi Det Oak @ Out @ Mia @ Chi Det Oak @ Out @ Ou	Titans W/L W U W W W W W W W W W W W W W	<b>P/S</b> SSSSSSSSSSSSSSSS <b>16/16</b> <b>P/S</b> SSSSSS	Tot \$ 1 1 1 1 3 1 1 1 3 1 1 3 1 1 3 0 0 1 1 4 1 29 Tot \$ 4 1 1 2 6	<b>Solo</b> <i>J</i> 0 0 0 0 0 1 1 2 0 6 1 0 0 0 0 0 0 0 1 1 2 0 6 1 1 2 0 6 1 1 2 0 6 1 1 1 2 0 6 1 1 1 2 0 6 1 1 1 2 0 6 1 1 1 2 0 6 1 1 1 2 0 6 1 1 1 2 0 6 1 1 1 2 0 6 1 1 1 2 0 6 1 1 1 2 0 6 1 1 1 2 0 6 1 1 1 2 0 0 1 1 1 2 0 0 0 0 0 1 1 1 1 2 0 0 0 0 0 0 0 1 1 1 0 0 0 0 0 0 0 0 0 0 0 0 0	Asst 1 1 1 0 0 0 1 1 1 1 2 0 0 0 1 1 1 0 0 1 1 1 0 0 1 1 1 0 0 0 1 1 1 1 0 0 0 0 1 1 1 1 1 0 0 0 0 0 1 1 1 1 1 0 0 0 0 0 0 0 0 1 1 1 1 1 0 0 0 0 0 0 0 0 0 0 1 1 1 1 1 1 0 0 0 0 0 0 0 0 1 1 1 1 1 1 1 1 0 0 0 0 0 0 0 1	Sk           0.0	- Yds 0.0 0.0 0.0 0.0 0.0 0.0 0.0 0.0 0.0 0.	QBP 1 0 0 0 1 2 1 2 0 0 0 0 0 0 0 0 0 0 0 0 0	TFL           0	Int - 0 0 0 0 0 0 0 0 0 0 0 0 0 0 0 0 0 0 0	Yds 0 0 0 0 0 0 0 0 0 0 0 0 0 0 0 0 0 0 0	-TD 0 0 0 0 0 0 0 0 0 0 0 0 0 0 0 0 0 0 0	PD 0 0 0 0 0 0 0 0 0 0 0 0 0 0 0 0 0 0 0	FF 0 0 0 0 0 0 0 0 0 0 0 0 0 0 0 0 0 0	FR - 0 0 0 0 0 0 0 0 0 0 0 0 0 0 0 0 0 0 0	Yds 0 0 0 0 0 0 0 0 0 0 0 0 0 0 0 0 0 0 0	SpT 0 0 0 0 0 0 0 0 0 0 0 0 0 0 0 0 0 0 0
2016 Ter Date Sept 11 Sept 13 Sept 25 Oct 2 Oct 9 Oct 16 Oct 23 Oct 27 Nov 6 Nov 13 Nov 20 Nov 27 Dec 11 Dec 18 Dec 24 Jan 1 Totals 2017 Ter Date Sept 10 Sept 10 Sept 10 Sept 12 Oct 8 Sept 10 Sept 12 Sept 10 Sept 12 Oct 8 Sept 10 Sept 11 Sept 12 Sept 10 Sept 12 Sept 12	Opp Min @ Det Oak @ Hou @ Mia Cle Ind Jax @ SD GB @ Ind @ Chi Den @ KC @ Jax Hou Oak @ Jax Sea @ Jau Sea @ Jau Q Jau Q Jau Oak @ Jau @ SD Og Do SD Og Do SD Og Do SD Og Do SD Og SD SD SD Og SD Og SD SD Og SD SD Og SD SD Og SD SD SD SD SD SD SD SD	Titans W/L W U W W W W W W W W W W W W W	P/S           S	Tot \$ 1 1 1 1 1 1 1 1 1 1 1 1 1 1 1 1 1 1 1	<b>Solo</b> <i>J</i> 0 0 0 0 0 3 1 1 2 0 6 1 0 0 0 0 0 0 0 3 1 1 2 0 6 1 1 2 0 6 1 1 2 0 6 1 1 1 2 0 6 1 1 1 2 0 6 1 1 1 2 0 6 1 1 1 2 0 6 1 1 1 2 0 6 1 1 1 2 0 6 1 1 1 2 0 6 1 1 1 2 0 6 1 1 1 2 0 6 1 1 1 2 0 0 1 1 1 2 0 0 0 0 1 1 1 2 0 0 0 0 1 1 1 2 0 0 0 0 0 0 1 1 1 1 2 0 0 0 0 0 0 0 0 0 0 0 0 0	Asst 1 1 1 0 0 0 1 1 1 2 0 0 1 1 1 0 1 1 1 2 0 0 1 1 1 2 0 0 1 1 1 1 2 0 0 0 1 1 1 1 2 0 0 0 1 1 1 1 2 0 0 0 1 1 1 1 2 0 0 0 1 1 1 1 2 0 0 0 1 1 1 1 2 0 0 0 1 1 1 1 2 0 0 0 1 1 1 1 2 0 0 0 1 1 1 1 2 0 0 0 1 1 1 1 2 0 0 0 1 1 1 1 2 0 0 0 1 1 1 1 2 0 0 0 1 1 1 1 2 0 0 0 1 1 1 1 2 0 0 0 1 1 1 1 0 0 0 0 1 1 1 0 0 0 0 1 1 1 0 0 0 0 0 1 1 1 0 0 0 0 0 1 1 1 0 0 0 0 0 1 1 1 0 0 0 0 0 0 0 0 0 0 0 0 0	Sk           0.0	- Yds 0.0 0.0 0.0 0.0 0.0 0.0 0.0 0.0 0.0 0.	QBP 1 0 0 0 0 1 1 2 2 0 0 0 0 0 0 0 0 0 0 0 0 0	TFL 0 0 0 1 0 0 0 0 0 0 0 0 0 0 0 0 0 0 0	Int - 0 0 0 0 0 0 0 0 0 0 0 0 0 0 0 0 0 0 0	Yds 0 0 0 0 0 0 0 0 0 0 0 0 0 0 0 0 0 0 0	-TD 0 0 0 0 0 0 0 0 0 0 0 0 0 0 0 0 0 0 0	PD 0 0 0 0 0 0 0 0 0 0 0 0 0 0 0 0 0 0 0	FF 0 0 0 0 0 0 0 0 0 0 0 0 0 0 0 0 0 0	FR - 0 0 0 0 0 0 0 0 0 0 0 0 0 0 0 0 0 0 0	Yds 0 0 0 0 0 0 0 0 0 0 0 0 0 0 0 0 0 0 0	SpT         0           0         0         0           0         0         0         0           0         0         0         0         0           0         0         0         0         0         0           0
2016 Ter Date Sept 11 Sept 13 Sept 25 Oct 2 Oct 9 Oct 16 Oct 23 Oct 27 Nov 6 Nov 73 Nov 20 Nov 77 Dec 11 Dec 18 Dec 24 Jan 1 Totals 2017 Ter Date Sept 10 Sept 10 Sept 10 Sept 24 Oct 8 Oct 27 Oct 9 Nov 6 Nov 73 Nov 20 Nov 7 Dec 11 Dec 18 Dec 24 Jan 1 Sept 25 Oct 20 Nov 6 Nov 7 Dec 11 Dec 18 Oct 27 Oct 9 Nov 6 Nov 7 Dec 11 Dec 18 Dec 24 Jan 1 Sept 12 Sept 25 Oct 20 Nov 6 Nov 7 Dec 11 Dec 18 Dec 24 Jan 1 Sept 10 Sept 12 Sept 25 Oct 20 Nov 6 Nov 7 Dec 11 Dec 18 Dec 24 Jan 1 Sept 10 Sept 10 Sept 10 Sept 11 Sept 25 Oct 20 Nov 6 Nov 7 Dec 11 Dec 18 Dec 24 Jan 1 Sept 10 Sept	Opp Min @ Det Oak @ Hou @ Ge @ Jax @ SD GB @ Ind @ Chi Den @ KC @ Jax Hou Oak @ Jax Sea @ Hou @ Chi @ Det Den @ Hou @ Mia @ SD Chi @ Jax SD Chi @ SD Chi @ Jax SD Chi @ Jax SD Chi SD ChiSD ChiChiSD ChiChiSD ChiSD ChiChiChiSD Chi	Titans W/L W W W W W W W W W W W W W	P/S         S	<b>Tot s</b> 1 1 1 1 1 3 1 1 3 1 1 3 1 1 3 1 1 3 1 7 3 0 0 1 1 1 3 1 7 3 0 0 0 1 1 <b>1</b> <b>1</b> <b>3</b> 1 7 <b>3</b> 0 0 0 1 <b>1</b> <b>1</b> <b>3</b> <b>1</b> <b>7</b> <b>3</b> 0 0 <b>1</b> <b>1</b> <b>1</b> <b>1</b> <b>1</b> <b>3</b> <b>1</b> <b>7</b> <b>3</b> <b>0</b> <b>0</b> <b>1</b> <b>1</b> <b>1</b> <b>1</b> <b>2</b> <b>9</b> <b>1</b> <b>1</b> <b>1</b> <b>1</b> <b>1</b> <b>1</b> <b>1</b> <b>1</b>	<b>Solo</b> 0 0 0 0 0 3 1 1 2 0 6 1 0 0 0 0 0 0 0 0 1 1 <b>1</b> 2 0 6 1 1 2 0 6 1 1 2 0 6 1 1 2 0 6 1 1 2 0 6 1 1 2 0 6 1 1 2 0 6 1 1 2 0 6 1 1 2 0 6 1 1 1 2 0 6 1 1 1 2 0 6 1 1 1 2 0 6 1 1 1 2 0 6 1 1 1 2 0 0 0 1 1 1 2 0 0 0 0 1 1 1 2 0 0 0 0 1 1 1 2 0 0 0 0 0 0 1 1 1 2 0 0 0 0 0 0 0 0 0 0 0 0 0	Asst 1 1 1 0 0 0 1 1 1 2 0 0 1 1 1 0 1 1 1 0 1 1 1 2 0 0 1 1 1 2 0 0 0 1 1 1 2 0 0 0 1 1 1 1 2 0 0 0 1 1 1 1 2 0 0 0 1 1 1 1 2 0 0 0 1 1 1 1 2 0 0 0 1 1 1 1 2 0 0 0 1 1 1 1 2 0 0 0 1 1 1 1 2 0 0 0 1 1 1 1 2 0 0 0 1 1 1 1 2 0 0 0 1 1 1 1 2 0 0 0 1 1 1 1 2 0 0 0 1 1 1 1 2 0 0 0 1 1 1 1 0 0 0 1 1 1 0 0 0 1 1 1 0 0 0 1 1 1 0 0 0 1 1 1 0 0 0 1 1 1 0 0 0 1 1 1 0 0 0 1 1 1 0 0 0 0 1 1 1 0 0 0 0 0 0 1 1 1 0 0 0 0 0 0 1 1 1 0 0 0 0 0 1 1 1 0 0 0 0 1 1 1 0 0 0 0 0 0 0 0 0 0 0 0 0	Sk           0.0	- Yds 0.0 0.0 0.0 0.0 0.0 0.0 0.0 0.0 0.0 0.	QBP 1 0 0 0 0 1 1 0 2 1 1 2 0 0 0 0 0 0 0 0 0 0 0 0 0	TFL 0 0 0 0 0 0 0 0 0 0 0 0 0 0 0 0 0 0 0	Int - 0 0 0 0 0 0 0 0 0 0 0 0 0 0 0 0 0 0 0	Yds 0 0 0 0 0 0 0 0 0 0 0 0 0 0 0 0 0 0 0	-TD 0 0 0 0 0 0 0 0 0 0 0 0 0 0 0 0 0 0 0	PD 0 0 0 0 0 0 0 0 0 0 0 0 0 0 0 0 0 0 0	FF 0 0 0 0 0 0 0 0 0 0 0 0 0 0 0 0 0 0	<b>FR</b> -000000000000000000000000000000000000	Yds 0 0 0 0 0 0 0 0 0 0 0 0 0 0 0 0 0 0 0	SpT 0 0 0 0 0 0 0 0 0 0 0 0 0 0 0 0 0 0 0
2016 Ter Date Sept 11 Sept 18 Sept 25 Oct 2 Oct 9 Oct 16 Oct 23 Oct 27 Nov 6 Nov 7 Nov 6 Nov 13 Nov 20 Nov 27 Dec 11 Dec 18 Dec 24 Jan 1 Totals 2017 Ter Date Sept 10 Sept 10 Sept 10 Sept 24 Oct 1 Oct 8 Oct 22 Nov 5	Opp Min @ Det Oak @ Hou @ Ga @ SD GB @ SD GB @ Chi Den @ KC @ Jax Hou messee Opp Oak @ Jau Sea @ Hou @ Jax Hou Mia @ SD Cle Ind @ SD Cle @ Ind @ SD Cle @ Jax # Out @ Jax @ SD Cle @ Jax @ SD Cle @ Jax @ SD Cle @ Jax @ Ind @ Cle @ Jax @ Ind @ Cle @ Jax @ Ind @ Cle @ Jax @ Ind @ Cle B Ind @ Cle	Titans W/L W U W W W W W W W W W W V W W V U W W U U W W W U U W W U U W W W U U W W W W W W W W W W W W W	P/S           S	Tot \$ 1 1 1 1 1 1 1 1 1 1 1 1 1 1 1 1 1 1 1	<b>Solo</b> <i>i</i> 0 0 0 0 3 1 1 2 0 6 1 0 0 0 0 0 3 1 1 2 0 6 1 0 0 0 0 3 1 1 2 0 6 1 1 2 0 6 1 1 1 2 0 6 1 1 1 2 0 6 1 1 1 2 0 6 1 1 1 2 0 6 1 1 1 2 0 6 1 1 1 2 0 6 1 1 1 2 0 0 0 0 0 0 0 0 0 0 0 0 0	Asst 1 1 1 0 0 0 1 1 1 2 0 0 1 1 1 2 0 0 1 1 1 2 0 0 1 1 1 2 0 0 1 1 1 2 0 0 1 1 1 2 0 0 1 1 1 2 0 0 1 1 1 2 0 0 0 1 1 1 2 0 0 0 1 1 1 1 2 0 0 0 1 1 1 1 2 0 0 0 1 1 1 1 2 0 0 0 1 1 1 1 2 0 0 0 1 1 1 1 2 0 0 0 1 1 1 1 2 0 0 0 1 1 1 1 1 2 0 0 0 1 1 1 1 0 0 0 1 1 1 1 0 0 1 1 1 1 0 0 0 1 1 1 1 0 0 1 1 1 0 0 1 1 1 0 0 1 1 1 0 0 1 1 1 0 0 1 1 1 0 0 1 1 1 0 0 1 1 1 0 0 1 1 1 0 0 1 1 1 0 0 1 1 1 0 0 1 1 1 0 0 1 1 1 0 0 1 1 1 0 1 1 1 0 1 1 1 0 1 1 1 0 1 1 1 0 1 1 1 1 0 1 1 1 1 1 1 1 1 1 1 1 1 1	Sk           0.0	- Yds 0.0 0.0 0.0 0.0 0.0 0.0 0.0 0.0 0.0 0.	QBP 1 0 0 0 1 2 1 2 1 2 0 0 0 0 0 0 0 0 0 0 0 0 0	TFL 0 0 0 0 0 0 0 0 0 0 0 0 0 0 0 0 0 0 0	Int - 0 0 0 0 0 0 0 0 0 0 0 0 0 0 0 0 0 0 0	Yds 0 0 0 0 0 0 0 0 0 0 0 0 0 0 0 0 0 0 0	-TD 0 0 0 0 0 0 0 0 0 0 0 0 0 0 0 0 0 0 0	PD 0 0 0 0 0 0 0 0 0 0 0 0 0 0 0 0 0 0 0	FF 0 0 0 0 0 0 0 0 0 0 0 0 0 0 0 0 0 0	FR - 0 0 0 0 0 0 0 0 0 0 0 0 0 0 0 0 0 0 0	Yds 0 0 0 0 0 0 0 0 0 0 0 0 0 0 0 0 0 0 0	<b>SpT</b> 0 0 0 0 0 0 0 0 0 0 0 0 0 0 0 0 0 0 0
2016 Ter Date Sept 11 Sept 18 Sept 25 Oct 2 Oct 9 Oct 16 Oct 23 Nov 6 Nov 13 Nov 20 Nov 27 Dec 11 Dec 18 Dec 24 Jan 1 Totals 2017 Ter Date Sept 10 Sept 10 Sept 10 Sept 12 Oct 8 Oct 2 Sept 25 Oct 2 Nov 5 Sept 25 Oct 2 Nov 5 Sept 10 Sept 12 Oct 16 Oct 23 Nov 20 Nov 27 Dec 11 Dec 18 Dec 24 Jan 1 Oct 16 Oct 20 Nov 27 Dec 11 Dec 18 Dec 24 Jan 1 Oct 18 Dec 24 Date Sept 10 Sept 10 Sept 10 Sept 25 Dec 10 Dec 10 Dec 11 Dec 18 Dec 24 Dec 10 Dec	Opp Min @ Det Oak @ Hou @ Ge @ Jax @ SD GB @ Ind @ Chi Den @ KC @ Jax Hou Oak @ Jax Sea @ Hou @ Chi @ Det Den @ Hou @ Mia @ SD Chi @ Jax SD Chi @ SD Chi @ Jax SD Chi @ Jax SD Chi SD ChiSD ChiChiSD ChiChiSD ChiSD ChiChiChiSD Chi	Titans W/L W W W W W W W W W W W W W	P/S         S	<b>Tot s</b> 1 1 1 1 1 3 1 1 3 1 1 3 1 1 3 1 1 3 1 7 3 0 0 1 1 1 3 1 7 3 0 0 0 1 1 <b>1</b> <b>1</b> <b>3</b> 1 7 <b>3</b> 0 0 0 1 <b>1</b> <b>1</b> <b>3</b> <b>1</b> <b>7</b> <b>3</b> 0 0 <b>1</b> <b>1</b> <b>1</b> <b>1</b> <b>1</b> <b>3</b> <b>1</b> <b>7</b> <b>3</b> <b>0</b> <b>0</b> <b>1</b> <b>1</b> <b>1</b> <b>1</b> <b>2</b> <b>9</b> <b>1</b> <b>1</b> <b>1</b> <b>1</b> <b>1</b> <b>1</b> <b>1</b> <b>1</b>	<b>Solo</b> 0 0 0 0 0 3 1 1 2 0 6 1 0 0 0 0 0 0 0 0 1 1 <b>1</b> 2 0 6 1 1 2 0 6 1 1 2 0 6 1 1 2 0 6 1 1 2 0 6 1 1 2 0 6 1 1 2 0 6 1 1 2 0 6 1 1 2 0 6 1 1 1 2 0 6 1 1 1 2 0 6 1 1 1 2 0 6 1 1 1 2 0 6 1 1 1 2 0 0 0 1 1 1 2 0 0 0 0 1 1 1 2 0 0 0 0 1 1 1 2 0 0 0 0 0 0 1 1 1 2 0 0 0 0 0 0 0 0 0 0 0 0 0	Asst 1 1 1 0 0 0 1 1 1 2 0 0 1 1 1 0 <b>1</b> 1 1 2 0 0 1 1 1 2 0 0 1 1 1 2 0 0 0 1 1 1 1 2 0 0 0 1 1 1 1 2 0 0 0 1 1 1 1 2 0 0 0 1 1 1 1 2 0 0 0 1 1 1 1 2 0 0 0 1 1 1 1 2 0 0 0 1 1 1 1 2 0 0 0 1 1 1 1 2 0 0 0 1 1 1 1 2 0 0 0 1 1 1 1 2 0 0 0 1 1 1 1 2 0 0 0 1 1 1 1 2 0 0 0 1 1 1 1 2 0 0 0 1 1 1 1 0 0 0 1 1 1 1 0 0 0 1 1 1 0 0 0 1 1 1 0 0 1 1 1 0 0 0 1 1 1 0 0 0 1 1 1 0 0 0 1 1 1 0 0 0 1 1 1 0 0 0 0 1 1 1 0 0 0 1 1 1 0 0 1 1 1 0 0 1 1 1 0 0 1 1 1 0 0 1 1 1 0 1 1 1 0 1 1 1 1 1 1 1 1 1 1 1 1 1	Sk           0.0	- Yds 0.0 0.0 0.0 0.0 0.0 0.0 0.0 0.0 0.0 0.	QBP 1 0 0 0 0 1 1 0 2 1 1 2 0 0 0 0 0 0 0 0 0 0 0 0 0	TFL 0 0 0 0 0 0 0 0 0 0 0 0 0 0 0 0 0 0 0	Int - 0 0 0 0 0 0 0 0 0 0 0 0 0 0 0 0 0 0 0	Yds 0 0 0 0 0 0 0 0 0 0 0 0 0 0 0 0 0 0 0	-TD 0 0 0 0 0 0 0 0 0 0 0 0 0 0 0 0 0 0 0	PD 0 0 0 0 0 0 0 0 0 0 0 0 0 0 0 0 0 0 0	FF 0 0 0 0 0 0 0 0 0 0 0 0 0 0 0 0 0 0	<b>FR</b> -000000000000000000000000000000000000	Yds 0 0 0 0 0 0 0 0 0 0 0 0 0 0 0 0 0 0 0	SpT 0 0 0 0 0 0 0 0 0 0 0 0 0 0 0 0 0 0 0
2016 Ter Date Sept 11 Sept 18 Sept 25 Oct 2 Oct 9 Oct 16 Oct 23 Nov 6 Nov 13 Nov 20 Nov 27 Dec 11 Dec 18 Dec 24 Jan 1 Totals 2017 Ter Date Sept 10 Sept 10 Sept 10 Sept 12 Oct 8 Oct 2 Sept 25 Oct 2 Nov 5 Sept 25 Oct 2 Nov 5 Sept 10 Sept 12 Oct 16 Oct 23 Nov 20 Nov 27 Dec 11 Dec 18 Dec 24 Jan 1 Oct 16 Oct 20 Nov 27 Dec 11 Dec 18 Dec 24 Jan 1 Oct 18 Dec 24 Date Sept 10 Sept 10 Sept 10 Sept 25 Dec 10 Dec 10 Dec 11 Dec 18 Dec 24 Dec 10 Dec	Opp Min @ Det Oak @ Hou @ Ga @ SD GB @ SD GB @ Chi Den @ KC @ Jax Hou messee Opp Oak @ Jau Sea @ Hou @ Jax Hou Mia @ SD Cle Ind @ SD Cle @ Ind @ SD Cle @ Jax # Out @ Jax @ SD Cle @ Jax @ SD Cle @ Jax @ SD Cle @ Jax @ Ind @ Cle @ Jax @ Ind @ Cle @ Jax @ Ind @ Cle @ Jax @ Ind @ Cle B Ind @ Cle	Titans W/L W U W W W W W W W W W W V W W V U W W U U W W W U U W W U U W W W U U W W W W W W W W W W W W W	P/S           S	Tot \$ 1 1 1 1 1 1 1 1 1 1 1 1 1 1 1 1 1 1 1	<b>Solo</b> <i>i</i> 0 0 0 0 3 1 1 2 0 6 1 0 0 0 0 0 3 1 1 2 0 6 1 0 0 0 0 3 1 1 2 0 6 1 1 2 0 6 1 1 1 2 0 6 1 1 1 2 0 6 1 1 1 2 0 6 1 1 1 2 0 6 1 1 1 2 0 6 1 1 1 2 0 6 1 1 1 2 0 0 0 0 0 0 0 0 0 0 0 0 0	Asst 1 1 1 0 0 0 1 1 1 2 0 0 1 1 1 2 0 0 1 1 1 2 0 0 1 1 1 2 0 0 1 1 1 2 0 0 1 1 1 2 0 0 1 1 1 2 0 0 1 1 1 2 0 0 0 1 1 1 2 0 0 0 1 1 1 2 0 0 0 1 1 1 1 2 0 0 0 1 1 1 1 2 0 0 0 1 1 1 1 2 0 0 0 1 1 1 1 1 2 0 0 0 1 1 1 1 1 2 0 0 0 1 1 1 1 1 2 0 0 0 1 1 1 1 1 0 0 0 1 1 1 1 0 0 0 1 1 1 1 0 0 0 1 1 1 0 0 1 1 1 0 0 0 1 1 1 0 0 1 1 1 0 0 1 1 1 0 0 1 1 1 0 0 1 1 1 0 0 1 1 1 0 0 1 1 1 0 0 1 1 1 0 0 1 1 1 0 0 1 1 1 0 0 1 1 1 0 0 1 1 1 0 1 1 1 0 1 1 1 0 1 1 1 0 1 1 1 0 1 1 1 1 1 1 1 1 1 1 1 1 1	Sk           0.0	- Yds 0.0 0.0 0.0 0.0 0.0 0.0 0.0 0.0 0.0 0.	QBP 1 0 0 0 1 2 1 2 1 2 0 0 0 0 0 0 0 0 0 0 0 0 0	TFL 0 0 0 0 0 0 0 0 0 0 0 0 0 0 0 0 0 0 0	Int - 0 0 0 0 0 0 0 0 0 0 0 0 0 0 0 0 0 0 0	Yds 0 0 0 0 0 0 0 0 0 0 0 0 0 0 0 0 0 0 0	-TD 0 0 0 0 0 0 0 0 0 0 0 0 0 0 0 0 0 0 0	PD 0 0 0 0 0 0 0 0 0 0 0 0 0 0 0 0 0 0 0	FF 0 0 0 0 0 0 0 0 0 0 0 0 0 0 0 0 0 0	<b>FR</b> -000000000000000000000000000000000000	Yds 0 0 0 0 0 0 0 0 0 0 0 0 0 0 0 0 0 0 0	<b>SpT</b> 0 0 0 0 0 0 0 0 0 0 0 0 0 0 0 0 0 0 0
2016 Ter Date Sept 11 Sept 13 Sept 25 Oct 2 Oct 9 Oct 16 Oct 23 Nov 6 Nov 13 Nov 20 Nov 27 Dec 11 Dec 18 Dec 24 Jan 1 Totals 2017 Ter Date Sept 10 Sept 10 Sept 17 Sept 24 Oct 16 Oct 8 Oct 27 Nov 5 Nov 20 Nov 27 Dec 11 Dec 18 Dec 24 Jan 1 Totals	Opp Min @ Det Oak @ Hou @ Mia Cle Ind Jax @ SD GB @ Ind @ Chi Den @ Chi Den @ Chi Den @ KC @ Jax Hou Oak @ Jax Mia GB @ Det Mia Chi Den @ Hou & GB @ Hou & GB @ Hou & Chi @ Hou @ Chi @ Hou @ Hou @ Chi @ Hou @ Chi @ Hou @ Chi @ Hou @ Chi @ Hou @ Chi @ Chi @ Hou @ Chi @ Ch	Titans W/L W W W W W W W W W W W W W	P/S           S	Tot \$ 1 1 1 1 1 1 1 1 1 1 1 1 1 1 1 1 1 1 1	<b>Solo</b> 0 0 0 0 0 0 1 1 2 0 0 0 0 0 0 0 0 0 0 0 1 1 2 0 0 1 1 2 0 0 1 1 2 0 0 1 1 2 0 0 1 1 2 0 0 1 1 2 0 0 0 1 1 2 0 0 0 1 1 2 0 0 0 1 1 2 0 0 0 0 1 1 1 2 0 0 0 0 0 1 1 0 0 0 0 0 0 0 0 0 0 0 0 0	Asst 1 1 1 0 0 0 1 1 1 2 0 0 1 1 1 0 0 1 1 1 0 0 1 1 1 2 0 0 1 1 1 2 0 0 1 1 1 2 0 0 1 1 1 2 0 0 1 1 1 2 0 0 1 1 1 2 0 0 1 1 1 2 0 0 1 1 1 1 2 0 0 0 1 1 1 1 2 0 0 0 1 1 1 1 2 0 0 0 1 1 1 1 2 0 0 0 1 1 1 1 1 2 0 0 0 1 1 1 1 2 0 0 0 1 1 1 1 1 1 2 0 0 0 1 1 1 1 0 0 0 1 1 1 1 0 0 0 1 1 1 1 0 0 1 1 1 0 0 1 1 1 0 0 1 1 1 0 0 1 1 1 0 0 1 1 1 0 0 1 1 1 0 0 1 1 1 0 0 1 1 1 0 0 1 1 1 0 0 1 1 1 0 0 1 1 1 0 0 1 1 1 0 0 1 1 0 1 1 0 0 1 1 0 1 1 0 0 1 1 1 0 0 1 1 1 0 0 1 1 1 0 0 1 1 1 0 1 1 1 1 1 1 1 1 1 1 1 1 1	Sk           0.0	- Yds 0.0 0.0 0.0 0.0 0.0 0.0 0.0 0.0 0.0 0.	QBP 1 0 0 0 0 0 1 2 2 1 2 0 0 0 0 0 1 0 0 0 0 0 0 0 0 0 0 0 0 0	TFL 0 0 0 1 0 0 0 0 0 0 0 0 0 0 0 0 0 0 0	Int - 0 0 0 0 0 0 0 0 0 0 0 0 0 0 0 0 0 0 0	Yds 0 0 0 0 0 0 0 0 0 0 0 0 0 0 0 0 0 0 0	-TD 0 0 0 0 0 0 0 0 0 0 0 0 0 0 0 0 0 0 0	PD 0 0 0 0 0 0 0 0 0 0 0 0 0 0 0 0 0 0 0	FF 0 0 0 0 0 0 0 0 0 0 0 0 0 0 0 0 0 0	<b>FR</b> - 0 0 0 0 0 0 0 0 0 0 0 0 0 0 0 0 0 0 0	Yds 0 0 0 0 0 0 0 0 0 0 0 0 0 0 0 0 0 0 0	SpT 0 0 0 0 0 0 0 0 0 0 0 0 0 0 0 0 0 0 0
2016 Ter Date Sept 11 Sept 13 Sept 25 Oct 2 Oct 9 Oct 16 Oct 23 Oct 27 Nov 6 Nov 13 Nov 20 Nov 27 Dec 11 Dec 18 Dec 24 Jan 1 Totals 2017 Ter Date Sept 10 Sept 17 Sept 24 Oct 16 Oct 8 Oct 27 Nov 5 Nov 5 Nov 12 Nov 5 Nov 26	Opp Min @ Det Oak @ Hou @ Mia Cle Ind Jax @ SD GB @ Ind @ Chi Den @ KC @ Jax Hou Oak @ Jax Sea @ Hou Oak @ Jax Bal Cin @ Mia Chi Den @ Chi @ SD CB @ SD CB @ SD CB @ SD CB @ SD CC @ SD CC SD CC @ SD CC @ SD CC @ SD CC CC @ SD CC CC @ SD CC @ SD CC CC @ SD CC CC CC @ SD CC CC CC CC CC CC CC CC CC CC CC CC CC	Titans W/L W U W W W W W W W W W W W W W	P/S         S	<b>Tot 5</b> 1 1 1 1 1 3 1 1 3 1 1 3 1 1 3 1 1 3 1 1 3 1 1 3 1 1 3 1 1 3 1 1 3 1 1 3 1 1 3 1 1 3 1 1 3 1 1 3 1 1 3 1 7 3 0 0 0 1 1 1 2 9 <b>Tot 55</b> <b>Tot 55</b> <b></b>	Solo ) 0 0 0 0 0 1 1 2 0 0 0 0 0 0 0 0 0 0 0 0 1 1 2 0 0 0 1 1 2 0 0 1 1 2 0 0 1 1 2 0 0 1 1 2 0 0 0 1 1 2 0 0 0 1 1 2 0 0 0 0 1 1 2 0 0 0 0 0 1 1 2 0 0 0 0 0 0 0 0 0 0 0 0 0	Asst 1 1 1 0 0 0 1 1 1 2 0 0 1 1 1 0 1 1 1 0 1 1 1 0 0 1 1 1 1 2 0 0 0 1 1 1 1 1 2 0 0 0 0 0 1 1 1 1 1 1 1 1 1 1 1 1 1	Sk           0.0	- Yds 0.0 0.0 0.0 0.0 0.0 0.0 0.0 0.0 0.0 0.	QBP 1 0 0 0 0 0 1 2 2 1 2 0 0 0 0 0 1 0 0 0 0 0 0 0 0 0 0 0 0 0	TFL 0 0 0 0 0 0 0 0 0 0 0 0 0 0 0 0 0 0 0	Int - 0 0 0 0 0 0 0 0 0 0 0 0 0 0 0 0 0 0 0	Yds 0 0 0 0 0 0 0 0 0 0 0 0 0 0 0 0 0 0 0	-TD 0 0 0 0 0 0 0 0 0 0 0 0 0 0 0 0 0 0 0	PD 0 0 0 0 0 0 0 0 0 0 0 0 0 0 0 0 0 0 0	FF 0 0 0 0 0 0 0 0 0 0 0 0 0 0 0 0 0 0	<b>FR</b> - 0 0 0 0 0 0 0 0 0 0 0 0 0 0 0 0 0 0 0	Yds 0 0 0 0 0 0 0 0 0 0 0 0 0 0 0 0 0 0 0	SpT 0 0 0 0 0 0 0 0 0 0 0 0 0 0 0 0 0 0 0
2016 Ter Date Sept 11 Sept 13 Sept 25 Oct 2 Oct 9 Oct 16 Oct 23 Oct 27 Nov 6 Nov 13 Nov 20 Nov 77 Dec 11 Dec 18 Dec 24 Jan 1 Totals 2017 Ter Date Sept 10 Sept 10 Sept 17 Sept 24 Oct 16 Oct 22 Nov 5 Nov 12 Nov 13 Nov 20 Nov 27 Dec 11 Dec 18 Dec 18 Dec 19 Sept 10 Sept 10 S	Opp Min @ Det Oak @ Hou @ Mia Cle Ind Jax @ SD GB @ Ind @ Chi Den @ KC @ Jax Hou Oak @ Jax Sea @ Hou @ Mia Ind @ Cle Bal Cin @ Cle Bal Cin @ Mia	Titans W/L W W W W W W W W W W W W W	P/S           S	<b>Tot 5</b> 1 1 1 1 3 0 0 0 1 1 1 3 1 2 9 <b>Tot 55</b> <b>Tot 55</b> <b>To</b>	<b>Solo</b> 0 0 0 0 3 1 1 2 0 6 1 0 0 0 0 0 0 0 1 1 <b>1</b> 2 0 6 1 0 0 0 0 3 1 1 2 0 6 1 1 0 0 0 1 1 1 2 0 0 0 1 1 1 2 0 0 0 1 1 1 2 0 0 0 1 1 1 2 0 0 0 0 0 1 1 1 2 0 0 0 0 0 1 1 1 2 0 0 0 0 0 0 0 1 1 1 0 0 0 0 0 0 0 0 0 0 0 0 0	Asst 1 1 1 1 0 0 0 1 1 1 2 0 0 1 1 1 2 0 0 1 1 1 2 0 0 1 1 1 2 0 0 0 1 1 1 2 0 0 0 1 1 1 2 0 0 0 1 1 1 2 0 0 0 1 1 1 2 0 0 0 1 1 1 2 0 0 0 1 1 1 2 0 0 0 1 1 1 1 2 0 0 0 1 1 1 1 2 0 0 0 1 1 1 1 2 0 0 0 1 1 1 1 2 0 0 0 1 1 1 1 2 0 0 0 1 1 1 1 2 1 1 1 1 1 2 1 1 1 1 1 1 1 1 1 1 1 1 1	Sk           0.0      <	- Yds 0.0 0.0 0.0 0.0 0.0 0.0 0.0 0.	QBP 1 1 0 0 0 0 1 1 2 0 0 0 1 1 2 0 0 0 0 0 0 0 0 0 0 0 0 0	TFL 0 0 0 0 0 0 0 0 0 0 0 0 0 0 0 0 0 0 0	Int - 0 0 0 0 0 0 0 0 0 0 0 0 0 0 0 0 0 0 0	Yds 0 0 0 0 0 0 0 0 0 0 0 0 0 0 0 0 0 0 0	-TD 0 0 0 0 0 0 0 0 0 0 0 0 0 0 0 0 0 0 0	PD 0 0 0 0 0 0 0 0 0 0 0 0 0 0 0 0 0 0 0	FF 0 0 0 0 0 0 0 0 0 0 0 0 0 0 0 0 0 0	FR - 0 0 0 0 0 0 0 0 0 0 0 0 0 0 0 0 0 0 0	Yds 0 0 0 0 0 0 0 0 0 0 0 0 0 0 0 0 0 0 0	SpT         0           0         0         0           0         0         0         0           0         0         0         0         0           0         0         0         0         0         0           0
2016 Ter Date Sept 11 Sept 13 Sept 25 Oct 2 Oct 9 Oct 16 Oct 23 Oct 27 Nov 6 Nov 13 Nov 20 Nov 27 Dec 11 Dec 18 Dec 24 Jan 1 Totals 2017 Ter Date Sept 10 Sept 17 Sept 24 Oct 16 Oct 8 Oct 27 Nov 5 Nov 5 Nov 12 Nov 5 Nov 26	Opp Min @ Det Oak @ Hou @ Mia Cle Ind Jax @ SD GB @ Ind @ Chi Den @ KC @ Jax Hou Oak @ Jax Sea @ Hou Oak @ Jax Bal Cin @ Mia Chi Den @ Chi @ SD CB @ SD CB @ SD CB @ SD CB @ SD CC @ SD CC SD CC @ SD CC @ SD CC @ SD CC CC @ SD CC CC @ SD CC @ SD CC CC @ SD CC CC CC @ SD CC CC CC CC CC CC CC CC CC CC CC CC CC	Titans W/L W W W W W W W W W W W W W	P/S           S	<b>Tot 5</b> 1 1 1 1 3 0 0 0 1 1 1 3 1 2 9 <b>Tot 55</b> <b>Tot 55</b> <b>To</b>	<b>Solo</b> 0 0 0 0 3 1 1 2 0 6 1 0 0 0 0 0 0 0 1 1 <b>1</b> 2 0 6 1 0 0 0 0 3 1 1 2 0 6 1 1 0 0 0 1 1 1 2 0 0 0 1 1 1 2 0 0 0 1 1 1 2 0 0 0 1 1 1 2 0 0 0 0 0 1 1 1 2 0 0 0 0 0 1 1 1 2 0 0 0 0 0 0 0 1 1 1 0 0 0 0 0 0 0 0 0 0 0 0 0	Asst 1 1 1 1 0 0 0 1 1 1 2 0 0 1 1 1 2 0 0 1 1 1 2 0 0 1 1 1 2 0 0 0 1 1 1 2 0 0 0 1 1 1 2 0 0 0 1 1 1 2 0 0 0 1 1 1 2 0 0 0 1 1 1 2 0 0 0 1 1 1 2 0 0 0 1 1 1 1 2 0 0 0 1 1 1 1 2 0 0 0 1 1 1 1 2 0 0 0 1 1 1 1 2 0 0 0 1 1 1 1 2 0 0 0 1 1 1 1 2 1 1 1 1 2 1 1 1 1 1 1 1 1 1 1 1 1 1	Sk           0.0      <	- Yds 0.0 0.0 0.0 0.0 0.0 0.0 0.0 0.0 0.0 0.	QBP 1 1 0 0 0 0 1 1 2 0 0 0 1 1 2 0 0 0 0 0 0 0 0 0 0 0 0 0	TFL 0 0 0 0 0 0 0 0 0 0 0 0 0 0 0 0 0 0 0	Int - 0 0 0 0 0 0 0 0 0 0 0 0 0 0 0 0 0 0 0	Yds 0 0 0 0 0 0 0 0 0 0 0 0 0 0 0 0 0 0 0	-TD 0 0 0 0 0 0 0 0 0 0 0 0 0 0 0 0 0 0 0	PD 0 0 0 0 0 0 0 0 0 0 0 0 0 0 0 0 0 0 0	FF 0 0 0 0 0 0 0 0 0 0 0 0 0 0 0 0 0 0	FR - 0 0 0 0 0 0 0 0 0 0 0 0 0 0 0 0 0 0 0	Yds 0 0 0 0 0 0 0 0 0 0 0 0 0 0 0 0 0 0 0	SpT         0           0         0         0           0         0         0         0           0         0         0         0         0           0         0         0         0         0         0           0
2016 Tei Date Sept 11 Sept 118 Sept 25 Oct 2 Oct 9 Oct 16 Oct 23 Oct 27 Nov 6 Nov 7 Nov 6 Nov 73 Nov 20 Nov 27 Dec 11 Dec 18 Dec 24 Jan 1 Totals 2017 Tei Date Sept 10 Sept 10 Sept 10 Sept 10 Sept 24 Oct 8 Oct 16 Oct 22 Nov 5 Nov 12 Nov 26 Sept 20 Sept 20	Opp Min @ Det Oak @ Hou @ Mia Cle Ind Jax @ SD GB @ Ind @ Chi Den @ KC @ Jax Hou Oak @ Jax Sea @ Hou @ Mia Ind @ Cle Bal Cin @ Cle Bal Cin @ Mia	Titans W/L W W W W W W W W W W W W W	P/S           S	Tot \$ 1 1 1 1 3 1 1 1 3 1 1 1 3 0 0 0 1 1 1 2 9 Tot \$ 4 1 1 2 6 3 6 3 0 2 5 3 0	<b>Solo</b> 0 0 0 0 3 1 1 2 0 0 0 0 0 0 0 0 0 0 0 0 0	Asst 1 1 1 0 0 0 1 1 1 2 0 0 1 1 1 0 1 1 0 1 1 0 1 1 0 1 1 1 0 0 0 1 1 1 2 0 0 0 1 1 1 2 0 0 0 1 1 1 2 0 0 0 1 1 1 2 0 0 0 1 1 1 2 0 0 0 1 1 1 2 0 0 0 1 1 1 2 0 0 0 1 1 1 2 0 0 0 1 1 1 2 0 0 0 1 1 1 1 2 0 0 0 1 1 1 1 0 0 1 1 1 1 0 0 1 1 1 0 0 1 1 1 0 0 1 1 1 0 0 1 1 1 0 0 1 1 1 0 0 1 1 1 0 0 1 1 1 0 0 1 1 0 1 0 1 0 1 1 0 1 0 1 1 0 1 0 1 1 0 0 1 1 0 1 0 1 0 1 1 0 2 2 1 1 0 0 1 1 0 1 0 2 1 1 0 2 2 1 1 0 2 2 1 1 0 2 2 1 1 0 0 2 2 1 1 0 2 2 1 1 0 2 2 1 1 0 2 2 1 1 1 0 2 2 1 1 1 0 2 2 1 1 1 1 1 0 2 2 1 1 1 1 1 1 1 1 1 1 1 1 1	Sk           0.0      <	- Yds 0.0 0.0 0.0 0.0 0.0 0.0 0.0 0.	QBP 1 0 0 0 0 1 2 1 2 0 0 0 0 0 0 0 0 0 0 0 0 0	TFL 0 0 0 0 0 0 0 0 0 0 0 0 0 0 0 0 0 0 0	Int - 0 0 0 0 0 0 0 0 0 0 0 0 0 0 0 0 0 0 0	Yds 0 0 0 0 0 0 0 0 0 0 0 0 0 0 0 0 0 0 0	-TD 0 0 0 0 0 0 0 0 0 0 0 0 0 0 0 0 0 0 0	PD 0 0 0 0 0 0 0 0 0 0 0 0 0 0 0 0 0 0 0	FF 0 0 0 0 0 0 0 0 0 0 0 0 0 0 0 0 0 0	FR - 0 0 0 0 0 0 0 0 0 0 0 0 0 0 0 0 0 0 0	Yds 0 0 0 0 0 0 0 0 0 0 0 0 0 0 0 0 0 0 0	<b>SpT</b> 0 0 0 0 0 0 0 0 0 0 0 0 0

Date	nessee 1 Opp	W/L	P/S	Tot S	Solo /	Asst	Sk	- Yds	QBP	TFL	Int-	Yds	-TD	PD	FF	FR-	Yds	Sp
Sept 9	@ Mia	L	S	2	1	1	0.0	0.0	1	0	0	0	0	0	0	0	0	
Sept 16	Hou	W	S	2	1	1	0.0	0.0	2	0	0	0	0	0	0	0	0	
Sept 23	@ Jax	W	S	1	1	0	0.0	0.0	0	0	0	0	0	0	0	0	0	
Sept 30	Phi	W	S	2	2	0	0.0	0.0	3	0	0	0	0	0	0	0	0	
Oct 7	@ Buf	L	S	7	4	3	0.0	0.0	0	2	0	0	0	0	0	0	0	
Oct 14	Bal	Ĺ	S	3	3	0	0.0	0.0	1	1	0	0	0	1	0	0	0	
Oct 21	@ LAC	Ĺ	S	3	1	2	0.0	0.0	1	1	Ũ	0	0	0	0	Ũ	Ő	
Nov 5	@ Dal	Ŵ	S	1	0	1	0.0	0.0	1	0	0	0	0	0	0	0	0	
	0		S															
Nov 11	NE	W		2	1	1	0.0	0.0	0	0	0	0	0	0	0	0	0	
Nov 18	@ Ind	L	S	0	0	0	0.0	0.0	0	0	0	0	0	0	0	0	0	
Nov 26	@ Hou	L	S	3	0	3	0.0	0.0	1	0	0	0	0	0	0	0	0	
Dec 2	NYJ	W	S	3	1	2	0.0	0.0	0	0	0	0	0	0	0	0	0	
Dec 6	Jax	W	S	3	1	2	0.0	0.0	2	0	0	0	0	0	0	0	0	
Dec 16	@ NYG	W	S	2	0	2	0.0	0.0	1	0	0	0	0	0	0	0	0	
Dec 22	Was	W	S	3	1	2	0.0	0.0	0	0	0	0	0	0	0	0	0	
Dec 30	Ind	L	S	2	2	0	0.0	0.0	1	0	0	0	0	0	0	0	0	
Totals		9-7	16/16	39	19	20	0.0	0.0	14	4	0	0	0	1	0	0	0	
2010 Tor	nessee 1	Titane																
Date	Opp	W/L	P/S	Tot S	Solo A	Asst	Sk	- Yds	QBP	TFL	Int -	Yds	-TD	PD	FF	FR-	Yds	Sp
Sept 8	@ Cle	W	S	3	2	1	0.0	0.0	1	1	0	0	0	0	0	0	0	
Sept 15	Ind	L	S	6	5	1	0.0	0.0	0	0	0	0	0	0	0	0	0	
Sept 19	@ Jax	Ē	S	2	1	1	0.0	0.0	1	Ő	Ũ	Ő	Ő	0	Ő	Õ	Ő	
Sept 29	@ Atl	Ŵ	s	1	0	1	0.0	0.0	4	0	0	0	0	0	0	0	0	
Oct 6	Buf	L	S	3	3	0	1.0	0.0	2	0	0	0	0	0	0	0	0	
Oct 6 Oct 13			s S	2	3 2	0	0.0	0.0		0	0	0	0	0	0	0	0	
	@ Den	L							0									
Oct 20	LAC	W	S	3	2	1	0.0	0.0	4	0	0	0	0	0	0	0	0	
Oct 27	TB	W	S	4	3	1	0.0	0.0	0	0	0	0	0	1	0	0	0	
Nov 3	@ Car	L	S	6	3	3	0.0	0.0	1	0	0	0	0	1	0	0	0	
Nov 10	KC	W	S	3	2	1	0.0	0.0	1	0	0	0	0	0	0	0	0	
Nov 24	Jax	W	S	2	2	0	0.0	0.0	1	0	0	0	0	1	0	0	0	
Dec 1	@ Ind	W	S	3	2	1	0.0	0.0	2	0	0	0	0	0	0	0	0	
Dec 8	@ Oak	W	S	2	1	1	0.0	0.0	1	0	0	0	0	0	0	0	0	
Dec 15	Hou	L	S	5	4	1	0.0	0.0	1	0	0	0	0	0	0	0	0	
Dec 22	NO	L	S	3	1	2	0.0	0.0	1	0	0	0	0	0	0	0	0	
Dec 29	@ Hou	Ŵ	s	2	1	1	0.0	0.0	1	0	0	0	0	0	0	0	0	
Totals	(a) Hou	9-7	16/16	50	34	16	1.0	0.0	21	1	0	0	0	3	0	0	0	
Playoffs		5-1	10/10	50	34	10	1.0	0.0	21	'	U	0	U	5	U	U	U	
•		14/	0	2	4	2	0.0	0.0	0	0	0	0	0	0	٥	٥	0	
Jan 4	@ NE	W	S	3	1	2	0.0	0.0	0	0	0	0	0	0	0	0	0	
Jan 11	@ Bal	W	S	2	1	1	0.0	0.0	2	0	0	0	0	0	0	0	0	
Jan 19	@ KC	L 2-1	S	4 9	1	3 6	0.5	0.0	1 3	0	0	0	0	0	0	0	0	
Totals		<b>Z-</b> 1	3/3	9	ა	0	0.5	0.0	3	U	U	U	U	U	U	U	U	
	inessee 1	Titans W/L		T-+ (	Solo A	1	CI.	- Yds	QBP	TFL	Int	Yds	тп	-		ED	Vda	e.,
Date Sept 14	Opp @ Den	W	P/S S	2	1	1	0.0	- Tus 0.0	0	0	0	0	0	0	<b>FF</b> 0	0	Yds 0	9
Sept 20	Jax	W	S	4	3	1	0.0	0.0	Ũ	Ő	Ũ	0	0	0	0	Ũ	Ő	
Sept 20	@ Min	Ŵ	S	2	2	0	0.0	0.0	2	0	0	0	0	0	0	0	0	
	0		S	2	1													
Oct 13	Buf	W				1	0.0	0.0	0	0	0	0	0	0	0	0	0	
Oct 18	Hou	W	S	4	2	2	0.5	1.5	1	2	0	0	0	0	0	0	0	
Oct 25	Pit	L	S	3	1	2	0.0	0.0	0	0	0	0	0	0	0	0	0	
Nov 1	@ Cin	L	S	2	1	1	0.0	0.0	1	0	0	0	0	0	0	0	0	
Nov 8	Chi	W	S	7	4	3	0.5	0.5	2	2	0	0	0	0	0	0	0	
Nov 12	Ind	L	S	5	4	1	1.0	11.0	1	1	0	0	0	0	0	0	0	
Nov 22	@ Bal	W	S	1	1	0	0.0	0.0	0	0	0	0	0	0	0	0	0	
Nov 29	@ Ind	Ŵ	s	4	3	1	0.0	0.0	1	0	0	0	0	0	0	0	0	
Dec 6	Cle	L	S	3	1	2	0.0	0.0	0	0	0	0	0	0	0	0	0	
Dec 13	@ Jax	W	S	1	0	1	0.0	0.0	1	1	0	0	0	0	0	0	0	
Dec 20	Det	W	S	3	3	0	0.0	0.0	1	0	0	0	0	0	1	0	0	
Dec 27	@ GB	L	S	2	1	1	0.0	0.0	0	0	0	0	0	0	0	0	0	
	@ Hou	W	S	4	1	3	0.0	0.0	0	0	0	0	0	0	0	0	0	
Jan 3				40		~~	~ ~	40.0	40	~	•	•	0	•			•	
Jan 3 Totals		11-5	16/16	49	29	20	2.0	13.0	10	6	0	0	U	0	1	0	0	

## **DaQUAN JONES' NFL STATISTICS**

REGU	LAR SEASON			ТАС	KLES						INT	ERCE	ΡΤΙΟ	NS		FUN	BLE	3	
Year	Team	GP	GS	Tot	Solo	Asst	Sk	Yds	QBP	TFL	No	Yds	Lg	TD	PD	FF	FR	Yds	SpT
2014	Tennessee	7	1	13	7	6	1.0	1.0	3	2	0	0	Ō	0	0	1	0	0	0
2015	Tennessee	16	16	67	45	22	0.0	0.0	15	2	0	0	0	0	0	0	1	0	0
2016	Tennessee	16	16	29	18	11	1.5	12.0	8	1	0	0	0	0	0	0	1	0	0
2017	Tennessee	12	12	36	24	12	3.5	20.0	9	1	0	0	0	0	0	0	0	0	0
2018	Tennessee	16	16	39	19	20	0.0	0.0	14	4	0	0	0	0	1	0	0	0	0
2019	Tennessee	16	16	50	34	16	1.0	0.0	21	1	0	0	0	0	3	0	0	0	0
2020	Tennessee	16	16	49	29	20	2.0	13.0	10	6	0	0	0	0	0	1	0	0	0
NFL T	otals	99	93	283	176	107	9.0	46.0	80	17	0	0	0	0	4	2	2	0	0

PLAY	OFFS			TAC	KLES	;					INT	ERCE	ΡΤΙΟ	NS		FUN	<b>IBLE</b>	S	
Year	Team	GP	GS	Tot	Solo	Asst	Sk	Yds	QBP	TFL	No	Yds	Lg	TD	PD	FF	FR	Yds	SpT
2017	Tennessee	0	0	0	0	0	0.0	0.0	0	0	0	0	Ō	0	0	0	0	0	0
2019	Tennessee	3	3	9	3	6	0.5	0.0	3	0	0	0	0	0	0	0	0	0	0
NFL T	otals	3	3	9	3	6	0.5	0.0	3	0	0	0	0	0	0	0	0	0	0

#### Single-Game Highs

Tackles - 7 (Four times, last vs. Chicago 11/8/20)

Sacks - 2 at Indianapolis (11/26/17)

Quarterback Pressures - 4 (Twice, last vs. L.A. Chargers 10/20/19)

Forced Fumble - 1 (Twice, last vs. Detroit 12/20/20)

Pass Defensed - 1 (Four times, last vs. Jacksonville 11/24/19)

Fumble Recovery - 1 (Twice, last vs. Houston 1/1/17)

Touchdowns - 1 - fumble recovery in the end zone vs. Houston, (1/1/17)

#### Playoff Single-Game Highs

Tackles - 4 at Kansas City (1/19/20) Sacks - 0.5 at Kansas City (1/19/20) Quarterback Pressures - 2 at Baltimore (1/11/20)

#### Additional Career Statistics

Blocked Field Goal - 1 (2020)



**PRO:** The Titans originally signed Joshua Kalu as a rookie free agent following the 2018 NFL Draft. The 6-foot, 203-pounder is a versatile defensive back that can line up at safety or cornerback in the secondary. The University of Nebraska product spent the first 12 weeks of the 2018 season on the Titans' practice squad before being signed to the active roster on Dec. 1, 2018. He began 2019 on injured reserve before being activated and appearing in the final eight games and all three postseason contests as a reserve and on special teams. In four seasons with the Cornhuskers, Kalu saw action in 48 games and notched 27 passes defensed, including seven interceptions.

#### **CAREER HIGHLIGHTS:**

• In Week 10 of 2019 against Kansas City, Kalu secured the victory by coming off the edge and blocking Harrison Butker's potential game-tying 52-yard field goal as time expired.

• In 2018, made his NFL debut and appeared in five games during his rookie season.

#### **TITANS TIDBITS:**

• In the 2019 offseason during the COVID-19 pandemic, Kalu spent time giving back to his hometown of Houston, Texas. He partnered with local restaurants and hand-delivered free meals to healthcare workers fighting the pandemic.

• Kalu was heavily involved in the Lincoln community while at Nebraska. He was named to the Brook Berringer Citizenship Team and the Tom Osborne Citizenship Team as a sophomore, junior and senior.

#### CAREER TRANSACTIONS:

• The Houston, Texas, native was signed by the Titans as an undrafted free agent on May 11, 2018.

• Waived by the Titans on Aug. 12, 2018.

• Signed by the Titans as a free agent on Aug. 20, 2018.

• Waived by the Titans on Sept. 1, 2018 and signed to the team's practice squad a day later.

• Signed by the Titans to their active roster from the practice squad on Dec. 1, 2018.

#### **SEASON RECAPS:**

**2020 (15/0):** Tied for second on the team with eight special teams tackles. Has led or tied for the team lead in special teams tackles four times in 2020 (at MIN, vs. CHI, vs. IND, vs. DET).

• At Denver (9/14), played as a reserve on special teams and saw limited snaps in the secondary where he collected a tackle and a forced fumble. On the final play of the first half, forced a Jerry Jeudy fumble that went out of bounds.

• Against Jacksonville (9/20), saw action as a reserve on special teams and pounced on a squib kick late in the second quarter allowing the Titans to get into field goal range to convert a 51-yard field goal as time expired in the first half.

• At Minnesota (9/27), tied for the team lead with a special teams tackle on coverage units.

Against Buffalo (10/13), registered a special teams tackle on coverage units.

• Against Houston (10/18), played as a reserve on special teams.

• Against Pittsburgh (10/25), was inactive.

• At Cincinnati (11/1), saw action as a reserve on special teams.

• Against Chicago (11/8), led the team with a career-high three special teams tackles on coverage units.

Against Indianapolis (11/12), collected a special teams tackle on coverage units.

• At Baltimore (11/22), saw significant action as a reserve at safety and totaled a career-high four tackles.

• At Indianapolis (11/29), played as a reserve on special teams.

• Against Cleveland (12/6), saw action as a reserve on special teams.

• At Jacksonville (12/13), played significant snaps as a reserve at safety and notched a tackle.

• Against Detroit (12/20), saw significant action as a reserve at safety and produced two tackles. Led the team with two special teams tackles on coverage units.

• At Green Bay (12/27), played as a reserve on special teams.

• At Houston (1/3), saw action as a reserve on special teams in the Titans' division-clinching victory.

**2019** (8/0, 3/0): Saw action in eight games as a reserve and posted two tackles, three special teams stops and a blocked field goal. Placed on injured reserve on Sept. 2, 2019 where he spent the first eight weeks of the season. Activated from injured reserve/designated to return on Nov. 2, 2019. Played in all three postseason contests and collected a special teams fumble recovery. Tied for the team lead in passes defensed once in 2019 (at HOU). Tied for the team lead in special teams tackles once in 2019 (at OAK).

• At Carolina (11/3), made his season debut as a reserve on special teams and collected a tackle on coverage units.

• Against Kansas City (11/10), played as a reserve on special teams. Secured the victory by coming off the edge and blocking Harrison Butker's potential game-tying 52-yard field goal as time expired.

• Against Jacksonville (11/24), saw action as a reserve at cornerback in the fourth guarter and notched two tackles.

• At Oakland (12/8), saw action as a reserve on special teams and tied for the team lead with a special teams tackle on coverage units.

• Against New Orleans (12/22), saw action as a reserve on special teams and registered a tackle on coverage units.

• At Houston (12/29), played as a reserve on special teams and limited snaps late in the game at safety. Broke up a pass intended for Steven Mitchell Jr. late in the fourth quarter.

• At New England (1/4), made his postseason debut as a reserve on special teams and sealed the victory with a special teams fumble recovery on the Patriots' last-ditch kickoff return to end the game.

**2018** (5/0): Played in five contests as a rookie and collected four special teams tackles on coverage units. Spent the first 11 games of the season on the team's practice squad before being elevated to the active roster. Tied for the team lead in special teams tackles once in 2018 (vs. IND). Saw action in his first career NFL game against N.Y. Jets (12/2/18).

• Against N.Y. Jets (12/2), made his NFL debut as a reserve on special teams.

• Against Jacksonville (12/6), played as a reserve on special teams and notched a tackle on coverage units.

• At N.Y. Giants (12/16), saw action as a reserve on special teams and collected two tackles on coverage units.

• Against Indianapolis (12/30), saw action as a reserve on special teams and tied for the team lead with a tackle on coverage units.

#### COLLEGE:

• Played in 48 games with 37 starts at cornerback and safety over four seasons at Nebraska. Totaled 215 tackles, two sacks, 27 passes defensed, seven interceptions for 78 yards and a score, three forced fumbles and

one fumble recovery. His 27 passes defensed rank tied for seventh in Cornhusker history and his 215 career tackles rank fifth all-time among Nebraska defensive backs and among the top 30 overall tacklers in Cornhusker history.

• As a senior (2017), started nine games at safety while missing three contests due to injury. Finished with 47 tackles which was fifth-best on the team and also recorded two interceptions for 32 yards, six passes defensed and one forced fumble. Named to the Academic All-Big Ten list.

 As a junior (2016), started all 13 games at cornerback and totaled 66 tackles, three tackles for loss, a sack, a team-leading 11 passes defensed and one interception.

 As a sophomore (2015), started all 13 games at cornerback and nickel back and tallied 75 tackles, five tackles for loss, a sack, a team-leading seven passes defensed and added three interceptions for 41 yards and a touchdown. Earned Honorable-Mention All-Big Ten accolades by the conference's coaches.

 As a freshman (2014), appeared in all 13 games with two starts and posted 27 tackles, three passes defensed, one interception and two forced fumbles.

 Graduated from Nebraska with a degree in child, youth and family studies in 2017.

#### **PERSONAL:**

• Attended Alief Taylor (Texas) High School and earned Houston Chronicle All-Greater Houston first-team honors as a senior. Helped Alief Taylor to the second round of the Class 5A Division 1 state playoffs in 2013.

- Also participated in track and basketball.
- Son of Elekwachi and Prisca Kalu.
- Follow Kalu on Twitter and Instagram at @BluesKalus.
- Born Joshua Elekwachi Kalu on Aug. 28, 1995 in Houston, Texas.

KALIPE DEEENGIVE GAME DV GAMI

								<b>J</b> 0	SH	U	4	ΛA		U	S	P	E	FE	INSI	VE (	94	W1	E-I	<b>5</b> Y	-0		ME	1								
2018 T	ennessee	Titan	\$																Dec 1	@ Ind	W	n	٥	٥	0	0.0	0.0	٥	٥	٥	٥	٥	0	0 0	٥	0
Date	Орр		. P/S	Tot S	olo A	Asst	Sk	- Yds	OBP	TFL	Int-`	(ds -	TD	PD	FF I	R - ۱	'ds S	SnT	Dec 1 Dec 8	@ 0ak		p n	0	0	0	0.0	0.0	0	0	0	0	0	0	0 0	0	1
Sept 9	@ Mia		PS				•		<b>4</b> 2.										Dec 15	Hou	1	р D	ñ	0	0	0.0	0.0	0	ñ	ñ	0	ñ	0	0 0	0	0
Sept 16			PS																Dec 22	NO	i	P D	Ő	0	0	0.0	0.0	0	Ő	ñ	0	ñ	0	0 0	0	1
Sept 23			PS																Dec 29	@ Hou	Ŵ	р D	Ő	Ő	Ő	0.0	0.0	0	Ő	Ő	Ő	0 0	1	0 0	0	0
Sept 30			PS																Totals	(a) Hoo	9-7	8/0	2	2	Ő	0.0	0.0	Ő	Ő	Õ	Ő	Õ	1 (	0 0	Ő	3
Oct 7	@ Buf	L	PS																Playof	s			-	-	•					-	•		-			
Oct 14	Bal	L	PS																Jan 4	@ NE	W	D	0	0	0	0.0	0.0	0	0	0	0	0	0	0 0	0	0
Oct 21	@ LAC	L	PS																Jan 11	@ Bal	W	p	0	0	0	0.0	0.0	0	0	0	0	0	0	0 0	0	0
Nov 5	@ Dal	W	PS																Jan 19	@ KC	L	p	0	0	0	0.0	0.0	0	0	0	0	0	0 0	0 0	0	0
Nov 11	NE	W	PS																Totals		2-1	3/0	0	0	0	0.0	0.0	0	0	0	0	0	0	0 0	0	0
Nov 18	@ Ind		PS																																	
Nov 26	@ Hou		PS																2020 T	ennessee																
Dec 2	NYJ	W	р	0	0	0	0.0	0.0	0	0	0	0	0	0	0	0	0	0	Date	Орр		P/S	Tot S	Solo A	lsst	Sk	- Yds	QBP	TFL	Int - `	Yds -	TD P	D F	F FR-	Yds	SpT
Dec 6	Jax	W	р	0	0	0	0.0	0.0	0	0	0	0	0	0	0	0	0	1	Sept 1			р	1	1	0	0.0	0.0	0	0	0	0	0	0	1 0	0	0
Dec 16	@ NYC		р	0	0	0	0.0	0.0	0	0	0	0	0	0	0	0	0	2	Sept 2		W	р	0	0	0	0.0	0.0	0	0	0	0	0	-	0 0	0	0
Dec 22	Was	W	р	0	0	0	0.0	0.0	0	0	0	0	0	0	0	0	0	0	Sept 2	<u> </u>	W	р	0	0	0	0.0	0.0	0	0	0	0	0	-	0 0	0	1
Dec 30	Ind	L	p	0	0	0	0.0	0.0	0	0	0	0	0	0	0	0	0	_1	Oct 13	Buf	W	р	0	0	0	0.0	0.0	0	0	0	0	0	-	0 0	0	1
Totals		9-7	5/0	0	0	0	0.0	0.0	0	0	0	0	0	0	0	0	0	4	Oct 18	Hou	W	р	0	0	0	0.0	0.0	0	0	0	0	0	0 (	0 0	0	0
2040 T		T:40 m																	Oct 25	Pit	L	IA		•	•			0	•	•	•	•	•	<u> </u>	•	<u>^</u>
	ennessee Opp		s . P/S	Tot S	olo /	\.	er.	- Yds		TEI	Int 1	/do	тп	חס		- \	da (	enT	Nov 1	@ Cin	L	р	0	0	0	0.0	0.0	0	0	0	0	0	0 0	0 0	0	0
Date Sont 9		W		101 3	010 F	4551	ЭK	- TUS	QDP	IL	int-	rus -	יטו	PD		- N - 1	us a	зрт	Nov 8	Chi	W	р	0	0	0	0.0	0.0	0	0	0	0	0	0 1	0 0	0	3
Sept 8 Sept 15	@ Cle Ind	1	IR																Nov 12 Nov 22	Ind @ Del	W	р	0	3	0	0.0 0.0	0.0 0.0	0	0	0	0	0	0	0 0	0	1
Sept 19		I I	IR																Nov 22	@ Bal @ Ind	W	р	4	0	0	0.0	0.0	0	0	0	0	0	0	0 0	0	0
Sept 29		Ŵ	IR																Dec 6	Cle	1	p n	0	0	0	0.0	0.0	0	0	0	0	0	0	0 0	0	0
Oct 6	Buf	ï	IR																Dec 0 Dec 13	@ Jax	Ŵ	P D	1	1	0	0.0	0.0	0	0	0	0	0	-	0 0	0	0
Oct 13	@ Den	L	IR																Dec 10	Det	W	P D	2	2	0	0.0	0.0	0	0	0	0	0	-	0 0	0	2
Oct 20	LAC	Ŵ	IR																Dec 20 Dec 27	@ GB	1	P D	0	0	0	0.0	0.0	0	0	0	0	0	-	0 0	0	0
Oct 27	TB	W	IR																Jan 3	@ Hou	Ŵ	P D	ñ	0	0	0.0	0.0	0	0	ñ	0	0	-	0 0	0	0
Nov 3	@ Car	L	D	0	0	0	0.0	0.0	0	0	0	0	0	0	0	0	0	1	Totals	@ 1100		15/0	8	7	1	0.0	0.0	Ő	Ő	0	Ő	0	0	1 0	0	8
Nov 10		Ŵ	p	0	0	0	0.0	0.0	0	0	0	0	0	0	0	0	0	0	····				5	•	•			•	•	•	-	•				·
Nov 24	Jax	W	p	2	2	0	0.0	0.0	0	0	0	0	0	0	0	0	0	0																		
																			I .																	

					JOS	SHU/	\ KA	\LU'	S NF	L SI		STIC	S						
REGU	LAR SEASON			TAC	KLES						INT	ERCE	ΡΤΙΟΙ	NS		FUN	BLE	S	
Year	Team	GP	GS	Tot	Solo	Asst	Sk	Yds	QBP	TFL	No	Yds	Lg	TD	PD	FF	FR	Yds	SpT
2018	Tennessee	5	0	0	0	0	0.0	0.0	0	0	0	0	Ō	0	0	0	0	0	4
2019	Tennessee	8	0	2	2	0	0.0	0.0	0	0	0	0	0	0	1	0	0	0	3
2020	Tennessee	15	0	8	7	1	0.0	0.0	0	0	0	0	0	0	0	1	0	0	8
NFL T	otals	28	0	10	9	1	0.0	0.0	0	0	0	0	0	0	1	1	0	0	15
PLAY	OFFS			TAC	KLES						INT	ERCE	PTIO	١S		FUN	<b>IBLE</b>	S	
Year	Team	GP	GS	Tot	Solo	Asst	Sk	Yds	QBP	TFL	No	Yds	Lg	TD	PD	FF	FR	Yds	SpT
2019	Tennessee	3	0	0	0	0	0.0	0.0	0	0	0	0	0	0	0	0	0	0	0
NFL T	otals	3	0	0	0	0	0.0	0.0	0	0	0	0	0	0	0	0	0	0	0
Tackle Passes Forced	-Game Highs s - 4 at Baltim s Defensed - 1 Fumble - 1 at I Teams Tackl	at Ho Denv	ouston ver (9/	(12/29 ( <b>14/20</b> )	)	3/20)			Bloo Kicł <u>Ado</u>	<b>litiona</b> cked F coff Re <b>litiona</b> ccial Te	ield G turns I <b>l Play</b>	oal - 1 - <b>1 for</b> r <u>off St</u>	<sup>,</sup> 2 yaı atistic	rds vs <u>cs</u>	s. Jac	ksonv	ille (9		



**KELLY** 

TACKLE/GUARD = 6'8" = 321 LBS = COLLEGE: PURDUE ACQUIRED: TRADE (PHI) - 2016 = NFL EXPERIENCE (NFL/TITANS): 9/5 HOMETOWN: CHICAGO HEIGHTS, ILL. GAMES PLAYED/GAMES STARTED: 104/47 (PLAYOFFS: 5/0)

**PRO:** The Titans acquired Dennis Kelly in a trade with the Philadelphia Eagles in 2016. The 6-foot-8-inch, 321-pounder provides quality experience and depth along the offensive front, having logged starts at right tackle, left tackle, right guard, left guard and tight end during his NFL career. In his first four seasons in Nashville, he appeared in 58 games with 16 starts. The 2012 fifth-round pick spent his first four NFL campaigns as a member of the Eagles and appeared in 30 games with 15 starts from 2012-15.

#### CAREER HIGHLIGHTS:

• In 2019, he made his first career start at left tackle and finished the season with four starts at left tackle.

• In Week 12 of the 2019 season against Jacksonville, Kelly caught his first career touchdown on a one-yard reception as an extra tight end.

• In the 2019 AFC Championship at Kansas City, Kelly caught his first postseason touchdown and became the first offensive lineman to catch a touchdown pass in the NFL postseason since the 2014 playoffs.

• In 2018, Kelly saw action in 11 games and logged five starts at right tackle.

 In 2016, Kelly appeared in all 16 games for the first time in his career and recorded six starts in his first campaign in Tennessee.

• In 2012, he started 10 games as a rookie—three starts at right guard and seven starts at right tackle.

#### TITANS TIDBITS:

• Kelly went back to school during the 2014 offseason to earn his degree in organizational leadership from Purdue, and in May 2019, Kelly received his MBA from the Kelley School of Business at Indiana University.

• Kelly is an avid professional wrestling fan that does not let the opportunity pass him by whenever a live WWE show is in town. He lists the Undertaker as the one person in the world he would like to have dinner with.

• Kelly's brother, Tim, played football at Eastern Illinois and is currently the offensive coordinator for the Houston Texans.

• Kelly's favorite football player growing up was former Titans great Jevon Kearse.

• Kelly claims that the biggest influence on his life and career has been his entire family. "We're a Southside [Chicago] Irish family, so we share a really tight bond and they've inspired me to get to where I am today."

#### **CAREER TRANSACTIONS:**

A native of Chicago Heights, Ill., Kelly was originally selected by the Philadelphia Eagles in the fifth round (153rd overall) of the 2012 NFL Draft.
Traded by the Eagles to the Titans in exchange for wide receiver Dorial Green-Beckham on Aug. 16, 2016.

#### **SEASON RECAPS:**

#### 2020 (16/16 - Tennessee):

• At Denver (9/14), started at right tackle and was a part of an offensive front that allowed the Titans to amass 377 total yards. Member of a line that allowed just one sack on 43 pass attempts.

• Against Jacksonville (9/20), started at right tackle and helped the offense post 354 total yards.

• At Minnesota (9/27), started at right tackle and was a member of an offensive front that allowed the Titans to collect 134 yards on the ground.

• Against Buffalo (10/13), started at right tackle and was a part of an offensive line that blocked for Titans' rushers to gain 139 yards on the ground while not allowing a sack on 28 pass attempts.

• Against Houston (10/18), started at right tackle and helped the offense become the first unit in NFL history to have a passer reach 350 yards (364

by Ryan Tannehill) and a rusher reach 200 yards (212 by Derrick Henry) in a game.

• Against Pittsburgh (10/25), started at right tackle.

• At Cincinnati (11/1), started at right tackle and blocked for Titans' rushers to gain 218 yards on 29 carries.

• Against Chicago (11/8), started at right tackle.

• Against Indianapolis (11/12), started at right tackle and helped open holes for Titans' ball carriers to gain 157 rushing yards on 32 carries (4.9 avg.).

• At Baltimore (11/22), started at right tackle and helped open holes for Titans' ball carriers to gain 173 yards on the ground.

• At Indianapolis (11/29), started at right tackle and blocked for Titans' rushers to gain 229 yards on 45 carries. Member of an offensive front that allowed just one sack on 22 pass attempts.

• Against Cleveland (12/6), started at right tackle in his 100th regular season contest.

• At Jacksonville (12/13), started at right tackle and helped open holes for Titans' rushers to gain 249 yards on the ground, including a 215-yard performace by Derrick Henry.

Against Detroit (12/20), started at right tackle and helped block for Titans' ball carriers to gain 195 yards and score three touchdowns on the ground.
At Green Bay (12/27), started at right tackle.

• At Houston (1/3), started at right tackle and blocked for Derrick Henry to gain a franchise-record 250 rushing yards in the Titans' division-clinching victory and in the process become the eighth player in NFL history to eclipse 2,000 rushing yards in a season. Recovered a Derrick Henry fumble in the fourth quarter.

**2019** (15/4, 3/0 - Tennessee): Saw action in 15 games with four starts at left tackle and helped Derrick Henry lead the NFL with 1,540 rushing yards. Collected his first career touchdown, a one-yard catch, against Jacksonville (11/24/19). Played as a reserve in all three postseason contests and notched a one-yard touchdown reception at Kansas City (1/19/20).

• At Cleveland (9/8), started at left tackle and opened holes for Titans' ball carriers to gain 123 yards on the ground.

• Against Indianapolis (9/15), started at left tackle. Recovered a Marcus Mariota fumble in the second quarter.

• At Jacksonville (9/19), started at left tackle.

• At Atlanta (9/29), started at left tackle and was a part of an offensive front that did not allow a sack on 27 pass attempts, while opening holes for Titans' ball carriers to gain 138 yards on the ground.

• Against L.A. Chargers (10/20), entered the game as a reserve at right tackle in the first quarter and helped the offense amass 403 total yards.

• Against Tampa Bay (10/27), saw action on special teams and limited snaps at left guard.

• Against Jacksonville (11/24), saw action as a reserve at left tackle and as an extra tight end where he hauled in a one-yard touchdown. Extended the Titans' lead to 14-3 with a one-yard touchdown catch early in the third quarter.

• At Indianapolis (12/1), played as a reserve on special teams and saw limited snaps as a reserve at left tackle.

• At Kansas City (1/19), saw action as an extra tackle and hauled in a goalline touchdown reception. Increased the Titans lead to 17-7 with a one-yard touchdown grab in the second stanza. Became the first offensive lineman to catch a touchdown pass in the NFL postseason since the 2014 playoffs.

**2018 (11/5 - Tennessee):** Played in 11 games with five starts at right tackle. Was inactive for four games and did not play in another contest. • At Miami (9/9), started at right tackle and was a member of an offensive front that did not allow a sack on 38 pass attempts.

• At Los Angeles Chargers in London (10/21), entered the game at right guard late in the fourth quarter after Josh Kline suffered an injury.

• At Dallas (11/5), saw action at right tackle at the beginning of the second half after Jack Conklin left the remainder of the game with an injury.

• Against New England (11/11), started at right tackle and was a part of an offensive front that opened holes for Titans' rushers to gain 150 yards on the ground.

• Against Jacksonville (12/6), played as a reserve at both right tackle and left tackle in the contest.

• At N.Y. Giants (12/16), started at right tackle and helped block for Titans' rushers to amass 215 yards, including a 170-yard performance by Derrick Henry.

 Against Indianapolis (12/30), started at right tackle and was a member of an offensive front that did not allow a sack on 29 pass attempts.

**2017 (16/1, 2/0 - Tennessee):** Played in all 16 games with one start as an extra tight end. Saw action as a reserve in his first two career postseason contests.

• At Jacksonville (9/17), played as a reserve as an extra tight end and helped open holes for a rushing attack that amassed 179 yards on 36 carries (5.0 avg.).

• At Houston (10/1), started as an extra tight end as the team opened the game in a jumbo package.

• At Miami (10/8), saw significant action at left tackle after Taylor Lewan left the game in the second quarter with an injury.

Against Cincinnati (11/12), saw action as a reserve as an extra tight end and helped open holes for Titans' rushers to gain 180 yards on the ground.
At Arizona (12/10), saw significant action as a reserve at left tackle after Taylor Lewan left the game in the second quarter with an injury.

• Against Jacksonville (12/31), saw action as a reserve as an extra tight end and for a series at left tackle when Taylor Lewan left the game briefly with an injury.

• At Kansas City (1/6), played limited snaps as a reserve on special teams in his first career postseason game.

• At New England (1/13), saw significant action at right tackle after Jack Conklin left the game in the first quarter with an injury.

**2016 (16/6 - Tennessee):** Played in all 16 games with six starts as an extra tight end in his first season with the Titans. Helped open holes for the NFL's third-ranked rushing attack which averaged 136.7 rush yards per game.

• At Houston (10/2), saw limited action as a reserve at right tackle when Jack Conklin left the game briefly with an injury.

Against Cleveland (10/16), made his first Titans start as an extra tight end.
Against Indianapolis (10/23), started as an extra tight end and saw 11 snaps in that role.

• Against Jacksonville (10/27), played as a reserve as an extra tackle and helped open holes for Titans' ball carriers to accumulate 214 yards on the ground.

• Against Green Bay (11/13), entered the game at left tackle early in the first quarter after Taylor Lewan was disqualified for contacting an official. Blocked for an offense that amassed 446 total yards and six touchdowns in a 47-25 victory against the Packers.

• At Indianapolis (11/20), started as an extra tight end. Played left tackle in the fourth quarter after Taylor Lewan left the game with an injury.

• At Chicago (11/27), started as an extra tight end and helped block for Titans' ball carriers to gain 149 yards on the ground.

• Against Denver (12/11), saw action as a reserve as an extra tight end and helped open holes for Titans' rushers to amass 180 rushing yards on 42 carries in a 13-10 victory over the Broncos.

• At Kansas City (12/18), played as a reserve as an extra tight end and helped pave the way for Titans' ball carriers to gain 148 yards on the ground.

**2015 (14/2 - Philadelphia):** Appeared in a career-high 14 games with two starts at right tackle.

**2014 (3/3 - Philadelphia):** Started three games for the Eagles, two at left guard and one at right guard. Was inactive for 13 contests.

• At Indianapolis (9/15), started at left guard for the first time in his career, filling in for an injured Evan Mathis

2013 (0/0 - Philadelphia): Was inactive for all 16 contests.

**2012 (13/10 - Philadelphia):** Played in 13 games with 10 starts as a rookie. Made three starts at right guard and seven starts at right tackle. Did not play in three contests.

• Against Atlanta (10/28), made his first-career start at right guard.

• At Washington (11/18), started at right tackle for the first time in his career.

#### COLLEGE:

• Spent four seasons (2008-11) at Purdue and appeared in 42 career games, including starts in 37 consecutive games.

• Named the team's Bob Griese Offensive Most Valuable Player in both 2010 and 2011.

• Was a team co-captain and offensive MVP as a senior in 2011. Selected an All-Big Ten honorable mention choice by the conference's coaches and media. With Kelly anchoring the left tackle spot, the 2011 Boilermaker line cleared the way for a running game that produced 11 100-yard rushing games in 13 contests, including 393 yards against Southeast Missouri and 265 yards against Western Michigan in the Little Caesars Pizza Bowl.

• Named the team MVP on offense as a junior in 2010. Started in all 12 games and helped anchor an offensive line that blocked for a school-record five consecutive games with 200-plus rushing yards. Earned All-Big Ten honorable mention and Academic All-Big Ten accolades as a junior.

• Started at left tackle in all 12 games as a sophomore in 2009 and garnered Academic All-Big Ten honors.

• Appeared in five games as a reserve during his freshman campaign in 2008.

• Graduated with a degree in organizational leadership and supervision from Purdue.

#### **PERSONAL:**

• Married to Jerianna with daughters Eden, Isla and Emilia. They own two dogs, Harley and Sanford.

• Attended Marian Catholic (Chicago Heights, III.) High School, where he was a three-year starter at tight end. Named All-area and team captain as senior and honorable mention all-area his junior year.

• Also played basketball in high school.

· Follow Kelly on Twitter and Instagram at @DennisKelly67.

• List of favorites: (movies) "Inception," "Boondock Saints" and "The Dark Knight" trilogy; (TV show) "How I Met Your Mother"; (book) *To Kill A Mockingbird*; (meal) his dad's spaghetti; and (musical artists) Killswitch Engage and Breaking Benjamin.

• Born Dennis Andrew Kelly on Jan. 16, 1990 in Chicago Heights, III.

## **DENNIS KELLY'S NFL STATISTICS**

REGU	LAR SEASON		
Year	Team	GP	GS
2012	Philadelphia	13	10
2013	Philadelphia	0	0
2014	Philadelphia	3	3
2015	Philadelphia	14	2
2016	Tennessee	16	6
2017	Tennessee	16	1
2018	Tennessee	11	5
2019	Tennessee	15	4
2020	Tennessee	16	16
NFL T	otals	104	47
PLAY	JLL2		

Year	Team	GP	GS
2017	Tennessee	2	0
2019	Tennessee	3	0
NFL T	otals	5	0

<u>Starts Breakdown:</u> 2012 - RG 3, RT 7; 2014 - LG 2, RG 1; 2015 - RT 2; 2016 -TE 6; 2017 - TE 1; 2018 - RT 5; 2019 - LT 4; 2020 - RT 16

### **Additional Career Statistics**

Receptions - 1-yard touchdown vs. Jacksonville (11/24/19) Fumble Recovery - 2 (2015), 1 (2019), 1 (2020) Tackles - 1 (2016)

## Additional Playoff Statistics

Receptions - 1-yard touchdown at Kansas City (1/19/20)



PRO: Since joining the Titans in 2009, Brett Kern has placed his name at the very top of most of the franchise's leaderboards at his position. At the end of the 2019 campaign, he ranked as the team's all-time career leader in gross punting average (45.9 yards), net punting average (40.8) and punts placed inside the 20 (333). He punted 839 times in a Titans uniform from 2009–2019, second all-time for the franchise (861 by Craig Hentrich). Kern owns the top eight net punting seasons in franchise history and six of the team's top eight gross punting seasons. His 170 consecutive games played (regular season) at the conclusion of 2019 ranked second in team history behind only Bruce Matthews' 232 consecutive contests. while his 170 total games ranked sixth in franchise annals and were the most in the organization's "Titans era" (1999-2019). He was named to three consecutive Pro Bowls (2017-19) and earned first-team Associated Press All-Pro honors for the first time in 2019. Kern also has served as the team's holder on field goal and extra point attempts for his entire tenure. The University of Toledo product was acquired by the Titans during the 2009 season when he was claimed off waivers from the Denver Broncos.

#### **CAREER HIGHLIGHTS:**

• In 2019, Kern was named to the Pro Bowl for the third consecutive season, and he earned first-team Associated Press All-Pro honors for the first time in his career. His 37 punts inside the 20 led the NFL, and his 43.1-yard net average ranked second in team history.

• In 2018, Kern was named to the Pro Bowl for the second consecutive season. His 39 punts inside the 20-yard line on 74 attempts established a franchise record and a career high. He finished the season with a career-long streak of 16 consecutive punts placed inside the 20, including every punt in the final three games of the season.

• In 2017, Kern's gross punting average (49.7) ranked eighth in NFL history and was the highest of any player since 2012. His net punting average (44.6) ranked second in NFL history. He was named to his first career Pro Bowl and was selected second-team Associated Press All-Pro after leading the NFL with a career-high and franchise-best 49.7 gross average and a career-best and franchise-high 44.6 net average.

• In 2016, Kern placed 41.6 percent of his punts inside the opponent's 20-yard line (32 of 77), which at the time ranked second in his career (42.2 in 2009).

• In 2015, Kern launched a career-high tying 88 punts to become the second-leading punter (career punts) in franchise history. He placed a thencareer-high 34 punts inside the 20 with only one touchback (career low). He also accomplished a first-of-its-kind feat, becoming the first punter in NFL history to record 80 or more punts, a net average of 40 yards, and one or zero touchbacks in a single season.

• In 2014, Kern booted 88 total punts for a gross average of 46.8 yards and a net average of 40.8 yards, which broke his own single-season team record (40.4-yard net average in 2012).

• In 2013, Kern established then-career benchmarks with 32 punts inside the 20-yard line and only two touchbacks.

• Kern arguably had his most productive season in 2012 when he ranked fifth in the AFC with what at the time was a franchise record and career-best 47.6 gross punt average. He also finished ninth in the AFC with a then-franchise record 40.4 net punting average.

• In 2009, Kern's combined average of 45.5 yards per punt with the Titans and Broncos ranked eighth in the NFL.

• In 2008, Kern ranked fifth in the league with a 46.7-yard punting average and was named to the All-Rookie team by Pro Football Weekly/PFWA and the Sporting News.

#### **TITANS TIDBITS:**

· Kern's father, Cal, is a former professional soccer goalie.

• Kern is an avid golfer that sports a +1 handicap. He picked the game up late in his high school years and caddied for three summers at Inverness Golf Club while in college. The course is located in Toledo, Ohio, and has hosted PGA and NCAA Championships. In 2011, Kern competed in The Vinny, a local golf fundraising tournament hosted by singers Vince Gill and Amy Grant, and finished fourth in the event.

#### **CAREER TRANSACTIONS:**

• The Grand Island, N.Y., native was originally signed by the Denver Broncos as a rookie free agent on April 28, 2008.

· Claimed by the Titans off waivers from the Broncos on Oct. 27, 2009.

#### **SEASON RECAPS:**

**2020 (13/0 - Tennessee):** Placed on injured reserve on Nov. 7, 2020. Activated from injured reserve designated to return on Nov. 28, 2020. Became the seventh player in franchise history to play in 12 seasons with the organization. Ranks as the franchise's all-time leader with 876 punts. Has appeared in 183 games with the Titans, which ranks fourth on the team's all-time career games played list. Has registered 13 punts of 50 or more yards in 2020. Passed Craig Hentrich (177 games) for fourth place on the franchise's career games played list at Indianapolis (11/29/20). Set a franchise record and a career-high with a 60.5-yard gross average against Pittsburgh (10/25/20). Appeared in his 200th NFL regular season game and became the franchise's all-time leader in punts at Indianapolis (11/29/20).

• At Denver (9/14), punted four times for 204 yards (51.0 avg.) with a long punt of 66 yards. Placed a 41-yard punt that was fair caught at the Denver 11-yard line in the opening stanza. Flipped field position by booming a 66-yard punt to the Denver three-yard line early in the second quarter.

• Against Jacksonville (9/20), punted three times for 122 yards (40.7 avg.) with all three kicks placed inside the 15-yard line. Pinned the Jaguars deep in their own territory with a 34-yard punt that was downed by Chris Milton at the Jacksonville six-yard line early in the second quarter. Boomed a 56-yard punt to the Jaguars' 15-yard line in the final quarter. Placed a 31-yard punt that was fair caught at the 11-yard line in the final stanza.

• At Minnesota (9/27), punted three times for 143 yards (47.7 avg.) with one kick placed inside the 20-yard line. Boomed a 59-yard punt that just made the end zone corner for a touchback late in the second quarter. Placed a 40-yard punt that was fair caught at the Vikings' 12-yard line in the third stanza.

• Against Buffalo (10/13), punted three times for 128 yards (42.7 avg.) with all three punts placed inside the 10-yard line. Boomed a 55-yard punt to the Bills 10-yard line in the opening quarter. Placed a 32-yard punt that was fair caught at the Bills' nine-yard line in the second stanza. Pinned the Bills deep in their own territory with a 41-yard punt that was downed by Chris Milton at the Buffalo three-yard line in the third quarter.

• Against Houston (10/18), punted once for 54 yards, his fewest punts in a game since he punted once at Dallas (11/5/18). Boomed a 54-yard punt to the Texans' 20-yard line with no return early in the first quarter.

• Against Pittsburgh (10/25), recorded four punts for 242 yards, establishing a franchise record and career-high 60.5 gross avg. with one kick placed inside the 20-yard line. His 60.5-yard gross average ranked third in the NFL since 1970.

• At Cincinnati (11/1), punted twice for 72 yards with one kick placed inside the 20-yard line.

• At Indianapolis (11/29), returned to the lineup for his 200th career regular season contest and punted four times for 160 yards (40.0 avg.) with all four

kicks placed inside the 20-yard line. Passed Craig Hentrich (861 punts) for the most punts in franchise history. Nailed a 47-yard punt that went out of bounds at the Colts' 12-yard line in the second quarter. Boomed a 48-yard punt that went out of bounds at the Colts' eight-yard line in the third stanza. Placed a 32-yard punt that was fair caught at the Indianapolis' 13-yard line in the third quarter. Pinned the Colts deep in their own territory with a 33-yard punt to the Indianapolis' six-yard line in the fourth quarter.

• Against Cleveland (12/6), punted three times for 138 yards (46.0 avg.) with a 45.7 net avg. and a long punt of 54 yards.

• At Jacksonville (12/13), punted four times for 165 yards (41.3 avg.) with four kicks placed inside the 20-yard line. Pinned the Jaguars deep in their own territory with a 37-yard punt to the Jacksonville 13-yard line late in the first quarter. Boomed a 50-yard punt to the Jaguars' 12-yard line on the first play of the fourth quarter.

• Against Detroit (12/20), punted once for 47 yards with that kick placed inside the 20-yard line. Pinned the Lions deep in their own territory with a 47-yard punt to the Detroit eight-yard line in the third quarter.

• At Green Bay (12/27), punted four times for 174 yards (43.5 avg.) with one kicked placed inside the 20-yard line. Boomed a 60-yard punt to the Green Bay 14-yard line late in the fourth quarter.

• At Houston (1/3), punted once for 46 yards with the kick placed inside the 20-yard line in the Titans' division-clinching victory.

**2019** (16/0, 3/0 - Tennessee): Named first-team All-Pro by the Associated Press. Selected to his third career Pro Bowl. Led the NFL with 37 kicks placed inside the 20-yard line. Led the AFC with a 47.1 gross avg. and ranked third in the AFC with a 43.1 net avg. Saw action in all 16 games for the 12th consecutive season and punted 78 times for 3,672 yards (47.1 avg.). Completed one of two passes for 11 yards and rushed once for no gain. Played in all three postseason contests and punted 15 times for 729 yards (48.6 avg.). Completed his only postseason pass for 28 yards. Registered 39 punts of 50 or more yards in 2019. Tied the NFL record with eight punts placed inside the 20 at Denver (10/13/19). Became the second player in franchise history to reach 800 career punts with the team at Denver (10/13/19).

• At Cleveland (9/8), punted six times for 277 yards (46.2 avg.) with three kicks placed inside the 20-yard line. Pinned the Browns deep in their own territory with a 46-yard punt that was downed at the Cleveland seven-yard line late in the opening stanza. Flipped field position with a massive 70-yard punt that was downed at the Browns' three-yard line and led to Cameron Wake's safety of Baker Mayfield two plays later.

• At Atlanta (9/29), punted five times for 225 yards (45.0 avg.) with all five kicks placed inside the 20-yard line. It was the seventh time in his career he placed at least five punts inside the 20 in a game. Boomed a 53-yard punt that went out of bounds at the Falcons' 10-yard line early in the second quarter. Pinned Atlanta deep in their own territory with a 50-yard punt that went out of bounds at the Falcons' five-yard line in the third stanza. Placed a 39-yard punt that went out of bounds at the Falcons' at the Atlanta 10-yard line late in the third quarter. Pinned the Falcons' at their two-yard line with a 33-yard punt that was downed by Beau Brinkley late in the final quarter.

• At Denver (10/13), punted nine times for 424 yards (47.1 avg.) with a career-best eight kicks placed inside the 20-yard line. Tied the NFL record with eight punts placed inside the 20 in a game. Flipped field position with a 61-yard punt to the Broncos' seven-yard line in the first quarter. Pinned the Broncos deep in their own territory with a 40-yard punt to the Denver 10-yard line in the third quarter. Nailed a 57-yard punt out of bounds at the Denver 15-yard line in the third stanza. Placed a 38-yard punt that was downed by LeShaun Sims at the Broncos' three-yard line in the final quarter.

• Against L.A. Chargers (10/20), punted twice for 84 yards with both kicks being placed inside the 20-yard line. Extended the Titans' opening scoring drive with an 11-yard pass to Kevin Byard on the fake punt on fourth-and-eight in the opening stanza.

• Against Tampa Bay (10/27), punted five times for 248 yards (49.6 avg.) with one kick placed inside the 20-yard line. Had one rush for zero yards on a fake field goal. Flipped field position with a 61-yard punt to the Tampa Bay 15-yard line in the third stanza.

• Against Kansas City (11/10), punted four times for 204 yards (51.0 avg.) with two kicks inside the 20-yard line. His 49.8-yard net average was the second-highest net average of his career and tied for the second-highest net average in franchise history. Pinned the Chiefs deep in their own territory with a 41-yard punt that was fair caught at the Kansas City eight-yard line late in the opening stanza. Boomed a 56-yard punt to the Chiefs' four-yard line late in the second quarter. Flipped field position with a 65-yard punt to the Kansas City 18-yard line early in the third quarter.

• At Indianapolis (12/1), punted five times for 244 yards (48.8 avg.) with four kicks placed inside the 20-yard line. Pinned the Colts deep in their own territory with a 31-yard punt that was fair caught at the 10-yard line in the second quarter. Boomed a 48-yard punt that downed at the Indianapolis six-yard line late in the second stanza. Flipped field position by blasting a 63-yard punt late in the third quarter. Placed a 37-yard punt that was fair caught at the Colts' 10-yard line in the final quarter.

• At New England (1/4), punted six times for 275 yards (45.8 avg.) with four kicks placed inside the 20-yard line. Pinned the Patriots deep in their own territory with a 44-yard punt to the New England 13-yard line in the third quarter. Placed a 36-yard punt that was downed at the Patriots' seven-yard line in the third quarter. Boomed a 58-yard punt that rolled dead at the New England one-yard line late in the fourth quarter.

• At Baltimore (1/11), punted six times for 315 yards (52.5 avg.) with a touchback. Placed a 32-yard punt to the Ravens' 12-yard line early in the fourth quarter.

• At Kansas City (1/19), punted three times for 139 yards (46.3 avg.) with one kick placed inside the 20-yard line. Flipped field position with a 53-yard punt to the Kansas City 12-yard line in the fourth quarter. Extended the Titans' final touchdown drive with a 28-yard pass to Amani Hooker on a fake punt in the fourth quarter.

**2018 (16/0 - Tennessee):** Named to his second consecutive Pro Bowl. Named to the PFWA's All-AFC team. Ranked second in the AFC with a 47.1 gross avg. Ranked second in the AFC with a 41.7 net avg. Set a career-high with 39 punts placed inside the 20-yard line, including a career-best 16 consecutive punts inside the 20 to conclude the season. Punted 74 times for 3,483 yards and collected a special teams tackle. Registered 34 punts of 50 or more yards.

• At Miami (9/9), punted four times for 179 yards (44.8 avg.) with four kicks placed inside the 20-yard line. Flipped field position with a 55-yard punt to the Dolphins' 18-yard line in the second stanza.

• Against Houston (9/16), punted five times for 261 yards (52.2 avg.) with one kick placed inside the 20-yard line. Flipped field position by booming a season-long 62-yard punt to the Texans' seven-yard line early in the third quarter.

• Against Philadelphia (9/30), punted five times for 254 yards (50.8 avg.) with two kicks placed inside the 10-yard line. Registered his first career tackle with a key stop along the sideline in the fourth quarter. Pinned the Eagles deep in their own territory twice in the second quarter with a 48-yard kick that was downed at the Philadelphia five-yard line and a 49-yarder that rolled out of bounds at the Philadelphia three-yard line.

• At Los Angeles Chargers in London (10/21), punted twice for 103 yards (51.5 avg.) with a long of 54 yards. Appeared in his 145th consecutive game with the Titans, the fourth longest streak in franchise history.

• Against New England (11/11), punted five times for 241 yards (48.2 avg.) with two kicks placed inside the 20-yard line. Pinned the Patriots deep in their own territory with a 36-yard punt that was fair caught at the New England nine-yard line in the second quarter. With his 147th consecutive game in a Titans uniform, he passed Craig Hentrich (146) and tied Robert Brazile for third place on the franchise's all-time consecutive games played list.

• At Indianapolis (11/18), punted six times for 296 yards (49.3 avg.) with three kicks placed inside the 20-yard line. Moved into second place on the team's consecutive games played list (148) trailing only Bruce Matthews (232).

• Against Jacksonville (12/6), punted twice for 118 yards (59.0 avg.) with one kick placed inside the 20-yard line. Flipped field position and tied his season long with a 63-yard punt to the Jaguars' 25-yard line in the second quarter. Pinned the Jaguars deep in their own territory with a 56-yard punt to the Jacksonville five-yard line early in the fourth quarter.

• At N.Y. Giants (12/16), punted five times for 220 yards (44.0 avg.) with all five kicks placed inside the 20-yard line on a rainy and windy day.

• Against Washington (12/22), punted four times for 169 yards (42.3 avg.) with all four kicks placed inside the 20-yard line. With his 152nd game in a Titans uniform, passed Benji Olson (152) for ninth place on the team's all-time games played list. Pinned Washington' deep in its own territory with a 40-yard punt to the Washington seven-yard line late in the first quarter. Placed a 49-yard punt that was downed at the' seven-yard line early in the third quarter. Launched a 50-yard punt that went out of bounds at the' 15-yard line with less than 20 seconds to play in the fourth quarter.

• Against Indianapolis (12/30), punted six times for 272 yards (45.3 avg.) with all six kicks placed inside the 20-yard line. Finished the season with 16 consecutive kicks placed inside the 20-yard line. Pinned the Colts deep in their own territory with a booming 58-yard punt that went out of bounds

at the Indianapolis 10-yard line in the opening stanza. Set up the Titans' defensive touchdown by plaing a 56-yard punt that was downed at the Colts' six-yard line in the second quarter. Nailed a 54-yard punt to the Indianapolis seven-yard line in the third stanza.

**2017** (16/0, 2/0 - Tennessee): Named to his first career Pro Bowl and was selected second-team Associated Press All-Pro. Led the NFL with a career-high and franchise-best 49.7 gross average and a career-best and franchise-high 44.6 net average. His gross punting average ranked eighth in NFL history and was the highest of any player since 2012. His net punting average ranked second in NFL history. Registered 42 punts of 50 or more yards in 2017. Posted a career-best 56.8 gross punt average against Seattle (9/24/17). Notched a career-high 50.2 net punt average at Miami (10/8/17). Played in his 150th career game against Indianapolis (10/16/17). Played in his 136th consecutive game with the Titans at San Francisco (12/17/17) and in doing so, passed former linebacker Keith Bulluck (135) and former defensive end Elvin Bethea (135) for fifth place in franchise history for consecutive games played.

• Against Seattle (9/24), punted six times for 341 yards for a career-best 56.8 gross punt average. Boomed three punts of 60 or more yards and placed two kicks inside the 20-yard line. Flipped field position by nailing a 62-yard punt to the Seattle two-yard line in the first quarter.

• At Houston (10/1), punted five times for 246 yards (49.2 avg.) with one kick placed inside the 20-yard line. Flipped field position with a 54-yard punt to the Texans' 14-yard line in the third stanza.

• At Miami (10/8), tied a career-high with 10 punts for a career-best 549 yards (54.9 avg.) while setting a single-game career mark with a 50.2 net avg. Placed four punts inside the 20-yard line. Flipped field position with a 60-yard punt to the Dolphins' 10-yard line in the first quarter. Pinned the Dolphins deep in their own territory with a 48-yard punt that was downed at the Miami three-yard line in the opening stanza. Nailed a 58-yard punt that was fair caught at the Dolphins' 13-yard line in the second stanza. Boomed a season-long 71-yard punt from deep in his own end zone in the third quarter.

• At Cleveland (10/22), punted four times for 208 yards (52.0 avg.) with two kicks placed inside the 20-yard line. Flipped field position with a 55-yard punt to the Browns' 12-yard line in the first quarter. Pinned the Browns deep in their own territory with a 58-yard punt to the Cleveland nine-yard line late in the fourth quarter.

• Against Baltimore (11/5), punted five times for 256 yards (51.2 avg.) with three kicks placed inside the 20-yard line. Pinned the Ravens deep in their own territory with a 56-yard punt that was downed at the Baltimore six-yard line. Placed a 41-yard punt that was fair caught at the Ravens' nine-yard line in the third quarter.

• Against Cincinnati (11/12), punted six times for 339 yards (56.5 avg.) with a season-long kick of 74 yards, the second-longest kick of his career. Flipped field position with a pair of punts (74, 66) in the final stanza.

• At Arizona (12/10), punted six times for 313 yards (52.2 avg.) with two kicks placed inside the 20-yard line. Flipped field position by nailing a 54-yard punt that went out of bounds at the Arizona 12-yard line early in the second quarter.

• At San Francisco (12/17), punted twice for 111 yards (55.5 avg.) with one kick placed inside the 20-yard line. Played in his 136th consecutive game with the Titans. In doing so, he passed former linebacker Keith Bulluck (135) and former defensive end Elvin Bethea (135) for fifth place in franchise history for consecutive games played. Flipped field position with a 59-yard punt that was downed at the San Francisco 13-yard line in the fourth quarter.

• Against Jacksonville (12/31), punted nine times for 383 yards (42.6 avg.) with four kicks placed inside the 20-yard line. Flipped field position with a 70-yard punt to the Jaguars' two-yard line in the third quarter.

• At Kansas City (1/6), punted three times for 131 yards (43.7 avg.) with two kicks placed inside the 20-yard line in his first career postseason game. Flipped field position by booming a 57-yard punt in the first stanza.

**2016 (16/0 - Tennessee):** Punted 77 times for 3,402 yards (44.2 avg.) with 32 kicks placed inside the 20-yard line. Registered 19 punts of 50 or more yards.

• At Detroit (9/18), punted three times for 142 yards (47.3 avg.) with one kick placed inside the 20-yard line. Pinned the Lions deep in their own territory with a 37-yard punt that was downed by Cody Riggs at the Lions' one-yard line in the second stanza.

• Against Oakland (9/25), punted six times for 311 yards (51.8 avg.) with three kicks placed inside the 20-yard line. Pinned the Raiders deep in their own territory with a 53-yard punt that was fair caught at the Oakland

seven-yard line. Boomed a 40-yard punt that was fair caught at the Raiders' nine-yard line in the second quarter. Pinned the Raiders deep in their own territory with a booming 62-yard punt that went out of bounds at the Oakland 10-yard line in the third quarter.

• Against Cleveland (10/16), punted five times for 225 yards (45.0 avg.) with three kicks placed inside the 20-yard line. Pinned the Browns deep in their own territory with a 29-yard punt that was fair caught at the Cleveland eight-yard line in the second quarter. Launched a 52-yard punt that was downed at the Browns' 11-yard line in the second stanza. Flipped field position with a 46-yard punt that was fair caught at the Browns' six-yard line in the third quarter.

• Against Indianapolis (10/23), punted four times for 188 yards (47.0 avg.) with three kicks placed inside the 20-yard line. Pinned the Colts deep in their own territory with a 29-yard punt that was downed at the Indianapolis seven-yard line in the second quarter. Boomed a 48-yard punt that was downed at the Colts' seven-yard line in the second quarter. Flipped field position with a 62-yard punt in the third quarter.

• Against Green Bay (11/13), punted four times for 166 yards (41.5 avg.). Forced a Trevor Davis muffed punt that was recovered by LeShaun Sims in the second quarter.

• At Chicago (11/27), punted four times for 177 yards (44.3 avg.) with two kicks placed inside the 20-yard line. Pinned the Bears deep in their own territory with a 44-yard punt that was fair caught at the Chicago 11-yard line.

• Against Denver (12/11), punted a season-high seven times for 308 yards (44.0 avg.) with three kicks placed inside the 20-yard line. Nailed a 43-yard punt that was fair caught at the Denver six-yard line late in the first stanza. Pinned the Broncos deep in their own territory late in the fourth quarter with a 47-yard punt that was downed by Tre McBride at the Denver two-yard line.

• At Kansas City (12/18), punted four times for 142 yards (35.5 avg.) and limited Tyreek Hill to just three return yards on three punt returns.

• Against Houston (1/1), punted five times for 211 yards (42.2 avg.) with a season-high five punts placed inside the 20-yard line. Boomed a 48-yard punt that went out of bounds at the Houston 10-yard line in the second quarter.

2015 (16/0 - Tennessee): Totaled 88 punts (tied for fifth place in franchise history), a 47.4-yard gross average (second in franchise history), a 40.3 net average (third in franchise history), a career-high 34 punts inside the 20 (third in franchise history) and only one touchback (career low). Accomplished a first-of-its-kind feat, becoming the first punter in NFL history to record 80 or more punts, a net average of 40 yards, and one or zero touchbacks in a single season. Boomed 42 punts of 50 or more yards in 2015. Placed a career-high seven punts inside the 20-yard line against Houston (12/27/15), which also gualified as the most ever recorded for the franchise (statistic tracked since 1976) and the most by any NFL punter in 2015. The seven punts inside the 20 also tied for the third-highest total in any NFL game since 1976. On his third punt of the day against Houston (12/27/15), passed Jim Norton (522) for second place on the franchise's all-time career punting list. Registered four punts at Tampa Bay (9/13/15) and became the third player in franchise history to reach 450 punts in a Titans/Oilers uniform.

• At Tampa Bay (9/13), punted four times for 189 yards (47.3 avg.) with one kick placed inisde the 20-yard line. Boomed a 57-yard punt in the second quarter. Pinned the Browns deep in their territory with a 38-yard punt that was downed at the two-yard line in the third quarter.

• Against Atlanta (10/25), punted seven times for 305 yards (43.6 avg.) with five kicks placed inside the 20-yard line. Pinned Atlanta deep in their own territory with a 36-yard punt that was fair caught at the Falcons' 12-yard line. Boomed a 54-yard punt that was fair caught at the Falcons' 15-yard line. Placed a 39-yard punt that was fair caught at the Atlanta 11-yard line in the second quarter. Pinned the Falcons deep in their own territory with a 38-yard punt that went out of bounds at the Atlanta 12-yard line.

• At Houston (11/1), posted seven punts for 349 yards (49.9 avg.) with three kicks placed inside the 20-yard line and a 45.9 net avg. Six of his seven punts went at least 50 yards or pinned the Texans inside the 20. Pinned the Texans deep in their territory with a 39-yard punt that was fair caught at the Houston 10-yard line in the second quarter. Boomed a 55-yard punt that went out of bounds at the Texans' seven-yard line.

• At Jacksonville (11/19), appeared in his 100th game with the Titans and punted five times for 226 yards (45.2 avg.) with two kicks placed inside the 20-yard line.

• At New England (12/20), punted five times for 272 yards (54.4 avg.) with one kick placed inside the 20-yard line. Boomed a 61-yard punt that Danny

Amendola later fumbled setting up the Titans' first scoring drive. Boomed a 56-yard punt that went out of bounds at the Patriots' six-yard line in the third quarter.

• Against Houston (12/27), punted a season-high nine punts for 427 yards (47.4 avg.) with a career-high seven kicks placed inside the 20-yard line. Boomed a 58-yard punt to the Texans' six-yard line in the first quarter. Pinned the Texans deep in their own territory with a 31-yard punt that went out of bounds at the Houston five-yard line. Blasted a 59-yard punt to the Texans' six-yard line in the fourth quarter. On his third punt of the day, passed Jim Norton (522) for second place on the franchise's all-time career punting list.

• At Indianapolis (1/3), punted six times for 300 yards (50.0 avg.) with two kicks placed inside the 20-yard line. Pinned the Colts deep in their own territory with a 51-yard punt to the Indianapolis nine-yard line in the opening stanza. Boomed a 52-yard punt that was fair caught at the Colts' eight-yard line in the third quarter.

**2014 (16/0 - Tennessee):** Appeared in all 16 games and set a franchise record with a 40.8 net punt average. Punted career-high 88 times for career-best 4,118 yards (46.8 avg.) with 28 kicks placed inside the opponents' 20-yard line. His 46.8 gross average was the third-highest of his career. Boomed 37 punts of 50 or more yards in 2014. Notched a 48.8-yard net average at Baltimore (11/9/14), the third best of his career and the fourth best in team history. Notched a career-long and franchise-tying long 79-yard punt against Indianapolis (12/28/14).

• At Kansas City (9/7), punted six times for 304 yards with three kicks placed inside the 20-yard line. Boomed a 63-yard punt in the first quarter and nailed a 56-yard punt that forced the returner out of bounds at the Chiefs' two-yard line in the second quarter. His 50.7 gross average was his highest since Dec. 30, 2012 (51.0 against Jacksonville), and his 63-yard punt was his longest since a 63-yarder on Sept. 22, 2013 against the Chargers.

• At Indianapolis (9/28), saw action in his 100th career regular season game and punted six times for 265 yards (44.2 avg.) with two kicks placed inside the 20-yard line. Pinned the Colts deep in their own territory with a 35-yard punt that was fair caught at the Indianapolis nine-yard line in the third quarter.

• Against Jacksonville (10/12), punted five times for 249 yards (49.8 avg.) with three kicks placed inside the 20-yard line. Flipped field position by booming a 69-yard punt in the fourth quarter. It was the third-longest punt of his career and his longest since Dec. 2, 2012 against the Houston Texans (70 yards).

• Against Houston (10/26), totaled six punts for a 51.7-yard gross average and a 48.7 net average with two punts placed inside the 20. His net average at the time was the third best of his career and the fourth best in team history (minimum four punts). In the third quarter, he booted a punt that went 62 yards and pinned the Texans on their own two-yard line. His six punts gave him 400 total punts in a Titans uniform. He became the fourth player in franchise history to reach 400 punts, joining Craig Hentrich (861), Jim Norton (519) and Cliff Parsley (429).

• At Baltimore (11/9), punted eight times for 414 yards (51.8 avg.) with a 48.8 net avg. His 48.8-yard net average was the third best of his career and the fourth best in team history. Boomed a 58-yard punt to the Ravens' 18-yard line in the fourth quarter.

• Against N.Y. Giants (12/7), punted six times for 284 yards (47.3 avg.). In the third quarter, recorded the 500th punt of his seven-year NFL career. He also moved past Cliff Parsley (431 career punts) for third place on the team's all-time career punts list.

• Against N.Y. Jets (12/14), punted six times for 295 yards (49.2 avg.) with three kicks placed inside the 20-yard line. Pinned the Jets deep in their own territory with a 49-yard punt that was fair caught at the New York seven-yard line in the second quarter. Placed a 38-yard punt that was fair caught at the Jets' 10-yard line in the second stanza. On his third punt of the game, which marked his 432nd punt as a member of the Titans, he moved past Cliff Parsley (431 career punts) for third place on the team's all-time punting list.

• Against Indianapolis (12/28), punted seven times for 383 yards (54.7 avg.) with a career-long punt of 79 yards. Three of his kicks were placed inside the 20-yard line. His 79-yarder broke his previous career long of 71 yards (at Miami on Nov. 11, 2012) and tied the franchise record. Jim Norton set the record against Kansas City on Nov. 22, 1964, and it never was equaled until Kern's attempt. Kern punted seven times against the Colts for a gross average of 54.7 yards per punt, a net average of 46.1 yards per punt and three punts inside the 20. His gross average was the third-highest of his career.

**2013 (16/0 - Tennessee):** Appeared in all 16 games and punted 78 times for 3,386 yards (43.4 avg.). Placed a career-best 32 punts inside the 20-yard line with a career-low two kicks as touchbacks. Set a career-high and a franchise record by placing six punts inside the 20-yard line against Houston (12/29/13). Boomed 24 punts of 50 or more yards in 2013.

• Against San Diego (9/22), punted three times for 140 yards (46.7 avg.) with two kicks placed inside the 20-yard line and a long of 63 yards. Flipped field position with a 63-yard punt that was downed at the Chargers' 17-yard line in the first quarter. Was credited with one rush for zero yards after fumbling a snap in the second quarter. Pinned the Chargers deep in their own territory with a 35-yard punt that was downed at the San Diego 11-yard line in the fourth quarter.

• Against N.Y. Jets (9/29), punted seven times for 293 yards (41.9 avg.) and tied a career-best with four kicks inside the 20-yard line. Boomed a 53-yard punt to the Jets' 15-yard line in the second quarter. Nailed a 50-yard punt to the Jets' 12-yard line early in the third quarter. Pinned the Jets deep in their territory with a 34-yard punt that was downed by Tommie Campbell at the New York one-yard line in the third quarter. Boomed a 54-yard punt to the Jets' 24-yard line in the third stanza.

• Against Arizona (12/15), punted three times for 145 yards (48.3 avg.) with two kicks placed inside the 20-yard line. Pinned the Cardinals deep in their own territory with a 51-yard punt that was downed at the Arizona three-yard line in the second quarter.

• Against Houston (12/29), punted six times for 253 yards (42.2 avg.) and set a franchise record with all six kicks being placed inside the 20-yard line. Pinned the Texans at their own five-yard line with a 38-yard punt late in the third quarter. Boomed a 53-yard punt that was fair caught at the Houston 10-yard line. Nailed a 56-yard punt that went out of bounds at the Texans' nine-yard line.

**2012 (16/0 – Tennessee):** Appeared in all 16 games and ranked fifth in the AFC with a franchise record 47.6 gross punt average. Ranked ninth in the AFC with a franchise record 40.4 net punting average. Posted career-highs with 10 punts and 391 punt yards against N.Y. Jets (12/17/12). Ranked third in franchise history with a career-best 49.0 net punting average at Jacksonville (11/25/12). Boomed a career-long 71-yard punt at Miami (11/11/12). Boomed 34 punts of 50 or more yards in 2012.

• Against New England (9/9), punted four times for 209 yards (52.3 avg.) and placed two punts inside the 20-yard line. Flipped field position by booming a 56-yard punt in the opening quarter. Nailed a 54-yard punt to the Patriots' eight-yard line late in the second quarter. Lined up in the back of the end zone and booted a 55-yard punt in the third quarter.

At San Diego (9/16), punted seven times for a then career-best 361 yards (51.6 avg.). Notched the third-best net punt average in franchise history with a then career-high 48.6 net punt average. Boomed a 63-yard punt to the Chargers' 25-yard line in the second quarter. Nailed a 54-yard punt that was marked out of bounds at the Chargers' 16-yard line in the third quarter.
At Houston (9/30), punted seven times for 326 yards (46.6 avg.) and placed two kicks inside the 20-yard line. Boomed a 50-yard punt to the Texans' 14-yard line in the first quarter. Pinned the Texans deep in their own territory with a 52-yard punt to the Houston 12-yard line in the second stanza. Placed a 33-yard punt to the Texans' 14-yard line late in the third quarter.

• Against Pittsburgh (10/11), punted five times for 261 yards (52.2 avg.) with two kicks placed inside the 20-yard line. Boomed a 61-yard punt to the Steelers' 15-yard line in the second quarter. Flipped field position by nailing a 58-yard punt late in the second quarter.

• At Miami (11/11), punted four times for 208 yards (52.0 avg.) with a net avg. of 48.0 yards. Placed three kicks inside the 20-yard line. Boomed a career-long 71-yard punt that rolled out of bounds at the Dolphins' 15-yard line in the first quarter. Nailed a 50-yard punt to the Dolphins' 14-yard line in the second quarter. Placed a 36-yard punt that was downed at the Miami eight-yard line in the fourth quarter.

• At Jacksonville (11/25), punted four times for 201 yards (50.3 avg.) and posted a career-best 49.0 net punting average. The net punting average ranked third in Titans' franchise history.

• Against Houston (12/2), punted six times for 303 yards (50.5 avg.) with two kicks inside the 20-yard line. Boomed a 70-yard punt to flip field position in the first quarter. Pinned the Texans deep in their own territory with a 40-yard punt that was downed at the Houston one-yard line in the second quarter. Registered a special teams tackle on coverage units.

 Against N.Y. Jets (12/17), punted a career-best 10 times for a career-high 391 yards with four kicks placed inside the 20-yard line. Pinned the Jets deep in their territory with a 44-yard punt that was fair-caught at the New York seven-yard line in the second quarter. Flipped field position with a 43-yard punt that fair-caught at the Jets' eight-yard line in the fourth quarter.

**2011 (16/0 – Tennessee):** Appeared in all 16 games and set a new franchise record with his 39.4-yard net average, topping Craig Hentrich's previous franchise high of 39.2 yards, set in 1998. Registered a career-high 86 punts for 3,747 yards (43.6 avg.). Set a career-high with 31 punts placed inside the 20-yard line in 2011. Ranked seventh in the AFC with a 39.4-yard net punt avg. Boomed 22 punts of 50 or more yards in 2011.

• Against Baltimore (9/18), punted three times for 119 yards with two punts placed inside the 20-yard line. Nailed a 55-yard punt in the first quarter. Pinned the Ravens deep in their own territory with a 33-yard punt that was downed by Gerald McRath at the Baltimore four-yard line in the opening stanza.

• Against Denver (9/25), punted four times for 176 yards (44.0 avg.). Boomed a 62-yard punt in the first quarter. Nailed a 51-yard punt later in the opening stanza. Kept a Titans' scoring drive alive by scooping up an errant snap and racing 21 yards down the right sideline in the second quarter.

• Against Houston (10/23), punted seven times for 319 yards (45.6 avg.) with two kicks inside the 20-yard line. Tallied a 44-yard punt that was downed at the Texans' eight-yard line in the first quarter. Boomed a 54-yard punt in the second quarter that went out of bounds at the Texans' six-yard line. Launched a 53-yard punt early in the third quarter.

• Against Indianapolis (10/30), tied a career-high with eight punts for 330 yards (41.3 avg.). Placed a 30-yard punt that was fair caught at the Colts' 13-yard line late in the first stanza. Boomed a 55-yard punt in the third quarter and a 54-yard punt in the final stanza.

• Against Jacksonville (12/24), punted four times for 172 yards (43.0 avg.) with three kicks placed inside the 20-yard line. Nailed a 47-yard punt that was downed at the Jaguars' three-yard line in the first quarter. Placed a 30-yard punt that was downed at the Jaguars' eight-yard line in the second stanza. Boomed a 51-yard punt that was fair caught at the Jaguars' 16-yard line in the third quarter.

• At Houston (1/1), punted six times for 286 yards (47.7 avg.) and tied a season-best with four kicks placed inside the 20-yard line and a 45.8 net avg. Placed a 35-yard punt that was downed at the Texans' 10-yard line in the first quarter. Nailed a 47-yard punt that was downed at the Texans' three-yard line in the second stanza. Boomed a 58-yard punt in the third quarter. Booted a 52-yard punt that went out of bounds at the Texans' five-yard line in the fourth quarter.

**2010 (16/0 – Tennessee):** Appeared in all 16 games and finished fifth in the AFC with a 39.1-yard net avg. Registered career-highs with 77 punts, 3,302 yards and 39.1 net avg. Tied a career high with four punts inside the 20-yard line at San Diego (10/31/10). Set new career-high with 352 punt yards at Kansas City (12/26/10). Boomed a career-best 68-yard punt against Philadelphia (10/24/10).

• Against Oakland (9/12), punted four times for 200 yards (50.0 avg.) with two kicks placed inside the 20-yard line. Booted a 37-yard punt that was downed at the Raiders' nine-yard line in the second quarter. Boomed a 59-yard punt in the fourth quarter.

• At N.Y. Giants (9/26), punted five times for 214 yards (42.8 avg.). Placed a 37-yard punt that was downed by Michael Griffin at the Giants' one-yard line, which led to a Titans' safety in the third quarter. Boomed a 55-yard punt in the third quarter.

• At San Diego (10/31), punted six times for 279 yards (46.5 avg.) and tied a career high by placing four punts inside the Chargers' 20-yard line. Placed a 35-yard punt that was downed at the San Diego nine-yard line. Boomed a 63-yard punt late in the third quarter. Nailed a 48-yard punt that was downed at the Chargers' three-yard line.

• At Houston (11/28), punted seven times for 328 yards (46.9 avg.) with two kicks placed inside the 20-yard line. Boomed a 56-yard punt to the Houston nine-yard line in the first quarter. Nailed a 50-yard punt later in the opening stanza. Booted a 56-yard punt to the Houston 15-yard line in the third quarter.

**2009** (6/0 - Denver; 10/0 - Tennessee): In 10 games with Titans, punted 37 times for 1,665 yards with 18 punts placed inside the 20-yard line and ranked fourth in the AFC with a 45.5 gross avg. Appeared in the first six games with the Denver Broncos and punted 27 times for 1,245 yards (46.1 avg.) while placing nine punts inside the 20-yard line.

• Against Dallas (10/4), boomed six punts for 305 yards (50.8 avg.) with two kicks downed inside the 20-yard line. Nailed four punts for a 55.3

average from Denver territory.

• Against Jacksonville (11/1), made his Titans debut and punted four times for 193 yards (48.3 avg.) with three punts placed inside the 20-yard line in the Titans' 30-13 victory. Boomed a 55-yard punt that sailed out of bounds at the Jaguars' seven-yard line in the second quarter. Nailed a 51-yard punt that was downed at the Jaguars' seven-yard line during the final stanza. Perfectly placed a 37-yard punt that was downed at the Jaguars' three-yard line late in the fourth quarter.

• Against Arizona (11/29), punted four times for 184 yards (46.0 avg.) with two kicks placed inside the 20-yard line in the Titans' 20-17 come-frombehind victory. Placed a 38-yard punt that was downed at the Cardinals' 10-yard line in the fourth quarter.

• At Seattle (1/3), punted four times for 214 yards (53.5 avg.), including a career-best 46.5 net avg. and a career-long 67-yard punt in the Titans' season-ending 17-13 victory. Nailed a 56-yard punt to the Seahawks' 19-yard line in the second quarter. Booted a career-best 67-yard punt in the second stanza.

**2008 (16/0 - Denver):** Appeared in all 16 games and ranked fifth in the league with a 46.7-yard gross punting average that marked the third-best season total by a Bronco in club history (min. 45 punts). Received all-rookie honors from Pro Football Weekly/PFWA and The Sporting News. Punted 46 times for 2,150 yards (46.7 gross / 37.8 net) with 13 punts placed inside the 20-yard line. Tied for the third-fewest touchbacks in the NFL with four, marking the fewest in a season by a Bronco with at least 45 punts since 1997 (Tom Rouen, 4).

• Against San Diego (9/14), punted three times for 161 yards (53.7 avg.)

• Against Tampa Bay (10/5), posted five punts for 248 yards (49.6 avg.) with two kicks placed inside the 20-yard line.

• At N.Y. Jets (11/30), nailed five punts for 214 yards (42.8 avg.) with four kicks inside the 20-yard line.

#### COLLEGE:

• Played 47 career games at the University of Toledo, punting 189 times for 7,994 yards (42.3 avg.) with 59 punts placed inside the 20-yard line.

• Ranked second in the nation in gross punting average (46.1 yds., 52 punts for 2,399 yards) and was a finalist for the Ray Guy Award (nation's best punter) as a senior.

• Earned third team All-America honors as a senior as the only player from the Mid-American Conference to receive Associated Press All-America honors.

• Named Mid-American Conference's Special Teams Player of the Year as a senior.

• Earned a bachelor's degree in geography from Toledo and posted a 3.38 grade point average while earning CoSIDA second-team academic all-district recognition as a senior.

#### PERSONAL:

• Married to Tiffany Kern and the couple has a son, Bryce Jeremiah, and two daughters, Anelle Naomi and Quinn Eliana.

• Was a two-time first-team all-state selection at Grand Island High School in Grand Island, N.Y., and averaged 39 yards per punt as a senior and 42.5 yards per punt as a junior.

• Also played basketball and was a long jumper and high hurdler on the track team in high school.

• List of favorites: (movie) "Shooter"; (TV show) "Gold Rush"; (music artist) LeCrae, Thousand Foot Krutch, KB, tobyMac; (school subject) geography; (car) 1969 Dodge Charger; (video game) "FIFA," "Tiger Woods PGA Golf"; (food) spaghetti; and (book) the Bible.

· Follow Kern on Twitter and on Instagram at @brettkern6.

• Born Brett Alan Kern on Feb. 17, 1986, in Grand Island, N.Y.

# **BRETT KERN'S GAME-BY-GAME**

	nver Bronco	os									2012 Ten	nessee Tit	ans								
Date	Орр	W/L	No	Yds	Avg	Net	TB	In 20	Lg	Blk	Date	Орр	W/L	No	Yds	Avg	Net	ТВ	In 20	Lg	Blk
Sept 8 Sept 14	@ Oak SD	W	2 3	80 161	40.0 53.7	38.5 42.0	0 1	1 1	42 64	0 0	Sept 9	NE	L	4	209	52.3	45.5	0	2	56	0
Sept 21	NO	Ŵ	2	105	52.5	37.5	0	0	56	0	Sept 16 Sept 23	@ SD Det	L W	7 1	361 41	51.6 41.0	48.6 41.0	1 0	3 0	63 41	0 0
Sept 28	@ KC	L	2	77	38.5	38.0	0	0	51	0	Sept 30	@ Hou	Ľ	7	326	46.6	41.7	Ő	2	60	0
Oct 5	TB	W	5	248	49.6	45.8	0	2	63	0	Oct 7	@ Min	L	6	256	42.7	42.8	0	3	53	0
Oct 12 Oct 20	Jax @ NE	L	4 5	192 243	48.0 48.6	39.5 32.0	1	0	52 62	0 0	Oct 11	Pit	W	5	261	52.2	44.8	1	2	61	0
Nov 2	Mia	L	4	243 185	46.3	32.0 45.0	0	3	61	0	Oct 21 Oct 28	@ Buf Ind	W	3 3	124 130	41.3 43.3	34.7 39.0	1	2 1	57 61	0
Nov 6	@ Cle	Ŵ	1	29	29.0	24.0	Û	Ő	29	Ő	Nov 4	Chi	Ĺ	6	299	49.8	30.0	1	1	59	1
Nov 16	@ Atl	W	3	127	42.3	39.3	0	1	52	0	Nov 11	@ Mia	W	4	208	52.0	48.0	0	3	71	0
Nov 23	Oak	L W	2 5	112 214	56.0 42.8	11.5 41.4	0	0 4	60 52	0 0	Nov 25	@ Jax	L	4	201	50.3	49.0	0	1	57	0
Nov 30 Dec 7	@ NYJ KC	W	1	52	42.0 52.0	20.0	0	4	52	0	Dec 2 Dec 9	Hou @ Ind	L	6 3	303 165	50.5 55.0	39.3 47.0	0	2 1	70 57	0 0
Dec 14	@ Car	Ľ	5	241	48.2	39.8	1	ů 0	57	Ő	Dec 3 Dec 17	NYJ	Ŵ	10	391	39.1	36.4	1	4	55	0
Dec 21	Buf	L	0	0	0.0	0.0	0	0	0	0	Dec 23	@ GB	L	8	376	47.0	34.4	0	2	54	0
Dec 28	@ SD	L 8-8	2 46	84 2,150	42.0 46.7	34.0 37.8	0	0	46 64	0	Dec 30	Jax	W	4	204	51.0	35.8	0	1	55	1
Totals		0-0	40	2,130	40.7	57.0	4	19	04	U	Totals		6-10	81	3,855	47.6	40.4	5	30	71	2
	nver Bronco											nessee Tit									
Date Sopt 13	Opp @ Cin	W/L W	<u>No</u> 8	Yds 340	Avg 42.5	Net 36.4	<b>TB</b> 0	In 20 3	Lg 56	Blk0	Date Cant 9	Орр	W/L	No	Yds	Avg	Net	TB	In 20	Lg	Blk
Sept 13 Sept 20	Cle	W	2	340 109	42.5 54.5	42.5	0	3 1	50	0	Sept 8 Sept 15	@ Pit @ Hou	WL	5 8	208 382	41.6 47.8	41.4 46.6	0 0	4 1	55 54	0 0
Sept 27	@ Oak	W	2	81	40.5	27.0	1	0	48	Ő	Sept 13	SD	Ŵ	3	140	46.7	44.3	0	2	63	0
Oct 4	Dal	W	6	305	50.8	41.7	2	2	62	0	Sept 29	NYJ	W	7	293	41.9	40.9	0	4	54	0
Oct 11	NE	W	5	231	46.2	37.8	1	2	64	0	Oct 6	KC	L	6	272	45.3	38.8	0	2	56	0
Oct 19 Nov 1	@ SD Jax	W	4 4	179 193	44.8 48.3	15.5 43.3	2 1	1 3	50 55	0 0	Oct 13	@ Sea	L	4	140	35.0	31.3	0	1	46	0
Nov 1 Nov 8	@ SF	W	4 5	217	40.5 43.4	43.3 44.0	0	3 2	55 57	0	Oct 20 Nov 3	SF @ StL	L W	6 5	263 228	43.8 45.6	43.8 35.0	0 1	3 1	55 55	0 0
Nov 15	Buf	W	3	119	39.7	31.3	Û	2	58	Ő	Nov 10	Jax	Ľ	5	219	43.8	42.6	0	1	53	0
Nov 23	@ Hou	W	4	176	44.0	41.5	0	2	51	0	Nov 14	Ind	L	3	117	39.0	34.0	0	0	48	0
Nov 29	Ari	W	4	184	46.0	41.3	1	2	56	0	Nov 24	@ Oak	W	4	163	40.8	29.0	0	1	49	1
Dec 6 Dec 13	@ Ind StL	L W	2 3	78 115	39.0 38.3	39.0 36.3	0	1 1	46 54	0 0	Dec 1	@ Ind @ Den	L	6 4	222 201	37.0 50.3	32.2 43.5	0	4 0	35 62	0
Dec 10 Dec 20	Mia	Ŵ	5	244	48.8	44.0	1	2	59	0	Dec 8 Dec 15	Ari	L	4	145	48.3	43.5	0	2	51	0
Dec 25	SD	L	3	125	41.7	39.7	0	2	46	0	Dec 22	@ Jax	Ŵ	3	140	46.7	38.7	1	0	50	0
Jan 3	@ Sea	W	4	214	53.5	46.5	1	1	67	0	Dec 29	Hou	W	6	253	42.2	42.2	0	6	56	0
Totals * First si	ix games wi	14-2 ith Denve	64 er: final 10	2,910 names wi	45.5 th Tennes	38.5	10	27	67	0	Totals		7-9	78	3,386	43.4	39.7	2	32	63	1
11151 5	ix games wi		51, IIIIdi IV	games wi	ui reinica.	300					2014 Ten	nessee Tit	ans								
2010 To	nnessee Tita	ans											14//	N.	Vala	A	Mat	TD	In 20	1.4	Blk
											Date	Орр	W/L	No	Yds	Avg	Net	TB		Lg	
Date	Орр	W/L	No	Yds	Avg	Net	TB	In 20	<b>Lg</b>	Blk	Sept 7	@ KC	W	6	304	50.7	42.8	0	3	63	0
Date Sept 12	<b>Opp</b> Oak	W/L W	4	200	50.0	44.5	0	2	60	0	Sept 7 Sept 14	@ KC Dal	W L	6 5	304 225	50.7 45.0	42.8 38.0	0 1	3 1	63 54	0 0
Date	Орр	W/L W L									Sept 7	@ KC	W	6	304	50.7	42.8		3	63	0
Date Sept 12 Sept 19 Sept 26 Oct 3	Opp Oak Pit @ NYG Den	<b>W/L</b> W W L	4 5 5 6	200 244 214 245	50.0 48.8 42.8 40.8	44.5 42.2 36.6 31.5	0 0 1 1	2 1 1 0	60 57 55 60	0 0 0	Sept 7 Sept 14 Sept 21	@ KC Dal @ Cin	W L L L	6 5 4 6 4	304 225 141	50.7 45.0 35.3	42.8 38.0 25.3 41.8 34.8	0 1 2	3 1 0 2 1	63 54 45 55 54	0 0 0
Date Sept 12 Sept 19 Sept 26 Oct 3 Oct 10	Oak Pit @ NYG Den @ Dal	<b>W/L</b> W U U W	4 5 5 6 5	200 244 214 245 174	50.0 48.8 42.8 40.8 34.8	44.5 42.2 36.6 31.5 34.6	0 0 1 1 0	2 1 1 0 2	60 57 55 60 45	0 0 0 0	Sept 7 Sept 14 Sept 21 Sept 28 Oct 5 Oct 12	@ KC Dal @ Cin @ Ind Cle Jax	W L L L W	6 5 4 6 4 5	304 225 141 265 188 249	50.7 45.0 35.3 44.2 47.0 49.8	42.8 38.0 25.3 41.8 34.8 39.8	0 1 2 0 0 2	3 1 0 2 1 3	63 54 45 55 54 69	0 0 0 1 0
Date Sept 12 Sept 19 Sept 26 Oct 3 Oct 10 Oct 18	Opp Oak Pit @ NYG Den @ Dal @ Jax	W/L W U W W W	4 5 6 5 2	200 244 214 245 174 98	50.0 48.8 42.8 40.8 34.8 49.0	44.5 42.2 36.6 31.5 34.6 50.0	0 0 1 1 0 0	2 1 1 0 2 1	60 57 55 60 45 51	0 0 0 0 0	Sept 7 Sept 14 Sept 21 Sept 28 Oct 5 Oct 12 Oct 12	@ KC Dal @ Cin @ Ind Cle Jax @ Was	W L L L W L	6 5 4 6 4 5 5	304 225 141 265 188 249 196	50.7 45.0 35.3 44.2 47.0 49.8 39.2	42.8 38.0 25.3 41.8 34.8 39.8 39.0	0 1 2 0 0 2 0	3 1 0 2 1 3 2	63 54 45 55 54 69 44	0 0 0 1 0
Date Sept 12 Sept 19 Sept 26 Oct 3 Oct 10	Opp Oak Pit @ NYG Den @ Dal @ Jax Phi	<b>W/L</b> W U U W	4 5 5 6 5	200 244 214 245 174	50.0 48.8 42.8 40.8 34.8	44.5 42.2 36.6 31.5 34.6 50.0 44.0	0 0 1 1 0	2 1 1 0 2	60 57 55 60 45	0 0 0 0	Sept 7 Sept 14 Sept 21 Sept 28 Oct 5 Oct 12 Oct 19 Oct 26	<ul> <li>W KC</li> <li>Dal</li> <li>W Cin</li> <li>W Ind</li> <li>Cle</li> <li>Jax</li> <li>W Was</li> <li>Hou</li> </ul>	W L L L W	6 5 4 6 4 5	304 225 141 265 188 249 196 310	50.7 45.0 35.3 44.2 47.0 49.8 39.2 51.7	42.8 38.0 25.3 41.8 34.8 39.8 39.0 48.7	0 1 2 0 0 2	3 1 0 2 1 3 2 2	63 54 45 55 54 69 44 62	0 0 0 1 0 0 0
Date           Sept 12           Sept 19           Sept 26           Oct 3           Oct 10           Oct 18           Oct 24	Opp Oak Pit @ NYG Den @ Dal @ Jax	W/L W U W W W W	4 5 6 5 2 4	200 244 214 245 174 98 192	50.0 48.8 42.8 40.8 34.8 49.0 48.0	44.5 42.2 36.6 31.5 34.6 50.0	0 0 1 1 0 0 0	2 1 0 2 1 0	60 57 55 60 45 51 68	0 0 0 0 0 0 0	Sept 7 Sept 14 Sept 21 Sept 28 Oct 5 Oct 12 Oct 12	@ KC Dal @ Cin @ Ind Cle Jax @ Was	W L L L W L	6 5 4 6 4 5 5 6	304 225 141 265 188 249 196	50.7 45.0 35.3 44.2 47.0 49.8 39.2	42.8 38.0 25.3 41.8 34.8 39.8 39.0	0 1 2 0 0 2 0 0	3 1 0 2 1 3 2	63 54 45 55 54 69 44	0 0 0 1 0
Date           Sept 12           Sept 19           Sept 26           Oct 3           Oct 10           Oct 18           Oct 24           Oct 31           Nov 14           Nov 21	Opp Oak Pit @ NYG Den @ Dal @ Jax Phi @ SD @ Mia Was	W/L W U W W W W L L L	4 5 6 5 2 4 6 5 5 5	200 244 214 245 174 98 192 279 209 169	50.0 48.8 42.8 40.8 34.8 49.0 48.0 46.5 41.8 33.8	44.5 42.2 36.6 31.5 34.6 50.0 44.0 44.2 37.8 31.4	0 0 1 1 0 0 0 0 0 1 0	2 1 0 2 1 0 4 2 2	60 57 55 60 45 51 68 63 52 51	0 0 0 0 0 0 0 0 0 0 0	Sept 7 Sept 14 Sept 21 Sept 28 Oct 5 Oct 12 Oct 19 Oct 26 Nov 9 Nov 17 Nov 23	<ul> <li>@ KC</li> <li>Dal</li> <li>@ Cin</li> <li>@ Ind</li> <li>Cle</li> <li>Jax</li> <li>@ Was</li> <li>Hou</li> <li>@ Bal</li> <li>Pit</li> <li>@ Phi</li> </ul>	W L L W L L	6 5 4 6 4 5 5 6 8 4 6	304 225 141 265 188 249 196 310 414 141 294	50.7 45.0 35.3 44.2 47.0 49.8 39.2 51.7 51.8 35.3 49.0	42.8 38.0 25.3 41.8 34.8 39.8 39.0 48.7 48.8 31.8 40.7	0 1 2 0 0 2 0 0 0	3 1 0 2 1 3 2 2 0 2 2	63 54 45 55 54 69 44 62 58 51 57	0 0 0 1 0 0 0 0
Date           Sept 12           Sept 19           Sept 26           Oct 3           Oct 10           Oct 18           Oct 24           Oct 31           Nov 14           Nov 21           Nov 28	Opp Oak Pit @ NYG Den @ Dal @ Jax Phi @ SD @ Mia Was @ Hou	W/L W W U W W W L	4 5 5 6 5 2 4 6 5 5 7	200 244 214 245 174 98 192 279 209 169 328	50.0 48.8 42.8 40.8 34.8 49.0 48.0 46.5 41.8 33.8 46.9	44.5 42.2 36.6 31.5 34.6 50.0 44.0 44.2 37.8 31.4 43.6	0 0 1 1 0 0 0 0 0 1 0 0	2 1 0 2 1 0 4 2 2 2	60 57 55 60 45 51 68 63 52 51 56	0 0 0 0 0 0 0 0 0 0 0 0 0 0	Sept 7 Sept 14 Sept 21 Sept 28 Oct 5 Oct 12 Oct 19 Oct 26 Nov 9 Nov 17 Nov 23 Nov 30	<ul> <li>@ KC</li> <li>Dal</li> <li>@ Cin</li> <li>@ Ind</li> <li>Cle</li> <li>Jax</li> <li>@ Was</li> <li>Hou</li> <li>@ Bal</li> <li>Pit</li> <li>@ Phi</li> <li>@ Hou</li> </ul>	W L L W L L	6 5 4 6 4 5 5 6 8 4 6 5	304 225 141 265 188 249 196 310 414 141 294 226	50.7 45.0 35.3 44.2 47.0 49.8 39.2 51.7 51.8 35.3 49.0 45.2	42.8 38.0 25.3 41.8 34.8 39.8 39.0 48.7 48.8 31.8 40.7 41.2	0 1 2 0 0 2 0 0 0 0 0 0 0 0 0	3 1 0 2 1 3 2 2 0 2 2 2 2	63 54 45 55 54 69 44 62 58 51 57 58	0 0 0 1 0 0 0 0 0 0 0 0 0 0
Date           Sept 12           Sept 19           Sept 26           Oct 3           Oct 10           Oct 18           Oct 24           Oct 31           Nov 14           Nov 21           Nov 28           Dec 5	Opp Oak Pit @ NYG Den @ Dal @ Jax Phi @ SD @ Mia Was @ Hou Jax	W/L W U W W W U L L L L	4 5 6 5 2 4 6 5 5 7 2	200 244 214 245 174 98 192 279 209 169 328 72	50.0 48.8 42.8 40.8 34.8 49.0 48.0 46.5 41.8 33.8 46.9 36.0	44.5 42.2 36.6 31.5 34.6 50.0 44.0 44.2 37.8 31.4 43.6 36.0	0 0 1 0 0 0 0 1 0 0 0 0	2 1 0 2 1 0 4 2 2 2 0	60 57 55 60 45 51 68 63 52 51 56 40	0 0 0 0 0 0 0 0 0 0 0 0 0 0 0	Sept 7 Sept 14 Sept 21 Sept 28 Oct 5 Oct 12 Oct 19 Oct 26 Nov 9 Nov 17 Nov 23 Nov 30 Dec 7	<ul> <li>(C) Cin</li> &lt;</ul>	W L L U U L L L L	6 5 4 6 4 5 6 8 4 6 5 6	304 225 141 265 188 249 196 310 414 141 294 226 284	50.7 45.0 35.3 44.2 47.0 49.8 39.2 51.7 51.8 35.3 49.0 45.2 47.3	42.8 38.0 25.3 41.8 39.8 39.0 48.7 48.8 31.8 40.7 41.2 39.2	0 1 2 0 0 2 0 0 0 0 0 0 0 0 0 0 0 0	3 1 0 2 1 3 2 2 0 2 2 2 2 1	63 54 45 55 54 69 44 62 58 51 57 58 55	0 0 0 1 0 0 0 0 0 0 0 0 0 0
Date           Sept 12           Sept 19           Sept 26           Oct 3           Oct 10           Oct 18           Oct 24           Oct 31           Nov 14           Nov 21           Nov 28	Opp Oak Pit @ NYG Den @ Dal @ Jax Phi @ SD @ Mia Was @ Hou	W/L W U W W W W L L L	4 5 5 6 5 2 4 6 5 5 7	200 244 214 245 174 98 192 279 209 169 328	50.0 48.8 42.8 40.8 34.8 49.0 48.0 46.5 41.8 33.8 46.9	44.5 42.2 36.6 31.5 34.6 50.0 44.0 44.2 37.8 31.4 43.6	0 0 1 1 0 0 0 0 0 1 0 0	2 1 0 2 1 0 4 2 2 2	60 57 55 60 45 51 68 63 52 51 56	0 0 0 0 0 0 0 0 0 0 0 0 0 0	Sept 7 Sept 7 Sept 14 Sept 21 Sept 28 Oct 5 Oct 12 Oct 19 Oct 26 Nov 17 Nov 23 Nov 30 Dec 7 Dec 14	<ul> <li>KC</li> <li>Dal</li> <li>Cin</li> <li>Ind</li> <li>Cle</li> <li>Jax</li> <li>Was</li> <li>Hou</li> <li>Bal</li> <li>Pit</li> <li>Phi</li> <li>Hou</li> <li>NYG</li> <li>NYJ</li> </ul>	W L L W L L L L	6 5 4 6 4 5 5 6 8 4 6 5 6 6	304 225 141 265 188 249 196 310 414 141 294 226 284 295	50.7 45.0 35.3 44.2 47.0 49.8 39.2 51.7 51.8 35.3 49.0 45.2 47.3 49.2	42.8 38.0 25.3 41.8 39.8 39.0 48.7 48.8 31.8 40.7 41.2 39.2 45.3	0 1 2 0 0 2 0 0 0 0 0 0 0 0 0	3 1 0 2 1 3 2 2 0 2 2 2 2	63 54 45 55 54 69 44 62 58 51 57 58 55 55 56	0 0 0 1 0 0 0 0 0 0 0 0 0 0 0
Date           Sept 12           Sept 19           Sept 26           Oct 30           Oct 10           Oct 31           Nov 14           Nov 21           Nov 25           Dec 5           Dec 19           Dec 26	Opp Oak Pit @ NYG Den @ Dal @ Jax Phi @ SD @ Mia Was @ Hou Jax Ind Hou @ KC	W/L W U W W W U L L L L L	4 5 6 5 2 4 6 5 5 7 2 4 4 8	200 244 214 245 174 98 192 279 209 209 169 328 72 165 150 352	50.0 48.8 42.8 40.8 34.8 49.0 48.0 46.5 41.8 33.8 46.9 36.0 41.3 37.5 44.0	44.5 42.2 36.6 31.5 34.6 50.0 44.0 44.2 37.8 31.4 43.6 36.0 41.3 34.5 37.0	0 0 1 1 0 0 0 1 0 0 0 0 0 0 0 1	2 1 0 2 1 0 4 2 2 2 0 0 0 2 3	60 57 55 60 45 51 68 63 52 51 56 40 46 46 58	0 0 0 0 0 0 0 0 0 0 0 0 0 0 0 0 0 0 0	Sept 7 Sept 14 Sept 21 Sept 28 Oct 5 Oct 12 Oct 19 Oct 26 Nov 9 Nov 17 Nov 23 Nov 30 Dec 7	<ul> <li>(C) Cin</li> &lt;</ul>	W L L L L L L L L	6 5 4 6 4 5 6 8 4 6 5 6	304 225 141 265 188 249 196 310 414 141 294 226 284	50.7 45.0 35.3 44.2 47.0 49.8 39.2 51.7 51.8 35.3 49.0 45.2 47.3	42.8 38.0 25.3 41.8 39.8 39.0 48.7 48.8 31.8 40.7 41.2 39.2	0 1 2 0 0 2 0 0 0 0 0 0 0 0 0 0 0 1 1	3 1 0 2 1 3 2 2 0 2 2 2 2 1 3 1 3 1 3	63 54 45 55 54 69 44 62 58 51 57 58 55 55 56 51 79	0 0 0 1 0 0 0 0 0 0 0 0 0
Date           Sept 12           Sept 19           Sept 26           Oct 30           Oct 10           Oct 24           Oct 31           Nov 14           Nov 21           Nov 28           Dec 5           Dec 9           Dec 19           Dec 26           Jan 2	Opp Oak Pit @ NYG Den @ Dal @ Jax Phi @ SD @ Mia Was @ Hou Jax Ind Hou	W/L W U W W W U U U U U U U U	4 5 6 5 2 4 6 5 5 7 2 4 4 8 5	200 244 214 245 174 98 192 279 209 169 328 72 165 150 352 211	50.0 48.8 42.8 40.8 34.8 49.0 48.0 46.5 41.8 33.8 46.9 36.0 41.3 37.5 44.0 42.2	44.5 42.2 36.6 31.5 34.6 50.0 44.0 44.2 37.8 31.4 43.6 36.0 41.3 34.5 37.0 42.2	0 0 1 0 0 0 0 1 0 0 0 0 0 0 1 0	2 1 1 0 2 1 0 4 2 2 2 0 0 2 3 2	60 57 55 60 45 51 68 63 52 51 56 40 46 46 58 48	0 0 0 0 0 0 0 0 0 0 0 0 0 0 0 0 0 0 0	Sept 7 Sept 14 Sept 21 Sept 28 Oct 5 Oct 12 Oct 19 Oct 26 Nov 9 Nov 17 Nov 23 Nov 30 Dec 7 Dec 14 Dec 18	<ul> <li>KC</li> <li>Dal</li> <li>Cin</li> <li>Ind</li> <li>Cle</li> <li>Jax</li> <li>Was</li> <li>Hou</li> <li>Bal</li> <li>Pit</li> <li>Phi</li> <li>Hou</li> <li>NYG</li> <li>NYJ</li> <li>Jax</li> </ul>	W L L L L L L L L	6 5 4 6 4 5 6 8 4 6 5 6 6 5	304 225 141 265 188 249 196 310 414 141 294 226 284 295 203	50.7 45.0 35.3 44.2 47.0 49.8 39.2 51.7 51.8 35.3 49.0 45.2 47.3 49.2 40.6	42.8 38.0 25.3 41.8 34.8 39.8 39.0 48.7 48.8 31.8 40.7 41.2 39.2 45.3 34.4	0 1 2 0 0 2 0 0 0 0 0 0 0 0 0 0 0 0	3 1 0 2 1 3 2 2 0 2 2 2 2 1 3 1	63 54 45 55 54 69 44 62 58 51 57 58 55 56 51	0 0 0 1 0 0 0 0 0 0 0 0 0 0 0 0 0
Date           Sept 12           Sept 19           Sept 26           Oct 30           Oct 18           Oct 24           Oct 31           Nov 24           Nov 28           Dec 5           Dec 9           Dec 19           Dec 26           Jan 2           Totals	Opp Oak Pit @ NYG Den @ Dal @ Jax Phi @ SD @ Mia Was @ Hou Jax Ind Hou @ KC @ Ind	W/L W U W W W U L L L L U C 6-10	4 5 6 5 2 4 6 5 5 7 2 4 4 8	200 244 214 245 174 98 192 279 209 209 169 328 72 165 150 352	50.0 48.8 42.8 40.8 34.8 49.0 48.0 46.5 41.8 33.8 46.9 36.0 41.3 37.5 44.0	44.5 42.2 36.6 31.5 34.6 50.0 44.0 44.2 37.8 31.4 43.6 36.0 41.3 34.5 37.0	0 0 1 1 0 0 0 1 0 0 0 0 0 0 0 1	2 1 0 2 1 0 4 2 2 2 0 0 0 2 3	60 57 55 60 45 51 68 63 52 51 56 40 46 46 58	0 0 0 0 0 0 0 0 0 0 0 0 0 0 0 0 0 0 0	Sept 7 Sept 14 Sept 21 Sept 28 Oct 5 Cct 12 Oct 19 Oct 26 Nov 9 Nov 77 Nov 23 Nov 30 Dec 7 Dec 14 Dec 18 Dec 28 <b>Totals</b>	<ul> <li>KC</li> <li>Dal</li> <li>Cin</li> <li>Ind</li> <li>Cle</li> <li>Jax</li> <li>Was</li> <li>Hou</li> <li>Bal</li> <li>Pit</li> <li>Phi</li> <li>Hou</li> <li>NYG</li> <li>NYJ</li> <li>Jax</li> </ul>	W L L W L L L L L L L 2-14	6 5 4 6 4 5 6 8 4 6 5 6 6 5 7	304 225 141 265 188 249 196 310 414 141 294 226 284 295 203 383	50.7 45.0 35.3 44.2 47.0 49.8 39.2 51.7 51.8 35.3 49.0 45.2 47.3 49.2 40.6 54.7	42.8 38.0 25.3 41.8 34.8 39.8 39.0 48.7 48.8 31.8 40.7 41.2 39.2 45.3 34.4 46.1	0 1 2 0 0 2 0 0 0 0 0 0 0 0 0 0 0 1 1	3 1 0 2 1 3 2 2 0 2 2 2 2 1 3 1 3 1 3	63 54 45 55 54 69 44 62 58 51 57 58 55 56 51 79	0 0 0 1 0 0 0 0 0 0 0 0 0 0 0 0 0 0 0 0
Date           Sept 12           Sept 19           Sept 26           Oct 30           Oct 18           Oct 24           Oct 31           Nov 14           Nov 21           Nov 22           Dec 5           Dec 9           Dec 19           Dec 26           Jan 2           Totals           2011 Tel	Opp Oak Pit @ NYG Den @ Dal @ Jax Phi @ SD @ Mia Was @ Hou Jax Ind Hou @ KC @ Ind	W/L           W           L           W           L           W           L           Stans	4 5 6 5 2 4 6 5 5 7 2 4 4 8 5 7 7	200 244 214 245 174 98 192 279 209 169 328 72 165 150 352 211 <b>3,302</b>	50.0 48.8 42.8 40.8 34.8 49.0 48.0 46.5 41.8 33.8 46.9 36.0 41.3 37.5 44.0 42.2 <b>42.9</b>	44.5 42.2 36.6 31.5 50.0 44.0 44.2 37.8 31.4 43.6 36.0 41.3 34.5 37.0 42.2 <b>39.1</b>	0 0 1 1 0 0 0 1 0 0 0 0 0 0 1 0 0 4	2 1 0 2 1 0 4 2 2 2 0 0 2 3 2 2 4	60 57 55 60 45 51 68 63 52 51 56 40 46 46 58 48 <b>68</b>	0 0 0 0 0 0 0 0 0 0 0 0 0 0 0 0 0 0 0	Sept 7 Sept 14 Sept 21 Sept 28 Oct 52 Oct 12 Oct 19 Oct 26 Nov 9 Nov 17 Nov 23 Nov 30 Dec 7 Dec 14 Dec 18 Dec 28 Totals 2015 Ten Date	© KC Dal @ Cin @ Ind Cle Jax @ Was Hou @ Bal Pit @ Phi @ Phi @ Hou NYG NYJ @ Jax Ind	W L L U L L L L L L L L L L L L L L L L	6 5 4 6 5 5 6 8 4 6 5 6 6 5 7 <b>88</b> <b>88</b>	304 225 141 265 188 249 196 310 414 141 296 284 295 203 383 <b>4,118</b> Yds	50.7 45.0 35.3 44.2 47.0 49.8 39.2 51.7 51.8 35.3 49.0 45.2 47.3 49.2 40.6 54.7 46.8 <b>Avg</b>	42.8 38.0 25.3 41.8 39.8 39.0 48.7 48.8 31.8 40.7 41.2 39.2 45.3 34.4 46.1 40.8 Net	0 1 2 0 0 2 0 0 0 0 0 0 0 0 0 0 0 1 1 7 <b>TB</b>	3 1 0 2 1 3 2 2 0 2 2 2 1 3 1 3 1 3 28 In 20	63 54 45 55 54 69 44 62 58 51 57 58 55 56 51 79 <b>79</b>	0 0 1 0 0 0 0 0 0 0 0 0 0 0 0 1 8 1k
Date           Sept 12           Sept 19           Sept 26           Oct 30           Oct 18           Oct 24           Oct 31           Nov 14           Nov 28           Dec 5           Dec 9           Dec 26           Jan 2           Totals           2011 Ter           Date	Opp Oak Pit @ NYG Den @ Dal @ Jax Phi @ SD @ Mia Was @ Hou Jax Ind Hou @ KC @ Ind	W/L           W           L           W           U           W           U	4 5 5 6 5 2 4 6 5 5 7 2 4 4 8 5 7 7 7 7 <b>No</b>	200 244 214 245 174 98 192 279 209 169 328 72 165 150 352 211 <b>3,302</b>	50.0 48.8 42.8 40.8 34.8 49.0 46.5 41.8 33.8 46.0 41.3 37.5 44.0 42.2 42.9 Avg	44.5 42.2 36.6 31.5 50.0 44.0 44.2 37.8 31.4 43.6 36.0 41.3 34.5 37.0 42.2 <b>39.1</b> Net	0 0 1 1 0 0 0 0 1 0 0 0 0 0 0 1 0 0 4 <b>TB</b>	2 1 0 2 1 0 4 2 2 0 0 0 2 3 2 2 4	60 57 55 60 45 51 68 63 52 51 56 40 46 46 58 48 <b>68</b>	0 0 0 0 0 0 0 0 0 0 0 0 0 0 0 0 0 0 0	Sept 7 Sept 7 Sept 14 Sept 21 Sept 28 Oct 5 Oct 12 Oct 19 Oct 26 Nov 9 Nov 17 Nov 30 Dec 7 Dec 14 Dec 18 Dec 28 Totals <b>2015 Ten</b> Date Sept 13	© KC Dal @ Cin @ Ind Cle Jax @ Was Hou @ Bal Pit @ Phi @ Hou NYG NYJ @ Jax Ind nessee Tit Opp @ TB	W L L U L L L L L L L L L L L L W V Z-14	6 5 4 6 5 5 6 8 4 6 5 6 6 5 7 <b>88</b> <b>No</b> 4	304 225 141 265 188 249 196 310 414 141 294 226 284 295 203 383 <b>4,118</b> <b>Yds</b> 189	50.7 45.0 35.3 44.2 47.0 49.8 39.2 51.7 51.8 35.3 49.0 45.2 47.3 49.2 40.6 54.7 <b>46.8</b> <b>Avg</b> 47.3	42.8 38.0 25.3 41.8 39.8 39.0 48.7 48.8 31.8 40.7 41.2 39.2 45.3 34.4 46.1 40.8 Net 43.0	0 1 2 0 0 2 0 0 0 0 0 0 0 0 0 0 0 0 0 1 1 7 7 <b>TB</b>	3 1 0 2 1 3 2 2 0 2 2 2 2 1 3 1 3 1 3 2 8 <b>In 20</b> 1	63 54 45 54 69 44 62 58 51 57 58 55 56 51 79 <b>79</b> <b>79</b> 57	0 0 0 1 0 0 0 0 0 0 0 0 0 0 0 0 0 0 1 8 <b>Ik</b>
Date           Sept 12           Sept 19           Sept 26           Oct 10           Oct 18           Oct 24           Oct 31           Nov 14           Nov 21           Nov 28           Dec 5           Dec 9           Dec 19           Dec 26           Jan 2           Totals           2011 Tel           Date           Sept 11	Opp Oak Pit @ NYG Den @ Dal @ Jax Phi @ SD @ Mia Was @ Hou Jax Ind Hou @ KC @ Ind	W/L           W           L           W           L           W           L           Stans	4 5 6 5 2 4 6 5 5 7 2 4 4 8 5 7 7	200 244 214 245 174 98 192 279 209 169 328 72 165 150 352 211 <b>3,302</b>	50.0 48.8 42.8 40.8 34.8 49.0 48.0 46.5 41.8 33.8 46.9 36.0 41.3 37.5 44.0 42.2 <b>42.9</b>	44.5 42.2 36.6 31.5 50.0 44.0 44.2 37.8 31.4 43.6 36.0 41.3 34.5 37.0 42.2 <b>39.1</b>	0 0 1 1 0 0 0 1 0 0 0 0 0 0 1 0 0 4	2 1 0 2 1 0 4 2 2 2 0 0 2 3 2 2 4	60 57 55 60 45 51 68 63 52 51 56 40 46 46 58 48 <b>68</b>	0 0 0 0 0 0 0 0 0 0 0 0 0 0 0 0 0 0 0	Sept 7 Sept 14 Sept 21 Sept 28 Oct 5 Oct 12 Oct 19 Oct 26 Nov 9 Nov 17 Nov 23 Nov 30 Dec 7 Dec 14 Dec 18 Dec 28 <b>Totals</b> <b>2015 Ten</b> Date Sept 13 Sept 20	© KC Dal @ Cin @ Ind Cle Jax @ Was Hou @ Bal Pit @ Phi @ Hou NYG NYJ @ Jax Ind nessee Tit Opp @ TB @ Cle	W L L U L L L L L L L L L L L L L L L L	6 5 4 6 5 5 6 8 8 4 6 5 7 <b>88</b> <b>No</b> 4 6	304 225 141 265 188 249 196 310 414 141 294 226 284 293 203 383 <b>4,118</b> <b>Yds</b> 189 298	50.7 45.0 35.3 44.2 47.0 49.8 39.2 51.7 51.8 35.3 49.0 45.2 47.3 49.0 45.2 47.3 49.0 6 54.7 <b>46.8</b> <b>Avg</b> 47.3 49.7	42.8 38.0 25.3 41.8 39.8 39.0 48.7 48.8 39.0 48.7 48.7 41.2 39.2 45.3 34.4 46.1 40.8 Net 43.0 24.0	0 1 2 0 0 2 0 0 0 0 0 0 0 0 0 0 0 1 1 7 <b>TB</b>	3 1 0 2 1 3 2 2 0 2 2 2 2 2 1 3 1 3 2 8 <b>In</b> 8 <b>In</b> 8 9 8 9 8 9 8 1 1 1 1	63 54 45 55 54 69 44 62 58 51 57 58 55 56 51 79 <b>79</b> <b>79</b> <b>29</b>	0 0 1 0 0 0 0 0 0 0 0 0 0 0 0 1 8 1k
Date           Sept 12           Sept 19           Sept 26           Oct 30           Oct 10           Oct 18           Oct 24           Oct 31           Nov 24           Nov 28           Dec 5           Dec 9           Dec 19           Dec 26           Jan 2           Totals           Sept 11           Sept 11           Sept 18           Sept 25	Opp Oak Pit @ NYG Den @ Dal @ Jax Phi @ SD @ Mia Was @ Hou Jax Ind Hou @ KC @ Ind	W/L           W           U           W           U           W           U           L           L           L           L           L           L           L           C           G610           W/L           L	4 5 5 6 5 2 4 6 5 5 7 2 4 4 8 5 7 7 2 4 8 5 7 7 7 7 7 7 7 7 7 7 3 4	200 244 214 245 174 98 192 279 209 169 328 72 165 150 352 211 <b>3,302</b> <b>Yds</b> 291 119 176	50.0 48.8 42.8 40.8 34.8 34.8 49.0 48.0 46.5 41.8 33.8 46.9 36.0 41.3 37.5 44.0 <b>42.9</b> <b>41.6</b> 39.7 44.0	44.5 42.2 36.6 31.5 34.6 50.0 44.0 44.2 37.8 31.4 43.6 36.0 41.3 34.5 37.0 42.2 <b>39.1</b> <b>Net</b> 34.3 38.3 32.3	0 0 1 1 0 0 0 0 0 0 0 0 0 0 0 0 0 0 0 0	2 1 0 4 2 2 2 0 0 0 2 2 3 2 2 4 <b>In 20</b> 2 2 0 0	60 57 55 60 45 51 68 63 52 51 56 40 46 46 46 46 8 8 <b>68</b> <b>68</b> <b>68</b> <b>68</b>	0 0 0 0 0 0 0 0 0 0 0 0 0 0 0 0 0 0 0	Sept 7 Sept 7 Sept 14 Sept 21 Sept 28 Oct 5 Oct 12 Oct 19 Oct 26 Nov 9 Nov 17 Nov 30 Dec 7 Dec 14 Dec 18 Dec 28 Totals <b>2015 Ten</b> Date Sept 13	© KC Dal @ Cin @ Ind Cle Jax @ Was Hou @ Bal Pit @ Phi @ Hou NYG NYJ @ Jax Ind nessee Tit Opp @ TB	W L L W L L L L L L L L L L L W L W L	6 5 4 6 5 5 6 8 4 6 5 6 6 5 7 <b>88</b> <b>No</b> 4	304 225 141 265 188 249 196 310 414 141 294 226 284 295 203 383 <b>4,118</b> <b>Yds</b> 189	50.7 45.0 35.3 44.2 47.0 49.8 39.2 51.7 51.8 35.3 49.0 45.2 47.3 49.0 45.2 47.3	42.8 38.0 25.3 41.8 39.8 39.0 48.7 48.8 31.8 40.7 41.2 39.2 45.3 34.4 46.1 40.8 Net 43.0	0 1 2 0 0 0 0 0 0 0 0 0 0 0 0 0 0 0 1 1 7 <b>TB</b> 0 0	3 1 0 2 1 3 2 2 0 2 2 2 2 1 3 1 3 1 3 2 8 <b>In 20</b> 1	63 54 45 54 69 44 62 58 51 57 58 55 56 51 79 <b>79</b> <b>79</b> 57	0 0 0 1 0 0 0 0 0 0 0 0 0 0 0 0 0 0 0 1 1 8 1k 0 0 0
Date           Sept 12           Sept 19           Sept 26           Oct 30           Oct 18           Oct 24           Oct 31           Nov 24           Nov 28           Dec 5           Dec 9           Dec 19           Dec 26           Jan 2           Totals           2011 Tet           Det 11           Sept 11           Sept 11           Sept 25           Oct 2	Opp Oak Pit @ NYG Den @ Dal @ Jax Phi @ SD @ Mia Was @ Hou Jax Ind Hou @ KC @ Ind Ppp @ Jax Bal Den @ Cle	W/L           W           U           W           U           W           U           U           U           U           U           U           U           L           L           L           L           L           L           L           C           Ge10           ans           W/L           U           W           W           W           W           W           W           W	4 5 5 6 5 2 4 6 5 5 7 2 4 4 8 5 7 7 7 <b>No</b> 7 3 4 6	200 244 214 245 174 98 192 279 209 169 328 72 165 150 352 211 <b>3,302</b> <b>Yds</b> 291 119 176 237	50.0 48.8 42.8 40.8 34.8 34.0 46.5 41.8 33.8 46.9 36.0 41.3 37.5 44.0 42.2 42.9 <b>Avg</b> 41.6 39.7 44.0 39.5	44.5 42.2 36.6 31.5 34.6 50.0 44.0 44.2 37.8 31.4 43.6 36.0 41.3 34.5 37.0 42.2 <b>39.1</b> <b>Net</b> 34.3 38.3 32.3 36.5	0 0 1 1 0 0 0 0 0 0 0 0 0 0 0 0 0 0 0 4 <b>TB</b> 1 0 0 0 0 0 0	2 1 0 2 1 0 4 2 2 2 0 0 0 2 2 2 4 <b>In 20</b> 2 4 <b>In 20</b> 2 2 0 2	60 57 55 60 45 51 68 63 52 51 56 40 46 46 46 58 8 <b>68</b> <b>68</b> <b>68</b>	0 0 0 0 0 0 0 0 0 0 0 0 0 0 0 0 0 0 0	Sept 7 Sept 14 Sept 21 Sept 28 Oct 5 Cct 12 Oct 19 Oct 26 Nov 9 Nov 70 Nov 23 Nov 30 Dec 7 Dec 14 Dec 18 Dec 28 Totals <b>2015 Ten</b> Date Sept 13 Sept 20 Sept 27 Oct 11 Oct 18	© KC Dal @ Cin @ Ind Cle Jax @ Was Hou @ Bal Pit @ Hou NYG NYJ @ Jax Ind <b>nessee Tit</b> <b>Opp</b> @ TB @ Cle Ind Buf Mia	W L L U U U L L L L L 2-14 w/L W L L L L	6 5 4 6 5 5 6 8 8 4 6 5 7 <b>8</b> 8 8 <b>No</b> 4 6 5 3	304 225 141 265 188 249 196 310 414 141 141 294 226 284 295 203 383 <b>4,118</b> <b>Yds</b> 189 298 212 251 125	50.7 45.0 35.3 44.2 47.0 49.8 39.2 51.7 51.8 35.3 49.0 45.2 47.3 49.0 45.2 47.3 49.2 40.6 54.7 <b>46.8</b> <b>Avg</b> 47.3 49.7 42.4 41.8 41.7	42.8 38.0 25.3 41.8 39.8 39.0 48.7 48.8 31.8 39.2 45.3 34.4 46.1 40.8 Net 43.0 24.0 24.0 24.4 31.8 39.7	0 1 2 0 0 0 0 0 0 0 0 0 0 0 0 0 0 0 0 1 1 7 7 <b>TB</b> 0 0 0 0 1 1 7	3 1 0 2 1 3 2 2 0 2 2 2 2 1 3 3 1 3 <b>3</b> 2 8 <b>In 20</b> 1 1 2 3 2 2	63 54 45 55 54 69 44 62 58 51 57 58 55 56 51 79 <b>79</b> <b>29</b> <b>79</b> <b>29</b> <b>29</b> <b>29</b> <b>29</b> <b>29</b> <b>29</b> <b>29</b> <b>2</b>	0 0 0 0 0 0 0 0 0 0 0 0 0 0 0 0 0 0 0
Date           Sept 12           Sept 19           Sept 26           Oct 10           Oct 18           Oct 24           Oct 31           Nov 14           Nov 27           Nov 28           Dec 5           Dec 9           Dec 19           Dec 26           Jan 2           Totals           2011 Tet           Date           Sept 11           Sept 18           Sept 25           Oct 9	Opp Oak Pit @ NYG Den @ Dal @ Jax Phi @ SD @ Mia Was @ Hou Jax Ind Hou @ KC @ Ind Hou @ KC @ Ind Den @ Cle @ Pit	W/L           W           U           W           U           W           W           W           W           W           U	4 5 5 6 5 2 4 6 5 5 7 2 4 4 8 5 7 7 8 <b>No</b> 7 3 4 6 4	200 244 214 245 174 98 192 279 209 169 328 72 165 150 352 211 <b>3,302</b> <b>Yds</b> 291 119 176 237 169	50.0 48.8 42.8 40.8 34.8 34.0 46.5 41.8 33.8 46.9 36.0 41.3 37.5 44.0 42.2 42.9 <b>Avg</b> 41.6 39.7 44.0 39.5 42.3	44.5 42.2 36.6 31.5 34.6 50.0 44.0 44.2 37.8 31.4 43.6 41.3 34.5 37.0 42.2 <b>39.1</b> <b>Net</b> 34.3 38.3 32.3 36.5 42.3	0 0 1 1 0 0 0 0 0 0 0 0 0 0 0 0 0 0 0 1 0 0 0 0 1 0	2 1 0 2 1 0 4 2 2 2 0 0 0 2 3 2 2 4 <b>In 20</b> 2 2 0 2 1	60 57 55 60 45 51 68 63 52 51 56 40 46 46 58 48 <b>68</b> <b>68</b> <b>68</b> <b>68</b> <b>68</b> <b>68</b>	0 0 0 0 0 0 0 0 0 0 0 0 0 0 0 0 0 0 0	Sept 7 Sept 7 Sept 14 Sept 21 Sept 28 Oct 52 Oct 12 Oct 19 Oct 26 Nov 9 Nov 70 Nov 23 Nov 30 Dec 7 Dec 14 Dec 18 Dec 28 Totals <b>2015 Ten</b> Date Sept 13 Sept 20 Sept 27 Oct 18 Oct 12 Oct 18 Oct 25	© KC Dal @ Cin @ Ind Cle Jax @ Was Hou @ Bal Pit @ Phi @ Hou NYG NYG NYG MYG NYG MYG NYG Dax Ind Buf Mia Atl	W L L U U U L L L L L L <b>2-14</b> w U L L L L L L L	6 5 4 6 5 5 6 8 8 4 6 5 7 <b>88</b> <b>No</b> 4 6 5 6 3 7	304 225 141 265 188 249 196 310 414 141 226 284 295 203 383 <b>4,118</b> <b>Yds</b> 189 298 215 251 125 305	50.7 45.0 35.3 44.2 47.0 49.8 39.2 51.7 51.8 35.3 49.0 45.2 47.3 49.0 45.2 47.3 49.2 40.6 54.7 <b>46.8</b> <b>Avg</b> 47.3 49.7 42.4 41.8 41.7 43.6	42.8 38.0 25.3 41.8 39.8 39.0 48.7 48.8 31.8 39.2 45.3 34.4 46.1 40.8 Net 43.0 24.0 42.0 42.0 43.18 39.7 41.9	0 1 2 0 0 0 0 0 0 0 0 0 0 0 0 0 1 1 7 <b>TB</b> 0 0 0 0 1 1 0 0 0	3 1 0 2 1 3 2 2 0 2 2 2 2 1 3 1 3 1 3 2 8 <b>In 20</b> 1 1 2 3 2 5	63 54 45 55 46 9 44 62 58 55 56 51 79 <b>79</b> <b>79</b> <b>79</b> <b>57</b> 55 49 55 49 55 55 49 55 55	0 0 0 1 0 0 0 0 0 0 0 0 0 0 0 0 0 0 0 0
Date           Sept 12           Sept 19           Sept 26           Oct 10           Oct 18           Oct 24           Oct 31           Nov 14           Nov 21           Nov 26           Dec 5           Dec 9           Dec 26           Jan 2           Totals           2011 Tel           Date           Sept 11           Sept 18           Sept 25           Oct 2           Oct 23	Opp Oak Pit @ NYG Den @ Ja gax Phi @ SD @ Mas @ Hou Jax Ind Hou @ KC @ Ind Hou @ KC @ Ind Den @ Jax Bal Den @ Cle @ Pit Hou	W/L           W           L           W           L           L           L           L           L           L           L           L           L           L           L           L           L           L           W           W           L           W           W           W           W           W           W           W           U           L           L           L           U           U           U           U           U           U           U           U           U           U           U           U           U           U	4 5 5 6 2 4 6 5 5 7 2 4 4 8 5 7 7 2 4 4 8 5 7 7 7 7 7 7 7 7 7 7 7 7 7 7 7 7 7 7	200 244 214 245 174 98 192 279 209 169 328 72 165 150 352 211 <b>3,302</b> <b>Yds</b> 291 119 176 237 169 319	50.0 48.8 42.8 40.8 49.0 48.0 48.0 46.5 41.8 33.8 46.9 36.0 41.3 37.5 44.0 42.2 42.9 <b>Avg</b> 41.6 39.7 44.0 39.7 44.0 39.5 42.3 45.6	44.5 42.2 36.6 31.5 34.6 50.0 44.0 44.2 37.8 31.4 43.6 36.0 41.3 34.5 37.0 42.2 <b>39.1</b> <b>Net</b> 34.3 38.3 32.3 36.5 32.3 342.7	0 0 1 1 0 0 0 0 0 0 0 0 0 0 0 0 0 0 1 0 0 0 0 1 0 0 0 0 1 1 0 0 0 0 0 1 1 1 0	2 1 1 0 2 1 0 4 4 2 2 2 0 0 2 3 2 2 4 <b>In 20</b> 2 2 0 2 2 1 2 2 0 2 2 1 2 2 2 0 0 2 2 3 2 2 2 4	60 57 55 60 45 51 68 63 52 51 56 40 46 46 48 68 <b>68</b> <b>68</b> <b>68</b> <b>68</b> <b>68</b> <b>68</b>	0 0 0 0 0 0 0 0 0 0 0 0 0 0 0 0 0 0 0	Sept 7 Sept 14 Sept 21 Sept 28 Oct 5 Oct 12 Oct 19 Oct 26 Nov 9 Nov 17 Nov 23 Nov 30 Dec 7 Dec 14 Dec 18 Dec 28 <b>Totals</b> <b>2015 Tem</b> <b>Date</b> Sept 13 Sept 20 Sept 27 Oct 11 Oct 18 Oct 25 Nov 1	© KC Dal @ Cin @ Ind Cle Jax @ Was Hou @ Bal Pit @ Phi @ Hou NYG NYJ @ Jax Ind <b>nessee Tit</b> <b>Opp</b> @ TB @ Cle Ind Buf Mia Atl @ Hou	W L L W L L L L L L L L L L L L L	6 5 4 6 5 5 6 8 8 8 8 8 8 8 8 8 8 8 8 8 8 8 8	304 225 141 265 188 249 196 310 414 141 294 226 284 293 203 383 <b>4,118</b> <b>Yds</b> 189 298 212 251 125 305 349	50.7 45.0 35.3 44.2 47.0 49.8 39.2 51.7 51.8 35.3 49.0 45.2 47.3 49.0 45.2 47.3 49.0 6 54.7 <b>46.8</b> <b>Avg</b> 47.3 49.7 42.4 41.8 41.7 43.6 49.9	42.8 38.0 25.3 41.8 39.8 39.0 48.7 48.8 39.0 48.7 48.7 41.2 39.2 45.3 34.4 46.1 40.8 Net 43.0 24.0 42.4 31.8 39.7 41.9 45.9	0 1 2 0 0 0 0 0 0 0 0 0 0 0 0 0 0 1 1 7 <b>TB</b> 0 0 0 1 1 0 0 0 0 0 0 0 0 0 0 0 0 0 0	3 1 0 2 2 2 2 2 2 2 2 2 2 2 2 2 2 2 2 2 2	63 54 45 55 46 69 44 62 58 51 57 58 55 56 51 79 <b>79</b> <b>79</b> <b>79</b> <b>79</b> <b>5</b> 5 49 58 61 55 56 61 54 60	0 0 0 1 0 0 0 0 0 0 0 0 0 0 0 0 0 0 0 0
Date           Sept 12           Sept 19           Sept 26           Oct 10           Oct 18           Oct 24           Oct 31           Nov 14           Nov 27           Nov 28           Dec 5           Dec 9           Dec 19           Dec 26           Jan 2           Totals           2011 Tet           Date           Sept 11           Sept 18           Sept 25           Oct 9	Opp Oak Pit @ NYG Den @ Dal @ Jax Phi @ SD @ Mia Was @ Hou Jax Ind Hou @ KC @ Ind Hou @ KC @ Ind Den @ Cle @ Pit	W/L           W           U           W           U           W           W           W           W           W           U	4 5 5 6 5 2 4 6 5 5 7 2 4 4 8 5 7 7 8 <b>No</b> 7 3 4 6 4	200 244 214 245 174 98 192 279 209 169 328 72 165 150 352 211 <b>3,302</b> <b>Yds</b> 291 119 176 237 169	50.0 48.8 42.8 40.8 34.8 34.0 46.5 41.8 33.8 46.9 36.0 41.3 37.5 44.0 42.2 42.9 <b>Avg</b> 41.6 39.7 44.0 39.5 42.3	44.5 42.2 36.6 31.5 34.6 50.0 44.0 44.2 37.8 31.4 43.6 41.3 34.5 37.0 42.2 <b>39.1</b> <b>Net</b> 34.3 38.3 32.3 36.5 42.3	0 0 1 1 0 0 0 0 0 0 0 0 0 0 0 0 0 0 0 1 0 0 0 0 1 0	2 1 0 2 1 0 4 2 2 2 0 0 0 2 3 2 2 4 <b>In 20</b> 2 2 0 2 1	60 57 55 60 45 51 68 63 52 51 56 40 46 46 58 48 <b>68</b> <b>68</b> <b>68</b> <b>68</b> <b>68</b> <b>68</b> <b>68</b> <b>68</b>	0 0 0 0 0 0 0 0 0 0 0 0 0 0 0 0 0 0 0	Sept 7 Sept 7 Sept 14 Sept 21 Sept 28 Oct 52 Oct 12 Oct 19 Oct 26 Nov 9 Nov 70 Nov 23 Nov 30 Dec 7 Dec 14 Dec 18 Dec 28 Totals <b>2015 Ten</b> Date Sept 13 Sept 20 Sept 27 Oct 18 Oct 12 Oct 18 Oct 25	© KC Dal @ Cin @ Ind Cle Jax @ Was Hou @ Bal Pit @ Phi @ Hou NYG NYG NYG MYG NYG MYG NYG Dax Ind Buf Mia Atl	W L L U U U L L L L L L <b>2-14</b> w U L L L L L L L	6 5 4 6 5 5 6 8 8 4 6 5 7 <b>88</b> <b>No</b> 4 6 5 6 3 7	304 225 141 265 188 249 196 310 414 141 226 284 295 203 383 <b>4,118</b> <b>Yds</b> 189 298 215 251 125 305	50.7 45.0 35.3 44.2 47.0 49.8 39.2 51.7 51.8 35.3 49.0 45.2 47.3 49.0 45.2 47.3 49.2 40.6 54.7 <b>46.8</b> <b>Avg</b> 47.3 49.7 42.4 41.8 41.7 43.6	42.8 38.0 25.3 41.8 39.8 39.0 48.7 48.8 31.8 39.2 45.3 34.4 46.1 40.8 Net 43.0 24.0 42.0 42.0 43.18 39.7 41.9	0 1 2 0 0 0 0 0 0 0 0 0 0 0 0 0 1 1 7 <b>TB</b> 0 0 0 0 1 1 0 0 0	3 1 0 2 1 3 2 2 0 2 2 2 2 1 3 1 3 1 3 2 8 <b>In 20</b> 1 1 2 3 2 5	63 54 45 55 46 9 44 62 58 55 56 51 79 <b>79</b> <b>79</b> <b>79</b> <b>57</b> 55 49 55 49 55 55 49 55 55	0 0 0 1 0 0 0 0 0 0 0 0 0 0 0 0 0 0 0 0
Date           Sept 12           Sept 19           Sept 26           Oct 31           Oct 24           Oct 31           Nov 24           Nov 28           Dec 5           Dec 9           Dec 19           Dec 26           Jan 2           Totals           Sept 11           Sept 11           Sept 11           Sept 11           Sept 11           Sept 18           Sept 25           Oct 20           Oct 23           Oct 30           Nov 6           Nov 7	Opp Oak Pit @ NYG Den @ Dal @ Jax Phi @ SD @ Mia Was @ Hou Jax Ind Hou @ Ko Opp @ Jax Bal Den @ Cle @ Pit Hou Ind Cin @ Car	W/L           W           U           W           U           W           U           W           W           W           U           U           W	4 5 5 6 5 2 4 6 5 5 7 2 4 4 8 5 77 77 <b>No</b> 7 3 4 6 4 4 7 8 7 5	200 244 214 245 174 98 192 279 209 169 328 72 165 150 352 211 <b>3,302</b> <b>Yds</b> 291 119 176 237 169 319 320 221	50.0 48.8 42.8 40.8 34.8 34.0 46.5 41.8 33.8 46.9 36.0 41.3 37.5 44.0 42.2 <b>42.9</b> <b>Avg</b> 41.6 39.7 44.0 39.5 42.3 45.6 41.3 39.7 44.0 39.5 42.3 45.7 44.2	44.5 42.2 36.6 31.5 50.0 44.0 44.2 37.8 31.4 43.6 36.0 41.3 34.5 37.0 42.2 <b>39.1</b> <b>Net</b> 34.3 38.3 32.3 36.5 42.3 42.7 34.1 41.6 38.2	0 0 1 1 0 0 0 0 0 0 0 0 0 0 0 0 0 0 0 4 <b>TB</b> 1 0 0 0 0 0 1 1 2 1 1	2 1 0 4 2 2 2 0 0 0 2 2 2 0 0 2 2 4 <b>In 20</b> 2 2 0 2 2 1 2 2 0 2 1 1 2 2 1 1 1 0 4 2 2 2 2 0 0 0 2 3 2 2 2 4 1 2 2 1 1 0 2 2 1 1 0 0 2 2 2 2 0 0 0 2 2 2 2	60 57 55 60 45 51 68 63 52 51 56 40 46 46 46 48 <b>68</b> <b>68</b> <b>68</b> <b>68</b> <b>68</b> <b>68</b> <b>68</b> <b>68</b>	0 0 0 0 0 0 0 0 0 0 0 0 0 0 0 0 0 0 0	Sept 7 Sept 14 Sept 21 Sept 28 Oct 5 Oct 12 Oct 19 Oct 26 Nov 9 Nov 77 Nov 23 Nov 30 Dec 7 Dec 14 Dec 14 Dec 14 Dec 28 <b>2015 Ten</b> Date Sept 20 Sept 27 Oct 11 Oct 18 Oct 25 Nov 1 Nov 8	© KC Dal @ Cin @ Ind Cle Jax @ Was Hou @ Bal Pit @ Hou NYG NYJ @ Jax Ind nessee Tit Opp @ TB @ Cle Ind Buf Mia Att @ Hou @ NO	W L L W L L L L L L L L L L L L L	6 5 4 6 5 5 6 8 8 4 6 5 7 <b>8</b> 8 8 <b>No</b> 4 6 5 5 5 5 5	304 225 141 265 188 249 196 310 414 141 294 226 284 295 203 383 <b>4,118</b> <b>Yds</b> 125 125 305 349 253	50.7 45.0 35.3 44.2 47.0 49.8 39.2 51.7 51.8 35.3 49.0 45.2 47.3 49.0 45.2 47.3 49.2 40.6 54.7 <b>46.8</b> <b>Avg</b> 47.3 49.7 42.4 41.8 41.7 43.6 9.9 50.6	42.8 38.0 25.3 41.8 39.8 39.0 48.7 48.8 31.8 40.7 41.2 39.2 45.3 34.4 40.7 41.2 39.2 45.3 34.4 46.1 40.8 Net 43.8 Net 43.8 18 40.7 41.2 39.2 45.3 34.4 40.7 41.2 39.2 45.3 34.4 40.7 41.2 39.2 45.3 34.4 40.7 41.2 39.2 45.3 34.4 40.7 41.2 39.2 45.3 34.4 40.7 41.2 39.2 45.3 34.4 40.7 41.2 39.2 45.3 34.4 40.7 41.2 39.2 45.3 34.4 40.7 40.8 8 34.8 34.8 34.8 34.8 34.8 40.7 41.2 39.2 45.3 34.4 40.7 40.8 40.7 40.9 40.4 40.4 40.9 40.9 40.4 40.4 40.9 40.4 40.9 40.4 40.4 40.4 40.4 40.9 40.4 4	0 1 2 0 0 0 0 0 0 0 0 0 0 0 0 0 0 1 1 7 7 <b>TB</b> 0 0 0 0 1 1 0 0 0 0 0 0 0 0 0 0 0 0 0	3 1 0 2 1 3 2 2 2 2 2 2 2 2 2 2 2 2 2 2 2 2 2	63 54 45 55 54 69 44 62 58 51 57 58 55 56 51 79 <b>79</b> <b>79</b> <b>79</b> <b>79</b> <b>79</b> <b>5</b> 5 49 58 61 54 958 61 54 55 55	0 0 0 1 0 0 0 0 0 0 0 0 0 0 0 0 0 0 0 0
Date           Sept 12           Sept 19           Sept 26           Oct 30           Oct 110           Oct 31           Nov 24           Oct 31           Nov 24           Dec 5           Dec 9           Dec 19           Dec 26           Jan 2           Totals           2011 Tel           Det 11           Sept 11           Sept 25           Oct 2           Oct 30           Nov 61           Nov 20	Opp Oak Pit @ NYG Den @ Dal @ Jax Phi @ SD @ Mia Was @ Hou Jax Ind Hou @ KC @ Ind Hou @ Cor @ Pit Hou Ind Cin @ Car @ Car @ Car @ Car	W/L           W           U           W           U           W           U           W           U           U           U           U           U           U           U           W           U           U           U           U           W           U           W           U           W           U           W           U           U           U           U           U	4 5 5 6 5 2 4 6 5 5 7 2 4 4 8 5 <b>7</b> 7 <b>8</b> 7 7 3 4 6 4 7 8 7 5 5 5	200 244 214 245 174 98 192 279 209 169 328 72 165 150 352 211 <b>3,302</b> <b>Yds</b> 291 119 176 237 169 319 330 320 320 221 225	50.0 48.8 42.8 40.8 34.8 34.0 46.5 41.8 33.6 9 36.0 41.3 37.5 44.0 42.2 42.9 <b>Avg</b> 41.6 39.7 44.0 39.5 42.3 45.6 41.3,7 44.2 45.0	44.5 42.2 36.6 31.5 34.6 50.0 44.0 44.2 37.8 31.4 43.6 36.0 41.3 34.5 37.0 42.2 <b>39.1</b> <b>Net</b> 34.3 38.3 32.3 36.5 42.3 42.7 34.1 6 38.2 39.6	0 0 1 1 0 0 0 0 0 0 0 0 0 0 0 0 0 0 0 0	2 1 1 0 2 1 0 4 2 2 2 0 0 2 2 2 4 <b>In 20</b> 2 2 4 <b>In 20</b> 2 2 1 2 2 2 1 2 2 2 1 0 0 2 2 2 4 1 0 0 2 2 2 2 0 0 0 2 2 2 2 0 0 0 2 2 2 2 0 0 0 2 2 2 2 0 0 0 2 2 2 2 2 0 0 0 2 2 2 2 2 2 2 0 0 0 2 2 2 2 2 0 0 0 2 2 2 2 2 2 2 0 0 0 2	60 57 55 60 45 51 68 63 52 51 56 40 46 46 48 <b>68</b> <b>68</b> <b>68</b> <b>68</b> <b>68</b> <b>68</b> <b>68</b> <b>68</b>	0 0 0 0 0 0 0 0 0 0 0 0 0 0 0 0 0 0 0	Sept 7 Sept 7 Sept 14 Sept 21 Sept 28 Oct 5 Cct 12 Oct 19 Oct 26 Nov 9 Nov 70 Nov 23 Nov 30 Dec 7 Dec 14 Dec 18 Dec 28 Totals <b>2015 Ten</b> Date Sept 13 Sept 20 Sept 27 Oct 11 Oct 18 Oct 25 Nov 1 Nov 5 Nov 19 Nov 7 Nov 5 Nov 19	© KC Dal @ Cin @ Ind Cle Jax @ Was Hou @ Bal Pit @ Hou @ YG NYJ @ Jax Ind	W L L W L L L L L L L L L L L L L	6 5 4 6 5 5 6 8 8 4 6 5 6 6 5 7 <b>8</b> 8 8 <b>No</b> 4 6 5 5 5 5 5 5 5 5 6	304 225 141 265 188 249 196 310 414 141 141 294 226 284 295 203 383 <b>4,118</b> 189 298 212 251 125 305 349 259 226 287	50.7 45.0 35.3 44.2 47.0 49.8 39.2 51.7 51.8 35.3 49.0 45.2 47.3 49.0 45.2 47.3 49.2 40.6 54.7 <b>46.8</b> <b>Avg</b> 47.3 49.7 42.4 41.8 41.7 43.6 49.9 50.6 51.8	42.8 38.0 25.3 41.8 39.8 39.0 48.7 48.8 31.8 30.0 48.7 48.8 31.8 30.2 45.3 34.4 46.1 40.8 Net 43.0 24.0 25.9 4	0 1 2 0 0 0 0 0 0 0 0 0 0 0 0 0 0 0 1 1 7 7 <b>TB</b> 0 0 0 0 0 0 0 0 0 0 0 0 0 0 0 0 0 0 0	3 1 0 2 1 3 2 2 0 2 2 2 1 3 3 1 3 2 8 <b>In 20</b> 1 1 2 3 2 5 3 2 0 2 1	63 54 45 55 46 69 44 62 58 55 56 51 79 <b>79</b> <b>79</b> <b>79</b> <b>79</b> <b>79</b> <b>61</b> 54 60 56 61 54 60 56 60	0 0 0 0 0 0 0 0 0 0 0 0 0 0 0 0 0 0 0
Date           Sept 12           Sept 19           Sept 26           Oct 10           Oct 8           Oct 24           Oct 31           Nov 14           Nov 21           Nov 26           Dec 5           Dec 9           Dec 19           Dec 26           Jan 2           Totals           2011 Tel           Date           Sept 11           Sept 18           Sept 25           Oct 30           Nov 6           Nov 13           Nov 20	Opp Oak Pit @ NYG Den @ Dal @ Jax Phi @ SD @ Mas @ Hou Jax Ind Hou @ KC @ Ind Opp @ Jax Bal Den @ Cle @ Pit Hou Ind Cin @ Car @ Atl TB	W/L           W           L           W           L           L           L           L           L           L           L           L           L           L           L           L           L           L           W           W           L           W           U           L           W           W           U           U           W           W           U           W           W           U           W           U           W           U           W           W	4 5 5 6 5 2 4 6 5 7 7 2 4 4 8 5 <b>7</b> 7 <b>7</b> <b>8</b> 7 7 3 4 6 4 7 7 8 7 5 5 3	200 244 214 245 174 98 192 279 209 169 328 72 165 150 352 211 <b>3,302</b> <b>Yds</b> 291 119 176 237 169 319 330 320 221 225 88	50.0 48.8 42.8 40.8 49.0 48.0 46.5 41.8 33.8 46.9 36.0 41.3 37.5 44.0 42.2 42.9 <b>Avg</b> 41.6 39.7 44.0 39.7 44.0 39.7 44.0 39.5 42.3 45.6 41.3 45.6 41.3 45.7 45.0 29.3	44.5 42.2 36.6 31.5 34.6 50.0 44.0 44.2 37.8 31.4 43.6 41.3 34.5 37.0 42.2 <b>39.1</b> <b>Net</b> 34.3 38.3 36.5 42.3 42.7 34.1 41.6 38.2 39.6 29.3	0 0 1 1 0 0 0 0 0 0 0 0 0 0 0 0 0 0 0 0	2 1 0 2 1 0 4 2 2 0 0 0 2 3 2 2 4 <b>In 20</b> 2 2 1 2 2 0 2 2 1 2 2 1 0 0 0 2 3 2 2 4	60 57 55 60 45 51 68 63 52 51 56 40 46 46 48 68 <b>68</b> <b>68</b> <b>68</b> <b>68</b> <b>68</b> <b>68</b> <b>68</b>	0 0 0 0 0 0 0 0 0 0 0 0 0 0 0 0 0 0 0	Sept 7 Sept 14 Sept 21 Sept 28 Oct 5 Oct 12 Oct 19 Oct 26 Nov 9 Nov 77 Nov 23 Nov 30 Dec 7 Dec 14 Dec 18 Dec 28 <b>Totals</b> <b>2015 Ten</b> <b>Date</b> Sept 13 Sept 20 Sept 27 Oct 11 Oct 18 Sept 20 Sept 27 Oct 11 Oct 18 Sept 20 Sept 27 Oct 11 Oct 18 Sept 20 Sept 27 Oct 11 Oct 18 Sept 20 Sept 27 Oct 11 Sept 20 Sept 27 Oct 11 Oct 18 Sept 20 Sept 27 Oct 11 Sept 20 Sept 27 Oct 11 Sept 20 Sept 27 Oct 11 Sept 20 Sept 27 Oct 10 Sept 20 Sept 27 Oct 10 Sept 20 Sept 20 Se	© KC Dal @ Cin @ Ind Cle Jax @ Was Hou @ Bal Pit @ Phi @ Hou NYG NYJ @ Jax Ind <b>nessee Tit</b> <b>Op</b> <b>T</b> B @ Cle Ind Buf Mia Atl @ Hou @ NO Car @ Jax	W L L W L L L L L L L L L W L L L W L L W U U W U U U U U U U U U U U U U	6 5 4 6 5 5 6 8 8 4 6 5 6 6 5 7 <b>88</b> <b>No</b> 4 6 5 5 5 5 5 5 5 5 5 5 6 3 7 7 5 5 5 6 3	304 225 141 265 188 249 196 310 414 141 294 226 284 293 203 383 <b>4,118</b> <b>Yds</b> 189 298 212 251 125 305 349 253 259 253 259 226 287 133	50.7 45.0 35.3 44.2 47.0 49.8 39.2 51.7 51.8 35.3 49.0 45.2 47.3 49.0 45.2 47.3 49.0 6 54.7 <b>46.8</b> <b>Avg</b> 47.3 49.7 42.4 41.8 41.7 43.6 49.9 50.6 51.8 45.2 47.8 44.3	42.8 38.0 25.3 41.8 39.8 39.0 48.7 48.8 39.0 48.7 48.8 39.0 48.7 41.2 39.2 45.3 44.4 40.1 40.8 Net 43.0 24.0 42.4 31.8 39.7 41.9 45.9 46.4 39.7 38.3	0 1 2 0 0 0 0 0 0 0 0 0 0 0 0 0 0 1 1 7 7 <b>TB</b> 0 0 0 0 0 0 0 0 0 0 0 0 0 0 0 0 0 0 0	3 1 0 2 2 2 2 2 2 2 2 2 2 2 2 2 2 2 2 2 2	63 54 45 55 46 69 44 62 58 55 56 51 79 <b>79</b> <b>79</b> <b>79</b> <b>79</b> <b>79</b> <b>5</b> 55 49 58 61 54 60 56 56 56 56 56 56 56 56 56 56 56 56 56	0 0 0 1 0 0 0 0 0 0 0 0 0 0 0 0 0 0 0 0
Date           Sept 12           Sept 19           Sept 26           Oct 30           Oct 110           Oct 31           Nov 24           Oct 31           Nov 24           Dec 5           Dec 9           Dec 19           Dec 26           Jan 2           Totals           2011 Tel           Det 11           Sept 11           Sept 25           Oct 2           Oct 30           Nov 61           Nov 20	Opp Oak Pit @ NYG Den @ Dal @ Jax Phi @ SD @ Mia Was @ Hou Jax Ind Hou @ KC @ Ind Hou @ Cor @ Pit Hou Ind Cin @ Car @ Car @ Car @ Car	W/L           W           U           W           U           W           U           W           U           U           U           U           U           U           U           W           U           U           U           U           W           U           W           U           W           U           W           U           U           U           U           U	4 5 5 6 5 2 4 6 5 5 7 2 4 4 8 5 <b>7</b> 7 <b>8</b> 7 7 3 4 6 4 7 8 7 5 5 5	200 244 214 245 174 98 192 279 209 169 328 72 165 150 352 211 <b>3,302</b> <b>Yds</b> 291 119 176 237 169 319 330 320 320 221 225	50.0 48.8 42.8 40.8 34.8 34.0 46.5 41.8 33.6 9 36.0 41.3 37.5 44.0 42.2 42.9 <b>Avg</b> 41.6 39.7 44.0 39.5 42.3 45.6 41.3,7 44.2 45.0	44.5 42.2 36.6 31.5 34.6 50.0 44.0 44.2 37.8 31.4 43.6 36.0 41.3 34.5 37.0 42.2 <b>39.1</b> <b>Net</b> 34.3 38.3 32.3 36.5 42.3 42.7 34.1 6 38.2 39.6	0 0 1 1 0 0 0 0 0 0 0 0 0 0 0 0 0 0 0 0	2 1 1 0 2 1 0 4 2 2 2 0 0 2 2 2 4 <b>In 20</b> 2 2 4 <b>In 20</b> 2 2 1 2 2 2 1 2 2 2 1 0 0 2 2 2 4 1 0 0 2 2 2 2 0 0 0 2 2 2 2 0 0 0 2 2 2 2 0 0 0 2 2 2 2 0 0 0 2 2 2 2 2 0 0 0 2 2 2 2 2 2 2 0 0 0 2 2 2 2 2 0 0 0 2 2 2 2 2 2 2 0 0 0 2	60 57 55 60 45 51 68 63 52 51 56 40 46 46 48 <b>68</b> <b>68</b> <b>68</b> <b>68</b> <b>68</b> <b>68</b> <b>68</b> <b>68</b>	0 0 0 0 0 0 0 0 0 0 0 0 0 0 0 0 0 0 0	Sept 7 Sept 7 Sept 14 Sept 21 Sept 28 Oct 12 Oct 19 Oct 26 Nov 9 Nov 77 Nov 23 Nov 30 Dec 7 Dec 14 Dec 18 Dec 28 <b>Totals</b> <b>2015 Ten</b> Date Sept 20 Sept 27 Oct 11 Oct 18 Oct 25 Nov 1 Nov 8 Nov 15 Nov 9 Nov 29 Dec 6 Dec 13	© KC Dal @ Cin @ Ind Cle Jax @ Was Hou @ Bal Pit @ Hou NYG NYJ @ Jax Ind <b>nessee Tii</b> <b>Opp</b> @ TB @ Cle Ind Buf Mia Atl @ NO Car @ Jax Q Jax Q Jax Q Jax Q Jax Q Ax Q AX	W L L W L L L L L L L L L L L L L	6 5 4 6 5 5 6 8 8 8 8 8 8 8 8 8 8 8 8 8 8 8 8	304 225 141 265 188 249 196 310 414 141 294 226 284 295 203 383 <b>4,118</b> <b>Yds</b> 189 298 212 251 125 305 349 253 259 226 287 133 289	50.7 45.0 35.3 44.2 47.0 49.8 39.2 51.7 51.8 35.3 49.0 45.2 47.3 49.0 45.2 47.3 49.0 45.2 47.3 49.0 <b>6</b> 54.7 <b>46.8</b> <b>Avg</b> 47.3 49.7 42.4 41.8 41.7 43.6 49.9 50.6 51.8 45.2 47.8 44.3 48.2	42.8 38.0 25.3 41.8 39.8 39.0 48.7 48.8 31.8 40.7 41.2 39.2 45.3 34.4 40.7 41.2 39.2 45.3 34.4 46.1 40.8 Net 43.0 24.0 42.4 31.8 39.7 45.9 46.4 39.6 30.0 39.7 38.3 42.8	0 1 2 0 0 0 0 0 0 0 0 0 0 0 0 0 0 0 1 1 7 7 <b>TB</b> 0 0 0 0 0 0 0 0 0 0 0 0 0 0 0 0 0 0 0	3 1 0 2 1 3 2 2 0 2 2 2 1 3 3 1 3 2 8 <b>In 20</b> 1 1 2 3 2 5 3 2 0 2 1	63 54 45 55 54 69 44 62 58 51 57 58 55 56 51 79 <b>79</b> <b>79</b> <b>79</b> <b>79</b> <b>79</b> <b>79</b> <b>5</b> 5 49 58 61 54 60 56 56 56 56 56 56 51 55 55 55 55 55 55 55 55 55 55 55 55	0 0 0 0 0 0 0 0 0 0 0 0 0 0 0 0 0 0 0
Date           Sept 12           Sept 19           Sept 26           Oct 10           Oct 18           Oct 24           Oct 31           Nov 14           Nov 21           Nov 28           Dec 5           Dec 9           Dec 19           Dec 26           Jan 2           Totals           2011 Tel           Date           Sept 11           Sept 11           Sept 25           Oct 2           Oct 30           Nov 6           Nov 13           Nov 27           Dec 4	Opp Oak Pit @ NYG Den @ Dal @ Jax Phi @ SD @ Mas Was @ Hou Jax Ind Hou @ KC @ Ind Den @ Cha Den @ Cha Cin @ Car @ Car @ Car @ Car @ Car @ Car @ Car	W/L           W           U           W           U           W           W           U           U           W           U           U           W           U           W           U           W           W           W           W           W           W           W           W           W           W           W	4 5 5 6 5 2 4 6 5 5 7 2 4 4 8 5 7 7 7 7 7 7 7 7 7 7 7 7 7 7 7 7 7 7	200 244 214 245 174 98 192 279 209 169 328 72 165 150 352 211 <b>3,302</b> <b>Yds</b> 291 119 176 237 169 319 330 320 221 225 88 239	50.0 48.8 42.8 40.0 48.0 48.0 46.5 41.8 33.8 46.9 36.0 41.3 37.5 44.0 42.2 42.9 41.6 39.7 44.0 39.7 44.0 39.7 44.0 39.5 42.3 45.6 41.3 45.7 44.2 45.0 29.3 47.8	44.5 42.2 36.6 31.5 34.6 50.0 44.0 44.2 37.8 31.4 43.6 36.0 41.3 34.5 37.0 42.2 <b>39.1</b> <b>Net</b> 34.3 38.3 32.3 36.5 42.3 34.5 42.3 34.1 41.6 38.2 39.3 45.8	0 0 1 1 0 0 0 0 0 0 0 0 0 0 0 0 0 0 0 0	2 1 0 2 1 0 4 2 2 2 0 0 2 3 2 2 2 4 <b>In 20</b> 2 2 4 <b>In 20</b> 2 2 1 2 2 1 2 2 1 2 2 3 3 2 2 4 3 2 2 4 4 3 2 2 4 4 4 2 2 2 2	60 57 55 60 45 51 68 63 52 51 56 40 46 46 46 46 46 48 58 <b>68</b> <b>68</b> <b>68</b> <b>68</b> <b>68</b> <b>68</b> <b>68</b> <b>68</b>	0 0 0 0 0 0 0 0 0 0 0 0 0 0 0 0 0 0 0	Sept 7 Sept 14 Sept 21 Sept 28 Oct 5 Oct 12 Oct 19 Oct 26 Nov 9 Nov 77 Nov 23 Nov 30 Dec 7 Dec 14 Dec 18 Dec 28 <b>Totals</b> <b>2015 Ten</b> <b>Date</b> Sept 13 Sept 20 Sept 27 Oct 11 Oct 18 Sept 20 Sept 27 Oct 11 Oct 18 Sept 20 Sept 27 Oct 11 Oct 18 Sept 20 Sept 27 Oct 11 Oct 18 Sept 20 Sept 27 Oct 11 Sept 20 Sept 27 Oct 11 Oct 18 Sept 20 Sept 27 Oct 11 Sept 20 Sept 27 Oct 11 Sept 20 Sept 27 Oct 11 Sept 20 Sept 27 Oct 10 Sept 20 Sept 27 Oct 10 Sept 20 Sept 20 Se	© KC Dal @ Cin @ Ind Cle Jax @ Was Hou @ Bal Pit @ Phi @ Hou NYG NYJ @ Jax Ind <b>nessee Tit</b> <b>Op</b> <b>T</b> B @ Cle Ind Buf Mia Atl @ Hou @ NO Car @ Jax	W L L W L L L L L L L L L W L L U U L U U U U U U U U U U U U U	6 5 4 6 5 5 6 8 8 4 6 5 6 6 5 7 <b>88</b> <b>No</b> 4 6 5 5 5 5 5 5 5 5 5 5 6 3 7 7 5 5 5 6 3	304 225 141 265 188 249 196 310 414 141 294 226 284 293 203 383 <b>4,118</b> <b>Yds</b> 189 298 212 251 125 305 349 253 259 253 259 226 287 133	50.7 45.0 35.3 44.2 47.0 49.8 39.2 51.7 51.8 35.3 49.0 45.2 47.3 49.0 45.2 47.3 49.0 6 54.7 <b>46.8</b> <b>Avg</b> 47.3 49.7 42.4 41.8 41.7 43.6 49.9 50.6 51.8 45.2 47.8 44.3	42.8 38.0 25.3 41.8 39.8 39.0 48.7 48.8 39.0 48.7 48.8 39.0 48.7 41.2 39.2 45.3 44.4 40.1 40.8 Net 43.0 24.0 42.4 31.8 39.7 41.9 45.9 46.4 39.7 38.3	0 1 2 0 0 0 0 0 0 0 0 0 0 0 0 0 0 1 1 7 7 <b>TB</b> 0 0 0 0 1 0 0 0 0 0 0 0 0 0 0 0 0 0 0	3 1 0 2 1 3 2 2 2 2 2 2 2 2 2 2 2 2 2 2 2 2 2	63 54 45 55 46 69 44 62 58 55 56 51 79 <b>79</b> <b>79</b> <b>79</b> <b>79</b> <b>79</b> <b>5</b> 55 49 58 61 54 60 56 56 56 56 56 56 56 56 56 56 56 56 56	0 0 0 0 0 0 0 0 0 0 0 0 0 0 0 0 0 0 0
Date           Sept 12           Sept 19           Sept 26           Oct 30           Oct 10           Oct 18           Oct 24           Oct 31           Nov 24           Nov 28           Dec 5           Dec 9           Dec 19           Dec 26           Jan 2           Totals           Sept 11           Sept 18           Sept 25           Oct 2           Oct 20           Oct 23           Oct 30           Nov 6           Nov 27           Dec 18           Dec 11           Dec 18           Dec 11           Dec 18           Dec 19	Opp Oak Pit @ NYG Den @ Dal @ Jax Phi @ SD @ Mia Was @ Hou Jax Ind Hou @ KC @ Ind Den @ Cle @ Pit Hou Ind Cin @ Car @ Atl TB @ Buf NO @ Ind Jax	W/L           W           U           W           U           W           U           W           U           U           W           U           U           W           U           W           U           W           U           W           U           W           U           W           U           W           U           W           U           W           U           W	4 5 5 6 5 2 4 6 5 5 7 2 4 4 8 5 77 <b>No</b> 7 3 4 6 4 7 7 5 5 3 3 5 5 7 4	200 244 214 245 174 98 192 279 209 169 328 72 165 150 352 211 <b>3,302</b> <b>Yds</b> 291 119 176 237 169 319 320 221 225 88 239 226 329 172	50.0 48.8 42.8 40.8 34.8 34.0 46.5 41.8 33.8 46.9 36.0 41.3 37.5 44.0 41.3 37.5 44.0 42.2 42.9 <b>Avg</b> 41.6 39.7 44.0 39.5 42.3 45.6 41.3 39.7 44.0 39.5 42.3 45.6 41.3 45.7 44.0 39.5 42.3 45.6 41.3 34.5 7 44.0 39.5 42.3 45.6 41.3 34.5 45.7 44.0 39.5 42.3 45.6 41.3 34.5 45.7 41.0 45.6 41.8 45.7 41.8 45.7 41.8 45.7 41.8 45.7 41.8 45.7 41.8 45.7 41.8 45.7 41.8 45.7 41.8 45.7 41.8 45.7 41.8 45.7 41.8 45.7 41.8 45.7 41.8 45.7 41.8 45.7 41.9 45.7 41.8 45.7 41.8 45.7 41.8 45.7 41.8 45.7 41.7 45.7 41.0 42.9 45.7 41.0 45.7 41.7 42.9 45.7 41.7 45.7 41.7 45.7 41.7 45.7 41.7 45.7 41.7 45.7 41.7 45.7 41.7 45.7 41.7 45.7 41.7 45.7 41.7 45.7 41.7 41.7 41.7 41.7 41.7 41.7 41.7 41	44.5 42.2 36.6 31.5 34.6 50.0 44.0 44.2 37.8 31.4 43.6 36.0 41.3 34.5 37.0 42.2 <b>39.1</b> <b>Net</b> 34.3 38.3 32.3 36.5 42.3 42.7 34.1 41.6 38.2 39.6 29.3 45.8 37.6 45.0 41.8	0 0 1 1 0 0 0 0 0 0 0 0 0 0 0 0 0 0 0 0	2 1 0 4 2 2 2 0 0 0 2 2 2 4 <b>In 20</b> 2 4 <b>In 20</b> 2 4 1 2 2 0 2 2 1 1 2 2 1 0 3 3 2 1 2 4 3 3 2 3 3 2 1 2 4 3 3 2 1 2 4 3 3 2 2 4 4 2 2 2 0 0 0 2 3 3 2 2 4 4 2 2 2 2 0 0 0 2 3 3 2 2 4 4 2 2 2 2 0 0 0 2 2 3 3 2 2 2 4 4 2 2 2 2 2 0 0 0 2 2 3 3 2 2 2 4 4 2 2 2 2 2 0 0 0 2 2 3 3 2 2 2 4 4 2 2 2 2 2 2 2 2 2 2 2	60 57 55 60 45 51 68 63 52 51 56 40 46 46 48 <b>68</b> <b>68</b> <b>68</b> <b>68</b> <b>68</b> <b>68</b> <b>68</b> <b>68</b>	0 0 0 0 0 0 0 0 0 0 0 0 0 0 0 0 0 0 0	Sept 7 Sept 14 Sept 21 Sept 28 Oct 5 Cct 12 Oct 19 Oct 26 Nov 9 Nov 77 Nov 23 Nov 30 Dec 7 Dec 14 Dec 18 Dec 28 <b>Totals</b> <b>2015 Ten</b> Date Sept 20 Sept 27 Oct 11 Oct 18 Oct 25 Nov 1 Nov 8 Nov 15 Nov 19 Nov 29 Dec 6 Dec 13 Dec 27 Jan 3	© KC Dal © Cin © Ind Cle Jax @ Was Hou @ Bal Pit @ Hou NYG NYJ @ Jax Ind Buf Mia Atl @ NO Car @ Jax Oak Jax @ NYJ @ NE	W L L W L L L L L L L L W L L U W L L W L L U U U U U U U U U U U U U	6 5 4 6 5 5 6 8 8 4 6 5 6 8 8 8 8 8 8 8 8 8 8 8 8 8 8 8 8 8	304 225 141 265 188 249 196 310 414 141 294 226 284 295 203 383 <b>4,118</b> <b>Yds</b> 189 298 212 251 125 305 349 253 259 226 287 133 259 226 287 133 259 226 287 133 259 226	50.7 45.0 35.3 44.2 47.0 49.8 39.2 51.7 51.8 35.3 49.0 45.2 47.3 49.0 45.2 47.3 49.2 40.6 54.7 <b>46.8</b> <b>Avg</b> 47.3 49.7 42.4 41.8 41.7 43.6 49.9 50.6 51.8 45.2 47.8 44.3 48.2 47.8 44.2 47.0 51.8 51.8 51.8 51.8 51.8 51.8 51.8 51.8	42.8 38.0 25.3 41.8 39.8 39.0 48.7 48.8 31.8 30.0 48.7 48.8 31.8 30.2 45.3 34.4 46.1 40.8 Net 43.0 24.0 24.0 24.0 24.0 24.4 31.8 39.7 41.9 45.9 39.2 45.3 34.4 46.1 40.8 Net 43.0 24.0 24.6 30.0 24.0 24.4 31.8 39.7 41.9 45.9 39.7 41.9 45.9 39.7 41.9 45.9 39.7 41.9 45.9 39.7 41.9 45.9 39.7 41.9 45.9 39.7 41.9 45.9 39.7 41.9 45.9 39.7 41.9 45.9 39.7 41.9 45.9 39.7 41.9 45.9 39.7 41.9 45.9 39.7 41.9 45.9 39.7 41.9 45.9 39.7 41.9 45.9 39.7 41.9 45.9 39.7 41.9 45.9 39.7 41.9 45.9 39.7 41.9 45.9 45.9 39.7 41.9 45.9 45.9 39.7 41.9 45.9 39.7 41.9 45.9 39.7 41.9 45.9 39.7 41.9 45.9 39.7 41.9 45.9 39.7 41.9 45.9 39.7 41.9 45.9 30.0 39.7 38.3 47.7 47.9 47.7 38.3 47.7 47.9 47.7 38.3 47.7 47.9 47.7 38.3 47.7 47.9 47.7 38.3 47.7 47.9 47.7 47.9 47	0 1 2 0 0 0 0 0 0 0 0 0 0 0 0 0 0 0 0 0	3 1 0 2 2 2 2 2 2 2 2 2 2 2 2 2 2 2 2 2 2	63 54 45 55 54 69 44 62 58 55 56 51 79 <b>79</b> <b>79</b> <b>79</b> <b>79</b> <b>79</b> <b>79</b> <b>61</b> 54 60 56 61 54 60 56 60 51 55 61 60 55 61 55 60 51 55 61 56 60 51 55 61 56 56 56 56 56 56 56 57 57 57 57 57 57 57 57 57 57 57 57 57	0 0 0 0 0 0 0 0 0 0 0 0 0 0 0 0 0 0 0
Date           Sept 12           Sept 19           Sept 26           Oct 10           Oct 8           Oct 11           Nov 24           Nov 24           Nov 26           Dec 9           Dec 26           Jan 2           Totals           2011 Tet           Date           Sept 11           Sept 18           Sept 25           Oct 30           Nov 6           Nov 20           Nov 27           Dec 4           Dec 11           Dec 12           Dec 11           Dec 12           Dec 11           Dec 12	Opp Oak Pit @ NYG Den @ Dal @ Jax Phi @ SD @ Mia Was @ Hou Jax Ind Hou @ KC @ Ind No @ Cle @ Pit Hou Ind Cin @ Car @ Atl TB @ Buf NO @ Ind	W/L           W           U           W           U           W           W           U           W           W           U           W           W           W           W           W           W           W           W           W           W           W           W	4 5 5 6 5 2 4 6 5 5 7 2 4 4 8 5 <b>7</b> 7 <b>2</b> 4 4 8 5 <b>7</b> 7 <b>7</b> <b>8</b> 7 7 <b>8</b> 7 7 <b>8</b> 7 7 <b>7</b> 8 7 7 7 8 7 7 7 8 7 7 8 7 7 9 7 7 9 7 8 7 9 7 7 9 7 9	200 244 214 245 174 98 192 279 209 169 328 72 165 150 352 211 <b>3,302</b> <b>Yds</b> 291 119 376 237 169 319 330 320 320 221 225 88 239 226 329 226 329 226	50.0 48.8 42.8 40.8 49.0 48.0 46.5 41.8 33.8 46.9 36.0 41.3 37.5 44.0 42.2 42.9 41.6 39.7 44.0 42.2 42.9 41.6 39.7 44.0 39.5 42.3 45.6 41.3 45.6 41.3 45.6 41.3 45.7 45.0 29.3 47.8 45.2 47.8 45.2 47.8	44.5 42.2 36.6 31.5 34.6 50.0 44.0 44.2 37.8 31.4 43.6 36.0 41.3 34.5 37.0 42.2 <b>39.1</b> <b>Net</b> 34.3 38.3 32.3 36.5 42.3 42.7 34.1 41.6 38.2 39.6 29.3 45.8 37.6 29.3 45.8 37.6 29.3 45.8	0 0 1 1 1 0 0 0 0 0 0 0 0 0 0 0 0 0 0 0	2 1 1 0 2 2 2 2 0 0 2 3 2 2 4 <b>In 20</b> 2 2 4 <b>In 20</b> 2 2 1 2 2 2 1 2 2 2 1 0 2 3 3 2 2 4 4 1 3 3 4 4	60 57 55 60 45 51 68 63 52 51 56 40 46 46 48 68 <b>68</b> <b>68</b> <b>68</b> <b>68</b> <b>68</b> <b>68</b> <b>68</b>	0 0 0 0 0 0 0 0 0 0 0 0 0 0 0 0 0 0 0	Sept 7 Sept 14 Sept 21 Sept 28 Oct 5 Cct 12 Oct 19 Oct 26 Nov 9 Nov 73 Nov 23 Nov 30 Dec 7 Dec 14 Dec 18 Dec 28 <b>Totals</b> <b>2015 Ten</b> Date Sept 13 Sept 20 Sept 27 Oct 11 Oct 18 Oct 25 Nov 15 Nov 19 Nov 28 Nov 15 Nov 19 Nov 29 Dec 6 Dec 12 Nov 29 Nov 29 Dec 6 Dec 12 Dec 20 Dec 27	© KC Dal @ Cin @ Ind Cle Jax @ Was Hou @ Bal Pit @ Hou NYG NYJ @ Jax Ind Buf Mia Atl @ Hou @ NO Car @ Jax Qak Jax Qak Jax WNJ @ NE Hou	W L L W L L L L L L L L L W L L U U L U U U U U U U U U U U U U	6 5 4 6 4 5 5 6 8 8 4 6 5 7 8 8 8 8 8 8 8 8 8 8 8 7 7 5 5 5 6 3 6 5 9	304 225 141 265 188 249 196 310 414 141 294 226 284 295 203 383 <b>4,118</b> <b>Yds</b> 189 298 212 251 125 305 349 298 212 251 125 305 349 226 287 133 259 226 287 133 229 226	50.7 45.0 35.3 44.2 47.0 49.8 39.2 51.7 51.8 35.3 49.0 45.2 47.3 49.2 40.6 54.7 <b>46.8</b> <b>Avg</b> 47.3 49.2 40.6 54.7 <b>46.8</b> <b>Avg</b> 47.3 49.7 42.4 41.8 41.7 43.6 9.9 50.6 51.8 45.2 47.8 44.3 48.2 54.4 47.4	42.8 38.0 25.3 41.8 39.8 39.0 48.7 48.8 31.8 30.7 41.2 39.2 45.3 34.4 46.1 40.8 Net 43.0 24.0 24.0 24.0 24.0 24.0 24.0 24.0 24.0 24.0 39.7 31.8 39.7 41.9 45.9 45.9 45.9 45.9 45.3 34.4 46.1 40.8 24.0 39.7 39.7 39.8 39.7 39.8 39.0 39.7 39.7 40.8 39.7 41.9 45.9 45.9 45.9 45.9 45.9 45.9 45.0 39.7 41.9 45.9 45.9 45.9 45.9 45.9 45.0 39.7 41.9 45.0 39.7 41.9 45.0 39.7 41.9 45.0 39.7 41.9 45.8 47.2 43.3 45.8 4	0 1 2 0 0 0 0 0 0 0 0 0 0 0 0 0 1 1 7 7 <b>TB</b> 0 0 0 0 1 0 0 0 0 0 0 0 0 0 0 0 0 0 0	3 1 0 2 1 3 2 2 0 2 2 2 2 2 1 3 3 2 2 8 <b>In 20</b> 1 1 2 3 2 2 5 3 2 0 2 2 1 1 1 2 7 7 8 7 8 7 8 7 8 7 8 7 8 7 8 7 8 7 8	63 54 45 55 54 69 44 62 58 51 57 58 55 56 51 79 <b>79</b> <b>79</b> <b>79</b> <b>79</b> <b>79</b> <b>79</b> <b>79</b> <b></b>	0 0 0 0 0 0 0 0 0 0 0 0 0 0 0 0 0 0 0
Date           Sept 12           Sept 19           Sept 26           Oct 30           Oct 10           Oct 18           Oct 24           Oct 31           Nov 24           Nov 28           Dec 5           Dec 9           Dec 19           Dec 26           Jan 2           Totals           Sept 11           Sept 18           Sept 25           Oct 2           Oct 20           Oct 23           Oct 30           Nov 6           Nov 27           Dec 18           Dec 11           Dec 18           Dec 11           Dec 18           Dec 19	Opp Oak Pit @ NYG Den @ Dal @ Jax Phi @ SD @ Mia Was @ Hou Jax Ind Hou @ Ko @ Ind Den @ Cle @ Pit Hou Ind Cin @ Car @ Atl TB @ Buf NO @ Ind Jax	W/L           W           U           W           U           W           U           W           U           U           W           U           U           W           U           W           U           W           U           W           U           W           U           W           U           W           U           W           U           W           U           W	4 5 5 6 5 2 4 6 5 5 7 2 4 4 8 5 77 <b>No</b> 7 3 4 6 4 7 7 5 5 3 3 5 5 7 4	200 244 214 245 174 98 192 279 209 169 328 72 165 150 352 211 <b>3,302</b> <b>Yds</b> 291 119 176 237 169 319 320 221 225 88 239 226 329 172	50.0 48.8 42.8 40.8 34.8 34.0 46.5 41.8 33.8 46.9 36.0 41.3 37.5 44.0 41.3 37.5 44.0 42.2 42.9 <b>Avg</b> 41.6 39.7 44.0 39.5 42.3 45.6 41.3 39.7 44.0 39.5 42.3 45.6 41.3 45.7 44.0 39.5 42.3 45.6 41.3 34.5 7 44.0 39.5 42.3 45.6 41.3 34.5 45.7 44.0 39.5 42.3 45.6 41.3 34.5 45.7 41.0 45.6 41.8 45.7 41.8 45.7 41.8 45.7 41.8 45.7 41.8 45.7 41.8 45.7 41.8 45.7 41.8 45.7 41.8 45.7 41.8 45.7 41.8 45.7 41.8 45.7 41.8 45.7 41.8 45.7 41.8 45.7 41.9 45.7 41.8 45.7 41.8 45.7 41.8 45.7 41.8 45.7 41.7 45.7 41.0 42.9 45.7 41.0 45.7 41.7 42.9 45.7 41.7 45.7 41.7 45.7 41.7 45.7 41.7 45.7 41.7 45.7 41.7 45.7 41.7 45.7 41.7 45.7 41.7 45.7 41.7 45.7 41.7 41.7 41.7 41.7 41.7 41.7 41.7 41	44.5 42.2 36.6 31.5 34.6 50.0 44.0 44.2 37.8 31.4 43.6 36.0 41.3 34.5 37.0 42.2 <b>39.1</b> <b>Net</b> 34.3 38.3 32.3 36.5 42.3 42.7 34.1 41.6 38.2 39.6 29.3 45.8 37.6 45.0 41.8	0 0 1 1 0 0 0 0 0 0 0 0 0 0 0 0 0 0 0 0	2 1 0 4 2 2 2 0 0 0 2 2 2 4 <b>In 20</b> 2 4 <b>In 20</b> 2 4 1 2 2 0 2 2 1 1 2 2 1 0 3 3 2 1 2 4 3 3 2 3 3 2 1 2 4 3 3 2 1 2 4 3 3 2 2 4 4 2 2 2 0 0 0 2 3 3 2 2 4 4 2 2 2 2 0 0 0 2 3 3 2 2 4 4 2 2 2 2 0 0 0 2 2 3 3 2 2 2 4 4 2 2 2 2 2 0 0 0 2 2 3 3 2 2 2 4 4 2 2 2 2 2 0 0 0 2 2 3 3 2 2 2 4 4 2 2 2 2 2 2 2 2 2 2 2	60 57 55 60 45 51 68 63 52 51 56 40 46 46 48 <b>68</b> <b>68</b> <b>68</b> <b>68</b> <b>68</b> <b>68</b> <b>68</b> <b>68</b>	0 0 0 0 0 0 0 0 0 0 0 0 0 0 0 0 0 0 0	Sept 7 Sept 14 Sept 21 Sept 28 Oct 5 Cct 12 Oct 19 Oct 26 Nov 9 Nov 77 Nov 23 Nov 30 Dec 7 Dec 14 Dec 18 Dec 28 <b>Totals</b> <b>2015 Ten</b> Date Sept 20 Sept 27 Oct 11 Oct 18 Oct 25 Nov 1 Nov 8 Nov 15 Nov 19 Nov 29 Dec 6 Dec 13 Dec 27 Jan 3	© KC Dal @ Cin @ Ind Cle Jax @ Was Hou @ Bal Pit @ Hou NYG NYJ @ Jax Ind Buf Mia Atl @ Hou @ NO Car @ Jax Qak Jax Qak Jax WNJ @ NE Hou	W L L W L L L L L L L L W L L U W L L W L L U U U U U U U U U U U U U	6 5 4 6 5 5 6 8 8 4 6 5 6 8 8 8 8 8 8 8 8 8 8 8 8 8 8 8 8 8	304 225 141 265 188 249 196 310 414 141 294 226 284 295 203 383 <b>4,118</b> <b>Yds</b> 189 298 212 251 125 305 349 253 259 226 287 133 259 226 287 133 259 226 287 133 259 226	50.7 45.0 35.3 44.2 47.0 49.8 39.2 51.7 51.8 35.3 49.0 45.2 47.3 49.0 45.2 47.3 49.2 40.6 54.7 <b>46.8</b> <b>Avg</b> 47.3 49.7 42.4 41.8 41.7 43.6 49.9 50.6 51.8 45.2 47.8 44.3 48.2 47.8 44.2 47.0 51.8 51.8 51.8 51.8 51.8 51.8 51.8 51.8	42.8 38.0 25.3 41.8 39.8 39.0 48.7 48.8 31.8 30.0 48.7 48.8 31.8 30.2 45.3 34.4 46.1 40.8 Net 43.0 24.0 24.0 24.0 24.0 24.4 31.8 39.7 41.9 45.9 39.2 45.3 34.4 46.1 40.8 Net 43.0 24.0 24.6 30.0 24.0 24.4 31.8 39.7 41.9 45.9 39.7 41.9 45.9 39.7 41.9 45.9 39.7 41.9 45.9 39.7 41.9 45.9 39.7 41.9 45.9 39.7 41.9 45.9 39.7 41.9 45.9 39.7 41.9 45.9 39.7 41.9 45.9 39.7 41.9 45.9 39.7 41.9 45.9 39.7 41.9 45.9 39.7 41.9 45.9 39.7 41.9 45.9 39.7 41.9 45.9 39.7 41.9 45.9 39.7 41.9 45.9 39.7 41.9 45.9 45.9 39.7 41.9 45.9 45.9 39.7 41.9 45.9 39.7 41.9 45.9 39.7 41.9 45.9 39.7 41.9 45.9 39.7 41.9 45.9 39.7 41.9 45.9 39.7 41.9 45.9 30.0 39.7 38.3 47.7 47.9 47.7 38.3 47.7 47.9 47.7 38.3 47.7 47.9 47.7 38.3 47.7 47.9 47.7 38.3 47.7 47.9 47.7 47.9 47	0 1 2 0 0 0 0 0 0 0 0 0 0 0 0 0 0 0 0 0	3 1 0 2 2 2 2 2 2 2 2 2 2 2 2 2 2 2 2 2 2	63 54 45 55 54 69 44 62 58 55 56 51 79 <b>79</b> <b>79</b> <b>79</b> <b>79</b> <b>79</b> <b>79</b> <b>61</b> 54 60 56 61 54 60 56 60 51 55 61 60 55 61 55 60 51 55 61 56 60 51 55 61 56 56 56 56 56 56 56 57 57 57 57 57 57 57 57 57 57 57 57 57	0 0 0 0 0 0 0 0 0 0 0 0 0 0 0 0 0 0 0

						RR	-111	KER	N'S	GA	ME-B	Y.G	A MI	= C(	ONT						
						BM				GAI											
2016 Ten Date	nessee Tit Opp	ans W/L	No	Yds	Ava	Net	тв	In 20	1.4	Blk	Nov 18	@ Ind	L	6	296	49.3	38.5	0	3	58	0
Sept 11	<u>Орр</u> Min	VV/L L	5	231	46.2	38.4	1	1 1	Lg 64	0	Nov 26 Dec 2	@ Hou NYJ	L W	6 6	298 266	49.7 44.3	43.5 34.6	0 1	2 1	59 53	0 1
Sept 18	@ Det	Ŵ	3	142	47.3	39.7	0	1	54	0	Dec 2 Dec 6	Jax	W	2	118	59.0	59.0	0	1	62	0
Sept 25	Oak	L	6	311	51.8	45.5	0	3	62	0	Dec 16	@ NYG	Ŵ	5	220	44.0	43.6	0	5	57	0
Oct 2	@ Hou	L	5	257	51.4	30.6	1	1	71	0	Dec 22	Was	W	4	169	42.3	42.3	0	4	50	0
Oct 9	@ Mia	W	5	175	35.0	17.8	0	3	51	0	Dec 30	Ind	L	6	272	45.3	45.3	0	6	58	0
Oct 16	Cle	W	5	225	45.0	43.8	0	3	52	0	Totals		9-7	74	3,483	47.1	41.7	3	39	62	1
Oct 23	Ind	L	4	188	47.0	42.5	0	3	62	0											
Oct 27	Jax	W	4 4	155	38.8	38.8	0 0	2 1	44	0		nessee Tit									
Nov 6 Nov 13	@ SD GB	L W	4	182 166	45.5 41.5	44.8 38.0	0	0	55 46	0 0	Date	Opp	W/L	No	Yds	Avg	Net	TB	In 20	Lg	Blk
Nov 13 Nov 20	@ Ind	L	4 5	219	41.5	36.0 37.4	1	1	40 57	0	Sept 8 Sept 15	@ Cle Ind	W	6 6	277 288	46.2 48.0	43.2 41.0	0 0	3 2	70 61	0 0
Nov 20	@ Chi	Ŵ	4	177	44.3	43.3	0	2	47	0	Sept 15 Sept 19	@ Jax	L	8	372	46.0	40.1	2	4	63	0
Dec 11	Den	Ŵ	7	308	44.0	38.1	1	3	61	0	Sept 19 Sept 29	@ Atl	W	5	225	45.0	44.6	0	5	53	0
Dec 18	@ KC	W	4	142	35.5	34.8	0	0	38	0	Oct 6	Buf	Ľ	6	300	50.0	49.7	Ő	1	56	Õ
Dec 24	@ Jax	L	7	313	44.7	43.3	0	3	54	0	Oct 13	@ Den	Ĺ	9	424	47.1	41.8	0	8	61	0
Jan 1	Hou	W	5	211	42.2	41.0	0	5	48	0	Oct 20	LAC	W	2	84	42.0	42.0	0	2	50	0
Totals		9-7	77	3,402	44.2	38.6	4	32	71	0	Oct 27	TB	W	5	248	49.6	40.6	0	1	61	0
											Nov 3	@ Car	L	3	139	46.3	42.7	0	0	53	0
	nessee Tit										Nov 10	KC	W	4	204	51.0	49.8	0	2	65	0
Date	Орр	W/L	No	Yds	Avg	Net	TB	In 20	Lg	Blk	Nov 24	Jax	W	3	132	44.0	45.7	0	1	49	0
Sept 10	Oak	L	4	188	47.0	40.8	1	2	53	0	Dec 1	@ Ind	W	5	244	48.8	42.4	0	4	65	0
Sept 17	@ Jax	W	3	125	41.7	40.3	0	0	42	0	Dec 8	@ Oak	W	2	102	51.0	45.0	0	0	55	0
Sept 24 Oct 1	Sea	W	6 5	341 246	56.8 49.2	48.2 48.4	1 0	2 1	66 54	0 0	Dec 15	Hou	L	3	145	48.3	48.3	0	1	52	0
Oct 8	@ Hou @ Mia	L	10	240 549	49.2 54.9	40.4 50.2	0	4	71	0	Dec 22 Dec 29	NO Re Llau	L W	7 4	299 189	42.7 47.3	39.7	0 0	1 2	55 58	0 0
Oct 3 Oct 16	Ind	Ŵ	10	44	44.0	44.0	0	1	44	0	Totals	@ Hou	9-7	78	3,672	47.5	41.0 43.1	2	37	50 70	0
Oct 22	@ Cle	Ŵ	4	208	52.0	43.8	1	2	58	0	Playoffs		5-1	10	3,072	77.1	40.1	2	51	10	v
Nov 5	Bal	Ŵ	5	256	51.2	46.8	0	3	56	0	Jan 4	@ NE	W	6	275	45.8	42.0	0	4	58	0
Nov 12	Cin	W	6	339	56.5	42.2	2	1	74	0	Jan 11	@ Bal	Ŵ	6	315	52.5	39.2	4	1	63	0
Nov 16	@ Pit	L	3	142	47.3	39.7	0	0	54	0	Jan 19	@ KC	L	3	139	46.3	44.0	0	1	53	0
Nov 26	@ Ind	W	3	139	46.3	46.3	0	1	58	0	Totals	Ŭ	2-1	15	729	48.6	41.3	4	6	63	0
Dec 3	Hou	W	4	199	49.8	42.5	0	2	59	0											
Dec 10	@ Ari	L	6	313	52.2	46.7	0	2	58	0		nessee Tit									
Dec 17	@ SF	L	2	111	55.5	49.5	0	1	59	0	Date	Орр	W/L	No	Yds	Avg	Net	TB	In 20	Lg	Blk
Dec 24	LAR	L	4	145	36.3	35.5	0	2	62	0	Sept 14	@ Den	W	4	204	51.0	47.0	0	2	66	0
Dec 31 Totals	Jax	W 9-7	9 75	383 3,728	42.6 <b>49.7</b>	41.1 44.6	0	4 28	70 74	0	Sept 20	Jax	W	3	122	40.7	40.7	0	3	57	0
Playoffs		J-1	15	3,120	43.1	44.0	J	20	14	U	Sept 27	@ Min	W	3 3	143	47.7	41.0	1 0	1	59	0 0
Jan 6	@ KC	W	3	131	43.7	41.0	0	2	57	0	Oct 13 Oct 18	Buf Hou	W	3	128 54	42.7 54.0	43.0 54.0	0	3 0	55 54	0
Jan 13	@ NE	ï	7	316	45.1	41.3	0	2	62	0	Oct 18 Oct 25	Pit	L	4	242	60.5	39.8	0	1	63	0
Totals		1-1	10	447	44.7	41.2	Ő	4	62	0	Nov 1	@ Cin	L	2	72	36.0	26.0	1	1	36	0
		-					-	-		-	Nov 8	Chi	Ŵ	IR	12	00.0	-9.0				v
2018 Ten	nessee Tit	ans									Nov 12	Ind	Ľ	IR							
Date	Орр	W/L	No	Yds	Avg	Net	TB	In 20	Lg	Blk	Nov 22	@ Bal	W	IR							
Sept 9	@ Mia	L	4	179	44.8	44.5	0	4	55	0	Nov 29	@ Ind	W	4	160	40.0	40.0	0	4	48	0
Sept 16	Hou	W	5	261	52.2	47.2	0	1	62	0	Dec 6	Cle	L	3	138	46.0	45.7	0	0	54	0
Sept 23	@ Jax	W	6	280	46.7	41.5	1	3	54	0	Dec 13	@ Jax	W	4	165	41.3	41.3	0	4	50	0
Sept 30	Phi	W	5	254	50.8	38.4	1	2	58	0	Dec 20	Det	W	1	47	47.0	48.0	0	1	47	0
Oct 7 Oct 14	@ Buf	L	2 9	106	53.0	49.0	0	1 3	61 52	0 0	Dec 27	@ GB	L	4	174	43.5	38.5	1	1	60	0
Oct 14 Oct 21	Bal @ LAC	L	9 2	375 103	41.7 51.5	36.1 44.5	0	3 0	52 54	0	Jan 3	@ Hou	W	37	46	46.0	44.0	0	1 22	46	0
Nov 5	@ LAC @ Dal	W	2	45	51.5 45.0	44.5 38.0	0	1	54 45	0	Totals		11-5	51	1,695	45.8	41.5	5	22	66	U
Nov 11	NE	W	5	241	48.2	42.2	0	2	40 55	0											
1107 11			0		10.2	12.2	v	2	00	v	I										

#### **BRETT KERN'S NFL STATISTICS REGULAR SEASON** PUNTING GP ΤВ Blk Year Team No. Yds Avg Ret Yds In Lg Net 2,150 2008 Denver 16 46 46.7 28 330 4 13 64 0 37.8 27 67 2009 64 45.5 27 249 10 0 38.5 Denver/Tennessee 2,910 16 214 2010 Tennessee 16 77 3,302 42.9 35 4 24 68 0 39.1 2011 Tennessee 16 86 3,747 43.6 36 221 7 31 64 0 39.4 81 39 405 5 30 71 2 40.4 2012 Tennessee 16 3,855 47.6 2013 16 78 3,386 43.4 35 210 2 32 63 39.7 Tennessee 1 2014 88 46.8 43 350 7 28 79 40.8 Tennessee 16 4,118 1 0 2015 16 88 4,175 47.4 47 605 34 61 40.3 Tennessee 1 2016 Tennessee 16 77 3,402 44.2 36 347 4 32 71 0 38.6 2017 16 75 3,728 49.7 40 286 5 28 74 0 44.6 Tennessee 2018 Tennessee 16 74 3,483 47.1 33 296 3 39 62 1 41.7 2019 Tennessee 16 78 3,672 47.1 30 269 2 37 70 0 43.1 41.5 2020 Tennessee 13 37 1,695 45.8 13 100 3 22 66 0 205 **NFL Totals** 949 43,623 46.0 442 3,882 57 377 79 5 40.5

PLAYOFFS		PUNTING										
Year	Team	GP	No.	Yds	Avg	Ret	Yds	TB	In	Lg	Blk	Net
2017	Tennessee	2	10	447	44.7	5	35	0	4	62	0	41.2
2019	Tennessee	3	15	729	48.6	3	30	4	6	63	0	41.3
NFL Totals		5	25	1176	47.0	8	65	4	10	63	0	41.2

#### Single-Game Highs

Punts - 10 (Twice, last at Miami 10/8/17) Yards - 549 at Miami (10/8/17) Gross Avg. - 60.5 vs. Pittsburgh (10/25/20) Net Avg. - 50.2 at Miami (10/8/17) Long Punt - 79 vs. Indianapolis (12/28/14) In20 - 8 at Denver (10/13/19)

#### Additional Statistics

Rushing - 1 rush for 21 yards vs. Denver (9/25/11); 1 for 0 yards vs. Tampa Bay (10/27/19) Pass Attempts - 1 for 1 for 11 yards vs. L.A. Chargers (10/20/19); 0 for 1 vs. Houston (12/15/19) Tackles - 1 (2012), 1 (2018)

#### Playoff Single-Game Highs

Punts - 7 at New England (1/13/18) Yards - 316 at New England (1/13/18) Gross Avg. - 52.5 at Baltimore (1/11/20) Net Avg. - 44.0 at Kansas City (1/19/20) Long Punt - 63 at Baltimore (1/11/20) In20 - 4 at New England (1/4/20)

#### Additional Playoff Statistics

Pass Attempts - 1 for 1 for 28 yards at Kansas City (1/19/20); 0 for 1 vs. Pittsburgh (10/25/20)



**PRO:** The Titans acquired Desmond King II from the Los Angeles Chargers prior to the 2020 trade deadline. The 5-foot-10-inch, 201-pound playmaker appeared in 53 games with Los Angeles and earned Associated Press All-Pro honors as both a cornerback and punt returner. The University of Iowa product is a skilled cover corner that has excelled in the slot and is also a willing tackler and blitzer. King II is also an accomplished return specialist having returned two punts for touchdowns during his NFL career.

#### **CAREER HIGHLIGHTS:**

• In 2018, King II was named first-team All-Pro at defensive back and a second-team All-Pro at punt returner by the Associated Press.

• With four sacks as a rookie in 2017, King II became the second defensive back to post at least four sacks as a rookie (Bill Bates, 1983).

• King became just the sixth player in NFL history and second defensive back ever to post multiple pick-sixes and at least four sacks over the first two seasons of his career (S Roy Williams, 2002-03).

#### **TITANS TIDBITS:**

• King founded the King Kares Foundation in 2017, which provides financial support to underprivileged families in the Detroit area. After establishing itself, King Kares Foundation will expand its financial assistance to Eastern lowa and Southern California.

• In May 2020 during the COVID-19 pandemic, King and his foundation delivered 100 meals to medical professionals at Placentia-Linda Hospital in Placentia, Calif. Additionally, this past Thanksgiving King and his foundation provided 400 ready-to-cook meals to children and their families of Boys & Girls Clubs in the area. Most recently, King Kares held a backpack giveaway in Detroit on July 18, 2020, where recipients received the backpacks filled with notebooks, pencils, football gear and other supplies.

• King is an avid bowler and participates in a bowling league. He has a lifetime high score of 215.

#### **CAREER TRANSACTIONS:**

• The Detroit, Mich., native was originally selected by the Los Angeles Chargers in the fifth round (151st overall) of the 2017 NFL Draft.

• Traded by the Chargers to the Titans on Nov. 2, 2020 for a Titans 2021 sixth-round draft choice.

#### **SEASON RECAPS:**

**2020 (6/3 - Los Angeles Chargers; 9/5 - Tennessee):** Saw action in six games with three starts as the nickel back with the Chargers and posted 23 tackles, a sack and a special teams stop. Traded to the Titans on Nov. 2. Has tied for the team lead in passes defensed once at 2020 (at BAL). Has tied for the team lead in sacks once in 2020 (at HOU). Has tied for the team lead in guarterback pressures once at 2020 (vs. CLE).

 Against Kansas City (9/20), played as a reserve at cornerback and notched six tackles.

Against Jacksonville (10/25), recorded four tackles, including a sack.
 Dropped Gardner Minshew II for a sack in the second guarter.

 Against Chicago (11/8), made his Titans debut as a starter at cornerback and tallied two tackles and a fumble recovery returned for a score.
 Recovered a David Montgomery fumble that was forced by Jeffery Simmons and raced 63 yards for a touchdown in the third quarter.

 Against Indianapolis (11/12), started as the nickel back and collected five tackles. • At Baltimore (11/22), saw action as a reserve at nickel back and totaled four tackles and two passes defensed. Combined with Jayon Brown to stuff Mark Ingram II for no gain on a rush off right tackle in the first quarter. Knocked down a pass intended for Willie Snead IV in the second quarter. Broke up a pass over the middle intended for Snead IV late in the fourth quarter.

• At Indianapolis (11/29), started as the nickel and recorded three tackles and a quarterback pressure.

• Against Cleveland (12/6), saw significant action as a reserve at the nickel back and tallied six tackles and a quarterback pressure.

• At Jacksonville (12/13), played as a reserve at nickel back and notched three tackles, including a stop for loss. Tripped up Laviska Shenault Jr. for a five-yard loss on a short pass late in the second quarter.

• Against Detroit (12/20), started as the nickel back and produced two tackles.

 $\bullet$  At Green Bay (12/27), played as a reserve as the nickel corner and registered two tackles.

• At Houston (1/3), started at nickel back and notched three tackles, including a sack and a quarterback pressure in the Titans' division-clinching victory. Came on the blitz and dropped Deshaun Watson for a two-yard sack in the second quarter.

2019 (15/7 - Los Angeles Chargers): Played in 15 games, starting seven as the third cornerback and one at safety. Was inactive for another contest. Totaled 54 tackles, 2.5 sacks and four tackles for loss. Broke up a pass, forced a fumble and recovered a fumble. Returned 16 kickoffs for 331 yards (20.7 avg.), including a 43-yarder, to reach 1,000 career kickoff return yards. Added 21 punt returns for 118 yards (5.6 avg.), including one that he took 68 yards for a touchdown. Posted a special teams tackle.
Against Indianapolis (9/8), recorded three tackles and a tackle for loss. Shed the block of Anthony Castonzo in the first quarter to run Marlon Mack out of bounds for a three-yard loss. Returned a kickoff 43 yards and returned a punt.

• At Miami (9/29), posted four tackles. Recorded a single-game careerhigh 2.5 sacks for 14 yards. Beat Kenyan Drake late in the first half to split a sack with Joey Bosa. On one of the solo sacks, sprinted up in the face of Josh Rosen to bring him down for a five-yard sack as the quarterback rolled to his right. Added a forced fumble.

• Against Denver (10/6), returned a punt for a 68-yard touchdown to become the eighth Charger with multiple touchdowns on punt returns while with the team.

2018 (16/8, 2/2 - Los Angeles Chargers): Recognized by The Associated Press as a first-team All-Pro as a defensive back and second-team All-Pro as a punt returner. Appeared in 16 games with eight starts as the third corner and recorded 60 tackles, four tackles for loss, 13 passes defensed and a fumble recovery. Registered three interceptions, returning them for a total of 75 yards, including one for a 42-yard touchdown. Became just the sixth player in NFL history and second defensive back ever to post multiple pick-sixes and at least four sacks over the first two seasons of his career (S Roy Williams, 2002-03). Added 23 punt returns for 318 yards, including a 73-yarder that went for a score. Forced a fumble and posted a tackle on kickoff coverage. Returned 22 kickoffs for 522 yards. Started both postseason games as the team's nickel back and recorded 10 tackles, a one-yard sack and a tackle for loss. Posted six kickoff returns for 179 yards (29.8 avg.), including a 72-yarder. Returned five punts for 46 yards (9.2 avg.), including a 33-yarder to set a record for the longest in Chargers postseason history.

• At Los Angeles Rams (9/23), started as the nickel and posted five tackles

and a tackle for loss. Recovered a first quarter fumble by Todd Gurley II after he was stripped by Brandon Mebane, marking the first recovery of his career.

• At Cleveland (10/14), started as the third cornerback and set a singlegame career high with two interceptions. On the first pick, undercut Jarvis Landry and returned the interception 33 yards to the Cleveland 10-yard line. Picked off his second pass of the day in the fourth quarter after jumping a hitch-route by David Njoku.

• At Seattle (11/4), named AFC Defensive Player of the Week for his performance in a Week 9 win over the Seahawks. Totaled three pass breakups and an interception in the fourth quarter that he returned for a touchdown. On the play, jumped the route of David Moore along the left sideline to pick off Russell Wilson and return it for the 42-yard score.

• At Pittsburgh (12/2), posted 10 tackles and a pair of passes defensed. Dove to break up a pass on a crossing-route by JuJu Smith-Schuster in the second quarter. In the fourth quarter, dove to undercut a route by Jesse James. Earned AFC Special Teams Player of the Week honors in a Week 13 victory after registering a 73-yard punt return for a score. Added two tackles on special teams.

• At Denver (12/30), posted five tackles and a tackle for loss. Forced a fumble on kickoff coverage and recorded a special teams tackle. Punched the ball away from River Cracraft on kickoff coverage in the fourth quarter, forcing a turnover after it was recovered by Brandon Facyson along the sideline with a diving effort.

• At Baltimore (1/6), registered three tackles, a sack and a tackle for loss in the Wild Card matchup. Contained Lamar Jackson on a passing play before beating the block of Maxx Williams to record the one-yard sack as Jackson began to scramble. Returned four punts for 46 yards (11.5 avg.), including a 33-yarder that set a record as the longest in Chargers postseason history. Recorded a 72-yard kickoff return, the second-longest in team postseason history.

• At New England (1/13), posted seven tackles after starting as the third cornerback in the divisional playoffs. Added a special teams tackle.

**2017 (16/4 - Los Angeles Chargers):** Appeared in all 16 games, starting four contests as the third cornerback. Registered 71 tackles, including four sacks and six tackles for loss. Posted a 90-yard pick-six on his first interception of his career. With four sacks, tied Rodney Harrison (1997, '98) for the second-most sacks by a defensive back in a single season in Chargers history. Became the first defensive back since 1997 to post at least 3.5 sacks as a rookie and the second-ever to have four (Bill Bates, 1983). Posted seven special teams tackles on kickoff coverage, pinning opponents inside the 20-yard line once. Registered 17 kickoff returns for 353 yards (20.8 avg.) and a two-yard punt return.

• At Denver (9/11), made his NFL debut, appearing on three defensive snaps and nine special teams plays. Broke up a pass from Trevor Siemian intended for Bennie Fowler III that ended up being intercepted by Adrian Phillips.

 Against Miami (9/17), started first game of his career as the third cornerback and registered five tackles, including a tackle for loss.
 Dropped WR Jarvis Landry for a seven-yard loss on an end-around run in the first guarter.

• At New England (10/29), started the third game of his career as the nickel back, finishing with four solo tackles, the first sack of his career, a tackle for loss and a pass defensed. Broke up a third-down pass at the end of the first half from Tom Brady intended for Danny Amendola in the middle of the field to force a New England field goal. In the third quarter, sacked Brady for zero yards, registering the first sack of his career.

• At Jacksonville (11/12), posted five solo tackles, including a sack. Chased down Blake Bortles for a zero-yard sack in the third quarter.

At Dallas (11/23), registered three solo tackles, a 90-yard pick-six on his first interception of his career and two special teams tackles on kickoff coverage. Jumped in front of a fourth quarter pass from Dak Prescott intended for Cole Beasley in the left flat and returned it 90 yards for a score.
Against Cleveland (12/3), posted a then-career-high six solo tackles, including two tackles for loss and a five-yard sack. Came off the edge to bring down DeShone Kizer for his third sack of the season. Returned three kickoffs for 82 yards (27.3 avg.), including a career-long 44-yard return.

• Against Washington (12/10), started as the third cornerback, setting a career high with 10 tackles while adding a six-yard sack, a tackle for loss and a pass defensed. Broke up a pass from Kirk Cousins to Vernon Davis by putting his helmet on the football as Davis tried to corral the pass. On third down in the third quarter, dropped Cousins to the ground for the sack.

### COLLEGE:

• Played four seasons (2013-16) at lowa, setting school records with 53 games played and 51 starts. Was the only Big Ten player in a 20-year stretch with 12-plus interceptions and over 1,500 combined return yards. Finished his career as one of two players in Iowa history with three career interceptions returned for touchdowns.

• In 2015, received the Jim Thorpe Award, which is annually given to the nation's best defensive back. Also won the Jack Tatum Award, presented by the Touchdown Club of Columbus, as the best defensive back in college football. Also received the Tatum-Woodson Big Ten Conference Defensive Back of the Year Award while winning Iowa's Most Valuable Player on defense and the Reggie Roby Special Teams Award

• As a senior (2016), started all 13 games at cornerback and recorded 58 tackles, with 3.5 tackles for loss. Shared the team lead with three interceptions and ranked second with seven pass break-ups. Averaged 10.2 yards on 26 punt returns and 27.8 yards on 27 kickoff returns.

• As a junior (2015), started all 14 games at cornerback and recorded 72 tackles and eight interceptions for 118 yards and one touchdown. Led the team with 13 pass break-ups. Averaged 14.2 yards on 17 punt returns and 24.4 yards on 29 kickoff returns.

• As a sophomore (2014), started all 13 games and recorded 64 tackles. Shared the team lead with three interceptions for 72 yards and one touchdown. Also had five pass break-ups and two tackles for loss.

• As a true freshman (2013), saw action in all 13 games, with 12 starts and recorded 69 tackles, including three tackles for loss. Collected eight pass break-ups and two recovered fumbles

• Earned a degree with a double-major in African-American studies and broadcasting from lowa.

### **PERSONAL:**

• Earned first-team All-State honors as a junior and senior at East English Village Preparatory Academy in Detroit, Mich.

• Set a Michigan high school record with 29 career interceptions. Also played running back for the Bulldogs, setting a school record for career rushing yards.

• As a senior, ran for 2,360 yards and 33 touchdowns and posted 56 tackles and seven interceptions.

• Named first-team All-City for his sophomore, junior and senior seasons. Earned second-team All-State honors as a sophomore.

• Lettered four years in football and four years in track & field, competing in sprint events and relays.

- Follow King on Twitter at @blagbadger14.
- Follow King on Instagram at @iiam blagbadger14.
- Born Desmond E. King II on Dec. 14, 1994 in Detroit, Mich.

# **DESMOND KING II'S TITANS DEFENSIVE GAME-BY-GAME**

2020 Ter	nnessee	Titans																
Date	Орр	W/L	P/S	Tot S	olo A	sst	Sk	- Yds	QBP	TFL	Int -	Yds -	TD	PD	FF	FR-	Yds	SpT
Nov 8	Chi	W	S	2	2	0	0.0	0.0	0	0	0	0	0	0	0	1	63t	0
Nov 12	Ind	L	S	5	2	3	0.0	0.0	0	0	0	0	0	0	0	0	0	0
Nov 22	@ Bal	W	р	4	3	1	0.0	0.0	0	0	0	0	0	2	0	0	0	0
Nov 29	@ Ind	W	Ś	3	2	1	0.0	0.0	1	0	0	0	0	0	0	0	0	0
Dec 6	Cle	L	р	6	3	3	0.0	0.0	1	0	0	0	0	0	0	0	0	0

Dec 13	@ Jax	W	р	3	3	0	0.0	0.0	0	1	0	0	0	0	0	0	0	0
Dec 20	Det	W	S	2	1	1	0.0	0.0	0	0	0	0	0	0	0	0	0	0
Dec 27	@ GB	L	р	2	2	0	0.0	0.0	0	0	0	0	0	0	0	0	0	0
Jan 3	@ Hou	W	S	3	3	0	1.0	2.0	1	1	0	0	0	0	0	0	0	0
Totals		6-3	9/5	30	21	9	1.0	2.0	3	2	0	0	0	2	0	1	63t	0

0 0

0 0

0

0

0

-

0.0 0 0

#### **DESMOND KING II'S TITANS RETURN GAME-BY-GAME** 2020 Tennessee Titans PUNT RETURNS KICKOFF RETURNS Dec 13 @ Jax W 0 0 0 0 0 0 p Date Opp W-L P/S No FC Yds Avg Lg TD No Yds Avg Lg TD W Dec 20 Det S 0 0 0 0 0 0 0 Nov 8 W S 0 0 0 0 0 0 0 0 Chi 0 Dec 27 @ GB 1 р ٥ 0 ٥ 0 0 0 ٥ 0 Nov 12 S 0 0 0 0 Ind 0 0 0 -0 Jan 3 @ Hou W S 0 0 0 0 0 0 Nov 22 @ Bal W р 0 0 0 -0 0 0 0 -٥ ٥ Totals 6-3 9/5 0 0 0 0.0 0 0 0 0 Nov 29 @ Ind W S 0 0 0 0 0 0 0 0 0 --0 Dec 6 Cle L p 0 0 0 0 0 0 0 0

#### **DESMOND KING II'S NFL STATISTICS REGULAR SEASON** TACKLES INTERCEPTIONS **FUMBLES** Team GS Tot Solo Asst PD Year GP Sk Yds QBP TFL No Yds Lg TD FF FR Yds SpT L.A. Chargers 16 90t 2017 4 71 61 10 4.0 11.0 NA 6 1 90 1 6 0 0 0 7 2018 8 0.0 75 L.A. Chargers 16 60 46 14 0.0 NA 4 3 42t 13 0 1 1 1 1 2019 L.A. Chargers 15 8 54 40 14.0 NA 4 0 0 0 0 14 2.5 1 1 1 13 1 2020 L.A. Chargers 6 3 23 18 5 1.0 0.0 NA 0 0 0 0 0 0 0 0 0 1 2020 Tennessee 9 5 30 21 9 1.0 2.0 3 2 0 0 0 0 2 0 1 63t 0 **NFL** Totals 62 28 238 186 27.0 3 16 165 90t 22 2 10 52 8.5 4 2 3 63t **KICKOFF RETURNS REGULAR SEASON** PUNT RETURNS FC Year Team Yds TD Yds TD No Avg Lg No Avg Lg 2017 L.A. Chargers 2 2.0 353 20.8 44 0 1 1 2 0 17 22 522 40 0 2018 L.A. Chargers 23 8 318 13.8 73t 1 23.7 2019 L.A. Chargers 21 118 5.6 68t 16 331 20.7 43 0 11 1 2020 L.A. Chargers 6 4 17 2.8 7 0 0 0 0.0 0 0 2020 Tennessee 0 0 0 0.0 0 0 0 0 0.0 0 0 **NFL** Totals 51 455 8.9 73t 2 55 1,206 21.9 44 0 24 **PLAYOFFS** TACKLES **INTERCEPTIONS FUMBLES** GP GS PD Year Team **Tot Solo Asst** Sk Yds QBP TFL No Yds Lg TD FF FR Yds SpT L.A. Chargers 2018 1.0 2 2 10 6 4 1.0 NA 1 0 0 0 0 0 0 0 0 2 **NFL** Totals 2 10 6 4 1.0 1 2 2 1.0 NA 0 0 0 0 0 0 0 0

PLAY	OFFS		Pl	JNT RET	URNS			KIC	KOFF RE	TURNS			
Year	Team	No	FC	Yds	Avg	Lg	TD	No	Yds	Avg	Lg	TD	
2018	L.A. Chargers	5	1	46	9.2	33	0	6	179	29.8	72	0	
NFL T	otals	5	1	46	9.2	33	0	6	179	29.8	72	0	

### Single-Game Highs


Tackles - 10 (Twice, last at Pittsburgh 12/2/18)Interceptions - 2 at Cleveland (10/14/18)Passes Defensed - 3 at Cleveland (10/14/18)Sacks - 2.5 at Miami (9/29/19)Tackles For Loss - 2 vs. Cleveland (12/3/17)Forced Fumble - 1 (Twice, last at Miami 9/29/19)Fumble Recoveries - 1 (Three times, last vs. Chicago 11/8/20)Punt Returns - 4 (Three times, last at Seattle 11/4/18)Punt Return Yards - 82 vs. San Francisco (9/30/18)Punt Return Touchdowns - 1 (Twice, last vs. Denver 10/6/19)Kickoff Returns - 3 (Five times, last vs. Arizona 11/25/18)Kickoff Return Long - 44 vs. Cleveland (12/3/17)

### Playoff Single-Game Highs

Tackles - 7 at New England (1/13/19) Sacks - 1 at Baltimore (1/6/19) Punt Returns - 4 at Baltimore (1/6/19) Punt Return Yards - 46 at Baltimore (1/6/19) Punt Return Long - 33 at Baltimore (1/6/19) Kickoff Returns - 5 at New England (1/13/19) Kickoff Return Yards - 107 at New England (1/13/19) Kickoff Return Long - 72 at Baltimore (1/6/19)

### Additional Statistics

Defensive Touchdowns - 3 (90-yard interception return at Dallas, 11/23/17; 42-yard interception return at Seattle, 11/4/18; 63-yard fumble return vs. Chicago 11/8/20) Special Teams Forced Fumble - 1 at Denver (12/30/18)



# HAROLD LANDRY III

OUTSIDE LINEBACKER • 6'2" • 252 LBS • COLLEGE: BOSTON COLLEGE ACQUIRED: 2ND ROUND - 2018 • NFL EXPERIENCE (NFL/TITANS): 3/3 HOMETOWN: SPRING LAKE, N.C. GAMES PLAYED/GAMES STARTED: 47/35 (PLAYOFFS: 3/3)

**PRO:** The Titans traded up to select outside linebacker Harold Landry III with the 41st overall pick in the second round of the 2018 NFL Draft. The 6-foot-2-inch, 252-pound defender possesses a unique ability to bend the edge as a pass rusher and use his speed, athleticism and long arms to get to the quarterback. He finished his career at Boston College ranked second in school history with 26 career sacks.

### CAREER HIGHLIGHTS:

• In 2019, Landry started all 16 games and led the team with a career-high nine sacks. He started all three postseason games in 2019 and tallied a team-best eight quarterback pressures.

• In 2018, made his NFL debut and appeared in 15 games on the season. His 4.5 sacks tied for third on the team and his 18 quarterback pressures tied for second.

### TITANS TIDBITS:

• Landry could have entered the NFL Draft following his 16.5-sack junior season at Boston College. However, he chose to stay in school and received his degree in communications in December 2017.

· Landry enjoys traveling. One of his favorite getaways is Destin, Fla.

· He and his son, Greyson, share the same June 5 birthday.

• Landry's 26 career sacks at Boston College were exceeded in school history by only Mathias Kiwanuka (37.5 from 2002-05).

• In 2016, he set a Boston College record and led the nation with 16.5 sacks. His seven forced fumbles also ranked first nationally.

### **CAREER TRANSACTIONS:**

• The Spring Lake, N.C., native was selected by the Titans in the second round (41st overall) of the 2018 NFL Draft.

### **SEASON RECAPS:**

**2020 (16/16):** Led the team with 5.5 sacks, 29 quarterback pressures and 10 tackles for loss. Has led or tied for the team lead in sacks five times in 2020 (vs. BUF, vs. CHI, at BAL, at IND, at HOU). Has led or tied for the team lead in quarterback pressures nine times in 2020 (at DEN, vs. JAX, vs. BUF, vs. CHI, at BAL, at IND, vs. CLE, at JAX, vs. DET). Has tied for the team lead in passes defensed twice in 2020 (vs. JAX, at CIN).

• At Denver (9/14), started at outside linebacker and collected four tackles, including a stop for loss and a team-best three quarterback pressures. Stopped Jerry Jeudy for a two-yard loss on a short pass in the fourth quarter.

• Against Jacksonville (9/20), started at outside linebacker and posted five tackles, an interception, three quarterback pressures and two passes defensed. Came off the edge and deflected a pass intended for Collin Johnson in the second quarter. Sealed the victory by intercepting a Gardner Minshew II pass that was deflected by Jeffrey Simmons with 47 seconds remaining in the game.

• At Minnesota (9/27), started at outside linebacker and registered five tackles, three quarterback pressures and a pass defensed. Broke up a pass intended for Kyle Rudolph in the opening quarter.

• Against Buffalo (10/13), started at outside linebacker and tallied three tackles, including a sack. Dipped through the middle and dropped Josh Allen for a 10-yard sack in the second quarter.

• Against Houston (10/18), started at outside linebacker and produced six tackles, including a half sack, a stop for loss and two quarterback pressures. Combined with DaQuan Jones to drop Deshaun Watson for a three-yard sack early in the first quarter. Shot through the line and dropped Duke Johnson for a two-yard loss on a rush up the middle early in the

second quarter.

• Against Pittsburgh (10/25), started at outside linebacker and registered three tackles, including a stop for loss and a quarterback pressure. Stuffed James Conner for a one-yard loss on a rush up the middle in the third quarter.

• At Cincinnati (11/1), started at outside linebacker and posted five tackles and a pass defensed. Deflected a pass intended for A.J. Green in the final stanza.

• Against Chicago (11/8), started at outside linebacker and tallied four tackles, including a sack, a team-best four quarterback pressures and a pass defensed. Sacked Nick Foles for a nine-yard loss in the third quarter. Drew an intentional grounding call with a pass rush on Foles in the third quarter. Broke up a third-and-four pass intended for Darnell Mooney in the final quarter.

• Against Indianapolis (11/12), started at outside linebacker and collected five tackles, including a stop for loss. Stuffed Jonathan Taylor for no gain on a rush up the middle in the first stanza. Dropped Jordan Wilkins for a two-yard loss on a rush off right tackle in the fourth quarter.

• At Baltimore (11/22), started at outside linebacker and totaled seven tackles, including a sack and a quarterback pressure. Combined with Rashaan Evans to stuff Lamar Jackson for no gain on a rush early in the fourth quarter. Dropped Jackson for a nine-yard sack on the second play from scrimmage in overtime to help force a three-and-out, which preceded the Titans' game-winning drive.

• At Indianapolis (11/29), started at outside linebacker and recorded a sack and two quarterback pressures. Dropped Jacoby Brissett for a nine-yard sack late in the fourth quarter.

• Against Cleveland (12/6), started at outside linebacker and tallied three tackles and a quarterback pressure.

• At Jacksonville (12/13), started at outside linebacker and notched two tackles and a team-best three quarterback pressures.

• Against Detroit (12/20), started at outside linebacker and produced four tackles and a team-best three quarterback pressures.

• At Green Bay (12/27), started at outside linebacker and tied a career-high with eight tackles, including a stop for loss. Stuffed Aaron Jones for a oneyard loss on a rush off right end in the third quarter.

• At Houston (1/3), started at outside linebacker and notched four tackles, including a sack and two quarterback pressures in the Titans' divisionclinching victory. Forced the Texans to settle for a field goal by dropping Deshaun Watson for a seven-yard sack on third-and-10 in the second quarter.

2019 (16/16, 3/3): Started all 16 games at outside linebacker and led the team with a career-high nine sacks. Ranked second on the squad with a career-best 28 guarterback pressures. Also notched a career-high 81 tackles, four stops for loss, an interception, a forced fumble and two fumble recoveries. Started all three postseason contests and recorded eight tackles, a sack, a team-best eight quarterback pressures, a stop for loss and a pass defensed. Led or tied for the team lead in sacks eight times in 2019 (vs. IND, at ATL, vs. BUF, vs. TB, at CAR, vs. KC, vs. JAX, at IND). Led or tied for the team lead in guarterback pressures nine times in 2019 (vs. LAC, at CAR, vs. KC, vs. JAX, at IND, vs. HOU, at NE, at BAL, at KC). • Against Indianapolis (9/15), started at outside linebacker and tallied six tackles, including a sack, a tackle for loss and a fumble recovery. Recovered a Jacoby Brissett fumble midway through the third quarter. Dropped Marlon Mack for no gain on a rush off left end in the final quarter. Ended a Colts' drive by sacking Brissett on third-and-five in the fourth quarter. Stonewalled Mack for a three-yard loss on a rush off left guard in the fourth stanza.

• At Atlanta (9/29), started at outside linebacker and registered five tackles, including a team-best and career-high two sacks. Sacked Matt Ryan for a six-yard loss in the third quarter. Ended a Falcons' drive by dropping Ryan for a nine-yard sack on fourth-and-one in the third stanza.

 Against Buffalo (10/6), started at outside linebacker and notched seven tackles, including a sack, a stop for loss and a quarterback pressure. Ended a Bills' drive by coming off the edge and sacking Josh Allen for a sixyard loss on third-and-four early in the third quarter. Teamed with Reggie Gilbert to stuff Frank Gore for a one-yard loss on a rush off left end late in the fourth quarter.

• Against L.A. Chargers (10/20), started at outside linebacker and posted three tackles, while tying for the team lead with four quarterback pressures. Teamed with Jeffery Simmons to stonewall Melvin Gordon for a one-yard loss on a rush off right tackle in the opening quarter.

• Against Tampa Bay (10/27), started at outside linebacker and tallied five tackles, including a sack, a forced fumble and a fumble recovery. Combined with Kevin Byard to stuff Ronald Jones for a two-yard loss on a rush up the middle in the first quarter. Came off the edge and sacked Jameis Winston while forcing a fumble that he recovered at the Buccaneers' 36-yard line in the final stanza.

• At Carolina (11/3), started at outside linebacker and produced seven tackles, a sack, an interception, two quarterback pressures and a stop for loss. Collected his first career interception by picking off a Kyle Allen pass that was initially tipped by Kenny Vaccaro on third-and-nine in the opening stanza. Dropped Kyle Allen for an eight-yard sack early in the second quarter. Stonewalled Kyle Allen for a two-yard loss on a bootleg run late in the game.

• Against Kansas City (11/10), started at outside linebacker and registered three tackles, including a sack and a team-high three quarterback pressures. Registered a sack in his third consecutive game. Came off the edge and sacked Patrick Mahomes for an eight-yard loss late in the second quarter.

• Against Jacksonville (11/24), started at outside linebacker and notched eight tackles, including a sack and a team-high three quarterback pressures. Knocked the Jaguars out of field goal range by dropping Nick Foles for an eight-yard sack on third-and-15 in the opening stanza. Recorded his fourth consecutive game with at least one sack.

• At Indianapolis (12/1), started at outside linebacker and posted seven tackles, a sack and a team-best four quarterback pressures. Combined with Austin Johnson to stuff Jonathan Williams for a two-yard loss on a rush off right end late in the first quarter. Dropped Jacoby Brissett for a two-yard sack early in the third quarter. Extended his streak of consecutive games with a sack to five. Stonewalled Jordan Wilkins for no gain on a rush off left end late in the third quarter.

 At Oakland (12/8), started at outside linebacker and amassed five tackles and two quarterback pressures. Dropped Jalen Richard for no gain on a rush off left tackle in the second stanza.

• At Houston (12/29), started at outside linebacker and recorded three tackles and two quarterback pressures. Teamed with Kenny Vaccaro to stuff Taiwan Jones for no gain on a rush off right end in the third quarter.

• At New England (1/4), started at outside linebacker in his postseason debut and posted a tackle, a pass defensed and a team-high three quarterback pressures. Halted a Patriots' drive by stuffing Elandon Roberts for no gain on a third-and-one rush in the second stanza. Broke up a pass intended for Mohamed Sanu Jr. late in the third quarter.

• At Baltimore (1/11), started at outside linebacker and recorded five tackles, including a sack, a stop for loss and three quarterback pressures. Ended a Ravens' drive by stuffing Lamar Jackson for no gain on a fourthand-one quarterback sneak in the third quarter. Sacked Lamar Jackson for a one-yard loss on a scramble play late in the fourth quarter.

**2018** (15/3): Played in 15 games (inactive at Miami 9/9) with three starts at outside linebacker as a rookie. Tied for third on the team with 4.5 sacks and tied for second on the squad with 18 quarterback pressures. Collected 46 tackles, two stops for loss, two passes defensed and a forced fumble. Notched four special teams tackles on coverage units. Was inactive for the regular season opener. Led or tied for the team lead in sacks four times in 2018 (vs. PHI, at DAL, vs. WAS, vs. IND). Led or tied for the team lead in quarterback pressures three times in 2018 (at IND, at NYG, vs. IND). Tied for the team lead in special teams tackles once in 2018 (at BUF). Saw action in his first career NFL game against Houston (9/16/18). Registered his first career sack against Philadelphia (9/30/18). Made his first career start at N.Y. Giants (12/16/18).

• Against Houston (9/16), made his NFL debut as a reserve at outside linebacker and tallied a tackle and two quarterback pressures.

• At Jacksonville (9/23), played as a reserve at outside linebacker and posted three tackles and a quarterback pressure. Halted a Jaguars' drive by stonewalling T.J. Yeldon for no gain on a short pass on third-and-10 late in the second quarter.

• Against Philadelphia (9/30), played as a reserve at outside linebacker and notched four tackles, including a sack, a stop for loss, a forced fumble and a quarterback pressure. Dropped Jay Ajayi for a two-yard loss on a short pass in the first quarter. Came off the edge and strip-sacked Carson Wentz and the fumble was recovered by Derrick Morgan at the Eagles' 35-yard line early in the fourth quarter.

• At Dallas (11/5), played as a reserve at outside linebacker and posted four tackles, including a sack, a stop for loss and a quarterback pressure. Stuffed Ezekiel Elliott for a two-yard loss on a rush off left tackle in the first stanza. Halted a Cowboys' drive by dropping Dak Prescott for an eight-yard sack in the fourth quarter.

• At Houston (11/26), saw action as a reserve at outside linebacker and recorded a career-best six tackles, including a half sack. Teamed with Bennie Logan to drop Alfred Blue for a two-yard loss on a rush off right tackle late in the third quarter. Ended a Texans' drive by combining with Brian Orakpo to sack Deshaun Watson for an eight-yard loss on third-and-three late in the third quarter.

• Against N.Y. Jets (12/2), played as a reserve at outside linebacker and tied a career-high with six tackles.

• At N.Y. Giants (12/16), made his first career NFL start at outside linebacker and posted two tackles and a team-best nine quarterback pressures in the Titans' first shutout win since 2000. Stuffed Saquon Barkley for no gain on a rush up the middle in the second quarter.

• Against Washington (12/22), started at outside linebacker and totaled five tackles, including a sack. Came off the edge and dropped Josh Johnson for a 10-yard sack on third-and-nine in the fourth quarter.

• Against Indianapolis (12/30), started at outside linebacker and registered four tackles, including a sack and a quarterback pressure. Halted a Colts' drive by coming off the edge and dropping Andrew Luck for a seven-yard sack on third-and-three early in the fourth quarter.

### **COLLEGE:**

• In 46 career games playing defensive end for Boston College, he totaled 160 tackles, 26 sacks, 47.5 tackles for loss, seven passes defensed, 10 forced fumbles, one fumble recovery and one interception. His sack total and tackles for loss total ranked second in Eagles history.

As a senior (2017), played and started eight games before a seasonending ankle injury ended his year. Finished second on the team with five sacks and totaled 38 tackles, 8.5 tackles for loss and two passes defensed. Named third-team All-ACC and SBNation honorable mention All-American.
As a junior (2016), played in all 13 games and recorded 12 starts. Set the school's single-season record with 16.5 sacks, which led the nation. Recorded seven forced fumbles, which also led the country, while his 22 tackles for loss ranked fifth nationally and ranked second all-time for the Eagles. His numerous honors included Walter Camp second-team All-America, AP second-team All-America, Phil Steele fourth-team All-America, second-team All-ACC (Atlantic Coast Sports Media Association and head coaches), AP and Phil Steele first-team All-ACC, the Division I Gold Helmet of the Year and the George "Bulger" Lowe awards.

• As a sophomore (2015), appeared in all 12 games with 11 starts, including the final nine games of the season. Recorded 60 tackles, 15.5 tackles for a loss, 4.5 sacks, three forced fumbles and one fumble recovery. Earned honorable mention All-ACC honors from the league's coaches. He was a member of a defense that was ranked first nationally in total defense (254.3 yards per game). In the ACC, tied for fourth in forced fumbles and tied for eighth in tackles for loss.

• As a freshman (2014), appeared in all 13 games and recorded 11 tackles and 1.5 tackles for a loss.

• Graduated from Boston College with a degree in communications in December 2017.

### **PERSONAL:**

• He and his wife, Danielle, have two sons, Greyson and Ollie.

• At Pine Forest (Fayetteville, N.C.) High School, earned Semper Fi All-America honors as a senior in 2013. Also garnered Associated Press All-State and first-team All-Conference honors in 2013. Ranked seventh among all high school players in North Carolina by Rivals.com. Named the 2013 Mid-South Defensive Player of the Year. Finished the 2013 campaign with 96 tackles (78 solo), 15 tackles for a loss and 17 sacks.

• Tallied second-team All-Conference honors in 2012.

• List of favorites: (TV show) "Suits"; (movie) "Transformers"; (musicians) 21 Savage and Drake; (song on his pregame playlist) "Dreams and Nightmares" by Meek Mill; (meal) Honeycomb cereal; (dessert) vanilla ice cream; and (throwback jersey) Dwyane Wade's Marquette jersey.

- He is the son of Doreen and Harold Landry.
- Follow Landry on Twitter and Instagram at @haroldlandry.
- Born Harold Antonio Landry III on June 5, 1996 in Spring Lake, N.C.

						ŀ	A	RC		) L	A	NE	)F	RY		ľ	'S	DE	FEN	SIV	/E	G/	٩M	E	-B	<b>Y-</b>	GA	ME									
2018 Ter	nessee	Titans	s																Dec 1	@ Ind	W	S	7	3	4	1.0	2.0	4	٥	٥	٥	٥	٥	٥	٥	٥	0
Date	Opp		P/S	Tot S	olo A	Asst	Sk	- Yds	QBP	TFL	Int - '	Yds -	TD I	D F	FF	R - ۱	Yds S	рТ	Dec 8	@ Oak	Ŵ	S	5	4	1	0.0	0.0	2	0	0	0	0	0	0	0	0	0
Sept 9	@ Mia	L	IA																Dec 15	Hou	ï	S	4	3	1	0.0	0.0	3	Ő	0	Ő	Õ	0	0	0	0	0
Sept 16	Hou	W	p	1	0	1	0.0	0.0	2	0	0	0	0	0	0	0	0	0	Dec 22	NO	ī	S	2	1	1	0.0	0.0	1	Ő	0	Ő	0	0	0	0	0	0
Sept 23	@ Jax	W	p	3	2	1	0.0	0.0	1	0	0	0	0	0	0	0	0	0	Dec 29	@ Hou	Ŵ	S	3	1	2	0.0	0.0	2	Ő	0	Õ	Õ	Õ	0	Õ	0	0
Sept 30	Phi	W	p	4	3	1	1.0	5.0	1	1	0	0	0	0	1	0	0	0	Totals	6	9-7	16/16	81	56	25	9.0	53.0	28	4	1	0	0	1	1	2	0	0
Oct 7	@ Buf	L	p	2	1	1	0.0	0.0	1	0	0	0	0	0	0	0	0	1	Playoffs																		
Oct 14	Bal	L	p	2	1	1	0.0	0.0	0	0	0	0	0	1	0	0	0	0	Jan 4	@ NE	W	S	1	1	0	0.0	0.0	3	0	0	0	0	1	0	0	0	0
Oct 21	@ LAC	L	р	2	0	2	0.0	0.0	0	0	0	0	0	0	0	0	0	1	Jan 11	@ Bal	W	S	5	4	1	1.0	1.0	3	1	0	0	0	0	0	0	0	0
Nov 5	@ Dal	W	р	4	2	2	1.0	8.0	1	1	0	0	0	0	0	0	0	0	Jan 19	@ KC	L	S	2	1	1	0.0	0.0	2	0	0	0	0	0	0	0	0	0
Nov 11	NE	W	р	2	1	1	0.0	0.0	1	0	0	0	0	0	0	0	0	0	Totals		2-1	3/3	8	6	2	1.0	1.0	8	1	0	0	0	1	0	0	0	0
Nov 18	@ Ind	L	р	3	2	1	0.0	0.0	1	0	0	0	0	0	0	0	0	1																			
Nov 26	@ Hou	L	р	6	4	2	0.5	4.0	0	0	0	0	0	0	0	0	0	0	2020 Ter	inessee 1	Titans	5															
Dec 2	NYJ	W	р	6	3	3	0.0	0.0	0	0	0	0	0	0	0	0	0	0	Date	Орр	W/L	P/S	Tot S	Solo A	lsst	Sk	- Yds	QBP	TFL	Int - \	íds -1	rd P	PD F	FF	R - Yo	ls Sp	Т
Dec 6	Jax	W	р	0	0	0	0.0	0.0	0	0	0	0	0	1	0	0	0	1	Sept 14	@ Den	W	S	4	4	0	0.0	0.0	3	1	0	0	0	0	0	0	0	0
Dec 16	@ NYG		S	2	1	1	0.0	0.0	9	0	0	0	0	0	0	0	0	0	Sept 20	Jax	W	S	5	2	3	0.0	0.0	3	0	1	0	0	2	0	0	0	0
Dec 22	Was	W	S	5	3	2	1.0	10.0	0	0	0	0	0	0	0	0	0	0	Sept 27	@ Min	W	S	5	3	2	0.0	0.0	3	0	0	0	0	1	0	0	0	0
Dec 30	Ind	L	S	4	3	1	1.0	7.0	1	0	0	0	0	0	0	0	0	0	Oct 13	Buf	W	S	3	3	0	1.0	10.0	1	1	0	0	0	0	0	0	0	0
Totals		9-7	15/3	46	26	20	4.5	34.0	18	2	0	0	0	2	1	0	0	4	Oct 18	Hou	W	S	6	5	1	0.5	1.5	2	1	0	0	0	0	0	0	0	0
	_																		Oct 25	Pit	L	S	3	3	0	0.0	0.0	1	1	0	0	0	0	0	0	0	0
2019 Ter																		_	Nov 1	@ Cin	L	S	5	3	2	0.0	0.0	0	0	0	0	0	1	0	0	0	0
Date	Орр		P/S	Tot S	olo A	Asst		- Yds	QBP	TFL	Int -	Yds -	TD I	PDF	FF	R - `	Yds S	-	Nov 8	Chi	W	S	4	3	1	1.0	9.0	4	1	0	0	0	1	0	0	0	0
Sept 8	@ Cle	W	S	5	3	2	0.0	0.0	1	0	0	0	0	0	0	0	0	0	Nov 12	Ind	L	S	5	4	1	0.0	0.0	0	1	0	0	0	0	0	0	0	0
Sept 15	Ind	L	S	6	4	2	1.0	0.0	1	1	0	0	0	0	0	1	0	0	Nov 22	@ Bal	W	S	7	4	3	1.0	9.0	1	1	0	0	0	0	0	0	0	0
Sept 19	@ Jax	L	S	4	2	2	0.0	0.0	0	1	0	0	0	0	0	0	0	0	Nov 29	@ Ind	W	S	1	1	0	1.0	9.0	2	1	0	0	0	0	0	0	0	0
Sept 29	@ Atl	W	S	5	3	2	2.0	15.0	0	0	0	0	0	0	0	0	0	0	Dec 6	Cle	L	S	3	2	1	0.0	0.0	1	0	0	0	0	0	0	0	0	0
Oct 6	Buf	L	S	1	6	1	1.0	6.0	1	1	0	0	0	0	0	0	0	0	Dec 13	@ Jax	W	S	2	2	0	0.0	0.0	3	0	0	0	0	0	0	0	0	0
Oct 13	@ Den	L	S	1	6	1	0.0	0.0	1	0	0	0	0	0	0	0	0	0	Dec 20	Det	W	S	4	1	3	0.0	0.0	3	0	0	0	0	0	0	0	0	0
Oct 20	LAC TB	W	S	3	2	1	0.0	0.0	4	0	0	0	0	0	0	0	0	0	Dec 27	@ GB	L	S	8	3	5	0.0	0.0	0	1	0	0	0	0	0	0	0	0
Oct 27	. –	W	S	5	4	1	1.0	6.0	0	0	0	0	0	0	1	1	0	0	Jan 3	@ Hou	W	S	4	3	1	1.0	7.0	2	1	0	0	0	0	0	0	0	0
Nov 3	@ Car	L	S	1	0	1	1.0	8.0	2	1	1	0	0	1	0	0	0	0	Totals		11-5	16/16	69	46	23	5.5	45.5	29	10	1	0	0	5	0	0	0	0
Nov 10	KC Jax	W	S	ა ი	2	1	1.0	8.0	3	0	0	0	0	0	0	0	0	0																			
Nov 24	Jax	VV	S	ŏ	6	2	1.0	8.0	3	U	U	U	U	U	U	U	U	0																			

# HAROLD LANDRY III'S NFL STATISTICS

REGU	LAR SEASON	I		TAC	KLES						INT	ERCE	ΡΤΙΟΙ	NS		FUN	BLE	S	
Year	Team	GP	GS	Tot	Solo	Asst	Sk	Yds	QBP	TFL	No	Yds	Lg	TD	PD	FF	FR	Yds	SpT
2018	Tennessee	15	3	46	26	20	4.5	34.0	18	2	0	0	Õ	0	2	1	0	0	4
2019	Tennessee	16	16	81	56	25	9.0	53.0	28	4	1	0	0	0	1	1	2	0	0
2020	Tennessee	16	16	69	46	23	5.5	45.5	29	10	1	0	0	0	5	0	0	0	0
NFL T	otals	47	35	196	128	68	19.0	132.5	75	16	2	0	0	0	8	2	2	0	4

PLAY	OFFS			TAC	KLES						INT	ERCE	ΡΤΙΟ	NS		FUN	/BLE	S	
Year	Team	GP	GS	Tot	Solo	Asst	Sk	Yds	QBP	TFL	No	Yds	Lg	TD	PD	FF	FR	Yds	SpT
2019	Tennessee	3	3	8	6	2	1.0	1.0	8	1	0	0	Ō	0	1	0	0	0	0
NFL T	otals	3	3	8	6	2	1.0	1.0	8	1	0	0	0	0	1	0	0	0	0

### Single-Game Highs

Tackles - 8 (Twice, last at Green Bay 12/27/20) Sacks - 2 at Atlanta (9/29/19) Quarterback Pressures - 9 at N.Y. Giants (12/16/18) Interceptions - 1 (Twice, last vs. Jacksonville 9/20/20) Forced Fumbles - 1 (Twice, last vs. Tampa Bay 10/27/19) Fumble Recovery - 1 (Twice, last vs. Tampa Bay 10/27/19) Passes Defensed - 2 vs. Jacksonville (9/20/20)

### Playoff Single-Game Highs

Tackles - 5 at Baltimore (1/11/20) Sacks - 1 at Baltimore (1/11/20) Quarterback Pressures - 3 (Twice, last at Baltimore (1/11/20) Passes Defensed - 1 at New England (1/4/20)



LINEBACKER • 5'11" • 227 LBS • COLLEGE: WEST VIRGINIA ACQUIRED: 6TH ROUND - 2019 • NFL EXPERIENCE (NFL/TITANS): 2/2 HOMETOWN: CINCINNATI, OHIO GAMES PLAYED/GAMES STARTED: 28/5 (PLAYOFFS: 3/1)

DAVID

**PRO:** The Titans selected David Long Jr. in the sixth round of the 2019 NFL Draft. As a rookie, he contributed on special teams and as a reserve at inside linebacker, recording his first career start during the playoffs. The 5-foot-11-inch, 227-pound defender possesses tremendous speed for the position, displays grit and toughness, and has a knack for finding the ball carrier. At West Virginia, he was a three-year starter and amassed 252 career tackles, 14 sacks and 40 tackles for loss. The 2018 Big 12 Defensive Player of the Year led the Mountaineers in tackles during his final collegiate campaign.

### **CAREER HIGHLIGHTS:**

• As a rookie in 2019, Long appeared in 14 games during the regular season. He also played in all three playoff contests with one start.

• As a junior at West Virginia in 2018, he was selected Big 12 Defensive Player of the Year by the coaches and the Associated Press. He also received second-team All-America honors by the Associated Press and first-team All-Big 12 accolades by the Associated Press.

### **TITANS TIDBITS:**

• David's father, David Sr., is a former professional boxer who went 12-5-2 as a heavyweight. He once fought future world champ Deontay Wilder.

• During the offseason, Long still uses on-the-bell, three-minute-round boxing training to focus on his mental awareness. In 2018, Long Jr. went into the ring with headgear against his old man for the first time. They went for three 90-second rounds. "He busted up my lip, but it was fun," Long Jr. says. "He was really iffy that I knew how to throw my hands for real. It was just jabs, but it's grown-man strength."

• Long was a high school teammate of safety Mike Edwards, who was drafted by the Tampa Bay Buccaneers in the third round of the 2019 NFL Draft.

• When Long was seven years old, he was on the back of a bike being pedaled by his older brother when he was hit by a car driven by someone who was not paying attention. He was treated at the hospital with head and arm injuries.

### CAREER TRANSACTIONS:

• The Cincinnati, Ohio, native was selected by the Titans in the sixth round (188th overall) of the 2019 NFL Draft.

### **SEASON RECAPS:**

**2020** (14/5): Has led or tied for the team lead in tackles three times in 2020 (vs. DET, at GB, at HOU). Has tied for the team lead in special teams tackles once in 2020 (vs. IND). Made his first career NFL start against Cleveland (12/6/20).

• At Denver (9/14), played as a reserve at linebacker and collected three tackles, including a stop for loss. Stopped Melvin Gordon III for a two-yard loss on a rush off left end in the third quarter.

• Against Jacksonville (9/20), saw action as a reserve on special teams.

• At Minnesota (9/27), played as a reserve on special teams.

• Against Buffalo (10/13), saw action as a reserve at linebacker and tallied two tackles. Posted two special teams stops and a forced fumble on coverage units. Forced an Andre Roberts fumble on a kickoff return that was recovered by Kareem Orr late in the fourth quarter.

• Against Houston (10/18), played as a reserve on special teams and saw limited snaps as a reserve linebacker.

Against Pittsburgh (10/25), was inactive.

• At Cincinnati (11/1), saw action as a reserve on special teams.

• Against Chicago (11/8), played as a reserve on special teams.

Against Indianapolis (11/12), saw action as a reserve at linebacker and collected two tackles. Registered a special teams stop on coverage units.
At Baltimore (11/22), missed the game while on reserve/COVID-19.

• At Indianapolis (11/29), returned to the lineup as a reserve at linebacker and recorded three tackles, a quarterback pressure and a pass defensed. Broke up a pass intended for Trey Burton in the fourth quarter.

• Against Cleveland (12/6), made his first career regular season start at linebacker and tallied six tackles. Combined with Jeffery Simmons to stuff Nick Chubb for no gain on a rush off left guard in the first quarter. Teamed with Tuzar Skipper to stop Kareem Hunt for no gain on a rush off right tackle in the final stanza.

• At Jacksonville (12/13), started at linebacker and notched five tackles. Teamed with Larrell Murchison to stuff Devine Ozigbo for a two-yard loss on a short pass late in the fourth quarter.

• Against Detroit (12/20), started at linebacker and led the team with a career-high 12 tackles and a pass defensed. Teamed with Kevin Byard to stuff Adrian Peterson for a one-yard loss on a rush off left guard in the first quarter. Broke up a deep pass intended for Hunter Bryant in the third quarter.

• At Green Bay (12/27), started at linebacker and tied for the team lead with nine tackles, including a stop for loss. Set the edge and stuffed AJ Dillon for a three-yard loss on a rush off right end in the third quarter.

• At Houston (1/3), started at linebacker and led the team with eight tackles in the Titans' division-clinching victory. Combined with DaQuan Jones to stuff David Johnson for no gain on a short pass in the third stanza.

**2019** (14/0, 3/1): Played in 14 games as a reserve during his rookie campaign and notched 15 tackles, two stops for loss, a pass defensed, a forced fumble and two special teams tackles. Was inactive for two games. Saw action in all three postseason contests with a start at linebacker and collected 16 tackles, two stops for loss and a special teams tackle. Tied for the team lead in passes defensed once (at HOU). Tied for the team lead in special teams tackles twice (vs. TB, at OAK). Appeared in his first career NFL contest against Indianapolis (9/15/19).

Against Indianapolis (9/15), made his NFL debut as a reserve on special teams.

• Against L.A. Chargers (10/20), saw action as a reserve at linebacker and posted a tackle for loss. Shot through the line and stonewalled Melvin Gordon for a four-yard loss on a screen pass late in the first quarter.

• Against Kansas City (11/10), played as a reserve at linebacker and registered 11 tackles and a forced fumble. Forced a Damien Williams' fumble that was scooped up by Rashaan Evans and returned 53 yards for a touchdown in the second stanza.

• At Oakland (12/8), saw action as a reserve at linebacker and amassed two tackles, including a stop for loss. Tied for the team lead with a special teams tackle on coverage units. Stonewalled DeAndré Washington for a six-yard loss on a short pass in the fourth quarter.

• At Houston (12/29), played as a reserve on special teams and at linebacker late in the game. Recorded a tackle and a pass defensed on defense. Broke up a pass intended for Jordan Akins late in the fourth quarter.

• At New England (1/4), made his postseason debut as a reserve at linebacker and posted five tackles.

• At Baltimore (1/11), made his first career start at linebacker and recorded eight tackles. Stuffed Gus Edwards for no gain on a rush off right guard in the first quarter. Halted a Ravens' drive by stonewalling Lamar Jackson for no gain on a fourth-and-one rush off right guard on the first play of the second quarter.

• At Kansas City (1/19), played as a reserve at linebacker and registered

three tackles, including two stops for loss. Notched a special teams tackle on coverage units. Stuffed Damien Williams for two-yard losses on backto-back rushing plays in the fourth quarter.

#### COLLEGE:

• During a three-year career at West Virginia, played in 34 games with 31 starts and totaled 252 tackles, 14 sacks and 40 career tackles for loss which tied for third place on West Virginia's all-time list. In his final campaign in 2018, tied for the single-season program record with 19 tackles for loss.

· As a junior (2018), started all 12 games at Will linebacker and named Big 12 Defensive Player of the Year by the coaches and the Associated Press. Garnered second-team All-America honors by the Associated Press and first-team All-Big 12 first-team accolades by the Associated Press. Led the team with 111 tackles, eight sacks and 19 tackles for loss. Finished with 10 or more tackles in six games.

· As a sophomore (2017), started nine games at Will linebacker after missing the first four games after sustaining preseason knee injury. Was the team's third-leading tackler with 76 stops, including four sacks, a teambest 16.5 tackles for loss, four passes defensed and a fumble recovery. Selected All-Big 12 Conference first team by ESPN, All-Big 12 Conference second team by Athlon Sports and All-Big 12 Conference honorable mention by the Coaches. Also named WVU Defensive Player of the Year. · As a redshirt freshman (2016), played in 13 games with 10 starts and

notched 65 tackles, two sacks, 4.5 tackles for loss and a forced fumble. · As a freshman (2015), redshirted.

· Graduated in December 2018 with a multidisciplinary studies degree from West Virginia.

### **PERSONAL:**

· Attended Winton Woods (Cincinnati, Ohio) High School and finished his career with 283 career tackles, six sacks and six interceptions.

· Selected Associated Press All-Ohio Division II honorable mention and

Associated Press Southwest All-District First Team Division II linebacker.

· As a senior, tallied 110 tackles, 16 tackles for loss and three sacks.

· As a junior, totaled 88 tackles, one interception and one fumble recovery · As a sophomore, registered 81 tackles, a sack, two fumble recoveries and an interception.

· List of favorites: (TV show) "All American"; (movies) "Remember the Titans"; (musician) Lil Wayne; (meal) pasta; (dessert) lemon cake; (childhood sports team) LeBron James' teams - Cavaliers and Heat; and (hidden talent) Beatboxing.

W/L P/S Tot Solo Asst Sk - Yds QBP TFL Int - Yds -TD PD FF FR - Yds SpT

0 0 0 0 1 0

0

1

0 0 0 0 0

0

0.0 ٥ ٥ 0 0 0 0 0 0 0 0

0.0 0 0 0

0.0 ٥ 0 0 0 0 0 0 0 0 0

0.0 0 0 0 0 0 0 0 0 0 1

0.0 1

0.0 0 0 0 0 0 0 0 0 0 0

0.0 0 0 0 0 0 1 0 0 0 0

0.0 1 2 0 0

0 0 0 0

0 0 0 0 0

0 0 0 0 0

0 0 2 0

0 0 2

0 0 0

0

0 0

0 0

0

0

0

0

- Follow Long on Twitter at @David Long.
- Follow Long on Instagram at @davidlongjr
- Born David Lamont Long Jr. on Oct. 12, 1996 in Cincinnati, Ohio.

# DAVID LONG JR.'S DEFENSIVE GAME-BY-GAME

L p W R/C

W р 3

S 6 3 3 0.0

W S

W S 12 6 6 0.0

1 S 9

W S 8 3 5 0.0 0.0 0 0 0 0 0 0 0 0 0 0

р

р W

р W

р W

n IA L

р W р 0 0 0 0.0 0.0 0 0 0 0 0 0 0 0 0 1

3 2 1 0.0 0.0 0 1 0 0 0 0 0 0 0

0 0 0 0.0

0 0 0 0.0 0.0 0 0 0 0 0 0 0 0 0 0

2 1

Λ 0 0 00

2

5

11-5 14/5 50 28 22 0.0

1 0.0 0.0 0 0 0

1 00 2

> 0.0 0.0 0

1

0 0 0 00

1 1 0.0

2 3 0.0 0.0 0

8

2019 Ter	inessee	Titans	;																2020 Ter	nessee .	Titans
Date	Орр	W/L	P/S	Tot S	Solo A	sst	Sk	- Yds	QBP	TFL	Int -	Yds	-TD	PD	FF	FR-	Yds	SpT	Date	Орр	W/L
Sept 8	@ Cle	W	IA																Sept 14	@ Den	W
Sept 15	Ind	L	р	0	0	0	0.0	0.0	0	0	0	0	0	0	0	0	0	0	Sept 20	Jax	W
Sept 19	@ Jax	L	р	0	0	0	0.0	0.0	0	0	0	0	0	0	0	0	0	0	Sept 27	@ Min	W
Sept 29	@ Atl	W	IA																Oct 13	Buf	W
Oct 6	Buf	L	р	0	0	0	0.0	0.0	0	0	0	0	0	0	0	0	0	0	Oct 18	Hou	W
Oct 13	@ Den	L	р	0	0	0	0.0	0.0	0	0	0	0	0	0	0	0	0	0	Oct 25	Pit	L
Oct 20	LAC	W	р	1	1	0	0.0	0.0	0	1	0	0	0	0	0	0	0	0	Nov 1	@ Cin	L
Oct 27	TB	W	р	0	0	0	0.0	0.0	0	0	0	0	0	0	0	0	0	1	Nov 8	Chi	W
Nov 3	@ Car	L	p	0	0	0	0.0	0.0	0	0	0	0	0	0	0	0	0	0	Nov 12	Ind	L
Nov 10	KC	W	р	11	5	6	0.0	0.0	0	0	0	0	0	0	1	0	0	0	Nov 22	@ Bal	W
Nov 24	Jax	W	р	0	0	0	0.0	0.0	0	0	0	0	0	0	0	0	0	0	Nov 29	@ Ind	W
Dec 1	@ Ind	W	р	0	0	0	0.0	0.0	0	0	0	0	0	0	0	0	0	0	Dec 6	Cle	L
Dec 8	@ Oak	W	р	2	1	1	0.0	0.0	0	1	0	0	0	0	0	0	0	1	Dec 13	@ Jax	W
Dec 15	Hou	L	p	0	0	0	0.0	0.0	0	0	0	0	0	0	0	0	0	0	Dec 20	Det	W
Dec 22	NO	L	р	0	0	0	0.0	0.0	0	0	0	0	0	0	0	0	0	0	Dec 27	@ GB	L
Dec 29	@ Hou	W	р	1	1	0	0.0	0.0	0	0	0	0	0	1	0	0	0	0	Jan 3	@ Hou	W
Totals		9-7	14/0	15	8	7	0.0	0.0	0	2	0	0	0	1	1	0	0	2	Totals	Ŭ	11-5
Playoffs																					
Jan 4	@ NE	W	р	5	4	1	0.0	0.0	0	0	0	0	0	0	0	0	0	0			
Jan 11	@ Bal	W	Ś	8	5	3	0.0	0.0	0	0	0	0	0	0	0	0	0	0			
Jan 19	@ KC	L	р	3	2	1	0.0	0.0	0	2	0	0	0	0	0	0	0	1			
Totals		2-1	3/1	16	11	5	0.0	0.0	0	2	0	0	0	0	0	0	0	1			

# **DAVID LONG JR.'S NFL STATISTICS**

REGU	LAR SEASON	I		ТАС	KLES						INT	ERCE	ΡΤΙΟΙ	NS		FUN	/IBLE	S	
Year	Team	GP	GS	Tot	Solo	Asst	Sk	Yds	QBP	TFL	No	Yds	Lg	TD	PD	FF	FR	Yds	SpT
2019	Tennessee	14	0	15	8	7	0.0	0.0	0	2	0	0	Ō	0	1	1	0	0	2
2020	Tennessee	14	5	50	28	22	0.0	0.0	1	2	0	0	0	0	2	0	0	0	4
NFL To	otals	28	5	65	36	29	0.0	0.0	1	4	0	0	0	0	3	1	0	0	6
PLAYO	OFFS			ТАС	KLES						INT	ERCE	ρτιοι	NS		FUN	/BLE	S	
Year	Team	GP	GS	Tot	Solo	Asst	Sk	Yds	QBP	TFL	No	Yds	Lg	TD	PD	FF	FR	Yds	SpT
2019	Tennessee	3	1	16	11	5	0.0	0.0	0	2	0	0	Ō	0	0	0	0	0	1
NFL To	2019 Tennessee NFL Totals		1	16	11	5	0.0	0.0	0	2	0	0	0	0	0	0	0	0	1

### Single-Game Highs

Tackles - 12 vs. Detroit (12/20/20) Tackle For Loss - 1 (Four times, last at Green Bay 12/27/20) Passes Defensed - 1 (Three times, last vs. Detroit 12/20/20) Forced Fumbles - 1 vs. Kansas City (11/10/19) Special Teams Tackles - 2 vs. Buffalo (10/13/20)

# Playoff Single-Game Highs

Tackles - 8 at Baltimore (1/11/20) Tackle For Loss - 2 at Kansas City (1/19/20) Special Teams Tackles - 1 at Kansas City (1/19/20)

### **Additional Statistics**

Special Teams Forced Fumble - 1 (2020)



**PRO:** The Titans brought back Jeremy McNichols during 2020 training camp to add depth and competition to the running back corps. The Titans originally signed McNichols from the Denver Broncos' practice squad in the beginning of December 2018. The 5-foot-9-inch, 205-pounder is a versatile back that also contributes on special teams units. The Boise State product was originally a 2017 fifth-round selection of the Tampa Bay Buccaneers. He has also spent time with the San Francisco 49ers, Indianapolis Colts, Chicago Bears and Jacksonville Jaguars in his NFL career.

### TITANS TIDBITS:

 McNichols was coached by hip-hop artist Snoop Dogg while playing youth football in the Snoop Youth Football League in Los Angeles, Calif.
 McNichols played both alongside and against numerous NFL players. The SYFL serves children between the ages of five and 13 years old, teaching them the values of teamwork, good sportsmanship, discipline, and selfrespect, while also stressing the importance of academics.

### CAREER TRANSACTIONS:

 The Santa Margarita, Calif., native was originally selected by the Tampa Bay Buccaneers in the fifth round (162nd overall) of the 2017 NFL Draft.

- Waived by the Buccaneers on Sept. 2, 2017.
- Signed by the San Francisco 49ers to the team's practice squad on Sept. 4, 2017.

• Signed by the 49ers to their active roster from the practice squad on Nov. 29, 2017.

• Waived by the 49ers on Sept. 1, 2018.

• Signed by the Indianapolis Colts to the team's practice squad on Sept. 4, 2018.

• Released by the Colts from their practice squad Sept. 13, 2018 and signed back to the Colts' practice squad on Sept. 19, 2018.

• Signed by the Colts to their active roster from the practice squad on Sept. 28, 2018.

• Waived by the Colts on Oct. 2, 2018.

Signed by the Denver Broncos to the team's practice squad on Oct. 10, 2018.
Signed by the Titans to their active roster from the Denver Broncos' practice squad on Dec. 3, 2018.

Waived by the Titans on Aug. 31, 2019.

- Signed by the Chicago Bears to the team's practice squad on Nov. 20, 2019.
- Released by the Bears from their practice squad Dec. 11, 2019.

• Signed by the Jacksonville Jaguars to the team's practice squad on Dec. 18, 2019.

• Signed by the Jaguars to their active roster from the practice squad on Dec. 28, 2019.

- Waived by the Jaguars on May 4, 2020.
- · Signed by the Titans as a free agent on Aug. 26, 2020.

• Waived by the Titans on Sept. 5, 2020 and signed to the team's practice squad a day later.

• Activated from the practice squad to the active roster standard elevation on Sept. 14, 2020.

• Activated from the practice squad to the active roster standard elevation on Sept. 19, 2020.

• Signed by the Titans to their active roster from the practice squad on Sept. 23, 2020.

### SEASON RECAPS:

**2020 (16/0 - Tennessee):** Scored his first career touchdown against Cleveland (12/6/20).

• At Denver (9/14), saw action as a reserve at running back in his first game

with the Titans. • Against Jacksonville (9/20), played as a reserve at running back and rushed twice for seven yards.

• At Minnesota (9/27), saw action as a reserve at running back and caught one pass for five yards.

• Against Buffalo (10/13), saw significant action as a reserve at running back and carried the ball a career-high nine times for a career-best 28 yards. Caught one pass for three yards out of the backfield. Kept the Titans' initial fourth quarter touchdown drive alive with a seven-yard run on third-and-two.

• Against Houston (10/18), saw significant action as a reserve at running back and set a career-high with 51 rushing yards on five carries. Caught two passes for 11 yards out of the backfield. Recorded a career-long 20-yard rushing attempt in the third quarter. Posted a 17-yard run up the middle during the Titans' game-winning touchdown drive in overtime.

• Against Pittsburgh (10/25), played as a reserve at running back and carried the ball once for two yards.

• At Cincinnati (11/1), saw action as a reserve at running back and carried the ball four times for 49 yards. Helped set up the Titans' second touchdown with a 17-yard run to the Bengals' nine-yard line in the fourth quarter.

• Against Chicago (11/8), played as a reserve at running back and rushed twice for 10 yards. Kept the Titans' opening scoring drive alive with a five-yard run on third-and-three in the first quarter.

• Against Indianapolis (11/12), saw action as a reserve at running back and rushed three times for 26 yards. Caught one pass for eight yards out of the backfield.

• At Baltimore (11/22), played as a reserve at running back and caught one pass for two yards.

• At Indianapolis (11/29), saw action as a reserve at running back and rushed eight times for 20 yards.

• Against Cleveland (12/6), played as a reserve at running back and rushed twice for two yards with his first career touchdown. Made it a two-possession game with his first career touchdown on a one-yard rushing plunge late in the fourth quarter.

• At Jacksonville (12/13), saw action as a reserve at running back and rushed 11 times for nine yards. Caught one pass out of the backfield.

• Against Detroit (12/20), played as a reserve at running back and snared one pass for five yards out of the backfield.

• At Green Bay (12/27), saw action as a reserve at running back and caught one pass for six yards.

• At Houston (1/3), played as a reserve as the third-down running back and on special teams in the Titans' division-clinching victory.

**2019 (0/0 - Chicago; 1/0 - Jacksonville):** Spent three weeks on the Bears' practice squad before being released. Spent one week on the Jaguars' practice squad before being signed to the team's active roster. Played as a reserve in one contest for the Jaguars.

**2018** (1/0 - Indianapolis; 0/0 - Tennessee): Was inactive for three games and did not play in another contest for the Titans after being signed off the Broncos' practice squad on Dec. 3. Appeared in one contest with the Colts and carried the ball twice for four yards.

**2017 (2/0 - San Francisco):** Spent the first 11 weeks on the practice squad. Activated from the 49ers' practice squad on Nov. 29. Appeared in two games and registered a special teams tackle. Was inactive for three games.

#### COLLEGE:

• Played in 34 games, while starting the final 25 contests at Boise State (2014-16) and rushed 571 times for 3,205 yards (5.6 avg.) and 44 touchdowns. Caught 103 passes for 1,089 yards and 11 touchdowns. Also returned 28 kickoffs for 554 yards (19.8 avg.).

• Earned second-team All-Mountain West honors in both 2016 and 2015. Declared for the draft following his junior season (2016).

• As a junior (2016), started all 13 games and rushed 314 times for 1,709 yards (5.4 avg.) and 23 touchdowns. Posted 37 receptions for 474 yards (12.8 avg.) and four touchdowns.

• His 1,709 rushing yards and 27 total touchdowns were the third-most in a single season in Boise State history, while his 23 rushing touchdowns were the fourth-most in school history. He ranked second in the NCAA in total touchdowns, while standing third in rushing touchdowns.

• As a sophomore (2015), started 12 games and rushed 240 times for 1,337 yards (5.6 avg.) for 20 touchdowns, while catching 52 passes for 460 yards and six touchdowns.

• His 26 total touchdowns ranked second in the country and he set a Mountain West record for consecutive games with a rushing touchdown (12).

• As a true freshman (2014), played in nine games and rushed 17 times for 159 yards (9.4 avg.) and one touchdown. Snared 15 catches for 155 yards

and one touchdown. Returned 19 kickoffs for 393 yards.

#### **PERSONAL:**

• Attended Santa Margarita (Calif.) High School where he registered 173 carries for 877 yards and nine touchdowns. Also hauled in 72 receptions for 934 yards and 10 touchdowns.

• As a senior (2013), had 163 carries for 798 yards and eight touchdowns and 17 receptions for 191 yards and two touchdowns, earning first-team all-league, all-region and all-state honors.

• As a junior (2012), rushed for 37 yards and a touchdown on three carries and caught 25 passes for 329 yards and three touchdowns.

• As a sophomore (2011), caught 30 passes for 414 yards and five touchdowns and rushed three times for 42 yards.

· Follow McNichols on Twitter and Instagram at @JeremyMcNichols.

· Born Jeremy Theron McNichols on Dec. 26, 1995 in Long Beach, Calif.

# JEREMY MCNICHOLS' GAME-BY-GAME

2017 San	n Fra	ancisco	49ers			RU	SHING				R	ECEIVI	NG	
Date		Орр	W/L	P/S	Att	Yds	Avg	Lg	TD	No	Yds	Avg	Lg	TD
Dec 3	@	Chi	W	IA										
Dec 10	@	Hou	W	IA										
Dec 17		Ten	W	р	0	0	-	0	0	0	0	-	0	0
Dec 24		Jax	W	р	0	0	-	0	0	0	0	-	0	0
Dec 31	@	LAR	W	IA										
Totals			5-0	2/0	0	0	-	0	0	0	0	-	0	0
2018 Indi	iana	polis C	olts			RU	SHING				R	ECEIVI	NG	
Date		Орр	W/L	P/S	Att	Yds	Avg	Lg	TD	No	Yds	Avg	Lg	TD
Sept 30		Hou	L	р	2	4	2.0	7	0	0	0	-	0	0
Totals			0-1	1/0	2	4	2.0	7	0	0	0	-	0	0
0040 Tem						DU								
2018 Ten	ines			<b>D</b> /0			SHING					ECEIVI		-
Date		Орр	W/L	P/S	Att	Yds	Avg	Lg	TD	No	Yds	Avg	Lg	TD
Dec 6	_	Jax	W	IA										
Dec 16	@	NYG	W	IA										
Dec 22		Was	WΕ	NP										
Dec 30		Ind	L	IA										
Totals			3-1	0/0	0	0	-	0	0	0	0	-	0	0

2019 Jac	:kso	nville .	laguars	5		RU	SHING				R	ECEIVII	NG	
Date		Орр	Ŵ/L	P/S	Att	Yds	Avg	Lg	TD	No	Yds	Avg	Lg	TD
Dec 29		Ind	W	р	0	0	-	Ō	0	0	0	-	Ō	0
Totals			1-0	1/0	0	0	-	0	0	0	0	-	0	0
2020 Ter	nnes						SHING					ECEIVII		
Date		Орр	W/L	P/S	Att	Yds	Avg	Lg	TD	No	Yds	Avg	Lg	TD
Sept 14	0	Den	W	р	0	0	-	0	0	0	0	-	0	0
Sept 20		Jax	W	р	2	7	3.5	4	0	0	0	-	0	0
Sept 27	@	Min	W	р	0	0	-	0	0	1	5	5.0	5	0
Oct 13		Buf	W	р	9	28	3.1	7	0	1	3	3.0	3	0
Oct 18		Hou	W	р	5	51	10.2	20	0	2	11	5.5	9	0
Oct 25		Pit	L	р	1	2	2.0	2	0	0	0	-	0	0
Nov 1	@	Cin	L	р	4	49	12.3	17	0	0	0	-	0	0
Nov 8		Chi	W	р	2	10	5.0	5	0	0	0	-	0	0
Nov 12		Ind	L	p	3	26	8.7	16	0	1	8	8.0	8	0
Nov 22	@	Bal	W	p	0	0	-	0	0	1	2	2.0	2	0
Nov 29	@	Ind	W	p	8	20	2.5	6	0	0	0	-	0	0
Dec 6	-	Cle	L	p	2	2	1.0	1t	1	3	15	5.0	8	0
Dec 13	@	Jax	W	p	11	9	0.8	6	0	1	0	0.0	0	0
Dec 20	-	Det	W	p.	0	0	-	0	0	1	5	5.0	5	0
Dec 27	@	GB	L	p	0	0	-	0	0	1	6	6.0	6	0
Jan 3	@	Hou	W	p	0	0		0	0	0	0	-	0	0
Totals	Ŭ		11-5	16/0	47	204	4.3	20	1	12	55	4.6	9	0

# JEREMY MCNICHOLS' NFL STATISTICS

REGU	LAR SEASON				RUSI	HING				RECE	IVING			
Year	Team	GP	GS	No	Yds	Avg	Lg	TD	Att	Yds	Avg	Lg	TD	
2017	San Francisco	2	0	0	0	-	Õ	0	0	0	-	õ	0	
2018	IND/TEN	1	0	2	4	2.0	7	0	0	0	-	0	0	
2019	Jacksonville	1	0	0	0	-	0	0	0	0	-	0	0	
2020	Tennessee	16	0	47	204	4.3	20	1	12	55	4.6	9	0	
NFL T	otals	20	0	49	208	4.2	20	1	12	55	4.6	9	0	

### Single-Game Highs

Rushes - 11 at Jacksonville (12/13/20) Rushing Yards - 51 vs. Houston (10/18/20) Long Rush - 20 vs. Houston (10/18/20) Rushing Touchdowns - 1 vs. Cleveland (12/6/20) Receptions - 3 vs. Cleveland (12/6/20) Receiving Yards - 15 vs. Cleveland (12/6/20) Long Reception - 9 vs. Houston (10/18/20)

### Additional Statistics

Special Teams Tackles - 1 (2017)



# MURCHISON

DEFENSIVE LINEMAN = 6'2" = 297 LBS = COLLEGE: NORTH CAROLINA STATE ACQUIRED: STH ROUND - 2019 = NFL EXPERIENCE: ROOKIE HOMETOWN: ELIZABETHTOWN, N.C. GAMES PLAYED/GAMES STARTED: 10/0 (PLAYOFFS: 0/0)

**PRO:** The Titans selected Larrell Murchison in the fifth round of the 2020 NFL Draft. The 6-foot-2, 297-pound defensive lineman displays great power and quickness and has the ability to play multiple positions along the defensive front. He was an All-ACC performer as a senior at N.C. State and amassed 11 sacks and 20 tackles for loss in his two seasons with the Wolfpack.

### CAREER HIGHLIGHTS:

• Murchison was named second-team All-ACC after leading the Wolfpack with a 12 tackles for loss and seven sacks as a senior in 2019.

• After his debut season on the field in 2018, Murchison received N.C. State's Cary Brewbaker Award for Defensive Lineman of the Year, as well as the Alpha Wolf Rising Award, which is given to the Most Improved Player.

### TITANS TIDBITS:

• Larrell's fraternal brother, Farrell, who played running back at Winston Salem State, was diagnosed with testicular cancer in 2018. Larrell supported him through the treatment and recovery. "My role was to stay strong for him. We're extremely close, and it was hard. But we got through it, and he's now cancer free and about to graduate."

• Murchison grew up working with his mother at her restaurant in Elizabethtown called Glenda's Just Desserts and Lunch Counter, which she has owned for 10 years. He would work doing whatever needed to be done – mopping floors, sweeping, waiting tables and taking orders. "Everything is good, but if you go I'd say start with the fried pork chops, mac and cheese and cabbage."

• Murchison loves everything music and enjoys playing the drums. His dad played drums in the church when he was younger, and he just followed in his footsteps.

### CAREER TRANSACTIONS:

• The Elizabethtown, N.C., native was selected by the Titans in the fifth round (174th overall) of the 2020 NFL Draft.

### **SEASON RECAPS:**

**2020 (10/0):** Made his NFL debut against Jacksonville (9/20/20). • At Denver (9/14), was inactive.

• Against Jacksonville (9/20), played as a reserve on the defensive front in his first NFL contest and posted a tackle.

• At Minnesota (9/27), saw action as a reserve at defensive end.

• Against Buffalo (10/13), played as a reserve on the defensive front and tallied two tackles, including a stop for loss. Combined with Chris Jackson to stuff Devin Singletary for a three-yard loss on a rush up the middle in the first quarter.

- Against Houston (10/18), saw action as a reserve at defensive end.
- Against Pittsburgh (10/25), played as a reserve on the defensive line.
- $\bullet$  At Cincinnati (11/1), saw action as a reserve at defensive end.
- Against Chicago (11/8), played as a reserve on the defensive front.

• Against Indianapolis (11/12), saw limited action as a reserve on the defensive front before leaving the game late in the first quarter with an injury.

- At Baltimore (11/22), was inactive.
- At Indianapolis (11/29), was inactive.
- Against Cleveland (12/6), was inactive.

• At Jacksonville (12/13), returned to the lineup as a reserve on the defensive front and notched a tackle. Teamed with David Long Jr. to stuff Devine Ozigbo for a two-yard loss on a short pass late in the fourth quarter.

• Against Detroit (12/20), was inactive.

• At Green Bay (12/27), was inactive.

• At Houston (1/3), played as a reserve at defensive end and notched a tackle in the Titans' division-clinching victory.

### COLLEGE:

• During a two-year stint as a defensive tackle at North Carolina State, Murchison started in all 25 contests. He finished his Wolfpack career with 85 tackles, 11 sacks, 20 tackles for loss, five quarterback hits, an interception, three passes defensed and three fumble recoveries. He started his collegiate career at Louisburg College and was named a NJCAA junior-college honorable mention All-American.

**AS A SENIOR (2019),** started all 12 games at defensive tackle and registered 51 tackles. Led the Wolfpack with 12 tackles for loss and seven sacks.

• Named second-team All-ACC choice by the league and honorable mention All-ACC by Pro Football Focus.

• Ranked sixth in the ACC in sacks with 0.58 per game - the No. 52 mark in the FBS.

At Florida State (9/28), named the ACC defensive lineman of the week for the second time in his career after posting 3.5 sacks against the Seminoles.
Invited to play at the Reese's Senior Bowl and recorded a tackle and a pass breakup in the game, but was a head-turner during bowl-week practices.

**AS A REDSHIRT JUNIOR (2018),** started all 13 games at defensive tackle and posted 34 tackles, four sacks, eight tackles for loss, an interception, two passes defensed and a fumble recovery. Ranked second on the team with four sacks.

• Earned the team's Cary Brewbaker Award for Defensive Lineman of the Year, as well as the Alpha Wolf Rising Award, which is given to the Most Improved Player.

• Against Virginia (9/29), tallied four tackles for loss and three sacks in the victory.

• Against Florida State (11/3), posted his first career interception in the win over the Seminoles.

**AS A JUNIOR (2017),** redshirted the season after transferring from Louisburg College.

**AS A SOPHOMORE (2016)**, posted 41 tackles, 17.5 tackles for loss and 5.5 sacks for a Louisburg team that finished with 9-0 record.

• Named a NJCAA junior-college honorable mention All-American and was ranked the No. 42 JUCO nationally according to Scout.com.

**AS A FRESHMAN (2015),** attended Louisburg College in North Carolina and tallied 18 tackles, 1.5 sacks and six tackles for loss.

• Graduated in the summer of 2019 with a degree in sport management from North Carolina State.

### PERSONAL:

• Attended East Bladen (Elizabethtown, N.C.) High School and was a three-year starter at fullback and defensive end.

• As a senior, rushed for 545 yards with five touchdowns while averaging 7.7 yards per carry. Recorded 83 total tackles, including 31 solo stops on defense.

• Was named first-team all-area at defensive line and second-team all-area at fullback.

• Also played basketball and baseball where he was an outfielder and catcher.

- Son of Glenda and Milton Murchison and has two brothers and two sisters.
- Follow Murchison on Twitter at @Murchboy92.
- Follow Murchison on Instagram at @thraxrell1.
- Born Larrell Montale Murchison on April 24, 1997, in Elizabethtown, N.C.

# LARRELL MURCHISON'S COLLEGE STATISTICS

REGUI	LAR SEASON			ТАС	KLES						INT	ERCE	ΡΤΙΟΙ	NS		FUN	BLE	s	
Year	Team	GP	GS	Tot	Solo	Asst	Sk	Yds	TFL	Yds	No	Yds	Lg	TD	PD	FF	FR	Yds	
2015	Louisburg CO	C 8	8	18	13	5	1.5	6.0	6.0	21.0	0	0	-	0	0	0	1	0	
2016	Louisburg CO	C 9	9	41	29	12	5.5	40.0	17.5	69.0	0	0	-	0	0	1	0	0	
2017	N.C. State						F	Redshir	ted										
2018	N.C. State	13	13	34	16	18	4.0	21.0	8.0	28.0	1	0	0	0	2	0	1	0	
2019	N.C. State	12	12	51	24	27	7.0	40.0	12.0	58.0	0	0	-	0	1	0	2	0	
Colleg	e Totals	42	42	144	82	62	16.5	107.0	43.51	176.0	1	0	0	0	3	1	4	0	

### N.C. State Single-Game Highs

Tackles - 6 (Five ties, last vs. Syracuse 10/10/19) Sacks - 3.5 at Florida State (9/28/19) Tackles for Loss - 4 vs. Virginia (9/29/18) Fumble Recoveries - 2 at Georgia Tech (11/21/19) Interception - 1 vs. Florida State (11/3/18) Passes Defensed - 1 (Three times, last vs. Clemson 11/9/19)

# LARRELL MURCHISON'S DEFENSIVE GAME-BY-GAME

2020 Ter	nessee .	Titans	;																Dec 6	Cle	L	IA															
Date	Орр	W/L	P/S	Tot S	olo A	sst	Sk	- Yds	QBP	TFL	Int - \	íds -	TD I	PD I	FF F	FR - ۱	Yds S	SpT	Dec 13	@ Jax	W	р	1	0	1	0.0	0.0	0	0	0	0	0	0	0	0	0	0
Sept 14	@ Den	W	IA																Dec 20	Det		ΙÂ															
Sept 20	Jax	W	р	1	0	1	0.0	0.0	0	0	0	0	0	0	0	0	0	0	Dec 27	@ GB	L	IA															
Sept 27	@ Min	W	р	0	0	0	0.0	0.0	0	0	0	0	0	0	0	0	0	0	Jan 3	@ Hou	W	р	1	0	1	0.0	0.0	0	0	0	0	0	0	0	0	0	0
Oct 13	Buf	W	р	2	1	1	0.0	0.0	0	1	0	0	0	0	0	0	0	0	Totals	-		10/0	5	1	4	0.0	0.0	0	1	0	0	0	0	0	0	0	0
Oct 18	Hou	W	р	0	0	0	0.0	0.0	0	0	0	0	0	0	0	0	0	0	0																		
Oct 25	Pit	L	р	0	0	0	0.0	0.0	0	0	0	0	0	0	0	0	0	0																			
Nov 1	@ Cin	L	р	0	0	0	0.0	0.0	0	0	0	0	0	0	0	0	0	0																			
Nov 8	Chi	W	р	0	0	0	0.0	0.0	0	0	0	0	0	0	0	0	0	0																			
Nov 12	Ind	L	р	0	0	0	0.0	0.0	0	0	0	0	0	0	0	0	0	0																			
Nov 22	@ Bal	W	IÀ																																		
Nov 29	@ Ind	W	IA																																		
	0																		1																		

# LARRELL MURCHISON'S NFL STATISTICS

REGU	ILAR SEASON	I		ТАС	KLES						INT	ERCE	ΡΤΙΟ	NS		FUN	<b>IBLE</b>	S	
Year	Team	GP	GS	Tot	Solo	Asst	Sk	Yds	QBP	TFL	No	Yds	Lg	TD	PD	FF	FR	Yds	SpT
2020	Tennessee	10	0	5	1	4	0.0	0.0	0	1	0	0	Ō	0	0	0	0	0	0
NFL T	otals	10	0	5	1	4	0.0	0.0	0	1	0	0	0	0	0	0	0	0	0

### Single-Game Highs

Tackles - 2 vs. Buffalo (10/13/20) Tackles For Loss - 1 vs. Buffalo (10/13/20)



# **NEWHOUSE**

TACKLE = 6'4" = 330 LBS = COLLEGE: TEXAS CHRISTIAN ACQUIRED: FREE AGENT - 2020 NFL EXPERIENCE (NFL/TITANS): 11/1 = HOMETOWN: DALLAS, TEXAS GAMES PLAYED/GAMES STARTED: 133/81 (PLAYOFFS: 7/3)

### Super Bowl: 2010

**PRO:** The Titans signed veteran tackle Marshall Newhouse to the practice squad during Week 12 of the 2020 NFL season to bring experience and depth to the tackle position. The 6-foot-4-inch, 330-pounder was originally drafted by the Green Bay Packers in the fifth round (169th overall) of the 2010 NFL Draft and has appeared in 129 career games with 81 starts for the Green Bay Packers (2010-13), Cincinnati Bengals (2014), New York Giants (2015-16), Oakland Raiders (2017), Buffalo Bills (2018), Carolina Panthers (2018) and New England Patriots (2019). Newhouse has made starts at right tackle (56), left tackle (20), left guard (3), and as an extra offensive lineman (2). The Dallas, Texas native has appeared in seven postseason contests with three starts at right tackle.

### **CAREER HIGHLIGHTS:**

• Newhouse has started games at right tackle, left tackle, left guard, and as an extra offensive lineman during his NFL career and has helped his team reach the postseason in six different seasons.

• In 2011, he appeared in 16 games with 13 starts (10 at left tackle, three at right tackle) and helped the Packers offense set franchise records for points (560), total net yards (6,482), net passing yards (4,924) and fewest giveaways (14). Helped block for QB Aaron Rodgers to set a NFL single-season record for passer rating (122.5).

• In 2012, Newhouse started all 16 games and both playoff contests at right tackle, and was one of only two Packers to play every offensive snap as the team finished fifth in the NFL in scoring (27.1 points per game).

• In 2015, started all 14 games in which he played at right tackle in his first season with the Giants. Helped the team finish sixth in the NFL in scoring (26.3 points per game) and eighth in total offense (372.3 yards per game). Helped block for QB Eli Manning to throw 35 touchdown passes and set a franchise record with 387 completions.

• In 2017, started all 14 games in which he played at right tackle for the Oakland Raiders and was part of a line that surrendered just 24 sacks on the year, tied for third-fewest in the NFL.

### **TITANS TIDBITS:**

Newhouse was a member of the Packers Super Bowl XLV team in 2010.
Newhouse has a large interest in the tech community. "My dad is a computer programmer, so that's how I got started. When I was a kid, I

started building PCs and I was into computer PC gaming."
He attended SXSW in 2017 and spoke on a panel about wearable

• He attended SXSW in 2017 and spoke on a panel about wearable technology.

• Father, John, played running back at the University of Houston and was a part of three Cotton Bowl teams (1977, 1979-80).

• Cousin, the late Robert Newhouse, played fullback for 12 seasons with the Dallas Cowboys (1972-83).

### CAREER TRANSACTIONS:

• The Dallas, Texas native was selected by the Green Bay Packers in the fifth round (169th overall) of the 2010 NFL Draft.

- Signed by the Cincinnati Bengals on March 21, 2014.
- Signed by the New York Giants on March 11, 2015.
- Signed by the Oakland Raiders on March 13, 2017.
- Signed by the Buffalo Bills on March 19, 2018.

• Traded from the Bills to the Carolina Panthers for a 2021 conditional pick on Sept. 25, 2018.

- Signed by the New Orleans Saints on May 22, 2019.
- Waived-injured by the Saints on Sept. 1, 2019.
- Signed by the New England Patriots on Sept. 11, 2019.

• Signed by the Titans to the team's practice squad on Nov. 27, 2020.

• Activated from the practice squad to the active roster standard elevation on Dec. 5, 2020.

• Signed by the Titans to their active roster from the practice squadon Dec. 11, 2020.

### SEASON RECAPS:

2020 (4/0 - Tennessee):

• Against Cleveland (12/6), dressed but did not play.

• At Jacksonville (12/13), made his Titans' debut as a reserve at right tackle late in the game.

• Against Detroit (12/20), saw action as a reserve on special teams.

• At Green Bay (12/27), saw limited action as a reserve at right tackle late in the fourth quarter.

• At Houston (1/3), played as a reserve on special teams and as an extra lineman on goalline packages in the Titans' division-clinching victory.

**2019** (15/9, 1/0 - New England): Signed by the Patriots during Week 2 and appeared in 15 games with nine starts on the season (eight at left tackle, one at right tackle). Started his first contest as a Patriot at right tackle in Week 2, but switched to left tackle mid-game. Started the following eight games at left tackle. Saw action in New England's one postseason game. Spent the offseason with the New Orleans Saints but was waived-injured during roster cuts.

• At Miami (9/15), started at right tackle four days after being signed. Switched mid-game to left tackle due to injuries suffered on the offensive line.

**2018** (3/0 - **Buffalo**; **11/2** - **Carolina**): Played in three games for the Bills before being traded to the Carolina Panthers on Sept. 25 in exchange for a 2021 conditional draft pick. Appeared in 11 games with two starts at left tackle for the Panthers.

 $\bullet$  Against New Orleans (12/17), made his first start of the season at left tackle.

**2017 (14/14 - Oakland):** Started 14 games at right tackle and was part of a line that surrendered just 24 sacks on the year, tied for third-fewest in the NFL. Helped pave the way for 1,554 rushing yards and an average of 4.4 yards per carry.

• Against N.Y. Jets (9/17), started at right tackle and opened holes for rushers to gain 180 yards and the team to amass 410 total yards of offense.

**2016 (10/6; 1/1 - New York Giants):** Saw action in 10 games with six starts, starting three contests at left guard and three at right tackle. Missed five games due to injury. Started the team's lone postseason contest.

• Against Chicago (11/20), started at left guard and was part of a line that opened lanes for rushers to gain 102 yards and did not allow a sack.

• At Washington (1/1/17), started at right tackle and helped the offense rush for a season-high 161 yards.

• At Green Bay on Wild Card Weekend (1/8/17), started at right tackle.

**2015** (14/14 - New York Giants): Started 14 games at right tackle in his first season with the Giants. Part of an offensive line that helped the team finish sixth in the NFL in scoring (26.3 points per game) and eighth in total offense (372.3 yards per game). Helped QB Eli Manning throw 35 touchdown passes and set a franchise record with 387 completions.

2014 (15/5; 1/0 - Cincinnati): Played in 15 games and made five starts, three at right tackle and two as an extra offensive lineman. Appeared in

one postseason contest.

• At New Orleans (11/16), started at right tackle and was part of a line that helped the team rush for 186 yards and allowed only one sack.

• At Cleveland (12/4), started as an extra offensive lineman and helped the offense amass 244 rushing yards, the highest franchise total since 2004.

**2013 (15/2; 1/0 - Green Bay):** Saw action in 15 games with two starts at right tackle. Appeared in the team's playoff game.

• At N.Y Giants (11/17), started at right tackle.

Against Minnesota (11/24), started at right tackle.

 Against San Francisco on Wild Card Weekend (1/5/14), entered the game in the fourth quarter at left tackle.

**2012** (16/16; 2/2 - Green Bay): Started all 16 games and both playoff contests at right tackle and was one of only two Packers to play every offensive snap as the team finished fifth in the NFL in scoring (27.1 points per game).

**2011 (16/13; 1/0 - Green Bay):** Saw action in 16 games with 13 starts. Made 10 starts at left tackle and three at right tackle. Helped the Packers offense set franchise records for points (560), total net yards (6,482), net passing yards (4,924) and fewest giveaways (14). Helped block for QB Aaron Rodgers to set a NFL single-season record for passer rating (122.5). Appeared in the club's postseason game.

• Against New Orleans (9/8), made his NFL debut on special teams.

• At Chicago (9/25), saw action as a reserve at right tackle and helped the team post 392 yards of offense.

Against Denver (10/2), made his first career start at right tackle. Blocked for an offense that amassed 507 total yards including 408 passing yards.
Against St. Louis (10/16), started his first career game at left tackle.

Against St. Louis (10/10), stated his first career game at left tackle.
 Blocked for an offense that produced 316 passing yards.
 Against N.Y. Giants in the Divisional Round (1/15/12), made his

• Against N.Y. Giants in the Divisional Round (1/15/12), made his postseason debut.

**2010 (0/0; 0/0 - Green Bay):** Inactive in 14 games. Placed on injured reserve on December 31.

### COLLEGE:

• Played in all 52 games over four seasons at TCU (2006-09) and made 38 starts at left tackle. Started every game except one in his final three seasons.

• As a senior (2009), appeared in all 13 games and made 12 starts. Was a member of a TCU team that posted the school's first undefeated regular season in 71 years, as well as its first-ever BCS bowl bid with an appearance in the Fiesta Bowl. Helped the Horned Frogs ranked in the top-10 nationally in scoring offense (38.3 points per game), total offense (456.7 yards per game) and rushing offense (239.5 yards per game). Was part of an offensive line that allowed just 12 sacks, which ranked sixth nationally. Set single-season school records for points scored (498) and total offense (5,937 yards). Earned third team All-American honors by Rivals.com and was an honorable mention All-America selection by SI.com. Earned first team All-Mountain West Conference recognition. Appeared on the Rotary Lombardi Award Watch List.

• As a junior (2008), started all 13 games at left tackle for the second consecutive season. Earned second team All-Mountain West Conference honors. Helped the Horned Frogs average 220.2 yards per game rushing which ranked 11th in the nation, and score 39 rushing touchdowns, tied for fifth in the country.

• As a sophomore (2007), started all 13 games at left tackle and earned honorable mention All-Mountain West Conference recognition.

• As a freshman (2006), appeared in all 13 games as a true freshman.

· Majored in advertising and public relations with a minor in art.

### **PERSONAL:**

• Attended Lakeland Highlands (Texas) High School where he earned first team All-District 10-5A and offensive line MVP honors as a senior.

Two-year letterman in football. Also lettered in track and field, weightlifting and wrestling.

• Was the 2006 UIL Texas state shot put champion.

• Competed in powerlifting and earned third place in the 2005 state championship.

• Participated in numerous clubs in high school including horticulture and Japanese clubs.

• Son of Sharon and John Newhouse.

- Father, John, played running back at the University of Houston and was a part of three Cotton Bowl teams (1977, 1979-80).
- Cousin, the late Robert Newhouse, played fullback for 12 seasons with the Dallas Cowboys (1972-83).
- Follow Newhouse on Twitter and on Instagram @MNewhouse73 .
- Born Marshall Edward Newhouse on Sept. 29, 1988 in Dallas, Texas.

## **MARSHALL NEWHOUSE'S NFL STATISTICS**

REGUL	AR SEASON			
Year	Team	GP	GS	
2010	Green Bay	0	0	
2011	Green Bay	16	13	
2012	Green Bay	16	16	
2013	Green Bay	15	2	
2014	Cincinnati	15	5	
2015	N.Y. Giants	14	14	
2016	N.Y. Giants	10	6	
2017	Oakland	14	14	
2018	Buffalo	3	0	
	Carolina	11	2	
2019	New England	15	9	
2020	Tennessee	3	0	
NFL To	tals	132	81	

### **PLAYOFFS**

Year	Team	GP	GS	
2011	Green Bay	1	0	
2012	Green Bay	2	2	
2013	Green Bay	1	0	
2014	Cincinnati	1	0	
2016	N.Y. Giants	1	1	
2019	New England	1	0	
NFL T	otals	7	3	

### Starts Breakdown:

2011 - LT 10, RT 3; 2012 - RT 16 (Playoffs - RT 2); 2013 - RT 2; 2014 - RT 3, extra OL 2; 2015 - RT 14; 2016 - LG 3, RT 3 (Playoffs - RT 1); 2017 - 14 RT; 2018 - LT 2; 2019 - LT 8, RT 1

### **Additional Career Statistics**

Tackles - 3 (2012), 1 (2014)



PRO: The Titans originally signed Kareem Orr as a free agent on May 13, 2019 following a tryout at rookie minicamp. The 5-foot-11-inch, 195-pound cornerback spent the majority of his rookie campaign on the Titans' practice squad but did appear in two games and made nine tackles and a special teams stop. He appeared in 20 games with 18 starts over two seasons at Chattanooga and totaled 81 tackles, six tackles for loss, five interceptions, 13 passes defensed, one forced fumble and three fumble recoveries. Orr played his first two seasons at Arizona State prior to transferring to Chattanooga, and was a consensus Freshman All-American after collecting six interceptions in 2015.

### TITANS TIDBITS:

· Orr transferred to Chattanooga from Arizona State after his sophomore season because of the birth of his daughter. Scottie Jade.

• Orr is a big Liverpool fan and loves playing FIFA.

### **CAREER TRANSACTIONS:**

· The Chattanooga, Tenn., native was signed by the Titans as a rookie free agent on May 13, 2019.

· Waived by the Titans on Aug. 31, 2019 and signed to the team's practice squad a day later.

• Signed by the Titans to their active roster from the practice squad on Oct. 26, 2019.

· Waived by the Titans on Oct. 28, 2019 and signed to the team's practice squad two days later.

· Signed by the Titans to their active roster from the practice squad on Nov. 26. 2019.

· Waived by the Titans on Dec. 14, 2019 and signed to the team's practice squad two days later.

• Signed by the Titans to a future's contract on Jan. 20, 2020.

· Waived by the Titans on Sept. 5, 2020 and signed to the team's practice squad a day later.

· Activated from the practice squad to the active roster COVID-19 replacement on Oct. 13, 2020.

· Activated from the practice squad to the active roster standard elevation on Oct. 17, 2020.

· Signed by the Titans to their active roster from the practice squad on Oct. 31, 2020.

### **SEASON RECAPS:**

2020 (5/0): Placed on injured reserve on Nov. 21, 2020. Activated from injured reserve designated for return on Dec. 12, 2020.

· Against Buffalo (10/13), made his season debut as a reserve at cornerback and tallied four tackles. Collected a fumble recovery on special teams coverage units. Recovered an Andre Roberts fumble on a kickoff return that was forced by David Long Jr. late in the fourth quarter.

• Against Houston (10/18), played as a reserve on special teams.

• At Cincinnati (11/1), saw action as a reserve at cornerback and posted a tackle. Notched a special teams tackle on coverage units.

- · Against Chicago (11/8), was inactive.
- Against Indianapolis (11/12), dressed but did not see action.

• At Jacksonville (12/13), returned to the lineup and played as a reserve on special teams.

• Against Detroit (12/20), notched a special teams tackle on coverage units.

• At Green Bay (12/27), was inactive.

• At Houston (1/3), was inactive.

2019 (2/0): Saw action as a reserve in two games during his rookie campaign and collected nine tackles and a special teams stop. Did not play

in one contest. Spent the first seven weeks on the Titans' practice squad before being elevated to the active roster in Week 8. Spent Weeks 9-12 on the practice squad before being signed to the active roster prior to Week 13. Spent the final five weeks, including all three postseason contests, on the Titans' practice squad. Tied for the team lead in special teams tackles once in 2019 (at OAK). Appeared in his first career NFL contest at Indianapolis (12/1/19).

· Against Tampa Bay (10/27), dressed but did not play.

• At Indianapolis (12/1), made his NFL debut as a reserve at cornerback and posted nine tackles.

• At Oakland (12/8), played as a reserve on special teams and tied for the team lead with a special teams tackle on coverage units.

### COLLEGE:

• As a senior (2018), started all 11 games and tallied a career-high 45 tackles. Posted 1.5 tackles for loss, four interceptions, a team-leading 10 passes defensed and one fumble recovery. Earned First Team All-Southern Conference recognition by the league's coaches and media.

• As a junior (2017), transferred to Chattanooga from Arizona State after the 2016 season. Saw action in nine games with seven starts and tallied 36 tackles, 4.5 tackles for loss, one interception, three passes defensed, one forced fumble and two fumble recoveries.

• As a sophomore (2016), played in 11 games at Arizona State and recorded 53 tackles, one tackle for loss, one interception and five passes defensed

• As a freshman (2015), appeared in 12 games and posted 38 tackles, 1.5 tackles for loss, six interceptions, two passes defensed and one forced fumble. Was a consensus Freshman All-American after setting the program's freshman record and finished seventh nationally in interceptions. · Majored in communications at Chattanooga.

### PERSONAL ·

• Attended Notre Dame (Chattanooga, Tenn.) High School where he was rated the No. 49 corner in the nation by 24/7 Sports, the No. 56 corner by Scout, the No. 57 corner by Rivals, and the No. 68 corner by ESPN. · Also played soccer in high school.

- Son of Marion Orr.
- Follow Orr on Twitter @reemknows1. · Follow Orr on Instagram @kareemorr1.
- Born Kareem Rasheed Orr on Jan. 2, 1997 in Chattanooga, Tenn.

# KAREEM ORR'S DEFENSIVE GAME-BY-GAME

2019 Tennessee Titans	2020 Tennessee Titans
Date Opp W/L P/S Tot Solo Asst Sk - Yds QBP TFL Int - Yds -TD PD FF FR - Yds SpT	Date Opp W/L P/S Tot Solo Asst Sk - Yds QBP TFL Int - Yds -TD PD FF FR - Yds SpT
Sept 8 @ Cle W PS	Sept 14 @ Den W PS
Sept 15 Ind L PS	Sept 20 Jax W PS
Sept 19 @ Jax L PS	Sept 27 @ Min W PS
Sept 29 @ Atl W PS	Oct 13 Buf W p 4 4 0 0.0 0.0 0 0 0 0 0 0 0 0 0
Oct 6 Buf L PS	Oct 18 Hou W p 0 0 0.0 0.0 0 0 0 0 0 0 0 0 0 0
Oct 13 @ Den L PS	Oct 25 Pit L PS
Oct 20 LAC W PS	Nov1 @Cin L p 1 1 0 0.0 0.0 0 0 0 0 0 0 0 0 1
Oct 27 TB W DNP	Nov 8 Čhi W lÁ
Nov 3 @ Car L PS	Nov 12 Ind L DNP
Nov 10 KC W PS	Nov 22 @ Bal W IR
Nov 24 Jax W PS	Nov 29 @ Ind W IR
Dec1 @ Ind W p 9 7 2 0.0 0.0 0 0 0 0 0 0 0 0 0	Dec 6 Cle L IR
Dec8 @ Oak W p 0 0 0 0.0 0.0 0 0 0 0 0 0 0 0 1	Dec13 @ Jax W p 0 0 0.0 0.0 0 0 0 0 0 0 0 0 0 0
Dec 15 Hou L PS	Dec 20 Det W p 0 0 0 0.0 0.0 0 0 0 0 0 0 0 0 1
Dec 22 NO L PS	Dec 27 @ GB L IA
Dec 29 @ Hou W PS	Jan 3 @ Hou W IA
Totals 9-7 2/0 9 7 2 0.0 0.0 0 0 0 0 0 0 0 0 1	Totals 11-5 5/0 5 5 0 0.0 0.0 0 0 0 0 0 0 0 0 2
Playoffs	
Jan 4 @ NE W PS	
Jan 11 @ Bal W PS	
Jan 19 @ KC L PS	
Totals 2-1 0/0 0 0 0.0 0.0 0 0 0 0 0 0 0 0 0 0 0	

# **KAREEM ORR'S NFL STATISTICS**

REGU	LAR SEASON	I		ТАС	KLES						INT	ERCE	ΡΤΙΟΙ	NS		FUN	BLE	S	
Year	Team	GP	GS	Tot	Solo	Asst	Sk	Yds	QBP	TFL	No	Yds	Lg	TD	PD	FF	FR	Yds	SpT
2019	Tennessee	2	0	9	7	2	0.0	0.0	0	0	0	0	Ō	0	0	0	0	0	1
2020	Tennessee	5	0	5	5	0	0.0	0.0	0	0	0	0	0	0	0	0	0	0	2
NFL T	otals	7	0	14	12	2	0.0	0.0	0	0	0	0	0	0	0	0	0	0	3
PLAY	OFFS			ТАС	KLES						INT	ERCE	ΡΤΙΟΙ	NS		FUN	BLE	s	
PLAY0 <u>Year</u>	OFFS Team	GP	GS	TAC Tot	KLES Solo	Asst	Sk	Yds	QBP	TFL	INT No	ERCE Yds	PTIOI Lg	NS TD	PD	FUN FF	IBLE: FR	-	SpT
		<b>GP</b> 0	<b>GS</b> 0		-		<b>Sk</b>	<b>Yds</b> 0.0	<b>QBP</b> 0	<b>TFL</b>					<b>PD</b>	-		-	<u>SрТ</u> 0

### Single-Game Highs

Tackles - 9 at Indianapolis (12/1/19) Special Teams Tackles - 1 (Three times, last vs. Detroit 12/20/20)

### Additional Statistics

Special Teams Fumble Recoveries - 1 (2020)



# MATT FR

LONG SNAPPER • 6'1" • 243 LBS • COLLEGE: WESTERN WASHINGTON ACQUIRED: FREE AGENT - 2020 • NFL EXPERIENCE (NFL/TITANS): 8/1 HOMETOWN: TRACY, CALIF.



## **Pro Bowl: 2013**

PRO: The Titans signed free agent long snapper Matt Overton to the team's practice squad during Week 6 of the 2020 season to add insurance and experience to the long snapping position. The 6-foot-1-inch, 243-pounder has 100 games of NFL experience and was selected to the Pro Bowl following the 2013 season. The Tracy, Calif., native was originally signed as a rookie free agent by the Seattle Seahawks in 2007 but was released prior to the start of the season. He spent the 2008-10 seasons with the Tri-Cities Fever (AF2), Florida Tuskers (UFL) and Omaha Nighthawks (UFL). Overton has appeared in NFL games for the Indianapolis Colts (2012-16) and Jacksonville Jaguars (2017-18), and has also spent time with the Los Angeles Chargers.

### **CAREER HIGHLIGHTS:**

· Overton appeared in all 16 games every season from 2012-16.

· In 2013, Overton was selected to his first career Pro Bowl while with the Colts

· In 2014, Overton snapped for Colts punter Pat McAfee and kicker Adam Vinatieri, who were both named All-Pro and selected to the Pro Bowl. · In 2015, Overton helped Vinatieri record his 18th career 100-point season

and become the third player in NFL history to convert 300 field goals.

### **TITANS TIDBITS:**

· Overton's father, Tom, played college football at Cal-State Hayward. · Overton's grandfather, Paul Wallrof, played football at the University of Washington and was a long-time head football coach and athletic hall of fame inductee at the University of Puget Sound.

· Overton is the founder and president of Pros 2 Youth, a non-profit organizatiom based in his hometown of Tracy, Calif.

· Overton is the co-owner of Led By Pros Youth Football Academy in Omaha, Neb., with former Ohio State Buckeyes running back Maurice Clarett.

CAREER TRANSACTIONS: tackles and one postseason special teams tackle. · The Tracy, Calif., native originally signed with the Seattle Seahawks as a • At New England in the AFC Championship (1/18/15), recorded one rookie free agent following the 2007 NFL Draft. · Waived by the Seahawks prior to the start of the season. special teams tackle. · Signed by the Tri-Cities Fever (AF2) in 2008. · Signed by the Florida Tuskers (UFL) in 2009. • Signed by the Seahawks as a free agent on Feb. 10. 2010. · Waived by the Seahawks on March 16, 2010. · Signed by the Seahawks on April 30, 2010. playoffs. · Waived by the Seahawks on Aug. 4, 2010. · Signed by the Omaha Nighthawks in 2010. • Signed as a free agent by the Indianapolis Colts on April 2, 2012. postseason contest · Waived by the Colts on May 1, 2017. • Signed by the Jacksonville Jaguars as a free agent on Aug. 3, 2017. • Signed by the Jaguars as a free agent on Oct. 12, 2018. 10 players list. • Signed by the Los Angeles Chargers as a free agent on Nov. 15, 2019. • Waived by the Chargers on Nov. 18, 2019. • Signed by the Titans to the team's practice squad on Oct. 12, 2020. reaching the UFL Championship. · Activated from the practice squad to the active roster standard elevation on Nov. 7, 2020. · Activated from the practice squad to the active roster standard elevation fifth in the IFL's NC West. on Nov. 12, 2020. · Activated from the practice squad to the active roster COVID-19 2007 (0/0 - Seattle): Signed as an undrafted free agent but was released replacement on Nov. 21, 2020. prior to the start of the season. **SEASON RECAPS:** 

2020 (9/0 - Tennessee):

- Against Chicago (11/8), made his Titans debut as a reserve at long snapper.
- Against Indianapolis (11/12), saw action as a reserve at long snapper.
- At Baltimore (11/22), played as a reserve at long snapper.
- At Indianapolis (11/29), served as the team's long snapper. • Against Cleveland (12/6), played as a reserve at long snapper.
- At Jacksonville (12/13), saw action at long snapper.
- Against Detroit (12/20), served as a the team's long snapper.
- At Green Bay (12/27), played as a reserve at long snapper.

• At Houston (1/3), saw action as a reserve at long snapper in the Titans' division-clinching victory.

2019 (0/0 - Los Angeles Chargers): Spent a portion of Week 11 with the Los Angeles Chargers but did not appear in a game.

2018 (11/0 - Jacksonville): Signed with the Jaguars during Week 6 and appeared in the club's remaining 11 games.

2017 (9/0 - Jacksonville): Played in the first nine games before being placed on injured reserve.

2016 (16/0 - Indianapolis): Saw action in all 16 games at long snapper for the fifth consecutive season.

2015 (16/0 - Indianapolis): Saw action in all 16 games at long snapper for the fourth consecutive season. Snapped for Colts kicker Adam Vinatieri who recorded his 18th career 100-point season and became the third player in the NFL to convert 300 field goals. Had two special teams tackles on the season.

2014 (16/0; 3/0 - Indianapolis): Played in all 16 games for the third consecutive season and appeared in all three postseason contests. Helped Colts kicker Adam Vinatieri and punter Pat McAfee both earn All-Pro recognition and be selected to the Pro Bowl. Posted eight special teams

2013 (16/0; 2/0 - Indianapolis): Named to his first career Pro Bowl after competing in all 16 games and both postseason contests. Added five special teams tackles on the season and one special teams tackle in the

2012 (16/0; 1/0 - Indianapolis): Appeared in all 16 games and finished third on the team with nine special teams tackles. Saw action in one

2010 (Omaha Nighthawks): Named to the United Football League's top

2009 (Florida Tuskers): Helped the team record a 6-0 record while

2008 (Tri-Cities Fever): Part of a team that won four games and finished

COLLEGE:

• Was a two-year starter at defensive end and long snapper for Western Washington (2005-06) and finished his career with 5.0 sacks, 7.5 tackles for loss, one interception, one forced fumble and seven passes defensed.

· Prior to Western Washington, attended Diablo Valley College from 2003-04.

### **PERSONAL:**

• Attended Tracy (Calif.) High School where he lettered two seasons as an offensive guard.

· Was an honorable mention San Joaquin Athletic Association All Star as

- a senior while serving as co-captain of the team.
- Also lettered in golf and baseball.
- Son of Tom Overton and Lisa Blair.Has two siblings, Stefan and Nicole.
- Follow Overton on Twitter and Instagram @MattOverton\_LS.
- Born Matthew Overton on July 6, 1985 in Tracy, Calif.

# **MATT OVERTON'S NFL STATISTICS**

### **REGULAR SEASON**

				SpT	
Year	Team	GP	GS	Tackles	
2012	Indianapolis	16	0	9	
2013	Indianapolis	16	0	5	
2014	Indianapolis	16	0	8	
2015	Indianapolis	16	0	2	
2016	Indianapolis	16	0	2	
2017	Jacksonville	9	0	0	
2018	Jacksonville	11	0	1	
2019	L.A. Chargers	0	0	0	
2020	Tennessee	9	0	0	
NFL T	otals	109	0	27	
_					
PLAY	DFFS			0 <b>T</b>	
		_		SpT	
<u>Year</u>	Team	GP	GS	Tackles	
2012	Indianapolis	1	0	0	
2013	Indianapolis	2	0	1	
<u>2014</u>	Indianapolis	3	0	1	
NFL T	otals	6	0	2	



**PRO:** The Titans signed Senorise Perry during the 2020 offseason to add depth and special teams experience to the running back rotation. The former University of Louisville product has made his mark in the NFL on special teams coverage units and as a kickoff returner. The 6-foot, 210-pounder entered the NFL as a rookie free agent with the Chicago Bears in 2014. Perry has also spent time with the Miami Dolphins (2016-18) and the Buffalo Bills (2019).

### TITANS TIDBITS:

Perry wasn't among the rookie free agents signed in the days following the 2014 NFL Draft. He hit the tryout circuit and hoped to make an impression. Perry was one of two players signed by the Chicago Bears after a May tryout. He excelled on special teams in the preseason games and sealed his 53-man roster spot as an undrafted free agent.
 Perry excelled in track and field as a high school senior, winning the

 Perry excelled in track and field as a high school senior, winning the Georgia state titles in the 100 meters and long jump.

• Perry's hobbies include photography and he has a desire to learn how to deep sea fish.

• The best advice Perry has received came from his mother. She said, "always believe in yourself and trust in the man above."

#### **CAREER TRANSACTIONS:**

• The Summerville, Ga., native was originally signed by the Chicago Bears as a rookie free agent on May 19, 2014.

 Waived by the Bears on Aug. 28, 2016 and signed to the team's practice squad on Sept. 4, 2016.

- Released from the Bears' practice squad on Sept. 13, 2016.
- Signed by the Miami Dolphins to their practice squad on Oct. 12, 2016.
- Signed by the Dolphins to a future's contract on Jan. 10, 2017.

• Signed by the Buffalo Bills as an unrestricted free agent on March 28, 2019.

- Waived by the Bills with an injury settlement on Sept. 4, 2019.
- Signed by the Bills as a free agent on Oct. 8, 2019.
- Signed by the Titans as a free agent on April 30, 2020.

### **SEASON RECAPS:**

**2020 (7/0 - Tennessee):** Placed on injured reserve on Sept. 23, 2020. Activated from injured reserve designated for return on Nov. 18, 2020.

 $\bullet$  At Denver (9/14), made his Titans debut as a reserve on special teams and tied for the team lead with a tackle on coverage units.

• Against Jacksonville (9/20), played as a reserve at running back and carried the ball twice for nine yards with a first down.

• At Baltimore (11/22), saw action as a reserve on special teams.

 At Indianapolis (11/29), collected a special teams tackle on coverage units.

• Against Cleveland (12/6), played as a reserve on special teams.

• At Jacksonville (12/13), saw action as a reserve on special teams.

• Against Detroit (12/20), posted a special teams tackle on coverage units.

• At Green Bay (12/27), was inactive.

• At Houston (1/3), was inactive.

**2019** (11/0, 1/0 - Buffalo): Placed on injured reserve by the Bills on Aug. 31, 2019 following the preseason and was waived with an injury settlement on Sept. 4, 2019. Re-signed with club on Oct. 8, 2019. Saw action in 11 games and his first postseason contest in his only campaign with the Bills. Finished second on the team with six special teams tackles. Carried the ball three times for three yards and caught a one-yard pass. Returned one kickoff for two yards.

• Against N.Y. Jets (12/29), rushed three times for three yards and hauled in one reception for one yard in the regular season finale.

**2018 (16/0 - Miami):** Played in all 16 games primarily on special teams and registered eight kickoff returns for 164 yards. Posted 12 special teams tackles and a fumble recovery on coverage units.

• At Houston (10/25), posted three kickoff returns for 80 yards.

• Against Buffalo (12/2), notched a special teams fumble recovery on coverage units. Recovered a muffed punt by Isaiah McKenzie at the Bills' 36-yard line in the second quarter.

• At Buffalo (12/30), tallied one kickoff return for 18 yards and notched four special teams tackles on coverage units.

**2017 (16/0 - Miami):** Saw action in all 16 games and recorded eight carries for 30 yards. Added 10 kickoff returns for 202 yards. Registered nine special teams tackles on coverage units.

Against Denver (12/3), rushed five times for 22 yards. Added one kickoff return for 20 yards and a solo special teams tackle. Brought down Isaiah McKenzie in the end zone for a safety on a Broncos' punt return in the fourth quarter. His five carries were the first rushing attempts of his career.
Against New England (12/11), recorded two kickoff returns for 33 yards and notched two special teams tackles.

• Against Buffalo (12/31), produced three carries for eight yards and hauled in one reception for three yards. Added two kickoff returns for 59 yards.

**2016 (0/0 - Chicago; 0/0 - Miami):** Spent the offseason and training camp with the Bears before being waived on Aug. 28. Spent one week on the Bears' practice squad before being released. Spent 11 games on the Dolphins' practice squad.

**2015 (0/0 - Chicago):** Missed the entire season after he was placed on injured reserve on Sept. 1.

**2014 (16/0 - Chicago):** Played as a reserve primarily on special teams in all 16 games. Posted 10 special teams tackles and two forced fumbles on coverage units. Returned four kickoffs for 88 yards. Hauled in one reception for minus-one yard.

• Against Buffalo (9/7), made his NFL debut and recorded a special teams tackle on coverage units.

• At Carolina (10/5), tallied a special teams tackle and the first forced fumble of his career.

• At Detroit (11/27), hauled in one recption for minus-one yard. Added two special teams tackles and a forced fumble.

### COLLEGE:

• Was a four-year letterman (2010-13) at Louisville. Played in 46 games with six starts and posted 289 carries for 1,409 yards and 18 touchdowns to go along with 36 receptions for 359 yards and a score. Tallied 22 kickoff returns for 513 yards. Collected 30 tackles and a forced fumble on special teams.

• As a senior (2013), played in all 13 games with six starts and posted 141 carries for 677 yards and six touchdowns. Hauled in 18 receptions for 178 yards and a score. Registered seven kickoff returns for 166 yards. Notched seven tackles and a forced fumble on special teams.

• As a junior (2012), played in 11 games and notched 136 carries for 705 yards and a team-best 11 touchdowns. Added 18 receptions for 181 yards and seven kickoff returns for 137 yards. Recorded five special teams tackles.

• As a sophomore (2011), played in all 13 games and recorded 12 carries

for 27 yards and a touchdown. Posted eight kickoff returns for 210 yards. | • First name is pronounced suh-nah-riss. Notched 11 special teams tackles and a blocked punt on special teams.

• As a true freshman (2010), saw action in nine games and collected seven tackles on special teams.

· Graduated with a degree in communications from Louisville.

### **PERSONAL:**

· Attended Chattooga (Summerville, Ga.) High School where he played running back and linebacker.

· As a senior (2009), posted 918 rushing yards and 216 receiving yards with 12 offensive touchdowns and six return scores. Named All-state as a return specialist and All-area on defense.

· Also participated in track and field, winning state titles in the 100 meters and long jump.

· Has a son and a daughter.

- · Follow Perry on Twitter @SenoriseP.
- Born Senorise Perry on Sept. 19, 1991 in Summerville, Ga.

SENORISE PERRY'S TITANS GAME-BY-GAME
--------------------------------------

2020 Ten	nnes	see Tit	ans			RU	Shing				R	ECEIVI	NG		Nov 12		Ind	L	IR										
Date		Орр	W/L	P/S	Att	Yds	Avg	Lg	TD	No	Yds	Avg	Lg	TD	Nov 22	0	Bal	W	р	0	0	-	0	0	0	0	-	0	0
Sept 14	@	Den	W	р	0	0	-	Ō	0	0	0	-	Ō	0	Nov 29	Õ.		W	р	0	0	-	0	0	0	0	-	0	0
Sept 20	-	Jax	W	p	2	9	4.5	6	0	0	0	-	0	0	Dec 6	Ŭ	Cle	L	p	0	0	-	0	0	0	0	-	0	0
Sept 27	@	Min	W	IR											Dec 13	@	Jax	W	p	0	0	-	0	0	0	0	-	0	0
Oct 13	Ŭ	Buf	W	IR											Dec 20	0	Det	W	p	0	0	-	0	0	0	0	-	0	0
Oct 18		Hou	W	IR											Dec 27	@	GB	L	İÅ										
Oct 25		Pit	L	IR											Jan 3	@		W	IA										
Nov 1	@	Cin	L	IR											Totals	0		11-5	7/0	2	9	4.5	6	0	0	0	-	0	0
Nov 8	0	Chi	W	IR																									
Nov 8		Chi	W	IR																									

				SENO	RISE	PERR	Y'S N	FL STA	TISTIC	:S			
REGU	LAR SEASON				RUSI						IVING		
Year	Team	GP	GS	Att	Yds	Avg	Lg	TD	No	Yds	Avg	Lg	TD
2014	Chicago	16	0	0	0	-	0	0	1	-1	-1.0	<u></u>	0
2015	Chicago	0	0			Inj	ured Res	serve					
2016	Chicago/Miam	ni O	0			,	actice Sc						
2017	Miami	16	0	8	30	3.8	12	. 0	1	3	3.0	3	0
2018	Miami	16	0	0	0	-	0	0	0	0	-	0	0
2019	Buffalo	11	0	3	3	3.0	6	0	1	1	1.0	1	0
<u>2020</u>	Tennessee	7	0	2	9	4.5	6	0	0	0	-	0	0
NFL T	otals	66	0	13	42	3.2	12	0	3	3	1.0	3	0
		Р	UNT R	ETURNS				кіс	KOFF RE	TURNS			
Year	Team	No	FC	Yds	Avg	Lg	TD	No	Yds	Avg	Lg	TD	
2014	Chicago	0	0	0	0.0	-	0	4	88	22.0	21	0	
2015	Chicago				In	jured Res	serve						
2016	Chicago/Miam	ni			Pr	actice So	quad						
2017	Miami	0	0	0	0.0	-	0	10	202	20.2	37	0	
2018	Miami	0	0	0	0.0	-	0	8	164	20.5	32	0	
<u>2019</u>	Buffalo	0	0	0	0.0	-	0	1	2	2.0	2	0	
NFL T	otals	0	0	0	0.0	-	0	23	456	19.8	37	0	
POSTS	SEASON				RUSI	HING				RECE	IVING		
Year	Team	GP	GS	Att	Yds	Avg	Lg	TD	No	Yds	Avg	Lg	TD
2019	Buffalo	1	0	0	0	0.0	-	0	0	0	0.0	-	0
NFL T	otals	1	0	0	0	0.0	-	0	0	0	0.0	-	0
		Р	UNT R	ETURNS				кіс	KOFF RE	TURNS			
Year	Team	No	FC	Yds	Avg	Lg	TD	No	Yds	Avq	Lg	TD	
2019	Buffalo	0	0	0	0.0	-	0	0	0	0.0	-	0	
NFL T	otals	0	0	0	0.0	-	0	0	0	0.0	-	0	
Single	-Game Highs						Δddit	ional Sta	tistics				
	ig Attempts - 5 v	vs Der	over (13	2/3/17)					Tackles -	10 (2014	1) 9 (201	7) 12 (2	018) 6
	ig Yards - 22 vs							9), <b>2 (202</b>		10 (201-	+), 3 (201	7), 12 (2	.010), 0
	Rush - 12 vs. De								Forced F	umbles -	2 (2014)		
	tions - 1 (Three				12/29/1	9)			Fumble F			18)	
	ring Yards - 3 vs				5 12/20/1	0)			Fumble R				
	Reception - 3 vs							ies - 1 (20		000101100	. (201	.,	
	Returns - 4 at 0						ourou		,				
	Return Yards -				7)								
	Return Long -												
	5				•								



**PRO:** The Titans signed MyCole Pruitt from the Houston Texans' practice squad following Week 1 of the 2018 season. In his first two seasons with the club, he became an increasingly important member of the offense's tight end rotation, primarily excelling as a blocker. The 6-foot-2-inch, 245-pounder appeared in 31 games with 11 starts from 2018 through 2019 and totaled 15 receptions for 192 yards and two touchdowns. The Southern Illinois product was originally selected by the Minnesota Vikings in the fifth round of the 2015 NFL Draft and has also spent time with the Chicago Bears, Buffalo Bills and Houston Texans.

### **CAREER HIGHLIGHTS:**

• In 2019, he played in all 16 games for the second time in his career and set a career high with 10 starts. He posted six receptions for 90 yards and one touchdown, and he added four catches for 28 yards in three playoff games (one start).

• In his first season with the Titans in 2018, Pruitt tallied nine catches for a career-best 102 yards with a touchdown.

• As a rookie in 2015, Pruitt saw action in all 16 games and grabbed 10 receptions for 89 yards.

### **TITANS TIDBITS:**

• The name MyCole has a unique origin. Pruitt's mother's name is Colette. Cole means "people's victory" in Greek baby names. She named him MyCole for My-Victory. MyCole is his mother's victory.

### CAREER TRANSACTIONS:

The South Bend, Ind., native was originally selected by the Minnesota Vikings in the fifth round (143rd overall) of the 2015 NFL Draft.
Waived by the Vikings on Nov. 8, 2016 and signed to the team's practice

• Waived by the Vikings on Nov. 8, 2016 and signed to the team's practice squad two days later.

• Signed by the Chicago Bears to their active roster from the Vikings' practice squad on Dec. 13, 2016.

• Waived by the Bears on Sept. 2, 2017.

• Signed by the Buffalo Bills to their practice squad on Sept. 4, 2017.

• Waived from the Bills practice squad on Sept. 14, 2017.

Signed by the Houston Texans to their practice squad on Sept. 16, 2017.
Signed by the Texans to their active roster from the practice squad on Dec. 5, 2017.

Waived by the Texans on Sept. 2, 2018 and signed to the team's practice squad two days later.

• Signed by the Titans to their active roster from the Texans' practice squad on Sept. 10, 2018.

### **SEASON RECAPS:**

### 2020 (11/4 - Tennessee):

• At Denver (9/14), started at tight end and snared a one-yard touchdown reception. Evened the score at 7-7 with an acrobatic one-yard touchdown grab from Ryan Tannehill in the second quarter.

• Against Jacksonville (9/20), played as a reserve at tight end.

• At Minnesota (9/27), saw action as a reserve at tight end and tied a career-best with two catches for 16 yards.

- Against Buffalo (10/13), missed the game while on reserve/COVID-19.
- Against Houston (10/18), missed the game while on reserve/COVID-19.

• Against Pittsburgh (10/25), started at tight end.

• At Cincinnati (11/1), started at tight end.

• Against Chicago (11/8), saw action as a reserve at tight end but left the game late in the first quarter with an injury.

Against Indianapolis (11/12), was inactive.

At Baltimore (11/22), was inactive.

At Indianapolis (11/29), was inactive.
Against Cleveland (12/6), started at tight end and hauled in a 22-yard touchdown reception. Scored another touchdown on a fumble recovery. Scored two touchdowns in a game for the first time in his career. Got open over the middle and hauled in a 22-yard touchdown pass early in the third quarter. Scooped up an A.J. Brown fumble and rumbled three yards for a touchdown in the third stanza.

• At Jacksonville (12/13), played as a reserve at tight end and helped open holes for Titans' rushers to gain 249 yards on the ground, including a 215-yard performace by Derrick Henry.

• Against Detroit (12/20), saw action as a reserve at tight end and grabbed one reception for 10 yards.

• At Green Bay (12/27), played as a reserve at tight end.

• At Houston (1/3), saw action as a reserve at tight end and blocked for Derrick Henry to gain a franchise-record 250 rushing yards in the Titans' division-clinching victory and in the process become the eighth player in NFL history to eclipse 2,000 rushing yards in a season.

**2019** (16/10, 3/1 - Tennessee): Played in all 16 games with 10 starts at at tight end and collected six receptions for 90 yards with a touchdown. Registered a special teams tackle on coverage units. Played in all three postseason contests with a start at tight end and notched four catches for 28 yards. Tied for the team lead in receptions once (at NE). Tied for the team lead in special teams tackles once (vs. BUF).

• Against Buffalo (10/6), started at tight end. Notched a special teams tackle on coverage units.

• Against L.A. Chargers (10/20), started at tight end and helped the offense amass 403 total yards.

• Against Kansas City (11/10), started at tight end and helped open holes for Titans' rushers to gain 225 yards on the ground.

• Against Jacksonville (11/24), saw action as a reserve at tight end and snared one pass for 20 yards.

• At Oakland (12/8), started at tight end and hauled in one pass for a careerlong 42 yards. Set up a Titans touchdown by getting open down the seam and hauling in a 42-yard reception in the third stanza.

• Against Houston (12/15), started at tight end and helped open holes for Titans' rushers to gain 163 yards on the ground.

• Against New Orleans (12/22), started at tight end and caught two passes for 15 yards.

• At Houston (12/29), played as a reserve at tight end and caught two passes for 13 yards with a touchdown. Gave the Titans a 14-7 lead with a one-yard touchdown grab early in the second quarter.

• At New England (1/4), tied for the team lead with two catches for four yards.

 $\bullet$  At Baltimore (1/11), started at tight end and grabbed one pass for 15 yards.

• At Kansas City (1/19), played as a reserve at tight end and snared one pass for nine yards.

**2018 (15/1 - Tennessee):** Played in 15 games with one start at tight end in his first season with the Titans. Registered nine receptions for a career-best 102 yards with a touchdown. Joined the Titans in Week 2 from the Texans' practice squad. Registered his first career touchdown reception against Washington (12/22/18).

• At Indianapolis (11/18), played as a reserve at tight end and caught one pass for 19 yards. Set up the Titans' touchdown with an acrobatic 19-yard catch down to the Colts' one-yard line in the fourth quarter.

• At Houston (11/26), saw action as a reserve at tight end and caught one pass for 13 yards.

 Against N.Y. Jets (12/2), played as a reserve at tight end and caught one pass for four yards.

• Against Jacksonville (12/6), saw action as a reserve at tight end and snared one reception for nine yards.

• At N.Y. Giants (12/16), played as a reserve at tight end and hauled in one reception for two yards.

• Against Washington (12/22), started at tight end and snared two receptions for 29 yards with a touchdown. Kickstarted a Titans' scoring drive with a 27-yard catch over the middle late in the third quarter. Gave the Titans a 19-16 lead with his first career touchdown catch, a two-yard play-action reception for the winning score, in the final stanza.

• Against Indianapolis (12/30), played as a reserve at tight end and caught two passes for 26 yards.

**2017 (1/0 - Houston):** Saw action in one game as a reserve tight end. Was inactive for one contest before being placed on injured reserve on Dec. 19, 2017. Spent 10 weeks on the Texans' practice squad. Spent the first week on the Buffalo Bills' practice squad.

**2016** (2/0 - Minnesota; 2/0 - Chicago): Appeared in two games as a reserve with the Vikings and caught one pass for seven yards. Was inactive for six games. Spent five weeks on the Vikings' practice squad before signing to the Bears' active roster. Saw action in two games as a reserve with the Bears and snared one reception for six yards. Was inactive for one contest.

• Against N.Y. Giants (10/3), caught one pass for a seven-yard gain as a member of the Vikings.

• At Minnesota (1/1), recorded one reception for six yards in the season finale as a member of the Bears.

**2015** (16/3, 1/1 - Minnesota): Played in all 16 games as a rookie and logged three starts. Hauled in 10 receptions for 89 yards. Started his first career postseason game and amassed two receptions for 22 yards.

• At Arizona (12/10), tied a career-high two receptions for a career-high 36 receiving yards.

### COLLEGE:

Played four seasons (2011-14) at Southern Illinois and finished his career as the Missouri Valley Football Conferences' all-time leader in career receptions (211), receiving yards (2,601) and receiving touchdowns (25) among tight ends. Named the best tight end in the history of the Missouri Valley Football Conference as part of the conference's 30-year anniversary.
Named a consensus First-Team All-American following the 2013 and 2014 seasons. Was twice named the CFPA's FCS Tight End of the Year (2013, 2014).

• Holds the Southern Illinois career record with 221 receptions and the Southern Illinois single-season record with 81 receptions.

• As a senior (2014), named first-team All-American by the Associated Press, AFCA, ADA, The Sports Network and Walter Camp Foundation and was a first-team All-MVFC selection. Posted a school record and led the MVFC with 81 receptions. Had 13 touchdown receptions, including at least one in every MVFC game.

• As a junior (2013), started 10 games, but missed the final two games of the season after playing the second half against Missouri State with a broken leg. Led the MVFC and was third in the nation with 48 receptions by a tight end. Led the MVFC and was second in the nation with 601 receiving yards by a tight end. Finished third in the MVFC with 4.8 receptions per game.

• As a sophomore (2012), started all 11 games at tight end and led the team with 49 receptions, 577 receiving yards and four touchdown receptions.

• As a redshirt freshman (2011), started eight games, including the final seven games of the season and led the team in receptions, receiving yards and receiving touchdowns.

• Graduated in December 2014 from Southern Illinois with a bachelor's degree in industrial technology.

### **PERSONAL:**

• Attended Kirkwood (Mo.) High School and named all-conference three times as a defensive end and as a tight end as a senior.

• As a senior, caught 30 passes for 397 yards and six touchdowns and posted 50 tackles, 14 tackles for a loss and six sacks.

• His team advanced to the second round of the playoffs in his junior season, and went 10-1 and made the state playoffs during his sophomore year.

• Played volleyball, track and field and basketball in high school, leading his basketball team to a 2008-09 district title.

• Follow Pruitt on Twitter and on Instagram at @flyycole\_x4.

• Born MyCole Pruitt on March 24, 1992 in South Bend, Ind.

MyCOLE PRUIT'S TITANS GAME-BY-GAME           2018 Tennessee Titans         RECEIVING           Date         Opp.         WIL         P/S         No         Yds         Avg         Lg         TD           Sept16         Hou         W         p         0         -         0         0           Sept30         Phi         W         p         0         -         0         0           Sept30         Phi         W         p         0         -         0         0           Oct7         0         Bul         L         p         0         -         0         0           Oct14         Bal         L         p         0         -         0         0         -         0         0           Nv5         B         Dal         W         p         0         -         0         0         -         0         0         -         0         0         -         0         0         -         0         0         -         0         0         -         0         0         -         0         0         -         0         0         -         0												-								
Date         Opp.         WIL         P/S         No         Yds         Avg         Lg         TD           Sept 16         Hou         W         p         0         -         0         0         Dec 8         @         Oak         W         S         1         42         42.0         42         0           Sept 16         Hou         W         p         0         -         0         0         Dec 16         Hou         L         S         0         0         -         0         0           Sept 30         Phi         W         p         0         -         0         0         Dec 16         Hou         W         p         2         13         6.5         12         1           Oct 7         @         Bal         L         p         0         -         0         0         Dec 5         9.7         16/10         6         90         15.0         15         1           Oct 14         Bal         L         p         1         19         19         NC         K         L         p         1         15.0         15         0           Nov118         @						M	yCOLI	E PRI	UITT	'S TI	TANS	G/		-BY	-GA	ME				
Date         Opp.         WIL         P/S         No         Yds         Avg         Lg         TD           Sept13         Hou         W         p         0         0         -         0         0         Dec 13         W         S         1         42         42.0         42         0           Sept13         Galx         W         p         0         0         -         0         Dec 15         Hou         L         S         0         0         -         0         0           Sept13         Bai         L         p         0         0         -         0         0         Dec 22         NO         L         S         2         13         6.5         12         1           Oct14         Bai         L         p         0         0         -         0         0         Jan 4         W         p         2         4         2.0         4         0           Nov11         NE         W         p         0         0         -         0         0         Jan 4         0         NE         1         1         5         0         0         0         Dec 3	2018 Ten	ness	ee Titans			RE	CEIVING				Dec 1	0	Ind	W	р	0	0	-	0	0
Sept 16       Hou       W       p       0       0       -       0       0         Sept 32       @       Jax       W       p       0       0       -       0       0       Dec 15       Hou       L       S       0       0       -       0       0         Sept 32       @       Jax       W       p       0       0       -       0       0       Dec 22       NO       L       S       2       15       7.5       10       0         Oct 7       @       Bal       L       p       0       0       -       0       0       Totals       S-7       16/10       6       90       15.0       42       1         Oct 1       Bal       L       p       0       0       -       0       0       Jan 1       8       S       1       15       0       0       0       0       Jan 1       10       1       15       0       0       0       0       Jan 1       10       1       1       13       13       0       0       0       0       0       0       0       0       0       0       0       0	Date		Opp.	W/L	P/S	No	Yds	Ava	La	TD	Dec 8		Oak	W		1		42.0	42	0
Sept 23       Ø       Jax       W       p       0       0       -       0       0       Dec 22       NO       L       S       2       15       7.5       10       0         Sept 30       Phi       W       p       0       0       -       0       0       Dec 22       NO       L       S       2       13       6.5       12       1         Oct 14       Bal       L       p       0       0       -       0       0       1       10       10       1       1       10	Sept 16			W	р	0	0		-	0	Dec 15	0	Hou	L	S	0	0	-	0	0
Sept 30       Phi       W       p       0       0       -       0		@	Jax	W		0	0	-	0	0	Dec 22		NO	L	S	2	15	7.5	10	0
Cc17         @         Buf         L         p         0         0         -         0         0         7         16/10         6         90         15.0         42         1           Oct14         Bal         L         p         0         0         -         0		0	Phi	W		0	0	-	0	0	Dec 29	0	Hou	W	р	2	13	6.5	12	1
Oct21       @       LAC       L       p       0       0       -       0       0       Jan 4       @       NE       W       p       2       4       2.0       4       0         Nov 5       @       Dal       W       p       0       0       -       0       0       Jan 14       @       NE       W       p       2       4       2.0       4       0         Nov 11       NE       W       p       0       0       -       0       0         Nov 18       @       Ind       L       p       1       19       19.0       19       0       0       0       70       71       9       9.0       9       0       70	Oct 7	0	Buf	L	p	0	0	-	0	0	Totals	-		9-7	16/10	6	90	15.0	42	1
Nov 5         @         Dal         W         p         0         0         -         0         0           Nov 11         NE         W         p         0         0         -         0         0         0         0         0         0         0         0         0         0         0         0         0         0         0         0         0         0         0         <	Oct 14	-	Bal	L	p	0	0	-	0	0	Playoffs									
Nov 5         @         Dai         W         p         0         0         -         0         0         Jan 11         @         Bal         W         S         1         15         15.0         15         0           Nov 11         NE         W         p         0         0         -         0         0         Jan 13         0         Jan 14         4         0         A         0         Jan 14         15         15         0         Jan 14         V	Oct 21	0	LAC	L	р	0	0	-	0	0	Jan 4	0	NE	W	р	2	4	2.0	4	0
Nov 18         @         Ind         L         p         1         19         190         19         0           Nov 26         @         Hou         L         p         1         13         13.0         13         0           Dec 2         NYJ         W         p         1         4         4.0         4         0           Dec 6         Jax         W         p         1         9         9.0         9         0         Porticitation         Pic         No         Yds         Avg         Lg         TD           Dec 6         @         NYG         W         p         1         2.0         2         0         Sept 14         @         Den         W         S         1	Nov 5		Dal	W	р	0	0	-	0	0	Jan 11	0	Bal	W	S	1	15	15.0	15	0
Nov 26       @       Hou       L       p       1       13.0       11.0 </td <td>Nov 11</td> <td></td> <td>NE</td> <td>W</td> <td>р</td> <td>0</td> <td>0</td> <td>-</td> <td>0</td> <td>0</td> <td>Jan 19</td> <td>0</td> <td>KC</td> <td>L</td> <td>р</td> <td>1</td> <td>9</td> <td>9.0</td> <td>9</td> <td>0</td>	Nov 11		NE	W	р	0	0	-	0	0	Jan 19	0	KC	L	р	1	9	9.0	9	0
Dec 2         NYJ         W         p         1         4         4.0         4         0         Dec 30         M/L         P/S         No         Yds         Avg         L g         TD           Dec 30         Ind         L         p         2         26         13.0         17         0         Sept 20         Jax         W         p         0<	Nov 18	0	Ind	L	р	1	19	19.0	19	0	Totals			2-1	3/1	4	28	7.0	15	0
Dec 6         Jax         W         p         1         9         0         9         0         P/S         No         Yds         Avg         Lg         TD           Dec 16         @         NYG         W         p         1         2         2.0         2         0         Sept 14         @         Den         W         S         1         1         1.0         1         1           Dec 22         Was         W         S         2         2.9         14.5         2.7         1         Sept 20         Jax         W         p         0         0         -         0         0           Dec 30         Ind         L         p         2         26         13.0         17         0         Sept 27         @         Min         W         p         2         16         8.0         10         0           Totals         9-6         15/1         9         102         11.3         27         1         Sept 27         @         Min         W         P         0         0         0         0         0         0         0         0         0         0         0         0	Nov 26	@	Hou	L	р	1	13	13.0	13	0										
Dec 16       @       NYG       W       p       1       2       2.0       2       0       Sept 14       @       Den       W       S       1       1       1.0       1       1         Dec 22       Was       W       S       2       29       14.5       27       1       Sept 14       @       Den       W       S       1       1       1.0       1       1         Dec 30       Ind       L       p       2       26       13.0       17       0         Totals       9-6       15/1       9       102       11.3       27       1       Sept 20       Jax       W       p       2       16       8.0       10       0         Z019 Tennessee Titans       RECEIVING       K       K       Cl       Sept 27       @       Min       W       p       0			NYJ		р	1	4			-		nesse								
Dec 22       Was       W       S       2       29       14.5       27       1       Sept 20       Jax       W       p       0       0       -       0       0         Dec 30       Ind       L       p       2       26       13.0       17       0       Sept 20       Jax       W       p       2       16       8.0       10       0         Totals       9-6       15/1       9       102       11.3       27       1       Sept 20       Jax       W       p       2       16       8.0       10       0         Cotel Sept 20       Mile       W       p       100       11.3       27       1       Sept 20       Jax       W       p       2       16       8.0       10       0         Cotel Sept 20       Mile       W/L       P/S       No       Yds       Avg       Lg       TD       Nov1       @       Cin       L       S       0					р	1				0					-	No	Yds		Lg	
Dec 30         Ind         L         p         2         26         13.0         17         0         Sept 27         @         Min         W         p         2         16         8.0         10         0           Totals         9-6         15/1         9         102         11.3         27         1         Sept 27         @         Min         W         p         2         16         8.0         10         0           2019 Tennessee Titars         RECEIVING		@				1				•	1 · ·	@			S			1.0		
Totals         9-6         15/1         9         102         11.3         27         1         Oct 13         Buf         W         R/C           2019 Tennessee Titans         RECEIVING         Cot 13         Buf         W         R/C         0 <td></td> <td></td> <td></td> <td>W</td> <td>S</td> <td></td> <td></td> <td></td> <td></td> <td></td> <td></td> <td></td> <td></td> <td></td> <td>р</td> <td>-</td> <td></td> <td></td> <td></td> <td></td>				W	S										р	-				
2019 Tennessee Titans         RECEIVING         OC         Avg         Lg         TD         OC         N         RC           Date         Opp.         W/L         P/S         No         Yds         Avg         Lg         TD         Oct 18         Hou         W         R/C           Sept 8         @         Cle         W         p         0         0         -         0         0           Sept 15         Ind         L         S         0         0         -         0         0           Sept 19         @         Jax         L         p         0         -         0         0         Nov 22         @         Bal         W         IA           Sept 29         @         Att         W         p         0         0         -         0         0         Nov 22         @         Bal         W         IA         -         -         0         0           Oct 6         Buf         L         S         0         0         -         0         0         Nov 29         @         Ind<			Ind	L								@				2	16	8.0	10	0
2019 Tennessee Titans         RECEIVING           Date         Opp.         W/L         P/S         No         Yds         Avg         Lg         TD           Sept 8         @         Cle         W         p         0         0         -         0         0           Sept 8         @         Cle         W         p         0         0         -         0         0           Sept 15         Ind         L         S         0         0         -         0         0           Sept 19         @         Jax         L         p         0         0         -         0         0           Sept 29         @         Att         W         p         0         0         -         0         0           Oct 6         Buf         L         S         0         0         -         0         0         Nov 29         @         Ind         W         A           Oct 6         Buf         L         S         0         0         -         0         0         Dec 6         Cle         L         S         1         22         22.0         22t         1	Totals			9-6	15/1	9	102	11.3	27	1										
Date         Opp.         W/L         P/S         No         Yds         Avg         Lg         TD         Nov 1         @         Cin         L         S         0         0         -         0         0           Sept 8         @         Cle         W         p         0         0         -         0         0         Nov 1         @         Cin         L         S         0         0         -         0         0           Sept 15         Ind         L         S         0         0         -         0         0         Nov 12         Ind         L         IA         -         -         0         0           Sept 19         @         Jax         L         p         0         0         -         0         0         Nov 22         @         Bal         W         IA         -         -         -         -         Nov 29         @         Ind         W         IA         -         -         -         Nov 29         @         Ind         W         IA         -         -         -         0         0         -         0         0         -         -         0         0																				
Sept 8       @       Cle       W       p       0       0       -       0       0       Nov 8       Chi       W       p       0       0       -       0       0         Sept 15       Ind       L       S       0       0       -       0       0       Nov 8       Chi       W       p       0       0       -       0       0         Sept 19       @       Jax       L       p       0       0       -       0       0       Nov 22       @       Bal       W       IA         Sept 29       @       Atl       W       p       0       0       -       0       0       Nov 22       @       Bal       W       IA         Oct 6       Buf       L       S       0       0       -       0       0       Dec 6       Cle       L       S       1       22       22.0       22t       1         Oct 13       @       Den       L       S       0       0       -       0       Dec 13       @       Jax       W       p       0       0       -       0       0         Oct 20       LAC       W		ness										-		L				-		
Sept 15       Ind       L       S       0       0       -       0       0       Nov 12       Ind       L       IA		_			-			Avg				0		L		-		-		
Sept 19       @       Jax       L       p       0       0       -       0       0       Nov 22       @       Bal       W       IA         Sept 29       @       Atl       W       p       0       0       -       0       0       Nov 29       @       Ind       W       IA         Oct 6       Buf       L       S       0       0       -       0       0       Dec 6       Cle       L       S       1       22       22.0       22t       1         Oct 13       @       Den       L       S       0       0       -       0       0       Dec 6       Cle       L       S       1       22       22.0       22t       1         Oct 13       @       Den       L       S       0       0       -       0       0       Dec 13       @       Jax       W       p       0       0       -       0       0         Oct 20       LAC       W       S       0       0       -       0       0       Dec 20       Det       W       p       1       10       10.0       10       0       0       0 <td< td=""><td></td><td>@</td><td></td><td>W</td><td></td><td></td><td></td><td>-</td><td></td><td>-</td><td></td><td></td><td></td><td></td><td></td><td>0</td><td>0</td><td>-</td><td>0</td><td>0</td></td<>		@		W				-		-						0	0	-	0	0
Sept 29       @       Atl       W       p       0       0       -       0       0       Nov 29       @       Ind       W       IA         Oct 6       Buf       L       S       0       0       -       0       0       Dec 6       Cle       L       S       1       22       22.0       22t       1         Oct 13       @       Den       L       S       0       0       -       0       0       Dec 6       Cle       L       S       1       22       22.0       22t       1         Oct 13       @       Den       L       S       0       0       -       0       0       Dec 13       @       Jax       W       p       0       0       -       0       0         Oct 20       LAC       W       S       0       0       -       0       0       Dec 20       Det       W       p       1       10       10.0       10       0         Oct 27       TB       W       S       0       0       -       0       0       Dec 27       @       GB       L       p       0       0       -       0 </td <td></td> <td>~</td> <td></td> <td>L</td> <td>-</td> <td>•</td> <td></td> <td></td> <td></td> <td>•</td> <td></td> <td>~</td> <td></td> <td>-</td> <td></td> <td></td> <td></td> <td></td> <td></td> <td></td>		~		L	-	•				•		~		-						
Oct 6       Buf       L       S       0       0       -       0       0       Dec 6       Cle       L       S       1       22       22.0       22t       1         Oct 13       @       Den       L       S       0       0       -       0       0       Dec 6       Cle       L       S       1       22       22.0       22t       1         Oct 13       @       Den       L       S       0       0       -       0       0       Dec 13       @       Jax       W       p       0       0       -       0       0         Oct 20       LAC       W       S       0       0       -       0       0       Dec 20       Det       W       p       1       10       10.0       10       0         Oct 27       TB       W       S       0       0       -       0       0       Dec 27       @       GB       L       p       0       0       -       0       0         Nov 3       @       Car       L       S       0       0       -       0       0       -       0       0       -				L		-	-		-	-										
Oct 13       @       Den       L       S       0       0       -       0       0       Dec 13       @       Jax       W       p       0       0       -       0       0         Oct 20       LAC       W       S       0       0       -       0       0       Dec 20       Det       W       p       1       10       10.0       10       0       0         Oct 27       TB       W       S       0       0       -       0       0       Dec 27       @       GB       L       p       0       0       -       0       0         Nov 3       @       Car       L       S       0       0       -       0       0       Jan 3       @       Hou       W       p       0       0       -       0       0         Nov 10       KC       W       S       0       0       -       0       0       Totals       11-5       11/4       5       49       9.8       22t       2		(0)		W		•	-			•		æ		VV		4	00	00.0	004	
Oct 20       LAC       W       S       0       0       -       0       0       Dec 20       Det       W       p       1       10       10.0       10       0         Oct 20       TB       W       S       0       0       -       0       0       Dec 27       @       GB       L       p       0       0       -       0       0         Nov 3       @       Car       L       S       0       0       -       0       0       Jan 3       @       Hou       W       p       0       0       -       0       0         Nov 10       KC       W       S       0       0       -       0       0       Totals       11-5       11/4       5       49       9.8       22t       2		~		L		-	•		-	-		0		L		1				1
Oct 27         TB         W         S         0         0         -         0         Dec 27         @         GB         L         p         0         0         -         0         0           Nov 3         @         Car         L         S         0         0         -         0         0         Jan 3         @         Hou         W         p         0         0         -         0         0           Nov 10         KC         W         S         0         0         -         0         0         Totals         11-5         11/4         5         49         9.8         22t         2		0		L	-	v	•		•	-		Q				U			•	
Nov 3         @         Car         L         S         0         0         -         0         0         Jan 3         @         Hou         W         p         0         0         -         0         0           Nov 10         KC         W         S         0         0         -         0         0         Totals         11-5         11/4         5         49         9.8         22t         2						•	•		-	•		0		VV		1				
Nov 10 KC W S 0 0 - 0 0 Totals 11-5 11/4 5 49 9.8 22t 2		0	. –		-	-	•		•	•	1				F	v	•			
		0)				•			-			Q	HOU		۲	•	÷		-	
					-	v	•		•	•	IOTAIS			11-5	11/4	5	49	9.8	22t	2
	NOV 24		Jax	VV	р	1	20	20.0	20	U	1									

# **MyCOLE PRUITT'S NFL STATISTICS**

REGU	LAR SEASON				RECI	EIVING				RUSH	ING			
Year	Team	GP	GS	No	Yds	Avg	Lg	TD	Att	Yds	Avg	Lg	TD	
2015	Minnesota	16	3	10	89	8.9	32	0	0	0	-	Õ	0	
2016	MIN/CHI	4	0	2	13	6.5	7	0	0	0	-	0	0	
2017	Houston	1	0	0	0	-	0	0	0	0	-	0	0	
2018	Tennessee	15	1	9	102	11.3	27	1	0	0	-	0	0	
2019	Tennessee	16	10	6	90	15.0	42	1	0	0	-	0	0	
2020	Tennessee	11	4	5	49	9.8	22t	2	0	0	-	0	0	
NFL T	otals	63	18	32	343	10.7	42	4	0	0	-	0	0	
PLAY	OFFS				RECI	EIVING				RUSH	ING			
Year	Team	GP	GS	No	Yds	Avg	Lg	TD	Att	Yds	Avg	Lg	TD	
2015	Minnesota	1	1	2	22	11.0	18	0	0	0	-	0	0	
<u>2019</u>	Tennessee	3	1	4	28	7.0	15	0	0	0	-	0	0	
NFL T	otals	4	2	6	50	8.3	18	0	0	0	-	0	0	

### Single-Game Highs


Receptions - 2 (Eight times, last at Minnesota 9/27/20) Receiving Yards - 42 at Oakland (12/8/19) Long Reception - 42 at Oakland (12/8/19) Touchdowns - 1 (Four times, last vs. Cleveland 12/6/20)

### Additional Statistics

Special Teams Tackles - 1 (2015), 1 (2016), 1 (2019) Kickoff Returns - 1 for 12 yards (2015) Fumble Recovery For Touchdown - 1 vs. Cleveland (12/6/20)

### Playoff Single-Game Highs

Receptions - 2 (Twice, last at New England 1/4/20) Receiving Yards - 22 vs. Seattle (1/10/16) Long Reception - 18 vs. Seattle (1/10/16)



# **NUESSENB**

OFFENSIVE LINEMAN • 6'5" • 305 LBS • COLLEGE: SAN JOSE STATE ACQUIRED: FREE AGENT - 2018 • NFL EXPERIENCE (NFL/TITANS): 2/1 HOMETOWN: LA JOLLA, CALIF. GAMES PLAYED/GAMES STARTED: 18/6 (PLAYOFFS: 0/0)

PRO: The Titans signed offensive lineman David Quessenberry to the teams practice squad during Week 2 of the 2018 season. The 6-foot-5-inch, • Against Pittsburgh (10/25), played as a reserve on special teams. 305-pounder was originally drafted by the Houston Texans in the sixth At Cincinnati (11/1), saw action as a reserve on special teams. • Against Chicago (11/8), played as a reserve as an extra tight end in jumbo round (176th overall) of the 2013 NFL Draft. He spent his rookie season formations

on injured reserve, and spent the 2014-16 seasons on reserve/non-football • Against Indianapolis (11/12), saw action as a reserve on the offensive illness list after being diagnosed with non-Hodgkin's lymphoma in June front. 2014. He was medically cleared and returned to action in 2017 as a • At Baltimore (11/22), entered the game as a reserve at left tackle in the member of the Texans practice squad. He was signed to the active roster fourth quarter after Ty Sambrailo left the game with an injury. on Dec. 19, 2017 and appeared in two contests for Houston. Quessenberry • At Indianapolis (11/29), made his first career NFL start at left tackle and spent majority of the 2018 season on the Titans' practice squad, and in blocked for Titans' rushers to gain 229 yards on 45 carries. Member of an 2019 he spent time on the team's active roster and practice squad. The offensive front that allowed just one sack on 22 pass attempts. La Jolla, Calif., native appeared in a career-high four games in 2019 and • Against Cleveland (12/6), started at left tackle. caught his first career touchdown. • At Jacksonville (12/13), started at left tackle and helped open holes for

### **CAREER HIGHLIGHTS:**

· In 2019, Quessenberry appeared in a career-high four games for the Titans and caught his first career touchdown on a one-yard catch.

• Against Detroit (12/20), started at left tackle and helped block for Titans' ball carriers to gain 195 yards and score three touchdowns on the ground. • At Green Bay (12/27), started at left tackle. **TITANS TIDBITS:** • At Houston (1/3), started at left tackle and blocked for Derrick Henry to · Quessenberry was diagnosed with non-Hodgkin's lymphoma in June gain a franchise-record 250 rushing yards in the Titans' division-clinching 2014. He returned to Houston's practice squad in 2017 and made his NFL victory and in the process become the eighth player in NFL history to debut in Week 16 of the 2017 season. eclipse 2,000 rushing yards in a season. · Named the Professional Football Writers of America's 2017 George Halas Award, given to a player, coach or staff member in the NFL who 2019 (4/0 - Tennessee): Played in a career-high four games as a reserve and snared a touchdown reception. Was inactive for one contest. Spent overcomes adversity to succeed. · His father, David Sr., graduated from the Naval Academy in 1980 where the final 14 weeks, including all three postseason contests, on the Titans' he played football for the Midshipmen. practice squad. • At Cleveland (9/8), made his Titans debut as a reserve on special teams. • His younger brother, Paul, played defensive end and linebacker for Navy. · Against Indianapolis (9/15), played as a reserve and hauled in his first · His youngest brother, Scott, was an offensive lineman at UCLA and career touchdown reception. Evened the score at 7-7 with his first career currently plays for the Los Angeles Chargers. reception, a one-yard touchdown catch, on the first play of the second quarter. CAREER TRANSACTIONS: • At Jacksonville (9/19), saw limited action as an extra tight end. · The La Jolla, Calif., native was selected by the Houston Texans in the • At Atlanta (9/29), played as a reserve on special teams and as an extra sixth round (176th overall) of the 2013 NFL Draft. tight end. · Placed on reserve/non-football illness list on Aug. 25, 2014. · Placed on reserve/non-football illness list on Sept. 1, 2015. 2018 (0/0 - Tennessee): Spent the final 15 games of the season with the · Placed on reserve/non-football illness list on May 31, 2016. Titans on the practice squad. · Reinstated by the Texans on Feb. 7, 2017. · Waived by the Texans on Sept. 2, 2017 and added to the team's practice 2017 (2/0- Houston): Spent majority of the season on the practice squad squad a day later. before being signed to the active roster Week 16. Appeared in the final two · Signed to the Texans active roster from the practice squad on Dec. 19, contests. 2017. • Against Pittsburgh (12/25), made his NFL debut three years after being • Waived by the Texans on Sept. 1, 2018. diagnosed with lymphoma and served as a team captain. • Signed by the Titans to the practice squad on Sept. 11, 2018. • At Indianapolis (12/31), saw action as an extra tackle. • Signed by the Titans to a future's contract on Jan. 1, 2019. Waived by the Titans on Oct. 7, 2019 and signed to the team's practice 2016 (0/0- Houston): Spent the entire season on the reserve/non-football squad a day later. illness list. • Signed by the Titans to a future's contract on Jan. 20, 2020. · Activated from the practice squad to the active roster COVID-19 2015 (0/0- Houston): Spent the entire season on the reserve/non-football replacement on Oct. 13, 2020. illness list. · Activated from the practice squad to the active roster standard elevation on Oct. 24, 2020. 2014 (0/0- Houston): Spent the entire season on the reserve/non-football illness list. **SEASON RECAPS:** 2020 (12/6 - Tennessee): Started his first career NFL contest at 2013 (0/0- Houston): Was inactive for the season opener at San Diego Indianapolis (11/29/20). (9/9) before being placed on injured reserve Sept. 10. Against Buffalo (10/13), made his season debut as a reserve on special

Titans' rushers to gain 249 yards on the ground, including a 215-yard

performace by Derrick Henry.

### COLLEGE:

• In four seasons at San Jose State (2009-12), Quessenberry appeared in 49 games, starting the final 37 contests he appeared in at left tackle.

• As a senior (2012), started all 12 games at left tackle and earned All-Western Athletic Conference first-team honors. Became the first offensive lineman in program history to play in the Senior Bowl after recording 32 touchdown-resulting blocks. Named a finalist for the Burlsworth Trophy, given to the top FBS player that began his career as a non-scholarship player.

• As a junior (2011), started all 12 games at left tackle and earned second-team All-WAC honors as a junior.

• As a sophomore (2010), started all 13 games after taking over left tackle duties. Also contributed on special teams as a punt protector and lineman on kick-scoring tries. Placed on scholarship prior to the beginning of the season after walking on as a freshman.

• As a redshirt freshman (2009), played in all 12 games as a reserve offensive tackle and extra tight end.

• As a freshman (2008), redshirted.

• Graduated from San Jose State in December 2012 with a degree in history.

### **PERSONAL:**

• Attended La Costa Canyon (Calif.) High School where he helped lead the Mavericks to a 7-4 record as a senior.

• As a junior, the 6-foot-3 inch, 190-pounder helped the Mavericks reach a 9-3 record. He grew two inches and added 35 pounds to his frame following his junior season.

• Also lettered in lacrosse.

• Follow Quessenberry on Twitter and Instagram at @davidqberry.

· Born David Quessenberry on Aug. 24, 1990 in La Jolla, Calif.

# DAVID QUESSENBERRY'S NFL STATISTICS

## REGULAR SEASON

Year	Team	GP	GS
2017	Houston	2	0
2019	Tennessee	4	0
2020	Tennessee	12	6
NFL T	otals	18	6

### Starts Breakdown:

2020 - LT 6

**Additional Career Statistics** 

Receptions - 1-yard touchdown (vs. Indianapolis 9/15/19)



OUTSIDE LINEBACKER • 6'3" • 255 LBS • COLLEGE: BOSTON COLLEGE ACQUIRED: FREE AGENT - 2020 • NFL EXPERIENCE (NFL/TITANS): 1/1 HOMETOWN: BOCA RATON, FLA. GAMES PLAYED/GAMES STARTED: 4/1 (PLAYOFFS: 0/0)

**PRO:** The Titans signed free agent Wyatt Ray during the 2020 training camp to add depth at the outside linebacking position. The 6-foot-3-inch, 255-pounder originally signed with the Cleveland Browns as a rookie free agent following the 2019 NFL Draft. The Boca Raton, Fla., native has also spent time with the Houston Texans, Buffalo Bills and New York Jets.

### **TITANS TIDBITS:**

• Ray is the grandson of the late legendary singer Nat King Cole and is the nephew of the late Natalie Cole.

### **CAREER TRANSACTIONS:**

• The Boca Raton, Fla., native originally signed with the Cleveland Browns as a rookie free agent following the 2019 NFL Draft.

- Waived by the Browns on Aug. 31, 2019.
- Signed by the Houston Texans to the team's practice squad on Sept. 2, 2019.
- Waived by the Texans on Oct. 3, 2019.
- Signed by the Buffalo Bills to the team's practice squad on Oct. 8, 2019.
  Waived by the Bills on Nov, 6, 2019.
- Signed by the New York Jets to the team's practice squad on Nov. 25, 2019.
- Signed by the Jets to a future's contract on Dec. 31, 2019.
- Waived by the Jets on Aug. 3, 2020.
- Signed by the Titans as a free agent on Aug. 13, 2020.
- Waived by the Titans on Sept. 5, 2020 and signed to the practice squad a day later.

 Activated from the practice squad to the active roster standard elevation on Nov. 7, 2020.

 Activated from the practice squad to the active roster standard elevation on Dec. 12, 2020.

• Activated from the practice squad to the active roster COVID-19 replacement on Dec. 19, 2020.

### **SEASON RECAPS:**

**2020 (4/1 - Tennessee):** Has led the team in sacks once in 2020 (at GB). Has tied for the team lead in quarterback pressures once in 2020 (at GB). Made his NFL debut against Chicago (11/8/20). Made his first career start at Houston (1/3/21).

• Against Chicago (11/8), saw action in his first NFL contest as a reserve at outside linebacker and on special teams.

• At Jacksonville (12/13), was inactive.

• Against Detroit (12/20), played as a reserve at outside linebacker and on special teams. Notched a special teams tackle on coverage units.

• At Green Bay (12/27), saw action as a reserve at outside linebacker and registered his first career sack. Halted a potential Packers' scoring drive by dropping Aaron Rodgers for a 17-yard sack on fourth-and-three in the second quarter.

• At Houston (1/3), made his first career start at outside linebacker in the

Titans' division-clinching victory.

**2019 (0/0, 0/0 - Houston; 0/0, 0/0 - Buffalo; 0/0 - N.Y. Jets):** Waived by the Cleveland Browns following the preseason. Spent time on the practice squads of the Houston Texans, Buffalo Bills and New York Jets.

### COLLEGE:

• During a four-year career at Boston College (2015-18), Ray appeared in 50 games and totaled 114 tackles, 24 tackles for loss, 17 sacks, one forced fumble and one interception as a defensive end for the Eagles.

• As a senior (2018), appeared in 12 games at defensive end and recorded 44 tackles, 11.5 tackles for loss and nine sacks. Earned third-team All-ACC recognition.

• As a junior (2017), played in 13 games with four starts at defensive end. Tallied 39 tackles, four tackles for loss, 2.5 sacks and one interception.

• As a sophomore (2016), saw action in all 13 games and notched 27 tackles, seven tackles for loss, 4.5 sacks and one forced fumble.

• As a freshman (2015), played in all 12 games and amassed four tackles, 1.5 tackles for loss and a half sack.

• Majored in applied psychology and human development at Boston College.

### **PERSONAL:**

• Attended St. Thomas Aquinas (Fla.) High School where he earned All-State Class 7A first-team honors and first-team All-Country accolades as a senior after recording 70 tackles, 20.0 tackles for loss, 7.5 sacks, two forced fumbles and one fumble recovery.

- Son of Casey Ray.
- Follow Ray on Instagram @wyattray11.
- Born Wyatt Cole Ray on Oct. 24, 1996 in Boca Raton, Fla.

# WYATT RAY'S DEFENSIVE GAME-BY-GAME

2020 Ter	nessee 1	Titans	;																Dec 6	Cle	L	PS															
Date	Орр	W/L	P/S	Tot S	olo As	sst	Sk	- Yds	QBP	TFL	Int -	Yds ·	TD I	PD F	FFF	R - Y	/ds S	SpT	Dec 13	@ Jax	W	IA															
Sept 14	@ Den	W	PS																Dec 20	Det	W	р	0	0	0	0.0	0.0	0	0	0	0	0	0 (	0 0	0	1	
Sept 20	Jax	W	PS																Dec 27	@ GB	L	p	1	1	0	1.0	17.0	1	1	0	0	0	0 0	0 0	0	0	
Sept 27	@ Min	W	PS																Jan 3	@ Hou	W	Ś	0	0	0	0.0	0.0	0	0	0	0	0	0 (	0 0	0	0	
Oct 13	Buf	W	PS																Totals	Ŭ	11-5	4/1	1	1	0	1.0	17.0	1	1	0	0	0	0	0 0	0	1	
Oct 18	Hou	W	PS																																		
Oct 25	Pit	L	PS																																		
Nov 1	@ Cin	L	PS																																		
Nov 8	Chi	W	р	0	0	0	0.0	0.0	0	0	0	0	0	0	0	0	0	0																			
Nov 12	Ind	W	PS																																		
Nov 22	@ Bal	W	PS																																		
Nov 29	@ Ind	W	PS																																		
																			I.																		

# WYATT RAY'S NFL STATISTICS

REGU	LAR SEASON	I		ТАС	KLES						INT	ERCE	ΡΤΙΟ	NS		FUN	<b>IBLE</b>	s	
Year	Team	GP	GS	Tot	Solo	Asst	Sk	Yds	QBP	TFL	No	Yds	Lg	TD	PD	FF	FR	Yds	SpT
2019	HOU/BUF/N	YJ				P	ractic	e Squa	ad				-						
2020	Tennessee	4	1	1	1	0	1.0	17.0	1	1	0	0	0	0	0	0	0	0	1
NFL T	otals	4	1	1	1	0	1.0	17.0	1	1	0	0	0	0	0	0	0	0	1
Single	-Game Highs																		

Tackles - 1 at Green Bay (12/27/20) Sacks - 1 at Green Bay (12/27/20) Special Teams Tackles - 1 vs. Detroit (12/20/20)



RAYMOND

WIDE RECEIVER • 5'8" • 182 LBS • COLLEGE: HOLY CROSS ACQUIRED: FREE AGENT - 2018 • NFL EXPERIENCE (NFL/TITANS): 3/2 HOMETOWN: LAWRENCEVILLE, GA. GAMES PLAYED/GAMES STARTED: 35/4 (PLAYOFFS: 2/0)

**PRO:** The Titans signed Kalif Raymond to the practice squad during Week 17 of the 2018 season to add speed to the receiving corps as well as return ability. In 2019, he was on the practice squad for six games before being elevated to the 53-man roster. He appeared in a total of eight games during the regular season as a reserve receiver and returner. In the postseason, he played in two games with one start. The 5-foot-8-inch, 182-pounder was originally signed by the Denver Broncos as an undrafted free agent following the 2016 NFL Draft and appeared in four games as a rookie. The Lawrenceville, Ga., native also spent Weeks 4-5 of the 2018 season on the Titans practice squad, and has spent time with the New York Jets and New York Giants.

### **CAREER HIGHLIGHTS:**

• In 2019, Raymond saw action in eight games during the regular season and produced nine receptions for 170 yards and one touchdown, four punt returns for 45 yards (11.3 avg.) and 18 kickoff returns for 403 yards (22.4 avg.). Additionally, he appeared in two playoff games and recorded a 45-yard touchdown catch.

• In 2017, appeared in eight games for both the New York Jets (2), and New York Giants (6). He returned 18 punts for 99 yards, and returned 14 kickoffs for 271 yards on the season.

• In 2016, made his NFL debut with the Denver Broncos and appeared in four contests as a rookie. Returned 11 punts for 111 yards, as well as six kickoffs for 137 yards.

### **TITANS TIDBITS:**

• Raymond was a dual-sport collegiate athlete, competing in football as well as track and field during his senior season at Holy Cross. He placed second in the 100-meter dash at the 2015 New England Outdoor Championship with a time of 10.71 seconds.

• Raymond received little interest from college football programs when he was a student at Greater Atlanta Christian (Ga.) High School, partly due to a serious injury he suffered as a senior. Undeterred, he began sending emails to colleges with football programs and high academic standards. The only schools to respond were Lehigh, Georgetown and Holy Cross, and he chose the latter.

• In preparation for the 2016 NFL Draft, Raymond, who was not invited to the NFL Scouting Combine, was allowed to participate in Harvard's pro day since Holy Cross did not host a pro day.

### CAREER TRANSACTIONS:

• The Lawrenceville, Ga., native originally signed with the Denver Broncos as a rookie free agent following the 2016 NFL Draft.

- Waived by the Broncos on Sept. 4, 2016 and signed to the practice squad a day later.
- Signed to the Broncos active roster off of the practice squad on Dec. 2, 2016.
- Waived by the Broncos on Sept. 2, 2017.

• Claimed by the New York Jets off waivers from the Broncos on Sept. 3, 2017.

• Waived by the Jets on Sept. 20, 2017 and signed to the practice squad a day later.

• Waived by the Jets on Sept. 27, 2017.

• Signed by the New York Giants on Oct. 11, 2017 to the team's practice squad.

• Waived by the Giants on Oct. 31, 2017 and was signed to the practice squad a day later.

• Signed to the Giants active roster off of the practice squad on Nov. 14, 2017.

- · Waived by the Giants on Sept. 2, 2018.
- Signed by the Titans to the team's practice squad on Sept. 25, 2018.
- Waived by the Titans on Oct. 2, 2018.
- Signed by the Giants to the team's practice squad on Oct. 16, 2018.
- Waived by the Giants on Oct. 18, 2018.
- Signed by the Titans to the team's practice squad on Dec. 24, 2018.

• Waived by the Titans on Sept. 7, 2019 and was signed to the team's practice squad two days later.

• Signed by the Titans to their active roster from the practice squad on Oct. 26, 2019.

### **SEASON RECAPS:**

**2020 (15/3 - Tennessee):** Collected a career-high three receptions and a career-best 118 receiving yards at Minnesota (9/27/20). Has led the team in receiving yards once in 2020 (at MIN). Has tied for the team lead in special teams tackles once in 2020 (vs. IND).

• At Denver (9/14), played as a reserve at wide receiver and as a return specialist. Registered three punt returns for 19 yards and one kickoff return for 19 yards.

• Against Jacksonville (9/20), returned three kickoffs for 52 yards.

• At Minnesota (9/27), played as a reserve at wide receiver and set careerhighs with three receptions and a team-best 118 receiving yards. Returned one kickoff for 30 yards and two punts for five yards. Set up the Titans' opening field goal with a diving 44-yard catch down the left sideline in the first quarter. Kickstarted the Titans' second touchdown drive with a 61-yard reception down to the Vikings' four-yard line late in the third quarter.

Against Buffalo (10/13), started at wide receiver and snagged two receptions for 26 yards. Returned two punts for 40 yards and two kickoffs for 35 yards. Set up the Titans' second touchdown with a 40-yard punt return down the left sideline to the Bills' 20-yard line late in the first quarter.
Against Houston (10/18), saw action as a reserve at wide receiver and recorded three catches for 32 yards. Returned three kickoffs for 63 yards and three punts for 20 yards.

• Against Pittsburgh (10/25), returned three kickoffs for 43 yards and one punt for five yards.

• At Cincinnati (11/1), played as a reserve at wide receiver and caught one pass for 11 yards. Returned one kickoff for 19 yards and one punt for three yards.

• Against Chicago (11/8), returned three punts for 49 yards and one kickoff for 14 yards. His 16.3-yard punt return average was the best of his career in a game with at least three returns.

• Against Indianapolis (11/12), started at wide receiver. Returned one punt for two yards. Registered a special teams tackle on coverage units.

• At Baltimore (11/22), played as a reserve at wide receiver and punt returner.

• At Indianapolis (11/29), saw action as a reserve at wide receiver and as a punt returner. Returned four punts for a career-high 52 yards with a long return of 17 yards.

• Against Cleveland (12/6), played as a reserve on special teams. Fair caught two punts as a returner.

• At Jacksonville (12/13), saw action as reserve at wide receiver and on special teams. Returned two punts for 13 yards.

• Against Detroit (12/20), missed the game while on reserve/COVID-19.

• At Green Bay (12/27), played as a reserve at wide receiver.

• At Houston (1/3), saw action as a reserve at wide receiver and on special teams in the Titans' division-clinching victory. Notched a tackle on a fake punt and posted a fair catch as a punt returner.

**2019 (8/1, 2/0 - Tennessee):** Played in eight games with a start at wide receiver and posted career-highs with nine receptions, 170 receiving yards and a touchdown. Returned a team-high 18 kickoffs for a team-best 403 yards. Also returned four punts for 45 yards. Collected four special teams tackles on coverage units. Was inactive for the regular season finale. Spent six weeks on the Titans' practice squad before being elevated to the active roster on Oct. 26. Appeared in two postseason contests and grabbed a 45-yard touchdown reception. Returned four kickoffs for 68 yards and one punt for nine yards. Was inactive for the wild card playoff game. Led the team in receiving yards twice (vs. KC, at BAL). Tied for the team lead in special teams tackles twice (vs. KC, at OAK). Made his first career start and collected his first career touchdown reception at Indianapolis (12/1/19). • Against Tampa Bay (10/27), saw his first action of the season as the kickoff returner and brought back one kickoff for 45 yards.

At Carolina (11/3), returned three kickoffs for 69 yards and snared two passes for 19 yards. Registered a special teams tackle on coverage units.
Against Kansas City (11/10), saw action as a reserve at wide receiver and snared one reception for 52 yards. Returned three kickoffs for 46 yards. Kickstarted the Titans' initial scoring drive with a diving 52-yard catch to the Kansas City 21-yard line in the second quarter. Collected a special teams tackle on coverage units.

• At Indianapolis (12/1), made his first career start at wide receiver and hauled in a 40-yard touchdown pass. Sealed the victory with a diving 40-yard touchdown catch on third-and-six late in the fourth quarter.

• Against New Orleans (12/22), played as a reserve at wide receiver and caught two passes for 32 yards. Returned four kickoffs for 83 yards and three punts for 37 yards. Registered a special teams tackle on coverage units.

• At Baltimore (1/11), made his playoff debut as a reserve at wide receiver and snared a 45-yard touchdown on his first career postseason catch. Returned one kickoff for seven yards with the hands team on the field. Increased the Titans lead to 7-0 with a leaping 45-yard touchdown grab early in the second quarter.

• At Kansas City (1/19), saw action as a reserve at wide receiver and as a return specialist. Brought back three kickoffs for 61 yards and one punt for nine yards.

**2018 (0/0 - New York Giants; 0/0 - Tennessee):** Spent time on the practice squads of the Giants and Titans.

**2017 (2/0 - New York Jets; 6/0 - New York Giants):** Appeared in a careerhigh eight games for both the New York Jets (2), and New York Giants (6). Caught one pass for 12 yards. Returned 18 punts for 99 yards and returned 14 kickoffs for 271 yards.

• Against Kansas City (11/19), made his first NFL reception for 12 yards. Also returned two punts for eight yards and one kickoff for six yards as a member of the Giants.

**2016** (4/0 - **Denver**): Spent the first 11 weeks of the season on the practice squad before being signed to the active roster and appearing in four games as a rookie. Returned 11 punts for 111 yards and a 10.1-yard average, as well as six kickoffs for 137 yards and a 22.8-yard average.

• At Kansas City (12/25), returned four kickoffs for 113 yards and a long of 40. Averaged 28.3 yards per return.

### COLLEGE:

• Appeared in 40 games with 23 starts over four seasons (2012-15) as a wide receiver and return specialist for Holy Cross. Totaled 155 receptions for 1,683 yards and 14 touchdowns. Also returned 62 punts for 464 yards and a score as well as 80 kickoffs for 1,809 yards and two touchdowns.

• As a senior (2015), played in all 11 games and made nine starts. Caught 74 passes for 978 yards and nine touchdowns. Earned first-team All-Patriot league honors as both a wide receiver and a return specialist.

• As a junior (2014), appeared in and started nine contests and totaled 38 receptions for 305 yards and two scores. His receptions ranked eighth in the Patriot League. Also returned 13 punts for 121 yards and eight kickoffs for 149 yards. Finished the season 24th in the nation in punt returns and 92nd in receptions.

• As a sophomore (2013), saw action in 10 games and started five. Posted 42 catches for 400 yards and three touchdowns and added 16 carries for 67 yards and a score. Ranked third on the team in receptions. Tallied a team-leading 26 kickoff returns for 548 yards and also returned nine punts for 32 yards. Finished the season with a team-best 1,047 all-purpose yards which also ranked sixth in the Patriot League and 72nd in the nation.

• As a freshman (2012), played in 10 games and returned 32 kickoffs for 777 yards (24.3 average) and one touchdown as well as 19 punts for 101 yards (5.3 average). Ranked first in the league in kickoff returns, seventh in punt returns, and eighth in all-purpose yards. Also ranked 35th in the nation in kickoff returns and 51st in punt returns. Earned first-team All-Patriot League honors and All-Eastern College Athletic Conference honors. Named to the New England Football Writers All-Star team and the College Sports Journal National All-Freshman team.

### **PERSONAL:**

• Attended Greater Atlanta Christian (Ga.) High School where he caught 30 passes for 511 yards (17.0 average) and nine touchdowns during his high school career.

• Son of Eric Raymond and Kim Ly.

• Has four brothers, Mason, Cornelius, Antonio and Kedar, and three sisters, Sydea, Madison and Ericca.

- Follow Raymond on Twitter and Instagram at @kalifraymond7.
- Born Kalif Raymond on Aug. 8, 1994 in Lawrenceville, Ga.

# KALIF RAYMOND'S OFFENSIVE GAME-BY-GAME

2016 Denver Broncos	RECEIVIN	G			RI	JSHIN	G			2019 Tei	nnes	see Tit	ans		R	ECEIVI	NG			RI	JSHIN	G		
Date Opp W/L P/S	No Yds	Avg	Lg	TD	Att	Yds	Avg	Lg	TD	Date		Орр	W/L	P/S	No	Yds	Avg	Lg	TD	Att	Yds	Avg	Lg	TD
Sept 8 Car W PS										Sept 8	0	Cle		PS										
Sept 18 Ind W PS										Sept 15		Ind		PS										
Sept 25 @ Cin W PS										Sept 19	0	Jax		PS										
Oct 2 @ TB W PS										Sept 29	0	Atl		PS										
Oct 9 Atl L PS										Oct 6	~	Buf		PS										
Oct 13 @ SD L PS										Oct 13	@	Den		PS										
Oct 24 Hou W PS										Oct 20		LAC		PS	•	•		•	•		•		•	<u> </u>
Oct 30 SD W PS										Oct 27	~	TB	W	р	0	0	-	0	0	0	0	-	0	0
Nov 6 @ Oak L PS										Nov 3	@	Car	L	р	2	19	9.5	14	0	0	0	-	0	0
Nov 13 @ NO W PS Nov 27 KC L PS										Nov 10 Nov 24		KC	W	р	1 1	52 14	52.0	52 14	0 0	0	0 -5	- -	0	0 0
	0 0	1	0	0	0	0		0	0	Dec 1	0	Jax	W	р S	1	40	14.0 40.0	40t	1		-5 0	-5.0	-5 0	0
	0 0		0	0	0	0	-	0	0	Dec 1 Dec 8	@ @	Ind Oak	W	p	1	40 11	40.0 11.0	401 11	0	0	0	-	0	0
Dec11 @ Ten L p Dec18 NE L IA	0 0	-	U	v		U	-	U	U	Dec 0 Dec 15	w	Hou	L	p	1	2	2.0	2	0		0	-	0	0
Dec 25 @ KC L p	0 0		0	0	0	0		0	0	Dec 13 Dec 22		NO	L	р р	2	32	16.0	23	0	0	0		0	0
Jan 1 Oak W p	0 0		0	Ő	0	0	-	0	0	Dec 29	@	Hou	Ŵ	IA	2	02	10.0	20	0	ľ	Ū		v	Ŭ
Totals 9-7 4/0	0 0	) -	0	0	0	0	-	0	0	Totals	0		9-7	8/1	9	170	18.9	52	1	1	-5	-5.0	-5	0
										Playoffs														
2017 N.Y. Jets/N.Y. Giants	RECEI	/ING			RI	JSHIN	G			Jan 4		NE	W	IA										
Date Opp W/L P/S	No Yds	Avg	Lg	TD	Att	Yds	Avg	Lg	TD	Jan 11	@	Bal	W	р	1	45	45.0	45t	1	0	0	-	0	0
Sept 10 @ Buf L p	0 0			0	0	0		0	0	Jan 19	0	KC	1	р	0	0	-	0	0	0	0	-	0	0
			-				-				w	NU												
Sept 17 @ Oak L p	0 0		-	0	0	0	-	0	0	Totals	w	NO	2-1	2/0	1		45.0	45t	1	0	0	-	0	0
Sept 17 @ Oak  L  p Sept 24  Mia  W PS	0 0	- (	- - n'e pra	0	0	0	- - 11			Totals	Ŭ				1	45	45.0			0	0			
Sept 17 @ Oak L p Sept 24 Mia W PS Signed by		- (	- n's pra	0	0	0	- - 11			Totals 2020 Ter	Ŭ	see Tit	ans	2/0	1 Ri	45 ECEIVI	45.0 NG	45t	1	0 RI	0 JSHINO		0	0
Sept 17 @ Oak L p Sept 24 Mia W PS Signed by Oct 15 @ Den W PS	0 0	- (	- - n's pra	0	0	0	- - 11			Totals 2020 Ter Date	nnes	see Tit Opp	ans W/L	2/0 P/S	1	45 ECEIVI	45.0	45t		0 RI	0		0	
Sept 17         @         Oak         L         p           Sept 24         Mia         W         PS         Signed by           Oct 15         @         Den         W         PS           Oct 22         Sea         L         PS	0 0	- (	- n's pra	0	0	0	- - 11			Totals 2020 Ter Date Sept 14	nnes	see Tit Opp Den	ans <u>W/L</u> W	<b>2/0</b> <b>P/S</b> p	1 RE No	45 ECEIVI Yds 0	45.0 NG	45t Lg	1 TD 0	0 RI Att	0 JSHINO Yds		0 Lg 0	0 TD 0
Sept 17         @         Oak         L         p           Sept 24         Mia         W         PS         Signed by           Oct 15         @         Den         W         PS           Oct 22         Sea         L         PS	0 0	- (	- n's pra	0	0	0	- - 11			Totals 2020 Ter Date	nnes	see Tit Opp	ans W/L	2/0 P/S	1 RE No 0	45 ECEIVI Yds	45.0 NG Avg -	<b>45t</b> Lg 0	1 TD	0 RI Att 0	0 JSHINO Yds 0	Avg -	0 Lg	0 TD
Sept 17         @         Oak         L         p           Sept 24         Mia         W         PS         Signed by           Oct 15         @         Den         W         PS           Oct 22         Sea         L         PS           Nov 5         LAR         L         PS	0 0	the tean	- n's prac 12	0	0	0	- - 11 -1.0			Totals 2020 Ter Date Sept 14 Sept 20	nnes @	<b>see Tit</b> Opp Den Jax	ans W/L W W	<b>2/0</b> <b>P/S</b> p S	1 RE No 0 0	45 ECEIVI Yds 0 0	45.0 NG Avg -	<b>45t</b> Lg 0	1 TD 0 0	0 RI Att 0 0	0 JSHINO Yds 0 0	Avg - -	0 Lg 0 0	0 TD 0 0
Sept 17         @         Oak         L         p           Sept 24         Mia         W         PS         Signed by           Oct 15         @         Den         W         PS           Oct 22         Sea         L         PS           Nov 5         LAR         L         PS           Nov 12         @         SF         L         PS           Nov 19         KC         W         p	0 C the Giants to 1 12 0 C	) - the tean 2 12.0 ) -	12 0	0 Ictice s 0 0	0 squad c	0 on Oct.		0 -1 0	0	Totals 2020 Ten Date Sept 14 Sept 20 Sept 27 Oct 13 Oct 18	nnes @	<b>see Tit</b> <b>Opp</b> Den Jax Min	ans W/L W W W	<b>2/0</b> P/S p S p	1 No 0 0 3 2 3	45 ECEIVI Yds 0 0 118	45.0 NG Avg - - 39.3	<b>45t</b> Lg 0 0 61	1 TD 0 0 0	0 RI Att 0 0 1	0 JSHINO Yds 0 0 -3	Avg - -	0 Lg 0 -3	<b>0</b> TD 0 0
Sept 17         @         Oak         L         p           Sept 24         Mia         W         PS         Signed by           Oct 15         @         Den         W         PS           Oct 22         Sea         L         PS           Nov 5         LAR         L         PS           Nov 12         @         SF         L         PS           Nov 19         KC         W         pS	0 C the Giants to 1 12	) - the tean 2 12.0 ) -	12 0 0	0 Ictice s 0 0 0	0 squad c	0 on Oct. -1		0 -1 0	0	Totals 2020 Ten Date Sept 14 Sept 20 Sept 27 Oct 13	nnes @ @	<b>see Tit</b> Opp Den Jax Min Buf Hou Pit	ans W/L W W W W	<b>2/0</b> <b>P/S</b> p S p S	1 No 0 3 2	45 ECEIVI Yds 0 0 118 26	45.0 NG Avg 39.3 13.0 10.7	<b>45t</b> <b>Lg</b> 0 0 61 20	1 TD 0 0 0 0	0 RI 0 0 1 0	0 JSHING Yds 0 -3 0 0 0 0	Avg - -	0 Lg 0 -3 0	0 TD 0 0 0 0
Sept 17         @         Oak         L         p           Sept 24         Mia         W         PS         Signed by           Oct 15         @         Den         W         PS           Oct 22         Sea         L         PS           Nov 5         LAR         L         PS           Nov 12         @         SF         L         PS           Nov 19         KC         W         p           Nov 23         @         Was         L         p           Dec 3         @         Oak         L         p	0 0 the Giants to 1 12 0 0 0 0 0 0	) - the tean (12.0 ) - ) -	12 0 0	0 Ictice s 0 0 0 0	0 squad c 1 0 0 0	0 on Oct. -1 0 0		0 -1 0 0	0 0 0 0 0 0	Totals           2020 Ter           Date           Sept 14           Sept 20           Sept 27           Oct 13           Oct 18           Oct 25           Nov 1	nnes @ @	see Tit Opp Den Jax Min Buf Hou Pit Cin	ans W/L W W W W U L L	<b>2/0</b> P/ <b>S</b> P S P S P	1 No 0 3 2 3 0 1	45 ECEIVI Yds 0 118 26 32 0 11	45.0 NG Avg - - 39.3 13.0	<b>45t</b> <b>Lg</b> 0 61 20 20 0 11	1 TD 0 0 0 0 0 0 0 0 0	0 RI 0 0 1 0 0 0 0 0 0	0 <b>JSHING</b> Yds 0 -3 0 0 0 0 0 0 0	Avg - -	0 Lg 0 -3 0 0 0 0 0	0 TD 0 0 0 0 0 0 0 0 0
Sept 17         @         Oak         L         p           Sept 24         Mia         W         PS         Signed by           Oct 15         @         Den         W         PS           Oct 22         Sea         L         PS           Nov 5         LAR         L         PS           Nov 12         @         SF         L         PS           Nov 19         KC         W         p           Dec 3         @         Oak         L         p           Dec 10         Dal         L         p           Dec 17         Phi         L         p	0 0 the Giants to 1 12 0 0 0 0	) - the tean (12.0 ) - ) -	12 0 0	0 Ictice s 0 0 0	0 squad c 1 0 0	0 on Oct. -1 0 0		0 -1 0	0 0 0 0	Totals           2020 Ter           Date           Sept 14           Sept 20           Oct 13           Oct 18           Oct 25           Nov 1           Nov 8	nnes @ @	see Tit Opp Den Jax Min Buf Hou Pit Cin Chi	ans W/L W W W W W L	<b>2/0</b> <b>P/S</b> p S p p p p p	1 No 0 0 3 2 3 0 1 0	45 CEIVI Yds 0 0 118 26 32 0 11 0	45.0 NG Avg 39.3 13.0 10.7	45t Lg 0 61 20 20 0 11 0	1 TD 0 0 0 0 0 0 0 0 0 0 0 0 0	0 RI 0 0 1 0 0 0 0 0 0 0	0 JSHINO Yds 0 -3 0 0 0 0 0 0 0 0 0 0 0 0 0	Avg - -	0 Lg 0 -3 0 0 0 0 0 0	0 TD 0 0 0 0 0 0 0 0 0 0 0 0 0
Sept 17         @         Oak         L         p           Sept 24         Mia         W         PS         Signed by           Oct 15         @         Den         W         PS           Oct 22         Sea         L         PS           Nov 5         LAR         L         PS           Nov 12         @         SF         L         PS           Nov 13         @         Was         L         p           Dec 3         @         Oak         L         p           Dec 10         Dal         L         p           Dec 17         Phi         L         p           Dec 24         @         Ari         L         IA	0 0 the Giants to 1 12 0 0 0 0 0 0 0 0	) - the tean (12.0 ) - (12.0 (12.0) (	12 0 0 0	0 Ictice s 0 0 0 0 0	0 squad c 1 0 0 0	0 on Oct. -1 0 0 0		-1 0 0 0	0 0 0 0 0 0	Totals           2020 Ter           Date           Sept 14           Sept 20           Sept 27           Oct 13           Oct 18           Oct 25           Nov 1           Nov 12	0 0 0 0	see Tit Opp Den Jax Min Buf Hou Pit Cin Chi Ind	ans WL W W W W L L W L	<b>2/0</b> P/S P S P P P P S	1 No 0 0 3 2 3 0 1 0 0	45 CEIVI Yds 0 118 26 32 0 111 0 0 0	45.0 NG Avg 39.3 13.0 10.7	<b>45t</b> <b>Lg</b> 0 0 61 20 20 0 11 0 0	1 TD 0 0 0 0 0 0 0 0 0 0 0 0 0	0 RI 0 0 1 0 0 0 0 0 0 0 0 0	0 <b>JSHING</b> Yds 0 -3 0 0 0 0 0 0 0 0 0 0 0 0 0	Avg - -	0 Lg 0 -3 0 0 0 0 0 0 0 0	0 TD 0 0 0 0 0 0 0 0 0 0 0 0 0
Sept 17         @         Oak         L         p           Sept 24         Mia         W         PS         Signed by           Oct 15         @         Den         W         PS           Oct 22         Sea         L         PS           Nov 5         LAR         L         PS           Nov 12         @         SF         L         PS           Nov 23         @         Was         L         p           Dec 3         @         Oak         L         p           Dec 17         Phi         L         p           Dec 17         Phi         L         p           Dec 24         @         Ari         L         IA           Dec 31         Was         W         p         P	0 0 the Giants to 1 12 0 0 0 0 0 0 0 0 0 0 0 0	) - the tean (12.0 (12.0 (12.0 (12.0)	12 0 0 0 0	0 Ictice s 0 0 0 0 0 0	0 squad c 1 0 0 0 0	0 on Oct. -1 0 0 0 0	-1.0	-1 0 0 0 0	0 0 0 0 0 0 0	Totals           2020 Ter           Date           Sept 14           Sept 20           Sept 27           Oct 13           Oct 13           Oct 25           Nov 1           Nov 8           Nov 12           Nov 22	nnes @ @ @	see Tit Opp Den Jax Min Buf Hou Pit Cin Chi Ind Bal	ans W/L W W W W L L W L W	<b>2/0</b> P/S P S P P P P S P P	1 No 0 0 3 2 3 0 1 0 0 0 0	45 <b>ECEIVI</b> Yds 0 0 118 26 32 0 111 0 0 0 0 0	45.0 NG Avg 39.3 13.0 10.7 - 11.0	45t Lg 0 0 61 20 0 0 11 0 0 0	1 TD 0 0 0 0 0 0 0 0 0 0 0 0 0	0 RI 0 0 1 0 0 0 0 0 0 0 0 0 0 0	0 Yds 0 -3 0 0 0 0 0 0 0 0 0 0 0 0 0	Avg - -	0 Lg 0 -3 0 0 0 0 0 0 0 0 0 0 0 0 0	0 TD 0 0 0 0 0 0 0 0 0 0 0 0 0
Sept 17         @         Oak         L         p           Sept 24         Mia         W         PS         Signed by           Oct 15         @         Den         W         PS           Oct 22         Sea         L         PS           Nov 5         LAR         L         PS           Nov 12         @         SF         L         PS           Nov 13         @         Was         L         p           Dec 3         @         Oak         L         p           Dec 10         Dal         L         p           Dec 17         Phi         L         p           Dec 24         @         Ari         L         IA	0 0 the Giants to 1 12 0 0 0 0 0 0 0 0	) - the tean (12.0 ) - ) - ) - ) -	12 0 0 0	0 Ictice s 0 0 0 0 0	0 squad c 1 0 0 0	0 on Oct. -1 0 0 0		-1 0 0 0	0 0 0 0 0 0	Totals           2020 Tel           Date           Sept 14           Sept 20           Sept 27           Oct 13           Oct 18           Oct 25           Nov 1           Nov 8           Nov 12           Nov 22           Nov 29	0 0 0 0	see Tit Opp Den Jax Min Buf Hou Pit Cin Chi Ind Bal Ind	ans W/L W W W W L L W L W W	<b>2/0</b> <b>P/S</b> p S p p p S p p p S p	1 No 0 0 3 2 3 0 1 0 0 0 0 0 0	45 CEIVI Yds 0 0 118 26 32 0 111 0 0 0 0 0 0 0	45.0 NG Avg 39.3 13.0 10.7 - 11.0 -	45t Lg 0 0 61 20 0 11 0 0 0 0 0 0 0 0 0 0 0 0 0	1 0 0 0 0 0 0 0 0 0 0 0 0 0 0 0 0	0 RI 0 0 1 0 0 0 0 0 0 0 0 0 0 0 0 0	0 Yds 0 -3 0 0 0 0 0 0 0 0 0 0 0 0 0	Avg - -	0 Lg 0 -3 0 0 0 0 0 0 0 0 0 0 0 0 0	0 TD 0 0 0 0 0 0 0 0 0 0 0 0 0
Sept 17         @         Oak         L         p           Sept 24         Mia         W         PS         Signed by           Oct 15         @         Den         W         PS           Oct 22         Sea         L         PS           Nov 5         LAR         L         PS           Nov 12         @         SF         L         PS           Nov 23         @         Was         L         p           Dec 3         @         Oak         L         p           Dec 17         Phi         L         p           Dec 17         Phi         L         p           Dec 24         @         Ari         L         IA           Dec 31         Was         W         p         P	0 0 the Giants to 1 12 0 0 0 0 0 0 0 0 0 0 0 0	) - the tean (12.0 (12.0 (12.0 (12.0)	12 0 0 0 0	0 Ictice s 0 0 0 0 0 0	0 squad c 1 0 0 0 0	0 on Oct. -1 0 0 0 0	-1.0	-1 0 0 0 0	0 0 0 0 0 0 0	Totals 2020 Tel Date Sept 14 Sept 20 Sept 27 Oct 13 Oct 18 Oct 25 Nov 1 Nov 8 Nov 12 Nov 22 Nov 29 Dec 6	0 0 0 0 0 0	see Tit Opp Den Jax Min Buf Hou Pit Cin Chi Ind Bal Ind Cle	ans W/L W W W W L L W L W L	<b>2/0</b> P/S P S P P P P S P P P P P	1 No 0 0 3 2 3 0 1 0 0 0 0 0 0 0 0	45 CCEIVI Yds 0 0 118 26 32 0 111 0 0 0 0 0 0 0 0 0 0 0 0 0	45.0 NG Avg 39.3 13.0 10.7 - 11.0 - -	45t Lg 0 0 61 20 0 0 11 0 0 0 0 0 0 0 0	1 TD 0 0 0 0 0 0 0 0 0 0 0 0 0	0 RI Att 0 0 0 0 0 0 0 0 0 0 0 0 0	0 JSHING Yds 0 0 -3 0 0 0 0 0 0 0 0 0 0 0 0 0	Avg - -	0 Lg 0 0 -3 0 0 0 0 0 0 0 0 0 0 0 0 0 0	0 TD 0 0 0 0 0 0 0 0 0 0 0 0 0
Sept 17         @         Oak         L         p           Sept 24         Mia         W         PS         Signed by           Oct 15         @         Den         W         PS           Oct 22         Sea         L         PS           Nov 5         LAR         L         PS           Nov 12         @         SF         L         PS           Nov 23         @         Was         L         p           Dec 3         @         Oak         L         p           Dec 17         Phi         L         p           Dec 17         Phi         L         p           Dec 24         @         Ari         L         IA           Dec 31         Was         W         p         P	0 0 the Giants to 1 12 0 0 0 0 0 0 0 0 0 0 0 0	) - the tean (12.0 ) - ) - ) - ) - ) -	12 0 0 0 0	0 Ictice s 0 0 0 0 0 0	0 squad c 1 0 0 0 0	0 on Oct. -1 0 0 0 0	-1.0	-1 0 0 0 0	0 0 0 0 0 0 0	Totals           2020 Tel           Date           Sept 14           Sept 27           Oct 13           Oct 18           Oct 25           Nov 1           Nov 22           Nov 22           Nov 29           Dec 6           Dec 13	nnes @ @ @	see Tit Opp Den Jax Min Buf Hou Pit Cin Chi Ind Bal Ind Cle Jax	ans W/L W W W U L L W W U W W U U W	<b>2/0</b> P/S P S P P P P S P P P P P	1 No 0 0 3 2 3 0 1 0 0 0 0 0 0	45 CEIVI Yds 0 0 118 26 32 0 111 0 0 0 0 0 0 0	45.0 NG Avg 39.3 13.0 10.7 - 11.0 - -	45t Lg 0 0 61 20 0 11 0 0 0 0 0 0 0 0 0 0 0 0 0	1 TD 0 0 0 0 0 0 0 0 0 0 0 0 0	0 RI 0 0 1 0 0 0 0 0 0 0 0 0 0 0 0 0	0 Yds 0 -3 0 0 0 0 0 0 0 0 0 0 0 0 0	Avg - -	0 Lg 0 -3 0 0 0 0 0 0 0 0 0 0 0 0 0	0 TD 0 0 0 0 0 0 0 0 0 0 0 0 0
Sept 17         @         Oak         L         p           Sept 24         Mia         W         PS         Signed by           Oct 15         @         Den         W         PS           Oct 22         Sea         L         PS           Nov 5         LAR         L         PS           Nov 12         @         SF         L         PS           Nov 23         @         Was         L         p           Dec 3         @         Oak         L         p           Dec 17         Phi         L         p           Dec 17         Phi         L         p           Dec 24         @         Ari         L         IA           Dec 31         Was         W         p         P	0 0 the Giants to 1 12 0 0 0 0 0 0 0 0 0 0 0 0	) - the tean (12.0 ) - ) - ) - ) - ) -	12 0 0 0 0	0 Ictice s 0 0 0 0 0 0	0 squad c 1 0 0 0 0	0 on Oct. -1 0 0 0 0	-1.0	-1 0 0 0 0	0 0 0 0 0 0 0	Totals 2020 Ter Date Sept 14 Sept 20 Sept 27 Oct 13 Oct 18 Oct 25 Nov 1 Nov 8 Nov 12 Nov 22 Nov 29 Dec 6 Dec 13 Dec 20	0 0 0 0 0 0 0 0	see Tit Opp Den Jax Min Buf Hou Pit Cin Chi Ind Bal Ind Cle Jax Det	ans W/L W W W U L L W W U W W W W W	2/0 P/S P S P P P P S P P P P R/C	1 No 0 0 3 2 3 0 1 0 0 0 0 0 0 0 0 0	45 CCEIVI 90 0 118 26 32 0 11 0 0 0 0 0 0 0 0 0 0 0 0	45.0 NG Avg 39.3 13.0 10.7 - 11.0 - -	45t Lg 0 61 20 0 11 0 0 0 0 0 0 0 0 0 0 0 0	1 <b>TD</b> 0 0 0 0 0 0 0 0 0 0 0 0 0	0 RI 0 0 1 0 0 0 0 0 0 0 0 0 0 0 0 0	0 yds 0 0 -3 0 0 0 0 0 0 0 0 0 0 0 0 0	Avg - -	0 0 -3 0 0 0 0 0 0 0 0 0 0 0 0 0 0 0 0	0 0 0 0 0 0 0 0 0 0 0 0 0 0 0 0 0 0
Sept 17         @         Oak         L         p           Sept 24         Mia         W         PS         Signed by           Oct 15         @         Den         W         PS           Oct 22         Sea         L         PS           Nov 5         LAR         L         PS           Nov 12         @         SF         L         PS           Nov 23         @         Was         L         p           Dec 3         @         Oak         L         p           Dec 17         Phi         L         p           Dec 17         Phi         L         p           Dec 24         @         Ari         L         IA           Dec 31         Was         W         p         P	0 0 the Giants to 1 12 0 0 0 0 0 0 0 0 0 0 0 0	) - the tean (12.0 ) - ) - ) - ) - ) -	12 0 0 0 0	0 Ictice s 0 0 0 0 0 0	0 squad c 1 0 0 0 0	0 on Oct. -1 0 0 0 0	-1.0	-1 0 0 0 0	0 0 0 0 0 0 0	Totals           2020 Ter           Date           Sept 14           Sept 27           Oct 13           Oct 25           Nov 1           Nov 8           Nov 22           Nov 29           Dec 6           Dec 13           Dec 20           Dec 27	0 0 0 0 0 0 0 0 0 0 0 0	see Tit Opp Den Jax Min Buf Hou Pit Cin Chi Ind Bal Ind Cle Jax Det GB	ans W/L W W W U U W W U W W U W W U U W U L	<b>2/0</b> <b>P/S</b> p p p p p p p R/C p	1 <b>RE</b> <b>No</b> 0 0 3 2 3 0 1 0 0 0 0 0 0 0 0 0 0 0 0 0	45 CECIVI Yds 0 0 118 26 32 0 111 0 0 0 0 0 0 0 0 0 0 0 0 0	45.0 NG Avg 39.3 13.0 10.7 - 11.0 - -	45t Lg 0 0 0 11 0 0 0 0 0 0 0 0 0 0 0 0 0	1 TD 0 0 0 0 0 0 0 0 0 0 0 0 0	0 RII 0 0 1 0 0 0 0 0 0 0 0 0 0 0 0 0	0 JSHINC Yds 0 0 -3 0 0 0 0 0 0 0 0 0 0 0 0 0	Avg - -	0 Lg 0 -3 0 0 0 0 0 0 0 0 0 0 0 0 0	0 TD 0 0 0 0 0 0 0 0 0 0 0 0 0
Sept 17         @         Oak         L         p           Sept 24         Mia         W         PS         Signed by           Oct 15         @         Den         W         PS           Oct 22         Sea         L         PS           Nov 5         LAR         L         PS           Nov 12         @         SF         L         PS           Nov 23         @         Was         L         p           Dec 3         @         Oak         L         p           Dec 17         Phi         L         p           Dec 17         Phi         L         p           Dec 24         @         Ari         L         IA           Dec 31         Was         W         p         P	0 0 the Giants to 1 12 0 0 0 0 0 0 0 0 0 0 0 0	) - the tean (12.0 ) - ) - ) - ) - ) -	12 0 0 0 0	0 Ictice s 0 0 0 0 0 0	0 squad c 1 0 0 0 0	0 on Oct. -1 0 0 0 0	-1.0	-1 0 0 0 0	0 0 0 0 0 0 0	Totals           2020 Ter           Date           Sept 14           Sept 27           Oct 13           Oct 25           Nov 1           Nov 8           Nov 22           Nov 29           Dec 6           Dec 13           Dec 20           Dec 27           Jan 3	0 0 0 0 0 0 0 0	see Tit Opp Den Jax Min Buf Hou Pit Cin Chi Ind Bal Ind Cle Jax Det	ans W/L W W W W L L W W W L W W	<b>2/0</b> <b>P/S</b> P S P P P P P P P P R/C P P	1 <b>Ref</b> <b>No</b> 0 0 3 2 3 0 1 0 0 0 0 0 0 0 0 0 0 0 0 0	45 FECEIVI Yds 0 0 118 26 32 0 111 0 0 0 0 0 0 0 0 0 0 0 0 0	45.0 NG Avg 39.3 13.0 10.7 - 11.0 - - - - - - - - - - - - - - - - - - -	45t Lg 0 0 61 20 0 0 11 0 0 0 0 0 0 0 0 0 0 0 0 0	1 <b>TD</b> 0 0 0 0 0 0 0 0 0 0 0 0 0	O           Att           0           1           0	0 JSHINC Yds 0 0 -3 0 0 0 0 0 0 0 0 0 0 0 0 0	Avg -3.0 - - - - - - - - - - - - - - - - - - -	0 Lg 0 -3 0 0 0 0 0 0 0 0 0 0 0 0 0	0 TD 0 0 0 0 0 0 0 0 0 0 0 0 0
Sept 17         @         Oak         L         p           Sept 24         Mia         W         PS         Signed by           Oct 15         @         Den         W         PS           Oct 22         Sea         L         PS           Nov 5         LAR         L         PS           Nov 12         @         SF         L         PS           Nov 23         @         Was         L         p           Dec 3         @         Oak         L         p           Dec 17         Phi         L         p           Dec 17         Phi         L         p           Dec 24         @         Ari         L         IA           Dec 31         Was         W         p         P	0 0 the Giants to 1 12 0 0 0 0 0 0 0 0 0 0 0 0	) - the tean (12.0 ) - ) - ) - ) - ) -	12 0 0 0 0	0 Ictice s 0 0 0 0 0 0	0 squad c 1 0 0 0 0	0 on Oct. -1 0 0 0 0	-1.0	-1 0 0 0 0	0 0 0 0 0 0 0	Totals           2020 Ter           Date           Sept 14           Sept 27           Oct 13           Oct 25           Nov 1           Nov 8           Nov 22           Nov 29           Dec 6           Dec 13           Dec 20           Dec 27	0 0 0 0 0 0 0 0 0 0 0 0	see Tit Opp Den Jax Min Buf Hou Pit Cin Chi Ind Bal Ind Cle Jax Det GB	ans W/L W W W U U W W U W W U W W U U W U L	<b>2/0</b> <b>P/S</b> P S P P P P P P P P R/C P P	1 <b>RE</b> <b>No</b> 0 0 3 2 3 0 1 0 0 0 0 0 0 0 0 0 0 0 0 0	45 FECEIVI Yds 0 0 118 26 32 0 111 0 0 0 0 0 0 0 0 0 0 0 0 0	45.0 NG Avg 39.3 13.0 10.7 - 11.0 - -	45t Lg 0 0 0 11 0 0 0 0 0 0 0 0 0 0 0 0 0	1 TD 0 0 0 0 0 0 0 0 0 0 0 0 0	0 RII 0 0 1 0 0 0 0 0 0 0 0 0 0 0 0 0	0 JSHINC Yds 0 0 -3 0 0 0 0 0 0 0 0 0 0 0 0 0	Avg - -	0 Lg 0 -3 0 0 0 0 0 0 0 0 0 0 0 0 0	0 TD 0 0 0 0 0 0 0 0 0 0 0 0 0

# KALIF RAYMOND'S RETURN GAME-BY-GAME

2016 Den	ver Bronce	os		PI	UNT F	RETURI	NS			K	CKOFI	F RETU	RNS		2019 Tenn	essee Tita	ans		Pl	JNT R	ETUR	NS			К	CKOF	F RETU	RNS	
Date	Орр	W-L	P/S	No	FC	Yds	Avg	Lg	TD	No	Yds	Avg	Lg	TD	Date	Opp	W-L	P/S				Avg	Lg	TD	1		Avg		TD
Sept 8	Car	W	PS				-	-				-	-		Sept 8	@ Cle	W	PS				Ū	Ū				Ū	Ū	_
Sept 18	Ind	W	PS												Sept 15	Ind	L	PS											
Sept 25	@ Cin	W	PS												Sept 19	@ Jax	Ĺ	PS											
Oct 2	@ TB	W	PS												Sept 29	@ Atl	Ŵ	PS											
Oct 9	Atl	L	PS												Oct 6	Buf	Ľ	PS											
Oct 13	@ SD	Ē	PS												Oct 13	@ Den	Ĺ	PS											
Oct 24	Hou	Ŵ	PS												Oct 13 Oct 20	LAC	Ŵ	PS											
Oct 30	SD	Ŵ	PS												Oct 20 Oct 27	TB	W		0	0	0		0	0	1	45	45.0	45	0
Nov 6	@ 0ak	L	PS															р	-	-	0	-			1 ·				
Nov 0 Nov 13		W	PS												Nov 3	@ Car	L	р	0	0	0	-	0	0	3	69	23.0	32	0
	@ NO														Nov 10	KC	W	р	0	0	0	-	0	0	3	46	15.3	19	0
Nov 27	KC	L	PS		•	40	40.0	~~	~		•			0	Nov 24	Jax	W	р	0	0	0	-	0	0	1	34	34.0	34	0
Dec 4	@ Jax	W	р	4	3	40	10.0	22	0	0	0	-	-	0	Dec 1	@ Ind	W	S	0	1	0	-	0	0	0	0	-	0	0
Dec 11	@ Ten	L	р	2	2	21	10.5	21	0	0	0	•	-	0	Dec 8	@ Oak	W	р	0	3	0	-	0	0	3	71	23.7	26	0
Dec 18	NE	L	IA												Dec 15	Hou	L	р	1	1	8	8.0	8	0	3	55	18.3	24	0
Dec 25	@ KC	L	р	1	2	0	0.0	0	0	4	113	28.3	40	0	Dec 22	NO	L	р	3	2	37	12.3	14	0	4	83	20.8	26	0
Jan 1	Oak	W	р	4	2	50	12.5	25	0	2	24	12.0	12	0	Dec 29	@ Hou	W	IA											
Totals		9-7	4/0	11	9	111	10.1	25	0	6	137	22.8	40	0	Totals		9-7	8/1	4	7	45	11.3	14	0	18	403	22.4	45	0
2047 N V	Jets/N.Y.	Ciantta				RETURI	NO			V	OVOE	F RETU	DNC		Playoffs Jan 4	@ NE	W	IA											
	. Jets/N.T. Opp		D/O					1	TD					TD	Jan 4 Jan 11	@ NE @ Bal	W		0	1	0		0	0	1	7	7.0	7	0
Date Cart 40			P/S	No	FC	Yds	Avg	Lg		No	Yds	Avg	Lg	TD			vv	р	0	1	-	-				•			
Sept 10	@ Buf	L	р	3	2	27	9.0	25	0	2	45	22.5	25	0	Jan 19	@ KC		p	1	1	9	9.0	9	0	3	61	20.3	22	0
Sept 17	@ Oak	L	р	2	1	11	5.5	11	0	1	40	40.0	40	0	Totals		2-1	2/0	1	2	9	9.0	9	0	4	68	17.0	22	0
Sept 24	Mia	W	PS ined by th	ne Giants	s to th	e team	's practi	ce squa	ad on (	Dct 11					2020 Tenn	essee Tit	ans		PI	JNT R	ETUR	NS			ĸ	CKOF	F RETU	RNS	
Oct 15	@ Den	W	PS			e team	o praou	oo oqui							Date	Opp	W-L	P/S		FC	Yds	Avg	La	TD	No	Yds	Avg	Lg	TD
Oct 22	Sea														Sept 14	@ Den	W	p	3	1	19	6.3	11	0	1	19	19.0	19	0
	000		P.5												Sept 20	Jax	Ŵ	S	1	0	0	0.0	0	Ő	3	52	17.3	23	õ
	ΙΔR	L	PS PS												1 · · ·			0		0	· ·			0					
Nov 5 Nov 12	LAR @ SE	L	PS												Sent 27		W	n	2	1	5		3		1				
Nov 12	@ SF	L	PS PS	2	1	0	4.0	Q	0	1	6	60	6	0	Sept 27 Oct 13	@ Min	W	p	2	1	5 40	2.5	3	•	1	30	30.0	30	0
Nov 12 Nov 19	@ SF KC	L L W	PS PS p	2	1	8	4.0	8	0	1	6	6.0	6	0	Oct 13	@ Min Buf	W	S	2	1 0 0	40	20.0	40	Ő	2	30 35	30.0 17.5	30 22	0
Nov 12 Nov 19 Nov 23	@ SF KC @ Was	L L W L	PS PS p p	2	1 2	8	4.0	8	0	0	0	-		0	Oct 13 Oct 18	@ Min Buf Hou	W W	S p	2 3	0	40 20	20.0 6.7	40 16	0 0	2	30 35 63	30.0 17.5 21.0	30 22 23	0 0
Nov 12 Nov 19 Nov 23 Dec 3	@ SF KC @ Was @ Oak	L L W L	PS PS p p p	2 2	0	8 10	4.0 5.0	8 8	0 0	0	0 32	- 16.0	- 18	0 0	Oct 13 Oct 18 Oct 25	@ Min Buf Hou Pit	W W L	S p p	2 3 1	0 1	40 20 5	20.0 6.7 5.0	40 16 5	0 0 0	2 3 3	30 35 63 43	30.0 17.5 21.0 14.3	30 22 23 23	0 0 0
Nov 12 Nov 19 Nov 23 Dec 3 Dec 10	@ SF KC @ Was @ Oak Dal	L W L L	PS PS p p p	2 2 1	0 0	8 10 -3	4.0 5.0 -3.0	8 8 -3	0 0 0	0 2 3	0 32 48	- 16.0 16.0	- 18 18	0 0 0	Oct 13 Oct 18 Oct 25 Nov 1	@ Min Buf Hou Pit @ Cin	W W L L	S p p p	2 3 1 1	0 1 0	40 20 5 3	20.0 6.7 5.0 3.0	40 16 5 3	0 0 0 0	2 3 3 1	30 35 63 43 19	30.0 17.5 21.0 14.3 19.0	30 22 23 23 19	0 0 0 0
Nov 12 Nov 19 Nov 23 Dec 3 Dec 10 Dec 17	@ SF KC @ Was @ Oak Dal Phi	L W L L L	PS PS p p p p	2 2	0	8 10	4.0 5.0	8 8	0 0	0	0 32	- 16.0	- 18	0 0	Oct 13 Oct 18 Oct 25 Nov 1 Nov 8	@ Min Buf Hou Pit @ Cin Chi	W W L L W	S p p p	2 3 1 1 3	0 1 0 2	40 20 5 3 49	20.0 6.7 5.0 3.0 16.3	40 16 5 3 21	0 0 0 0 0	2 3 3 1 1	30 35 63 43 19 14	30.0 17.5 21.0 14.3	30 22 23 23 19 14	0 0 0 0 0
Nov 12 Nov 19 Nov 23 Dec 3 Dec 10 Dec 17 Dec 24	@ SF KC @ Was @ Oak Dal Phi @ Ari	L W L L L L	PS PS P P P IA	2 2 1 1	0 0 0	8 10 -3 7	4.0 5.0 -3.0 7.0	8 8 -3 7	0 0 0 0	0 2 3 5	0 32 48 100	16.0 16.0 20.0	18 18 24	0 0 0 0	Oct 13 Oct 18 Oct 25 Nov 1 Nov 8 Nov 12	@ Min Buf Hou Pit @ Cin Chi Ind	W W L W L	S p p p S	2 3 1 1 3 1	0 1 0 2 0	40 20 5 3 49 2	20.0 6.7 5.0 3.0	40 16 5 3 21 2	0 0 0 0 0 0	2 3 3 1 1 0	30 35 63 43 19 14 0	30.0 17.5 21.0 14.3 19.0	30 22 23 23 19 14 0	0 0 0 0 0
Nov 12 Nov 19 Nov 23 Dec 3 Dec 10 Dec 17 Dec 24 Dec 31	@ SF KC @ Was @ Oak Dal Phi	L U U L L L U W	PS PS P P P IA P	2 2 1 1 5	0 0 0 3	8 10 -3 7 31	4.0 5.0 -3.0 7.0 6.2	8 -3 7 17	0 0 0 0	0 2 3 5 0	0 32 48 100	- 16.0 16.0 20.0	18 18 24	0 0 0 0	Oct 13 Oct 18 Oct 25 Nov 1 Nov 8 Nov 12 Nov 22	<ul> <li>@ Min Buf Hou Pit</li> <li>@ Cin Chi Ind</li> <li>@ Bal</li> </ul>	W W L W L W	S p p S p	2 3 1 3 1 3 1 0	0 1 0 2 0 2	40 20 5 3 49 2 0	20.0 6.7 5.0 3.0 16.3 2.0	40 16 5 3 21 2 0	0 0 0 0 0 0	2 3 3 1 1 0 0	30 35 63 43 19 14 0 0	30.0 17.5 21.0 14.3 19.0 14.0	30 22 23 19 14 0	0 0 0 0 0 0
Nov 12 Nov 19 Nov 23 Dec 3 Dec 10 Dec 17 Dec 24	@ SF KC @ Was @ Oak Dal Phi @ Ari	L W L L L L	PS PS P P P IA	2 2 1 1	0 0 0	8 10 -3 7	4.0 5.0 -3.0 7.0	8 8 -3 7	0 0 0 0	0 2 3 5	0 32 48 100	16.0 16.0 20.0	18 18 24	0 0 0 0	Oct 13 Oct 18 Oct 25 Nov 1 Nov 8 Nov 12 Nov 22 Nov 29	<ul> <li>@ Min Buf Hou Pit</li> <li>@ Cin Chi Ind</li> <li>@ Bal</li> <li>@ Ind</li> </ul>	W U L W L W W	S p p S p p	2 3 1 3 1 3 1 0 4	0 1 0 2 0 2 1	40 20 5 3 49 2 0 52	20.0 6.7 5.0 3.0 16.3	40 16 5 3 21 2 0 17	0 0 0 0 0 0 0 0 0	2 3 3 1 1 0 0 0	30 35 63 43 19 14 0 0	30.0 17.5 21.0 14.3 19.0 14.0	30 22 23 19 14 0 0	0 0 0 0 0 0 0 0
Nov 12 Nov 19 Nov 23 Dec 3 Dec 10 Dec 17 Dec 24 Dec 31	@ SF KC @ Was @ Oak Dal Phi @ Ari	L U U L L L U W	PS PS P P P IA P	2 2 1 1 5	0 0 0 3	8 10 -3 7 31	4.0 5.0 -3.0 7.0 6.2	8 -3 7 17	0 0 0 0	0 2 3 5 0	0 32 48 100	- 16.0 16.0 20.0	18 18 24	0 0 0 0	Oct 13 Oct 18 Oct 25 Nov 1 Nov 8 Nov 12 Nov 22 Nov 29 Dec 6	<ul> <li>@ Min Buf Hou Pit</li> <li>@ Cin Chi Ind</li> <li>@ Bal</li> <li>@ Ind Cle</li> </ul>	W L L W L W L	S P P P S P P P	2 3 1 3 1 0 4 0	0 1 0 2 0 2 1 2	40 20 5 3 49 2 0 52 0	20.0 6.7 5.0 3.0 16.3 2.0 - 13.0	40 16 5 3 21 2 0 17 0	0 0 0 0 0 0 0 0 0 0	2 3 3 1 1 0 0 0 0	30 35 63 43 19 14 0 0 0	30.0 17.5 21.0 14.3 19.0 14.0	30 22 23 19 14 0 0 0 0	0 0 0 0 0 0 0 0 0
Nov 12 Nov 19 Nov 23 Dec 3 Dec 10 Dec 17 Dec 24 Dec 31	@ SF KC @ Was @ Oak Dal Phi @ Ari	L U U L L L U W	PS PS P P P IA P	2 2 1 1 5	0 0 0 3	8 10 -3 7 31	4.0 5.0 -3.0 7.0 6.2	8 -3 7 17	0 0 0 0	0 2 3 5 0	0 32 48 100	- 16.0 16.0 20.0	18 18 24	0 0 0 0	Oct 13 Oct 18 Oct 25 Nov 1 Nov 8 Nov 12 Nov 22 Nov 29 Dec 6 Dec 13	<ul> <li>@ Min</li> <li>Buf</li> <li>Hou</li> <li>Pit</li> <li>@ Cin</li> <li>Chi</li> <li>Ind</li> <li>@ Bal</li> <li>@ Ind</li> <li>Cle</li> <li>@ Jax</li> </ul>	W L L W L W W L W	S p p S p p p	2 3 1 3 1 3 1 0 4	0 1 0 2 0 2 1	40 20 5 3 49 2 0 52	20.0 6.7 5.0 3.0 16.3 2.0	40 16 5 3 21 2 0 17	0 0 0 0 0 0 0 0 0	2 3 3 1 1 0 0 0	30 35 63 43 19 14 0 0	30.0 17.5 21.0 14.3 19.0 14.0	30 22 23 19 14 0 0	0 0 0 0 0 0 0 0
Nov 12 Nov 19 Nov 23 Dec 3 Dec 10 Dec 17 Dec 24 Dec 31	@ SF KC @ Was @ Oak Dal Phi @ Ari	L U U L L L U W	PS PS P P P IA P	2 2 1 1 5	0 0 0 3	8 10 -3 7 31	4.0 5.0 -3.0 7.0 6.2	8 -3 7 17	0 0 0 0	0 2 3 5 0	0 32 48 100	- 16.0 16.0 20.0	18 18 24	0 0 0 0	Oct 13 Oct 18 Oct 25 Nov 1 Nov 8 Nov 12 Nov 22 Nov 29 Dec 6 Dec 13 Dec 20	<ul> <li>@ Min Buf Hou Pit</li> <li>@ Cin Chi Ind</li> <li>@ Bal</li> <li>@ Ind Cle</li> <li>@ Jax Det</li> </ul>	W W L W W L W W W W	S P P P S P P P	2 3 1 3 1 0 4 0 2	0 1 0 2 0 2 1 2 0	40 20 5 3 49 2 0 52 0 13	20.0 6.7 5.0 3.0 16.3 2.0 - 13.0	40 16 5 3 21 2 0 17 0 13	0 0 0 0 0 0 0 0 0 0 0	2 3 3 1 1 0 0 0 0	30 35 63 43 19 14 0 0 0 0 0	30.0 17.5 21.0 14.3 19.0 14.0	30 22 23 19 14 0 0 0 0	0 0 0 0 0 0 0 0 0 0
Nov 12 Nov 19 Nov 23 Dec 3 Dec 10 Dec 17 Dec 24 Dec 31	@ SF KC @ Was @ Oak Dal Phi @ Ari	L U U L L L U W	PS PS P P P IA P	2 2 1 1 5	0 0 0 3	8 10 -3 7 31	4.0 5.0 -3.0 7.0 6.2	8 -3 7 17	0 0 0 0	0 2 3 5 0	0 32 48 100	- 16.0 16.0 20.0	18 18 24	0 0 0 0	Oct 13 Oct 18 Oct 25 Nov 1 Nov 8 Nov 12 Nov 22 Nov 29 Dec 6 Dec 13 Dec 20 Dec 27	<ul> <li>@ Min</li> <li>Buf</li> <li>Hou</li> <li>Pit</li> <li>@ Cin</li> <li>Chi</li> <li>Ind</li> <li>@ Bal</li> <li>@ Ind</li> <li>Cle</li> <li>@ Jax</li> </ul>	W W L L W L W W L W W L	S p p S p p p	2 3 1 1 3 1 0 4 0 2 0	0 1 0 2 0 2 1 2 0 0	40 20 5 3 49 2 0 52 0 13	20.0 6.7 5.0 3.0 16.3 2.0 - 13.0	40 16 5 3 21 2 0 17 0 13 0		2 3 3 1 1 0 0 0 0 0 0	30 35 63 43 19 14 0 0 0 0 0 0	30.0 17.5 21.0 14.3 19.0 14.0	30 22 23 19 14 0 0 0 0 0	0 0 0 0 0 0 0 0 0 0
Nov 12 Nov 19 Nov 23 Dec 3 Dec 10 Dec 17 Dec 24 Dec 31	@ SF KC @ Was @ Oak Dal Phi @ Ari	L U U L L L U W	PS PS P P P IA P	2 2 1 1 5	0 0 0 3	8 10 -3 7 31	4.0 5.0 -3.0 7.0 6.2	8 -3 7 17	0 0 0 0	0 2 3 5 0	0 32 48 100	- 16.0 16.0 20.0	18 18 24	0 0 0 0	Oct 13 Oct 18 Oct 25 Nov 1 Nov 8 Nov 12 Nov 22 Nov 29 Dec 6 Dec 13 Dec 20 Dec 27 Jan 3	<ul> <li>@ Min Buf Hou Pit</li> <li>@ Cin Chi Ind</li> <li>@ Bal</li> <li>@ Ind Cle</li> <li>@ Jax Det</li> </ul>	W L L W L W W L W W L W	S p p p S p p R/C p p	2 3 1 1 3 1 0 4 0 2 0 0	0 1 0 2 0 2 1 2 0 0 1	40 20 5 3 49 2 0 52 0 13 0 0 0	20.0 6.7 5.0 3.0 16.3 2.0 - 13.0 - 6.5	40 16 5 3 21 2 0 17 0 13 0 0		2 3 1 1 0 0 0 0 0 0 0	30 35 63 43 19 14 0 0 0 0 0 0 0 0	30.0 17.5 21.0 14.3 19.0 14.0 - - - -	30 22 23 19 14 0 0 0 0 0 0 0	0 0 0 0 0 0 0 0 0 0 0
Nov 12 Nov 19 Nov 23 Dec 3 Dec 10 Dec 17 Dec 24 Dec 31	@ SF KC @ Was @ Oak Dal Phi @ Ari	L U U L L L U W	PS PS P P P IA P	2 2 1 1 5	0 0 0 3	8 10 -3 7 31	4.0 5.0 -3.0 7.0 6.2	8 -3 7 17	0 0 0 0	0 2 3 5 0	0 32 48 100	- 16.0 16.0 20.0	18 18 24	0 0 0 0	Oct 13 Oct 18 Oct 25 Nov 1 Nov 8 Nov 12 Nov 22 Nov 29 Dec 6 Dec 13 Dec 20 Dec 27	<ul> <li>@ Min Buf Hou Pit</li> <li>@ Cin Chi Ind</li> <li>@ Bal</li> <li>@ Ind Cle</li> <li>@ Jax Det</li> <li>@ GB</li> </ul>	W W L L W L W W L W W L	S p p p S p p R/C p	2 3 1 1 3 1 0 4 0 2 0	0 1 0 2 0 2 1 2 0 0	40 20 5 3 49 2 0 52 0 13	20.0 6.7 5.0 3.0 16.3 2.0 - 13.0 - 6.5	40 16 5 3 21 2 0 17 0 13 0		2 3 3 1 1 0 0 0 0 0 0	30 35 63 43 19 14 0 0 0 0 0 0	30.0 17.5 21.0 14.3 19.0 14.0 - - - - -	30 22 23 19 14 0 0 0 0 0	0 0 0 0 0 0 0 0 0 0
Nov 12 Nov 19 Nov 23 Dec 3 Dec 10 Dec 17 Dec 24 Dec 31	@ SF KC @ Was @ Oak Dal Phi @ Ari	L U U L L L U W	PS PS P P P IA P	2 2 1 1 5	0 0 0 3	8 10 -3 7 31	4.0 5.0 -3.0 7.0 6.2	8 -3 7 17	0 0 0 0	0 2 3 5 0	0 32 48 100	- 16.0 16.0 20.0	18 18 24	0 0 0 0	Oct 13 Oct 18 Oct 25 Nov 1 Nov 8 Nov 12 Nov 22 Nov 29 Dec 6 Dec 13 Dec 20 Dec 27 Jan 3	<ul> <li>@ Min Buf Hou Pit</li> <li>@ Cin Chi Ind</li> <li>@ Bal</li> <li>@ Ind Cle</li> <li>@ Jax Det</li> <li>@ GB</li> </ul>	W L L W L W W L W W L W	S p p p S p p R/C p p	2 3 1 1 3 1 0 4 0 2 0 0	0 1 0 2 0 2 1 2 0 0 1	40 20 5 3 49 2 0 52 0 13 0 0 0	20.0 6.7 5.0 3.0 16.3 2.0 - 13.0 - 6.5	40 16 5 3 21 2 0 17 0 13 0 0		2 3 1 1 0 0 0 0 0 0 0	30 35 63 43 19 14 0 0 0 0 0 0 0 0	30.0 17.5 21.0 14.3 19.0 14.0 - - - -	30 22 23 19 14 0 0 0 0 0 0 0	0 0 0 0 0 0 0 0 0 0 0
Nov 12 Nov 19 Nov 23 Dec 3 Dec 10 Dec 17 Dec 24 Dec 31	@ SF KC @ Was @ Oak Dal Phi @ Ari	L U U L L L U W	PS PS P P P IA P	2 2 1 1 5	0 0 0 3	8 10 -3 7 31	4.0 5.0 -3.0 7.0 6.2	8 -3 7 17	0 0 0 0	0 2 3 5 0	0 32 48 100	- 16.0 16.0 20.0	18 18 24	0 0 0 0	Oct 13 Oct 18 Oct 25 Nov 1 Nov 8 Nov 12 Nov 22 Nov 29 Dec 6 Dec 13 Dec 20 Dec 27 Jan 3	<ul> <li>@ Min Buf Hou Pit</li> <li>@ Cin Chi Ind</li> <li>@ Bal</li> <li>@ Ind Cle</li> <li>@ Jax Det</li> <li>@ GB</li> </ul>	W L L W L W W L W W L W	S p p p S p p R/C p p	2 3 1 1 3 1 0 4 0 2 0 0	0 1 0 2 0 2 1 2 0 0 1	40 20 5 3 49 2 0 52 0 13 0 0 0	20.0 6.7 5.0 3.0 16.3 2.0 - 13.0 - 6.5	40 16 5 3 21 2 0 17 0 13 0 0		2 3 1 1 0 0 0 0 0 0 0	30 35 63 43 19 14 0 0 0 0 0 0 0 0	30.0 17.5 21.0 14.3 19.0 14.0 - - - -	30 22 23 19 14 0 0 0 0 0 0 0	0 0 0 0 0 0 0 0 0 0 0
Nov 12 Nov 19 Nov 23 Dec 3 Dec 10 Dec 17 Dec 24 Dec 31	@ SF KC @ Was @ Oak Dal Phi @ Ari	L U U L L L U W	PS PS P P P IA P	2 2 1 1 5	0 0 0 3	8 10 -3 7 31	4.0 5.0 -3.0 7.0 6.2	8 -3 7 17	0 0 0 0	0 2 3 5 0	0 32 48 100	- 16.0 16.0 20.0	18 18 24	0 0 0 0	Oct 13 Oct 18 Oct 25 Nov 1 Nov 8 Nov 12 Nov 22 Nov 29 Dec 6 Dec 13 Dec 20 Dec 27 Jan 3	<ul> <li>@ Min Buf Hou Pit</li> <li>@ Cin Chi Ind</li> <li>@ Bal</li> <li>@ Ind Cle</li> <li>@ Jax Det</li> <li>@ GB</li> </ul>	W L L W L W W L W W L W	S p p p S p p R/C p p	2 3 1 1 3 1 0 4 0 2 0 0	0 1 0 2 0 2 1 2 0 0 1	40 20 5 3 49 2 0 52 0 13 0 0 0	20.0 6.7 5.0 3.0 16.3 2.0 - 13.0 - 6.5	40 16 5 3 21 2 0 17 0 13 0 0		2 3 1 1 0 0 0 0 0 0 0	30 35 63 43 19 14 0 0 0 0 0 0 0 0	30.0 17.5 21.0 14.3 19.0 14.0 - - - -	30 22 23 19 14 0 0 0 0 0 0 0	0 0 0 0 0 0 0 0 0 0 0

				KALI	F RAY	MONE	D'S NF	<b>FL STA</b>	TISTIC	S			
REGU	LAR SEASON				REC	EIVING				RUSH	ING		
Year	Team	GP	GS	No	Yds	Avg	Lg	TD	Att	Yds	Avg	Lg	TD
2016	Denver	4	0	0	0	-	Ō	0	0	0	-	Ō	0
2017	NYJ/NYG	8	0	1	12	12.0	12	0	1	-1	-1.0	-1	0
2018	Tenn/NYG				Pi	ractice So	quad						
2019	Tennessee	8	1	9	170	18.9	52	1	1	-5	-5.0	-5	0
2020	Tennessee	15	3	9	187	20.8	61	0	1	-3	-3.0	-3	0
NFL T	otals	35	4	19	369	19.4	61	1	3	-9	-3.0	-1	0
REGU	LAR SEASON		PL	JNT RET	URNS			KIC	KOFF RE	TURNS			
Year	Team	No	FC	Yds	Avg	Lg	TD	No	Yds	Avg	Lg	TD	
2016	Denver	11	9	111	10.1	25	0	6	137	22.8	40	0	
2017	NYJ/NYG	18	9	99	5.5	25	0	14	271	19.4	40	0	
2018	Tenn/NYG				Pi	ractice So	quad						
2019	Tennessee	4	7	45	11.3	14	0	18	403	22.4	45	0	
2020	Tennessee	23	11	208	9.0	40	0	15	275	18.3	30	0	
NFL T	otals	56	36	463	8.3	40	0	53	1,086	20.5	45	0	
PLAY						EIVING				RUSH	ING		
Year	Team	GP	GS	No	Yds	Avg	Lg	TD	Att	Yds	Avg	Lg	TD
<u>2019</u>	Tennessee	2	0	1	45	45.0	45t	1	0	0	-	0	0
NFL T	otals	2	0	1	45	45.0	45t	1	0	0	-	0	0
PLAY				JNT RET					KOFF RE		_		
Year	Team	No	FC	Yds	Avg	Lg	TD	No	Yds	Avg	Lg	TD	
<u>2019</u>	Tennessee	1	2	9	9.0	9	0	4	68	17.0	22	0	
NFL T	otals	1	2	9	9.0	9	0	4	68	17.0	22	0	

### **Single-Game Highs**

Receptions - **3 (Twice, last vs. Houston 10/18/20)** Receiving Yards - **118 at Minnesota (9/27/20)** Long Reception - **61 at Minnesota (9/27/20)** Touchdown Receptions - 1 at Indianapolis (12/1/19) Kickoff Returns - 5 vs. Philadelphia (12/17/17) Kick Return Yards - 113 at Kansas City (12/25/16) Kickoff Return Long - 45 vs. Tampa Bay (10/27/19) Punt Returns - 5 vs. Washington (12/31/17) Punt Return Yards - **52 at Indianapolis (11/29/20)** Punt Return Long - **40 vs. Buffalo (10/13/20)** 

### **Additional Statistics**

Special Teams Tackles - 4 (2019), 1 (2020) Misc. Tackles - 1 (2020) Tackles - 1 (2020)

### **Playoff Single-Game Highs**

Receptions - 1 at Baltimore (1/11/20) Receiving Yards - 45 at Baltimore (1/11/20) Long Reception - 45t at Baltimore (1/11/20) Touchdown Receptions - 1 at Baltimore (1/11/20) Kickoff Returns - 3 at Kansas City (1/19/20) Kick Return Yards - 61 at Kansas City (1/19/20) Kickoff Return Long - 22 at Kansas City (1/19/20) Punt Returns - 1 at Kansas City (1/19/20) Punt Return Yards - 9 at Kansas City (1/19/20) Punt Return Long - 9 at Kansas City (1/19/20)



7 REED

OUTSIDE LINEBACKER • 6'3" • 254 LBS • COLLEGE: ARIZONA ACQUIRED: FREE AGENT - 2020 • NFL EXPERIENCE (NFL/TITANS): 10/1 HOMETOWN: SABINO, ARIZ. GAMES PLAYED/GAMES STARTED: 131/87 (PLAYOFFS: 9/5)

**PRO:** The Titans signed free agent Brooks Reed to the practice squad during Week 12 of the 2020 season to provide depth and veteran experience to the outside linebacking corps. The 6-foot-3-inch, 254-pounder has appeared in 129 career games with 86 starts over 10 seasons with the Houston Texans (2011-14), Atlanta Falcons (2015-18) and Arizona Cardinals (2019). His career totals include 273 tackles, 22.5 sacks, 55 quarterback pressures, 36 tackles for loss, one interception, three forced fumbles and two fumble recoveries. The Sabino, Ariz., native was originally drafted by the Texans in the second round (42nd overall) of the 2011 NFL Draft.

### **TITANS TIDBITS:**

Reed's brother, Lucas, played tight end at Mexico. He signed with the Denver Broncos as a rookie free agent following the 2013 NFL Draft.
 As a rookie in 2011, set a Texans rookie franchise record with six sacks.
 CAREER TRANSACTIONS:
 The Sabino, Ariz., native was originally drafted by the Houston Texans in the second round (42nd overall) of the 2011 NFL Draft.
 Signed by the Atlanta Falcons as a free agent on March 10, 2015.
 Waived by the Falcons on Feb. 7, 2019.
 Signed by the Arizona Cardinals on Feb. 9, 2019.
 Signed by the A Titans to the team's practice squad on Nov. 30, 2020.

• Signed by the Titans to the team's practice squad on Nov. 30, 2020.

• Activated from the practice squad to the active roster standard elevation on Dec. 19, 2020.

• Activated from the practice squad to the active roster standard elevation on Dec. 26, 2020.

• Activated from the practice squad to the active roster COVID-19 replacement on Jan. 2, 2021.

### **SEASON RECAPS:**

**2020 (2/1 - Tennessee):** Has tied for the team lead in sacks once in 2020 (at HOU). Has tied for the team lead in special teams tackles once in 2020 (at HOU).

• Against Detroit (12/20), was inactive.

• At Green Bay (12/27), made his Titans debut as a starter at outside linebacker and registered a tackle.

• At Houston (1/3), played as a reserve at outside linebacker and notched two tackles, including a sack and a quarterback pressure in the Titans' division-clinching victory. Collected a special teams tackle on coverage units. Dropped Deshaun Watson for a seven-yard sack in the second quarter.

**2019 (9/0 - Arizona):** Saw action in nine contests before being placed on injured reserve. Posted four tackles, one sack, one quarterback pressure, one tackle for loss and three special teams stops on the season.

• At New York Giants (10/20), tallied two tackles, one sack, one quarterback pressure, one tackle for loss and one special teams stop.

**2018** (16/8 - Atlanta): Appeared in all 16 games for the second consecutive season and the fifth time in his career. Made eight starts and finished the season with an active streak of 46 consecutive games played in the regular season. Totaled 24 tackles, one sack, four quarterback pressures and one forced fumble.

• At Pittsburgh (10/7), posted six tackles and one quarterback pressure.

 Against Tampa Bay (10/14), notched one tackle, one sack and one quarterback pressure.

2017 (16/14, 2/0 - Atlanta): Played in all 16 games and made 14 starts

for the Falcons. Recorded 39 tackles, four sacks, seven quarterback pressures, six tackles for loss and two special teams tackles. Saw action in both postseason contests and notched three tackles and one quarterback pressure.

• At Chicago (9/10), tallied five tackles, tied a career high with two sacks, two quarterback pressures and a career-best three tackles for loss. With the Bears facing a fourth-and-goal from the Atlanta five-yard line, sacked Bears QB Mike Glennon for a nine-yard loss to seal the victory.

• Against Buffalo (10/1), tied his career-high with seven tackles, and added one sack, one quarterback pressure and two tackles for loss.

• Against Dallas (11/12), recorded three tackles, one sack, one quarterback pressure and one tackle for loss. On fourth-and-six in the fourth quarter, sacked Cowboys QB Dak Prescott for an 11-yard loss.

• At Philadelphia in the Divisional Round (1/13/18), posted three tackles and a quarterback pressure.

**2016 (15/7, 3/1 - Atlanta):** Started seven of 15 games played and posted 21 tackles, two sacks, seven quarterback pressures, two tackles for loss, one pass defensed, one forced fumble and a career-high four special teams stops on the season. Was inactive Week 2 due to injury. Appeared in all three postseason games with one start and recorded seven tackles, one sack, one quarterback pressure and two tackles for loss.

• Against San Diego (10/23), recorded three tackles, one sack, one quarterback pressure and one tackle for loss.

• At Tampa Bay (11/3), tallied a season-high four tackles and one quarterback pressure.

• At Carolina (12/24), posted three tackles, a half sack, and a season-high two quarterback pressures.

• Against Seattle in the Divisional Round (1/14/17), started at defensive end and totaled three tackles, one sack, one tackle for loss and a quarterback pressure.

• Against New England in Super Bowl LI (2/5/17), notched three tackles and a tackle for loss.

2015 (13/5 - Atlanta): Appeared in 13 games and made five starts in his first season with the Falcons. Posted 17 tackles, two quarterback pressures and two tackles for loss. Was inactive for three games due to injury.
At San Francisco (11/8), posted a season-high five tackles.

**2014 (16/13 - Houston):** Saw action in all 16 games for the second consecutive season and made 13 starts. Tallied 41 tackles, three sacks, 10 quarterback pressures, five tackles for loss, one interception and four passes defensed.

• Against Washington (9/7), tallied five tackles, one sack, three quarterback pressures and one tackle for loss.

• At Oakland (9/14), caught his first career interception for five yards.

• At Cleveland (11/16), posted three tackles, one sack, one quarterback pressure and one tackle for loss.

• At Jacksonville (12/7), recorded a season-high five tackles, one sack, one quarterback pressure, one tackle for loss and a pass defensed.

• Against Jacksonville (12/28), totaled three tackles, one quarterback pressure, one tackle for loss and a career-high two passes defensed.

**2013 (16/6 - Houston):** Started all 16 games and set career highs in tackles (56) and tackles for loss (nine). Also amassed three sacks and six quarterback pressures.

• At Baltimore (9/22), tied his career-high with seven tackles and had one tackle for loss.

• Against Seattle (9/29), posted four tackles, one sack, one quarterback pressure and one tackle for loss.

• At Jacksonville (12/5), tallied three tackles, one sack, one quarterback pressure and one tackle for loss.

• At Indianapolis (12/15), notched three tackles, one sack, one quarterback pressure and one tackle for loss.

**2012** (12/12, 2/2 - Houston): Appeared in 12 games and made 12 starts. Was inactive for three contests due to injury. Recorded 27 tackles, 2.5 sacks, seven quarterback pressures, four tackles for loss, three passes defensed and one forced fumble. Started both postseason games and amassed six tackles, 1.5 sacks and two quarterback pressures.

• At N.Y. Jets (10/8), recorded two tackles, one sack, one quarterback pressure, one pass defensed and one forced fumble. Strip-sacked Jets QB Mark Sanchez and the ball was recovered by New York.

 Against Cincinnati on Wild Card Weekend (1/5/13), posted three tackles, one sack and one guarterback pressure.

• At Baltimore in the Divisional Round (1/15/13), tallied three tackles, one half sack and one quarterback pressure.

**2011 (16/11, 2/2 - Houston):** Saw action in all 16 games and made 11 starts as a rookie. Recorded 44 tackles, a rookie franchise-record six sacks, 11 quarterback pressures, seven tackles for loss, three passes defensed and two fumble recoveries. Started both postseason contests and tallied 13 tackles, 3.5 sacks, three quarterback pressures, two tackles for loss and a forced fumble.

 At Baltimore (10/16), made his first career start and finished with six tackles, one quarterback pressure and a pass defensed.

• At Tennessee (10/23), posted four tackles, his first career sack, one quarterback pressure and one tackle for loss.

• Against Jacksonville (10/30), recorded four tackles, one sack, one quarterback pressure and one tackle for loss.

• Against Cleveland (11/6), tallied five tackles, a career-high two sacks, three quarterback pressures and two tackles for loss. It was his first multi-sack game.

• At Tampa Bay (11/13), notched at least one sack for the fourth consecutive game. Added two tackles, one quarterback pressure, one tackle for loss and one pass defensed.

• At Jacksonville (11/27), posted a sack for the fifth consecutive game. Added four tackles, one quarterback pressure and one tackle for loss.

• At Cincinnati (12/11), tallied three tackles, one tackle for loss and his first career fumble recovery.

• Against Cincinnati on Wild Card Weekend (1/7/12), made his postseason debut and finished with five tackles, one sack, one quarterback pressure and one tackle for loss.

• At Baltimore in the Divisional Round (1/15/12), recored eight tackles, 2.5 sacks, two quarterback pressures, one tackle for loss and one forced fumble.

### COLLEGE:

• Appeared in 34 games and made 45 starts over four seasons (2007-10) at Arizona. Totaled 114 tackles, 17.0 sacks, 25 tackles for loss, four passes defensed and four forced fumbles for the Wildcats. Switched to defensive end after playing his freshman season at H-back.

• As a senior (2010), started all 13 games and tallied a career-best 47 tackles, 6.5 sacks, 10 tackles for loss, two passes defensed and one forced fumble. Earned first team All-Pac-10 honors.

• As a junior (2009), appeared in 10 games and made eight starts. Recorded 23 tackles and 2.0 sacls.

• As a sophomore (2008), started all 13 games in his first full season playing defensive end. Totaled 38 tackles, a team-high 8.0 sacks, 9.5 tackles for loss, two passes defensed and three forced fumbles. Garnered All-Pac-10 honorable mention honors.

• As a redshirt freshman (2007), after beginning the season as an H-back, switched to defensive end and saw action in the final nine games. Posted seven tackles and one half sack.

• Redshirted in 2006.

• Majored in geography at Arizona.

### **PERSONAL:**

• Attended Sabino (Ariz.) High School where he earned Tucson Citizen first team All-3A-4A and Arizona Daily Star first team All-Southern Arizona honors as a senior defensive lineman in 2005.

• As a junior in 2004, earned first team all-league, honorable mention allstate, and Arizona Daily Star All-Southern Arizona honors as a running back.

· Son of Bob Reed and Kathleen Knight.

• Has one brother, Lucas, and one sister, Katie.

• Follow Reed on Instagram and Twitter @brooksreed50.

• Born Brooks Reed on Feb. 28, 1987 in Sabino, Ariz.

# **BROOKS REED'S DEFENSIVE GAME-BY-GAME**

BRUUNS REED'S DEFI	INSIVE GAME-BI-GAME
2011 Houston Texans	Nov 2 Phi L S 1 1 0 0.0 0.0 0 0 0 0 0 0 0 0 0 0
Date Opp W/L P/S Tot Solo Asst Sk - Yds QBP TFL Int - Yds -TD PD FF FR - Yds SpT	Nov 16 @ Cle W S 3 2 1 1.0 7.0 1 1 0 0 0 0 0 0 0 0 0 0
Sept 11 Ind W p 0 0 0 0.0 0.0 0 0 0 0 0 0 0 0 0 0 0 0	Nov 23 Cin L S 3 1 2 0.0 0.0 0 0 0 0 0 0 0 0 0 0
Sept 18 @ Mia W p 0 0 0 0.0 0.0 0 0 0 0 0 0 0 0 0 0 0 0	
	Dec7 @ Jax W S 5 5 0 1.0 0.0 1 1 0 0 0 1 0 0 0 0
	Dec 14 @ Ind L S 1 0 1 0.0 0.0 1 0 0 0 0 0 0 0 0 0
Oct9 Oak L p 4 3 1 0.0 0.0 2 0 0 0 0 0 0 0 0 0	Dec 21 Bal W S 4 3 1 0.0 0.0 0 1 0 0 0 0 0 0 0
Oct 16 @ Bal L S 6 3 3 0.0 0.0 1 0 0 0 1 0 0 0 0	Dec 28 Jax W p 3 1 2 0.0 0.0 1 1 0 0 0 2 0 0 0 0
Oct 23 @ Ten W S 4 4 0 1.0 9.0 1 1 0 0 0 0 0 0 0 0 0 0 0 0 0 0 0 0 0	Totals 9-7 16/13 41 25 16 3.0 19.0 10 5 0 0 0 4 0 0 0 0
Oct 30 Jax W S 4 3 1 1.0 7.0 1 1 0 0 0 0 0 0 0 0	
Nov 6 Cle W S 5 4 1 2.0 9.0 3 2 0 0 0 0 0 0 0	2015 Atlanta Falcons
Nov 13 @ TB W S 2 1 1 1.0 10.0 1 1 0 0 0 1 0 0 0 0	Date Opp W/L P/S Tot Solo Asst Sk - Yds QBP TFL Int - Yds -TD PD FF FR - Yds SpT
Nov 27 @ Jax W S 4 2 2 1.0 1.0 1 1 0 0 0 0 0 0 0 0	Sept 14 Phi W IA
Dec 4 Atl W S 5 3 2 0.0 0.0 0 0 0 0 0 0 0 0 0 0	Sept 20 @ NYG W IA
Dec 11 @ Cin W S 3 2 1 0.0 0.0 0 1 0 0 0 0 1 0 0	Sept 27 @ Dal W IA
Dec 18 Car L S 2 1 1 0.0 0.0 0 0 0 0 0 0 0 0 0 0	Oct 4 Hou W S 2 2 0 0.0 0.0 0 1 0 0 0 0 0 0 0
Dec 22 @ Ind L S 3 3 0 0.0 0.0 1 0 0 0 1 0 1 0 0	Oct 11 Was W p 0 0 0 0.0 0.0 1 0 0 0 0 0 0 0 0
Jan 1 Ten LS 1 1 0 0.0 0.0 0 0 0 0 0 0 0 0 0 0 0	Oct 15 @ NOLS 2 0 2 0.0 0.0 0 0 0 0 0 0 0 0 0
Totals 10-6 16/11 44 30 14 6.0 36.0 11 7 0 0 0 3 0 2 0 1	Oct 25 @ Ten W p 1 0 1 0.0 0.0 0 0 0 0 0 0 0 0 0
Playoffs	Nov 1 TB L S 1 1 0 0.0 0.0 0 0 0 0 0 0 0 0 0 0
Jan 7 Cin W S 5 3 2 1.0 9.0 1 1 0 0 0 0 0 0 0	Nov 8 @ SF L S 5 3 2 0.0 0.0 0 0 0 0 0 0 0 0 0
Jan 15 @ Bal L S 8 6 2 2.5 14.0 2 1 0 0 0 1 0 0 0	Nov 22 Ind L S 1 0 1 0.0 0.0 1 0 0 0 0 0 0 0 0
Totals 1-1 2/2 13 9 4 3.5 23.0 3 2 0 0 0 0 1 0 0 0	Nov 29 Min L p 0 0 0.0 0.0 0 0 0 0 0 0 0 0 0 0
	Dec6 @ TB L p 1 1 0 0.0 0.0 0 0 0 0 0 0 0 0 0
2012 Houston Texans	Dec 13 @ Car L p 0 0 0 0.0 0.0 0 0 0 0 0 0 0 0 0
Date Opp W/L P/S Tot Solo Asst Sk - Yds QBP TFL Int - Yds -TD PD FF FR - Yds SpT	Dec 20 @ Jax W p 1 1 0 0.0 0.0 0 0 0 0 0 0 0 0 0
Sept 9 Mia W S 2 1 1 0.0 0.0 0 0 0 0 0 0 0 0 0	Dec 27 Car W p 0 0 0 0.0 0.0 0 0 0 0 0 0 0 0 0 0
Sept 16 @ Jax W S 1 1 0 1.0 9.0 2 1 0 0 0 0 0 0 0	Jan 3 NO L p 3 2 1 0.0 0.0 0 1 0 0 0 0 0 0 0
Sept 23 @ Den W S 2 0 2 0.5 2.5 1 0 0 0 1 0 0 0 0	Totals 8-8 13/5 17 10 7 0.0 0.0 2 2 0 0 0 0 0 0 0
Sept 30 Ten W S 3 2 1 0.0 0.0 0 0 0 0 1 0 0 0 0	
Oct8 @ NYJW S 2 2 0 1.0 0.0 1 0 0 0 1 1 0 0 0	2016 Atlanta Falcons
Oct 14 GB L S 4 2 2 0.0 0.0 2 0 0 0 0 0 0 0 0	Date Opp W/L P/S Tot Solo Asst Sk - Yds QBP TFL Int - Yds -TD PD FF FR - Yds SpT
Oct 21 Bal W S 3 3 0 0.0 0.0 0 0 0 0 0 0 0 0 0 0	Sept 11 TB L p 0 0 0 0.0 0.0 0 0 0 0 0 0 0 0 0
Nov 4 Buf W S 2 2 0 0.0 0.0 0 0 0 0 0 0 0 0 0 0	Sept 18 @ Oak W IA
Nov11 @ Chi W S 2 1 1 0.0 0.0 0 0 0 0 0 0 0 0 0	Sept 26 @ NO W S 0 0 0.0 0.0 0 0 0 0 0 0 0 0 0 0
Nov 18 Jax W S 2 1 1 0.0 0.0 1 1 0 0 0 0 0 0 0	Oct2 Car W p 1 1 0 0.0 0.0 1 0 0 0 0 0 0 0 0
Nov 22 @ Det W S 0 0 0.0 0.0 0 0 0 0 0 0 0 0 0 0	Oct 9 @ Den W S 2 2 0 0.0 0.0 0 0 0 0 0 0 0 0 1
Dec 2 @ Ten W IA	Oct 16 @ Sea L p 2 2 0 0.0 0.0 0 0 0 0 0 1 0 0 0
Dec 10 @ NE L IA	Oct 23 SD L S 3 3 0 1.0 5.0 1 1 0 0 0 0 0 0 0
Dec 16 Ind W IA	Oct 30         GB         W         S         1         1         0         0.0         0
Dec 23 Min L S 4 4 0 0.0 0.0 0 2 0 0 0 0 0 0 0	Nov 3 @ TB W p 4 2 2 0.0 0.0 1 0 0 0 0 0 0 0 0
Dec 30 @ Ind L IA	Nov 13 @ Phi L p 0 0 0 0.0 0 0 0 0 0 0 0 0 0 0 0
Totals 12-4 12/12 27 19 8 2.5 11.5 7 4 0 0 0 3 1 0 0 0	Nov 27 Ari W S 1 0 1 0.5 3.5 1 0 0 0 0 0 0 0 0 0 0
Playoffs	
Jan 5 Cin W S 3 3 0 1.0 0.0 1 0 0 0 0 0 0 0 0	
Jan 15 @ Bal L S 3 1 2 0.5 4.5 1 0 0 0 0 0 0 0 0 0 0	Dec 11         @LAR         W         S         2         1         1         0.0         1         1         0         0         0         0         1         1         0         0         0         0         1         1         0         0         0         0         1         1         0         0         1         0         0         1         1         0         0         1         1         0         0         1         1         0         0         1         1         0         0         1         1         0         1         0         1         1         0         1         0         0         1         1         0         1         0         1         1         0         1         1         0         1         1         0 <th< td=""></th<>
Jain 15         U         J         U         J         U         J         U </td <td></td>	
	Dec 24 @ Car W p 3 1 2 0.5 3.5 2 0 0 0 0 0 0 0 0 0 1 Jan 1 NO W p 0 0 0 0.0 0.0 0 0 0 0 0 0 0 0 0 0 0 0
2013 Houston Texans	Jain 1         NO         W         p         0 </td
Date Opp W/L P/S Tot Solo Asst Sk - Yds QBP TFL Int - Yds -TD PD FF FR - Yds SpT	Playoffs
Sept 9 @ SD W S 1 1 0 0.0 0.0 0 0 0 0 0 0 0 0 0 0 0 0	Jan 14 Sea W S 3 3 0 1.0 7.0 1 1 0 0 0 0 0 0 0
Sept 15 Ten W S 3 3 0 0.0 0.0 0 2 0 0 0 0 0 0 0 0	
Sept 22 @ Bal L S 7 3 4 0.0 0.0 0 1 0 0 0 0 0 0 0 0 0 0	
Sept 29 Sea L S 4 3 1 1.0 10.0 1 1 0 0 0 0 0 0 0 0 0	Feb 5         NE         L         p         3         2         1         0.0         0         1         0<
Oct 6         @ SF         L         S         3         2         0.0         0.0         1         0 </td <td></td>	
Oct 0         000         1         0 </td <td>2017 Atlanta Falcons</td>	2017 Atlanta Falcons
Oct 20 @KC L S 3 3 0 0.0 0.0 0 0 0 0 0 0 0 0 0 0 0 0 0	Date Opp W/L P/S Tot Solo Asst Sk - Yds QBP TFL Int - Yds -TD PD FF FR - Yds SpT
Nov 3         Ind         L         S         0 </td <td>Sept 10 @ Chi W S 5 5 0 2.0 21.0 2 3 0 0 0 0 0 0 0 0</td>	Sept 10 @ Chi W S 5 5 0 2.0 21.0 2 3 0 0 0 0 0 0 0 0
Nov 10 @ Ari L S 6 6 0 0.0 0.0 1 0 0 0 0 0 0 0 0 0 0	
Nov 17 Oak L S 2 2 0 0.0 0.0 0 0 0 0 0 0 0 0 0 0 0 0 0	Sept 17         GB         W         p         0         0         0.0         0.0         0 <t< td=""></t<>
Nov 24 Jax L S 3 2 1 0.0 0.0 0 1 0 0 0 0 0 0 0 0 0 0 0	Oct1         Buf         L         S         Z         Z         0
Dec1 NE L S 2 1 1 0.0 0.0 0 0 0 0 0 0 0 0 0 0 0 0 0 0	
Dec 1 NE L S 2 1 1 0.0 0.0 0 0 0 0 0 0 0 0 0 0 0 0 0 0	
Dec 15 @ Ind L S 3 3 0 1.0 1.0 1 1 0 0 0 0 0 0 0 0 0 0	
Dec 22 Den L S 4 2 2 0.0 0.0 0 0 0 0 0 0 0 0 0 0 0 0 0 0	8
	Nov 12 Dal W S 3 3 0 1.0 11.0 1 1 0 0 0 0 0 0 0 0 0 0 0 0
Totals 2-14 16/16 56 43 13 3.0 17.0 6 9 0 0 0 0 0 0 0 0	Nov 20 @ Sea W S 0 0 0 0.0 0 0 0 0 0 0 0 0 0 0 0 0 0 0
2014 Houston Texans	Nov 26         TB         W         S         2         1         1         0.0         0
Date Opp W/L P/S Tot Solo Asst Sk - Yds QBP TFL Int - Yds -TD PD FF FR - Yds SpT	Dec 3 Min L S 1 0 1 0.0 0.0 0 0 0 0 0 0 0 0 1 Dec 7 NO W S 3 2 1 0.0 0.0 0 0 0 0 0 0 0 0 0 0 0
Date         Opp         Will         P/S         Tot Sold Assi         Sk         Tot Sold Assi         Sk <th< td=""><td></td></th<>	
Sept 14 @ Oak W S 0 0 0 0.0 0.0 0 0 1 5 0 1 0 0 0 0 0	Dec 18 @ TB W S 2 1 1 0.0 0.0 1 0 0 0 0 0 0 0 1
	Dec 24 @ NO L S 4 2 2 0.0 0.0 0 0 0 0 0 0 0 0 0 0 0 0 0 0
	Dec 31 Car W S 2 1 1 0.0 0.0 0 0 0 0 0 0 0 0 0 0 0 0 0 0
	Totals 10-6 16/4 39 22 17 4.0 41.0 7 6 0 0 0 0 0 0 0 2
Oct 5 @ Dal L S 2 1 1 0.0 0.0 1 0 0 0 0 0 0 0 0 0 0 0 0 0	Playoffs
Oct 9 Ind L S 3 1 2 0.0 0.0 1 0 0 0 0 0 0 0 0 0 0 0 0 0 0 0	Jan 6 @ LAR W p 0 0 0 0.0 0.0 0 0 0 0 0 0 0 0 0 0 0 0
Oct 20 @ Pit L p 3 2 1 0.0 0.0 0 0 0 0 0 0 0 0 0 0 0 0 0 0 0	Jan 13 @ Phi L p 3 3 0 0.0 0.0 1 0 0 0 0 0 0 0 0 0
Oct 26 @ Ten W S 1 0 1 0.0 0.0 0 0 0 0 0 0 0 0 0 0	Totals 1-1 2/0 3 3 0 0.0 0.0 1 0 0 0 0 0 0 0 0

## **BROOKS REED'S DEFENSIVE GAME-BY-GAME CONT.**

2018 Atla	anta Falc	ons																
Date	Орр	W/L	P/S	Tot S	Solo A	sst	Sk	- Yds	QBP	TFL	Int -	Yds -	TD	PD	FF	FR	Yds	SpT
Sept 6	@ Phi	L	р	1	0	1	0.0	0.0	0	0	0	0	0	0	0	0	0	0
Sept 16	Car	W	р	1	0	1	0.0	0.0	0	0	0	0	0	0	0	0	0	0
Sept 23	NO	L	S	0	0	0	0.0	0.0	0	0	0	0	0	0	0	0	0	0
Sept 30	Cin	L	р	1	1	0	0.0	0.0	0	0	0	0	0	0	0	0	0	0
Oct 7	@ Pit	L	S	6	5	1	0.0	0.0	1	0	0	0	0	0	0	0	0	0
Oct 14	TB	W	р	1	1	0	1.0	0.0	1	0	0	0	0	0	0	0	0	0
Oct 22	NYG	W	р	3	0	3	0.0	0.0	0	0	0	0	0	0	0	0	0	0
Nov 4	@ Was	W	р	0	0	0	0.0	0.0	1	0	0	0	0	0	0	0	0	0
Nov 11	@ Cle	L	S	2	2	0	0.0	0.0	0	0	0	0	0	0	1	0	0	0
Nov 18	Dal	L	S	1	0	1	0.0	0.0	1	0	0	0	0	0	0	0	0	0
Nov 22	@ NO	L	S	4	4	0	0.0	0.0	0	0	0	0	0	0	0	0	0	0
Dec 2	Bal	L	р	2	2	0	0.0	0.0	0	0	0	0	0	0	0	0	0	0
Dec 9	@ GB	L	р	1	0	1	0.0	0.0	0	0	0	0	0	0	0	0	0	0
Dec 16	Ari	W	S	1	1	0	0.0	0.0	0	0	0	0	0	0	0	0	0	0
Dec 23	@ Car	W	S	0	0	0	0.0	0.0	0	0	0	0	0	0	0	0	0	0
Dec 30	@ TB	W	S	0	0	0	0.0	0.0	0	0	0	0	0	0	0	0	0	0
Totals		7-9	16/8	24	16	8	1.0	0.0	4	0	0	0	0	0	1	0	0	0

2019 Ari	zona Car	dinals	5															
Date	Орр	W/L	P/S	Tot S	Solo A	sst	Sk	- Yds	QBP	TFL	Int -	Yds -1	٢D	PD	FF	FR-	Yds	SpT
Sept 8	Det	Т	р	1	1	0	0.0	0.0	0	0	0	0	0	0	0	0	0	0
Sept 15	@ Bal	L	р	0	0	0	0.0	0.0	0	0	0	0	0	0	0	0	0	0
Sept 22	Car	L	р	0	0	0	0.0	0.0	0	0	0	0	0	0	0	0	0	1
Sept 29	Sea	L	р	0	0	0	0.0	0.0	0	0	0	0	0	0	0	0	0	0
Oct 6	@ Cin	W	р	1	1	0	0.0	0.0	0	0	0	0	0	0	0	0	0	0
Oct 13	Atl	W	р	0	0	0	0.0	0.0	0	0	0	0	0	0	0	0	0	1
Oct 20	@ NYG	W	р	2	1	1	1.0	5.0	1	1	0	0	0	0	0	0	0	1
Oct 27	@ NO	L	р	0	0	0	0.0	0.0	0	0	0	0	0	0	0	0	0	0
Oct 31	SF	L	р	0	0	0	0.0	0.0	0	0	0	0	0	0	0	0	0	0
Nov 10	@ TB	L	IR															
Nov 17	@ SF	L	IR															
Dec 1	LAR	L	IR															
Dec 8	Pit	L	IR															
Dec 15	Cle	W	IR															
Dec 22	@ Sea	W	IR															
Dec 29	@ LAR	L	IR															
Totals	1	5-10-'	1 9/0	4	3	1	1.0	5.0	1	1	0	0	0	0	0	0	0	3
2020 Tei	nnessee 1	Titans	6															
Date	Орр	W/L	P/S	Tot S	Solo A	sst	Sk	- Yds	QBP	TFL	Int -	Yds -1	٢D	PD	FF	FR-	Yds	SpT
Nov 29	@ Ind	W	PS															
Dec 6	Cle	L	PS															
Dec 13	@ Jax	W	PS															
Dec 20	Det	W	IA															
Dec 27	@ GB	L	S	1	1	0	0.0	0.0	0	0	0	0	0	0	0	0	0	0
Jan 3	@ Hou	W	р	2	1	1	1.0	7.0	1	1	0	0	0	0	0	0	0	1
Totals	_	4-2	2/1	3	2	1	1.0	7.0	1	1	0	0	0	0	0	0	0	1

## **BROOKS REED'S NFL STATISTICS**

REGU	LAR SEASON	1		ТАС	KLES						INT	ERCE	ΡΤΙΟ	NS		FUN	BLE	S	
Year	Team	GP	GS	Tot	Solo	Asst	Sk	Yds	QBP	TFL	No	Yds	Lg	TD	PD	FF	FR	Yds	SpT
2011	Houston	16	11	44	30	14	6.0	36.0	11	7	0	0	Õ	0	3	0	2	0	1
2012	Houston	12	12	27	19	8	2.5	11.5	7	4	0	0	0	0	3	1	0	0	0
2013	Houston	16	16	56	43	13	3.0	17.0	6	9	0	0	0	0	0	0	0	0	0
2014	Houston	16	13	41	25	16	3.0	19.0	10	5	1	5	5	0	4	0	0	0	0
2015	Atlanta	13	5	17	10	7	0.0	0.0	2	2	0	0	0	0	0	0	0	0	0
2016	Atlanta	15	7	21	14	7	2.0	12.0	7	2	0	0	0	0	1	1	0	0	4
2017	Atlanta	16	14	39	22	17	4.0	41.0	7	6	0	0	0	0	0	0	0	0	2
2018	Atlanta	16	8	24	16	8	1.0	0.0	4	0	0	0	0	0	0	1	0	0	0
2019	Arizona	9	0	4	3	1	1.0	5.0	1	1	0	0	0	0	0	0	0	0	3
2020	Tennessee	2	1	3	2	1	1.0	7.0	1	1	0	0	0	0	0	0	0	0	1
NFL T	otals	131	87	276	184	92	23.5	148.5	56	37	1	5	5	0	11	3	2	0	11

PLAY	OFFS			TAC	KLES						INT	ERCE	ΡΤΙΟ	NS		FUN	BLE:	S	
Year	Team	GP	GS	Tot	Solo	Asst	Sk	Yds	QBP	TFL	No	Yds	Lg	TD	PD	FF	FR	Yds	SpT
2011	Houston	2	2	13	9	4	3.5	23.0	3	2	0	0	Õ	0	0	1	0	0	0
2012	Houston	2	2	6	4	2	1.5	4.5	2	0	0	0	0	0	0	0	0	0	0
2016	Atlanta	3	1	7	6	1	1.0	7.0	1	2	0	0	0	0	0	0	0	0	0
2017	Atlanta	2	0	3	3	0	0.0	0.0	1	0	0	0	0	0	0	0	0	0	0
NFL T	otals	9	5	29	22	7	6.0	34.5	7	4	0	0	0	0	0	1	0	0	0

#### Single-Game Highs

Tackles - 7 (Twice, last vs. Buffalo 10/1/17) Sacks - 2 (Twice, last at Chicago 9/10/17) Interceptions - 1 at Oakland (9/14/14) Forced Fumbles - 1 (Three times, last at Cleveland 11/11/18) Fumble Recovery - 1 (Twice, last at Indianapolis 12/22/11) Tackles for Loss - 3 at Chicago (9/10/17) Passes Defensed - 2 vs. Jacksonville (12/28/14)

#### **Playoff Single-Game Highs**

Tackles - 8 at Baltimore (1/15/12)

Sacks - 2.5 at Baltimore (1/15/12)

Forced Fumbles - 1 at Baltimore (1/15/12)

Tackles for Loss - 1 (Four times, last vs. New England 2/5/17)



## 

OUTSIDE LINEBACKER • 6'3" • 250 LBS • COLLEGE: SAM HOUSTON STATE ACQUIRED: FREE AGENT - 2019 • NFL EXPERIENCE (NFL/TITANS): 2/2 HOMETOWN: SAN ANTONIO, TEXAS GAMES PLAYED/GAMES STARTED: 11/1 (PLAYOFFS: 3/0)

**PRO:** The Titans signed Derick Roberson as a rookie free agent following the 2019 NFL Draft. The 6-foot-3-inch, 250-pounder appeared in six games, including all three postseason contests as a rookie in 2019 and posted three sacks. He appeared in 32 games over three seasons at Sam Houston State after transferring from Texas following his redshirt freshman campaign. Roberson led the FCS and tied a single-season school record with 15 sacks as a senior. During his college career, Roberson posted 129 tackles, 25 sacks, eight passes defensed and eight forced fumbles.

#### CAREER HIGHLIGHTS:

 In 2019, Roberson played as a reserve outside linebacker in three regular season games as a rookie and collected three sacks, including two of Drew Brees.

#### **TITANS TIDBITS:**

• Roberson enjoys painting on and designing sneakers and cleats.

• Roberson is unsure how many tattoos he has at this point, but he has drawn and designed some of the ones he has inked on his body.

#### CAREER TRANSACTIONS:

• The San Antonio, Texas, native was signed by the Titans as a rookie free agent on May 10, 2019.

• Waived by the Titans on Aug. 31, 2019 and signed to the team's practice squad a day later.

• Signed by the Titans to their active roster from the practice squad on Oct. 19, 2019.

• Waived by the Titans on Oct. 22, 2019 and signed to the team's practice squad two days later.

• Signed by the Titans to their active roster from the practice squad on Nov. 26, 2019.

#### **SEASON RECAPS:**

**2020 (8/1):** Has tied for the team lead in quarterback pressures once at 2020 (at BAL). Has led the team in special teams tackles once in 2020 (at IND). Made his first career NFL start at Baltimore (11/22/20).

• At Denver (9/14), was inactive.

• Against Jacksonville (9/20), was inactive.

- At Minnesota (9/27), was inactive.
- Against Buffalo (10/13), was inactive.

• Against Houston (10/18), made his season debut as a reserve at outside linebacker.

• Against Pittsburgh (10/25), was inactive.

• At Cincinnati (11/1), was inactive.

• Against Chicago (11/8), returned to the lineup as a reserve at outside linebacker and tallied three tackles, a quarterback pressure and a pass defensed. Notched a special teams tackle on coverage units. Batted down a pass intended at the line of scrimmage that was intended for Darnell Mooney late in the third quarter.

• Against Indianapolis (11/12), played as a reserve at outside linebacker.

• At Baltimore (11/22), made his first career start at outside linebacker and totaled a tackle and a quarterback pressure.

• At Indianapolis (11/29), saw action as a reserve at outside linebacker and recorded a quarterback pressure. Led the team with two special teams tackles on coverage units.

 Against Cleveland (12/6), played as a reserve at outside linebacker and tallied a tackle.

• At Jacksonville (12/13), saw action as a reserve at outside linebacker and notched a quarterback pressure.

· Against Detroit (12/20), played as a reserve at outside linebacker and

produced a tackle and a forced fumble. Forced a T.J. Hockenson fumble that was recovered by Jeffery Simmons in the third quarter.

• At Green Bay (12/27), was inactive.

• At Houston (1/3), was inactive.

**2019** (3/0, 3/0): Saw action as a reserve in three games during his rookie campaign and collected four tackles, including three sacks. Notched a special teams tackle on coverage units. Was inactive for three games. Spent the first six weeks on the Titans' practice squad before being elevated to the active roster in Week 7. Spent Weeks 8-12 on the practice squad before being signed to the active roster prior to Week 13. Played in all three postseason contests and posted two tackles, three quarterback pressures, a stop for loss and two special teams tackles. Led or tied for the team lead in sacks twice in 2019 (vs. NO, at HOU). Tied for the team lead in special teams tackles twice in 2019 (vs. HOU, at KC). Played in his first career NFL contest against Houston (12/15/19).

• Against Houston (12/15), made his NFL debut as a reserve on special teams and collected a tackle on coverage units.

• Against New Orleans (12/22), played as a reserve at outside linebacker and produced two sacks. Collected his first career sack by dropping Drew Brees for a seven-yard loss on third-and-18 in the first quarter. Shot up the middle and sacked Brees for an eight-yard loss on third-and-10 in the final quarter. Became the first Titans rookie with two or more sacks in a game since linebacker Avery Williamson accomplished the feat as a rookie against the Pittsburgh Steelers on Nov. 17, 2014.

• At Houston (12/29), saw action as a reserve at outside linebacker and recorded two tackles, including a sack. Halted a Texans' first quarter drive by sacking A.J. McCarron for an eight-yard loss on third-and-four.

• At New England (1/4), played as a reserve at outside linebacker in his postseason debut and posted a tackle for loss. Halted a Patriots' drive by stuffing James White for a four-yard loss on a third-and-15 screen pass in the third quarter.

• At Baltimore (1/11), saw action as a reserve at outside linebacker and recorded a tackle and a quarterback pressure.

• At Kansas City (1/19), played as a reserve at outside linebacker and registered two quarterback pressures. Tied for the team lead with two special teams tackles on coverage units.

#### COLLEGE:

• As a senior (2018), appeared in 11 games with seven starts at Sam Houston State and recorded 68 tackles, 20.5 tackles for loss, 15 sacks, two passes defensed and five forced fumbles.

• As a junior (2017), started 13 contests for Sam Houston State and tallied 40 tackles, eight tackles for loss, 4.5 sacks, five passes defensed, one interception and one forced fumble.

• As a sophomore (2016), saw action in eight games for Sam Houston State after transferring from Texas following the 2015 season. Totaled 15 tackles, 3.5 sacks, one pass defensed and one forced fumble.

• As a redshirt freshman (2015), appeared in 10 games at Texas and registered six tackles, two sacks and one forced fumble.

• Redshirted at Texas in 2014.

#### **PERSONAL:**

• Attended Brennan (Texas) High School where he was named 4A Defensive Player of the Year and First-Team All-State by the Associated Press as a senior.

Chosen as the All-Area Defensive Player of the Year by San Antonio Express-News. Ranked as the No. 9 defensive end and No. 57 overall

player by Scout.com and as the No. 8 defensive end and No. 78 overall player by ESPN.

• Tallied 111 tackles, 39 tackles for loss, 20 sacks, four passes defensed, one forced fumble and three fumble recoveries as a senior.

- Follow Roberson on Twitter @DerickJRoberson.
- Born Derick Roberson on Nov. 15, 1995 in San Antonio, Texas.

							)E	RI(	CK	R	OE	3E	R	S	0	N	S	D	F	N	SIV	Έ	G	AN	ΛE	-B	Y-	GA	M	2								
2019 Ter	nessee	Titans																	202	0 Ten	inessee 1	itans	5															
Date	Орр	W/L	P/S	Tot S	iolo A	sst	Sk	- Yds	QBP	TFL	Int - `	Yds -	TD F	D	FF I	FR - `	/ds S	SpT	Dat				P/S	Tot	Solo	Asst	Sk	- Yds	QBP	TFL	. In	t - Yd	s -TD	PD	FF	FR-	/ds \$	SpT
Sept 8	@ Cle	W	PS																Sep	t 14	@ Den	W	IA															
Sept 15	Ind	L	PS																Sec	t 20	Jax	W	IA															
Sept 19	@ Jax	L	PS																Sec	t 27	@ Min	W	IA															
Sept 29	@ Atl	W	PS																Oct		Buf	W	IA															
Oct 6	Buf	L	PS																Oct	18	Hou	W	р	0	0	0	0.0	0.0	0	C	) (	)	0 0	0	0	0	0	0
Oct 13	@ Den	L	PS																Oct	25	Pit	L	IÅ															
Oct 20	LAC	W	IA																Nov	1	@ Cin	L	IA															
Oct 27	TB	W	PS																Nov	8	Chi	W	p	3	2	1	0.0	0.0	1	C	) (	)	0 0	1	0	0	0	1
Nov 3	@ Car	L	PS																Nov	12	Ind	L	p	0	0	0	0.0	0.0	0	C	) (	)	0 0	0	0	0	0	0
Nov 10	ĸc	W	PS																Nov		@ Bal	W	Ś	1	1	0	0.0	0.0	1	C	) (	)	0 0	0	0	0	0	0
Nov 24	Jax	W	PS																No	29	@ Ind	W	p	0	0	0	0.0	0.0	1	C	) (	)	0 0	0	0	0	0	2
Dec 1	@ Ind	W	IA																Dec		Cle	L	p	1	1	0	0.0	0.0	0	C	) (	)	0 0	0	0	0	0	0
Dec 8	@ Oak	W	IA																Dec	:13	@ Jax	W	g	0	0	0	0.0	0.0	1	C	) (	)	0 0	0	0	0	0	0
Dec 15	Hou	L	р	0	0	0	0.0	0.0	0	0	0	0	0	0	0	0	0	1	Dec	20	Det	W	p	1	0	1	0.0	0.0	0	C	) (	)	0 0	0	1	0	0	0
Dec 22	NO	L	p	2	2	0	2.0	15.0	0	0	0	0	0	0	0	0	0	0	Dec	27	@ GB	L	IA															
Dec 29	@ Hou	W	p	2	2	0	1.0	8.0	0	0	0	0	0	0	0	0	0	0	Jan		@ Hou	W	IA															
Totals		9-7	3/0	4	4	0	3.0	23.0	0	0	0	0	0	0	0	0	0	1	Tot	als		11-5	8/1	6	4	2	0.0	0.0	4	0	) (	)	0 0	1	1	0	0	3
Playoffs																																						
Jan 4	@ NE	W	р	1	1	0	0.0	0.0	0	1	0	0	0	0	0	0	0	0																				
Jan 11	@ Bal	W	p	1	1	0	0.0	0.0	1	0	0	0	0	0	0	0	0	0																				
Jan 19	@ KC	L	р	0	0	0	0.0	0.0	2	0	0	0	0	0	0	0	0	2																				
Totals	Ŭ	2-1	3/0	2	2	0	0.0	0.0	3	1	0	0	0	0	0	0	0	2																				
																			•																			

<b>DERICK R</b>	OBERSON'S NFL	STATISTICS

REGU	LAR SEASON	I		ТАС	KLES						INT	ERCE	ΡΤΙΟ	NS		FUN	BLE	S	
Year	Team	GP	GS	Tot	Solo	Asst	Sk	Yds	QBP	TFL	No	Yds	Lg	TD	PD	FF	FR	Yds	SpT
2019	Tennessee	3	0	4	4	0	3.0	23.0	0	0	0	0	Õ	0	0	0	0	0	1
2020	Tennessee	8	1	6	4	2	0.0	0.0	4	0	0	0	0	0	1	1	0	0	0
NFL T	otals	11	1	10	8	2	3.0	23.0	4	0	0	0	0	0	1	1	0	0	0


PLAY	OFFS			TAC	KLES						INT	ERCE	ΡΤΙΟ	NS		FUN	<b>IBLE</b>	S	
Year	Team	GP	GS	Tot	Solo	Asst	Sk	Yds	QBP	TFL	No	Yds	Lg	TD	PD	FF	FR	Yds	SpT
2019	Tennessee	3	0	2	2	0	0.0	0.0	3	1	0	0	Ō	0	0	0	0	0	2
NFL T	otals	3	0	2	2	0	0.0	0.0	3	1	0	0	0	0	0	0	0	0	2

#### Single-Game Highs

Tackles - 2 (Twice, last at Houston 12/29/19) Sacks - 2 vs. New Orleans (12/22/19) Forced Fumble - 1 vs. Detroit (12/20/20) Pass Defensed - 1 vs. Chicago (11/8/20) Special Teams Tackles - 2 at Indianapolis (11/29/20)

#### Playoff Single-Game Highs

Tackles - 1 (Twice, last at Baltimore 1/11/20) Tackles For Loss - 1 at New England (1/4/20) Quarterback Pressures - 2 at Kansas City (1/19/20) Special Teams Tackles - 2 at Kansas City (1/19/20)



# SAFFOLD III

GUARD = 6'5" = 325 LBS = COLLEGE: INDIANA ACQUIRED: UNRESTRICTED FREE AGENT (LOS ANGELES RAMS) - 2019 NFL EXPERIENCE (NFL/TITANS): 11/2 = HOMETOWN: BEDFORD, OHIO GAMES PLAYED/GAMES STARTED: 145/142 (PLAYOFFS: 7/7)

**PRO:** The Titans signed Rodger Saffold III early in the 2019 free agency period to bring veteran leadership and experience to the interior of the offensive front. The 6-foot-5-inch, 325-pounder was originally selected by the St. Louis Rams in the second round (33rd overall) of the 2010 NFL Draft. The Indiana University product is a versatile player, having started contests at both guard and both tackle spots in his NFL career.

#### **CAREER HIGHLIGHTS:**

• In 2019, Saffold started all 16 games and all three postseason contests at left guard for the second consecutive season and in his first season with the Titans. Helped open holes for Derrick Henry to lead the NFL with 1,540 rushing yards in 2019.

• In 2018, Saffold started all 16 games for the Rams and all three postseason contests on L.A.'s march to Super Bowl LIII. He helped open holes for Todd Gurley II to gain 1,251 rushing yards and 17 touchdowns on the ground.

• In 2017, Saffold started 15 games at left guard and blocked for Todd Gurley's 1,305-yard rushing campaign that included 13 rushing scores.

• In 2010, Saffold was named All-Rookie by Pro Football Weekly and the Pro Football Writers of America after finishing the season as the only NFL rookie to start all of his team's games at left tackle.

#### **TITANS TIDBITS:**

• Saffold is the owner of competitive "Call of Duty" and "Fortnite" teams called Rise Nation. He invested in the video game industry in April 2014.

 His father, Rodger II, played football at the University of Iowa in the mid-1970s.

• Rodger and his wife Asia grew up on the same street as eight-year olds in Ohio. The childhood friend's romance didn't begin until quite awhile later when the two re-connected on Facebook during Saffold's second-year with the Rams.

#### **CAREER TRANSACTIONS:**

• A native of Bedford, Ohio, Saffold was selected by the St. Louis Rams in the second round (33rd overall) of the 2010 NFL Draft.

• Signed by the Titans as an unrestricted free agent on March 15, 2019.

#### SEASON RECAPS:

#### 2020 (15/15 - Tennessee):

• At Denver (9/14), started at left guard and was a part of an offensive front that allowed the Titans to amass 377 total yards. Member of a line that allowed just one sack on 43 pass attempts.

• Against Jacksonville (9/20), started at left guard and helped the offense post 354 total yards.

• At Minnesota (9/27), started at left guard and was a member of an offensive front that allowed the Titans to collect 134 yards on the ground.

• Against Buffalo (10/13), started at left guard and was a part of an offensive line that blocked for Titans' rushers to gain 139 yards on the ground while not allowing a sack on 28 pass attempts.

 Against Houston (10/18), started at left guard and helped the offense become the first unit in NFL history to have a passer reach 350 yards (364 by Ryan Tannehill) and a rusher reach 200 yards (212 by Derrick Henry) in a game.

• Against Pittsburgh (10/25), started at left guard.

• At Cincinnati (11/1), started at left guard and blocked for Titans' rushers to gain 218 yards on 29 carries.

• Against Chicago (11/8), started at left guard but left the game in the second quarter with an injury.

• Against Indianapolis (11/12), started at left guard and helped open holes for Titans' ball carriers to gain 157 rushing yards on 32 carries (4.9 avg.). Left the game on two occasions with an injury.

• At Baltimore (11/22), was inactive.

• At Indianapolis (11/29), started at left guard and blocked for Titans' rushers to gain 229 yards on 45 carries. Member of an offensive front that allowed just one sack on 22 pass attempts.

• Against Cleveland (12/6), started at left guard.

• At Jacksonville (12/13), started at left guard and helped open holes for Titans' rushers to gain 249 yards on the ground, including a 215-yard performace by Derrick Henry.

Against Detroit (12/20), started at left guard and helped block for Titans' ball carriers to gain 195 yards and score three touchdowns on the ground.
At Green Bay (12/27), started at left guard.

• At Houston (1/3), started at left guard and blocked for Derrick Henry to gain a franchise-record 250 rushing yards in the Titans' division-clinching victory and in the process become the eighth player in NFL history to eclipse 2,000 rushing yards in a season. Left the game in the third quarter with an injury.

**2019 (16/16, 3/3 - Tennessee):** Started all 16 games at left guard in his first season with the Titans and helped Derrick Henry lead the NFL with 1,540 rushing yards. Started all three postseason contests at left guard.

• At Cleveland (9/8), started at left guard in his Titans debut and opened holes for Titans' ball carriers to gain 123 yards on the ground.

• At Atlanta (9/29), started at left guard and was a part of an offensive front that did not allow a sack on 27 pass attempts, while opening holes for Titans' ball carriers to gain 138 yards on the ground.

• Against L.A. Chargers (10/20), started at left guard and helped the offense amass 403 total yards.

• Against Kansas City (11/10), started at left guard and helped open holes for Titans' rushers to gain 225 yards on the ground.

• Against Jacksonville (11/24), started at left guard and blocked for Titans' ball carriers to gain 219 rushing yards.

• At Indianapolis (12/1), started at left guard and helped open holes for Derrick Henry to collect 149 rushing yards on 26 carries.

• At Oakland (12/8), started at left guard and was a part of an offensive front that blocked for Titans' ball carriers to gain 161 yards on the ground, while also not allowing a sack on 27 pass attempts.

• Against Houston (12/15), started at left guard and was a member of an offensive line that opened holes for Titans' rushers to gain 163 yards on the ground.

• Against New Orleans (12/22), started at left guard and helped the Titans amass 149 rushing yards on 26 carries.

• At Houston (12/29), started at left guard and was a part of an offensive front that blocked for Derrick Henry to amass 211 yards on the ground and become the NFL's leading rusher in 2019.

• At New England (1/4), started at left guard and was a member of an offensive front that opened holes for Derrick Henry to collect 182 yards on the ground.

• At Baltimore (1/11), started at left guard and was a part of an offensive line that blocked for Derrick Henry to collect a franchise postseason record 195 rushing yards.

**2018 (16/16, 3/3 - Los Angeles Rams):** Started all 16 regular season games and all three postseason contests at left guard. Was a member of an offensive front that blocked for the NFL's second ranked offense, including the third ranked ground game and fifth ranked passing attack.

• Against Arizona (9/16), started at left guard in his 100th career game and

helped open holes for Todd Gurley II's three rushing touchdowns.

 Against Minnesota (9/27), played in all 55 offensive plays at left guard and helped the offense total 556 yards.

• At Denver (10/14), started at left guard and helped paved the way for Todd Gurley II to set a new career-high in rushing yards with 208 yards.

 Against Green Bay (10/28), appeared in all 78 offensive plays and blocked for Todd Gurley II to gain 195 yards from scrimmage.

• At New Orleans (11/4), started at left guard and played all 60 offensive plays and helped give Jared Goff time to throw for 391 yards and three touchdowns.

• Against Dallas (1/12), appeared in all 79 offensive plays and paved the way for Todd Gurley II to rush for 115 yards and one touchdown in the Divisional Round.

• At New Orleans (1/20), started at left guard and played all 69 offensive plays and protected Jared Goff to throw for 297 yards.

• Against New England in Super Bowl LIII (2/3), started at left guard and played all 65 offensive snaps.

**2017 (15/15, 1/1 - Los Angeles Rams):** Started 15 games at left guard plus one playoff start. Played a key role on the top-ranked scoring team in the league. Did not play in the regular season finale.

• At Dallas (10/1), played all 69 offensive snaps and paved the way for 168 total rushing yards.

• Against Arizona (10/22), played all 80 offensive snaps and opened running lanes for Todd Gurley II who notched his fourth 100-plus yard rushing game of the season.

 Against Houston (11/12), allowed Jared Goff to have time in the pocket to throw for a career-high 355 yards.

• At Tennessee (12/24), helped protect Jared Goff who recorded 301 passing yards and four touchdowns.

• Against Atlanta (1/6), made first-career postseason start at left guard in the Wild Card matchup. Helped give Jared Goff time to throw for 259 yards and one touchdown.

**2016 (15/15 - Los Angeles Rams):** Started 15 games at various positions along the line including left guard, left tackle, and right tackle. Started 12 games at left guard, two games at left tackle and the regular season finale at right tackle. Was inactive for one contest.

• At Tampa Bay (9/25), started at left guard and opened up running lanes for Todd Gurley to rush for two touchdowns.

• At New Orleans (11/27), started at left tackle for the first time since late in the 2012 campaign. Left the game in the second quarter and did not return.

**2015** (5/5 - St. Louis): Started the first five games of the season at right guard before being placed on injured reserve on Oct. 15.

• At Arizona (10/4), part of an offensive line that helped produce 164 rushing yards.

**2014 (16/16 - St. Louis):** Started 16 games. Started 13 games at left guard and three contests at right guard. Saw action at both tackle positions. • Against Dallas (9/21), started at left guard and helped block for an offense that produced 448 total yards.

• Against Denver (11/16), started at left guard and helped block for the offense to register a 100-yard rusher and 100-yard receiver.

• Against Oakland (11/30), started at left guard and was a member of an offensive front that helped the offense score 38 points in the first half, which is tied for second-most in franchise history.

**2013 (12/9 - St. Louis):** Played in 12 games with nine starts. Started three games at right tackle, five at right guard and one at left tackle. Was inactive for four games.

• Against Arizona (9/8), started at right tackle and was a part of an offensive line that helped block for Sam Bradford allowing him to throw for 299 yards and two touchdowns.

• At Indianapolis (11/10), marked his first career start at right guard. Helped block for the Rams' backs to run for 140 yards, the team's third straight 100 yard rushing game.

• Against Chicago (11/24), started at right guard and was a part of an offensive line that helped block for the Rams rushing corps to run for 258 yards, the team's highest single game total of the season.

• Against Tampa Bay (12/22), started at right guard and moved to left tackle for Jake Long who left in the first quarter with an injury. Helped block for two rushing touchdowns.

**2012 (10/10 - St. Louis):** Started 10 games at left tackle, including the final eight contests of the season. Helped Steven Jackson reach 1,000 yards for the eighth-straight season. Was inactive for six games.

• At San Francisco (11/11), started at left tackle and helped the Rams put up 458 total yards on offense.

• At Arizona (11/25), started at left tackle and helped Steven Jackson notch 139 yards on the ground.

• At Seattle (12/30), started at left tackle and was a part of an offensive line that allowed zero sacks.

**2011 (9/9 - St. Louis):** Started all nine games he played at left tackle from Weeks 1-10. Placed on injured reserve on Nov. 19 missing the final seven games of the campaign.

**2010 (16/16 - St. Louis):** Named All-Rookie by Pro Football Weekly and the Pro Football Writers of America. Finished the season as the only NFL rookie to start all of his team's games at left tackle. Allowed only three sacks in 590 pass attempts and was a part of an offensive line that helped Steven Jackson surpass the 1,000-yard mark for a sixth consecutive year.

#### COLLEGE:

• Started 41 of 42 games at Indiana. Never left the starting lineup after sliding in at left tackle midway through his true freshman campaign. While in the starting lineup the Hoosiers rushed over 100 yards in 29 games. In his last two seasons, registered 171 knockdowns and 20 touchdown-resulting blocks.

• As a senior (2009), named a team captain and started all 12 games at left tackle. Selected second team All-Big Ten by the conference coaches and named honorable mention by the league's media. Anchored an offensive line that allowed just 16 sacks on the season, a total that ranked second in the Big Ten and shared 28th nationally. The front five surrendered one sack per 27.5 pass attempts, which ranked second in the Big Ten. Saffold allowed just one sack on the year. Hoosiers rushed for over 180 yards on four occasions, including 197 yards at No. 23 Michigan and 196 yards against Purdue.

• As a junior (2008), started 10 games at left tackle. Battled a back injury the entire season and missed two games with a knee injury. The Hoosiers broke the 2,000-yard rushing mark (2,003) for the second straight year, the first time since 2000 and 2001 an Indiana team produced back-to-back 2,000-yard rushing seasons. Indiana averaged 4.5 yards per carry and posted 19 rushing scores, its best numbers since 2001. The team rushed for over 250 yards four times with a season-best 297 yards in the season-opening win over Western Kentucky.

• As a sophomore (2007), started all 13 games at left tackle. Helped the Hoosiers average 157.4 yards per game on the ground and 393.8 yards of total offense, the highest averages in each category since 2001. The Hoosiers also set a new school record with 412 points and finished second in school history averaging 31.7 points per game. A key component of an Indiana rushing attack that went over 100 yards nine times and over 200 yards five times.

• As a freshman (2006), played in seven games starting six times. Started at left tackle for six straight contests, beginning with the Hoosiers' game against Wisconsin. In those six starts, the Hoosier running game topped 100 yards five times and averaged 138.5 per contest.

• Graduated in May 2010 with a public affairs management degree from Indiana.

#### **PERSONAL:**

• Was a two-way lineman at Bedford (Ohio) High School and was rated a two-star prospect by Rivals.com.

• As a senior, earned first team All-Lake Erie League, All-District and honorable mention All-State honors after recording 18 tackles as a defensive end and notching a 94-percent blocking efficiency on the offensive front. Also played in 2006 Ohio North-South All-Star game.

- · Follow Saffold on Twitter at @Rodger\_Saffold.
- · Follow Saffold on Instagram at @rsaff76.
- Born Rodger P. Saffold III on June 6, 1988 in Bedford, Ohio.

## **RODGER SAFFOLD'S NFL STATISTICS**

REGUI	LAR SEASON		
Year	Team	GP	GS
2010	St. Louis Rams	16	16
2011	St. Louis Rams	9	9
2012	St. Louis Rams	10	10
2013	St. Louis Rams	12	9
2014	St. Louis Rams	16	16
2015	St. Louis Rams	5	5
2016	L.A. Rams	15	15
2017	L.A. Rams	15	15
2018	L.A. Rams	16	16
2019	Tennessee	16	16
2020	Tennessee	15	15
NFL To	otals	145	142

#### PLAYOFFS

Year	Team	GP	GS
2017	L.A. Rams	1	1
2018	L.A. Rams	3	3
2019	Tennessee	3	3
NFL To	otals	7	7

#### Starts Breakdown:

2010 - LT 16; 2011 - LT 9; 2012 - LT 10; 2013 - RT 3, RG 5, LT 1; 2014 - LG 13, RG 3; 2015 - RG 5; 2016 - LG 12, LT 2, RT 1; 2017 - LG 15 (Playoffs - LG 1); 2018 - LG 16 (Playoffs -LG 3); 2019 - LG 16 (Playoffs - LG 3); 2020 - LG 15

#### **Additional Career Statistics**

Misc. Tackles - 1 (2011), 1 (2013), 2 (2014), 1 (2015), 1 (2016) Fumble Recoveries - 1 (2012), 1 (2019)



**PRO:** The Titans selected Jeffery Simmons with the 19th overall pick in the 2019 NFL Draft. Simmons began his rookie season on the non-football injury list due to a serious knee injury he suffered during training in February 2019. He missed the first six games of the season but was added to the 53-man roster in Week 7. He played a total of nine games (three starts) during the regular season and all three games in the playoffs. The 6-foot-4, 305-pound defensive lineman provides a rare blend of size, power and quickness. He was a first-team All-SEC selection as a sophomore and junior, adding second-team All-American as a junior. Following his junior season, he declared for the NFL Draft.

#### **CAREER HIGHLIGHTS:**

• As a rookie in 2019, Simmons totaled 40 tackles, two sacks, two tackles for loss, 14 quarterback pressures and one pass defensed in nine games (seven starts). He added four tackles, three quarterback pressures and a fumble recovery in three playoff contests.

• As a junior in 2018, Simmons was named first-team All-SEC and secondteam All-American after totaling 63 tackles, 17 tackles for loss and two sacks. His 17 tackles for loss led the team, ranked fourth in the SEC and were the third-most in single-season school history.

#### **TITANS TIDBITS:**

• During college Simmons was a two-time member of the SEC Academic Honor Roll.

• Simmons' brother, Dylan Bradley, played football at Southern Miss and then spent time with the Minnesota Vikings. His uncle, Jason Hatcher, played 10 total seasons with the Dallas Cowboys and Washington Redskins.

· Away from football, Simmons enjoys fishing and spending time outdoors.

#### CAREER TRANSACTIONS:

• The Macon, Miss., native was selected by the Titans in the first round (19th overall) of the 2019 NFL Draft.

#### **SEASON RECAPS:**

**2020** (15/15): Finished second on the club with three sacks and 19 quarterback pressures. Tied for the NFL lead with three defensive fumble recoveries in 2020. Has led or tied for the team lead in sacks three times in 2020 (at MIN, vs. HOU, at IND). Has led or tied for the team lead in quarterback pressures eight times in 2020 (at MIN, vs. HOU, vs. PIT, at CIN, at BAL, at IND, vs. CLE, at GB). Has tied for the team lead in passes defensed once in 2020 (vs. IND).

• At Denver (9/14), started at defensive tackle and collected four tackles and a fumble recovery. Gave the Titans offense great field position by recovering a Melvin Gordon III fumble that was forced by Kevin Byard at the Broncos' 23-yard line early in the second quarter. Finished off the Titans' goal-line stand in the second quarter by stuffing Jake Butt for no gain on a short pass on fourth down.

• Against Jacksonville (9/20), started at defensive tackle and posted three tackles and a pass defensed. Sealed the victory by deflecting a Gardner Minshew II pass that was intercepted by Harold Landry III with 47 seconds remaining in the game.

• At Minnesota (9/27), started at defensive tackle and registered five tackles, including a sack and a team-best five quarterback pressures. Ended a Vikings' drive by dropping Kirk Cousins for a six-yard sack on third-and-eight in the first quarter.

• Against Buffalo (10/13), missed the game while on reserve/COVID-19.

• Against Houston (10/18), started at defensive tackle and produced six

tackles, including a sack and two quarterback pressures. Teamed with DaQuan Jones to stuff David Johnson for a one-yard loss on a rush off left tackle in the first quarter. Combined with Rashaan Evans to stuff David Johnson for no gain on a goalline rush in the second quarter. Halted a Texans' drive by dropping Deshaun Watson for a 12-yard sack on thirdand-eight in the fourth quarter. Made a critical play by batting down a twopoint conversion attempt intended to Randall Cobb that would have made it a two-score game late in the fourth quarter.

• Against Pittsburgh (10/25), started at defensive tackle and registered three tackles, a team-high two quarterback pressures and a pass defensed. Pounced on James Conner for a 10-yard loss after Ben Roethlisberger pitched him the ball in the first quarter. Stuffed Conner for no gain on a rush up the middle in the third stanza. Batted a Roethlisberger pass that was then intercepted by Jayon Brown late in the third quarter.

• At Cincinnati (11/1), started at defensive tackle and posted four tackles and a quarterback pressure.

• Against Chicago (11/8), named AFC Defensive Player of the Week after starting at defensive tackle and tallying three tackles, a forced fumble, a fumble recovery and a pass defensed. Forced a David Montgomery fumble that was scooped up by Desmond King II and returned 63 yards for a touchdown in the third quarter. Deflected a pass intended for Anthony Miller in the final stanza. Recovered a Miller fumble that was forced by Jayon Brown in the fourth quarter.

• Against Indianapolis (11/12), started at defensive tackle and collected two tackles and a pass defensed. Batted down a pass intended for Mo Alie-Cox in the second quarter.

• At Baltimore (11/22), started at defensive tackle and totaled three tackles and a quarterback pressure.

• At Indianapolis (11/29), started at defensive tackle and recorded four tackles, a sack, two quarterback pressures and a pass defensed. Halted a Colts' drive by dropping Philip Rivers for a six-yard sack on third-and-six in the third quarter. Batted down a pass intended for T.Y. Hilton late in the third stanza. Stuffed Nyheim Hines for no gain on a rush up the middle late in the fourth quarter.

• Against Cleveland (12/6), started at defensive tackle and tallied a careerhigh seven tackles with a quarterback pressure. Combined with David Long Jr. to stuff Nick Chubb for no gain on a rush off left guard in the first quarter. Teamed with Rashaan Evans to stonewall Kareem Hunt for a oneyard loss on a rush up the middle in the opening stanza. Stopped Hunt for no gain on a rush off right tackle in the second quarter.

• At Jacksonville (12/13), started at defensive tackle and notched a tackle and a quarterback pressure.

• Against Detroit (12/20), started at defensive tackle and produced two tackles, two quarterback pressures and a fumble recovery. Recovered a T.J. Hockenson fumble that was forced by Derick Roberson in the third quarter.

• At Green Bay (12/27), started at defensive tackle and registered two tackles and a guarterback pressure.

• At Houston (1/3), started at defensive tackle and notched a quaterback pressure in the Titans' division-clinching victory.

**2019** (9/7, 3/0): Played in nine games with seven starts during his rookie campaign and collected 40 tackles, two sacks, 14 quarterback pressures, two tackles for loss and a pass defensed. Spent the first six weeks of the season on the non-football injury list. Saw action in all three postseason contests and notched four tackles, three quarterback pressures and a fumble recovery. Led or tied for the team lead in sacks twice (vs. LAC, at OAK). Tied for the team lead in quarterback pressures once (at HOU). Saw action in his first career game and registered his first career sack against

the L.A. Chargers (10/20/19). Made his first career start against Tampa Bay (10/27/19).

• Against L.A. Chargers (10/20), made his NFL debut as a reserve at defensive end and posted six tackles, including a sack, a stop for loss and two quarterback pressures. Teamed with Harold Landry to stonewall Melvin Gordon for a one-yard loss on a rush off right tackle in the opening quarter. Collected his first career sack by dropping Philip Rivers for a three-yard loss in the third quarter. Combined with Rashaan Evans to stop Gordon for no gain on first-and-goal during the final goal-line stand.

• Against Tampa Bay (10/27), notched his first career NFL start at defensive end and tallied four tackles and two quarterback pressures. Stonewalled Peyton Barber for no gain on a first-and-goal rush off right guard in the first quarter.

• At Indianapolis (12/1), started at defensive end and posted five tackles and three quarterback pressures. Teamed with Kamalei Correa to stuff Jonathan Williams for a two-yard loss on a rush off left end in the opening quarter.

• At Oakland (12/8), started at defensive end and amassed five tackles, including a sack and a stop for loss. Stuffed DeAndré Washington for a two-yard loss on a rush off left end late in the first quarter. Halted a Raiders' drive by sacking Derek Carr for a four-yard loss on third-and-two in the third quarter.

• Against Houston (12/15), started at defensive end and totaled four tackles, two quarterback pressures and a pass defensed. Halted a potential Texans' scoring drive by deflecting a Deshaun Watson pass at the line of scrimmage that was then intercepted by Jayon Brown in the end zone.

• At Houston (12/29), played as a reserve on the defensive front and recorded three tackles and three quarterback pressures.

 At New England (1/4), saw action as a reserve on the defensive front in his first career postseason contest and posted two tackles and a quarterback pressure.

• At Baltimore (1/11), played as a reserve at defensive end and recorded two tackles, a fumble recovery and two quarterback pressures. Set up the Titans' final touchdown by recovering a Lamar Jackson fumble after a Jurrell Casey strip-sack midway through the third quarter.

#### COLLEGE:

• During a three-year career as a defensive tackle at Mississippi State, Simmons appeared in 38 contests with 28 starts. He finished his career ranked sixth in school history with 32.5 in tackles for loss. He also tied for sixth in MSU annals with five forced fumbles and tied for fourth with three blocked kicks. His totals also included 163 tackles, seven sacks, seven passes defensed and two defensive touchdowns. He was one of two players in the nation to be named a Bednarik Award Semifinalist in both 2017 and 2018.

• As a junior (2018), appeared in 13 games with 12 starts. Led the team and ranked fourth in the SEC with 17 tackles for loss, which made up the third-highest total in school history. Tied for second in the SEC among defensive linemen with 63 total tackles and added a pair of sacks, one forced a fumble and four passes defensed. Collected two or more tackles for loss in six different games and had at least one in nine contests. Named a Bednarik Award Semifinalist and won the 2018 Conerly Trophy by the Mississippi Sports Hall of Fame and Museum as the top player in Mississippi. Also named second-team All-American (AP, The Athletic) and first-team All-SEC (AP, Coaches).

 As a sophomore (2017), started all 13 games and tallied 60 tackles, five sacks, 12 tackles for loss, 41 guarterback pressures, two forced fumbles, two fumble recoveries and one pass defensed. With three total blocked kicks and punts, became the first SEC player since 2004 to lead the nation in the category. Named first-team All-SEC (AP, Coaches, PFF) and was a Bednarik Award Semifinalist. Added 2017 SEC Academic Honor Roll recognition.

• As a freshman (2016), played in 12 games with three starts at defensive tackle and finished with 40 tackles, 3.5 tackles for loss and four quarterback hurries. Led all SEC freshman and tied for the team lead with two forced fumbles. Became the first MSU defensive lineman to earn Freshman All-SEC honors since Chris Jones in 2013. Named to the SEC First-Year Academic Honor Roll.

• Majored in human development at Mississippi State.

#### PERSONAL:

• Has a son, Jeffery Jr.

• Attended Noxubee County (Macon, Miss.) High School, where he was named the nation's No. 10 overall player and the No. 2 defensive end by Scout.com. Named a five-star prospect by Rivals.com and Scout.com and a four-star prospect by 247Sports.com and ESPN.com. Named the top-rated player in Mississippi by Rivals.com and 247Sports.com.

• As a high school senior in 2015, helped Noxubee County win its second straight MHSAA Class 4A State Championship with a 12-4 overall record. Finished second on the team with 105 tackles. Led the Tigers with 20.5 tackles for loss, 18.5 sacks, 21 quarterback hurries, three blocked field goals and two blocked punts. Also forced two fumbles, recovered two fumbles, broke up five passes and recorded an interception.

• His mother is Brenda Bradley. He has one brother, Dylan, and two sisters, Brooke and Ashley.

• List of favorites: (movie) "The Blind Side"; (TV show) "Martin"; (song on your pregame playlist) "The Man" by Aloe Blacc; (meal) chicken alfredo; (dessert) Pecan Pie; and (sports team as a child) L.A. Lakers with Kobe Bryant.

• Follow Simmons on Twitter at @grindsimmons94 and on Instagram at @jsimmons\_94.

• Born Jeffery Bernard Simmons Jr. on July 28, 1997, in Lasalle, La.

## **JEFFERY SIMMONS' DEFENSIVE GAME-BY-GAME**

2019 Ter	inessee '	Titans	;															
Date	Орр	W/L	P/S	Tot S	Solo /	Asst	Sk	- Yds	QBP	TFL	Int -	Yds -	TD	PD	FF	FR-	Yds	SpT
Sept 8	@ Cle	WI	NFI															
Sept 15	Ind	LI	NFI															
Sept 19	@ Jax	LI	NFI															
Sept 29	@ Atl	WI	NFI															
Oct 6	Buf	LI	NFI															
Oct 13	@ Den	LI	NFI															
Oct 20	LAC	W	р	6	5	1	1.0	3.0	2	1	0	0	0	0	0	0	0	0
Oct 27	TB	W	S	4	3	1	0.0	0.0	2	0	0	0	0	0	0	0	0	0
Nov 3	@ Car	L	S	4	1	3	0.0	0.0	1	0	0	0	0	0	0	0	0	0
Nov 10	KC	W	S	3	1	2	0.0	0.0	1	0	0	0	0	0	0	0	0	0
Nov 24	Jax	W	S	6	3	3	0.0	0.0	0	0	0	0	0	0	0	0	0	0
Dec 1	@ Ind	W	S	5	3	2	0.0	0.0	3	0	0	0	0	0	0	0	0	0
Dec 8	@ Oak	W	S	5	4	1	1.0	4.0	0	1	0	0	0	0	0	0	0	0
Dec 15	Hou	L	S	4	3	1	0.0	0.0	2	0	0	0	0	1	0	0	0	0
Dec 22	NO	L	IA															
Dec 29	@ Hou	W	р	3	2	1	0.0	0.0	3	0	0	0	0	0	0	0	0	0
Totals		9-7	9/7	40	25	15	2.0	7.0	14	2	0	0	0	1	0	0	0	0
Playoffs																		
Jan 4	@ NE	W	р	2	1	1	0.0	0.0	1	0	0	0	0	0	0	1	0	0
Jan 11	@ Bal	W	р	2	2	0	0.0	0.0	2	0	0	0	0	0	0	1	0	0
Jan 19	@ KC	L	р	0	0	0	0.0	0.0	0	0	0	0	0	0	0	0	0	0
Totals		2-1	3/0	4	3	1	0.0	0.0	3	0	0	0	0	0	0	1	0	0

ls -TD 0 0		FF	FR	- Yds	SnT
	) ()			1 40	Spi
0 0	, ,	0	1	0	0
0 0	) 1	0	0	0	0
0 0	) ()	0	0	0	0
0 0	) ()	0	0	0	0
0 0	) 1	0	0	0	0
0 0	) ()	0	0	0	0
0 0	) 1	1	1	0	0
0 0	) 1	0	0	0	0
0 0	) ()	0	0	0	0
0 0	) 1	0	0	0	0
0 0	) ()	0	0	0	0
0 0	) ()	0	0	0	0
0 0	) ()	0	1	0	0
0 0	) ()	0	0	0	0
0 0	) ()	0	0	0	0
0 0	) 5	1	3	0	0
		0     0     0       0     0     0       0     0     1       0     0     0       0     0     1       0     0     1       0     0     1       0     0     1       0     0     0       0     0     0       0     0     0       0     0     0       0     0     0       0     0     0       0     0     0	$\begin{array}{cccccccccccccccccccccccccccccccccccc$	$\begin{array}{cccccccccccccccccccccccccccccccccccc$	$\begin{array}{cccccccccccccccccccccccccccccccccccc$

## **JEFFERY SIMMONS' NFL STATISTICS**

REGU	LAR SEASON	I		ТАС	KLES						INT	ERCE	ΡΤΙΟΙ	NS		FUN	BLES	S	
Year	Team	GP	GS	Tot	Solo	Asst	Sk	Yds	QBP	TFL	No	Yds	Lg	TD	PD	FF	FR	Yds	SpT
2019	Tennessee	9	7	40	25	15	2.0	7.0	14	2	0	0	Ō	0	1	0	0	0	0
2020	Tennessee	15	15	49	24	25	3.0	24.0	19	3	0	0	0	0	5	1	3	0	0
NFL T	otals	24	22	89	49	40	5.0	31.0	33	5	0	0	0	0	6	1	3	0	0
																-			
PLAY	DFFS			TAC	KLES						INT	ERCE	PTIO	NS		FUN	BLES	S	
PLAYO Year	OFFS Team	GP	GS	TAC Tot		Asst	Sk	Yds	QBP	TFL	INT No	ERCE Yds	PTIOI Lg	NS TD	PD	FUN FF		S Yds	SpT
		<b>GP</b> 3	<b>GS</b> 0				<b>Sk</b> 0.0	<b>Yds</b> 0.0	<b>QBP</b> 3	<b>TFL</b>					<b>PD</b>			-	<b>SpT</b> 0
Year	Team Tennessee	<b>GP</b> 3 <b>3</b>	<b>GS</b> 0	Tot			-			<b>TFL</b> 0 <b>0</b>					<b>PD</b> 0			-	

Tackles - 7 vs. Cleveland (12/6/20) Sacks - 1 (Five times, last at Indianapolis 11/29/20) Quarterback Pressures - 5 at Minnesota (9/27/20) Tackles For Loss - 1 (Five times, last at Indianapolis 11/29/20) Fumble Recovery - 1 (Three times, last vs. Detroit 12/20/20) Fumble Recovery - 1 vs. Chicago (11/8/20) Passes Defensed - 1 (Five times, last vs. Indianapolis 11/12/20)

Tackles - 2 (Twice, last at Baltimore 1/11/20) Quarterback Pressures - 2 at Baltimore (1/11/20) Fumble Recovery - 1 at Baltimore (1/11/20)



**PRO:** The Titans signed free agent kicker Sam Sloman to the practice squad during Week 12 of the 2020 NFL season. The 5-foot-8-inch, 205-pounder was originally drafted by the Los Angeles Rams in the seventh round (248th overall) of the 2020 NFL Draft. The Rosewell, Ga., native appeared in seven games for the Rams in 2020 and made eight of 11 field goals with one blocked (72.7 percent), and 18 of 21 extra point tries with two blocked (85.7 percent). He has recorded 37 kickoffs for 2,385 yards with 22 touchbacks.

#### **TITANS TIDBITS:**

• Sloman didn't begin playing football until he was a junior in high school after previously playing goalie for the school's soccer team.

• He wore No. 79 in college because he lived with teammates who played offensive line, and Sloman wanted to fit in with his roommates.

#### CAREER TRANSACTIONS:

• The Rosewell, Ga., native was originally drafted by the Los Angeles Rams in the seventh round (248th overall) of the 2020 NFL Draft.

· Waived by the Rams on Oct. 27, 2020.

- Signed by the Titans to the team's practice squad on Nov. 24, 2020.
- Activated from the practice squad to the active roster standard elevation on Jan. 2, 2021.

#### **SEASON RECAPS:**

**2020** (7/0 - Los Angeles Rams; 1/0 - Tennessee): Played in seven games for the Rams and converted eight of 11 field goal attempts (72.7 percent) with a long of 42, and 18 of 21 extra point tries (85.7 percent). Had one field goal and one extra point blocked. Tallied 37 kickoffs for 2,385 yards and 22 touchbacks.

• Against Dallas (9/13) on Sunday Night Football, made his NFL debut and converted two of three field goals and both extra point attempts.

 At San Francisco (10/18), made his lone field goal attempt for a careerlong 42-yards, and converted one of two extra point tries with one kick blocked.

• At Houston (1/3), made his Titans debut and connected all five extra point chances and on both field goals (47, 37), including the game-winner as time expired. Gave the Titans an early 3-0 lead with a 47-yard field goal in the first stanza. Gave the Titans' a division-clinching victory with a 37-yard field goal off the right upright as time expired.

#### **COLLEGE:**

• Appeared in 51 games over four seasons at Miami (Ohio) (2016-19) and finished his career with 259 points to rank fourth on the school's all-time scoring list. Made 49 of 62 (79.0 percent) field goals to rank second in made field goals, as well as third in field goal attempts and field goal percentage in school history. Converted 112 of 114 extra point tries and his extra points made ranked second in school annals. Recorded 250 kickoffs for 15,246

yards (61.0 average) with 127 touchbacks.

• As a senior (2019), played in 14 games and converted 26 of 30 field goals (86.7 percent) including a long of 53, and all 34 extra point attempts. Totaled a career-high 112 points which ranked fourth in school history for a single season. Added 75 kickoffs for 4,705 yards (62.7 average) and 52 touchbacks. Earned second team All-MAC honors and second team All-America recognition by the Athletic.

• As a junior (2018), appeared in all 12 games and made 10 of 13 field goals and converted 41 of 42 extra point kicks. Totaled 71 points. Recorded 63 kickoffs for 4,004 yards (63.6 average) with 42 touchbacks.

• As a sophomore (2017), played in all 12 games and converted 12 of 16 field goal tries and 35 of 36 extra points. Scored 71 points on the season. Tallied 58 kickoffs for 3,435 yards (59.2 average) and 21 touchbacks.

• As a freshman (2016), played in all 13 games as the team's kickoff specialist and averaged 57.4 yards per kickoff with 12 touchbacks on 54 attempts. Also converted one of three field goals and both extra point tries on the season.

• Majored in kinesiology at Miami (Ohio).

#### **PERSONAL:**

• Attended Pace (Ga.) Academy where he connected on 20 of 23 kicks with a long of 53 as a senior while helping guide his team to the Georgia Class AA state championship.

• Was a two-time all-state kicker and a MaxPreps First Team All-American as a senior.

- · Also lettered in soccer and lettered as a goalie.
- · Follow Sloman on Twitter @ssloman118.
- Son of Jay and Judi Sloman.
- · Born Samuel Cole Sloman on Sept. 19, 1997 in Rosewell, Ga.

## SAM SLOMAN'S GAME-BY-GAME

2020 Lo	s Angele	es Ran	ns																					
			P	AT		FG		1-	-19	20	-29	30-	-39	40	-49	5	60+					Ki	ckoffs	
Date	Орр	W/L	Ма	Att	Ма	Att	Pct	Ма	Att	Ма	Att	Ма	Att	Ма	Att	Ма	Att	LG	Pts	Kick-by-Kick	No	InEZ	ΤB	PctTB
Sept 13	Dal	W	2	2	2	3	66.7	0	0	0	1	2	2	0	0	0	0	35	8	29LU, 35, 31	5	3	3	60.0
Sept 20	@ Phi	W	4	5	1	1	100.0	0	0	0	0	1	1	0	0	0	0	30	7	30	7	4	4	57.1
Sept 27	@ Buf	L	3	3	1	2	50.0	0	0	0	0	1	1	0	0	0	1	30	6	53WL, 30	6	5	4	66.7
Oct 4	NYG	W	2	2	1	1	100.0	0	0	0	0	1	1	0	0	0	0	32	5	32	4	3	3	75.0
Oct 11	@ Wa	s W	3	4	1	1	100.0	0	0	1	1	0	0	0	0	0	0	28	6	28	6	6	4	66.7
Oct 18	@ SF	L	1	2	1	1	100.0	0	0	0	0	0	0	1	1	0	0	42	4	42	4	3	3	75.0
Oct 26	Chi	W	3	3	1	2	50.0	0	0	1	1	0	0	0	1	0	0	22	6	22, 48B	5	4	1	20.0
Totals		5-2	18	21	8	11	72.7	0	0	2	3	5	5	1	2	0	1	42	42		37	28	22	59.5
			1																					
2020 Te	nnessee	Titans																						
			P.	AT		FG		1.	-19	20	-29	30-	-39	40	-49	5	60+					Ki	ckoffs	
Date	Орр	W/L	Ma	AI	Ма	FG Att	Pct	1∙ Ma	-19 Att	20 Ma	-29 Att		-39 Att	40 Ma	-49 Att	5 Ma	i0+ Att	LG	Pts	Kick-by-Kick	No		ckoffs TB	PctTB
Date Nov 29	Opp @ Ind	W/L W			Ma						Att		Att					LG	Pts	Kick-by-Kick	No			
	@ Ind Cle	W L			Ма						Att Pi	Ма	Att quad					LG	Pts	Kick-by-Kick	No			
Nov 29 Dec 6 Dec 13	@ Ind Cle @ Jax	W L W			Ма						Att Pi Pi Pi	Ma ractice So ractice So ractice So	Att quad quad quad					LG	Pts	Kick-by-Kick	No			
Nov 29 Dec 6	@ Ind Cle @ Jax Det	W L			Ма						Att Pi Pi Pi	Ma actice So actice So	Att quad quad quad					LG	Pts	Kick-by-Kick	No			
Nov 29 Dec 6 Dec 13	@ Ind Cle @ Jax	W L W			Ма						Att Pi Pi Pi Pi	Ma ractice So ractice So ractice So	Att quad quad quad quad					LG	Pts	Kick-by-Kick	No			
Nov 29 Dec 6 Dec 13 Dec 20	@ Ind Cle @ Jax Det	W L W W L		Att 5	Ma 2						Att Pi Pi Pi Pi	Ma ractice So ractice So ractice So ractice So	Att quad quad quad quad					<b>LG</b> 47	11	<b>Kick-by-Kick</b> 47, 37	No 7			
Nov 29 Dec 6 Dec 13 Dec 20 Dec 27	@ Ind Cle @ Jax Det @ GB	W L W W L	Ма	Att		Att	Pct	Ma	Att	Ма	Att Pi Pi Pi Pi	Ma ractice So ractice So ractice So ractice So	Att quad quad quad quad			Ma	Att					InEZ	TB	PctTB
Nov 29 Dec 6 Dec 13 Dec 20 Dec 27 Jan 3	@ Ind Cle @ Jax Det @ GB	W L W U L	<b>Ma</b> 5	Att 5	2	<b>Att</b> 2	Pct 100.0	<b>Ma</b> 0	Att 0	<b>Ma</b> 0	Att Pi Pi Pi Pi O	Ma ractice So ractice So ractice So ractice So ractice So 1	Att quad quad quad quad	<b>Ма</b> 1	Att 1	<b>Ma</b>	Att	47	11		7	InEZ 3	<b>TB</b>	<b>PctTB</b> 28.6
Nov 29 Dec 6 Dec 13 Dec 20 Dec 27 Jan 3	@ Ind Cle @ Jax Det @ GB	W L W U L	<b>Ma</b> 5	Att 5	2	<b>Att</b> 2	Pct 100.0	<b>Ma</b> 0	Att 0	<b>Ma</b> 0	Att Pi Pi Pi Pi O	Ma ractice So ractice So ractice So ractice So ractice So 1	Att quad quad quad quad	<b>Ма</b> 1	Att 1	<b>Ma</b>	Att	47	11		7	InEZ 3	<b>TB</b>	<b>PctTB</b> 28.6
Nov 29 Dec 6 Dec 13 Dec 20 Dec 27 Jan 3	@ Ind Cle @ Jax Det @ GB	W L W U L	<b>Ma</b> 5	Att 5	2	<b>Att</b> 2	Pct 100.0	<b>Ma</b> 0	Att 0	<b>Ma</b> 0	Att Pi Pi Pi Pi O	Ma ractice So ractice So ractice So ractice So ractice So 1	Att quad quad quad quad	<b>Ма</b> 1	Att 1	<b>Ma</b>	Att	47	11		7	InEZ 3	<b>TB</b>	<b>PctTB</b> 28.6


## SAM SLOMAN'S NFL STATISTICS

REGU	LAR SEASO	N	P	AT		FG		1-	19	20	-29	30	-39	40	-49	50	)+				Kicka	offs	
Date	Team	GP	Ма	Att	Ма	Att	Pct	Ма	Att	LG	Pts	No	InEZ	TB I	PctTB								
2020	L.A. Rams	7	18	21	8	11	72.7	0	0	2	3	5	5	1	2	0	1	42	42	37	28	22	59.5
2020	Tennessee	1	5	5	2	2	100.0	0	0	0	0	1	1	1	1	0	0	47	11	7	3	2	28.6
NFL T	otals	8	23	26	10	13	76.9	0	0	2	3	6	6	2	3	0	1	47	53	44	31	24	54.5

#### Single-Game Highs

Field Goals Made - 2 (Twice, last at Houston 1/3/21) Field Goal Attempts - 2 (Twice, last at Houston 1/3/21) Longest Field Goal - 47 at Houston (1/3/21) PATs Made - 5 at Houston (1/3/21) PATs Attempted - 5 (Twice, last at Houston 1/3/21) Points - 11 at Houston (1/3/21)

Consecutive Field Goals Made - 5 (9/27/20-10/26/20) Consecutive Extra Points Made - 6 (9/13/20-9/20/20) Touchbacks - 4 (Three times, last at Washington 10/11/20)



JONNU SMITH

TIGHT END = 6'3" = 248 LBS = COLLEGE: FLORIDA INTERNATIONAL ACQUIRED: 3RD ROUND - 2017 = NFL EXPERIENCE (NFL/TITANS): 4/4 HOMETOWN: OCALA, FLA. GAMES PLAYED/GAMES STARTED: 60/53 (PLAYOFFS: 5/4)

**PRO:** The Titans selected Jonnu Smith in the third round (100th overall) of the 2017 NFL Draft. The 6-foot-3-inch, 248-pound tight end participated in every game as a rookie and ranked fifth among rookie tight ends in receptions (18). In 2018, he set then single-season career highs in every receiving category before having his second season cut short due to a knee injury. Smith played a pivotal role in the Titans' playoff berth in 2019, amassing career-highs with 35 receptions and 439 receiving yards. The Florida International product possesses the ability to flash after the catch and has the speed to attack all three levels of the field. He is also known for his strength and willingness to block in the run game.

#### **CAREER HIGHLIGHTS:**

• In 2019, Smith ranked fourth on the team with a career-best 35 receptions, third on the squad with a career-high 439 receiving yards and tied a career-best with three receiving touchdowns.

• In 2018, Smith set then single-season career highs in receptions (20), receiving yards (258), receiving long (61t), and receiving touchdowns (3) despite missing the final three contests due to injury. His three receiving touchdowns ranked second on the squad.

• During the 2017 regular season, Smith was one of three rookie tight ends to appear in all 16 games (Gerald Everett and David Njoku) and one of two rookie tight ends with at least 13 starts (O.J. Howard). His 18 receptions, which resulted in 157 yards and two touchdowns, ranked fifth among all rookie tight ends.

• Smith finished his career as Florida International's all-time leader for tight ends in receptions and receiving yards. Smith ended his career ranking fourth on the school's career receptions list and fifth on the program's receiving yardage list. His 18 career receiving touchdowns rank third in school annals.

• As a sophomore (2014), led all college tight ends with 61 receptions, 710 receiving yards and eight touchdown catches.

#### TITANS TIDBITS:

Smith credits his mother, Karen, for his successes. Jonnu's father passed away as a result of a tow truck accident when he was four years old and his mother raised all six children by herself. "My mother is my rock. It was tough, but we always got what we needed—not necessarily what we wanted all the time—but what we needed. She was so strong all the time."
Smith endured a lot of challenges as a youngster in Philadelphia and after his brother was arrested and one of his friends was killed on the streets, a decision needed to be made. His family didn't have the financial means to just uproot, so for his own safety Jonnu moved in with his mother's sister and brother-in-law, Darla and Mike Kirkland, in Ocala, Fla. He started playing high school football and even though he was far from a touted recruit, he earned a scholarship to Florida International where his play took off.

• Smith's best friend Willie "Quasim" Jefferson tragically died from a gun shot in October 2016. Jonnu gave his son the middle name Quasim in honor of him.

#### **CAREER TRANSACTIONS:**

• The Philadelphia, Pa., native was selected by the Titans in the third round (100th overall) of the 2017 NFL Draft.

#### **SEASON RECAPS:**

**2020 (15/14):** Finished tied for third among all NFL tight ends with nine total touchdowns. Set a Titans era franchise record for tight ends and finished second on the team with a career-best eight receiving touchdowns.

Ranked third on the team with a career-high 41 receptions and a careerbest 448 receiving yards. Has led the team in receiving yards once in 2020 (vs. JAX). Has tied for the team lead in receptions twce in 2020 (at MIN, vs. DET). With his eighth touchdown catch of 2020 at Green Bay (12/27/20), surpassed Delanie Walker (seven touchdown receptions in 2016) for the most single-season touchdown receptions by a tight end in the franchise's "Titans era" (1999–present).

• At Denver (9/14), started at tight end and snared four catches for 36 yards with a touchdown. Gave the Titans a 13-7 lead with a one-yard touchdown reception on fourth-and-goal early in the fourth quarter.

• Against Jacksonville (9/20), started at tight end and led the team with a career-best 84 receiving yards on four catches with a career-high two touchdowns. Opened the game with a career-long 63-yard catch off play action down the left sideline down to the Jaguars' 14-yard line on the first play from scrimmage. Gave the Titans an early 7-0 lead with a leaping 13-yard touchdown catch early in the first stanza. Drew a 22-yard pass interference penalty on third-and-four during the Titans' third touchdown drive. Got open over the middle and hauled in a four-yard touchdown reception on third-and-four late in the second quarter.

• At Minnesota (9/27), started at tight end and tied for the team lead with five catches for 61 yards. Kickstarted the Titans' first scoring drive in the third quarter with a 21-yard catch over the middle. Eclipsed the 1,000-yard career receiving mark with his 21-yard grab in the third quarter. Hauled in two receptions for 25 yards during the Titans' game-winning scoring drive in the fourth quarter.

• Against Buffalo (10/13), started at tight end and snared five receptions for 40 yards with a pair of touchdowns. Extended the Titans' lead to 28-10 with a four-yard touchdown grab on a slant late in the third quarter. Capped the scoring with a seven-yard touchdown catch to make the score 42-16 late in the final quarter.

• Against Houston (10/18), started at tight end and grabbed one pass for 13 yards before leaving the game in the second quarter with an injury. Kept the Titans' third touchdown drive alive with a 13-yard grab on third-and-11 in the second quarter.

• Against Pittsburgh (10/25), started at tight end and posted one catch for nine yards.

• At Cincinnati (11/1), started at tight end and collected two receptions for 29 yards.

• Against Chicago (11/8), started at tight end and hauled in two receptions for 32 yards with a score. Set up the Titans' final touchdown with a 30-yard catch down to the Bears' two-yard line in the fourth quarter. On the next play, increased the Titans lead to 24-3 with a two-yard touchdown grab in the fourth quarter.

• Against Indianapolis (11/12), started at tight end and caught two passes for 14 yards while scoring a rushing touchdown. Increased the Titans lead to 17-10 with a one-yard touchdown run on a jet sweep in the second quarter.

• At Baltimore (11/22), started at tight end and collected four catches for 20 yards with a touchdown. On his first catch, an eight-yarder in the first quarter, he notched his 100th career reception. Gave the Titans an early 7-0 lead with a one-yard touchdown grab in the first quarter.

• At Indianapolis (11/29), saw action as a reserve at tight end and blocked for Titans' rushers to gain 229 yards on 45 carries.

• Against Cleveland (12/6), was inactive.

• At Jacksonville (12/13), started at tight end and snared two receptions for 20 yards. Helped open holes for Titans' rushers to gain 249 yards on the ground, including a 215-yard performace by Derrick Henry.

• Against Detroit (12/20), started at tight end and tied for the team lead with five catches for 52 yards. Set up a Stephen Gostkowski 38-yard field just

before halftime with a 16-yard grab late in the second quarter.

• At Green Bay (12/27), started at tight end and notched three catches for 30 yards with a touchdown. Got the Titans on the scoreboard and set a Titans era franchise record for receiving touchdowns by tight ends with a 12-yard scoring grab late in the first half.

• At Houston (1/3), started at tight end and hauled in one reception for eight yards in the Titans' division-clinching victory. Blocked for Derrick Henry to gain a franchise-record 250 rushing yards and in the process become the eighth player in NFL history to eclipse 2,000 rushing yards in a season.

**2019** (16/14, 3/3): Saw action in all 16 games with 14 starts at tight end and ranked fourth on the team with a career-best 35 receptions and third on the squad with a career-high 439 receiving yards. Notched three receiving touchdowns. Rushed four times for 78 yards. Started all three postseason contests and tied for the team lead with six catches for 59 yards with a touchdown. Led or tied for the team lead in receptions three times in 2019 (vs. TB, vs. KC, at BAL). Led the team in receiving yards twice in 2019 (vs. BUF, vs. TB).

• At Cleveland (9/8), started at tight end in his return to the lineup and snared one reception for seven yards. Recorded his first career rush for 10 yards.

• Against Buffalo (10/6), started at tight end and caught one pass for 57 yards. Snared a screen pass and sprinted 57 yards to the Buffalo 21-yard line late in the third quarter.

• Against L.A. Chargers (10/20), started at tight end and caught three passes for a then career-best 64 receiving yards. Kickstarted the Titans' opening scoring drive with a 24-yard reception on the team's first play from scrimmage. Rumbled for a 35-yard gain on a short pass early in the third quarter.

• Against Tampa Bay (10/27), started at tight end and led the team with a career-high-tying six catches and a career-best 78 receiving yards with a touchdown. Gave the Titans a 7-3 lead with a five-yard touchdown grab in the first quarter. Kickstarted the Titans' second quarter scoring drive with a 26-yard catch over the middle.

• Against Kansas City (11/10), started at tight end and led the team with four catches for 30 yards.

• Against Jacksonville (11/24), started at tight end and rushed once for four yards. Set up the Titans' second touchdown by drawing a 16-yard pass interference penalty in the end zone on a pass from Derrick Henry in the third guarter.

• At Oakland (12/8), started at tight end and caught three passes for 29 yards with a touchdown. Made an acrobatic 17-yard touchdown catch in the back of the end zone for a 35-21 lead early in the fourth quarter.

• Against Houston (12/15), started at tight end and posted five catches for 60 yards to go along with a 57-yard rush which is the longest run by a tight end in the NFL since 1976. Set up the Titans' second touchdown with a 57-yard run off right end on the first play of the fourth quarter.

 Against New Orleans (12/22), played as a reserve at tight end and snared three passes for 63 yards with a touchdown. Got open over the middle and hauled in 41-yard touchdown pass giving the Titans a 7-0 lead in the first quarter. Tied his career high with his third touchdown reception of the season.

 At New England (1/4), started at tight end and caught one pass for nine yards.

• At Baltimore (1/11), started at tight end and tied for the team lead with two catches for 12 yards with a touchdown. Gave the Titans a 7-0 lead with an acrobatic 12-yard touchdown grab in the corner of the end zone on third-and-12 in the first quarter.

• At Kansas City (1/19), started at tight end and snared three receptions for 38 yards. Set up the Titans' first touchdown with a 22-yard reception down to the Chiefs' four-yard line in the first quarter.

**2018 (13/12):** Played in 13 games with 12 starts at tight end and snared 20 receptions for 258 yards. Finished second on the team with three receiving touchdowns. Placed on injured reserve on Dec. 11, 2018 and missed the final three games. Led the team in receptions once in 2018 (at IND). Tied for the team lead in receiving yards once in 2018 (at IND).

• At Miami (9/9), started at tight end and caught one pass for 12 yards. Extended the Titans' final scoring drive with a 12-yard catch on third-and-10 late in the fourth quarter.

• At Los Angeles Chargers in London (10/21), started at tight end and snared two passes for 11 yards.

• At Dallas (11/5), started at tight end and snared two receptions for 33 yards with a touchdown. Hauled in a 26-yard pass early in the third quarter. Gave the Titans a 21-14 lead with a seven-yard touchdown on a shovel

pass in the third quarter.

• Against New England (11/11), started at tight end and collected three receptions for a career-best 45 yards with a touchdown. Gave the Titans an early 7-0 lead with a four-yard touchdown reception in the back of the end zone in the first quarter. Got the Titans' third scoring drive started with a 29-yard reception down the right sideline.

• At Indianapolis (11/18), started at tight end and led the team with a careerhigh six catches for a team-high-tying 44 receiving yards.

• At Houston (11/26), started at tight end and grabbed two receptions for 63 yards with a touchdown. Gave the Titans an early 10-0 lead with a 61-yard touchdown reception in the first quarter.

• Against N.Y. Jets (12/2), played as a reserve at tight end and caught two passes for 29 yards.

• Against Jacksonville (12/6), started at tight end and left the game midway through the second quarter with an injury.

**2017** (16/13, 2/1): Played in all 16 games with 13 starts at tight end in his rookie campaign and snared 18 receptions for 157 yards with a pair of touchdowns. Saw action in both postseason contests with one start and grabbed three passes for 19 yards. Led or tied for the team lead in receptions twice (at MIA, vs. JAX). Registered his first career receiving touchdown at Jacksonville (9/17/17). Appeared in his first career NFL game and made his first career start against Oakland (9/10/17). • Against Oakland (9/10), started at tight end in his NFL debut.

• At Jacksonville (9/17), started at tight end and snared two receptions for 30 yards, including his first career receiving touchdown. Gave the Titans a 30-3 lead with a 32-yard touchdown on a screen pass with 9:57 remaining

in the fourth quarter. • Against Seattle (9/24), started at tight end and caught a 24-yard touchdown pass. Helped block for Titans' ball carriers to collect 195 rushing yards on 35 carries (5.6 avg.). Increased the Titans lead to 23-14 with a 24-yard touchdown catch on a wheel route with 3:50 left to play in the third quarter.

• At Miami (10/8), started at tight end and led the team with five catches for 21 yards.

• Against Jacksonville (12/31), started at tight end and tied for the team lead with three receptions for 12 yards.

• At Kansas City (1/6), started at tight end and grabbed two receptions for 15 yards in his first career postseason game. Converted a critical third down with a 10-yard catch on third-and-two during the Titans' gamewinning touchdown drive in the fourth quarter.

• At New England (1/13), played as a reserve at tight end and notched one catch for four yards before leaving the game late in the third quarter with an injury.

#### COLLEGE:

• In four seasons at Florida International (2013-16), Smith appeared in 43 career games and tallied 178 receptions for 2,001 yards with 18 touchdowns.

• As a senior (2016), started in 11 games for the Panthers and was a second team, All-Conference USA honoree. Caught 42 passes for 506 yards and four touchdowns. Became the fifth player in Florida International history to register over 2,000 yards receiving during a career (2,001 yards). Finished his career registering at least one reception in every game he played (43-straight – second-most in school history).

• As a junior (2015), started eight games for the Panthers and recorded 36 catches for 397 yards and four touchdowns. Finished fourth on the team in receptions, third in receiving yards and second in receiving touchdowns. Missed the final four games of the season due to injury.

• As a sophomore (2014), appeared and started in all 12 games for the Panthers and earned first team All-Conference USA honors. Led Florida International with 710 yards on 61 catches and eight touchdowns. Also led all tight ends nationally in touchdowns, receiving yards and receptions. Set the school record for tight ends in receiving yards, touchdowns and receptions and his eight receiving touchdowns broke the previous school season-best of seven set by T.Y. Hilton (2008, 2011) and Cory McKinney (2002). The 710 receiving yards ranked seventh all-time at FIU for a season and his 61 catches were tied for fourth in a single year.

• As a freshman (2013), started all 12 games as a true freshman and earned All-Conference USA honorable mention honors as well as a spot on the league's All-Freshmen team. Led all Florida International players with 39 receptions for 388 yards and was the only FIU receiver to have a catch in all 12 games. Either led or tied for the team-lead in receptions or receiving yards in eight of 12 games. Was the first true freshman to lead

the team in receptions and receiving yards since T.Y. Hilton in 2008.Majored in liberal studies at Florida International.

PERSONAL:

#### · Has a son, Jaiyen.

• Attended West Port (Ocala, Fla.) High School and was named to the 2012 Ocala Star Banner All-County first team and the 2012 Florida Athletic Coaches Association All-District 7 Football team.

 ${\scriptstyle \bullet}$  As a senior, posted a team leading 34 catches for 517 yards and two touchdowns.

As a junior, notched nine receptions for 101 yards and two touchdowns.
Also competed in weightlifting, finishing second in the county in the 219-

pound weight class.
List of favorites: (movie) all the "Halloween" Michael Myers' films; (TV show) "Stranger Things"; (musician or band) Meek Mill; (food) chicken

and shrimp alfredo; (guilty pleasure) Swedish fish; (sports team as a child)

Philadelphia Eagles and (athlete as a child) LeBron James.

- Follow Smith on Twitter at @EasyMoney\_87.
- Follow Smith on Instagram at @jonnusmith87.
- Born Jonnu Andre Smith on Aug. 22, 1995 in Philadelphia, Pa.

## JONNU SMITH'S GAME-BY-GAME

2017 Ten	nesse	e Titans			RE	CEIVING				2019 Ten	nesse	e Titans			RE	CEIVING			
Date		Opp.	W/L	P/S	No	Yds	Avg	Lg	TD	Date		Орр.	W/L	P/S	No	Yds	Avg	Lg	TD
Sept 10		Oak	L	S	0	0		Ō	0	Sept 8	0	Cle	W	S	1	7	7.0	7	0
Sept 17	@	Jax	W	S	2	30	15.0	32t	1	Sept 15		Ind	L	S	0	0	-	0	0
Sept 24		Sea	W	S	1	24	24.0	24t	1	Sept 19	@	Jax	L	S	2	20	10.0	20	0
Oct 1	@	Hou	L	S	0	0	-	0	0	Sept 29	@	Atl	W	S	1	5	5.0	5	0
Oct 8	@	Mia	L	S	5	21	4.2	9	0	Oct 6		Buf	L	S	1	57	57.0	57	0
Oct 16		Ind	W	р	1	10	10.0	10	0	Oct 13	0	Den	L	р	1	8	8.0	8	0
Oct 22	@	Cle	W	S	2	22	11.0	14	0	Oct 20		LAC	W	S	3	64	21.3	35	0
Nov 5		Bal	W	S	0	0	-	0	0	Oct 27		TB	W	S	6	78	13.0	26	1
Nov 12		Cin	W	S	2	20	10.0	12	0	Nov 3	0	Car	L	S	3	18	6.0	7	0
Nov 16	@	Pit	L	р	0	0	-	0	0	Nov 10		KC	W	S	4	30	7.5	9	0
Nov 26	@	Ind	W	S	0	0	-	0	0	Nov 24		Jax	W	S	0	0	-	0	0
Dec 3		Hou	W	S	0	0	-	0	0	Dec 1	0	Ind	W	S	2	0	0.0	2	0
Dec 10	@	Ari	L	S	0	0	-	0	0	Dec 8	0	Oak	W	S	3	29	9.7	17t	1
Dec 17	@	SF	L	р	1	5	5.0	5	0	Dec 15		Hou	L	S	5	60	12.0	23	0
Dec 24		LAR	L	S	1	13	13.0	13	0	Dec 22		NO	L	р	3	63	21.0	41t	1
Dec 31		Jax	W	S	3	12	4.0	5	0	Dec 29	0	Hou	W	S	0	0	-	0	0
Totals			9-7	16/13	18	157	8.7	32t	2	Totals			9-7	16/14	35	439	12.5	57	3
Playoffs										Playoffs									
Jan 6	@	KC	W	S	2	15	7.5	10	0	Jan 4	@	NE	W	S	1	9	9.0	9	0
Jan 13	0	NE	L	р	1	4	4.0	4	0	Jan 11	0	Bal	W	S	2	12	6.0	12t	1
Totals			1-1	2/1	3	19	6.3	10	0	Jan 19	0	KC	L	S	3	38	12.7	22	0
						051/010				Totals			2-1	3/3	6	59	9.8	22	1
2018 Ten Date	nesse	Opp.	W/L	P/S	No	CEIVING Yds	Avg	Lg	TD	2020 Ten	nocco	o Titans			DE	CEIVING			
Sept 9	@	Mia	L	S	1	12	12.0	12	0	Date	116336	Opp.	W/L	P/S	No	Yds	Avg	Lg	TD
Sept 16	w	Hou	Ŵ	S	0	0	12.0	0	0	Sept 14	0	Den	W	S	4	36	9.0	22	1
Sept 23	@	Jax	Ŵ	S	1	9	9.0	9	0	Sept 20	6	Jax	Ŵ	S	4	84	21.0	63	2
Sept 30	e	Phi	Ŵ	S	0	0	-	0	0	Sept 27	@	Min	Ŵ	S	5	61	12.2	21	0
Oct 7	@	Buf	Ľ	S	0	0	-	0	0	Oct 13	۳	Buf	Ŵ	S	5	40	8.0	14	2
Oct 14	œ	Bal	Ĺ	S	1	12	12.0	12	0	Oct 18		Hou	Ŵ	S	1	13	13.0	13	0
Oct 21	@	LAC	Ĺ	S	2	11	5.5	8	0	Oct 25		Pit	Ľ	S	1	9	9.0	9	ů 0
Nov 5	@	Dal	Ŵ	S	2	33	16.5	26	1	Nov 1	@	Cin	L	S	2	29	14.5	19	ů 0
Nov 11	9	NE	W	S	3	45	15.0	29	1	Nov 8	0	Chi	W	S	2	32	16.0	30	1
Nov 18	@	Ind	Ľ	S	6	44	7.3	-0	0	Nov 12		Ind	L	S	2	14	7.0	8	0
Nov 26	@	Hou	L	S	2	63	31.5	61t	1	Nov 22	@	Bal	W	S	4	20	5.0	8	1
Dec 2	9	NYJ	w	p	2	29	14.5	18	0	Nov 29	0	Ind	W	p	0	0	-	0	0
Dec 6		Jax	W	S	0	0	-	0	0	Dec 6	0	Cle	L	IĂ					
Dec 16	@	NYG		Pla	ced on injured	I reserve on D	ec. 11, 201	8		Dec 13	@	Jax	W	S	2	20	10.0	11	0
Dec 22	0	Was			,		,			Dec 20	0	Det	W	S	5	52	10.4	19	0
Dec 30		Ind								Dec 27	@	GB	L	S	3	30	10.0	12t	1
Totals			7-6	13/12	20	258	12.9	61t	3	Jan 3	@	Hou	W	S	1	8	8.0	8	0
			-	=					-	Totals	0		11-5	15/14	41	448	10.9	63	8
										I									

				JO	NNU S	MITH	S NFL	. STATI	STICS					
REGU	LAR SEASON				REC	EIVING				RUSH	IING			
Year	Team	GP	GS	No	Yds	Avg	Lg	TD	Att	Yds	Avg	Lg	TD	
2017	Tennessee	16	13	18	157	8.7	32t	2	0	0	-	Ō	0	
2018	Tennessee	13	12	20	258	12.9	61t	3	0	0	-	0	0	
2019	Tennessee	16	14	35	439	12.5	57	3	4	78	19.5	57	0	
2020	Tennessee	15	14	41	448	10.9	63	8	2	4	2.0	3	1	
NFL T	otals	60	53	114	1,302	11.4	63	16	6	82	13.7	57	1	
PLAY	OFFS				REC	EIVING				RUSH	IING			
Year	Team	GP	GS	No	Yds	Avg	Lg	TD	Att	Yds	Avg	Lg	TD	
2017	Tennessee	2	1	3	19	6.3	10	0	0	0	-	0	0	
<u>2019</u>	Tennessee	3	3	6	59	9.8	22	1	0	0	-	0	0	
NFL T	otals	5	4	9	78	8.7	22	1	0	0	-	0	0	

#### Single-Game Highs

Receptions - 6 (Twice, last vs. Tampa Bay 10/27/19) Receiving Yards - 84 vs. Jacksonville (9/20/20) Long Reception - 63 vs. Jacksonville (9/20/20) Receiving Touchdowns - 2 (Twice, last vs. Buffalo 10/13/20) Rushes - 1 (Six times, last at Jacksonville 12/13/20) Rushing Yards - 57 vs. Houston (12/15/19) Long Rush - 57 vs. Houston (12/15/19) Rushing Touchdowns - 1 vs. Indianapolis (11/12/20)

#### Playoff Single-Game Highs

Receptions - 3 at Kansas City (1/19/20) Receiving Yards - 38 at Kansas City (1/19/20) Long Reception - 22 at Kansas City (1/19/20) Touchdowns - 1 at Baltimore (1/11/20)

#### Additional Career Statistics

Misc. Tackles - 1 (2017), 1 (2018), 4 (2019), **1 (2020)** Kickoff Returns - 1 for 16 yards (2019)



**PRO:** The Titans added free agent cornerback Tye Smith to the roster during the 2017 offseason to provide competition and flexibility in the secondary. The 6-foot, 195-pounder made the Titans' roster out of training camp in 2017 and set then career-highs with 11 tackles, an interception and eight special teams tackles. He spent the entire 2018 campaign on injured reserve, but bounced back to make a career-best 24 tackles in 2019. Smith entered the league as the Seattle Seahawks fifth-round pick (170th overall) in the 2015 NFL Draft. He spent the 2016 season on the Seahawks and Washington practice squads.

#### **CAREER HIGHLIGHTS:**

• In 2019, Smith saw action in nine games and collected a career-best 24 tackles. He produced some big plays during the season, including a 63-yard touchdown return of a blocked field goal at Indianapolis and a forced fumble that was returned 47 yards by Jayon Brown at Oakland.

• In 2017, Smith played in a career-high 15 games in his first season with the Titans and posted 11 tackles, an interception and eight special teams stops.

#### **TITANS TIDBITS:**

• In the spring of 2018, Smith hosted his first "Simple Greatness" youth football clinic at St. Augustine University in his hometown of Raleigh, N.C. Smith says Simple Greatness to him means, "It can't be measured. It means heart, dedication. It's all the intangibles that we as a society overlook because we look so much at things we can measure." Fellow NFL players Todd Gurley II, Jamison Crowder and Keith Marshall were special guest coaches.

• Smith enjoys volunteering his free time in the community and he helped raise money for Habitat for Humanity in 2018 with a bowling event and kids field day activity in his hometown of Raleigh, N.C.

• In May 2019, Smith held the second annual Simple Greatness Football Camp, hosting 300 kids for the free camp in Raleigh.

• He has his own website, www.simplegns.com.

#### CAREER TRANSACTIONS:

• The Raleigh, N.C. native was selected by the Seattle Seahawks in the fifth round (170th overall) of the 2015 NFL Draft.

- Waived by the Seahawks on Sept. 3, 2016.
- Signed by the Seahawks to the team's practice squad on Sept. 8, 2016.
- · Waived by the Seahawks on Sept. 20, 2016.
- Signed by Washington to the team's practice squad on Sept. 27, 2016.
- Signed by the Titans as a free agent on Jan. 1, 2017.
- Re-signed by the Titans as a free agent on March 17, 2019.
- Waived by the Titans on Nov. 2, 2019 and re-signed by the Titans on Nov. 5, 2019.
- Re-signed by the Titans as a free agent on April 21, 2019.
- Released by the Titans on Sept. 5, 2020 and signed to the team's practice squad a day later.

• Signed by the Titans to their active roster from the practice squad on Sept. 14, 2020.

#### **SEASON RECAPS:**

**2020 (12/3 - Tennessee):** Placed on injured reserve on Nov. 7, 2020. Activated from injured reserve designated to return on Nov. 28, 2020. Has tied for the team lead in special teams tackles once in 2020 (vs. CLE).

• At Denver (9/14), played as a reserve on special teams.

· Against Jacksonville (9/20), saw action as a reserve at cornerback and

posted two tackles.

• At Minnesota (9/27), played as a reserve at cornerback and on special teams.

• Against Buffalo (10/13), saw significant action as a reserve at cornerback and tallied two tackles.

• Against Houston (10/18), played as a reserve on special teams and saw limited snaps at cornerback where he recorded a tackle.

 $\bullet$  Against Pittsburgh (10/25), started at cornerback and registered four tackles.

• At Cincinnati (11/1), was inactive.

• At Indianapolis (11/29), played as a reserve on special teams.

• Against Cleveland (12/6), tied for the team lead with a special teams stop on coverage units.

• At Jacksonville (12/13), started at cornerback and notched three tackles, including a stop for loss and a pass defensed. Shot into the backfield and stonewalled James Robinson for a four-yard loss on a rush off left end early in the first quarter. Broke up a pass intended for Collin Johnson in the first stanza.

• Against Detroit (12/20), started at cornerback and produced two tackles.

• At Green Bay (12/27), played as a reserve on special teams.

• At Houston (1/3), saw action as a reserve on special teams in the Titans' division-clinching victory.

**2019** (9/3, 3/0 - Tennessee): Played in nine games with three starts at cornerback and collected 24 tackles, two forced fumbles, four special teams stops and touchdown return on a blocked field goal. Was inactive for six games and spent one week off the roster. Appeared in all three postseason contests and recorded two special teams tackles. Led the team in special teams tackles three times in 2019 (at DEN, vs. LAC, at KC). • At Denver (10/13), led the team with two special teams tackles on coverage units.

• At Indianapolis (12/1), saw action as a reserve at cornerback and posted eight tackles, a forced fumble and a blocked field goal returned for a touchdown. Scooped up Dane Cruikshank's blocked field goal of Adam Vinatieri's 46-yard attempt and raced 63 yards for a touchdown to give the Titans a 24-17 lead late in the fourth quarter. Clinched the victory by forcing a Ross Travis fumble that was recovered by Kamalei Correa at the Titans' eight-yard line late in the fourth quarter.

• At Oakland (12/8), started at cornerback and amassed eight tackles and a forced fumble. Forced a Darren Waller fumble along the sideline that was scooped up by Jayon Brown and returned 47 yards for a touchdown early in the fourth guarter.

• Against Houston (12/15), started at cornerback and totaled four tackles.

• At Houston (12/29), started at cornerback and recorded four tackles.

 $\bullet$  At Kansas City (1/19), tied for the team lead with two special teams tackles on coverage units.

**2018 (0/0 - Tennessee):** Placed on injured reserve on July 31 after suffering an injury during training camp.

**2017** (15/1, 2/2 - Tennessee): Played in 15 games with one start at cornerback and set career-highs with 11 tackles, an interception and eight special teams tackles. Was inactive for one contest. Started his first two career postseason games and tallied eight tackles and two special teams stops. Collected his first career NFL interception at Miami (10/8/17). Made his first career NFL start at cornerback against the Los Angeles Rams (12/24/17). Led or tied for the team lead in special teams tackles twice in 2017 (vs. HOU, at SF).

• Against Oakland (9/10), saw action as a reserve on special teams and

limited snaps as an extra cornerback. Posted his first career tackle on defense.

 At Miami (10/8), played as a reserve at cornerback and notched his first career interception. Notched two special teams tackles on coverage units.
 Registered his first career interception when he picked off a Jay Cutler pass that was deflected by Wesley Woodyard in the second quarter.

• Against Houston (12/3), tied for the team lead with two special teams tackles on coverage units.

• At San Francisco (12/17), led the team with two special teams tackles on coverage units.

• Against Los Angeles Rams (12/24), made his first career NFL start at cornerback and notched six tackles. Registered a special teams tackle on coverage units.

• Against Jacksonville (12/31), saw significant action as a reserve at cornerback and tallied four tackles.

• At Kansas City (1/6), started at cornerback and recorded five tackles in his first career postseason game. Posted a special teams tackle.

• At New England (1/13), started at cornerback and registered three tackles. Notched a special teams tackle on coverage units. Stopped James White for no gain on a rush off left tackle in the final stanza.

**2016 (0/0 - Seattle, Washington):** Spent time on the Seahawks and Washington practice squads.

**2015** (4/0 - Seattle): Was inactive for most of the season but appeared in four games on special teams and recorded one special teams tackle.

• Against Chicago (9/27), made his NFL debut and posted one special teams tackle.

#### COLLEGE:

• Appeared in 50 games with 42 starts over his four-year career at Towson. Recorded the fifth-most tackles in program history with 312, five interceptions with one returned for a touchdown, 28 passes defensed, four sacks, five forced fumbles and two fumble recoveries.

As a senior (2014), started all 12 games at cornerback. Posted 84 tackles,
 2.5 tackles for loss, one interception, six passes defensed, forced one fumble and recovered one fumble. Was first team All-CAA selection and AP FCS All-American as a senior.

• As a junior (2013), appeared in all 16 games and started 15. Recorded 103 tackles, 4.5 for loss, one sack, two interceptions, ranked eighth in the league in passes defensed with 14, forced two fumbles and recovered one fumble. Named second team All-CAA and was a member of the preseason All-CAA team.

• As a sophomore (2012), started all 11 games for the Tigers. Had a teamleading 75 tackles, one interception, forced two fumbles and recovered one fumble. Earned third team All-CAA honors.

• As a freshman (2011), appeared in 11 games and made four starts as a true freshman. Posted 49 tackles, two interceptions for 45 yards, forced one fumble and recovered one fumble.

• Majored in sports management and minored in business at Towson.

#### **PERSONAL**:

· Attended Wakefield (N.C.) High School where he played cornerback,

wide receiver and returned kicks. Posted 88 tackles, four interceptions, eight pass breakups and three tackles for loss as a senior. Also caught 16 passes for 307 yards and three touchdowns on offense and tallied 515 yards as a return specialist in 2010.

• Son of Willie and Keyya Frederick.

Has eight siblings.

• List of favorites: (movie) the "Bourne Series"; (musician or band) Lil Wayne; (athlete) LeBron James; (book) "A New Earth: Awakening Your Life's Purpose" by Eckhart Tolle; (hobbies) bowling, fishing and playing XBox.

Follow Smith on Instagram at @TyeSmith.

• Follow Smith on Twitter at @TyeSmithCB.

• Born Tye Smith on May 3, 1993 in Raleigh, N.C.

## **TYE SMITH'S GAME-BY-GAME**

:	2015 Sea	ittle Seah	nawks	;																2019 Te	nnessee	Titan	S															
	Date	Орр	W/L	P/S	Tot S	iolo /	Asst	Sk	- Yds	QBP	TFL	Int -	Yds ·	TD	PD	FF	FR - `	Yds S	SpT	Date	Орр	W/L	. P/S	Tot S	Solo	Asst	Sk	- Yds	QBP	TFL	Int - '	Yds -	TD	PD	FF /	FR - Y	ds S	σT
9		@ StL	LD	NP																Sept 8	@ Cle	W	IA															
9	Sept 20	@ GB	L	IA																Sept 15	Ind	L	IA															
9	Sept 27	Chi	W	р	0	0	0	0.0	0.0	0	0	0	0	0	0	0	0	0	1	Sept 19	@ Jax	L	р	0	0	0	0.0	0.0	0	0	0	0	0	0	0	0	0	0
(	Oct 5	Det	W	p	0	0	0	0.0	0.0	0	0	0	0	0	0	0	0	0	0	Sept 29		W	IÀ															
(	Oct 11	@ Cin	L	IA																Oct 6	Buf	L	IA															
(	Oct 18	Car	L	IA																Oct 13	@ Den	ı L	p	0	0	0	0.0	0.0	0	0	0	0	0	0	0	0	0	2
(	Oct 22	@ SF	WD	NP																Oct 20	LAC	W	D	0	0	0	0.0	0.0	0	0	0	0	0	0	0	0	0	1
1	lov 1	@ Dal	W	IA																Oct 27	TB	W		Ő	Ő	0	0.0	0.0	0	Ő	0	Õ	Õ	Õ	0	0	Õ	0
	Nov 15	Ari	L																	Nov 3	@ Car		NOR	v	0	•	0.0	0.0	Ŭ	0	•	v	v	v	0	Ŭ	v	č
	Vov 22	SF	W	IA																Nov 10	KC	Ŵ																
	Vov 29	Pit	W	IA																Nov 24	Jax	Ŵ																
	Dec 6	@ Min		IA																Dec 1	@ Ind	W	b	8	6	2	0.0	0.0	0	٥	٥	٥	٥	٥	1	0	0	0
	Dec 13	@ Bal	W	IA																Dec 8	@ Oak		S	8	6	2	0.0	0.0	0	0	0	0	0	0	1	0	0	0
	Dec 20	Cle	Ŵ	a	٥	0	0	0.0	0.0	0	0	0	0	0	0	0	0	0	0	Dec 8 Dec 15	Hou		S	0 4	3	1	0.0	0.0	0	0	0	0	0	0	0	0	0	0
	Dec 20 Dec 27	StL	L	р р	0	0	0	0.0	0.0	0	0	0	0	0	0	0	0	0	0			L .		4	0	0		0.0	•	•	0	0	0	0	0	0	•	1
	lan 3	@ Ari		IA	0	0	0	0.0	0.0	0	0	0	0	0	U	0	0	0	0	Dec 22	NO	L	р	-	-	-	0.0		0	0 0	0	0	0	0	0	0	0 0	0
	otals	(@ All	10-6		0	0	0	0.0	0.0	0	0	0	0	0	0	0	0	0	1	Dec 29	@ Hou			4	4	0	0.0	0.0	0	-	0	0	0	0	0	0	•	<u> </u>
	oldis		10-0	4/0	U	U	U	0.0	0.0	U	U	U	U	U	U	U	U	U	1	Totals		9-7	9/3	24	19	5	0.0	0.0	0	0	U	0	U	0	2	0	0	4
	047 Tom		<b>-</b> :																	Playoff				•	~	•			•	~	•	~	•	•	~	~	•	~
		nessee 1			T-4 0			01.	Vala	000	TEI	l	V-1-	-	-			/.l. (		Jan 4	@ NE	W	р	0	0	0	0.0	0.0	0	0	0	0	0	0	0	0	0	0
	Date	Opp			Tot S	010 /			- Yds	QBP	TFL									Jan 11	@ Bal	W	р	0	0	0	0.0	0.0	0	0	0	0	0	0	0	0	0	0
	Sept 10	Oak	L	р	1	1	0	0.0	0.0	0	0	0	0	0	0	0	0	0	0	Jan 19	@ KC	L	р	0	0	0	0.0	0.0	0	0	0	0	0	0	0	0	0	2
	Sept 17	@ Jax	W	IA	•			~ ~							•		•	•	•	Totals		2-1	3/0	0	0	0	0.0	0.0	0	0	0	0	0	0	0	0	0	2
	Sept 24	Sea	W	р	0	0	0	0.0	0.0	0	0	0	0	0	0	0	0	0	0																			
	Oct 1	@ Hou	L	р	0	0	0	0.0	0.0	0	0	0	0	0	0	0	0	0	0		nnessee																	
	Oct 8	@ Mia	L	р	0	0	0	0.0	0.0	0	0	1	14	0	1	0	0	0	2	Date	Орр		. P/S					- Yds		TFL	Int - '		TD	PD	FF I	FR - Y	′ds Sj	_
	Oct 16	Ind	W	р	0	0	0	0.0	0.0	0	0	0	0	0	0	0	0	0	0	Sept 14	<u> </u>		р	0	0	0	0.0	0.0	0	0	0	0	0	0	0	0	0	0
	Oct 22	@ Cle	W	р	0	0	0	0.0	0.0	0	0	0	0	0	0	0	0	0	0	Sept 20		W	р	2	1	1	0.0	0.0	0	0	0	0	0	0	0	0	0	0
	Vov 5	Bal	W	р	0	0	0	0.0	0.0	0	0	0	0	0	0	0	0	0	1	Sept 27		W	р	0	0	0	0.0	0.0	0	0	0	0	0	0	0	0	0	0
	Vov 12	Cin	W	р	0	0	0	0.0	0.0	0	0	0	0	0	0	0	0	0	0	Oct 13	Buf	W	р	2	2	0	0.0	0.0	0	0	0	0	0	0	0	0	0	0
	Vov 16	@ Pit	L	р	0	0	0	0.0	0.0	0	0	0	0	0	0	0	0	0	0	Oct 18	Hou	W	р	1	1	0	0.0	0.0	0	0	0	0	0	0	0	0	0	0
	lov 26	@ Ind	W	р	0	0	0	0.0	0.0	0	0	0	0	0	0	0	0	0	0	Oct 25	Pit	L	S	4	3	1	0.0	0.0	0	0	0	5	0	0	0	0	0	0
[	Dec 3	Hou	W	р	0	0	0	0.0	0.0	0	0	0	0	0	0	0	0	0	2	Nov 1	@ Cin	L	IA															
[	Dec 10	@ Ari	L	р	0	0	0	0.0	0.0	0	0	0	0	0	0	0	0	0	0	Nov 8	Chi	W	IR															
[	Dec 17	@ SF	L	р	0	0	0	0.0	0.0	0	0	0	0	0	0	0	0	0	2	Nov 12	Ind	L	IR															
[	Dec 24	LAR	L	S	6	6	0	0.0	0.0	0	0	0	0	0	0	0	0	0	1	Nov 22	@ Bal	W	IR															
[	Dec 31	Jax	W	р	4	3	1	0.0	0.0	0	0	0	0	0	0	0	0	0	0	Nov 29	@ Ind	W	р	0	0	0	0.0	0.0	0	0	0	0	0	0	0	0	0	0
1	otals		9-7	15/1	11	10	1	0.0	0.0	0	0	1	14	0	1	0	0	0	8	Dec 6	Cle	L	p	0	0	0	0.0	0.0	0	0	0	0	0	0	0	0	0	1
F	Playoffs																			Dec 13	@ Jax	Ŵ	Ś	3	2	1	0.0	0.0	0	1	0	0	0	1	0	0	0	0
	lan 6	@ KC	W	S	5	4	1	0.0	0.0	0	0	0	0	0	0	0	0	0	1	Dec 20	Det	Ŵ	S	2	1	1	0.0	0.0	Ő	0	0	0	0	0	0	0	Õ	0
	lan 13	@ NE	L	S	3	2	1	0.0	0.0	0	0	0	0	0	0	0	0	0	1	Dec 27	@ GB	1	p	0	0	0	0.0	0.0	0	0	0	Ő	0	0	0	0	Õ	0
	otals	0	1-1		8	6	2	0.0	0.0	Ů	Ő	Ů	Ů	Ů	Ů	Ů	Ů	Ů	2	Jan 3	@ Hou	Ŵ		0	0	0	0.0	0.0	0	0	0	0	õ	0	0	0	0	0
					-	-	-				,	-	-	-	-	-	-	-	-	Totals	<b>W</b> 1100		5 12/3	-	10	4	0.0	0.0	0	1	0	5	0	1	0	0	0	1
																				- i utal3		115	1213	14	10	- 1	0.0	0.0	J		v	5	v		v	v	v	1

## **TYE SMITH'S NFL STATISTICS**

REGU	LAR SEASON			ТАС	KLES						INT	ERCE	ΡΤΙΟΙ	NS		FUN	/BLE	S	
Year	Team	GP	GS	Tot	Solo	Asst	Sk	Yds	QBP	TFL	No	Yds	Lg	TD	PD	FF	FR	Yds	SpT
2015	Seattle	4	0	0	0	0	0.0	0.0	0	0	0	0	0	0	0	0	0	0	1
2016	Seattle/Wash	n 0	0			F	ractic	e Squa	ad										
2017	Tennessee	15	1	11	10	1	0.0	0.0	0	0	1	14	14	0	1	0	0	0	8
2018	Tennessee	0	0			II	njured	Rese	rve										
2019	Tennessee	9	3	24	19	5	0.0	0.0	0	0	0	0	0	0	0	2	0	0	4
2020	Tennessee	12	3	14	10	4	0.0	0.0	0	1	0	5	5	0	1	0	0	0	1
NFL TO	otals	40	7	49	39	10	0.0	0.0	0	1	1	19	14	0	2	2	0	0	14

PLAY	OFFS			ТАС	KLES						INT	ERCE	ΡΤΙΟ	NS		FUN	BLE	S	
Year	Team	GP	GS	Tot	Solo	Asst	Sk	Yds	QBP	TFL	No	Yds	Lg	TD	PD	FF	FR	Yds	SpT
2017	Tennessee	2	2	8	6	2	0.0	0.0	0	0	0	0	Ō	0	0	0	0	0	2
2019	Tennessee	3	0	0	0	0	0.0	0.0	0	0	0	0	0	0	0	0	0	0	2
NFL T	otals	5	2	8	6	2	0.0	0.0	0	0	0	0	0	0	0	0	0	0	4

#### Single-Game Highs

Tackles - 8 (Twice, last at Oakland 12/8/19) Interceptions - 1 at Miami (10/8/17) Forced Fumbles - 2 (Twice, last at Oakland 12/8/19) Special Teams Tackles - 2 (Four times, last at Denver 10/13/19)

#### Playoff Single-Game Highs

Tackles - 5 at Kansas City (1/6/18) Special Teams Tackles - 2 at Kansas City (1/19/20)

#### Additional Statistics

Touchdowns - 1, 63-yard field goal block return at Indianapolis (12/1/19)



**PRO:** The Titans signed Geoff Swaim as a free agent during the 2020 training camp to add competition and experience to the tight end room. The 6-foot-4-inch, 260-pounder was originally drafted by the Dallas Cowboys in the seventh round (246th overall) of the 2015 NFL Draft. Swaim appeared in 37 games with 18 starts and caught 35 passes for 336 yards and one touchdown in his four seasons with the Cowboys. The Chico, Calif. native spent the 2019 season with the Jacksonville Jaguars and totaled 13 catches for 65 yards before being placed on injured reserve.

#### CAREER HIGHLIGHTS:

• In 2018, Swaim set career marks in receptions (26), receiving yards (242) and receiving touchdowns (1).

#### **TITANS TIDBITS:**

• Swaim's brother, Mycal, played safety at Eastern Michigan. Mycal signed as a rookie free agent with the Tampa Bay Buccaneers following the 2014 NFL Draft.

#### **CAREER TRANSACTIONS:**

• The Chico, Calif., native was selected by the Dallas Cowboys in the seventh round (246th overall) of the 2015 NFL Draft.

- Signed by the Jacksonville Jaguars as a free agent on May 15, 2019.
- Released by the Jaguars on March 17, 2020.
- Signed by the Titans as a free agent on Aug. 19, 2020.

#### **SEASON RECAPS:**

**2020 (10/8 - Tennessee):** Has tied the team lead in special teams tackles once in 2020 (vs. HOU).

- At Denver (9/14), was inactive.
- Against Jacksonville (9/20), was inactive.
- At Minnesota (9/27), was inactive.

• Against Buffalo (10/13), started at tight end in his Titans debut and helped open holes for Titans' rushers to gain 139 yards on the ground.

• Against Houston (10/18), saw significant action as a reserve at tight end and caught two passes for 10 yards. Posted a special teams tackle on coverage units.

- Against Pittsburgh (10/25), saw action as a reserve on special teams.
- At Cincinnati (11/1), was inactive.
- Against Chicago (11/8), was inactive.
- Against Indianapolis (11/12), started at tight end.

• At Baltimore (11/22), started at tight end and hauled in one reception for nine yards.

• At Indianapolis (11/29), started at tight end and caught three passes for 30 yards. Helped block for Titans' rushers to gain 229 yards on 45 carries. Extended the Titans' opening touchdown drive with an eight-yard catch to the Colts' 12-yard line on third-and-one in the first quarter.

· Against Cleveland (12/6), started at tight end.

At Jacksonville (12/13), started at tight end and caught three passes for 34 yards with a touchdown. Helped open holes for Titans' rushers to gain 249 yards on the ground, including a 215-yard performace by Derrick Henry. Got open in the end zone for a five-yard touchdown catch and a 24-3 advantage early in the third quarter. Set up the Titans final touchdown with a 16-yard catch down to the Jaguars' one-yard line in the third stanza.
Against Detroit (12/20), was inactive.

• At Green Bay (12/27), started at tight end.

• At Houston (1/3), started at tight end and blocked for Derrick Henry to gain a franchise-record 250 rushing yards in the Titans' division-clinching victory and in the process become the eighth player in NFL history to eclipse 2,000 rushing yards in a season.

**2019 (6/2 - Jacksonville):** Saw action in six games with two starts and caught 13 passes for 65 yards before being placed on injured reserve on Oct. 22, 2019.

• Against Kansas City (9/8), made four receptions for 17 yards.

**2018 (9/9 - Dallas):** Started nine games and tallied career-highs with 26 catches for 242 yards and one touchdown. Placed on injured reserve on Dec. 22, 2018.

• At Seattle (9/23), made a career-high five receptions for 47 yards.

 $\bullet$  Against Detroit (9/30), caught three passes for 39 yards and his first career touchdown.

• At Houston (10/7), totaled a career-high 55 receiving yards on three catches, including a career-long 43-yard reception.

**2017 (15/2 - Dallas):** Played in 15 games and made two starts. Caught two passes for 25 yards.

**2016 (9/6 - Dallas):** Saw action in nine games with six starts and made six catches for 69 yards. Placed on injured reserve on Nov. 16, 2016.

- Against N.Y. Giants (9/11), caught one pass for 21 yards.
- At Washington (9/18), made two catches for 29 yards.

**2015 (4/0 - Dallas):** Appeared in four games and totaled one reception for no gain.

#### COLLEGE:

• In two seasons at Texas (2013-14), Swaim played in 26 games with 22 starts and totaled 13 catches for 84 yards and one touchdown. Transferred to Texas from Butte College (Calif.) where he played two seasons.

• As a senior (2014), started all 13 games for the Longhorns and totaled 10 receptions for 60 yards and one touchdown.

• As a junior (2013), played in all 13 games with nine starts at Texas and posted three catches for 14 yards. Earned honorable mention All-Big 12 recognition by the league's coaches.

Transferred to Texas from Butte College (Calif.) where he helped Butte to back-to-back bowl wins and the 2012 Nor Cal Conference Championship.
Majored in corporate communications at Texas.

#### **PERSONAL:**

• Attended Pleasant Valley (Calif.) High School where he earned an all-city selection and all-league honors at linebacker after totaling 124 tackles, six sacks and one interception as a senior.

- Also played basketball.
- Son of Casey and Kathy Swaim.
- · Has three siblings.
- · Born Geoff Swaim on Sept. 16, 1993 in Chico, Calif.

## **GEOFF SWAIM'S GAME-BY-GAME**

Opin         VML         PS         No         Yds         Avg         Lg         TD           Sept 30         VV         W         PA         0         0.0         0         0           Sept 20         Qi         L         IA         0         0.0         0         0           Sept 20         Qi         L         IA         0         0.0         0         0           Vari         Sage 30         Det         W         S         0         0         -         -         0           Vari         Sage 30         Det         W         S         0         0         -         -         0           Vari         Sage 1         IA         -         -         -         -         0	2015 Dal	las Co	owbovs			R	ECEIVING				2018 Dall	las Co	wbovs			RE	CEIVING			
Sent 30         N°G         W         IA         Sent 30         Sent 30         C         Sent 30         Sent 40         C         Sent 40         C         Sent 40         V				W/L	P/S			Avg	Lg	TD				W/L	P/S			Avg	Lg	TD
Sept20         Phi         W         p         1         0         0.0         0         Sept27         N'G         W         0         0         -         -         0           Cot4         @         NO         L         IA         -         0         00         223         @         Sea         L         IA         3         33         13         43         40           Otd 50         @         NVG         L         IA         -         -         0         Sept30         Det         W         3         33         13         43         40           Nvn 15         @         TB         L         IA         -         -         -         0         00         01         33         13         43         10         00         01         Nv1         ED         Nv1         L         IA         Nv1         IA         Nv1         IA         Nv1         IA         IA         Nv1         IA         IA         IA								J			Sept 9	@		L		3	18	-		
Sept27         Aul         L         IA           Oct14         0, 0         L         1A           Oct15         0, NY6         L         1A           Oct15         0, NY6         L         1A           NY6         L         1A         1A           NY6         L         1A         1A           NY72         0, Nim         L         1A           Der<7		0		W		1	0	0.0	0	0	Sept 16	Ŭ	NYG	W		0	0	-	-	0
Circl4         @         NO         L         IA           Oct2         @         NNG         L         IA		0	Atl	L							Sept 23	@	Sea	L		5	47	9.4	20	0
Cot17       0       NPG       L       IA       3       55       18.3       43       0         Cot12       0       NPG       L       IA       -       -       0       105       1       0         Nor1       Sea       L       IA       -       -       0       105       1       0         Nor15       0       T8       L       IA       -       -       0       0       10       0       105       1       0       0       0       12       0       Nor5       T       L       IA       Nor11       0       Nor4       PH       V       4       24       60       12       0       Nor5       T       10       0       Nor5       T       10       0       10       0       10       0       10       0       10       0       10       0       0       0       10       0       0       0       10       10       0		@	NO	L	IA						Sept 30	0	Det	W		3	39	13.0	31	1
Child 20       0       NYG       L       IA         NYN 1       Sea       L       IA         NYN 15       0       NY       NY </td <td>Oct 11</td> <td>0</td> <td></td> <td>L</td> <td>S</td> <td>0</td> <td>0</td> <td>-</td> <td>0</td> <td>0</td> <td></td> <td>@</td> <td>Hou</td> <td>L</td> <td></td> <td>3</td> <td>55</td> <td>18.3</td> <td>43</td> <td>0</td>	Oct 11	0		L	S	0	0	-	0	0		@	Hou	L		3	55	18.3	43	0
Nor:1       Sea       L       IA         Nor:8       PH       L       IA         Nor:15       @       TB       L       IA         Nor:22       @       Ma       W       IA       Nor:15       @       TB       L       IA         Nor:23       @       Ma       W       IA       Nor:16       @       Nor:16       Nor:16 <td< td=""><td>Oct 25</td><td>0</td><td></td><td></td><td>IA</td><td></td><td></td><td></td><td></td><td></td><td>Oct 14</td><td>0</td><td>Jax</td><td></td><td></td><td>2</td><td>21</td><td>10.5</td><td>1</td><td>0</td></td<>	Oct 25	0			IA						Oct 14	0	Jax			2	21	10.5	1	0
Novis (s)       Phi L       IA         Novis (s)       Totals       A       A         Novis (s)       Car       L       A         Novis (s)       Car       L       A         De: 30       (G)       Novis (s)       A       24       6.0       12       0         De: 10       Nit (s)       (S)       A       24       2.0       2.4       2.3       4.3       1         De: 27       (B)       Bal       (L       P       0       -       0       0       -       0       0       -       0       0       -       0       0       -       0       0       -       0       0       -       0       0       -       0       0       -       0       0       -       0       0       -       0       0       -       0       0       -       0       0       -       0       0       -       0       0       -       0       0       -       0       0       0       0       0       0       0       0       0       0       0       0       0       0       0       0       0       0       0<	Nov 1	0	Sea	L	IA						Oct 21	@	Was	L		3	25	8.3	17	0
Nov22       Ome       Ma       Ma       Ma       Ma       Ma       Ma       Ma       Ma       Ma       Placed on injured reserve on Doc.22, 2016.       Placed on injured reserve on Doc.22, 2016.       Placed on injured reserve on Doc.22, 2016.       Ma       M	Nov 8		Phi	L	IA						Nov 5	-	Ten	L	IA					
Nov22       Q       Mia       W       IA       24       6.0       12       0         Nov26       Car       L       IA       -       -       0       10	Nov 15	0	TB	L	IA						Nov 11	@	Phi	W		3	13	4.3	7	0
Nov 26         Car         L         IA           Dec 7         0         Was         W         IA           Dec 13         0         0         1         A           Dec 14         NV         L         IA           Dec 17         0         Buf         L         p         0         -         0         0           Jan 1         Was         L         p         0         -         0         0           Jan 1         Was         L         p         0         -         0         0           Jan 1         Was         L         p         0         -         0         0           Jan 1         Was         K         L         p         0         -         0         0           Jan 1         Vas         No         Yas	Nov 22		Mia	W	IA						Nov 18		Atl	W		4	24	6.0	12	0
Dec 13       O       G       B       H         Dec 19       NYJ       L       A       Dec 10       NYJ       L       A       TO       Dec 10       Opp.       WIL       PIS       No       Yds       Avg       Lg       TO       Dec 11       No       Yds       Avg       Lg       TO       Dec 11       No       Yds       Avg       Lg       TO       Sept 18       CL       P       4       17       4.3       5       O         2016 Datas Cowhoys       EECEIVING       EECEIVING       EECEIVING       Sept 18       CL       P       4       4.0       4.0       4.0       0       0       0       0       0       0       1.6       0       0       1.6       0	Nov 26	0	Car	L	IA							-			Plac	ced on injured	d reserve on [	Dec. 22, 20 <sup>-</sup>	16.	
Dec13       @       GB       L       IA         Dec27       @       Buf       L       p       0       -       0       0         Jan 1       Was       L       p       0       -       0       0         Jan 1       Was       L       p       0       -       0       0         Jan 1       Was       L       p       0       -       0       0         Jan 1       Was       L       p       0       -       0       0       0       Sept 18       RC EVING       Sept 18       RC L       p       4       17       4.3       5       0         Sept 18       Q       WiL       PS       No       Yds       Avg       Lg       TD         Sept 18       Q       WiL       PS       No       Yds       Avg       Lg       0         Cit2       Q       SF       W       Q       0       -       0       0       0       0       0         Cit2       Q       Cita       S       0       -       0       0       0       0       0       0       0       0       0       0	Dec 7	0	Was	W	IA						Totals			5-5	15/2	26	242	9.3	43	1
Deci9       NYJ       L       IA       P       0       0       0       0       Display       EECEINIG         Deci27       @       Buf       L       p       0       0       0       0       0       70als       VIA       P       No       Ydis       Ag       Lg       TO         Date       Opp.       MU       PS       No       Ydis       Ay       Lg       TO       Ad       3       5       0         Sept 13       Opp.       MU       PS       No       Ydis       Ay       Lg       TO       Ad       4.7       9       0         Sept 11       NYG       L       S       1       21       21.0       21       0	Dec 13		GB	L	IA															
Jan 1         Wes         L         p         0         0         -         0         0         Sep18         KC         L         p         4         17         4.3         5         0           2016 Dallas Cowboys         RECEIVING         Sep18         KC         L         p         3         14         4.7         9         0           Sep11         NYG         L         S         1         21         21.0         21         0         Sep18         KC         L         p         3         14         4.7         9         0           Sep11         NYG         L         S         1         21         21.0         21         0         0         Cit         W         S         3         17         5.7         9         0           Sep13         Was         W         S         0         -         0	Dec 19	0	NYJ	L	IA						2019 Jac	ksonv	ville Jagu	lars		RE	CEIVING			
Jant         Was         L         p         0         0         -         0         0         Sept18         KC         L         p         4         17         4.3         5         0           2016 Dalles Cowboys         FECEIVING         -         0         0         Sept18         KC         L         p         4         17         4.3         5         0           2016 Dalles Cowboys         FECEIVING         -         0         0         Sept18         KC         L         p         3         14         4.7         4.3         5         0           Sept18         O         Opp         VIL         P/S         No         Yds         No         Yds         No         Sept18         C         L         p         3         14         4.0         4.4         0           Sept18         W R         N         O         Yds         Avg         Lg         D         <	Dec 27	@	Buf	L	р	0	0	-	0	0	Date		Opp.	W/L	P/S	No	Yds	Avg	Lg	TD
D16 Dailes Cowhoys         RECEVING           Date         Opp.         WIL         P/S         No         Yds         Avg         Lg         TD           Sept 18         NVG         L         S         1         21         21.0         21         0.0         Cols @         Car         L         P         1         4         4.0         4         0.0         4         4.00	Jan 1	_	Was	L	р	0	0	-	0	0	Sept 8		KC	L	р	4	17	4.3	5	0
RECEIVING         RECEIVING           Date         Opp.         W/L         P/S         No         Kadg         Lg         TD           Otati         Opp.         W/L         P/S         No         Kadg         Lg         TD           Sept11         N/G         L         S         1         21         21.0         21         0           Sept13         (M/L         P/S         No         9         0	Totals			4-12	4/1	1	0	-	0	0		@	Hou	L	р	3	14	4.7	9	0
Date         Opp.         WIL         PIS         No         Yds         Avg         Lg         TD           Sept11         NYG         L         S         1         21         21.0         21         0.0         0.0         0.013         NO         L         S         1         5         5.0         5         0           Sept13         Was         W         p         2         29         14.5         28         0         0.013         NO         L         S         1         5         5.0         5         0           Oct3         Chi         W         S         0         0         0         0         0         0         0         13         65         5.0         9         0           Oct30         Phi         W         S         0         0         -         0         0         10 </td <td></td> <td>Sept 19</td> <td></td> <td>Ten</td> <td>W</td> <td>р</td> <td>1</td> <td>8</td> <td>8.0</td> <td>8</td> <td>0</td>											Sept 19		Ten	W	р	1	8	8.0	8	0
Sept11       NYG       L       S       1       21       21       21       21       21       21       21       21       21       21       21       21       21       21       21       21       0       0       1       5       5.0       5       0         Sept18       @       Was       W       p       2       29       14.5       28       0 </td <td>2016 Dal</td> <td>las Co</td> <td>owboys</td> <td></td> <td></td> <td>R</td> <td>ECEIVING</td> <td></td> <td></td> <td></td> <td>Sept 29</td> <td>@</td> <td></td> <td>W</td> <td>S</td> <td>3</td> <td>17</td> <td></td> <td>9</td> <td>0</td>	2016 Dal	las Co	owboys			R	ECEIVING				Sept 29	@		W	S	3	17		9	0
Sept 18       @       Was       W       p       2       29       14.5       28       0       Oct 20       @       Cin       W       S       0       0       -       0       0       -       Placed on injured reserve on Oct 22, 2013.       -       13       66       5.0       9       0         Oct 20       ©       SF       W       p       0       0       -       0       0       0       -       16       61       61       61       5.0       9       0         Oct 30       Cin       W       S       0       0       -       0       00       -       0       00       -       0       00       -       0       0       14       0       V       22,01       15       8       0       00       0	Date		Opp.	W/L	P/S	No	Yds	Avg	Lg	TD	Oct 6	0	Car	L	р	1	4	4.0	4	0
Sept 25       Chi       W       S       0	Sept 11		NYG	L	S	1	21	21.0	21	0	Oct 13		NO	L		1	5	5.0	5	0
Oct2         @         SF         W         p         0         -         0         0           Oct3         GR         W         S         0         -         0         0           Oct3         GR         W         S         0         -         0         0           Oct3         GR         W         p         1         8         0         0         0           Oct30         Phi         W         p         1         8         0         0         0           Nov 6         @         Cle         W         S         2         11         5.5         8         0           Nov 13         @         PHi         W         S         0         -         0         0           Catls         Bit         9/6         6         69         11.5         28         0         Oct13         Buf         W         A         3         0           Opp.         W/L         P/S         No         Ydis         Avg         Lg         To           Sept17         O         Den         Q         O         -         O         O <t< td=""><td>Sept 18</td><td>@</td><td>Was</td><td>W</td><td>р</td><td>2</td><td>29</td><td>14.5</td><td>28</td><td>0</td><td>Oct 20</td><td>0</td><td>Cin</td><td>W</td><td></td><td></td><td></td><td></td><td></td><td></td></t<>	Sept 18	@	Was	W	р	2	29	14.5	28	0	Oct 20	0	Cin	W						
Oct 9         Cin         W         S         0         -         0         0           Oct 9         Cin         W         S         0         -         0         0           Oct 3         Phi         W         p         1         8         8         0         0           Nov 6         @         Cle         W         S         2         11         5.5         8         0           Nov 13         @         Pit         W         S         0         -         0         0           Placed on injured reserve on Nov. 16, 2016.           Totals         8-1         9/6         6         6         9         11.5         28         0           2017 Dallas Cowboys         FRECEIVING         Sept 13         Buf         W         S         0         -         0         0           Sept 10         NYG         W         p         0         0         -         0         0         Nov12         Ind         L         A         0         -         0         0           Sept 17         Den         L         P         0         -         0         0         Nov	Sept 25		Chi	W	S	0	0	-	0	0					Plac	ced on injured	d reserve on (	Oct. 22, 201	9.	
Oct 16         @         GB         W         S         0         0         -         0         0         -         0         0         0         -         0         0         0         -         0         0         0         Pit         W         p         1         8         8.0         8         0         Date         Opp.         WIL         P/S         No         Yds         Avg         Lg         TD           Nov13         @         Pit         W         S         2         11         5.5         8         0         Sept14         @         Den         W         Avg         Lg         TD           Total         Pit         9/6         6         69         11.5         28         0         Ci13         Buf <w< td="">         N         N         No         0         0         Ci13         Buf W         S         0         0         -         0         0         Ci13         Buf W         No         0         0         Ci13         Buf W         S         0         0         -         0         Ci13         Nov1         0         Ci13         No         No         No         No         N</w<>	Oct 2	0	SF	W	р	0	0	-	0	0	Totals			3-4	6/2	13	65	5.0	9	0
Oct 30         Phi         W         p         1         8         8.0         8         0         Date         Opp.         W/L         P/S         No         Yds         Avg         Lg         TD           Nov 6         @         Cle         W         S         2         11         5.5         8         0         Sept 14         @         Den         W         IA         Sept 20         Jax         W         IA         Sept 30         0         -         0         0         Oct 13         Buf         W         IA         Sept 30         0         -         0         0         Oct 13         Buf         W         IA         Sept 30         IA         Y         0         0         Oct 30         IA         Nov 8         Chi         W         IA         IA         IA         IA         IA         IA         IA         IA <td< td=""><td>Oct 9</td><td></td><td></td><td>W</td><td></td><td>0</td><td>0</td><td>-</td><td>0</td><td>0</td><td></td><td></td><td></td><td></td><td></td><td></td><td></td><td></td><td></td><td></td></td<>	Oct 9			W		0	0	-	0	0										
Nov 6         ©         Cle         W         S         2         11         5.5         8         0         Sept 14         @         Den         W         IA           Nov 13         @         Pit         W         S         0         0         -         0         0         Sept 14         @         Den         W         IA           Totals         8-1         9/6         6         69         11.5         28         0         Sept 27         @         Min         W         IA           Placed on injured reserve on Nov. 16, 2016.           Totals         8-1         9/6         6         69         11.5         28         0         Sept 27         @         Min         W         IA           2017         Date         Opp.         W/L         P/S         No         Yds         Avg         Lg         TD         O		@			S	0	0	-	0	0	2020 Ten	nesse	e Titans	;		RE	CEIVING			
Nov 13         ©         Pit         W         S         0         0         -         0         0         Sept 20         Jax         W         IA           Totals         8-1         9/6         6         69         11.5         28         0         Oct 13         Buf         W         S         0																				
Placed on injured reserve on Nov. 16, 2016.         Sept 27         @         Min         W         IA           Totals         8-1         9/6         6         69         11.5         28         0         Sept 27         @         Min         W         IA           2017 Dallas Cowboys         RECEIVING         RECEIVING         Cdt 13         Buf         W         S         0         0         -         0         0           Sept 10         NYG         W         p         0         0         -         0         0         Cdt 18         Hou         W         p         0         0         -         0         0           Sept 17         @         Den         L         p         0         -         0         0         Nov 1         @         Chi         W         Nov 1         9         9.0         9         0           Sept 17         @         Den         L         p         0         -         0         0         Nov 12         Ind         L         S         0         0         -         0         0           Cot 13         GR         L         P         0         0         -						-					Date					No	Yds	Avg	Lg	TD
Totals         8-1         9/6         6         69         11.5         28         0           Oute         Opp.         W/L         P/S         No         Yds         Avg         Lg         TD           Date         Opp.         W/L         P/S         No         Yds         Avg         Lg         TD           Sept 10         NYG         W         p         0         0         -         0         0           Sept 17         @         Den         L         p         0         0         -         0         0           Sept 17         @         Den         L         p         0         0         -         0         0           Sept 17         @         Den         L         p         0         0         -         0         0           Sept 17         @         Den         L         p         0         0         -         0         0           Oct 1         LAR         L         p         0         -         0         0         Nov 23         Bal         W         S         3         30         10.0         12         0         0 <t< td=""><td>Nov 6</td><td></td><td>Cle</td><td>W</td><td>S</td><td>2</td><td>11</td><td></td><td>8</td><td>0</td><td>Date Sept 14</td><td>@</td><td>Den</td><td>W</td><td>IA</td><td>No</td><td>Yds</td><td>Avg</td><td>Lg</td><td>TD</td></t<>	Nov 6		Cle	W	S	2	11		8	0	Date Sept 14	@	Den	W	IA	No	Yds	Avg	Lg	TD
Optime         RECEIVING           Date         Opp.         W/L         P/S         No         Yds         Avg         Lg         TD           Sept 10         NYG         W         p         0         0         -         0         0           Sept 17         @         Den         L         p         0         0         -         0         0           Sept 25         @         Ari         W         p         0         -         0         0           Oct 18         GB         L         p         0         0         -         0         0           Oct 8         GB         L         p         0         0         -         0         0           Oct 8         GB         L         p         0         0         -         0         0           Oct 8         GB         L         p         0         0         -         0         0           Oct 9         @         Was         p         1         7         7.0         7         0         Dec 20         Det         W         A           Nov 19         Phi         L<	Nov 6		Cle	W	S S	2 0	11 0	5.5	8 0	0	Date Sept 14 Sept 20	-	Den Jax	W W	IA IA	No	Yds	Avg	Lg	TD
2017 Dallas Cowboys         RECEIVING         Oct 25         Pit         L         p         0         0         -         0         0           Date         Opp.         W/L         P/S         No         Yds         Avg         Lg         TD           Sept 10         NYG         W         p         0         0         -         0         0         Nov 1         @         Cin         L         IA           Sept 17         @         Den         L         p         0         0         -         0         0         Nov 8         Chi         W         IA         -         0         0         Nov 1         @         Cin         L         IA           Sept 17         @         Den         L         p         0         0         -         0         0         Nov 8         Chi         W         IA         P         0         0         0         0         Nov 12         Ind         L         D         0         0         0         0         0         0         0         0         0         0         0         0         0         0         0         0         0         0	Nov 6 Nov 13		Cle	W W	S S Pla	2 0 aced on injure	11 0 d reserve on N	5.5 - Nov. 16, 201	8 0 6.	0 0	Date Sept 14 Sept 20 Sept 27	-	Den Jax Min	W W W	IA IA IA			Avg		
Date         Opp.         W/L         P/S         No         Yds         Avg         Lg         TD         Nov 1         @         Cin         L         IA           Sept 10         NYG         W         p         0         0         -         0         0         Nov 8         Chi         W         IA         Nov 9         0         0         -         0         0         Nov 8         Chi         W         IA         Nov 9         0         0         -         0         0         Nov 1         @         Cin         L         IA         Nov 1         @         Cin         L         Nov 1         @         Nov 1         W         Nov 1         IA         IA         IA         IA	Nov 6 Nov 13		Cle	W W	S S Pla	2 0 aced on injure	11 0 d reserve on N	5.5 - Nov. 16, 201	8 0 6.	0 0	Date Sept 14 Sept 20 Sept 27 Oct 13	-	Den Jax Min Buf	W W W W	IA IA IA S	0	0	-	0	0
Sept 10       NYG       W       p       0       0       -       0       0       Nov 8       Chi       W       IA         Sept 17       @       Den       L       p       0       0       -       0       0       Nov 8       Chi       W       IA       -       0       0         Sept 25       @       Ari       W       p       0       0       -       0       0       Nov 12       Ind       L       S       0       0       -       0       0         Oct 1       LAR       L       p       0       0       -       0       0       Nov 29       @       Ind       W       S       3       30       10.0       12       0         Oct 8       GB       L       p       0       0       -       0       0       Dec 6       Cle       L       S       0       0       -       0       0         Oct 29       @       Was       W       p       1       18       18.0       18       0       Dec 27       @       GB       L       S       0       0       -       0       0       Jan 3       @ <td>Nov 6 Nov 13 Totals</td> <td>@</td> <td>Cle Pit</td> <td>W W</td> <td>S S Pla</td> <td>2 0 aced on injure 6</td> <td>11 0 <u>d reserve on N</u> 69</td> <td>5.5 - Nov. 16, 201</td> <td>8 0 6.</td> <td>0 0</td> <td>Date Sept 14 Sept 20 Sept 27 Oct 13 Oct 18</td> <td>-</td> <td>Den Jax Min Buf Hou</td> <td>W W W W</td> <td>IA IA IA S p</td> <td>0 2</td> <td>0 10</td> <td>- 5.0</td> <td>0 8</td> <td>0 0</td>	Nov 6 Nov 13 Totals	@	Cle Pit	W W	S S Pla	2 0 aced on injure 6	11 0 <u>d reserve on N</u> 69	5.5 - Nov. 16, 201	8 0 6.	0 0	Date Sept 14 Sept 20 Sept 27 Oct 13 Oct 18	-	Den Jax Min Buf Hou	W W W W	IA IA IA S p	0 2	0 10	- 5.0	0 8	0 0
Sept 17         @         Den         L         p         0         -         0         0         -         0	Nov 6 Nov 13 Totals 2017 Dal	@	Cle Pit	W W 8-1	S S Pla 9/6	2 0 aced on injure 6 RI	11 0 d reserve on M 69 ECEIVING	5.5 - Nov. 16, 201 <b>11.5</b>	8 0 6. <b>28</b>	0 0 0	Date           Sept 14           Sept 20           Sept 27           Oct 13           Oct 18           Oct 25	@	Den Jax Min Buf Hou Pit	W W W W L	IA IA IA S p	0 2	0 10	- 5.0	0 8	0 0
Sept 25       @       Ari       W       p       0       0       -       0       0       Nov 22       @       Bal       W       S       1       9       9.0       9       0         Oct 1       LAR       L       p       0       0       -       0       0       Nov 22       @       Bal       W       S       1       9       9.0       9       0         Oct 3       GB       L       p       0       0       -       0       0       Nov 29       @       Ind       W       S       3       30       10.0       12       0         Oct 22       @       SF       W       p       1       7       7.0       7       0       Dec 6       Cle       L       S       3       34       11.3       16       1         Oct 29       @       Was       W       P       0       0       -       0       0       Dec 20       Det       W       IA       III.3       16       1       Dec 20       Det       W       IA       III.3       16       1         Nov 5       KC       W       P       0       0	Nov 6 Nov 13 Totals 2017 Dall Date	@	Cle Pit owboys Opp.	W W 8-1 W/L	S S Pla 9/6 P/S	2 0 aced on injure 6 Ri No	11 0 d reserve on M 69 ECEIVING Yds	5.5 - Nov. 16, 201 <b>11.5</b> Avg	8 0 6. 28	0 0 0 TD	Date           Sept 14           Sept 20           Sept 27           Oct 13           Oct 18           Oct 25           Nov 1	@	Den Jax Min Buf Hou Pit Cin	W W W W L L	IA IA S p IA	0 2	0 10	- 5.0	0 8	0 0
Oct 1       LAR       L       p       0       0       -       0       0       -       0       0       -       0       0       -       0       0       -       0       0       -       0       0       -       0       0       -       0       0       -       0       0       -       0       0       -       0       0       -       0       0       -       0       0       -       0       0       -       0       0       -       0       0       -       0       0       0       -       0       0       0       -       0       0       0       -       0       0       0       0       -       0 </td <td>Nov 6 Nov 13 Totals 2017 Dall Date Sept 10</td> <td>@ las Co</td> <td>Cle Pit owboys Opp. NYG</td> <td>W W 8-1 W/L W</td> <td>S S 9/6 P/S p</td> <td>2 0 aced on injure 6 <b>Ri</b> <u>No</u> 0</td> <td>11 0 d reserve on 1 69 ECEIVING Yds 0</td> <td>5.5 - Nov. 16, 201 11.5 Avg -</td> <td>8 0 6. 28 Lg 0</td> <td>0 0 0 TD 0</td> <td>Date           Sept 14           Sept 20           Sept 27           Oct 13           Oct 18           Oct 25           Nov 1           Nov 8</td> <td>@</td> <td>Den Jax Min Buf Hou Pit Cin Chi</td> <td>W W W W L L W</td> <td>IA IA S p IA IA</td> <td>0 2 0</td> <td>0 10 0</td> <td>- 5.0</td> <td>0 8 0</td> <td>0 0 0</td>	Nov 6 Nov 13 Totals 2017 Dall Date Sept 10	@ las Co	Cle Pit owboys Opp. NYG	W W 8-1 W/L W	S S 9/6 P/S p	2 0 aced on injure 6 <b>Ri</b> <u>No</u> 0	11 0 d reserve on 1 69 ECEIVING Yds 0	5.5 - Nov. 16, 201 11.5 Avg -	8 0 6. 28 Lg 0	0 0 0 TD 0	Date           Sept 14           Sept 20           Sept 27           Oct 13           Oct 18           Oct 25           Nov 1           Nov 8	@	Den Jax Min Buf Hou Pit Cin Chi	W W W W L L W	IA IA S p IA IA	0 2 0	0 10 0	- 5.0	0 8 0	0 0 0
Oct 8       GB       L       p       0       0       -       0       0       -       0       0       -       0       0       -       0       0       -       0       0       -       0       0       -       0       0       -       0       0       -       0       0       -       0       0       -       0       0       -       0       0       -       0       0       -       0       0       -       0       0       -       0       0       0       -       0       0       0       -       0 <td>Nov 6 Nov 13 Totals 2017 Dall Date Sept 10 Sept 17</td> <td>@ las Co @</td> <td>Cle Pit owboys Opp. NYG Den</td> <td>W W 8-1 W/L W L</td> <td>S S Pla 9/6 P/S p</td> <td>2 0 acced on injure 6 RI No 0 0</td> <td>11 0 d reserve on N 69 ECEIVING Yds 0 0</td> <td>5.5 - Nov. 16, 201 11.5 Avg - -</td> <td>8 0 6. 28 Lg 0 0</td> <td>0 0 <b>0</b> <b>TD</b> 0 0</td> <td>Date Sept 14 Sept 20 Sept 27 Oct 13 Oct 18 Oct 25 Nov 1 Nov 8 Nov 12</td> <td>@</td> <td>Den Jax Min Buf Hou Pit Cin Chi Ind</td> <td>W W W U L L W L</td> <td>IA IA S P IA IA S</td> <td>0 2 0</td> <td>0 10 0</td> <td>5.0</td> <td>0 8 0</td> <td>0 0 0</td>	Nov 6 Nov 13 Totals 2017 Dall Date Sept 10 Sept 17	@ las Co @	Cle Pit owboys Opp. NYG Den	W W 8-1 W/L W L	S S Pla 9/6 P/S p	2 0 acced on injure 6 RI No 0 0	11 0 d reserve on N 69 ECEIVING Yds 0 0	5.5 - Nov. 16, 201 11.5 Avg - -	8 0 6. 28 Lg 0 0	0 0 <b>0</b> <b>TD</b> 0 0	Date Sept 14 Sept 20 Sept 27 Oct 13 Oct 18 Oct 25 Nov 1 Nov 8 Nov 12	@	Den Jax Min Buf Hou Pit Cin Chi Ind	W W W U L L W L	IA IA S P IA IA S	0 2 0	0 10 0	5.0	0 8 0	0 0 0
Oct 22       @       SF       W       p       1       7       7.0       7       0       Dec 13       @       Jax       W       S       3       34       11.3       16       1         Oct 29       @       Was       W       p       1       18       18.0       18       0       Dec 13       @       Jax       W       S       3       34       11.3       16       1         Nov 5       KC       W       p       0       0       -       0       0       Dec 27       @       GB       L       S       0       0       -       0       0         Nov 12       @       Att       L       IA       <	Nov 6 Nov 13 Totals 2017 Dall Date Sept 10 Sept 17 Sept 25	@ las Co @	Cle Pit owboys Opp. NYG Den Ari	W W 8-1 W/L W L W	S S 9/6 P/S p p p	2 0 aced on injure 6 No 0 0 0	11 0 d reserve on 1 69 ECEIVING Yds 0 0 0 0	5.5 - - <b>11.5</b> <b>Avg</b> - - -	8 0 6. 28 28 0 0 0 0	0 0 <b>0</b> <b>TD</b> 0 0 0	Date Sept 14 Sept 20 Sept 27 Oct 13 Oct 18 Oct 25 Nov 1 Nov 8 Nov 12 Nov 22	@ @ @	Den Jax Min Buf Hou Pit Cin Chi Ind Bal	W W W U L W L W	IA IA S P IA IA S S	0 2 0 0	0 10 0 9	5.0 - 9.0	0 8 0 9	0 0 0 0
Oct 29       @       Was       W       p       1       18       18       0       Dec 20       Det       W       IA         Nov 5       KC       W       p       0       0       -       0       0       Dec 27       @       GB       L       S       0       0       -       0       0         Nov 12       @       Att       L       IA       -       -       0       0       -       0       0         Nov 19       Phi       L       p       0       0       -       0       0       -       0       0         Nov 23       LAC       L       p       0       0       -       0       0       -       0       0         Nov 30       Was       W       p       0       0       -       0       0       -       11-5       10/8       9       83       9.2       16       1         Nov 30       Was       W       p       0       0       -       0       0       -       -       0       -       -       -       -       -       -       -       -       -       -       -	Nov 6 Nov 13 Totals 2017 Dall Date Sept 10 Sept 17 Sept 25 Oct 1	@ las Co @	Cle Pit Dwboys Opp. NYG Den Ari LAR	W W 8-1 W/L W L W L	S S 9/6 P/S P P P P P	2 0 6 8 8 10 0 0 0 0 0 0 0	11 0 69 ECEIVING Yds 0 0 0 0 0	5.5 - - <b>11.5</b> <b>Avg</b> - - -	8 0 6. 28 28 0 0 0 0 0 0	0 0 <b>TD</b> 0 0 0 0 0	Date Sept 14 Sept 20 Sept 27 Oct 13 Oct 18 Oct 25 Nov 1 Nov 8 Nov 12 Nov 22 Nov 29	@ @ @	Den Jax Min Buf Hou Pit Cin Chi Ind Bal Ind	W W W U L W L W W	IA IA S P P IA S S S	0 2 0 0 1 3	0 10 0 9 30	5.0 - 9.0	0 8 0 9 12	0 0 0 0 0
Nov 5       KC       W       p       0       0       -       0       0       0       -       0 <td>Nov 6 Nov 13 <b>Totals</b> <b>2017 Dall</b> <b>Date</b> Sept 10 Sept 17 Sept 25 Oct 1 Oct 8</td> <td>@ las Co @ @</td> <td>Cle Pit Owboys Opp. NYG Den Ari LAR GB</td> <td>W W 8-1 W/L W L L L</td> <td>S S 9/6 P/S p p p p p</td> <td>2 0 6 8 8 10 0 0 0 0 0 0 0 0 0 0</td> <td>11 0 69 ECEIVING Yds 0 0 0 0 0 0 0</td> <td>5.5 - - 11.5 Avg - - - - - -</td> <td>8 0 <b>28</b> <b>Lg</b> 0 0 0 0 0 0</td> <td>0 0 <b>TD</b> 0 0 0 0 0 0</td> <td>Date           Sept 14           Sept 20           Sept 27           Oct 13           Oct 25           Nov 1           Nov 8           Nov 12           Nov 29           Dec 6</td> <td>@ @ @</td> <td>Den Jax Min Buf Hou Pit Cin Chi Ind Bal Ind Cle</td> <td>W W W W L L W L W L</td> <td>IA IA S P P IA S S S S</td> <td>0 2 0 1 3 0</td> <td>0 10 0 9 30 0</td> <td>5.0 9.0 10.0</td> <td>0 8 0 9 12 0</td> <td>0 0 0 0 0</td>	Nov 6 Nov 13 <b>Totals</b> <b>2017 Dall</b> <b>Date</b> Sept 10 Sept 17 Sept 25 Oct 1 Oct 8	@ las Co @ @	Cle Pit Owboys Opp. NYG Den Ari LAR GB	W W 8-1 W/L W L L L	S S 9/6 P/S p p p p p	2 0 6 8 8 10 0 0 0 0 0 0 0 0 0 0	11 0 69 ECEIVING Yds 0 0 0 0 0 0 0	5.5 - - 11.5 Avg - - - - - -	8 0 <b>28</b> <b>Lg</b> 0 0 0 0 0 0	0 0 <b>TD</b> 0 0 0 0 0 0	Date           Sept 14           Sept 20           Sept 27           Oct 13           Oct 25           Nov 1           Nov 8           Nov 12           Nov 29           Dec 6	@ @ @	Den Jax Min Buf Hou Pit Cin Chi Ind Bal Ind Cle	W W W W L L W L W L	IA IA S P P IA S S S S	0 2 0 1 3 0	0 10 0 9 30 0	5.0 9.0 10.0	0 8 0 9 12 0	0 0 0 0 0
Nov 12       @       Att       L       IA         Nov 19       Phi       L       p       0       0       -       0       0         Nov 19       Phi       L       p       0       0       -       0       0         Nov 23       LAC       L       p       0       0       -       0       0         Nov 30       Was       W       p       0       0       -       0       0         Nov 30       Was       W       p       0       0       -       0       0         Dec 10       @       NYG       W       p       0       -       0       0         Dec 17       @       Oak       W       S       0       -       0       0         Dec 24       Sea       L       p       0       -       0       0         Dec 31       @       Phi       W       S       0       -       0       0	Nov 6 Nov 13 <b>Totals</b> <b>2017 Dall</b> <b>Date</b> Sept 10 Sept 17 Sept 25 Oct 1 Oct 8 Oct 22	@ las Co @ @ @	Cle Pit <b>owboys</b> <b>Opp.</b> NYG Den Ari LAR GB SF	W W 8-1 W/L W L W L U W	S S Pla 9/6 P/S P P P P P P P P	2 0 6 8 <u>No</u> 0 0 0 0 0 0 0 0 0 1	11 0 69 ECEIVING Yds 0 0 0 0 0 0 0 7	5.5 - - 11.5 <b>Avg</b> - - - - 7.0	8 0 6. 28 0 0 0 0 0 0 0 0 0 7	0 0 <b>TD</b> 0 0 0 0 0 0 0	Date Sept 14 Sept 20 Sept 27 Oct 13 Oct 18 Oct 25 Nov 1 Nov 8 Nov 12 Nov 22 Nov 29 Dec 6 Dec 13	@ @ @	Den Jax Min Buf Hou Pit Cin Chi Ind Bal Ind Cle Jax	W W W W L L W L W W L W	IA IA S P P IA S S S S S	0 2 0 1 3 0	0 10 0 9 30 0	5.0 9.0 10.0	0 8 0 9 12 0	0 0 0 0 0
Nov 19       Phi       L       p       0       0       -       0       0       Totals       11-5       10/8       9       83       9.2       16       1         Nov 23       LAC       L       p       0       0       -       0       0         Nov 30       Was       W       p       0       0       -       0       0         Dec 10       @       NYG       W       p       0       0       -       0       0         Dec 17       @       Oak       W       S       0       -       0       0         Dec 24       Sea       L       p       0       0       -       0       0         Dec 31       @       Phi       W       S       0       -       0       0	Nov 6 Nov 13 <b>Totals</b> <b>2017 Dall</b> <b>Date</b> Sept 10 Sept 17 Sept 25 Oct 1 Oct 8 Oct 22 Oct 29	@ las Co @ @ @	Cle Pit Dewboys Opp. NYG Den Ari LAR GB SF Was	W W 8-1 W/L W L L W W W	S S 9/6 Р/3 Р Р Р Р Р Р Р Р Р Р	2 0 6 8 8 1 0 0 0 0 0 0 0 0 0 1 1	11 0 69 ECEIVING Yds 0 0 0 0 0 0 0 7 18	5.5 - - 11.5 - - - - - - - - - - - - - - - - - - -	8 0 6. 28 0 0 0 0 0 0 0 0 7 18	0 0 <b>TD</b> 0 0 0 0 0 0 0 0 0	Date Sept 14 Sept 20 Sept 27 Oct 13 Oct 18 Oct 25 Nov 1 Nov 8 Nov 12 Nov 22 Nov 29 Dec 6 Dec 13 Dec 20	0000	Den Jax Min Buf Hou Pit Cin Chi Ind Bal Ind Cle Jax Det	W W W W L L W L W W L W W	IA IA IA S P P IA IA S S S S S IA	0 2 0 1 3 0 3	0 10 0 9 30 0 34	5.0 9.0 10.0 11.3	0 8 0 9 12 0 16	0 0 0 0 0 0 1
Nov 23         LAC         L         p         0         0         -         0         0           Nov 30         Was         W         p         0         0         -         0         0           Dec 10         @         NYG         W         p         0         -         0         0           Dec 17         @         Oak         W         S         0         0         -         0         0           Dec 24         Sea         L         p         0         0         -         0         0           Dec 31         @         Phi         W         S         0         -         0         0	Nov 6 Nov 13 <b>Totals</b> <b>2017 Dall</b> <b>Date</b> Sept 10 Sept 17 Sept 25 Oct 1 Oct 8 Oct 22 Oct 29 Nov 5	@ las Co @ @ @	Cle Pit owboys Opp. NYG Den Ari LAR GB SF Was KC	W W 8-1 W/L U U U U U U W W W W W	S S 9/6 9/6 P P P P P P P P P P	2 0 6 8 8 1 0 0 0 0 0 0 0 0 0 1 1	11 0 69 ECEIVING Yds 0 0 0 0 0 0 0 7 18	5.5 - - 11.5 - - - - - - - - - - - - - - - - - - -	8 0 6. 28 0 0 0 0 0 0 0 0 7 18	0 0 <b>TD</b> 0 0 0 0 0 0 0 0 0	Date Sept 14 Sept 20 Sept 27 Oct 13 Oct 18 Oct 25 Nov 1 Nov 8 Nov 12 Nov 22 Nov 22 Nov 29 Dec 6 Dec 13 Dec 20 Dec 27	00000	Den Jax Min Buf Hou Pit Cin Ind Cle Jax Det GB	W W W W L L W L W W L W W L	IA IA IA S P P IA S S S S S S IA S	0 2 0 1 3 0 3 0	0 10 0 9 30 0 34 0	5.0 9.0 10.0 11.3	0 8 0 9 12 0 16 0	0 0 0 0 0 0 1
Nov 30         Was         W         p         0         0         -         0         0           Dec 10         @         NYG         W         p         0         -         0         0           Dec 17         @         Oak         W         S         0         -         0         0           Dec 17         @         Oak         W         S         0         -         0         0           Dec 24         Sea         L         p         0         0         -         0         0           Dec 31         @         Phi         W         S         0         -         0         0	Nov 6 Nov 13 <b>Totals</b> <b>2017 Dall</b> <b>Date</b> Sept 10 Sept 17 Sept 25 Oct 1 Oct 8 Oct 22 Oct 29 Nov 5 Nov 12	@ las Co @ @ @	Cle Pit Oppo NYG Den Ari LAR GB SF Was KC Atl	W W 8-1 W/L W L W W W W W W U L	S S 9/6 P/S P P P P P P P P P P P IA	2 0 6 8 8 9 0 0 0 0 0 0 0 0 0 0 0 1 1 0	11 0 69 ECEIVING Yds 0 0 0 0 0 0 0 7 18 0	5.5 - - 11.5 - - - - - - - - - - - - - - - - - - -	8 0 28 28 0 0 0 0 0 0 0 7 18 0	0 0 <b>TD</b> 0 0 0 0 0 0 0 0 0 0	Date Sept 14 Sept 20 Sept 27 Oct 13 Oct 18 Oct 25 Nov 1 Nov 8 Nov 22 Nov 22 Nov 29 Dec 6 Dec 13 Dec 20 Dec 27 Jan 3	00000	Den Jax Min Buf Hou Pit Cin Ind Cle Jax Det GB	W W W W L L W L W W L W W L W	IA IA S P P IA A S S S S IA S S	0 2 0 1 3 0 3 0 0 0	0 10 0 9 30 0 34 0 0	5.0 9.0 10.0 11.3	0 8 0 9 12 0 16 0 0	0 0 0 0 0 0 1 0 0
Dec 10         @         NYG         W         p         0         0         -         0         0           Dec 17         @         Oak         W         S         0         -         0         0           Dec 24         Sea         L         p         0         0         -         0         0           Dec 31         @         Phi         W         S         0         -         0         0	Nov 6           Nov 13           Totals           2017 Dall           Date           Sept 10           Sept 25           Oct 1           Oct 22           Oct 29           Nov 5           Nov 12           Nov 12	@ las Co @ @ @	Cle Pit Ovboys Opp. NYG Den Ari LAR GB SF Was KC Atl Phi	W W 8-1 W/L W L W W W W W W U L	S S 9/6 P/S P P P P P P P P P P P IA	2 0 6 8 8 9 0 0 0 0 0 0 0 0 0 0 1 1 0 0 0 0 0 0 0	11 0 69 ECEIVING Yds 0 0 0 0 0 0 0 7 18 0 0 0 0 0 0 0 0 0 0 0 0 0 0 0 0 0 0	5.5 - - 11.5 - - - - - - - - - - - - - - - - - - -	8 0 28 0 0 0 0 0 0 0 7 18 0 0	0 0 <b>TD</b> 0 0 0 0 0 0 0 0 0 0 0 0 0 0	Date Sept 14 Sept 20 Sept 27 Oct 13 Oct 18 Oct 25 Nov 1 Nov 8 Nov 22 Nov 22 Nov 29 Dec 6 Dec 13 Dec 20 Dec 27 Jan 3	00000	Den Jax Min Buf Hou Pit Cin Ind Cle Jax Det GB	W W W W L L W L W W L W W L W	IA IA S P P IA A S S S S IA S S	0 2 0 1 3 0 3 0 0 0	0 10 0 9 30 0 34 0 0	5.0 9.0 10.0 11.3	0 8 0 9 12 0 16 0 0	0 0 0 0 0 0 1 0 0
Dec 17 @ Oak W S 0 0 - 0 0 Dec 24 Sea L p 0 0 - 0 0 Dec 31 @ Phi W S 0 0 - 0 0	Nov 6           Nov 13           Totals           2017 Dall           Date           Sept 10           Sept 17           Sept 25           Oct 1           Oct 22           Oct 29           Nov 5           Nov 12           Nov 23	@ las Co @ @ @	Cle Pit Dowboys Opp. NYG Den Ari LAR GB SF Was KC Atl Phi LAC	W W 8-1 W U U W U U U W W U U U U L L	S S 9/6 P/S P P P P P P P P P P P P P P P P P P	2 0 6 8 8 9 0 0 0 0 0 0 0 0 0 0 1 1 0 0 0 0 0 0 0	11 0 69 ECEIVING Yds 0 0 0 0 0 0 0 7 18 0 0 0 0 0 0 0 0 0 0 0 0 0 0 0 0 0 0	5.5 - - 11.5 - - - - - - - - - - - - - - - - - - -	8 0 28 28 0 0 0 0 0 0 0 7 18 0 0 0 0 0 0 0 0 0 0 0 0 0 0 0 0 0 0	0 0 <b>TD</b> 0 0 0 0 0 0 0 0 0 0 0 0 0 0 0 0 0 0 0	Date Sept 14 Sept 20 Sept 27 Oct 13 Oct 18 Oct 25 Nov 1 Nov 8 Nov 22 Nov 22 Nov 29 Dec 6 Dec 13 Dec 20 Dec 27 Jan 3	00000	Den Jax Min Buf Hou Pit Cin Ind Cle Jax Det GB	W W W W L L W L W W L W W L W	IA IA S P P IA A S S S S IA S S	0 2 0 1 3 0 3 0 0 0	0 10 0 9 30 0 34 0 0	5.0 9.0 10.0 11.3	0 8 0 9 12 0 16 0 0	0 0 0 0 0 0 1 0 0
Dec 24         Sea         L         p         0         0         -         0         0           Dec 31         @         Phi         W         S         0         -         0         0	Nov 6           Nov 13           Totals           2017 Dall           Date           Sept 10           Sept 17           Sept 25           Oct 1           Oct 22           Oct 29           Nov 5           Nov 12           Nov 12           Nov 23           Nov 30	@ las Co @ @ @ @ @	Cle Pit Dowboys Opp. NYG Den Ari LAR GB SF Was KC Atl Phi LAC Was	W W 8-1 W U U U U U W W U U U U U W	S S 9/6 P/S P P P P P P P P P P P P P P P P P P	2 0 6 8 8 9 0 0 0 0 0 0 0 0 0 1 1 1 0 0 0 0 0 0 0	11 0 69 ECEIVING Yds 0 0 0 0 0 0 0 0 7 18 0 0 0 0 0 0 0 0 0 0 0 0 0 0 0 0 0 0	5.5 - - 11.5 - - - - - - - - - - - - - - - - - - -	8 0 28 28 0 0 0 0 0 0 0 7 18 0 0 0 0 0 0 0 0 0 0 0 0 0 0 0 0 0 0	0 0 <b>TD</b> 0 0 0 0 0 0 0 0 0 0 0 0 0 0 0 0 0 0 0	Date Sept 14 Sept 20 Sept 27 Oct 13 Oct 18 Oct 25 Nov 1 Nov 8 Nov 22 Nov 22 Nov 29 Dec 6 Dec 13 Dec 20 Dec 27 Jan 3	00000	Den Jax Min Buf Hou Pit Cin Ind Cle Jax Det GB	W W W W L L W L W W L W W L W	IA IA S P P IA A S S S S IA S S	0 2 0 1 3 0 3 0 0 0	0 10 0 9 30 0 34 0 0	5.0 9.0 10.0 11.3	0 8 0 9 12 0 16 0 0	0 0 0 0 0 0 1 0 0
Dec 31 @ Phi W S 0 0 - 0 0	Nov 6           Nov 13           Totals           2017 Dall           Date           Sept 10           Sept 17           Sept 25           Oct 1           Oct 22           Oct 29           Nov 5           Nov 12           Nov 12           Nov 23           Nov 30           Dec 10	@ las Co @ @ @ @ @ @ @ @	Cle Pit Dowboys Opp. NYG Den Ari LAR GB SF Was KC Atl Phi LAC Was NYG	W W 8-1 W U U U U U W W W U L L U W W W W W W W	S S 9/6 Р/S Р Р Р Р Р Р Р Р Р Р Р Р Р Р Р Р Р Р	2 0 <b>R</b> 6 No 0 0 0 0 0 0 0 1 1 1 0 0 0 0 0 0 0 0 0	11 0 69 ECEIVING Yds 0 0 0 0 0 0 0 0 7 18 0 0 0 0 0 0 0 0 0 0 0 0 0 0 0 0 0 0	5.5 - - 11.5 - - - - - - - - - - - - - - - - - - -	8 0 28 28 0 0 0 0 0 0 0 7 18 0 0 0 0 0 0 0 0 0 0 0 0 0 0 0 0 0 0	0 0 <b>TD</b> 0 0 0 0 0 0 0 0 0 0 0 0 0 0 0 0 0 0 0	Date Sept 14 Sept 20 Sept 27 Oct 13 Oct 18 Oct 25 Nov 1 Nov 8 Nov 22 Nov 22 Nov 29 Dec 6 Dec 13 Dec 20 Dec 27 Jan 3	00000	Den Jax Min Buf Hou Pit Cin Ind Cle Jax Det GB	W W W W L L W L W W L W W L W	IA IA S P P IA A S S S S IA S S	0 2 0 1 3 0 3 0 0 0	0 10 0 9 30 0 34 0 0	5.0 9.0 10.0 11.3	0 8 0 9 12 0 16 0 0	0 0 0 0 0 0 1 0 0
	Nov 6           Nov 13           Totals           2017 Dall           Date           Sept 10           Sept 17           Sept 25           Oct 1           Oct 22           Oct 22           Oct 29           Nov 5           Nov 12           Nov 19           Nov 23           Nov 30           Dec 10           Dec 17	@ las Co @ @ @ @ @ @ @ @	Cle Pit Opp. NYG Den Ari LAR GB SF Was SF Was KC Atl Phi LAC Was NYG Oak	W W 8-1 W U U U U U W W W U L L U W W W W W W W	Pla 9/6 P/S P P P P P P P P P P P P P P P S	2 0 6 8 8 0 0 0 0 0 0 0 0 1 1 0 0 0 0 0 0 0 0	11 0 69 ECEIVING Yds 0 0 0 0 0 0 0 7 18 0 0 0 0 0 0 0 0 0 0 0 0 0 0 0 0 0 0	5.5 - - 11.5 - - - - - - - - - - - - - - - - - - -	8 0 28 0 0 0 0 0 0 0 0 7 18 0 0 0 0 0 0 0 0 0 0 0 0 0 0 0 0 0 0	0 0 <b>TD</b> 0 0 0 0 0 0 0 0 0 0 0 0 0 0 0 0 0 0 0	Date Sept 14 Sept 20 Sept 27 Oct 13 Oct 18 Oct 25 Nov 1 Nov 8 Nov 22 Nov 22 Nov 29 Dec 6 Dec 13 Dec 20 Dec 27 Jan 3	00000	Den Jax Min Buf Hou Pit Cin Ind Cle Jax Det GB	W W W W L L W L W W L W W L W	IA IA S P P IA A S S S S IA S S	0 2 0 1 3 0 3 0 0 0	0 10 0 9 30 0 34 0 0	5.0 9.0 10.0 11.3	0 8 0 9 12 0 16 0 0	0 0 0 0 0 0 1 0 0
	Nov 6           Nov 13           Totals           2017 Dall           Date           Sept 10           Sept 17           Sept 25           Oct 1           Oct 22           Oct 22           Oct 29           Nov 5           Nov 12           Nov 19           Nov 23           Nov 30           Dec 10           Dec 17           Dec 24	@ las Cc @ @ @ @ @ @ @ @ @ @	Cle Pit Opp. NYG Den Ari LAR GB SF Was SF Was KC Atl Phi LAC Was NYG Oak Sea	W W 8-1 W U U W U U U W W U U U U U W W W U L U U W W U U U U	S S 9/6 Р/S Р Р Р Р Р Р Р Р Р Р Р Р Р Р Р Р Р Р	2 0 <b>R</b> E No 0 0 0 0 0 0 0 1 1 1 0 0 0 0 0 0 0 0 0	11 0 69 ECEIVING Yds 0 0 0 0 0 0 0 0 7 18 0 0 0 0 0 0 0 0 0 0 0 0 0 0 0 0 0 0	5.5 - - 11.5 - - - - - - - - - - - - - - - - - - -	8 0 28 0 0 0 0 0 0 0 0 7 7 18 0 0 0 0 0 0 0 0 0 0 0 0 0 0 0 0 0 0	0 0 <b>TD</b> 0 0 0 0 0 0 0 0 0 0 0 0 0 0 0 0 0 0 0	Date Sept 14 Sept 20 Sept 27 Oct 13 Oct 18 Oct 25 Nov 1 Nov 8 Nov 22 Nov 22 Nov 29 Dec 6 Dec 13 Dec 20 Dec 27 Jan 3	00000	Den Jax Min Buf Hou Pit Cin Ind Cle Jax Det GB	W W W W L L W L W W L W W L W	IA IA S P P IA A S S S S IA S S	0 2 0 1 3 0 3 0 0 0	0 10 0 9 30 0 34 0 0	5.0 9.0 10.0 11.3	0 8 0 9 12 0 16 0 0	0 0 0 0 0 0 1 0 0
	Nov 6 Nov 13 <b>Totals</b> <b>2017 Dall</b> <b>Date</b> Sept 10 Sept 17 Sept 25 Oct 1 Oct 8 Oct 22 Oct 29 Nov 5 Nov 12 Nov 19 Nov 23 Nov 30 Dec 10 Dec 17 Dec 24 Dec 31	@ las Cc @ @ @ @ @ @ @ @ @ @	Cle Pit Opp. NYG Den Ari LAR GB SF Was SF Was KC Atl Phi LAC Was NYG Oak Sea	W W 8-1 W U U W U U U W W U U U U U U W W W U U U U W W W W U U U U W W W W W U	S S 9/6 Р/S Р Р Р Р Р Р Р Р Р Р Р Р Р Р Р Р Р S S	2 0 8 6 8 8 9 0 0 0 0 0 0 0 0 0 1 1 1 0 0 0 0 0 0 0	11 0 69 ECEIVING Yds 0 0 0 0 0 0 0 7 18 0 0 0 0 0 0 0 0 0 0 0 0 0 0 0 0 0 0	5.5 - - - 11.5 - - - - - - - - - - - - - - - - - - -	8 0 28 0 0 0 0 0 0 0 0 7 18 0 0 0 0 0 0 0 0 0 0 0 0 0 0 0 0 0 0	0 0 <b>TD</b> 0 0 0 0 0 0 0 0 0 0 0 0 0 0 0 0 0 0 0	Date Sept 14 Sept 20 Sept 27 Oct 13 Oct 18 Oct 25 Nov 1 Nov 8 Nov 22 Nov 22 Nov 29 Dec 6 Dec 13 Dec 20 Dec 27 Jan 3	00000	Den Jax Min Buf Hou Pit Cin Ind Cle Jax Det GB	W W W W L L W L W W L W W L W	IA IA S P P IA A S S S S IA S S	0 2 0 1 3 0 3 0 0 0	0 10 0 9 30 0 34 0 0	5.0 9.0 10.0 11.3	0 8 0 9 12 0 16 0 0	0 0 0 0 0 0 1 0 0

## **GEOFF SWAIM'S NFL STATISTICS**


REGU	LAR SEASON				RECI	EIVING				RUSH	ING			
Year	Team	GP	GS	No	Yds	Avg	Lg	TD	Att	Yds	Avg	Lg	TD	
2015	Dallas	4	1	1	0	0.0	Õ	0	0	0	-	Õ	0	
2016	Dallas	9	6	6	69	11.5	28	0	0	0	-	0	0	
2017	Dallas	15	2	2	25	12.5	18	0	0	0	-	0	0	
2018	Dallas	9	9	26	242	9.3	43	1	0	0	-	0	0	
2019	Jacksonville	6	2	13	65	5.0	9	0	0	0	-	0	0	
2020	Tennessee	10	8	9	83	9.2	16	1	0	0	-	0	0	
NFL T	otals	53	28	57	484	8.5	43	2	0	0	-	0	0	

#### Single-Game Highs

Receptions - 5 at Seattle (9/23/18) Receiving Yards - 55 at Houston (10/7/18) Long Reception - 43 at Houston (10/7/18) Touchdowns - 1 (Twice, last at Jacksonville 12/13/20)

### Additional Statistics

Special Teams Tackles - 1 (2020)



TANNEHILL

QUARTERBACK = 6'4" = 217 LBS = COLLEGE: TEXAS A&M ACQUIRED: TRADE (MIA) - 2019 NFL EXPERIENCE (NFL/TITANS): 9/2 = HOMETOWN: BIG SPRING, TEXAS GAMES PLAYED/GAMES STARTED: 116/114 (PLAYOFFS: 3/3)

📑 Captain: 2020

**PRO:** The Titans traded for Ryan Tannehill in the 2019 offseason, bringing an experienced, veteran leader to the team. He took control as the team's starting quarterback by midseason and subsequently led the Titans to the playoffs and an AFC championship game appearance. In the process, he set single-season franchise records and led the NFL with a 117.5 passer rating and a passing average of 9.6 yards per attempt. His play led to his first career Pro Bowl appearance. He was rewarded with a multi-year contract extension in March 2020. Tannehill spent his first seven seasons as a member of the Miami Dolphins after being selected in the first round of the 2012 NFL Draft. He started 88 games over six seasons in South Florida and accumulated 20,434 passing yards and 123 touchdown passes. The Texas A&M product has also shown mobility as a signal caller, having rushed for 1,395 career yards and 10 touchdowns through 2019.

#### **CAREER HIGHLIGHTS:**

• In his first season in Tennessee, Tannehill led the Titans to a 9-4 combined record as a starter in the regular season and playoffs and won the NFL Comeback Player of the Year Award. He earned his first Pro Bowl invitation after leading the NFL in passer rating (117.5) and passing average (9.6 yards per attempt) and ranking third in completion percentage (70.3). He set club records in all three categories.

• He was named AFC Offensive Player of the Month for December 2019 after completing 90 of 132 passes for 1,322 yards with 12 touchdowns and two interceptions. His passer rating for the calendar month was 124.6, which led the AFC.

• Tannehill made his first career playoff appearance at the conclusion of the 2019 campaign and helped lead the Titans to a wild card win at New England and a divisional round victory at Baltimore.

• During his seven seasons (2012-18) in Miami, Tannehill passed for at least 3,000 yards four times and more than 4,000 yards twice. He totaled 16 career 300-yard passing games, which is the second-most in Dolphins history.

• Tannehill engineered 17 career fourth-quarter comebacks during the first eight seasons of his career.

• In 2015, Tannehill posted 4,208 passing yards with 24 touchdowns and set a then-NFL record with 25 consecutive completions. His 4,208 passing yards was the fifth-highest single-season total in Dolphins history and most by a Dolphins quarterback other than Dan Marino.

• In 2014, Tannehill passed for 4,045 yards with 27 touchdowns for a 92.8 passer rating. He registered a career-best 311 rushing yards with a touchdown. His 392 completions were the most in Dolphins history.

#### **TITANS TIDBITS:**

• Ryan founded the Tannehill's A.C.E.S. (Achieving Community Educations Success) program with wife, Lauren, which consisted of 17 sophomores from American Senior High School and is focused on awarding scholarships to the participating students who strive for good grades and took on an active role in their community by hosting monthly events to reward the students and help them give back to the community.

• Ryan's father, Tim, played wide receiver at Texas Tech from 1985-87.

#### **CAREER TRANSACTIONS:**

• The Big Spring, Texas, native was originally selected by the Miami Dolphins in the first round (eighth overall) of the 2012 NFL Draft.

• Traded by the Dolphins to the Titans along with a 2019 sixth-round pick for a 2019 seventh-round draft pick and a 2020 fourth-round draft choice on March 15, 2019.

#### SEASON RECAPS:

2020 (16/16 - Tennessee): Finished fifth in the NFL with a 106.5 passer rating and tied for seventh in the NFL with a career-high 33 touchdown passes. Set a career-high with seven rushing touchdowns. Set a franchise record with 40 combined passing touchdowns (33) and rushing touchdowns (seven) in a season. With 3,819 passing yards in 2020, he moved into third place on the franchise single-season passing list. Has engineered 22 career game-winning drives (including the playoffs), defined as when the team trailed or was tied in the fourth quarter or overtime, including six in 2020 (at DEN, vs. JAX, at MIN, vs. HOU, at BAL, at HOU). Has posted 40 career games with a 100.0 or better passer rating, including 10 in 2020 (vs. JAX, vs. HOU, vs. PIT, vs. CHI, at BAL, at IND, vs. CLE, at JAX, vs. DET, at HOU). Has registered 22 career games with at least 300 passing yards, including three in 2020 (at MIN, vs. HOU, vs. CLE). Has registered 22 career games with three or more touchdown passes, including five in 2020 (vs. JAX, vs. BUF, vs. HOU, vs. CLE, vs. DET). Became the third player in franchise history to pass for 30 touchdowns in a season. Set a franchise record with his fifth consecutive game with a passer rating of at least 100.0 (11/22-12/20), breaking the record he established in 2019.

• At Denver (9/14), started at quarterback and completed 29 of 43 passes for 249 yards with two touchdowns for a 97.9 passer rating. Rushed three times for 14 yards. Evened the score at 7-7 with a one-yard touchdown strike to MyCole Pruitt in the second quarter. Extended the Titans' second touchdown drive by a pair of third-down conversions in the third quarter: a seven-yard toss to Corey Davis on third-and-two and a seven-yard pass to Adam Humphries on third-and-five. Gave the Titans a 13-7 lead with a one-yard touchdown pass to Jonnu Smith on fourth-and-goal early in the fourth quarter. Connected on five of seven passes for 40 yards during the Titans' game-winning scoring drive late in the fourth quarter.

· Against Jacksonville (9/20), made his 100th career regular season start at quarterback and completed 18 of 24 passes for 239 yards with a careerhigh tying four touchdown passes for a 145.7 passer rating. Marked his second-highest career passer rating in a game with a minimum of 20 attempts. Rushed four times for 12 yards. Opened the game with a 63-yard play-action toss to Jonnu Smith down the left sideline on the first play from scrimmage. Gave the Titans an early 7-0 lead with a 13-yard touchdown pass to Smith early in the first stanza. Extended the Titans' second touchdown drive with a 14-yard strike to Anthony Firkser on third-and-six in the first quarter. Increased the lead to 14-0 with a nineyard touchdown pass to Corey Davis in the first stanza. Kept the Titans' third touchdown drive alive with a five-yard toss to Adam Humphries on third-and-three. Found Smith for a four-yard touchdown connection on third-and-four late in the second quarter. Reached 150 career touchdown passes on his third touchdown pass of the day. Stood in the pocket and took a hit to deliver an 18-yard touchdown pass to Humphries on third-andnine late in the third quarter.

• At Minnesota (9/27), started at quarterback and completed 23 of 37 passes for 321 yards with an interception. Rushed four times for nine yards. Set up the Titans' opening field goal with a 44-yard connection to Kalif Raymond down the left sideline in the first quarter. Found Corey Davis over the middle for a 38-yard gain setting up Derrick Henry's first touchdown in the third quarter. Set up Henry's second touchdown with a 61-yard bomb to Raymond down to the Vikings' four-yard line late in the third quarter. Kept a Titans' scoring drive alive with an eight-yard toss to Davis on third-and-two in the fourth quarter.

• Against Buffalo (10/13), started at quarterback and completed 21 of 28 passes for 195 yards with three touchdowns for a 129.3 passer rating. Rushed four times for 42 yards with a score on the ground. Recorded the second game of his career with at least three passing touchdowns

and at least one rushing touchdown. Got the Titans on the board early in the first quarter with a 16-yard touchdown strike to A.J. Brown. Kept the Titans' third touchdown drive alive with a 12-yard strike to Anthony Firkser on third-and-four in the second quarter. Gave the Titans a 21-10 halftime lead with a 10-yard touchdown run with 16 seconds left in the second quarter. Extended the Titans' lead to 28-10 with a four-yard touchdown pass to Jonnu Smith late in the third quarter. Converted a third-and-four with a 12-yard pass to Cody Hollister during the Titans' initial fourth quarter touchdown drive. Extended the Titans' final touchdown drive with a three-yard sneak on fourth-and-one late in the fourth quarter. Capped the scoring with a seven-yard touchdown toss to Smith to make the score 42-16 late in the final quarter.

· Against Houston (10/18), started at quarterback and completed 30 of 41 passes for 366 yards with four touchdowns and one interception for a passer rating of 122.6. His vardage total was the fifth-highest number of his career and his second-highest figure in a Titans uniform. Registered his 20th career game-winning drive and his seventh in a Titans uniform. It was his fourth game-winning drive of 2020. Completed his final 10 passes of the game in the fourth quarter and overtime. Gave the Titans a 7-0 lead with a seven-yard touchdown pass to Anthony Firkser in the opening stanza. Extended the Titans' second touchdown drive with with a 10-yard connection to Adam Humphries on third-and-10 late in the first quarter. Increased the Titans lead to 14-0 with a six-yard touchdown toss to A.J. Brown late in the opening quarter. Converted a pair of third downs during the Titans' third touchdown drive: a 13-yard pass to Jonnu Smith on thirdand-11 and a five-yard connection to Firkser on third-and-five in the second quarter. Found Humphries down the left sideline for a 22-yard touchdown and a 21-7 lead. Increased the Titans' lead to 29-23 with a two-point conversion pass to Nick Westbrook-Ikhine in the back of the endzone in the fourth quarter. Sent the game to overtime with a seven-yard touchdown pass to Brown with four seconds left to play in regulation. Kickstarted the Titans' game-winnng drive with a 53-yard catch-and-run pass to Derrick Henry down the right sideline in overtime.

• Against Pittsburgh (10/25), started at quarterback and completed 18 of 30 passes for 220 yards with two touchdowns for a 104.9 passer rating. Rushed twice for five yards. Extended the Titans' first touchdown drive with a 19-yard completion to Adam Humphries on a deflected pass on third-and-nine in the second quarter. Got the Titans on the scoreboard with a four-yard touchdown pass to Corey Davis on third-and-goal in the second quarter. Found A.J. Brown for a 73-yard catch-and-run touchdown in the third quarter. Kept the Titans final touchdown drive alive with a one-yard sneak on third-and-one in the fourth quarter.

• At Cincinnati (11/1), started at quarterback and connected on 18 of 30 passes for 233 yards with two touchdowns and an interception for a 92.8 passer rating. Recorded his fourth consecutive game with at least two touchdown passes and his sixth two-touchdown performance in 2020. Rushed twice for 20 yards. Cut the Bengals' lead to 24-14 with a nine-yard touchdown pass to A.J. Brown in the fourth quarter. Found Corey Davis in the end zone for a 12-yard, toe-drag touchdown in the final quarter.

• Against Chicago (11/8), started at quarterback and completed 10 of 21 passes for 158 yards with two touchdowns for a 104.9 passer rating. Rushed three times for three yards. Reached the 25,000-yard career passing mark during the first quarter. Extended the Titans' first touchdown drive with a pair of third-down conversions: a 17-yard connection to A.J. Brown on third-and-six and a nine-yard toss to Anthony Firkser on third-and-seven in the second quarter. Found Brown down the left sideline for a 40-yard touchdown strike and a 10-0 advantage in the second stanza. Extended the Titans' final touchdown drive with a 12-yard pass to Firkser on third-and-four in the final stanza. Increased the Titans lead to 24-3 with a two-yard touchdown toss to Jonnu Smith in the fourth quarter.

• Against Indianapolis (11/12), completed 15 of 27 passes for 147 yards with a touchdown. Rushed twice for nine yards. Extended the Titans' first touchdown drive with a 20-yard connection to Corey Davis on third-and-two in the first quarter. Gave the Titans an early 7-0 lead with a five-yard touchdown toss to D'Onta Foreman in the right flat. Kept a Titans' scoring drive alive with a five-yard pass to Anthony Firkser on third-and-two early in the second quarter.

• At Baltimore (11/22), connected on 22 of 31 passes for 259 yards with two touchdowns and an interception for a 104.1 passer rating. Rushed four times for 35 yards. Kept the Titans' opening scoring drive alive with a 14-yard pass to Cameron Batson on third-and-11 in the first stanza. Gave the Titans an early 7-0 lead with a one-yard touchdown toss to Jonnu Smith in the first quarter. Helped set up a Titans' field goal with a 50-yard connection to Corey Davis along the right sideline in the third quarter. Found Anthony Firkser for a 12-yard completion on third-and-10

late in the third quarter to extend a Titans' scoring drive. Found A.J. Brown for a 14-yard touchdown on third-and-10 with 2:26 remaining in the fourth quarter. Made the Titans' lead 24-21 with a two-point conversion run.

• At Indianapolis (11/29), completed 13 of 22 passes for 221 yards with a touchdown for a 108.3 passer rating. Rushed twice for three yards with a rushing score. Extended the Titans' opening touchdown drive with an eight-yard pass to Geoff Swaim on third-and-one in the first quarter. Gave the Titans a 14-7 advantage by finding A.J. Brown over the middle for a 69-yard catch-and-run touchdown late in the opening stanza. Set up the Titans' fifth and final touchdown of the first half with a 37-yard strike to Corey Davis down to the Colts' one-yard line late in the second quarter. Extended the Titans' lead to 35-14 with a one-yard touchdown run on a zone read with 20 seconds remaining in the first half.

• Against Cleveland (12/6), completed 29 of 45 passes for 389 yards with three touchdowns and an interception for a 104.8 passer rating. Set up the Titans' first score with a 40-yard strike to A.J. Brown early in the second quarter. Got the Titans on the scoreboard with a 17-yard touchdown toss to Corey Davis in the second stanza. Found MyCole Pruitt for a 22-yard touchdown pass early in the third quarter. Extended a Titans' touchdown drive in the fourth quarter with a pair of conversions: a six-yard toss to Anthony Firkser on third-and-five and an 18-yard pass to Davis on fourth-and-11. Connected with Cameron Batson for an eight-yard touchdown pass with less than a minute remaining in the contest.

• At Jacksonville (12/13), completed 19 of 24 passes for 212 yards with two touchdowns for a 131.2 passer rating. On his first pass of the game, a 13-yard completion to tight end Geoff Swaim, he passed the 3,000-yard passing mark for the fifth time in his career and for the first time since 2015. Gave the Titans an early 7-0 lead with a 37-yard touchdown connection to A.J. Brown on a flea-flicker in the first quarter. Found Geoff Swaim for a five-yard touchdown toss and a 24-3 advantage early in the third quarter.

· Against Detroit (12/20), completed 21 of 27 passes for 273 yards with three touchdowns for a 145.8 passer rating. Rushed three times for 21 yards with two touchdowns on the ground. Registered the first game of his career with five combined passing and rushing touchdowns. His 145.8 passer rating was the second best of his career in a qualifying game (min. 20 attempts) and his best in a Titans uniform. Joined Michael Vick (Nov. 15, 2010) and Jack Kemp (Dec. 4, 1960) as the only players in NFL history with at least three passing touchdowns, at least two rushing touchdowns and a 145.8 or higher passer rating in a single game. Extended the Titans' opening touchdown drive with a six-yard pass to A.J. Brown on third-andtwo in the first quarter. Answered the Lions' opening touchdown in the first stanza with a 75-yard touchdown pass to Corey Davis on the first play from scrimmage following the Detroit score. Extended the Titans' third touchdown drive with a seven-yard connection to Davis on third-and-four in the second quarter. Gave the Titans a 21-7 advantage with a 17-yard touchdown scamper in which he dove for the left pylon in the second quarter. Kept a Titans' scoring drive alive with a 14-yard pass to Davis on third-and-10 late in the second quarter. Converted a critical third-and-11 to extend a touchdown drive with 20-yard pass to Anthony Firkser late in the third guarter. Increased the Titans' lead to 32-18 with a three-yard touchdown run early in the fourth quarter. Found Brown for a two-yard touchdown pass and a 39-18 lead in the fourth guarter. Converted a thirdand-four with a 12-yard toss to Brown during the Titans' final touchdown drive in the final stanza. Gave the Titans a 46-25 lead with a three-yard pass to Darrynton Evans late in the final stanza.

• At Green Bay (12/27), completed 11 of 24 passes for 121 yards with a touchdown and two interceptions. Rushed three times for 55 yards with a touchdown. Logged his second consecutive game with at least one passing touchdown and at least one rushing touchdown. It was his ninth career game accomplishing the feat. Extended the Titans' initial scoring drive with a 10-yard connection to A.J. Brown on third-and-four late in the second quarter. Got the Titans on the scoreboard with a 12-yard touchdown pass to Jonnu Smith late in the first half. Cut the Packers' lead to 19-14 with a 45-yard touchdown run on third-and-one on the opening drive of the second half.

• At Houston (1/3), connected on 18 of 27 passes for 216 yards with a touchdown for a 103.3 passer rating in the Titans' division-clinching victory. Rushed seven times for 38 yards with two touchdowns on the ground. Increased the Titans lead to 17-6 with a four-yard touchdown toss to A.J. Brown in the second quarter. Extended the Titans' opening touchdown drive of the second half with a pair of third-down conversions: a 29-yard connection to Brown on third-and-eight and a 12-yard hookup with Anthony Firkser on third-and-10 in the third quarter. Gave the Titans a 31-15 lead with a five-yard touchdown scramble in the third quarter. Kept the Titans' season-long 19-play scoring drive alive with four third-down conversions in

the fourth quarter: an 11-yard pass to Brown on third-and-six, a five-yard connection to Brown on third-and-four, a nine-yard toss to Corey Davis on third-and-eight and a three-yard run on third-and-two. Helped the Titans regain the lead at 38-35 with a five-yard touchdown run on a zone read in the fourth quarter. Set up the Titans' game-winning field goal with a 52-yard deep bomb to A.J. Brown down to the Texans' 23-yard line with 10 seconds remaining in the game.

2019 (12/10, 3/3 - Tennessee): Named to his first career Pro Bowl. Named the NFL's Comeback Player of the Year. Played in 12 games with 10 starts at quarterback and led the NFL with a 117.5 passer rating and ranked third in the NFL with a 70.3 completion percentage. Established the fourth-highest single-season passer rating in NFL history. Completed 201 of 286 passes for 2,742 yards with 22 touchdowns and six interceptions. Became the third gualifying passer in NFL history to have a season with at least a 70.0 completion percentage and an average of at least 9.0 yards per attempt, joining Sammy Baugh and Joe Montana. Established new franchise singleseason records for completion percentage (70.7) and yards per attempt (9.6). Rushed 43 times for 185 yards with four rushing touchdowns. Did not play in four games. Started all three postseason contests and connected on 36 of 60 passes for 369 yards with fve touchdowns and an interception for a 98.5 passer rating. Rushed 13 times for 35 yards with a rushing score. Named the AFC Offensive Player of the Month for December, after completing 90 of 132 passes for 1,322 yards with 12 touchdowns and two interceptions. His passer rating for the calendar month was 124.6, which led the AFC.

At Denver (10/13), entered the game in the third quarter and completed 13 of 16 passes for 144 yards with an interception. Rushed once for six yards.
Against L.A. Chargers (10/20), started at quarterback and completed 23 of 29 passes for 312 yards with two touchdowns and an interception for a 120.1 passer rating. Rushed five times for seven yards. Set a new career-high by completing 79.3 percent of his passes. Evened the score at 10-10 with an eight-yard touchdown strike to Corey Davis late in the second quarter. Extended the Titans' second touchdown drive with a pair of conversions: a two-yard sneak on third-and-two and a 14-yard pass to Adam Humphries on third-and-11. Gave the Titans a 16-10 lead with a five-yard touchdown pass to Tajaé Sharpe in the back of the end zone on third-and-goal early in the fourth quarter. Kept the Titans' final touchdown drive alive with a 38-yard completion to Corey Davis on third-and-one in the final stanza.

• Against Tampa Bay (10/27), connected on 21 of 33 passes for 193 yards with three touchdowns for a 109.8 passer rating. Gave the Titans a 7-3 lead with a five-yard touchdown strike to Jonnu Smith in the first quarter. Increased the Titans lead to 14-3 with a six-yard touchdown pass to Tajaé Sharpe on third-and-goal late in the first stanza. Gave the Titans a 27-23 lead with an eight-yard touchdown strike to A.J. Brown on third-and-eight midway through the fourth quarter.

• At Carolina (11/3), completed 27 of 39 passes for 331 yards with a touchdown and two interceptions. Rushed four times for 38 yards with a score. Extended the Titans' second touchdown drive with a pair of third-down conversions: a 25-yard pass to Adam Humphries on third-and-two and a 35-yard bomb to A.J. Brown on third-and-seven. Found Derrick Henry for a 23-yard touchdown reception on a screen in the fourth quarter. Cut the Panthers' lead to 30-20 with a 10-yard touchdown run with less than three minutes remaining in the game.

· Against Kansas City (11/10), completed 13 of 19 passes for 181 yards with two touchdowns for a 133.9 passer rating. Rushed three times for 37 yards. Added a two-point conversion rushing score. Kickstarted the Titans' initial scoring drive with a deep 52-yard pass to Kalif Raymond to the Kansas City 21-yard line in the second quarter. Found Anthony Firkser for a nine-yard touchdown pass in the second quarter. Extended a Titans' touchdown drive with a 12-yard run on third-and-10 early in the fourth quarter. Gave the Titans the lead by finding Adam Humphries for a 23-yard touchdown strike with 23 seconds remaining in the fourth quarter. Increased the lead to 35-32 with an extra effort, two-point conversion run. · Against Jacksonville (11/24), completed 14 of 18 passes for 259 yards with two touchdowns for a 155.8 passer rating. Rushed seven times for 40 yards with a career-best two rushing scores. Extended the Titans' opening touchdown drive with a six-yard pass to Adam Humphries on third-and-four in the second quarter. Gave the Titans a 7-0 lead with a 21-yard touchdown run on a bootleg in the second stanza. Kickstarted the Titans' touchdown drive to open the second half with a 35-yard pass to A.J. Brown. Extended the Titans' lead to 14-3 with a one-yard touchdown toss to Dennis Kelly early in the third quarter. Increased the Titans lead to 35-3 with a 65-yard

touchdown strike to Brown in the third stanza. Collected his career-best second rushing touchdown with a three-yard score on third-and-one in the fourth quarter.

• At Indianapolis (12/1), completed 17 of 22 passes for 182 yards with two touchdowns for a 131.2 passer rating. Rushed four times for five yards. Evened the score at 7-7 with a 13-yard touchdown pass to Adam Humphries on third-and-eight in the opening stanza. Sealed the victory with a 40-yard touchdown strike to Kalif Raymond on third-and-six late in the fourth quarter.

• At Oakland (12/8), named AFC Offensive Player of the Week after completing 21 of 27 passes for 391 yards with three touchdowns and an interception for a 140.4 passer rating. Rushed four times for 19 yards. His passer rating of 140.4 was the second-best single-game mark of his career in a contest in which he attempted at least 20 passes. Gave the Titans a 14-7 advantage with a career-long 91-yard touchdown bomb to A.J. Brown early in the second quarter. Gave the Titans a 21-14 lead with a 16-yard touchdown pass to Brown on third-and-13 in the second quarter. Found Jonnu Smith in the back of the end zone for a 17-yard touchdown and a 35-21 lead early in the fourth quarter.

• Against Houston (12/15), completed 22 of 36 passes for 279 yards with two touchdowns and an interception. Rushed three times for 10 yards with a score. Connected with A.J. Brown for a 60-yard reception down the right sideline in the opening quarter. Cut the Texans' lead to 14-7 with a one-yard touchdown run on fourth-and-goal in the third quarter. Evened the score at 14-14 with a five-yard touchdown strike to Brown early in the fourth quarter. Found Dion Lewis for an 11-yard touchdown toss late in the final stanza.

• Against New Orleans (12/22), completed 17 of 27 passes for 272 yards with three touchdowns for a 133.6 passer rating. Gave the Titans a 7-0 lead with a 41-yard touchdown strike to Jonnu Smith in the first quarter. Cut the Saints lead to 24-21 with a 36-yard touchdown pass to Tajaé Sharpe on third-and-one in the third quarter. Found Sharpe in the back of the end zone for a seven-yard touchdown on third-and-two midway through the fourth quarter.

• At Houston (12/29), started at quarterback in his 100th career game and completed 13 of 20 passes for 198 yards with two touchdowns for a 130.8 passer rating. Registered his seventh consecutive game with at least two touchdown passes, the best streak of his career. Rushed five times for 20 yards. Evened the score at 7-7 with a 51-yard touchdown toss to A.J. Brown on third-and-five in the opening quarter. Extended the Titans' second touchdown drive with three third-down conversions: a 12-yard connection to Corey Davis on third-and-nine, a 13-yard completion to Tajaé Sharpe on third-and-eight and a five-yard strike to Davis on third-and-two. Gave the Titans a 14-7 lead with a one-yard touchdown pass to MyCole Pruitt early in the second quarter. Set up the Titans' fourth touchdown with a 47-yard bomb to Brown down to the Houston one-yard line early in the fourth quarter.

• At New England (1/4), started at quarterback in his postseason debut and completed eight of 15 passes for 72 yards with a touchdown and an interception. Rushed four times for 11 yards. Gave the Titans a 7-3 lead with a 12-yard touchdown strike to Anthony Firkser on third-and-10 in the first quarter. Converted a key third-and-eight with an 11-yard toss to Firkser along the sideline allowing the offense to run more clock late in the fourth quarter.

• At Baltimore (1/11), connected on seven of 14 passes for 88 yards with two touchdowns for a 109.5 passer rating. Rushed six times for 13 yards with a score. Gave the Titans a 7-0 lead with a 12-yard touchdown connection to Jonnu Smith in the corner of the end zone on third-and-12 in the first quarter. Increased the Titans lead to 14-0 with a 45-yard touchdown bomb to Kalif Raymond early in the second quarter. Found the end zone for a one-yard touchdown run on an option play in the third stanza.

• At Kansas City (1/19), started at quarterback and completed 21 of 31 passes for 209 yards with two touchdowns for a 108.1 passer rating. Rushed three times for 11 yards. Kickstarted the Titans' first scoring drive with a 37-yard connection to A.J. Brown on the second play from scrimmage. Kept the Titans' first touchdown drive alive with a three-yard pass to Adam Humphries on fourth-and-two in the first stanza. Increased the Titans lead to 17-7 with a one-yard touchdown toss to Dennis Kelly in the second stanza. Cut the Chiefs' lead to 35-24 with a 22-yard scoring connection to Anthony Firkser in the final quarter.

**2018 (10/10 - Miami):** Started 10 games and completed 158 of 243 passes for 1,832 yards with 17 touchdowns. Tallied 30 carries for 136 yards. Was inactive for five games. Served as a season-long team captain.

 Against Tennessee (9/9), connected on 20 of 28 passes for 230 yards with two touchdowns. Completed a 75-yard pass to Kenny Stills in the fourth quarter to give Miami a 24-10 lead. It was the second-longest completion of his career.

• Against Oakland (9/23), completed 17 of 23 passes for 289 yards with three touchdowns for a 155.3 passer rating.

• Against New England (12/2), completed 14 of 19 passes for 265 yards with three touchdowns for a 155.2 passer rating. Eclipsed 20,000 career passing yards, becoming the third quarterback in Dolphins history to accomplish the feat. Led his 14th career fourth quarter comeback, connecting on a 69-yard pass that was double-lateraled to Kenyan Drake for a game-winning touchdown on the final play of the game known as "The Miami Miracle."

**2017 (0/0 - Miami):** Missed the entire season after being placed on injured reserve on Aug. 12.

**2016 (13/13 - Miami):** Started 13 games and completed 261 of 389 passes for 2,995 yards with 19 touchdowns. Produced 39 carries for 164 yards with a touchdown. Was inactive for three games. His 67.1 completion percentage was the second-highest single-season completion percentage in franchise history.

• Against Buffalo (10/23), made good on 15 of 25 passes for 204 yards with a touchdown. Completed a 66-yard touchdown pass to Kenny Stills with 2:24 left to give Miami a two-score lead.

• At Los Angeles Rams (11/20), completed 24 of 34 passes for 172 yards with two touchdowns. Registered two carries for 19 yards. Hit DeVante Parker for a nine-yard touchdown pass to give Miami the lead with 36 seconds left. Marked the 13th come-from-behind win of his career. In Miami's final two drives, completed 12 of 13 passes for 115 yards and two scores. Became the franchise's all-time leading rusher as a quarterback, surpassing Hall of Fame quarterback Bob Griese (994).

• Against San Francisco (11/27), connected on 20 of 30 passes for 285 yards with three touchdowns for a 130.6 passer rating.

• At Pittsburgh (1/8), was inactive for the Wild Card matchup.

**2015** (16/16 - Miami): Started all 16 games and completed 363 of 586 passes for 4,208 yards with 24 touchdowns. Set a then NFL record with 25 consecutive completions on Oct. 18 (at Tennessee) and Oct. 25 (vs. Houston). His 4,208 passing yards was the fifth-highest single-season total in team history and most by a Dolphins quarterback other than Dan Marino. His 24 touchdown passes marked the third straight season he passed for 20 or more touchdowns, joining Marino as the only Dolphins quarterback to accomplish the feat.

• At Jacksonville (9/20), connected on 30 of 44 passes for 359 yards with two touchdowns for a 108.0 passer rating.

• Against Buffalo (9/27), completed 26 of 49 passes for 297 yards and two touchdowns. Set a team record with 160 consecutive passes without an interception, breaking Dan Marino's mark.

• Against Houston (10/25), named AFC Offensive Player of the Week and FedEx Air NFL Player of the Week by completing 18 of 19 passes for 282 yards with four touchdowns for a perfect 158.3 passer rating. His 94.7 completion percentage was a single-game team record. Became the first NFL quarterback since Randall Cunningham in 1998 to complete three 50-yard touchdown passes in the first half of a game.

**2014** (16/16 - Miami): Started all 16 games and completed 392 of 590 passes for 4,045 yards with 27 touchdowns for a 92.8 passer rating. Registered 56 carries for 311 yards with a touchdown. His 392 completions were the most in team history and his 590 pass attempts were the fourthmost in team history. Completed 70 percent of passes in five consecutive games (Nov. 2 to Dec. 1), setting a team record. His 27 touchdown passes were the sixth-most in team history and the most by anyone other than Dan Marino.

• Against San Diego (11/2), connected on 24 of 34 passes for 288 yards with three touchdowns for a season-high 125.6 passer rating.

• At N.Y. Jets (12/1), completed 25 of 35 passes for 235 yards. Engineered a game-winning drive that led to a 26-yard field goal with 1:57 left to give Miami the 16-13 victory.

• Against Minnesota (12/21), connected on 35 of 47 passes for 396 yards with four touchdowns for a 118.8 passer rating. His 396 passing yards

marked the eighth 300-yard game of his career, moving him into second place in team history in the category.

**2013 (16/16 - Miami):** Started all 16 games and completed 355 of 588 passes for 3,913 yards with 24 touchdowns for an 81.7 passer rating. Tallied 40 carries for 238 yards with a touchdown.

• At Atlanta (9/22), completed 24 of 35 passes for 236 yards with two touchdowns. Led the team on a 13-play, 75-yard drive that culminated in a one-yard touchdown pass to Dion Sims with 38 seconds left to win the game. Completed nine of 12 passes for 69 yards with a touchdown on the game-winning drive.

• At N.Y. Jets (12/1), connected on 28 of 43 passes for 331 yards with two touchdowns. Marked his second consecutive 300-yard passing game, the first back-to-back 300-yard games of his career.

• Against New England (12/15), completed 25 of 37 passes for 312 yards with three touchdowns for a 120.6 passer rating. It was his second straight three plus touchdown performance as he became the first Dolphins quarterback since Dan Marino in 1994 to accomplish the feat. Led the team on a nine-play, 60-yard drive capped off by a 14-yard touchdown pass to Marcus Thigpen with 1:15 left to win the game.

**2012 (16/16 - Miami):** Started all 16 games as a rookie and completed 282 of 484 passes for 3,294 yards with 12 touchdowns for a 76.1 passer rating. Carried the ball 49 times for 211 yards and two touchdowns. Set franchise rookie records in completions (282), attempts (484) and passing yards (3,294). His 58.3 completion percentage was second-best among rookies in team history.

• At Houston (9/9), made his NFL debut and his first NFL start and completed 20 of 36 passes for 219 yards. Became the first rookie quarterback in team history to start a season opener.

• Against Oakland (9/16), collected his first win by completing 18 of 30 passes for 200 yards and a touchdown. Scored his first NFL rushing touchdown with a two-yard run in the first quarter. Threw his first NFL touchdown with a 14-yard pass to Anthony Fasano in the fourth quarter.

• At Arizona (9/30), connected on 26 of 41 passes for 431 yards with a touchdown. His 26 completions were the most in team history by a rookie and his 431 passing yards was the third-highest single-game total by a rookie in NFL history, the most by a rookie in Dolphins history and tied for the sixth-most in any game in team history.

#### COLLEGE:

• Was a four-year letterman (2008-11) and two-year starter as a quarterback and wide receiver at Texas A&M.

Played in 50 games with 25 starts and completed 484 of 774 passes for 5,450 yards with 42 touchdowns. Hauled in 112 receptions for 1,596 yards with 10 touchdowns. Rushed 115 times for 369 yards with five touchdowns.
Started 19 games at quarterback and six contests at wide receiver, while playing both quarterback and wide receiver in five games.

• As a senior (2011), started all 13 games and completed 327 of 531 passes for 3,744 yards and 29 touchdowns. Notched 58 carries for 306 yards and four touchdowns.

• In his final collegiate campaign, was named honorable mention All-American, a finalist for the Johnny Unitas Golden Arm Award (nation's top quarterback), a semifinalist for the Davey O'Brien Award (nation's top quarterback) and a finalist for the William V. Campbell Trophy (nation's best scholar-athlete).

• As a junior (2010), played in all 13 games with six starts at quarterback and connected on 152 of 234 passes for 1,638 yards and 13 touchdowns. As a wide receiver registered 11 receptions for 143 yards with a touchdown. Rushed 51 times for 76 yards and a score. Saw action at wide receiver for the first seven games of the season. Took over starting quarterback duties for the final six games and posted a 5-1 record.

• As a sophomore (2009), played in all 13 games and was named honorable mention All-Big 12. Collected 46 receptions for 609 yards and four touchdowns. Completed four of eight passes for 60 yards. Notched four carries for minus five yards.

• As a redshirt freshman (2008), played in 11 games with six starts at wide receiver. Battled for the starting quarterback spot in camp but moved to receiver at the start of the season. Tallied 55 receptions for 844 yards with five touchdowns. Completed his only pass for eight yards. Notched two carries for minus eight yards. His 55 receptions, 844 receiving yards

and five receiving touchdowns were school freshman records. Received honorable mention Freshman All-American honors and was voted school's offensive MVP by his teammates.

- Redshirted in 2007.
- Majored in biology at Texas A&M.

#### **PERSONAL:**

• Married to Lauren and the couple has two children.

• Attended Big Spring (Texas) High School and played defensive back, punter, wide receiver and quarterback.

• As a senior (2006), passed for 1,258 yards and rushed for 617 yards. Hauled in three receptions for 62 yards. Posted a 39.2-yard punt return average. Received first-team All-CIF honors.

• As a junior (2005), notched 62 receptions for 1,500 yards and 17 touchdowns.

• Also lettered in basketball, baseball, golf and track and field.

• Follow Tannehill on Twitter at @ryantannehill1.

- Follow Tannehill on Instagram at @rtannehill17.
- Born Ryan Timothy Tannehill on July 27, 1988 in Lubbock, Texas.

### **RYAN TANNEHILL'S GAME-BY-GAME**

2012 Mia	ami Do	olphins					Р	ASSING									R	USHING			COMBIN	IED RUSH + PASS
Date		Орр	W/L	P/S	Att	Cmp	Pct	Yds Y	′ds/Att	TD	Int	Lg	Sk	Lst	Rating	Att	Yds	Avg	Lg	TD	Yards	Touchdowns
Sept 9	@	Hou	L	S	36	20	55.6	219	6.1	0	3	34	2	20	39.0	3	-4	-1.3	Ō	0	215	
Sept 16	-	Oak	W	S	30	18	60.0	200	6.7	1	0	25	1	11	91.0	3	14	4.7	13	1	214	2r, 14
Sept 23		NYJ	L	S	36	16	44.4	196	5.4	0	1	41	0	0	50.2	3	3	1.0	5	0	199	
Sept 30	@	Ari	L	S	41	26	63.4	431	10.5	1	2	80t	4	37	86.5	1	0	0.0	0	0	431	80
Oct 7	<u>@</u>	Cin	W	S	26	17	65.4	223	8.6	0	0	30	2	12	92.3	4	-4	-1.0	-1	0	219	
Oct 14	-	StL	W	S	29	21	72.4	185	6.4	2	0	29t	3	29	112.0	4	16	4.0	10	0	201	29, 1
Oct 28	@	NYJ	W	S	5	2	40.0	18	3.6	0	0	12	1	9	50.4	0	0	0.0	-	0	18	
Nov 4	(Q	Ind	L	S	38	22	57.9	290	7.6	1	0	35	2	9	90.9	1	-1	-1.0	-1	0	289	31
Nov 11	-	Ten	L	S	39	23	59.0	217	5.6	0	3	17	1	8	42.4	1	-1	-1.0	-1	0	216	
Nov 15	@	Buf	L	S	28	14	50.0	141	5.0	1	2	19	3	17	46.9	1	7	7.0	7	0	148	2
Nov 25		Sea	W	S	26	18	69.2	253	9.7	1	1	39	1	7	97.1	4	33	8.3	19	0	286	29
Dec 2		NE	L	S	29	13	44.8	186	6.4	0	0	28	3	10	66.2	5	19	3.8	9	1	205	2r
Dec 9	@	SF	L	S	33	17	51.5	150	4.5	1	0	28	2	17	74.1	3	25	8.3	20	0	175	3
Dec 16		Jax	W	S	28	22	78.6	220	7.9	2	0	37	1	11	123.2	8	52	6.5	30	0	272	4, 2
Dec 23		Buf	W	S	25	13	52.0	130	5.2	2	0	30	2	11	93.8	6	44	7.3	31	0	174	17, 12
Dec 30	0	NE	L	S	35	20	57.1	235	6.7	0	1	22	7	26	65.8	2	8	4.0	8	0	243	
Totals			7-9	16/16	484	282	58.3	3,294	6.8	12	13	80t	35	234	76.1	49	211	4.3	31	2	3,505	
							_										_					
2013 Mia	ami Do	•						ASSING								1		USHING			1	IED RUSH + PASS
Date		Орр	W/L	P/S	Att	Cmp	Pct	Yds Y	/ds/Att	TD	Int	Lg	Sk	Lst	Rating	Att	Yds	Avg	Lg	TD	Yards	Touchdowns
Date Sept 8	@	Opp Cle	W	S	38	24	<b>Pct</b> 63.2	Yds Y 272	7.2	1	1	34t	4	17	82.3	5	Yds 3	<b>Avg</b> 0.6	3	0	<b>Yards</b> 275	Touchdowns 34
Date Sept 8 Sept 15		Opp Cle Ind	W W	S S	38 34	24 23	Pct 63.2 67.6	Yds Y 272 319	7.2 9.4	1 1	1 0	34t 67	4 5	17 22	82.3 107.4	5 4	<b>Yds</b> 3 1	<b>Avg</b> 0.6 0.3	3 2	0 0	Yards 275 320	Touchdowns 34 18
Date Sept 8 Sept 15 Sept 22	@	Opp Cle Ind Atl	W	S S S	38 34 35	24 23 24	Pct 63.2 67.6 68.6	Yds Y 272 319 236	7.2 9.4 6.7	1 1 2	1 0 1	34t 67 21	4 5 5	17 22 41	82.3 107.4 94.5	5 4 2	<b>Yds</b> 3 1 7	Avg 0.6 0.3 3.5	3 2 8	0 0 0	Yards 275 320 243	Touchdowns 34 18 18, 1
Date Sept 8 Sept 15 Sept 22 Sept 30	@	Opp Cle Ind Atl NO	W W	S S S S	38 34 35 35	24 23 24 22	Pct 63.2 67.6 68.6 62.9	Yds Y 272 319 236 249	7.2 9.4 6.7 7.1	1 1	1 0 1 3	34t 67 21 50	4 5 5 4	17 22 41 33	82.3 107.4 94.5 57.9	5 4 2 4	Yds 3 1 7 48	Avg 0.6 0.3 3.5 12.0	3 2 8 26	0 0 0 0	Yards 275 320 243 297	Touchdowns 34 18 18, 1 3
Date Sept 8 Sept 15 Sept 22 Sept 30 Oct 6	@	Opp Cle Ind Atl NO Bal	W W	S S S S	38 34 35 35 40	24 23 24 22 21	Pct 63.2 67.6 68.6 62.9 52.5	Yds Y 272 319 236 249 307	7.2 9.4 6.7 7.1 7.7	1 1 2 1 1	1 0 1 3 0	34t 67 21 50 49	4 5 5 4 6	17 22 41 33 35	82.3 107.4 94.5 57.9 86.1	5 4 2 4 2	Yds 3 1 7 48 6	Avg 0.6 0.3 3.5 12.0 3.0	3 2 8 26 6	0 0 0 0	Yards 275 320 243 297 313	Touchdowns 34 18 18, 1 3 9
Date Sept 8 Sept 15 Sept 22 Sept 30 Oct 6 Oct 20	@ @ @	Opp Cle Ind Atl NO Bal Buf	W W	S S S S S S	38 34 35 35 40 37	24 23 24 22 21 19	Pct 63.2 67.6 68.6 62.9 52.5 51.4	Yds Y 272 319 236 249 307 194	7.2 9.4 6.7 7.1 7.7 5.2	1 1 2 1 1 3	1 0 1 3 0 2	34t 67 21 50 49 46	4 5 5 4 6 2	17 22 41 33 35 21	82.3 107.4 94.5 57.9 86.1 71.2	5 4 2 4 2 3	Yds 3 1 7 48 6 5	Avg 0.6 0.3 3.5 12.0 3.0 1.7	3 2 8 26 6 3	0 0 0 0 0	Yards 275 320 243 297 313 199	Touchdowns         34           18         18, 1           3         9           7, 13, 4         13
Date Sept 8 Sept 15 Sept 22 Sept 30 Oct 6 Oct 20 Oct 27	@	Opp Cle Ind Atl NO Bal Buf NE	W W L L L L	S S S S S S	38 34 35 35 40 37 42	24 23 24 22 21 19 22	Pct 63.2 67.6 68.6 62.9 52.5 51.4 52.4	Yds Y 272 319 236 249 307 194 192	7.2 9.4 6.7 7.1 7.7 5.2 4.6	1 1 2 1 1 3 2	1 0 1 3 0 2 2	34t 67 21 50 49 46 25	4 5 5 4 6 2 6	17 22 41 33 35 21 47	82.3 107.4 94.5 57.9 86.1 71.2 60.8	5 4 2 4 2 3 1	Yds 3 1 7 48 6 5 12	Avg 0.6 0.3 3.5 12.0 3.0 1.7 12.0	3 2 8 26 6 3 12	0 0 0 0	Yards 275 320 243 297 313 199 204	Touchdowns         34           18         18, 1           3         9           7, 13, 4         4, 5
Date Sept 8 Sept 15 Sept 22 Sept 30 Oct 6 Oct 20 Oct 27 Oct 31	@ @ @	Opp Cle Ind Atl NO Bal Buf NE Cin	W W	S S S S S S S S	38 34 35 35 40 37 42 28	24 23 24 22 21 19 22 20	Pct 63.2 67.6 68.6 62.9 52.5 51.4 52.4 71.4	Yds Y 272 319 236 249 307 194 192 208	7.2 9.4 6.7 7.1 7.7 5.2 4.6 7.4	1 1 2 1 1 3 2 0	1 0 1 3 0 2 2 0	34t 67 21 50 49 46 25 40	4 5 4 6 2 6 3	17 22 41 33 35 21 47 20	82.3 107.4 94.5 57.9 86.1 71.2 60.8 92.6	5 4 2 4 2 3	Yds 3 1 7 48 6 5 12 1	Avg 0.6 0.3 3.5 12.0 3.0 1.7 12.0 1.0	3 2 8 26 6 3 12 1	0 0 0 0 0 0 1	Yards 275 320 243 297 313 199 204 209	Touchdowns         34           18         18, 1           3         9           7, 13, 4         4, 5           1r         1
Date           Sept 8           Sept 15           Sept 22           Sept 30           Oct 6           Oct 20           Oct 27           Oct 31           Nov 11	@ @ @	Opp Cle Ind Atl NO Bal Buf NE Cin TB	W W L L L W L	S S S S S S S S S S S S	38 34 35 35 40 37 42 28 42	24 23 24 22 21 19 22 20 27	Pct 63.2 67.6 68.6 62.9 52.5 51.4 52.4 71.4 64.3	Yds Y 272 319 236 249 307 194 192 208 229	7.2 9.4 6.7 7.1 7.7 5.2 4.6 7.4 5.5	1 1 2 1 1 3 2 0 2	1 0 1 3 0 2 2 0 1	34t 67 21 50 49 46 25 40 19t	4 5 4 6 2 6 3 2	17 22 41 33 35 21 47 20 18	82.3 107.4 94.5 57.9 86.1 71.2 60.8 92.6 84.3	5 4 2 4 2 3 1 1 1	Yds 3 1 7 48 6 5 12 1 2	Avg 0.6 0.3 3.5 12.0 3.0 1.7 12.0 1.0 2.0	3 2 8 26 6 3 12 1 2	0 0 0 0 0 0 1 0	Yards 275 320 243 297 313 199 204 209 231	Touchdowns         34           18         18, 1           3         9           7, 13, 4         4, 5           1r         6, 19
Date           Sept 8           Sept 15           Sept 22           Sept 30           Oct 6           Oct 20           Oct 27           Oct 31           Nov 11           Nov 17	@ @ @	Opp Cle Ind Atl NO Bal Buf NE Cin TB SD	W W L L L W L W	S S S S S S S S S S S S	38 34 35 35 40 37 42 28 42 35	24 23 24 22 21 19 22 20 27 22	Pct 63.2 67.6 68.6 62.9 52.5 51.4 52.4 71.4 64.3 62.9	Yds Y 272 319 236 249 307 194 192 208 229 268	7.2 9.4 6.7 7.1 7.7 5.2 4.6 7.4 5.5 7.7	1 1 2 1 1 3 2 0 2 1	1 0 1 3 0 2 2 0 1 1	34t 67 21 50 49 46 25 40 19t 39t	4 5 4 6 2 6 3 2 4	17 22 41 33 35 21 47 20 18 29	82.3 107.4 94.5 57.9 86.1 71.2 60.8 92.6 84.3 84.0	5 4 2 4 2 3 1 1 1 4	Yds 3 1 7 48 6 5 12 1 2 21	Avg 0.6 0.3 3.5 12.0 3.0 1.7 12.0 1.0 2.0 5.3	3 2 8 26 6 3 12 1 2 10	0 0 0 0 0 0 1 0	Yards 275 320 243 297 313 199 204 209 231 289	Touchdowns         34           18         18, 1           18, 1         3           9         7, 13, 4           4, 5         1r           6, 19         39
Date           Sept 8           Sept 15           Sept 22           Sept 30           Oct 6           Oct 20           Oct 27           Oct 31           Nov 11           Nov 17           Nov 24	@@@@@@	Opp Cle Ind Atl NO Bal Buf NE Cin TB SD Car	W W L L L W L W L	S S S S S S S S S S S S S S	38 34 35 35 40 37 42 28 42 35 42	24 23 24 22 21 19 22 20 27 22 28	Pct 63.2 67.6 68.6 62.9 52.5 51.4 52.4 71.4 64.3 62.9 66.7	Yds Y 272 319 236 249 307 194 192 208 229 268 310	7.2 9.4 6.7 7.1 7.7 5.2 4.6 7.4 5.5 7.7 7.4	1 1 2 1 1 3 2 0 2 1 1	1 0 1 3 0 2 2 0 1 1 1	34t 67 21 50 49 46 25 40 19t 39t 57	4 5 4 6 2 6 3 2 4 3	17 22 41 33 35 21 47 20 18 29 30	82.3 107.4 94.5 57.9 86.1 71.2 60.8 92.6 84.3 84.0 86.4	5 4 2 4 2 3 1 1 1 4 4	Yds 3 1 7 48 6 5 12 1 2 21 36	Avg 0.6 0.3 3.5 12.0 3.0 1.7 12.0 1.0 2.0 5.3 9.0	3 2 8 26 6 3 12 1 2 10 19	0 0 0 0 0 0 1 0 0 0	Yards 275 320 243 297 313 199 204 209 231 289 346	Touchdowns         34           18         18, 1           18, 1         3           9         7, 13, 4           4, 5         1r           6, 19         39           53         53
Date           Sept 8           Sept 15           Sept 22           Sept 30           Oct 6           Oct 20           Oct 27           Oct 31           Nov 11           Nov 17           Nov 24           Dec 1	000000000000000000000000000000000000000	Opp Cle Ind Atl NO Bal Buf NE Cin TB SD Car NYJ	W W L L L W L W	S S S S S S S S S S S S S S S S S	38 34 35 35 40 37 42 28 42 35 42 35 42 43	24 23 24 22 21 19 22 20 27 22 28 28 28	Pct 63.2 67.6 68.6 62.9 52.5 51.4 52.4 71.4 64.3 62.9 66.7 65.1	Yds         Y           272         319           236         249           307         194           192         208           229         268           310         331	7.2 9.4 6.7 7.1 7.7 5.2 4.6 7.4 5.5 7.7 7.4 7.7	1 1 2 1 1 3 2 0 2 1 1 2	1 0 1 3 0 2 2 0 1 1 1 1	34t 67 21 50 49 46 25 40 19t 39t 57 31t	4 5 4 6 2 6 3 2 4 3 1	17 22 41 33 35 21 47 20 18 29 30 30 3	82.3 107.4 94.5 57.9 86.1 71.2 60.8 92.6 84.3 84.0 86.4 94.2	5 4 2 4 2 3 1 1 1 4 4 3	Yds 3 1 7 48 6 5 12 1 2 1 2 21 36 22	Avg 0.6 0.3 3.5 12.0 3.0 1.7 12.0 1.0 2.0 5.3 9.0 7.3	3 2 8 26 6 3 12 1 2 10 19 18	0 0 0 0 0 0 0 1 0 0 0 0	Yards 275 320 243 297 313 199 204 209 231 289 346 353	Touchdowns         34           18         18, 1           18, 1         3           9         7, 13, 4           4, 5         1r           6, 19         39           53         31, 28
Date           Sept 8           Sept 15           Sept 22           Sept 30           Oct 6           Oct 20           Oct 27           Oct 31           Nov 11           Nov 17           Nov 24           Dec 1           Dec 8	@@@@@@	Opp Cle Ind Atl NO Bal Buf NE Cin TB SD Car NYJ Pit	W W L L W L W W W W W	S S S S S S S S S S S S S S S S S S S	38 34 35 35 40 37 42 28 42 35 42 35 42 43 33	24 23 24 22 21 19 22 20 27 22 28 28 28 20	Pct 63.2 67.6 68.6 62.9 52.5 51.4 52.4 71.4 64.3 62.9 66.7 65.1 60.6	Yds         Y           272         319           236         249           307         194           192         208           229         268           310         331           200         331	7.2 9.4 6.7 7.1 7.7 5.2 4.6 7.4 5.5 7.7 7.4 7.7 6.1	1 1 2 1 1 3 2 0 2 1 1 2 3	1 0 1 3 0 2 2 0 1 1 1 1 1	34t 67 21 50 49 46 25 40 19t 39t 57 31t 40	4 5 4 6 2 6 3 2 4 3 1 2	17 22 41 33 35 21 47 20 18 29 30 3 14	82.3 107.4 94.5 57.9 86.1 71.2 60.8 92.6 84.3 84.0 86.4 94.2 95.5	5 4 2 4 2 3 1 1 1 4 4 3 3	Yds 3 1 7 48 6 5 12 1 2 21 36 22 56	Avg 0.6 0.3 3.5 12.0 3.0 1.7 12.0 1.0 2.0 5.3 9.0 7.3 18.7	3 2 8 26 6 3 12 1 2 10 19 18 48	0 0 0 0 0 0 0 1 0 0 0 0 0	Yards 275 320 243 297 313 199 204 209 231 289 346 353 256	Touchdowns         34           34         18           18, 1         3           9         7, 13, 4           4, 5         1r           6, 19         39           53         31, 28           6, 4, 12         6, 4, 12
Date           Sept 8           Sept 15           Sept 22           Sept 30           Oct 6           Oct 27           Oct 31           Nov 11           Nov 24           Dec 1           Dec 8           Dec 15		Opp Cle Ind Atl NO Bal Buf NE Cin TB SD Car NYJ Pit NE	W W L L L W L W	\$ \$ \$ \$ \$ \$ \$ \$ \$ \$ \$ \$ \$ \$ \$ \$ \$ \$ \$	38 34 35 35 40 37 42 28 42 35 42 43 33 37	24 23 24 22 21 19 22 20 27 22 28 28 28 20 25	Pct 63.2 67.6 68.6 62.9 52.5 51.4 52.4 71.4 64.3 62.9 66.7 65.1 60.6 67.6	Yds         Y           272         319           236         249           307         194           192         208           229         268           310         331           200         312	7.2 9.4 6.7 7.1 7.7 5.2 4.6 7.4 5.5 7.7 7.4 7.7 6.1 8.4	1 1 2 1 1 3 2 0 2 1 1 2 3 3	1 0 1 3 0 2 2 0 1 1 1 1 1 0	34t 67 21 50 49 46 25 40 19t 39t 57 31t 40 39t	4 5 5 4 6 2 6 3 2 4 3 1 2 4	17 22 41 33 35 21 47 20 18 29 30 3 14 23	82.3 107.4 94.5 57.9 86.1 71.2 60.8 92.6 84.3 84.0 86.4 94.2 95.5 120.6	5 4 2 4 2 3 1 1 1 4 4 3 3 1	Yds 3 1 7 48 6 5 12 1 2 21 36 22 56 -1	Avg 0.6 0.3 3.5 12.0 3.0 1.7 12.0 1.0 2.0 5.3 9.0 7.3 18.7 -1.0	3 2 8 26 6 3 12 1 2 10 19 18 48 -1	0 0 0 0 0 0 0 0 0 0 0 0 0 0	Yards 275 320 243 297 313 199 204 209 231 289 346 353 256 311	Touchdowns         34           18         18, 1           18, 1         3           9         7, 13, 4           4, 5         1r           6, 19         39           53         31, 28
Date           Sept 8           Sept 15           Sept 22           Sept 30           Oct 6           Oct 27           Oct 31           Nov 11           Nov 17           Nov 24           Dec 1           Dec 8           Dec 15           Dec 22	000000000000000000000000000000000000000	Opp Cle Ind Atl NO Bal Buf NE Cin TB SD Car NYJ Pit NE Buf	W W L L W L W W W W W	\$ \$ \$ \$ \$ \$ \$ \$ \$ \$ \$ \$ \$ \$ \$ \$ \$ \$ \$	38 34 35 35 40 37 42 28 42 35 42 35 42 43 33 37 27	24 23 24 22 21 19 22 20 27 22 28 28 28 20 25 10	Pct 63.2 67.6 68.6 62.9 52.5 51.4 52.4 71.4 64.3 62.9 66.7 65.1 60.6 67.6 37.0	Yds Y 272 319 236 249 307 194 192 208 229 268 310 331 200 312 82	7.2 9.4 6.7 7.1 7.7 5.2 4.6 7.4 5.5 7.7 7.4 7.7 6.1 8.4 3.0	1 1 2 1 1 3 2 0 2 1 1 2 3	1 0 1 3 0 2 2 0 1 1 1 1 1 0 0	34t 67 21 50 49 46 25 40 19t 39t 57 31t 40 39t 13	4 5 5 4 6 2 6 3 2 4 3 1 2 4 7	17 22 41 33 35 21 47 20 18 29 30 3 14 23 46	82.3 107.4 94.5 57.9 86.1 71.2 60.8 92.6 84.3 84.0 86.4 95.5 120.6 45.6	5 4 2 4 2 3 1 1 1 4 4 3 3 1 0	Yds 3 1 7 48 6 5 12 1 2 21 36 22 56 -1 0	Avg 0.6 0.3 3.5 12.0 3.0 1.7 12.0 1.0 2.0 5.3 9.0 7.3 18.7 -1.0 0.0	3 2 8 26 6 3 12 10 19 18 48 -1	0 0 0 0 0 0 0 0 0 0 0 0 0 0 0	Yards 275 320 243 297 313 199 204 209 231 289 346 353 256 311 82	Touchdowns         34           34         18           18, 1         3           9         7, 13, 4           4, 5         1r           6, 19         39           53         31, 28           6, 4, 12         39, 2, 14
Date           Sept 8           Sept 15           Sept 22           Sept 30           Oct 6           Oct 20           Oct 27           Oct 31           Nov 11           Nov 17           Nov 24           Dec 1           Dec 8           Dec 15           Dec 22           Dec 29		Opp Cle Ind Atl NO Bal Buf NE Cin TB SD Car NYJ Pit NE	W W L L L L W L W W W L L	\$ \$ \$ \$ \$ \$ \$ \$ \$ \$ \$ \$ \$ \$ \$ \$ \$ \$ \$	38 34 35 35 40 37 42 28 42 35 42 43 33 37 27 40	24 23 24 22 21 19 22 20 27 22 28 28 28 20 25 10 20	Pct 63.2 67.6 68.6 62.9 52.5 51.4 52.4 71.4 64.3 62.9 66.7 65.1 60.6 67.6 37.0 50.0	Yds Y 272 319 236 249 307 194 192 208 229 268 310 331 200 312 82 204	7.2 9.4 6.7 7.1 7.7 5.2 4.6 7.4 5.5 7.7 7.4 7.7 6.1 8.4 3.0 5.1	1 1 2 1 1 3 2 0 2 1 1 2 3 3 0 1	1 0 1 3 0 2 2 0 1 1 1 1 1 0 0 3	34t 67 21 50 49 46 25 40 19t 39t 57 31t 40 39t 13 25	4 5 5 4 6 2 6 3 2 4 3 1 2 4 7 0	17 22 41 33 35 21 47 20 18 29 30 3 14 23 46 0	82.3 107.4 94.5 57.9 86.1 71.2 60.8 92.6 84.3 84.0 86.4 94.2 95.5 120.6 45.6 42.1	5 4 2 4 2 3 1 1 1 4 4 3 3 1 0 2	Yds 3 1 7 48 6 5 12 1 2 21 36 22 56 -1 0 19	Avg 0.6 0.3 3.5 12.0 3.0 1.7 12.0 1.0 2.0 5.3 9.0 7.3 18.7 -1.0 0.0 9.5	3 2 8 26 6 3 12 1 2 10 19 18 48 -1 -20	0 0 0 0 0 0 0 0 0 0 0 0 0 0 0	Yards 275 320 243 297 313 199 204 209 231 289 346 353 256 311 82 223	Touchdowns         34           34         18           18, 1         3           9         7, 13, 4           4, 5         1r           6, 19         39           53         31, 28           6, 4, 12         6, 4, 12
Date           Sept 8           Sept 15           Sept 22           Sept 30           Oct 6           Oct 27           Oct 31           Nov 11           Nov 17           Nov 24           Dec 1           Dec 8           Dec 15           Dec 22		Opp Cle Ind Atl NO Bal Buf NE Cin TB SD Car NYJ Pit NE Buf	W W L L W L W W W W W	\$ \$ \$ \$ \$ \$ \$ \$ \$ \$ \$ \$ \$ \$ \$ \$ \$ \$ \$	38 34 35 35 40 37 42 28 42 35 42 35 42 43 33 37 27	24 23 24 22 21 19 22 20 27 22 28 28 28 20 25 10	Pct 63.2 67.6 68.6 62.9 52.5 51.4 52.4 71.4 64.3 62.9 66.7 65.1 60.6 67.6 37.0	Yds Y 272 319 236 249 307 194 192 208 229 268 310 331 200 312 82	7.2 9.4 6.7 7.1 7.7 5.2 4.6 7.4 5.5 7.7 7.4 7.7 6.1 8.4 3.0	1 1 2 1 1 3 2 0 2 1 1 2 3 3	1 0 1 3 0 2 2 0 1 1 1 1 1 0 0	34t 67 21 50 49 46 25 40 19t 39t 57 31t 40 39t 13	4 5 5 4 6 2 6 3 2 4 3 1 2 4 7	17 22 41 33 35 21 47 20 18 29 30 3 14 23 46	82.3 107.4 94.5 57.9 86.1 71.2 60.8 92.6 84.3 84.0 86.4 95.5 120.6 45.6	5 4 2 4 2 3 1 1 1 4 4 3 3 1 0	Yds 3 1 7 48 6 5 12 1 2 21 36 22 56 -1 0	Avg 0.6 0.3 3.5 12.0 3.0 1.7 12.0 1.0 2.0 5.3 9.0 7.3 18.7 -1.0 0.0	3 2 8 26 6 3 12 10 19 18 48 -1	0 0 0 0 0 0 0 0 0 0 0 0 0 0 0	Yards 275 320 243 297 313 199 204 209 231 289 346 353 256 311 82	Touchdowns         34           34         18           18, 1         3           9         7, 13, 4           4, 5         1r           6, 19         39           53         31, 28           6, 4, 12         39, 2, 14

## RYAN TANNEHILL'S GAME-BY-GAME CONT.

										-			-GAI							
2014 Miami Dolphins					P	ASSING									R	USHING			COMBINED	RUSH + PASS
Date Opp	W/L	P/S	Att	Cmp	Pct	Yds Y	/ds/Att	TD	Int	Lg	Sk	Lst	Rating	Att	Yds	Avg	Lg	TD	Yards	Touchdowns
Sept 7 NE	W	S	32	18	56.3	178	5.6	2	1	24	1	9	79.9	3	-2	-0.7	Ō	0	176	4, 14
Sept 14 @ Buf	L	S	49	31	63.3	241	4.9	1	1	18	4	31	73.6	4	11	2.8	6	0	252	7
Sept 21 KC	L	S	43	21	48.8	205	4.8	1	0	30	4	14	70.4	1	9	9.0	9	0	214	1
Sept 28 @ Oak	W	S	31	23	74.2	278	9.0	2	1	35	0	0	109.3	5	35	7.0	18	0	313	13, 18
Oct 12 GB	L	S	31	20	64.5	244	7.9	2	2	25	1	7	83.3	3	49	16.3	40	0	293	11, 5
Oct 19 @ Chi	Ŵ	S	32	25	78.1	277	8.7	2	0	26	4	21	123.6	6	48	8.0	30	0	325	13, 10
Oct 26 @ Jax	W	S	29	16	55.2	196	6.8	1	1	50	3	18	73.3	5	48	9.6	30	0	244	3
Nov 2 SD	Ŵ	S	34	24	70.6	288	8.5	3	0	38	Ũ	0	125.6	4	47	11.8	22	Õ	335	6, 21, 14
Nov 9 @ Det	L	S	38	27	71.1	207	5.4	1	1	20	3	29	81.8	2	0	0.0	3	0	207	3
Nov 13 Buf	Ŵ	S	34	26	76.5	240	7.1	2	0	32	5	35	114.8	4	16	4.0	15	0	256	7, 8
Nov 23 @ Den	Ľ	S	36	26	72.2	228	6.3	3	1	21	1	12	104.9	4	15	3.8	8	1	243	1r, 10, 5, 1
Dec 1 @ NYJ	Ŵ	S	35	25	71.4	235	6.7	0	1	25	2	18	77.7	4	13	3.3	10	0	248	11, 10, 0, 1
Dec 7 Bal	ï	S	33	23	69.7	227	6.9	1	0	27	6	41	98.9	2	6	3.0	7	Õ	233	3
Dec 14 @ NE	ī	S	47	29	61.7	346	7.4	1	2	50	4	38	73.5	3	21	7.0	15	0 0	367	32
Dec 21 Min	Ŵ	S	47	35	74.5	396	8.4	4	1	41	1	13	118.8	6	-5	-0.8	5	Ő	391	14, 16, 7, 3
Dec 28 NYJ	ï	S	39	23	59.0	259	6.6	1	0	33	7	51	87.4	0	0	0.0	-	0	259	23
Totals	8-8	16/16	590	392	66.4	4,045	6.9	27	12	50	46	337	92.8	56	311	5.6	40	1	4,356	20
10(015	0-0	10/10	550	552	00.4	4,045	0.5	21	14	50	40	557	52.0	00	311	5.0	40	'	-,	
2015 Miami Dolphins					P	ASSING									R	USHING			COMBINED	RUSH + PASS
Date Opp	W/L	P/S	Att	Cmp	Pct		/ds/Att	TD	Int	Lg	Sk	Lst	Rating	Att	Yds	Avg	Lg	TD	Yards	Touchdowns
Sept 13 @ Was	W	S	34	22	64.7	226	6.6	1	0	27	3	44	93.5	3	7	2.3	<b>-9</b> 5	0	233	3
Sept 13 @ Was	L	S	44	30	68.2	359	8.2	2	0	48	2	15	108.0	3	17	2.3 5.7	9	0	376	10, 5
Sept 20 @ Jax Sept 27 Buf	L	S	44 49	26	53.1	297	6.1	2	3	40 46t	2	8	59.7	1	-1	-1.0	-1	0	296	21, 46
Oct 4 NYJ	1	S	43	19	43.2	198	4.5	2	2	40	3	31	53.0		-1	4.0	4	0	202	8, 10
	W	S	29	22	45.2 75.9	266	4.J 9.2	2	2	42 38	2	12	97.8	2	4 14	4.0 7.0	10	0	202	2, 12
Oct 18 @ Ten Oct 25 Hou	W	S	29 19	18	94.7	200	9.2 14.8	4	2	56 54t	4	41	97.0 158.3		3	3.0	3	0	285	53, 50, 10, 54
	VV	S							-									0		55, 50, 10, 54
Oct 29 @ NE	L		44	28	63.6	300	6.8	0	2	29	5	45	64.6	2	-1	-0.5	0	0	299	
Nov 8 @ Buf	L	S	35	26	74.3	307	8.8	0	0	46	2	27	100.5	2	3	1.5	3	-	310	40.4
Nov 15 @ Phi	W	S	36	21	58.3	217	6.0	2	0	43	4	27	94.3	2	-2	-1.0	-1	0	215	13, 4
Nov 22 Dal	L	S	24	13	54.2	188	7.8	2	1	47	3	48	90.3	3	13	4.3	7	0	201	12, 29
Nov 29 @ NYJ Dec 6 Bal	L	S S	58	33 9	56.9	351	6.1	3	1	40	3	30	84.8	0	0	0.0	-	0	351 97	5, 5, 33
Dec 6 Bal	W		19	u	47.4	86	4.5	1	0	38t	1	4	78.0	1	11	11.0	11	0	1 4/	
																				38
Dec 14 NYG	L	S	41	25	61.0	236	5.8	1	0	47t	1	1	85.0	4	24	6.0	12	0	260	47
Dec 14 NYG Dec 20 @ SD		S S	41 34	25 20	61.0 58.8	236 216	5.8 6.4	0	0 0	47t 35	1 3	1 29	85.0 77.6	4	24 4	6.0 1.3	12 2	0 1	260 220	
Dec 14         NYG           Dec 20         @         SD           Dec 27         Ind	L L L	S S S	41 34 38	25 20 26	61.0 58.8 68.4	236 216 329	5.8 6.4 8.7	0	0 0 1	47t 35 49	1 3 6	1 29 50	85.0 77.6 84.2	4 3 1	24 4 28	6.0 1.3 28.0	12 2 28	0 1 0	260 220 357	47 1r
Dec 14         NYG           Dec 20         @         SD           Dec 27         Ind           Jan 3         NE	L L W	S S S	41 34 38 38	25 20 26 25	61.0 58.8 68.4 65.8	236 216 329 350	5.8 6.4 8.7 9.2	0 0 2	0 0 1 0	47t 35 49 46	1 3 6 1	1 29 50 8	85.0 77.6 84.2 112.8	4 3 1 3	24 4 28 17	6.0 1.3 28.0 5.7	12 2 28 19	0 1 0 0	260 220 357 367	47
Dec 14         NYG           Dec 20         @         SD           Dec 27         Ind	L L L	S S S	41 34 38	25 20 26	61.0 58.8 68.4	236 216 329	5.8 6.4 8.7	0	0 0 1	47t 35 49	1 3 6	1 29 50	85.0 77.6 84.2	4 3 1	24 4 28	6.0 1.3 28.0	12 2 28	0 1 0	260 220 357	47 1r
Dec 14         NYG           Dec 20         @         SD           Dec 27         Ind           Jan 3         NE           Totals	L L W	S S S	41 34 38 38	25 20 26 25	61.0 58.8 68.4 65.8 <b>61.9</b>	236 216 329 350 <b>4,208</b>	5.8 6.4 8.7 9.2	0 0 2	0 0 1 0	47t 35 49 46	1 3 6 1	1 29 50 8	85.0 77.6 84.2 112.8	4 3 1 3	24 4 28 17 <b>141</b>	6.0 1.3 28.0 5.7 <b>4.4</b>	12 2 28 19	0 1 0 0	260 220 357 367 <b>4,349</b>	47 1r 15, 2
Dec 14         NYG           Dec 20         @         SD           Dec 27         Ind           Jan 3         NE           Totals         2016 Miami Dolphins	L L W 6-10	S S S 16/16	41 34 38 38 <b>586</b>	25 20 26 25 <b>363</b>	61.0 58.8 68.4 65.8 <b>61.9</b>	236 216 329 350 4,208 PASSING	5.8 6.4 8.7 9.2 <b>7.2</b>	0 0 2 24	0 0 1 0 <b>12</b>	47t 35 49 46 <b>54t</b>	1 3 6 1 <b>45</b>	1 29 50 8 <b>420</b>	85.0 77.6 84.2 112.8 <b>88.7</b>	4 3 1 3 <b>32</b>	24 4 28 17 141 R	6.0 1.3 28.0 5.7 4.4 USHING	12 2 28 19 <b>28</b>	0 1 0 0 <b>1</b>	260 220 357 367 4,349 COMBINED	47 1r 15, 2 RUSH + PASS
Dec 14         NYG           Dec 20         @         SD           Dec 27         Ind           Jan 3         NE           Totals           2016 Miami Dolphins           Date         Opp	L L W 6-10	S S S 16/16 P/S	41 34 38 38 <b>586</b> Att	25 20 26 25 <b>363</b> Cmp	61.0 58.8 68.4 65.8 61.9 Pct	236 216 329 350 <b>4,208</b> PASSING Yds Y	5.8 6.4 8.7 9.2 7.2 (ds/Att	0 0 2 24 TD	0 0 1 0 <b>12</b> Int	47t 35 49 46 54t	1 3 6 1 <b>45</b> Sk	1 29 50 8 <b>420</b> Lst	85.0 77.6 84.2 112.8 88.7 Rating	4 3 1 3 <b>32</b> <b>Att</b>	24 4 28 17 141 R Yds	6.0 1.3 28.0 5.7 4.4 USHING Avg	12 28 19 28 28	0 1 0 0 1 1	260 220 357 367 4,349 COMBINED Yards	47 1r 15, 2 RUSH + PASS Touchdowns
Dec 14         NYG           Dec 20         @         SD           Dec 27         Ind           Jan 3         NE           Totals         2016 Miami Dolphins           Date         Opp           Sept 11         Sea	L L W 6-10 W/L	S S S 16/16 P/S S	41 34 38 <b>586</b> <b>Att</b> 29	25 20 26 25 <b>363</b> <b>Cmp</b> 16	61.0 58.8 68.4 65.8 61.9 Pct 55.2	236 216 329 350 <b>4,208</b> PASSING Yds Y 186	5.8 6.4 8.7 9.2 7.2 (ds/Att 6.4	0 0 2 24 7D 0	0 0 1 0 <b>12</b> <b>Int</b> 0	47t 35 49 46 <b>54t</b> 50	1 3 6 1 <b>45</b> <b>Sk</b> 5	1 29 50 8 <b>420</b> Lst 36	85.0 77.6 84.2 112.8 88.7 Rating 74.8	4 3 1 3 32 <b>Att</b> 5	24 4 28 17 141 <b>R</b> Yds 17	6.0 1.3 28.0 5.7 4.4 USHING Avg 3.4	12 28 19 <b>28</b> <b>Lg</b> 11	0 1 0 0 <b>1</b> <b>1</b> <b>TD</b> 1	260 220 357 367 <b>4,349</b> <b>COMBINED</b> Yards 203	47 1r 15, 2 RUSH + PASS Touchdowns 2r
Dec 14         NYG           Dec 20         @         SD           Dec 27         Ind           Jan 3         NE           Totals           2016 Miami Dolphins           Date         Opp           Sept 11         Sea           Sept 18         NE	L L W 6-10 W/L L	S S S 16/16 P/S S S	41 34 38 38 <b>586</b> <b>Att</b> 29 45	25 20 26 25 <b>363</b> <b>Cmp</b> 16 32	61.0 58.8 68.4 65.8 61.9 P Ct 55.2 71.1	236 216 329 350 4,208 PASSING Yds 186 387	5.8 6.4 8.7 9.2 7.2 (ds/Att 6.4 8.6	0 0 2 24 7D 0 2	0 0 1 0 <b>12</b> <b>Int</b> 0 2	47t 35 49 46 <b>54t</b> 50 33	1 3 6 1 <b>45</b> <b>Sk</b> 5 0	1 29 50 8 <b>420</b> <b>Lst</b> 36 0	85.0 77.6 84.2 112.8 88.7 Rating 74.8 93.5	4 3 1 3 32 <b>Att</b> 5 6	24 4 28 17 <b>141</b> <b>R</b> <b>Yds</b> 17 35	6.0 1.3 28.0 5.7 <b>4.4</b> USHING Avg 3.4 5.8	12 28 19 <b>28</b> <b>Lg</b> 11 17	0 1 0 0 1 1 TD 1 0	260 220 357 367 4,349 COMBINED Yards 203 422	47 1r 15, 2 RUSH + PASS Touchdowns 2r 24,12
Dec 14         NYG           Dec 20         @         SD           Dec 27         Ind           Jan 3         NE           Totals           2016 Miami Dolphins           Date         Opp           Sept 11         Sea           Sept 18         NE           Sept 25         Cle	L L W 6-10 W/L	S S S 16/16 P/S S S S	41 34 38 <b>586</b> <b>Att</b> 29 45 39	25 20 26 25 <b>363</b> <b>Cmp</b> 16 32 25	61.0 58.8 68.4 65.8 <b>61.9</b> <b>Pct</b> 55.2 71.1 64.1	236 216 329 350 <b>4,208</b> <b>PASSING</b> Yds 1 186 387 319	5.8 6.4 8.7 9.2 7.2 7.2 (ds/Att 6.4 8.6 8.2	0 0 2 24 7D 0	0 0 1 0 <b>12</b> <b>Int</b> 0	47t 35 49 46 <b>54t</b> 50 33 42t	1 3 6 1 <b>45</b> <b>Sk</b> 5	1 29 50 8 <b>420</b> <u>Lst</u> 36 0 8	85.0 77.6 84.2 112.8 88.7 <b>Rating</b> 74.8 93.5 93.9	4 3 1 3 32 <b>Att</b> 5 6 1	24 4 28 17 141 <b>R</b> Yds 17	6.0 1.3 28.0 5.7 <b>4.4</b> USHING Avg 3.4 5.8 2.0	12 28 19 <b>28</b> <b>Lg</b> 11	0 1 0 1 1 <b>TD</b> 1 0 0	260 220 357 367 4,349 COMBINED Yards 203 422 321	47 1r 15, 2 RUSH + PASS Touchdowns 2r 24,12 26, 42, 10
Dec 14         NYG           Dec 20         @         SD           Dec 27         Ind           Jan 3         NE           Totals           2016 Miami Dolphins           Date         Opp           Sept 11         Sea           Sept 18         NE           Sept 25         Cle           Sept 29         Cin	L L W 6-10 W/L L U U U	S S S 16/16 P/S S S S S S	41 34 38 <b>586</b> <b>Att</b> 29 45 39 25	25 20 26 25 <b>363</b> <b>Cmp</b> 16 32 25 15	61.0 58.8 68.4 65.8 <b>61.9</b> <b>Pct</b> 55.2 71.1 64.1 60.0	236 216 329 350 <b>4,208</b> <b>PASSING</b> Yds Y 186 387 319 189	5.8 6.4 8.7 9.2 <b>7.2</b> <b>7.2</b> <b>(ds/Att</b> 6.4 8.6 8.2 7.6	0 0 2 24 <b>TD</b> 0 2 3 1	0 0 1 0 12 12 0 2 2 1	47t 35 49 46 <b>54t</b> 50 33 42t 74t	1 3 6 1 <b>45</b> <b>Sk</b> 5 0 1 5	1 29 50 8 <b>420</b> <b>Lst</b> 36 0 8 29	85.0 77.6 84.2 112.8 88.7 <b>Rating</b> 74.8 93.5 93.9 80.3	4 3 1 3 32 <b>Att</b> 5 6 1 0	24 4 28 17 <b>141</b> <b>Yds</b> 17 35 2 0	6.0 1.3 28.0 5.7 <b>4.4</b> <b>USHING</b> <b>Avg</b> 3.4 5.8 2.0 0.0	12 28 19 <b>28</b> <b>Lg</b> 11 17	0 1 0 0 1 <b>TD</b> 1 0 0 0	260 220 357 367 4,349 COMBINED Yards 203 422 321 189	47 1r 15, 2 RUSH + PASS Touchdowns 2r 24,12
Dec 14         NYG           Dec 20         @         SD           Dec 27         Ind           Jan 3         NE           Totals           2016 Miami Dolphins           Date         Opp           Sept 11         Sea           Sept 18         NE           Sept 25         Cle           Sept 29         Cin           Oct 9         Ten	L L W 6-10 W/L L	S S S 16/16 P/S S S S S S S S	41 34 38 <b>586</b> <b>Att</b> 29 45 39 25 18	25 20 26 363 63 <b>Cmp</b> 16 32 25 15 12	61.0 58.8 68.4 65.8 <b>61.9</b> <b>Pct</b> 55.2 71.1 64.1 60.0 66.7	236 216 329 350 4,208 PASSING Yds Y 186 387 319 189 191	5.8 6.4 8.7 9.2 <b>7.2</b> <b>7.2</b> <b>6.4</b> 8.6 8.2 7.6 10.6	0 0 2 24 7D 0 2 3	0 0 1 0 12 12 0 2 2 1 2	47t 35 49 46 <b>54t</b> 50 33 42t 74t 58	1 3 6 1 <b>45</b> <b>Sk</b> 5 0 1	1 29 50 8 <b>420</b> <b>Lst</b> 36 0 8 29 42	85.0 77.6 84.2 112.8 88.7 <b>Rating</b> 74.8 93.5 93.9 80.3 62.3	4 3 1 3 32 <b>Att</b> 5 6 1 0 0	24 4 28 17 <b>141</b> <b>Yds</b> 17 35 2 0 0 0	6.0 1.3 28.0 5.7 4.4 USHING Avg 3.4 5.8 2.0 0.0 0.0	12 28 19 <b>28</b> <b>Lg</b> 11 17 2 -	0 1 0 1 <b>1</b> <b>TD</b> 1 0 0 0 0	260 220 357 367 4,349 COMBINED Yards 203 422 321 189 191	47 1r 15, 2 RUSH + PASS Touchdowns 2r 24,12 26, 42, 10
Dec 14         NYG           Dec 20         @         SD           Dec 27         Ind           Jan 3         NE           Totals           2016 Miami Dolphins           Date         Opp           Sept 11         Sea           Sept 18         NE           Sept 25         Cle           Sept 29         Cin           Oct 9         Ten           Oct 16         Pit	L L <b>6-10</b> <b>W/L</b> L L W L L W	S S S 16/16 P/S S S S S S S S S S	41 34 38 <b>586</b> <b>Att</b> 29 45 39 25 18 32	25 20 26 25 <b>363</b> <b>Cmp</b> 16 32 25 15 12 24	61.0 58.8 68.4 65.8 <b>61.9</b> <b>Pct</b> 55.2 71.1 64.1 60.0 66.7 75.0	236 216 329 350 4,208 PASSING Yds Y 186 387 319 189 191 252	5.8 6.4 8.7 9.2 7.2 7.2 (ds/Att 6.4 8.6 8.2 7.6 10.6 7.9	0 2 24 TD 0 2 3 1 0 0 0	0 0 1 0 12 12 0 2 1 2 0	47t 35 49 46 <b>54t</b> <b>54t</b> 50 33 42t 74t 58 53	1 3 6 1 <b>45</b> <b>Sk</b> 5 0 1 5 6 0	1 29 50 8 <b>420</b> <b>Lst</b> 36 0 8 29 42 0	85.0 77.6 84.2 112.8 88.7 <b>Rating</b> 74.8 93.5 93.9 80.3 62.3 97.4	4 3 1 3 32 <b>Att</b> 5 6 1 0 0 2	24 4 28 17 <b>141</b> <b>R'</b> <b>Yds</b> 17 35 2 0 0 0 3	6.0 1.3 28.0 5.7 4.4 USHING Avg 3.4 5.8 2.0 0.0 0.0 1.5	12 28 19 <b>28</b> <b>Lg</b> 11 17 2 - 4	0 1 0 0 1 1 1 0 0 0 0 0 0	260 220 357 367 4,349 COMBINED Yards 203 422 321 189 191 255	47 1r 15, 2 RUSH + PASS Touchdowns 2r 24, 12 26, 42, 10 74
Dec 14         NYG           Dec 20         @         SD           Dec 27         Ind           Jan 3         NE           Totals         Dec 27           2016 Miami Dolphins           Date         Opp           Sept 11         Sea           Sept 18         NE           Sept 25         Cle           Sept 29         Cin           Oct 9         Ten           Oct 16         Pit           Oct 23         Buf	L L W 6-10 W/L L L U U W U W W	S S S 16/16 P/S S S S S S S S S S S S	41 34 38 <b>586</b> <b>Att</b> 29 45 39 25 18 32 25	25 20 25 <b>363</b> <b>Cmp</b> 16 32 25 15 12 24 15	61.0 58.8 68.4 65.8 <b>61.9</b> <b>Pct</b> 55.2 71.1 64.1 60.0 66.7 75.0 60.0	236 216 329 350 4,208 PASSING Yds V 186 387 319 189 191 252 204	5.8 6.4 8.7 9.2 7.2 7.2 7.2 7.2 7.6 10.6 7.9 8.2	0 0 2 24 TD 0 2 3 1 0 0 1	0 0 1 0 12 12 12 12 1 2 0 0 0	47t 35 49 46 <b>54t</b> <b>54t</b> 50 33 42t 74t 58 53 66t	1 3 6 1 <b>45</b> 5 0 1 5 6 0 1	1 29 50 8 <b>420</b> <b>Lst</b> 36 0 8 29 42 0 6	85.0 77.6 84.2 112.8 88.7 74.8 93.5 93.9 80.3 62.3 97.4 99.4	4 3 1 3 32 <b>Att</b> 5 6 1 0 0 2 6	24 4 28 17 <b>141</b> <b>R'</b> <b>Yds</b> 17 35 2 0 0 0 3 21	6.0 1.3 28.0 5.7 4.4 USHING Avg 3.4 5.8 2.0 0.0 0.0 1.5 3.5	12 28 19 28 11 17 2 4 13	0 1 0 1 1 1 1 0 0 0 0 0 0 0 0	260 220 357 367 4,349 COMBINED Yards 203 422 321 189 191 255 225	47 1r 15, 2 RUSH + PASS Touchdowns 2r 24, 12 26, 42, 10 74 66
Dec 14         NYG           Dec 20         @         SD           Dec 27         Ind           Jan 3         NE           Totals         Totals           2016 Miami Dolphins         Date           Date         Opp           Sept 11         Sea           Sept 18         NE           Sept 25         Cle           Sept 29         Cin           Oct 9         Ten           Oct 16         Pit           Oct 23         Buf           Nov 6         NYJ	L L W 6-10 W/L L U U U W U W W W W	S S S 16/16 P/S S S S S S S S S S S S S S	41 34 38 <b>586</b> <b>Att</b> 29 45 39 25 18 32 25 28	25 20 26 25 <b>363</b> <b>Cmp</b> 16 32 25 15 12 24 15 17	61.0 58.8 68.4 65.8 <b>61.9</b> <b>Pct</b> 55.2 71.1 64.1 60.0 66.7 75.0 60.0 60.7	236 216 329 350 <b>4,208</b> <b>PASSING</b> Yds 1 186 387 319 189 191 252 204 149	5.8 6.4 8.7 9.2 7.2 7.2 (ds/Att 6.4 8.6 8.2 7.6 10.6 7.9 8.2 5.3	0 0 2 24 <b>TD</b> 0 2 3 1 0 0 1 1	0 0 1 0 12 12 12 12 2 1 2 0 0 0 0 0	47t 35 49 46 <b>54t</b> <b>Lg</b> 50 33 42t 74t 58 53 66t 24	1 3 6 1 <b>45</b> <b>Sk</b> 5 0 1 5 6 0 1 1 5 6 0	1 29 50 8 <b>420</b> <b>Lst</b> 36 0 8 29 42 0 6 12	85.0 77.6 84.2 112.8 88.7 74.8 93.5 93.9 80.3 62.3 97.4 99.4 86.8	4 3 1 3 32 <b>Att</b> 5 6 1 0 0 2 6 2	24 4 28 17 <b>141</b> <b>Yds</b> 17 35 2 0 0 0 3 21 -3	6.0 1.3 28.0 5.7 4.4 USHING Avg 3.4 5.8 2.0 0.0 0.0 1.5 3.5 -1.5	12 28 19 28 19 28 11 17 2 4 13 -1	0 1 0 1 1 1 0 0 0 0 0 0 0 0 0 0	260 220 357 367 4,349 COMBINED Yards 203 422 321 189 191 255 225 146	47 1r 15, 2 RUSH + PASS Touchdowns 2r 24,12 26, 42, 10 74 66 1
Dec 14         NYG           Dec 20         @         SD           Dec 27         Ind           Jan 3         NE           Totals           2016 Miami Dolphins           Date         Opp           Sept 11         Sea           Sept 18         NE           Sept 25         Cle           Sept 29         Cin           Oct 9         Ten           Oct 16         Pit           Oct 23         Buf           Nov 6         NYJ           Nov 13         SD	L L W 6-10 W/L L L W L L W W W W W	S S S 16/16 P/S S S S S S S S S S S S S S S S	41 34 38 38 <b>586</b> <b>Att</b> 29 45 39 25 18 32 25 28 24	25 20 26 25 <b>363</b> <b>Cmp</b> 16 32 25 15 12 24 15 17 17	61.0 58.8 68.4 65.8 61.9 Pct 55.2 71.1 64.1 60.0 66.7 75.0 60.0 60.7 70.8	236 216 329 350 4,208 PASSING Yds Y 186 387 319 189 191 252 204 149 240	5.8 6.4 8.7 9.2 7.2 7.2 7.2 7.2 7.2 7.2 7.2 6.4 8.2 7.6 10.6 7.9 8.2 5.3 10.0	0 2 24 TD 0 2 3 1 0 0 1 1 2 2 3	0 0 1 0 12 12 0 2 2 1 2 0 0 0 0 0 0	47t 35 49 46 <b>54t</b> 50 33 42t 74t 58 53 66t 24 56	1 3 6 1 <b>45</b> <b>Sk</b> 5 0 1 5 6 0 1 1 5 6 0 1	1 29 50 8 <b>420</b> <b>Lst</b> 36 0 8 29 42 0 6 12 9	85.0 77.6 84.2 112.8 88.7 74.8 93.5 93.9 80.3 62.3 97.4 99.4 86.8 130.6	4 3 1 3 32 <b>Att</b> 5 6 1 0 0 2 6 2 3	24 4 28 17 <b>141</b> <b>Yds</b> 17 35 2 0 0 3 21 -3 16	6.0 1.3 28.0 5.7 4.4 USHING Avg 3.4 5.8 2.0 0.0 0.0 1.5 3.5 -1.5 5.3	12 28 19 28 11 17 2 4 13 -1 18	0 1 0 1 1 1 0 0 0 0 0 0 0 0 0 0 0 0 0 0	260 220 357 367 4,349 COMBINED Yards 203 422 321 189 191 255 225 146 256	47 1r 15, 2 RUSH + PASS Touchdowns 2r 24,12 26,42, 10 74 66 1 39, 18
Dec 14         NYG           Dec 20         @         SD           Dec 27         Ind           Jan 3         NE           Totals         Dec 27           2016 Miami Dolphins           Date         Opp           Sept 11         Sea           Sept 18         NE           Sept 25         Cle           Sept 29         Cin           Oct 9         Ten           Oct 16         Pit           Oct 23         Buf           Nov 6         NYJ           Nov 13         SD           Nov 20         LAR	L L W 6-10 W/L L L W L L W W W W W W	S S S 16/16 P/S S S S S S S S S S S S S S S S S S S	41 34 38 38 586 29 45 39 25 18 32 25 28 225 28 24 34	25 20 26 25 <b>363</b> <b>Cmp</b> 16 32 25 15 12 24 15 17 17 17 24	61.0 58.8 68.4 65.8 61.9 Pct 55.2 71.1 64.1 60.0 66.7 75.0 60.0 60.7 70.8 70.8 70.6	236 216 329 350 4,208 PASSING Yds Y 186 387 319 189 191 252 204 149 240 172	5.8 6.4 8.7 9.2 7.2 7.2 7.2 7.2 7.2 7.2 7.2 7.2 7.2 7	0 2 24 TD 0 2 3 1 0 0 1 1 2 2 2	0 0 1 0 12 12 0 2 2 1 2 0 0 0 0 0 0 0 1	47t 35 49 46 <b>54t</b> 50 33 42t 74t 58 53 66t 24 56 15	1 3 6 1 <b>45</b> 5 0 1 5 6 0 1 1 5 6 0 1 1 4	1 29 50 8 <b>420</b> <b>Lst</b> 36 0 8 8 29 42 0 6 12 9 30	85.0 77.6 84.2 112.8 88.7 74.8 93.5 93.9 80.3 62.3 97.4 99.4 86.8 130.6 89.3	4 3 1 32 <b>Att</b> 5 6 1 0 0 2 6 2 3 2	24 4 28 17 <b>141</b> <b>Yds</b> 17 35 2 0 0 3 21 -3 16 19	6.0 1.3 28.0 5.7 4.4 USHING Avg 3.4 5.8 2.0 0.0 0.0 1.5 3.5 -1.5 5.3 9.5	12 28 19 28 11 17 2 4 13 -1 18 10	0 1 0 1 1 1 0 0 0 0 0 0 0 0 0 0 0 0 0 0	260 220 357 367 4,349 <b>COMBINED</b> 203 422 321 189 191 255 225 146 256 191	47 1r 15, 2 RUSH + PASS Touchdowns 2r 24,12 26,42, 10 74 66 1 39, 18 10, 9
Dec 14         NYG           Dec 20         @         SD           Dec 27         Ind           Jan 3         NE           Totals           2016 Miami Dolphins           Date         Opp           Sept 11         Sea           Sept 18         NE           Sept 25         Cle           Sept 29         Cin           Oct 9         Ten           Oct 16         Pit           Oct 23         Buf           Nov 6         NYJ           Nov 13         SD           Nov 20         LAR           Nov 27         SF	L L W 6-10 W/L L L W L L W W W W W	S S S 16/16 P/S S S S S S S S S S S S S S S S S S S	41 34 38 38 <b>586</b> <b>Att</b> 29 45 39 25 18 32 25 28 225 28 24 34 30	25 20 26 25 <b>363</b> <b>Cmp</b> 16 32 25 15 12 24 15 17 17 17 24 20	61.0 58.8 68.4 65.8 61.9 Pct 55.2 71.1 64.1 60.0 66.7 75.0 60.0 60.7 70.8 70.6 66.7	236 216 329 350 4,208 PASSING Yds Y 186 387 319 189 191 252 204 149 240 172 285	5.8 6.4 8.7 9.2 7.2 7.2 7.2 6.4 8.6 8.2 7.6 10.6 7.9 8.2 5.3 10.0 5.1 9.5	0 0 2 24 7 D 0 2 3 3 1 0 0 1 1 1 2 2 3	0 0 1 0 12 12 0 2 2 1 2 2 1 2 0 0 0 0 0	47t 35 49 46 <b>54t</b> 50 33 42t 74t 58 53 66t 24 56 15 46	1 3 6 1 45 <b>Sk</b> 5 0 1 5 6 0 1 1 5 6 0 1 1 1 1 4 2	1 29 50 8 <b>420</b> <b>Lst</b> 36 0 8 8 29 42 0 6 12 9 30 22	85.0 77.6 84.2 112.8 88.7 74.8 93.5 93.9 80.3 62.3 97.4 99.4 86.8 130.6 89.3 130.6	4 3 1 3 3 2 4 4 4 1 3 2 6 1 0 0 2 2 6 2 3 2 2 6	24 4 28 17 <b>141</b> <b>R</b> <b>Yds</b> 17 35 2 0 0 3 3 21 -3 16 19 34	6.0 1.3 28.0 5.7 4.4 USHING Avg 3.4 5.8 2.0 0.0 0.0 1.5 3.5 -1.5 5.3 9.5 5.7	12 28 19 28 19 28 11 17 2 4 13 -1 18 10 17	0 1 0 1 1 1 0 0 0 0 0 0 0 0 0 0 0 0 0 0	260 220 357 367 4,349 <b>COMBINED</b> Yards 203 422 321 189 191 255 225 146 256 191 319	47 1r 15, 2 RUSH + PASS <u>Touchdowns</u> 2r 24,12 26,42,10 74 66 1 39,18 10,9 16,43,15
Dec 14NYGDec 20@SDDec 27IndJan 3NETotals2016 Miami DolphinsDateOppSept 11SeaSept 18NESept 25CleSept 29CinOct 9TenOct 16PitOct 23BufNov 6NYJNov 13SDNov 20LARNov 27SFDec 4Bal	L L W 6-10 W/L L W U L W W W W W W W W W U L	S S S 16/16 P/S S S S S S S S S S S S S S S S S S S	41 34 38 38 <b>586</b> <b>Att</b> 29 45 39 25 18 32 25 28 24 34 30 40	25 20 26 25 <b>363</b> <b>6</b> 25 16 32 25 15 12 24 15 17 17 17 24 20 29	61.0 58.8 68.4 65.8 61.9 Pct 55.2 71.1 64.1 60.0 66.7 75.0 60.0 60.7 70.8 70.6 66.7 72.5	236 216 329 350 <b>4,208</b> <b>PASSING</b> <b>Yds</b> 186 387 319 189 191 252 204 149 240 172 285 226	5.8 6.4 8.7 9.2 7.2 7.2 6.4 8.6 8.2 7.6 10.6 7.9 8.2 5.3 10.0 5.1 9.5 5.7	0 0 2 24 <b>TD</b> 0 2 3 1 0 0 0 1 1 2 2 3 1	0 0 1 0 12 12 2 1 2 0 0 0 0 0 0 0 1 0 3	47t 35 49 46 <b>54t</b> <b>50</b> 33 42t 74t 53 66t 24 56 15 46 26	1 3 6 1 45 5 0 1 5 6 0 1 5 6 0 1 1 1 1 4 2 2	1 29 50 8 <b>420</b> <b>Lst</b> 36 0 8 8 29 42 0 6 6 12 9 30 22 11	85.0 77.6 84.2 112.8 88.7 74.8 93.5 93.9 80.3 97.9 99.4 86.8 130.6 89.3 130.6 63.1	4 3 1 3 3 2 32 4 4 4 4 3 2 6 1	24 4 28 17 <b>141</b> <b>R</b> <b>Yds</b> 17 35 2 0 0 0 0 3 3 21 -3 16 19 34 0	6.0 1.3 28.0 5.7 4.4 USHING Avg 3.4 5.8 2.0 0.0 0.0 1.5 3.5 -1.5 5.3 9.5 5.7 0.0	12 28 19 28 11 17 2 4 13 -1 18 10 17 0	0 1 0 1 1 1 0 0 0 0 0 0 0 0 0 0 0 0 0 0	260 220 357 367 4,349 COMBINED Yards 203 422 321 189 191 255 225 146 256 191 319 226	47 1r 15, 2 RUSH + PASS <u>Touchdowns</u> 2r 24,12 26, 42, 10 74 66 1 39, 18 10, 9 16, 43, 15 8
Dec 14NYGDec 20@SDDec 27IndJan 3NETotals2016 Miami DolphinsDateOppSept 11SeaSept 18NESept 25CleSept 29CinOct 9TenOct 6PitOct 73BufNov 6NYJNov 13SDNov 20LARNov 27SFDec 4BalDec 11Ari	L L W 6-10 W/L L W U L W W W W W W W W W W W W W W W	S S S 16/16 P/S S S S S S S S S S S S S S S S S S S	41 34 38 38 <b>586</b> <b>Att</b> 29 45 39 25 18 32 25 28 225 28 24 34 30	25 20 26 25 <b>363</b> <b>Cmp</b> 16 32 25 15 12 24 15 17 17 17 24 20	61.0 58.8 68.4 65.8 61.9 Pct 55.2 71.1 64.1 60.0 66.7 75.0 60.0 60.7 70.8 70.6 66.7	236 216 329 350 4,208 PASSING Yds Y 186 387 319 189 191 252 204 149 240 172 285	5.8 6.4 8.7 9.2 7.2 7.2 7.2 6.4 8.6 8.2 7.6 10.6 7.9 8.2 5.3 10.0 5.1 9.5	0 0 2 24 7 D 0 2 3 3 1 0 0 0 1 1 1 2 2 3	0 0 1 0 12 12 0 2 2 1 2 2 1 2 0 0 0 0 0	47t 35 49 46 <b>54t</b> 50 33 42t 74t 58 53 66t 24 56 15 46	1 3 6 1 45 <b>Sk</b> 5 0 1 5 6 0 1 1 5 6 0 1 1 1 1 4 2	1 29 50 8 <b>420</b> <b>Lst</b> 36 0 8 8 29 42 0 6 12 9 30 22	85.0 77.6 84.2 112.8 88.7 74.8 93.5 93.9 80.3 62.3 97.4 99.4 86.8 130.6 89.3 130.6	4 3 1 3 3 2 4 4 4 1 3 2 6 1 0 0 2 2 6 2 3 2 2 6	24 4 28 17 <b>141</b> <b>R</b> <b>Yds</b> 17 35 2 0 0 3 3 21 -3 16 19 34	6.0 1.3 28.0 5.7 4.4 USHING Avg 3.4 5.8 2.0 0.0 0.0 1.5 3.5 -1.5 5.3 9.5 5.7	12 28 19 28 19 28 11 17 2 4 13 -1 18 10 17	0 1 0 1 1 1 0 0 0 0 0 0 0 0 0 0 0 0 0 0	260 220 357 367 4,349 <b>COMBINED</b> Yards 203 422 321 189 191 255 225 146 256 191 319	47 1r 15, 2 RUSH + PASS <u>Touchdowns</u> 2r 24,12 26,42,10 74 66 1 39,18 10,9 16,43,15
Dec 14NYGDec 20@SDDec 27IndJan 3NETotals2016 Miami DolphinsDateOppSept 11SeaSept 18NESept 25CleSept 29CinOct 9TenOct 16PitOct 23BufNov 6NYJNov 13SDNov 20LARNov 27SFDec 4BalDec 11AriDec 17@NYJ	L L W 6-10 U U U U U U U W W W W W W W W W W W W	S S S 16/16 P/S S S S S S S S S S S S S S S S S S S	41 34 38 38 <b>586</b> <b>Att</b> 29 45 39 25 18 32 25 28 24 34 30 40	25 20 26 25 <b>363</b> <b>6</b> 25 16 32 25 15 12 24 15 17 17 17 24 20 29	61.0 58.8 68.4 65.8 61.9 Pct 55.2 71.1 64.1 60.0 66.7 75.0 60.0 60.7 70.8 70.6 66.7 72.5	236 216 329 350 <b>4,208</b> <b>PASSING</b> <b>Yds</b> 186 387 319 189 191 252 204 149 240 172 285 226	5.8 6.4 8.7 9.2 7.2 7.2 6.4 8.6 8.2 7.6 10.6 7.9 8.2 5.3 10.0 5.1 9.5 5.7	0 0 2 24 <b>TD</b> 0 2 3 1 0 0 0 1 1 2 2 3 1	0 0 1 0 12 12 2 1 2 0 0 0 0 0 0 0 1 0 3	47t 35 49 46 <b>54t</b> <b>50</b> 33 42t 74t 53 66t 24 56 15 46 26	1 3 6 1 45 5 0 1 5 6 0 1 5 6 0 1 1 1 1 4 2 2	1 29 50 8 <b>420</b> <b>Lst</b> 36 0 8 8 29 42 0 6 6 12 9 30 22 11	85.0 77.6 84.2 112.8 88.7 74.8 93.5 93.9 80.3 97.9 99.4 86.8 130.6 89.3 130.6 63.1	4 3 1 3 3 2 32 4 4 4 4 3 2 6 1	24 4 28 17 <b>141</b> <b>R</b> <b>Yds</b> 17 35 2 0 0 0 0 3 3 21 -3 16 19 34 0	6.0 1.3 28.0 5.7 4.4 USHING Avg 3.4 5.8 2.0 0.0 0.0 1.5 3.5 -1.5 5.3 9.5 5.7 0.0	12 28 19 28 11 17 2 4 13 -1 18 10 17 0	0 1 0 1 1 1 0 0 0 0 0 0 0 0 0 0 0 0 0 0	260 220 357 367 4,349 COMBINED Yards 203 422 321 189 191 255 225 146 256 191 319 226	47 1r 15, 2 RUSH + PASS <u>Touchdowns</u> 2r 24,12 26, 42, 10 74 66 1 39, 18 10, 9 16, 43, 15 8
Dec 14         NYG           Dec 20         @         SD           Dec 27         Ind           Jan 3         NE           Totals           2016 Miami Dolphins           Date         Opp           Sept 11         Sea           Sept 18         NE           Sept 29         Cin           Oct 9         Ten           Oct 16         Pit           Oct 23         Buf           Nov 6         NYJ           Nov 73         SD           Nov 20         LAR           Nov 27         SF           Dec 4         Bal           Dec 11         Ari           Dec 17         @         NYJ           Dec 24         @         Buf	L L W 6-10 W/L L W U L W W W W W W W W W W W W W W W	S S S 16/16 P/S S S S S S S S S S S S S S S S S S S	41 34 38 38 <b>586</b> <b>Att</b> 29 45 39 25 18 32 25 28 24 34 30 40	25 20 26 25 <b>363</b> <b>6</b> 25 16 32 25 15 12 24 15 17 17 17 24 20 29	61.0 58.8 68.4 65.8 61.9 Pct 55.2 71.1 64.1 60.0 66.7 75.0 60.0 60.7 70.8 70.6 66.7 72.5	236 216 329 350 <b>4,208</b> <b>PASSING</b> <b>Yds</b> 186 387 319 189 191 252 204 149 240 172 285 226	5.8 6.4 8.7 9.2 7.2 7.2 6.4 8.6 8.2 7.6 10.6 7.9 8.2 5.3 10.0 5.1 9.5 5.7	0 0 2 24 <b>TD</b> 0 2 3 1 0 0 0 1 1 2 2 3 1	0 0 1 0 12 12 2 1 2 0 0 0 0 0 0 0 1 0 3	47t 35 49 46 <b>54t</b> <b>50</b> 33 42t 74t 53 66t 24 56 15 46 26	1 3 6 1 45 5 0 1 5 6 0 1 5 6 0 1 1 1 1 4 2 2	1 29 50 8 <b>420</b> <b>Lst</b> 36 0 8 8 29 42 0 6 6 12 9 30 22 11	85.0 77.6 84.2 112.8 88.7 74.8 93.5 93.9 80.3 97.9 99.4 86.8 130.6 89.3 130.6 63.1	4 3 1 3 3 2 32 4 4 4 4 3 2 6 1	24 4 28 17 <b>141</b> <b>R</b> <b>Yds</b> 17 35 2 0 0 0 0 3 3 21 -3 16 19 34 0	6.0 1.3 28.0 5.7 4.4 USHING Avg 3.4 5.8 2.0 0.0 0.0 1.5 3.5 -1.5 5.3 9.5 5.7 0.0	12 28 19 28 11 17 2 4 13 -1 18 10 17 0	0 1 0 1 1 1 0 0 0 0 0 0 0 0 0 0 0 0 0 0	260 220 357 367 4,349 COMBINED Yards 203 422 321 189 191 255 225 146 256 191 319 226	47 1r 15, 2 RUSH + PASS <u>Touchdowns</u> 2r 24,12 26, 42, 10 74 66 1 39, 18 10, 9 16, 43, 15 8
Dec 14         NYG           Dec 20         @         SD           Dec 27         Ind           Jan 3         NE           Totals           2016 Miami Dolphins           Date         Opp           Sept 11         Sea           Sept 18         NE           Sept 25         Cle           Sept 29         Cin           Oct 9         Ten           Oct 16         Pit           Oct 23         Buf           Nov 6         NYJ           Nov 13         SD           Nov 20         LAR           Nov 27         SF           Dec 4         Bal           Dec 11         Ari           Dec 24         @         Buf           Jan 1         NE	L L W 6-10 U L L W U L W W W W W W W W W W W W W W	S S S 16/16 P/S S S S S S S S S S S S S S S S S S S	41 34 38 38 586 4tt 29 45 39 25 18 32 25 18 32 25 28 24 34 30 0 20	25 20 26 25 <b>363</b> <b>Cmp</b> 16 32 25 15 12 24 15 77 17 24 20 29 15	61.0 58.8 68.4 65.8 61.9 Pct 55.2 71.1 64.1 60.0 60.7 75.0 60.0 60.7 70.8 66.7 72.5 75.0	236 216 329 350 4,208 PASSING Yds Y 186 387 319 189 191 252 204 149 240 172 285 226 195	5.8 6.4 8.7 9.2 7.2 7.2 7.2 6.4 8.6 8.2 7.6 10.6 7.9 8.2 5.3 10.0 5.1 9.5 5.7 9.8	0 2 24 TD 0 2 3 1 0 0 1 1 2 3 3 1 3	0 0 1 0 12 12 0 2 2 1 2 0 0 0 0 0 0 0 0	47t 35 49 46 <b>54t</b> 50 33 42t 74t 58 53 66t 24 56 15 46 26 71	1 3 6 1 <b>45</b> 5 0 1 5 6 0 1 5 6 0 1 1 5 6 0 1 1 1 4 2 2 1	1 29 50 8 <b>420</b> <b>Lst</b> 36 0 8 8 29 42 0 6 6 12 9 30 22 211 11	85.0 77.6 84.2 112.8 <b>88.7</b> 74.8 93.5 93.9 80.3 62.3 97.4 99.4 99.4 86.8 130.6 89.3 130.6 63.1 124.0	4 3 1 3 32 <b>Att</b> 5 6 1 0 0 2 6 2 3 2 6 1 5	24 4 28 17 <b>141</b> <b>rds</b> 17 35 2 0 0 3 3 21 -3 3 6 19 34 0 20	6.0 1.3 28.0 5.7 4.4 USHING Avg 3.4 5.8 2.0 0.0 0.0 1.5 3.5 -1.5 5.3 9.5 5.7 0.0 4.0	12 2 8 19 28 11 17 2 - 4 13 -1 18 10 17 0 12	0 1 0 1 1 1 0 0 0 0 0 0 0 0 0 0 0 0 0 0	260 220 357 367 4,349 COMBINED Yards 203 422 321 189 191 255 225 146 256 191 319 226 215	47 1r 15, 2 RUSH + PASS <u>Touchdowns</u> 2r 24,12 26, 42, 10 74 66 1 39, 18 10, 9 16, 43, 15 8
Dec 14         NYG           Dec 20         @         SD           Dec 27         Ind           Jan 3         NE           Totals           2016 Miami Dolphins           Date         Opp           Sept 11         Sea           Sept 18         NE           Sept 25         Cle           Sept 29         Cin           Oct 9         Ten           Oct 16         Pit           Oct 23         Buf           Nov 6         NYJ           Nov 20         LAR           Nov 27         SF           Dec 11         Ari           Dec 11         Ari           Dec 17         @         NYJ           Dec 24         @         Buf           Jan 1         NE	L L W 6-10 U U U U U U U W W W W W W W W W W W W	S S S 16/16 P/S S S S S S S S S S S S S S S S S S S	41 34 38 38 <b>586</b> <b>Att</b> 29 45 39 25 18 32 25 28 24 34 30 40	25 20 26 25 <b>363</b> <b>6</b> 25 16 32 25 15 12 24 15 17 17 17 24 20 29	61.0 58.8 68.4 65.8 61.9 Pct 55.2 71.1 64.1 60.0 66.7 75.0 60.0 60.7 70.8 70.6 66.7 72.5	236 216 329 350 <b>4,208</b> <b>PASSING</b> <b>Yds</b> 186 387 319 189 191 252 204 149 240 172 285 226	5.8 6.4 8.7 9.2 7.2 7.2 6.4 8.6 8.2 7.6 10.6 7.9 8.2 5.3 10.0 5.1 9.5 5.7	0 0 2 24 <b>TD</b> 0 2 3 1 0 0 0 1 1 2 2 3 1	0 0 1 0 12 12 2 1 2 0 0 0 0 0 0 0 1 0 3	47t 35 49 46 <b>54t</b> <b>50</b> 33 42t 74t 53 66t 24 56 15 46 26	1 3 6 1 45 5 0 1 5 6 0 1 5 6 0 1 1 1 1 4 2 2	1 29 50 8 <b>420</b> <b>Lst</b> 36 0 8 8 29 42 0 6 6 12 9 30 22 11	85.0 77.6 84.2 112.8 88.7 74.8 93.5 93.9 80.3 97.9 99.4 86.8 130.6 89.3 130.6 63.1	4 3 1 3 3 2 32 4 4 4 4 3 2 6 1	24 4 28 17 <b>141</b> <b>R</b> <b>Yds</b> 17 35 2 0 0 0 0 3 3 21 -3 16 19 34 0	6.0 1.3 28.0 5.7 4.4 USHING Avg 3.4 5.8 2.0 0.0 0.0 1.5 3.5 -1.5 5.3 9.5 5.7 0.0	12 28 19 28 11 17 2 4 13 -1 18 10 17 0	0 1 0 1 1 1 0 0 0 0 0 0 0 0 0 0 0 0 0 0	260 220 357 367 4,349 COMBINED Yards 203 422 321 189 191 255 225 146 256 191 319 226	47 1r 15, 2 RUSH + PASS <u>Touchdowns</u> 2r 24,12 26, 42, 10 74 66 1 39, 18 10, 9 16, 43, 15 8
Dec 14         NYG           Dec 20         @         SD           Dec 27         Ind           Jan 3         NE           Totals           2016 Miami Dolphins           Date         Opp           Sept 11         Sea           Sept 18         NE           Sept 25         Cle           Sept 29         Cin           Oct 9         Ten           Oct 16         Pit           Oct 23         Buf           Nov 6         NYJ           Nov 73         SD           Nov 20         LAR           Nov 27         SF           Dec 4         Bal           Dec 11         Ari           Dec 24         @         Buf           Jan 1         NE           Totals         Playoffs	L L W 6-10 U L L W U L W W W W W W W W W W W W W W	S S S 16/16 P/S S S S S S S S S S S S S S S S S S S	41 34 38 38 586 4tt 29 45 39 25 18 32 25 18 32 25 28 24 34 30 0 20	25 20 26 25 <b>363</b> <b>Cmp</b> 16 32 25 15 12 24 15 77 17 24 20 29 15	61.0 58.8 68.4 65.8 61.9 Pct 55.2 71.1 64.1 60.0 60.7 75.0 60.0 60.7 70.8 66.7 72.5 75.0	236 216 329 350 4,208 PASSING Yds Y 186 387 319 189 191 252 204 149 240 172 285 226 195	5.8 6.4 8.7 9.2 7.2 7.2 7.2 6.4 8.6 8.2 7.6 10.6 7.9 8.2 5.3 10.0 5.1 9.5 5.7 9.8	0 0 2 24 TD 0 2 3 1 0 0 1 1 2 2 3 1 3 1 3	0 0 1 0 12 12 0 2 2 1 2 0 0 0 0 0 0 0 0	47t 35 49 46 <b>54t</b> 50 33 42t 74t 58 53 66t 24 56 15 46 26 71	1 3 6 1 <b>45</b> 5 0 1 5 6 0 1 5 6 0 1 1 5 6 0 1 1 1 4 2 2 1	1 29 50 8 <b>420</b> <b>Lst</b> 36 0 8 8 29 42 0 6 6 12 9 30 22 211 11	85.0 77.6 84.2 112.8 <b>88.7</b> 74.8 93.5 93.9 80.3 62.3 97.4 99.4 99.4 86.8 130.6 89.3 130.6 63.1 124.0	4 3 1 3 32 <b>Att</b> 5 6 1 0 0 2 6 2 3 2 6 1 5	24 4 28 17 <b>141</b> <b>rds</b> 17 35 2 0 0 3 3 21 -3 3 6 19 34 0 20	6.0 1.3 28.0 5.7 4.4 USHING Avg 3.4 5.8 2.0 0.0 0.0 1.5 3.5 -1.5 5.3 9.5 5.7 0.0 4.0	12 2 8 19 28 11 17 2 - 4 13 -1 18 10 17 0 12	0 1 0 1 1 1 0 0 0 0 0 0 0 0 0 0 0 0 0 0	260 220 357 367 4,349 COMBINED Yards 203 422 321 189 191 255 225 146 256 191 319 226 215	47 1r 15, 2 RUSH + PASS <u>Touchdowns</u> 2r 24,12 26, 42, 10 74 66 1 39, 18 10, 9 16, 43, 15 8
Dec 14NYGDec 20@SDDec 27IndJan 3NETotals2016 Miami DolphinsDateOppSept 11SeaSept 18NESept 25CleSept 29CinOct 16PitOct 23BufNov 6NYJNov 13SDNov 20LARNov 27SFDec 4BalDec 11AriDec 17@Jan 1NETotalsPlayoffsJan 8@Pit	L L W 6-10 U L L W U L W W W W W W W W W W W W W W	S S S 16/16 P/S S S S S S S S S S S S S S S S S S S	41 34 38 38 586 4tt 29 45 39 25 18 32 25 18 32 25 28 24 34 30 0 20	25 20 26 25 <b>363</b> <b>Cmp</b> 16 32 25 15 12 24 15 77 17 24 20 29 15	61.0 58.8 68.4 65.8 <b>61.9</b> <b>Pct</b> 55.2 71.1 64.1 60.0 60.0 60.7 75.0 60.0 60.7 70.8 70.6 66.7 72.5 75.0 <b>67.1</b>	236 216 329 350 4,208 PASSING Yds Y 186 387 319 189 191 252 204 149 240 172 285 226 195	5.8 6.4 8.7 9.2 7.2 7.2 6 4 6.4 8.2 7.6 10.6 7.9 8.2 5.3 10.0 5.1 9.5 5.7 9.8 7.7	0 0 2 24 TD 0 2 3 1 0 0 1 1 2 2 3 1 3 1 3	0 0 1 12 12 0 2 2 1 2 0 0 0 0 0 0 1 0 0 0 1 0 0 1 2 2 1 2 0 0 0 0	47t 35 49 46 <b>54t</b> 50 33 42t 74t 58 53 66t 24 56 15 46 26 71	1 3 6 1 <b>45</b> 5 0 1 5 6 0 1 5 6 0 1 1 5 6 0 1 1 1 4 2 2 1	1 29 50 8 <b>420</b> <b>Lst</b> 36 0 8 8 29 42 0 6 6 12 9 30 22 211 11	85.0 77.6 84.2 112.8 88.7 74.8 93.5 93.9 80.3 62.3 97.4 99.4 86.8 130.6 89.3 130.6 63.1 124.0 <b>93.5</b>	4 3 1 3 32 <b>Att</b> 5 6 1 0 0 2 6 2 3 2 6 1 5	24 4 28 17 <b>141</b> <b>rds</b> 17 35 2 0 0 3 3 21 -3 3 6 19 34 0 20	6.0 1.3 28.0 5.7 4.4 USHING Avg 3.4 5.8 2.0 0.0 0.0 1.5 3.5 -1.5 5.3 9.5 5.7 0.0 4.0 4.0 4.2	12 2 8 19 28 11 17 2 - 4 13 -1 18 10 17 0 12	0 1 0 1 1 1 0 0 0 0 0 0 0 0 0 0 0 0 0 0	260 220 357 367 4,349 <b>COMBINED</b> 203 422 321 189 191 255 225 146 256 191 319 226 215 <b>3,159</b>	47 1r 15, 2 RUSH + PASS <u>Touchdowns</u> 2r 24,12 26, 42, 10 74 66 1 39, 18 10, 9 16, 43, 15 8
Dec 14         NYG           Dec 20         @         SD           Dec 27         Ind           Jan 3         NE           Totals           2016 Miami Dolphins           Date         Opp           Sept 11         Sea           Sept 18         NE           Sept 25         Cle           Sept 29         Cin           Oct 9         Ten           Oct 16         Pit           Oct 23         Buf           Nov 6         NYJ           Nov 73         SD           Nov 20         LAR           Nov 27         SF           Dec 4         Bal           Dec 11         Ari           Dec 24         @         Buf           Jan 1         NE           Totals         Playoffs	L L W 6-10 U L U U U U W W W W W W W U U W W W U U U U 10-6 L	S S S 16/16 P/S S S S S S S S S S S S S S S S S S S	41 34 38 38 586 29 45 39 25 18 32 25 28 24 34 30 40 20 <b>389</b>	25 20 26 25 <b>363</b> <b>Cmp</b> 16 32 25 15 12 24 15 17 17 17 24 20 29 15 <b>261</b>	61.0 58.8 68.4 65.8 61.9 Pct 55.2 71.1 64.1 60.0 60.7 75.0 60.0 60.7 70.8 66.7 72.5 75.0	236 216 329 350 4,208 PASSING Yds 186 387 189 191 252 204 149 240 172 285 226 195 2,995	5.8 6.4 8.7 9.2 7.2 7.2 7.2 6.4 8.6 8.2 7.6 10.6 7.9 8.2 5.3 10.0 5.1 9.5 5.7 9.8	0 0 2 24 7D 0 2 3 1 0 0 0 1 1 2 2 3 1 3 1 3 1 3	0 0 1 0 12 12 0 2 2 1 2 0 0 0 0 0 0 0 0	47t 35 49 46 <b>54t</b> <b>54</b> 50 33 42t 74t 58 53 66t 24 56 15 46 26 71 71 <b>74t</b>	1 3 6 1 45 5 0 1 5 5 6 0 1 1 5 6 0 1 1 1 4 2 2 1 1	1 29 50 8 <b>420</b> 6 12 9 30 22 11 11 11	85.0 77.6 84.2 112.8 <b>88.7</b> 74.8 93.5 93.9 80.3 62.3 97.4 99.4 99.4 86.8 130.6 89.3 130.6 63.1 124.0	4 3 1 3 3 2 4 4 4 3 2 6 1 1 5 3 2 6 1 5 3 9	24 4 28 17 <b>141</b> <b>R</b> <b>Yds</b> 17 35 2 0 0 0 3 21 -3 16 19 34 0 20 <b>164</b>	6.0 1.3 28.0 5.7 4.4 USHING Avg 3.4 5.8 2.0 0.0 0.0 1.5 3.5 -1.5 5.3 9.5 5.7 0.0 4.0	12 28 19 28 11 17 2 4 13 -1 18 10 17 0 12 <b>18</b>	0 1 0 1 1 1 0 0 0 0 0 0 0 0 0 0 0 0 0 0	260 220 357 367 4,349 COMBINED Yards 203 422 321 189 191 255 225 146 256 191 319 226 215	47 1r 15, 2 RUSH + PASS <u>Touchdowns</u> 2r 24,12 26, 42, 10 74 66 1 39, 18 10, 9 16, 43, 15 8
Dec 14NYGDec 20@SDDec 27IndJan 3NETotals2016 Miami DolphinsDateOppSept 11SeaSept 18NESept 25CleSept 29CinOct 6PitOct 16PitOct 23BufNov 6NYJNov 13SDNov 20LARNov 27SFDec 4BalDec 11AriDec 17@MuJan 1NETotalsPlayoffsJan 8Jan 8@Pit	L L W 6-10 U L U U U U W W W W W W W U U W W W U U U U 10-6 L	S S S 16/16 P/S S S S S S S S S S S S S S S S S S S	41 34 38 38 586 29 45 39 25 18 32 25 28 24 34 30 40 20 <b>389</b>	25 20 26 25 <b>363</b> <b>Cmp</b> 16 32 25 15 12 24 15 17 17 17 24 20 29 15 <b>261</b>	61.0 58.8 68.4 65.8 61.9 Pct 55.2 71.1 64.1 60.0 66.7 75.0 60.7 70.8 70.6 66.7 72.5 75.0 <b>67.1</b>	236 216 329 350 4,208 PASSING Yds 186 387 189 191 252 204 149 240 172 285 226 195 2,995	5.8 6.4 8.7 9.2 7.2 7.2 6 4 6.4 8.2 7.6 10.6 7.9 8.2 5.3 10.0 5.1 9.5 5.7 9.8 7.7	0 0 2 24 7D 0 2 3 1 0 0 0 1 1 2 2 3 1 3 1 3 1 3	0 0 1 12 12 0 2 2 1 2 0 0 0 0 0 0 1 0 0 0 1 0 0 1 2 2 1 2 0 0 0 0	47t 35 49 46 <b>54t</b> <b>54</b> 50 33 42t 74t 58 53 66t 24 56 15 46 26 71 71 <b>74t</b>	1 3 6 1 45 5 0 1 5 5 6 0 1 1 5 6 0 1 1 1 4 2 2 1 1	1 29 50 8 <b>420</b> 6 12 9 30 22 11 11 11	85.0 77.6 84.2 112.8 88.7 74.8 93.5 93.9 80.3 62.3 97.4 99.4 86.8 130.6 89.3 130.6 63.1 124.0 <b>93.5</b>	4 3 1 3 3 2 4 4 4 3 2 6 1 1 5 3 2 6 1 5 3 9	24 4 28 17 <b>141</b> <b>R</b> <b>Yds</b> 17 35 2 0 0 0 3 21 -3 16 19 34 0 20 <b>164</b>	6.0 1.3 28.0 5.7 4.4 USHING Avg 3.4 5.8 2.0 0.0 0.0 1.5 3.5 -1.5 5.3 9.5 5.7 0.0 4.0 4.0 4.2	12 28 19 28 11 17 2 4 13 -1 18 10 17 0 12 <b>18</b>	0 1 0 1 1 1 0 0 0 0 0 0 0 0 0 0 0 0 0 0	260 220 357 367 4,349 <b>COMBINED</b> 203 422 321 189 191 255 225 146 256 191 319 226 215 319 319 226 215 <b>3,159</b> 0	47 1r 15, 2 RUSH + PASS <u>Touchdowns</u> 2r 24,12 26, 42, 10 74 66 1 39, 18 10, 9 16, 43, 15 8
Dec 14NYGDec 20@SDDec 27IndJan 3NETotals2016 Miami DolphinsDateOppSept 11SeaSept 18NESept 25CleSept 29CinOct 9TenOct 16PitOct 23BufNov 6NYJNov 73SDNov 20LARNov 27SFDec 4BalDec 11AriDec 17@Jan 1NETotalsPlayoffsJan 8@PitTotals	L L W 6-10 U L U U U U W W W W W W W U U W W W U U U U 10-6 L	S S S 16/16 P/S S S S S S S S S S S S S S S S S S S	41 34 38 38 586 29 45 39 25 18 32 25 28 24 34 30 40 20 <b>389</b>	25 20 26 25 <b>363</b> <b>Cmp</b> 16 32 25 15 12 24 15 17 17 17 24 20 29 15 <b>261</b>	61.0 58.8 68.4 65.8 61.9 Pct 55.2 71.1 64.1 60.0 66.7 75.0 60.7 70.8 70.6 66.7 72.5 75.0 <b>67.1</b>	236 216 329 350 4,208 PASSING Yds V 186 387 319 189 191 252 204 149 240 172 285 226 195 2,995 2,995 0 PASSING	5.8 6.4 8.7 9.2 7.2 7.2 6 4 6.4 8.2 7.6 10.6 7.9 8.2 5.3 10.0 5.1 9.5 5.7 9.8 7.7	0 0 2 24 7D 0 2 3 1 0 0 0 1 1 2 2 3 1 3 1 3 1 3	0 0 1 12 12 0 2 2 1 2 0 0 0 0 0 0 1 0 0 0 1 0 0 1 2 2 1 2 0 0 0 0	47t 35 49 46 <b>54t</b> <b>54</b> 50 33 42t 74t 58 53 66t 24 56 15 46 26 71 71 <b>74t</b>	1 3 6 1 45 5 0 1 5 5 6 0 1 1 5 6 0 1 1 1 4 2 2 1 1	1 29 50 8 <b>420</b> 6 12 9 30 22 11 11 11	85.0 77.6 84.2 112.8 88.7 74.8 93.5 93.9 80.3 62.3 97.4 99.4 86.8 130.6 89.3 130.6 63.1 124.0 <b>93.5</b>	4 3 1 3 3 2 4 4 4 3 2 6 1 1 5 3 2 6 1 5 3 9	24 4 28 17 <b>141</b> <b>R</b> <b>Yds</b> 17 35 2 0 0 0 3 21 -3 16 19 34 0 20 <b>164</b>	6.0 1.3 28.0 5.7 4.4 USHING Avg 3.4 5.8 2.0 0.0 0.0 1.5 3.5 -1.5 5.3 9.5 5.7 0.0 4.0 4.0 4.2 0.0 0.0	12 28 19 28 11 17 2 4 13 -1 18 10 17 0 12 <b>18</b>	0 1 0 1 1 1 0 0 0 0 0 0 0 0 0 0 0 0 0 0	260 220 357 367 4,349 <b>COMBINED</b> 203 422 321 189 191 255 225 146 256 191 319 226 215 319 319 226 215 <b>3,159</b> 0	47 1r 15, 2 RUSH + PASS Touchdowns 2r 24,12 26,42,10 74 66 1 39,18 10,9 16,43,15 8 28,7,3
Dec 14NYGDec 20@SDDec 27IndJan 3NETotals2016 Miami DolphinsDateOppSept 11SeaSept 18NESept 29CinOct 9TenOct 16PitOct 23BufNov 6NYJNov 73SDNov 20LARNov 27SFDec 4BalDec 11AriDec 17@Jan 1NETotalsPlayoffsJan 8@PitTotals2017 Miami DolphinsDateOpp	L L W/L 6-10 W/L U W W W W W W W W W W W W W	S S S S S S S S S S S S S S S S S S S	41 34 38 38 586 29 45 39 25 28 24 32 25 28 24 30 40 20 20 389 0 0 4tt	25 20 26 25 <b>363</b> <b>Cmp</b> 16 32 25 15 12 24 15 17 17 17 24 20 29 15 <b>261</b> <b>0</b> <b>Cmp</b>	61.0 58.8 68.4 65.8 61.9 Pct 55.2 71.1 64.1 60.0 66.7 75.0 60.0 60.7 70.8 70.6 66.7 75.0 60.0 60.7 75.0 67.1 0.0 Pct	236 216 329 350 4,208 PASSING 186 387 319 189 191 252 204 149 240 172 285 226 195 2,995 2,995 0 PASSING Yds Y	5.8 6.4 8.7 9.2 7.2 7.2 7.2 6.4 8.2 7.6 10.6 7.9 8.2 5.3 10.0 5.1 9.5 5.7 9.8 7.7 9.8 7.7 0.0 7.7	0 0 2 24 7D 0 2 3 3 1 0 0 1 1 1 2 2 3 1 3 1 3 1 9 0 7D 0 7D 0 7D 0 7 7D 0 7 7 7 7 7 7 7 7	0 0 1 0 12 12 0 0 2 2 1 2 2 1 2 0 0 0 0	47t 35 49 46 54t 54t 54 53 66t 24 53 66t 24 53 66t 24 56 15 46 26 71 74t 74t	1 3 6 1 45 5 0 1 5 6 0 1 5 6 0 1 1 5 6 0 1 1 1 4 2 2 1 1 2 9 0 8k	1 29 50 8 <b>420</b> 420 6 12 9 30 22 11 11 11 2216 0 6 Lst	85.0 77.6 84.2 112.8 88.7 74.8 93.5 93.9 80.3 62.3 97.4 99.4 86.8 130.6 89.3 130.6 63.1 124.0 93.5 93.5 0.0 Rating	4 3 1 3 32 <b>Att</b> 5 6 1 0 0 2 6 2 3 2 6 1 5 <b>39</b> <b>0</b> <b>Att</b>	24 4 28 17 141 8 7 45 2 0 0 0 3 21 -3 16 19 34 0 20 20 164 0 8 7 40 8 7 40 8 7 40 8 7 7 7 7 8 7 7 8 7 7 7 7 7 8 7 7 7 7	6.0 1.3 28.0 5.7 4.4 USHING Avg 3.4 5.8 2.0 0.0 0.0 1.5 3.5 -1.5 5.3 9.5 5.7 0.0 4.0 4.2 0.0 USHING Avg USHING Avg	12 28 19 28 11 17 2 4 13 -1 18 10 17 0 12 18 0 12 18 0 Lg	0 1 0 1 1 1 0 0 0 0 0 0 0 0 0 0 0 0 0 0	260 220 357 367 4,349 <b>COMBINED</b> 203 422 321 189 191 255 225 146 256 191 319 226 215 3,159 0 <b>COMBINED</b> Yards	47 1r 15, 2 RUSH + PASS Touchdowns 2r 24,12 26,42,10 74 66 1 39,18 10,9 16,43,15 8 28,7,3 RUSH + PASS
Dec 14NYGDec 20@SDDec 27IndJan 3NETotals2016 Miami DolphinsDateOppSept 11SeaSept 18NESept 25CleSept 29CinOct 9TenOct 9TenOct 16PitOct 23BufNov 6NYJNov 7SFDec 4BalDec 11AriDec 17@Jan 1NETotalsPlayoffsJan 8@PitTotals2017 Miami Dolphins	L L W 6-10 L U U U U W W W W W W W W W U U U U U U	S S S 16/16 P/S S S S S S S S S S S S S S S S S S S	41 34 38 38 586 29 45 39 25 28 24 32 25 28 24 34 30 40 20 20 <b>389</b>	25 20 26 25 <b>363</b> <b>Cmp</b> 16 32 25 12 24 15 17 17 24 20 29 15 <b>261</b>	61.0 58.8 68.4 65.8 61.9 Pct 55.2 71.1 64.1 60.0 66.7 75.0 60.7 70.8 70.6 66.7 75.0 67.1 67.1 67.1	236 216 329 350 4,208 PASSING Yds V 186 387 319 189 191 252 204 149 240 172 285 226 195 2,995 2,995 0 PASSING	5.8 6.4 8.7 9.2 7.2 7.2 7.2 7.2 7.2 7.2 7.2 7.2 7.2 7	0 0 2 24 7D 0 2 3 1 0 0 0 1 1 2 2 3 1 0 0 1 1 1 2 2 3 1 3 1 9 0 7 9	0 0 1 0 12 12 0 0 2 2 1 2 2 1 2 0 0 0 0	47t 35 49 46 54t 54t 54t 53 66t 24 55 66t 24 56 15 46 26 71 74t 74t 58 53 66t 24 53 66t 24 53 66t 24 53 66t 24 53 66t 24 53 66t 24 54 54 54 54 54 54 54 54 54 54 54 54 54	1 3 6 1 45 5 0 1 5 6 0 1 1 5 6 0 1 1 5 6 0 1 1 1 4 2 2 1 1 2 9 0	1 29 50 8 <b>420</b> 6 12 9 30 22 11 11 11 <b>216</b> 0	85.0 77.6 84.2 112.8 88.7 74.8 93.5 93.9 80.3 62.3 97.4 99.4 86.8 130.6 89.3 130.6 63.1 124.0 <b>93.5</b> <b>93.5</b>	4 3 1 3 3 2 4 4 4 3 2 6 1 0 0 2 6 2 3 2 6 1 5 5 8 9 9 0	24 4 28 17 141 <b>R</b> Yds 17 35 2 0 0 3 3 21 -3 16 19 34 0 20 <b>164</b>	6.0 1.3 28.0 5.7 4.4 USHING Avg 3.4 5.8 2.0 0.0 0.0 1.5 3.5 -1.5 5.3 9.5 5.7 0.0 4.0 4.0 4.2 0.0 USHING USHING	12 28 19 28 11 17 2 4 13 -1 18 10 17 0 12 <b>18</b>	0 1 0 1 1 1 0 0 0 0 0 0 0 0 0 0 0 0 0 0	260 220 357 367 4,349 COMBINED Yards 203 422 321 189 191 255 225 146 256 191 319 226 215 3,159 0 COMBINED	47 1r 15, 2 RUSH + PASS Touchdowns 2r 24,12 26,42,10 74 66 1 39,18 10,9 16,43,15 8 28,7,3 RUSH + PASS

## RYAN TANNEHILL'S GAME-BY-GAME CONT.

											.L 3											
2018 Mia	mi Do	olphins						ASSING								I		USHING			-	D RUSH + PASS
Date		Орр	W/L	P/S	Att	Cmp	Pct		/ds/Att	TD	Int	Lg	Sk	Lst	Rating	Att	Yds	Avg	Lg	TD	Yards	Touchdowns
Sept 9		Ten	W	S	28	20	71.4	230	8.2	2	2	75t	1	8	89.9	4	4	1.0	4	0	234	10, 75
Sept 16		NYJ	W	S	23	17	73.9	168	7.3	2	0	29t	4	46	123.1	8	44	5.5	20	0	212	29, 19
Sept 23		Oak	W	S	23	17	73.9	289	12.6	3	0	74t	1	9	155.3	3	26	8.7	18	0	315	34, 18, 74
Sept 30		NE	L	S	20	11	55.0	100	5.0	0	1	22	2	19	47.9	1	0	0.0	0	0	100	
Oct 7		Cin	L	S	35	20	57.1	185	5.3	1	2	22t	3	16	57.4	3	17	5.7	9	0	202	22
Oct 14		Chi	W	IA																		
Oct 21	_	Det	L	IA																		
Oct 25	@	Hou	L	IA																		
Nov 4		NYJ	W	IA																		
Nov 11	@	GB	L	IA																		
Nov 25		Ind	L	S	25	17	68.0	204	8.2	2	0	74	1	3	119.4	3	14	4.7	9	0	218	33, 74
Dec 2		Buf	W	S	24	16	66.7	137	5.7	3	1	18	3	22	103.6	3	-5	-1.7	-1	0	132	18, 3, 13
Dec 9		NE	W	S	19	14	73.7	265	13.9	3	0	69	4	36	155.2	1	13	13.0	13	0	278	7, 23, 69
Dec 16		Min	L	S	24	11	45.8	108	4.5	0	0	18	9	71	59.0	1	1	1.0	1	0	109	
Dec 23		Jax	L	S	22	15	68.2	146	6.6	1	1	31	3	25	82.8	3	22	7.3	12	0	168	4
Dec 30		Buf	L	S	31	18	58.1	147	4.7	0	2	19	4	24	43.3	2	9	4.5	12	0	156	
Totals			7-9	11/11	274	176	64.2	1,979	7.2	17	9	75t	35	279	92.7	32	145	4.5	20	0	2,124	
2019 Ten	ness	ee Titans	5				P	ASSING									R	USHING			COMBINE	D RUSH + PASS
Date		Opp	W/L	P/S	Att	Cmp	Pct		/ds/Att	TD	Int	Lg	Sk	Lst	Rating	Att	Yds	Avg	Lg	TD	Yards	Touchdowns
Sept 8	0	Cle	W	р	0	0	-	0	-	0	0	0	0	0	-	2	-2	-1.0	-1	0	-2	
Sept 15	-	Ind	L	DNP																		
Sept 19	@	Jax	L	DNP																		
Sept 29	0	Atl	W	DNP																		
Oct 6	-	Buf	L	DNP																		
Oct 13	@	Den	L	р	16	13	81.3	144	9.0	0	1	25	4	35	78.1	1	6	6.0	6	0	150	
Oct 20		LAC	W	S	29	23	79.3	312	10.8	2	1	38	2	17	120.1	5	7	1.4	6	0	319	8, 5
Oct 27		ΤB	W	S	33	21	63.6	193	5.8	3	0	26	3	19	109.8	4	-3	-0.8	1	0	190	5, 6, 8
Nov 3	@	Car	L	S	39	27	69.2	331	8.5	1	2	35	4	21	82.3	4	38	9.5	25	1	369	23, 10r
Nov 10		KC	W	S	19	13	68.4	181	9.5	2	0	52	4	35	133.9	3	37	12.3	18	0	218	9, 23
Nov 24		Jax	W	S	18	14	77.8	259	14.4	2	0	65t	1	7	155.8	7	40	5.7	21t	2	299	21r, 1, 65, 3r
Dec 1	@	Ind	W	S	22	17	77.3	182	8.3	2	0	40t	6	44	131.3	4	5	1.3	8	0	187	13, 40
Dec 8	0	Oak	W	S	27	21	77.8	391	14.5	3	1	91t	0	0	140.4	4	19	4.8	10	0	410	91, 16, 17
Dec 15		Hou	L	S	36	22	61.1	279	7.8	2	1	60	2	10	92.2	3	10	3.3	10	1	289	1r, 5
Dec 22		NO	L	S	27	17	63.0	272	10.1	3	0	41t	5	24	133.6	1	8	8.0	8	0	280	41, 36, 7
Dec 29	0	Hou	W	S	20	13	65.0	198	9.9	2	0	51t	0	0	130.8	5	20	4.0	19	0	218	51, 1
Totals			9-7	12/10	286	201	70.3	2,742	9.6	22	6	91t	31	212	117.5	43	185	4.3	25	4	2,927	
Playoffs	~		14/	0	45	0	50.0	70	4.0			00		-	04.0			0.0	-	0	00	40
Jan 4	@	NE	W	S	15	8	53.3	72	4.8	1	1	22	1	5	61.0	4	11	2.8	5	0	83	12
Jan 11	@	Bal	W	S	14	7	50.0	88	6.3	2	0	45t	1	8	109.5	6	13	2.2	9	1	101	12, 45, 1r
Jan 19	0	KC	L	S	31	21	67.7	209	6.7	2	0	37	3	27	108.1	3	11	3.7	6	0	220	1, 22
Totals			2-1	3/3	60	36	60.0	369	6.2	5	1	45t	5	40	98.5	13	35	2.7	9	1	404	
2020 Ten	ness	ee Titans	6				Р	ASSING									R	USHING			COMBINE	D RUSH + PASS
Date		Орр	W/L	P/S	Att	Cmp	Pct		/ds/Att	TD	Int	Lg	Sk	Lst	Rating	Att	Yds	Avg	Lg	TD	Yards	Touchdowns
Sept 14	0	Den	W	S	43	29	67.4	249	5.8	2	0	23	1	2	97.9	3	14	4.7	11	0	263	1, 1
Sept 20		Jax	W	S	24	18	75.0	239	10.0	4	0	63	1	8	145.7	4	12	3.0	8	0	251	13, 9, 4, 18
Sept 27	0	Min	W	S	37	23	62.2	321	8.7	0	1	61	1	11	78.8	4	9	2.3	10	0	330	
Oct 13		Buf	W	S	28	21	75.0	195	7.0	3	0	20	0	0	129.3	4	42	10.5	23	1	237	16, 10r, 4, 7
Oct 18		Hou	W	S	41	30	73.2	366	8.9	4	1	53	2	22	122.6	0	0	-	0	0	366	7, 6, 22, 7
Oct 25		Pit	L	S	30	18	60.0	220	7.3	2	0	73t	2	10	104.9	2	5	2.5	4	0	225	4,73
Nov 1	0	Cin	L	S	30	18	60.0	233	7.8	2	1	27	1	10	92.8	2	20	10.0	15	0	253	9, 12
Nov 8		Chi	W	S	21	10	47.6	158	7.5	2	0	40	3	22	104.9	3	3	1.0	5	0	161	40, 2
Nov 12		Ind	L	S	27	15	55.6	147	5.4	1	0	21	1	10	83.4	2	9	4.5	5	0	156	5
Nov 22	0	Bal	W	S	31	22	71.0	259	8.4	2	1	50	2	16	104.1	4	35	8.8	21	0	294	1, 14
Nov 29	0	Ind	W	S	22	13	59.1	221	10.0	1	0	69t	1	1	108.3	2	3	1.5	2	1	224	69, 1r
Dec 6		Cle	L	S	45	29	64.4	389	8.6	3	1	43	3	20	104.8	0	0	-	0	0	389	17, 22, 8
Dec 13	0	Jax	W	S	24	19	79.2	212	8.8	2	0	37t	1	7	131.3	0	0	-	0	0	212	37, 5
Dec 20		Det	W	S	27	21	77.8	273	10.1	3	0	75t	1	5	145.8	3	21	7.0	17t	2	294	75, 17r, 3r, 2, 3
Dec 27	@	GB	L	S	24	11	45.8	121	5.0	1	2	19	2	17	40.5	3	55	18.3	45t	1	176	12, 45r
Jan 3	@	Hou	W	S	27	18	66.7	216	8.0	1	0	52	2	12	103.3	7	38	5.4	11	2	254	4, 5r, 5r
Totals			11-5	16/16	481	315	65.5	3,819	7.9	33	7	75t	24	173	106.5	43	266	6.2	45t	7	4,085	

## **RYAN TANNEHILL'S NFL STATISTICS**

REGU	JLAR S	EASON				PASSI	NG								RUS	HING		
Year	Team	GP/GS	Att	Cmp	Pct	Yds	Yd/Att	TD	INT	Lg	Sk	Yds	Rat	Att	Yds	Avg	Lg	TD
2012	MIA	16/16	484	282	58.3	3,294	6.8	12	13	80t	35	234	76.1	49	211	4.3	31	2
2013	MIA	16/16	588	355	60.4	3,913	6.7	24	17	67	58	399	81.7	40	238	6.0	48	1
2014	MIA	16/16	590	392	66.4	4,045	6.9	27	12	50	46	337	92.8	56	311	5.6	40	1
2015	MIA	16/16	586	363	61.9	4,208	7.2	24	12	54t	45	420	88.7	32	141	4.4	28	1
2016	MIA	13/13	389	261	67.1	2,995	7.7	19	12	74t	29	216	93.5	39	164	4.2	18	1
2017	MIA	0/0					Ir	njured	Reser	ve								
2018	MIA	11/11	274	176	64.2	1,979	7.2	17	9	75t	35	279	92.7	32	145	4.5	20	0
2019	TEN	12/10	286	201	70.3	2,742	9.6	22	6	91t	31	212	117.5	43	185	4.3	25	4
2020	TEN	16/16	481	315	65.5	3,819	7.9	33	7	75t	24	173	106.5	43	266	6.2	45t	7
NFL T	otals	116/114	3,678	2,345	63.8	26,995	7.3	178	88	91t	303	2,270	92.0	334	1,661	5.0	48	17
Poqui	lar Soa	on Caro	r rocc	ord as s	tartor	60 54 ( 5	26). Dla	offe	2 - 1 (6	67)								

Regular Season Career record as starter: 60-54 (.526); Playoffs: 2-1 (.667)

PLAY	OFFS					PASSI	NG								RUS	HING		
Year	Team	GP/GS	Att	Cmp	Pct	Yds	Yd/Att	TD	INT	Lg	Sk	Yds	Rat	Att	Yds	Avg	Lg	TD
2019	TEN	3/3	60	36	60.0	369	6.2	5	1	45t	5	40	98.5	13	35	2.7	9	1
NFL 1	<b>Totals</b>	3/3	60	36	60.0	369	6.2	5	1	45t	5	40	98.5	13	35	2.7	9	1

#### Single-Game Highs

Attempts - 58 at N.Y. Jets (11/29/15) Completions - 35 vs. Minnesota (12/21/14) Passing Yards - 431 at Arizona (9/30/12) Touchdown Passes - **4 (Four times, last vs. Houston 10/18/20)** Long Completion - 91t at Oakland (12/8/19) Completion Percentage - 79.3 vs. L.A. Chargers (10/20/19) Passer Rating - 155.3 - vs. Oakland (9/23/18) Rushes - 8 (Twice, last at N.Y. Jets 9/16/18) Rushing Yards - 56 at Pittsburgh (12/8/13) Long Rush - 48 at Pittsburgh (12/8/13) Rushing Touchdowns - **2 (Three times, last at Houston 1/3/21)** 

#### **Playoff Single-Game Highs**

Attempts - 31 at Kansas City (1/19/20) Completions - 21 at Kansas City (1/19/20) Passing Yards - 209 at Kansas City (1/19/20) Touchdown Passes - 2 (Twice, last at Kansas City 1/19/20) Long Completion - 45t at Baltimore (1/11/20) Rushes - 6 at Baltimore (1/11/20) Rushing Yards - 13 at Baltimore (1/11/20) Long Rush - 9 at Baltimore (1/11/20) Rushing Touchdowns - 1 at Baltimore (1/11/20)

#### Additional Statistics

Receptions - 1 for -4 yards (2014), 1 for 9 yards (2015), **1 for 0** yards (2020) Tackles - 1 (2012), 2 (2013), 3 (2014), 4 (2015), 1 (2018), 2 (2019) Fumble Recoveries - 1 (2012), 3 (2013), 4 (2014), 5 (2015), 3 (2016), 1 (2019), **3 (2020)** Two-Point Conversions - 1 rush (2019), **1 pass, 1 rush (2020)** 

#### **Additional Playoff Statistics**

Fumble Recoveries - 1 (2019)



**PRO:** The Titans signed Teair Tart as a rookie free agent following the 2020 NFL Draft. The 6-foot-2-inch, 304-pounder appeared in 23 games with 10 starts over two seasons at Florida International (2018-19), and totaled 51 tackles, 19.0 tackles for loss, six sacks, one pass defensed, five quarterback pressures and two forced fumbles. The Philadelphia, Pa., native also played previously at played at Ellsworth (Iowa) Community College in 2017 and ASA (N.Y.) College in 2016.

#### CAREER TRANSACTIONS:

• The Phiadelphia, Pa., native was signed by the Titans as a rookie free agent on May 7, 2020.

- Waived by the Titans on Sept. 5, 2020 and signed to the practice squad a day later.
- Signed by the Titans to their active roster from the practice squad on Nov. 7, 2020.

#### **SEASON RECAPS:**

**2020 (7/1):** Has tied for the team lead in passes defensed once in 2020 (vs. IND). Made his NFL debut against Chicago (11/8/20). Made his first career NFL start on the defensive front at Green Bay (12/27/20).

• Against Chicago (11/8), saw action in his first NFL contest as a reserve at defensive tackle and tallied a quarterback pressure.

• Against Indianapolis (11/12), played as a reserve at defensive tackle and collected a pass defensed. Tipped a pass intended for Nyheim Hines at the line of scrimmage in the second quarter.

• At Baltimore (11/22), saw action as a reserve at defensive tackle and notched a tackle.

• At Indianapolis (11/29), played as a reserve at defensive tackle and recorded a tackle and a quarterback pressure. Shot through the line and dropped Nyheim Hines for no gain on a rush off right tackle in the fourth quarter.

· Against Cleveland (12/6), saw action as a reserve at defensive tackle.

• At Jacksonville (12/13), was suspended by the league.

 Against Detroit (12/20), played as a reserve on the defensive front and produced a tackle for loss. Stuffed Matthew Stafford for a one-yard loss after a botched shotgun snap in the fourth quarter.

• At Green Bay (12/27), made his first career NFL start at defensive end and registered two tackles. Combined with Matt Dickerson to stop Aaron Jones for no gain on a rush off right guard in the third stanza.

• At Houston (1/3), missed the game while on reserve/COVID-19.

#### **COLLEGE:**

• Appeared in 23 games with 10 starts over two seasons at Florida International and totaled 51 tackles, 19.0 tackles for loss, 6.0 sacks, one pass defensed, five quarterback pressures and two forced fumbles. Played at Ellsworth (Iowa) Community College in 2017 and ASA (N.Y.) College in 2016.

• As a senior (2019), appeared in 11 games and made eight starts. Tallied

32 tackles, a team-leading 12.0 tackles for loss, 2.0 sacks and one forced fumble.

• Against Old Dominion (11/2), amassed three tackles, three tackles for loss, 1.0 sack and one forced fumble.

• Against Marshall (11/30), recorded a career-high eight tackles and two tackles for loss.

• As a junior (2018), saw action in 12 games and made two starts. Posted 19 tackles, a team-high-tying seven tackles for loss, a team-leading 4.0 sacks, one pass defensed and one forced fumble.

• Against Massachusetts (9/15), notched four tackles, two tackles for loss and 2.0 sacks.

• As a sophomore (2017), appeared in two games for Ellsworth (Iowa) Community College and tallied five tackles, two tackles for loss and 1.0 sack.

• As a freshman (2016), saw action in six games for ASA (N.Y.) College and amassed 12 tackles, 7.5 tackles for loss and 5.0 sacks.

• Graduated from Florida International in December 2019 with a degree in liberal studies.

#### **PERSONAL:**

• Attended West Philadelphia (Pa.) High School where he was a first team All-Public and second team Daily News All-City Selection in 2014.

Played offensive and defensive line and helped guide his team to its first PIAA 3A title.

• Son of Louise and Gary Spencer.

- Follow Tart on Instagram @teair215 and on Twitter @speedboy\_te715.
- Born Teair Tart on Feb. 28, 1997 in Philadelphia, Pa.

## **TEAIR TART'S DEFENSIVE GAME-BY-GAME**

2020 Tennessee Titans Date Opp W/L P/S Tot Solo Asst Sk - Yds QBP TFL Int - Yds -TD PD FF FR - Yds SpT																		
Date	Орр	W/L	P/S	Tot S	olo A	sst	Sk	- Yds	QBP	TFL	Int - '	Yds -	TD	PD	FF	FR-	Yds	SpT
Sept 14	@ Den	W	PS															
Sept 20	Jax	W	PS															
Sept 27	@ Min	W	PS															
Oct 13	Buf	W	PS															
Oct 18	Hou	W	PS															
Oct 25	Pit	L	PS															
Nov 1	@ Cin	L	PS															
Nov 8	Chi	W	р	0	0	0	0.0	0.0	1	0	0	0	0	0	0	0	0	0
Nov 12	Ind	L	р	0	0	0	0.0	0.0	0	0	0	0	0	1	0	0	0	0
Nov 22	@ Bal	W	р	1	0	1	0.0	0.0	0	0	0	0	0	0	0	0	0	0
Nov 29	@ Ind	W	р	1	1	0	0.0	0.0	1	0	0	0	0	0	0	0	0	0

SIVE	: G/		12	БТ		74		E										
Dec 6 Dec 13	Cle @ Jax	L WS	p US	0	0	0	0.0	0.0	0	0	0	0	0	0	0	0	0	0
Dec 20	Det	W	р	1	1	0	0.0	0.0	0	1	0	0	0	0	0	0	0	0
Dec 27 Jan 3	@ GB @ Hou	L W	S R/C	2	0	2	0.0	0.0	0	0	0	0	0	0	0	0	0	0
Totals	Ŭ	11-5	7/1	5	2	3	0.0	0.0	2	1	0	0	0	1	0	0	0	0

## TEAIR TART'S NFL STATISTICS

REGU	LAR SEASON	I		ТАС	KLES						INT	ERCE	ΡΤΙΟ	NS		FUN	IBLE	s	
Year	Team	GP	GS	Tot	Solo	Asst	Sk	Yds	QBP	TFL	No	Yds	Lg	TD	PD	FF	FR	Yds	SpT
2020	Tennessee	7	1	5	2	3	0.0	0.0	2	1	0	0	Ō	0	1	0	0	0	0
NFL To	otals	7	1	5	2	3	0.0	0.0	2	1	0	0	0	0	1	0	0	0	0

#### Single-Game Highs

Tackles - 2 at Green Bay (12/27/20) Tackles For Loss - 1 vs. Detroit (12/20/20)

Quarterback Pressures - 1 (Twice, last at Indianapolis 11/29/20) Passes Defensed - 1 vs. Indianapolis (11/12/20)



VACCARO

SAFETY = 6'0" = 214 LBS = COLLEGE: TEXAS ACQUIRED: FREE AGENT - 2018 = NFL EXPERIENCE (NFL/TITANS): 8/3 HOMETOWN: BROWNWOOD, TEXAS GAMES PLAYED/GAMES STARTED: 110/109 (PLAYOFFS: 3/3)

**PRO:** The Titans signed free agent Kenny Vaccaro during the 2018 training camp after then-starter Johnathan Cyprien suffered a season-ending injury during practice, and re-signed him to a multi-year contract during the 2019 offseason. The former 2013 first-round pick arrived in Nashville after five years as a starter with the New Orleans Saints. In 97 career games with 96 starts during his first seven seasons, the University of Texas product totaled 656 tackles, 10 interceptions, 10.5 sacks, five forced fumbles and three fumble recoveries. The Brownwood, Texas, native has recorded three seasons with at least 100 tackles including 2019.

#### **CAREER HIGHLIGHTS:**

• In 2019, he recorded his third season with at least 100 tackles. His 104 tackles in 2019 marked the third-best total of his career, and ranked fourth on the team. Vaccaro made his postseason debut in 2019 and started all three games where he totaled 19 tackles and one interception.

• Vaccaro posted an interception in his first game as a Titan in 2018.

 In 2017, he registered a career-best three interceptions while with New Orleans.

 In 2015, Vaccaro started all 16 games for the first time and set careerhighs with 136 tackles, three sacks, two forced fumbles and his first career fumble recovery.

• In 2014, he posted his first season with at least 100 tackles (113).

• In 2013, Vaccaro was named to the PFWA All-Rookie team after collecting 93 tackles, a sack, an interception, six passes defensed and a forced fumble.

#### TITANS TIDBITS:

 Vaccaro traveled to Kenya during the 2016 offseason with former Texas and Saints teammate Alex Okafor and is involved in community and fundraising efforts to construct a school in the region.

• Vaccaro's uncle, A.J. Johnson, played for the Washington Redskins (1989-94), helping them to Super Bowl XXVI win before spending a season with the San Diego Chargers (1995).

• Vaccaro founded the Kenny Vaccaro Foundation to provide economicallychallenged students with literacy and education resources so that they can achieve academic excellence, develop confident personal skills, and make positive decisions to avoid high risk behavior.

#### CAREER TRANSACTIONS:

The Brownwood, Texas, native was originally selected by the New Orleans Saints in the first round (15th overall) of the 2013 NFL Draft.
Signed by the Titans as a free agent on Aug. 4, 2018.

#### SEASON RECAPS:

**2020 (13/13 - Tennessee):** Finished fourth on the team with 83 tackles. Has led or tied for the team lead in tackles twice in 2020 (vs. JAX, at IND). Has tied for the team lead in passes defensed three times in 2019 (at DEN, vs. JAX, vs. HOU). Has tied for the team lead in sacks once in 2020 (vs. JAX). Has tied for the team lead in quarterback pressures twice in 2020 (vs. JAX, at CIN).

• At Denver (9/14), started at safety and finished second on the squad with six tackles, including a stop for loss and a pass defensed. Stuffed Melvin Gordon III for a two-yard loss on a short pass in the third quarter. Halted a Broncos' drive by breaking up a pass intended for Jerry Jeudy on third-and-14 in the third quarter. Stonewalled Royce Freeman for no gain on a rush off left tackle in the fourth quarter.

• Against Jacksonville (9/20), started at safety and tied for the team lead with 11 tackles, including a sack, two tackles for loss, two quarterback pressures and two passes defensed. Defended a pass intended for Tyler

Eifert in the end zone late in the second stanza. Sacked Gardner Minshew II for a four-yard loss in the final quarter. Broke up a pass intended for Eifert in the final stanza.

• At Minnesota (9/27), started at safety in his 100th career regular season game and registered five tackles.

• Against Buffalo (10/13), made his 100th regular season start at safety and tallied four tackles, including a stop for loss. Stonewalled Devin Singletary for a two-yard loss on a rush up the middle in the opening stanza.

• Against Houston (10/18), started at safety and produced eight tackles, a pass defensed and a quarterback pressure. Halted a Texans' drive by breaking up a pass intended to Darren Fells on third-and-four in the first quarter. Combined with Jayon Brown to stuff Johnson for no gain on a rush up the middle in the fourth quarter.

• Against Pittsburgh (10/25), started at safety and registered four tackles.

• At Cincinnati (11/1), started at safety and posted four tackles and a quarterback pressure.

• Against Chicago (11/8), started at safety and tallied six tackles.

• Against Indianapolis (11/12), started at safety and collected eight tackles. Teamed with Kevin Byard to stuff Jonathan Taylor for no gain on a rush off left guard in the third quarter.

• At Baltimore (11/22), was inactive.

• At Indianapolis (11/29), started at safety and led the team with nine tackles.

Against Cleveland (12/6), started at safety and tallied six tackles and a fumble recovery and a pass defensed. Broke up a pass intended for Jarvis Landry in the opening stanza. Combined with Amani Hooker to stuff Kareem Hunt for no gain on a third-and-10 reception in the fourth quarter. Set up the Titans' final touchdown by scooping up a Baker Mayfield fumble and rumbling 53 yards to the Browns' 13-yard line late in the fourth quarter.
At Jacksonville (12/13), was inactive.

Against Detroit (12/10), was inactive.

• At Green Bay (12/27), returned to the lineup as a starter at safety and registered five tackles, including two stops for loss. Stuffed Tavon Austin for a one-yard loss on a short pass in the left flat in the first quarter. Stonewalled Aaron Jones for a three-yard loss on a rush off left end in the second stanza.

• At Houston (1/3), started at safety and notched seven tackles in the Titans' division-clinching victory.

**2019** (16/16, 3/3 - Tennessee): Started all 16 games at safety and ranked fourth on the team with 104 tackles. Also posted an interception, a sack, a quarterback pressure, a stop for loss, five passes defensed and seven special teams stops. Started all three postseason contests and registered 19 tackles, an interception, a stop for loss and two passes defensed. Led the team in tackles three times in 2019 (at CLE, vs. HOU, at HOU). Led the team in passes defensed once in 2019 (vs. HOU). Tied for the team lead in sacks once in 2019 (vs. JAX). Led or tied for the team lead in special teams tackles four times in 2019 (at CLE, vs. KC, at OAK).

• At Cleveland (9/8), started at safety and collected a team-best 13 tackles. Led the team with two special teams tackles on coverage units. Stonewalled Nick Chubb for a one-yard loss on a short pass in the third quarter.

• At Atlanta (9/29), started at safety and registered six tackles, including a stop for loss. Teamed with Jurrell Casey to stuff Devonta Freeman for a one-yard loss on a fourth-and-one rush in the second quarter.

• Against Tampa Bay (10/27), started at safety and tallied seven tackles and a pass defensed. Ended a Tampa Bay drive by breaking up a thirdand-seven pass intended for Cameron Brate in the first quarter. Halted a Buccaneers' drive by teaming with Jurrell Casey to stonewall Peyton Barber for a one-yard loss on a fourth-and-one rush up the middle late in the fourth quarter.

 Against Kansas City (11/10), started at safety and registered nine tackles and a pass defensed. Broke up a deep pass intended for Tyreek Hill on the first play from scrimmage. Collected a special teams tackle on coverage units.

• Against Jacksonville (11/24), started at safety and notched six tackles, including a sack. Collected a special teams tackle on coverage units. Dropped Nick Foles for a six-yard sack in the fourth quarter.

• Against Houston (12/15), started at safety and led the team with 13 tackles and two passes defensed, including an interception. Halted a potential Texans' scoring drive by intercepting a pass intended for Duke Johnson at the goalline in the first quarter. Broke up a pass intended for Darren Fells in the first quarter.

• At Houston (12/29), started at safety and led the team with nine tackles. Teamed with Harold Landry to stuff Taiwan Jones for no gain on a rush off right end in the third quarter.

• At New England (1/4), started at safety in his first career playoff contest and posted seven tackles, including a stop for loss and a pass defensed. Shot through the line and stonewalled Sony Michel for a one-yard loss on a rush up the middle late in the first quarter. Combined with Logan Ryan to stop Michel for a two-yard loss on a rush off left end in the second quarter. Made a leaping deflection of a deep pass intended Mohamed Sanu Sr. in the second quarter.

• At Baltimore (1/11), started at safety and recorded seven tackles and an interception. Ended a potential Ravens' scoring drive by intercepting a Lamar Jackson pass intended for Miles Boykin on third-and-five late in the third quarter.

• At Kansas City (1/19), started at safety and registered five tackles.

**2018 (13/13 - Tennessee):** Started 13 games at safety in his first season with the Titans and collected 70 tackles, two sacks, an interception, three quarterback pressures, four tackles for loss and five passes defensed. Was inactive for three games. Tied for the team lead in sacks twice in 2018 (at JAX, at HOU). Tied for the team lead in passes defensed three times in 2018 (at MIA, vs. NYJ, vs. JAX). Tied for the team lead in quarterback pressures once in 2018 (vs. NYJ).

• At Miami (9/9), started at safety in his Titans debut and collected five tackles and an interception. Intercepted a Ryan Tannehill pass intended for Jakeem Grant on third-and-15 in the fourth quarter.

• Against Houston (9/16), started at safety and finished second on the squad with nine tackles.

At Jacksonville (9/23), started at safety and posted six tackles, including a sack. Dropped Blake Bortles for a two-yard sack early in the final quarter.
At Dallas (11/5), returned to the lineup as a starter at safety and posted eight tackles, including a stop for loss. Combined with Kamalei Correa to stop Ezekiel Elliott for a two-yard loss on a rush off left end in the first quarter.

• Against New England (11/11), started at safety and notched six tackles, including a stop for loss. Stonewalled James White for a three-yard loss on a short pass on the Patriots first play from scrimmage.

• At Indianapolis (11/18), started at safety and collected seven tackles, including a stop for loss. Stuffed Chester Rogers for a two-yard loss on a short pass in the fourth quarter.

• At Houston (11/26), started at safety and recorded eight tackles, including a sack. Dropped Deshaun Watson for a sack in the first quarter.

• Against Jacksonville (12/6), started at safety and amassed five tackles, including a stop for loss and two passes defensed. Teamed with Jurrell Casey to stuff Leonard Fournette for no gain on a rush off right guard in the first stanza. Broke up a pass intended for Donte Moncrief in the third quarter.

• At N.Y. Giants (12/16), started at safety and collected a tackle before leaving the game early in the first quarter with an injury.

• Against Indianapolis (12/30), started at safety and registered nine tackles and a pass defensed. Ended a Colts' drive by breaking up a third-and-two pass intended for T.Y. Hilton in the third quarter. Stonewalled Marlon Mack for no gain on a rush up the middle in the final stanza.

**2017 (12/12 - New Orleans):** Started 12 games at safety and notched 60 tackles (48 solo), three interceptions for 41 yards, two sacks, seven passes defensed and a fumble recovery. Was inactive for two games. Placed on injured reserve on Dec. 22.

• At Carolina (9/24), started at strong safety and had six tackles, a 30-yard interception return and two passes defensed, including one tipped ball that was picked up by Marcus Williams for an interception.

• Against Detroit (10/15), started at strong safety and had four tackles, an interception, a career-high three passes defensed and a fumble recovery in the end zone for his first career defensive touchdown.

• At Green Bay (10/22), started at strong safety and had four tackles (two solo), one fourth quarter interception to seal the victory and one pass defensed for a defense that surrendered only 79 net yards passing.

• Against Chicago (10/29), started at strong safety and had a team-high nine tackles, a split sack and one pass defensed on a fourth down play in the fourth quarter.

• Against Carolina (12/3), started at strong safety and had three solo tackles and one sack for a three-yard loss.

**2016 (11/11 - New Orleans):** Started 11 games and posted 80 tackles (56 solo), one sack, two interceptions, six passes defensed, two forced fumbles, a fumble recovery and a special teams stop.

• Against Oakland (9/11), recorded seven tackles (six solo), including a stop for loss, a career-high two passes defensed and one special teams stop.

• At N.Y. Giants (9/18), recorded 10 tackles (seven solo) and a forced fumble.

• At San Francisco (11/6), had team-high 11 tackles (eight solo), a forced fumble and a fumble recovery.

• Against Denver (11/13), had nine tackles (seven solo), one sack, one interception and two passes defensed to tie a career-high.

• Against Los Angeles (11/27), recorded six tackles (four solo), one interception and one pass defensed.

**2015** (16/16 - New Orleans): Started all 16 games for first time and posted 136 tackles (87 solo), three sacks, five passes defensed, two forced fumbles and his first career fumble recovery. Set career-highs in tackles, solo stops, sacks, forced fumbles and recoveries. One of five players on defense to start each game.

• At Indianapolis (10/25), posted seven tackles (six solo), his first sack of the season and a pass defensed.

• At Houston (11/29), posted a career-high-tying, game-high and team-high 16 tackles, including a career-high 12 solo stops, one forced fumble and one pass defensed.

• Against Carolina (12/6), recorded a team-high 15 tackles (seven solo) and made the first fumble recovery of his career.

• Against Jacksonville (12/27), started and had seven tackles (four solo), a career-high two sacks and picked off a two-point conversion attempt by Blake Bortles.

**2014 (15/14 - New Orleans):** Played in 15 games with 14 starts and ranked second on the team with 113 tackles (63 solo), one sack, two interceptions, five passes defensed and two special teams stops. Was inactive for the season finale at Tampa Bay.

• At Cleveland (9/14), recorded team-high 11 tackles (seven solo).

• At Dallas (9/28), recorded six tackles (five solo) and a sack.

• At Detroit (10/19), registered 10 tackles, a 45-yard interception return and a pass defensed.

• Against Green Bay (10/26), posted a career-high and team-best 16 tackles.

• At Pittsburgh (11/30), made six tackles (four solo), a second quarter interception of Ben Roethlisberger and one pass defensed.

**2013 (14/14 - New Orleans):** Started all 14 games he appeared in, finishing with 93 tackles (60 solo), a sack, an interception, six passes defensed, a forced fumble and three special teams stops. Suffered a season-ending ankle injury in week 16 that placed him on injured reserve on Dec. 25. Missed the Week 11 contest against San Francisco with an injury.

• Against Atlanta (9/8), started and appeared in his first NFL contest at nickel cornerback and posted seven tackles (five solo) and a pass defensed that led to a game-clinching interception by Roman Harper in the season opener.

• Against Arizona (9/22), started at safety and recorded six stops (five solo) and an interception returned for 29 yards while also contributing a special teams tackle.

• At Chicago (10/6), totaled six solo tackles, a pass defensed and firstcareer sack for a loss of eight yards.

• At Atlanta (11/21), earned a then career-high 10 stops (five solo) while adding a pass defensed.

• At Seattle (12/2), started and racked up seven tackles (five solo) and a forced fumble while also posting a special teams stop.

#### COLLEGE:

• Appeared in 51 games with 32 starts at Texas and totaled 264 tackles (162 solo), two sacks, 16 tackles for loss, five interceptions for 19 yards in returns, 21 passes defensed, four forced fumbles, a fumble recovery, two blocked punts and 14 special teams tackles (10 solo).

• Earned first-team All-American honors as a senior and All-Big 12 firstteam recognition from league coaches in his final two years. Played four different positions including both safety spots.

 As a senior (2012), started all 13 games at free safety as a team captain and totaled a team-leading and career-high 107 tackles (60 solo), including four stops for a loss, two interceptions for 19 yards in returns, five passes defensed, two forced fumbles and one fumble recovery.

• As a junior (2011), started all 13 contests at strong safety and totaled 82 tackles (47 solo), two sacks for minus 16 yards, eight stops for a loss, eight passes defensed and two interceptions. Helped Longhorns lead Big 12 and rank sixth in nation in rushing defense (92.2 ypg.) and 11th in total defense (306.1 ypg.).

• As a sophomore (2010), appeared in all 12 games on defense and special teams and finished fifth on the team with 56 tackles (42 solo), also adding four stops for minus 22 yards, eight passes defensed, one interception and a forced fumble, also contributing five tackles (four solo) and a blocked punt on special teams. Helped Longhorns rank sixth in nation in total defense (300.2 ypg.) and pass defense (161.6 ypg.).

• As a freshman (2009), appeared in all 13 games on defense and special teams and recorded 19 tackles (13 solo), one forced fumble, nine special teams stops and one blocked punt.

· Majored in physical culture and sports studies at Texas.

#### **PERSONAL:**

• Attended Brownwood (Texas) High School before transferring to Early (Texas) High School for his senior campaign.

• Played six different positions while totaling 235 tackles and five interceptions in three years, also seeing action on offense at wide receiver and running back.

Earned both All-State and All-District first-team honors at defensive back.

- Also played basketball for three years.
- His younger brother, Kevin, also played football at Texas.
- Vaccaro received the Jim Finks Good Guy Award in 2014 for his cooperation with the New Orleans media.
- Follow Vaccaro on Twitter at @KennyVaccaro4.
- · Follow Vaccaro on Instagram at @kennyvaccaro.
- Born Kenneth Dwayne Vaccaro on Feb. 15, 1991 in Brownwood, Texas.

## KENNY VACCARO'S GAME-BY-GAME

2013 New Orleans Saints           Date         Opp         W/L         P/S         Tot Solo Asst         Sk         -Yds         QBP         TFL         Int - Yds         TD         PD         FF         FR-Yds         SpT           Sept 8         Atil         W         S         7         5         2         0.0         0.0         NA         NA         0         0         0         0         0         NA         Sept 8         Atil         W         S         7         5         2         0.0         0.0         NA         NA         0         0         0         0         0         N         NA         Sept 30         Mia         W         S         6         5         1         0.0         0.0         NA         NA         0         0         0         0         0         N         NA           Sept 30         Mia         W         S         6         6         0         1.0         8.0         NA         NA         0         0         0         0         N         NA           Oct 13         @ NE         L         S         8         4         0.0         0.0         NA	2017 New Orleans Saints           Date         Opp         W/L         P/S         Tot Solo Asst         Sk         -Yds         QBP         TFL         Int - Yds -TD         PD         FF         FR-Yds         SpT           Sept11         @ Min         L         S         6         5         1         0.0         0.0         NA         NA         0         0         0         0         0         NA         Sept11         @ Car         W         S         6         4         2         0.0         0.0         NA         NA         0         0         0         0         0         0         NA           Sept17         NE         L         S         5         5         0         0.0         0.0         NA         NA         0         0         0         0         NA           Sept14         @ Mia         W         S         4         4         0         0.0         0.0         NA         NA         1         10         0         0         0         0         NA         NA           Oct15         Det         W         S         9         6         3         0.5
Dec 15         @ StL         L         S         7         3         4         0.0         0.0         NA         NA         0         0         0         0         0         NA           Dec 15         @ StL         L         S         7         3         4         0.0         0.0         NA         NA         0         0         0         0         NA           Dec 22         @ Car         L         S         3         2         1         0.0         NA         NA         0         0         0         0         NA	Dec 17         NYJ         W         S         10         8         2         0.0         NA         NA         0         0         0         0         NA           Dec 17         NYJ         W         S         10         8         2         0.0         NA         NA         0         0         0         0         NA           Dec 24         Atl         Placed on injured reserve on Dec. 22, 2017         2         2         2         10
Dec 29         TB         Placed on injured reserve on Dec.25, 2013           Totals         10-5         14/14         93         60         33         1.0         8.0         NA         NA         1         29         0         6         1         0         0         3	Totals 10-4 12/12 60 48 12 1.5 7.5 NA NA 3 41 0 7 0 1 0 0
2014 New Orleans Saints Date One Will Dife Tat Sale Acat Sk. Via ORD TEL Jat Via TD DD EF ED Via Sat	2018 Tennessee Titans Date Opp W/L P/S Tot Solo Asst Sk - Yds QBP TFL Int - Yds -TD PD FF FR - Yds SpT
Date         Opp         W/L         P/S         Tot Solo Asst         Sk         -Yds         QBP         TFL         Int-Yds         TD         PD         FF         FR-Yds         SpT           Sept 7         @ Atl         L         S         8         6         2         0.0         0.0         NA         NA         0         0         0         0         0         0         NA           Sept 7         @ Atl         L         S         8         6         2         0.0         0.0         NA         NA         0         0         0         0         0         NA           Sept 14         @ Cle         L         S         11         7         4         0.0         0.0         NA         NA         0         0         0         0         NA           Sept 21         Min         W         S         5         2         3         0.0         0.0         NA         NA         0         0         0         0         NA           Sept 28         @ Dal         L         S         6         5         1         1.0         7.0         NA         NA         0         0         <	Sept 9         @ Mia         L         S         5         4         1         0.0         0         0         1         0 <t< th=""></t<>
Oct 26         GB         W         S         16         8         8         0.0         0.0         NA         NA         0	Nov 5         @ Dal         W         S         8         4         4         0.0         0.0         1         0         <
Dec 21         Atil         L         S         4         2         2         0.0         NA         NA         0         0         0         0         0         0         NA           Dec 28         @ TB         W         IA         A         Totals         7-9         15/14         113         63         50         1.0         7.0         NA         NA         2         45         0         4         0         0         2	Dec 30         Ind         L         S         9         7         2         0.0         0         0         0         1         0
2015 New Orleans Saints	2019 Tennessee Titans Date Opp W/L P/S Tot Solo Asst Sk - Yds QBP TFL Int - Yds -TD PD FF FR - Yds SpT
Date         Opp         W/L         P/S         Tot Solo Asst         Sk         -Yds         OBP         TFL         Int - Yds - TD         PD         FF         FR - Yds         SpT           Sept 13         @ Ari         L         S         3         2         1         0.0         0.0         NA         NA         0         0         0         1         0         0         0         NA           Sept 20         TB         L         S         10         6         4         0.0         0.0         NA         NA         0         0         0         0         0         NA           Sept 20         TB         L         S         10         6         4         0.0         0.0         NA         NA         0         0         0         0         NA           Act 4         Dal         W         S         4         3         1         0.0         0.0         NA         NA         0         0         0         0         0         NA         NA           Ct11         @Phi         L         S         12         9         3         0.0         0.0         NA         NA	Sept8         @ Cle         W         S         13         7         6         0.0         0.0         0
Jan 3 @ Atl W S 5 4 1 0.0 0.0 NA NA 0 0 0 0 1 0 0 NA Totals 7-9 16/16 136 87 49 3.0 36.0 NA NA 0 0 0 5 2 1 0 0	Dec 29         @ Hou         W         S         9         7         2         0.0         0 <t< th=""></t<>
Jan 3 @ Ati W S 5 4 1 0.0 0.0 NA NA 0 0 0 0 1 0 0 NA	Totals 9-7 16/16 104 62 42 1.0 6.0 1 1 1 2 0 5 0 0 0 7 Playoffs

## **KENNY VACCARO'S NFL STATISTICS**

REGU	LAR SEASON			ТАС	KLES						INT	ERCE	ρτιοι	NS		FUN	BLE	S	
Year	Team	GP	GS	Tot	Solo	Asst	Sk	Yds	QBP	TFL	No	Yds	Lg	TD	PD	FF	FR	Yds	SpT
2013	New Orleans	14	14	93	60	33	1.0	8.0	NA	NA	1	29	29	0	6	1	0	0	3
2014	New Orleans	15	14	113	63	50	1.0	7.0	NA	NA	2	45	45	0	5	0	0	0	2
2015	New Orleans	16	16	136	87	49	3.0	36.0	NA	NA	0	0	0	0	5	2	1	0	0
2016	New Orleans	11	11	80	56	24	1.0	1.0	NA	NA	2	30	30	0	6	2	1	0	1
2017	New Orleans	12	12	60	48	12	1.5	7.5	NA	NA	3	41	30	0	7	0	1	0	0
2018	Tennessee	13	13	70	45	25	2.0	2.0	3	4	1	0	0	0	5	0	0	0	0
2019	Tennessee	16	16	104	62	42	1.0	6.0	1	1	1	2	2	0	5	0	0	0	7
2020	Tennessee	13	13	83	62	21	1.0	4.0	4	6	0	0	0	0	5	0	1	53	0
NFL To	otals	110	109	739	483	256	11.5	71.5	8	11	10	147	45	0	44	5	4	61	13

PLAY	OFFS			TAC	KLES						INT	ERCE	ΡΤΙΟ	NS		FUN	BLE	S	
Year	Team	GP	GS	Tot	Solo	Asst	Sk	Yds	QBP	TFL	No	Yds	Lg	TD	PD	FF	FR	Yds	SpT
2013	New Orleans	0	0	0	0	0	0.0	0.0	NA	NA	0	0	0	0	0	0	0	0	0
2017	New Orleans	0	0	0	0	0	0.0	0.0	NA	NA	0	0	0	0	0	0	0	0	0
2019	Tennessee	3	3	19	11	8	0.0	0.0	0	1	1	3	3	0	2	0	0	0	0
Playof	f Totals	3	3	19	11	8	0.0	0.0	0	1	1	3	3	0	2	0	0	0	0

#### Single-Game Highs


Tackles - 16 (Twice, last at Houston 11/29/15) Interceptions - 1 (10 times, last vs. Houston 12/15/19) Interception Long - 45 at Detroit (10/19/14) Sacks - 2 vs. Jacksonville (12/27/15) Passes Defensed - 3 vs. Detroit (10/15/17) Forced Fumble - 1 (Five times, last at San Francisco 11/6/16) Fumble Recovery - 1 (Four times, last vs. Cleveland 12/6/20) Special Teams Tackles - 2 (Twice, last at Cleveland (9/8/19)

#### **Playoff Single-Game Highs**

Tackles - 7 (Twice, last at Baltimore 1/11/20) Interceptions - 1 at Baltimore (1/11/20) Passes Defensed - 1 (Twice, last at Baltimore 1/11/20) Tackles For Loss - 1 at New England (1/4/20)

#### **Additional Statistics**

Touchdowns - 1, fumble recovery in the end zone vs. Detroit (10/15/17)



WESTBROOK-IKHINE

WIDE RECEIVER = 6'2" = 211 LBS = COLLEGE: INDIANA ACQUIRED: FREE AGENT - 2020 = NFL EXPERIENCE (NFL/TITANS): ROOKIE HOMETOWN: LAKE MARY, FLA. GAMES PLAYED/GAMES STARTED: 14/1 (PLAYOFFS: 0/0)

**PRO:** The Titans signed Nick Westbrook-Ikhine as a rookie free agent following the 2020 NFL Draft. The 6-foot-2-inch, 211-pounder appeared in 52 games with 36 starts and totaled 144 receptions for 2,226 yards with 16 touchdowns over four seasons at Indiana. The Lake Mary, Fla., native ranked sixth in school history in catches, seventh in yardage and touchdowns, and tied for seventh in 100-yard receiving games (six), and became the seventh Hoosier to reach 125 receptions and 2,000 yards.

#### **CAREER TRANSACTIONS:**

• The Lake Mary, Fla., native was signed by the Titans as a rookie free agent on May 7, 2020.

- Waived by the Titans on Sept. 5, 2020 and signed to the practice squad a day later.
- Activated from the practice squad to the active roster standard elevation on Sept. 14, 2020.
- Signed by the Titans from the practice squad to the active roster on Sept. 16, 2020.

#### **SEASON RECAPS:**

**2020 (14/1):** Has tied for the team lead in special teams tackles once in 2020 (at HOU). Made his NFL debut against Jacksonville (9/20/20). Made his first career start against Houston (10/18/20).

• At Denver (9/14), was inactive.

 Against Jacksonville (9/20), played as a reserve on special teams and at wide receiver in his first NFL contest.

• At Minnesota (9/27), saw action as a reserve at wide receiver and on special teams.

 Against Buffalo (10/13), played significant snaps as a reserve at wide receiver and notched his first career NFL reception for seven yards.

• Against Houston (10/18), made his first career start at wide receiver and hauled in a two-point conversion in the fourth quarter. Increased the Titans' lead to 29-23 with a two-point conversion grab in the back of the endzone in the fourth quarter.

• Against Pittsburgh (10/25), played as a reserve on special teams.

 At Cincinnati (11/1), saw action as a reserve on special teams and limited snaps at wide receiver.

Against Chicago (11/8), played as a reserve on special teams and at wide receiver.

• Against Indianapolis (11/12), saw action as a reserve at wide receiver and on special teams.

• At Baltimore (11/22), played as a reserve on special teams and caught one pass from Logan Woodside for seven yards on a fake punt in the second quarter.

• At Indianapolis (11/29), saw action as a reserve on special teams.

• Against Cleveland (12/6), was inactive.

• At Jacksonville (12/13), saw action as a reserve at wide receiver and on special teams.

• Against Detroit (12/20), played as a reserve on special teams. Notched a tackle on defense and a special teams stop on coverage units. Raced down the field as a gunner and stonewalled Jamal Agnew for a one-yard loss on a punt return in the third quarter. Sniffed out a fake punt and stuffed C.J. Moore one yard short of the first down in the fourth quarter.

• At Green Bay (12/27), saw action as a reserve at wide receiver and on special teams. Hauled in one pass for 19 yards.

• At Houston (1/3), played as a reserve at wide receiver and on special teams in the Titans' division-clinching victory. Notched a special teams tackle on coverage units.

• Appeared 52 games with 36 starts and totaled 144 receptions for 2,226 yards with 16 touchdowns over four seasons at Indiana. Ranked sixth in school history in catches, seventh in yardage and touchdowns, and tied for seventh in 100-yard receiving games (six). Became the seventh Hoosier to reach 125 receptions and 2,000 yards.

• As a senior (2019), appeared in all 13 games and made 12 starts. Caught 42 passes for 572 yards and a team-high five touchdowns. Named as a William V. Campbell Trophy semifinalist.

• Against Ball State (8/31), made three receptions for 103 yards including a 75-yard touchdown.

• As a redshirt junior (2018), started all 12 games and made 42 catches for a team-leading 590 yards and four touchdowns. Named to the Biletnikoff Award Watch List.

• At Ohio State (10/6), caught five passes for 109 yards and one touchdown.

• As a junior (2017), received a medical redshirt after suffering a seasonending injury in the season opener.

• As a sophomore (2016), saw action in all 13 games and made 12 starts. Made 54 receptions for 995 yards and six touchdowns, all of which were career-high marks. His 995 yards led the team and ranked seventh on Indiana's single-season list.

• At Northwestern (10/22), made 10 catches for 126 yards and added a three-yard rushing touchdown.

• As a freshman (2015), appeared in all 13 games and made six receptions for 69 yards and one touchdown.

• Graduated in December 2019 with a business marketing degree from Indiana.

#### **PERSONAL:**

• Attended Lake Mary (Fla.) High School where he was named first team all-state, all-district and All-Central Florida as a senior after he recorded 84 receptions for 1,853 yards and 21 touchdowns.

- · Caught 52 passes for 826 yards and 13 scores as a junior.
- Also lettered in track and field and lacrosse.
- Son of Amy and Jeff Nickel.

• Follow Westbrook-Ikhine on Twitter @nick\_west15 and on Instagram @nickwestbrook15.

Born Nicholas Westbrook-Ikhine on March 21, 1997 in Lake Mary, Fla.

## NICK WESTBROOK-IKHINE'S GAME-BY-GAME

2020 Ten	nesse	e Titans			RE	CEIVING			
Date		Opp.	W/L	P/S	No	Yds	Avg	Lg	TD
Sept 14	@	Den	W	IA					
Sept 20	-	Jax	W	р	0	0	-	0	0
Sept 27	@	Min	W	р	0	0	-	0	0
Oct 13	-	Buf	W	р	1	7	7.0	7	0
Oct 18		Hou	W	S	0	0	-	0	0
Oct 25		Pit	L	р	0	0	-	0	0
Nov 1	@	Cin	L	p	0	0	-	0	0
Nov 8	-	Chi	W	р	0	0	-	0	0
Nov 12		Ind	L	p	0	0	-	0	0

INER	50		1-9-5	T-GA					
Nov 22	@	Bal	W	р	1	7	7.0	7	0
Nov 29	@	Ind	W	p	0	0	-	0	0
Dec 6		Cle	L	IA					
Dec 13	@	Jax	W	р	0	0	-	0	0
Dec 20		Det	W	р	0	0	-	0	0
Dec 27	@	GB	L	р	1	19	19.0	19	0
Jan 3	0	Hou	W	р	0	0	-	0	0
Totals			11-5	14/1	3	33	11.0	19	0

## NICK WESTBROOK-IKHINE'S NFL STATISTICS


REGU	LAR SEASON				REC	EIVING				RUSH	ING			
Year	Team	GP	GS	No	Yds	Avg	Lg	TD	Att	Yds	Avg	Lg	TD	
2020	Tennessee	14	1	3	33	11.0	19	0	0	0	-	Ō	0	
NFL T			1	3	33	11.0	19	0	0	0	-	0	0	

#### Single-Game Highs

Receptions - 1 (Three times, last at Green Bay 12/27/20) Receiving Yards - 19 at Green Bay (12/27/20) Long Reception - 19 at Green Bay (12/27/20)

## Additional Career Statistics

Tackles - 1 (2020) Special Teams Tackles - 2 (2020) Misc. Tackles - 1 (2020) Two-Point Conversions - 1 reception (2020)



WOODSIDE

QUARTERBACK = 6'1" = 213 LBS = COLLEGE: TOLEDO ACQUIRED: FREE AGENT - 2018 = NFL EXPERIENCE (NFL/TITANS): 1/1 HOMETOWN: FRANKFORT, KY. GAMES PLAYED/GAMES STARTED: 6/0 (PLAYOFFS: 0/0)

**PRO:** Quarterback Logan Woodside spent the first three weeks of the 2018 season with the Titans on the practice squad, and he re-signed with the club during the 2019 offseason following a stint with the Alliance of American Football League's San Antonio Commanders. The 6-foot-1 inch, 213-pounder was originally drafted by the Cincinnati Bengals in the seventh round (249th overall) of the 2018 NFL Draft. A native of Frankfort, Ky., he established program records at Toledo in passing yards (10,514), touchdowns (93), passing efficiency (162.87) and 300-yard games (17) during a four-year career. His 93 touchdown passes ranks fifth all-time in MAC history.

#### CAREER HIGHLIGHTS:

• Holds Toledo's records for passing yards (10,514), touchdowns (93), passing efficiency (162.87) and 300-yard games (17). Tied for fourth in completion percentage (65.1%).

• As a senior (2017), Woodside was named MAC Offensive Player of the Year and first-team All-MAC. He led the MAC in completion percentage (64.2), passing efficiency (162.2), touchdown passes (28), yards per completion (14.7) and yards per attempts (9.45).

#### **TITANS TIDBITS:**

- In his free time, he enjoys playing golf and fishing in his home state of Kentucky.
- His hometown of Frankfort, Ky., is a three-hour drive from Nashville.

• During the 2019 offseason, Woodside played for the Alliance of American Football League's San Antonio Commanders. In seven AAF games, he completed 116 of 201 passes for 1,385 yards and seven touchdowns.

#### CAREER TRANSACTIONS:

• The Frankfort, Ky., native was originally selected by the Cincinnati Bengals in the seventh round (249th overall) of the 2018 NFL Draft.

- Waived by the Bengals on Sept. 1, 2018.
- Signed by the Titans to the practice squad on Sept. 3, 2018.
- Released by the Titans from the practice squad on Sept. 25, 2018.
- · Re-signed by the Titans on April 8, 2019.
- Waived by the Titans on Aug. 31, 2019, and signed to the team's practice squad a day later.
- Placed on practice squad injured on Sept. 12, 2019.
- Signed by the Titans to a future's contract on Jan. 20, 2020.

#### **SEASON RECAPS:**

**2020 (6/0):** Appeared in his first career NFL contest against Indianapolis (11/12/20).

- At Denver (9/14), did not play as the backup quarterback.
- Against Jacksonville (9/20), did not play as the backup quarterback.
- At Minnesota (9/27), did not play as the backup guarterback.
- Against Buffalo (10/13), did not play as the backup quarterback.
- Against Houston (10/18), did not see action as the backup quarterback.
- Against Pittsburgh (10/25), did not play as the backup quarterback.
- At Cincinnati (11/1), did not play as the backup quarterback.
- Against Chicago (11/8), did not play as the backup quarterback.

• Against Indianapolis (11/12), made his NFL debut as a reserve late in the fourth quarter but did not attempt a pass.

- At Baltimore (11/22), completed his first career pass on a fake punt with
- a seven-yard connection to Nick Westbrook-Ikhine in the second quarter. • At Indianapolis (11/29), entered the game as a reserve for the final series

 At indianapolis (11/29), entered the game as a reserve for the linal series and kneeled three times for minus five yards. • Against Cleveland (12/6), did not play as the backup quarterback.

• At Jacksonville (12/13), entered the game at quarterback for the final drive and rushed once for 18 yards on a third-and-one bootleg.

• Against Detroit (12/20), played as a reserve for the final series and kneeled three times for minus three yards.

• At Green Bay (12/27), entered the game for the final drive of the game and attempted two passes.

• At Houston (1/3), did not play as the backup quarterback.

**2019** (0/0, 0/0): Began the season on the practice squad and was placed on the practice squad injured list in Week 1.

#### COLLEGE:

• Appeared in 43 games over four seasons at Toledo and set program records for passing yards (10,514), touchdowns (93), passing efficiency (162.87) and 300-yard games (17). Woodside ranks fifth all-time in MAC history with 93 touchdown passes. Completed 759 of 1,166 passes for 10,514 yards and 93 touchdowns, averaging 244.5 yards per game, and also carried the ball 146 times for 88 yards and four touchdowns. Went 29-9 as a starter over four seasons.

• As a senior (2017), appeared in 14 contests and completed 264 of 411 passes for 3,882 yards with 28 touchdowns and eight interceptions. Led the MAC in completion percentage (64.2), passing efficiency (162.2), touchdowns (28), passing yards (3,882), yards per completion (14.7), and yards per attempt (9.45). Named MAC Offensive Player of the Year, earned Vern Smith Leadership Award (MAC MVP), first-team All-MAC, and named MAC West Offensive Player of the Week three times. Also named official contender for the Heisman Trophy by the Heisman Trophy Trust. Had six 300-yard passing games as a senior, including one 400-yard game against Tulsa (9/16).

• As a junior (2016), saw action in 13 games and was a first-team All-MAC selection. Completed 289 of 418 passes for 4,129 yards with 45 touchdowns and nine interceptions. His 45 touchdowns led the nation and broke the previous Toledo record of 29. Led the MAC and ranked sixth in the nation in passing yards per game (317.6), second in the MAC and fourth in the nation in completion percentage (69.1%) and threw at least three touchdown passes in 12 of 13 games. Named a Heisman Trophy contender by the Heisman Trophy Trust.

• Redshirted in 2015 and retained junior eligibility.

• As a sophomore (2014), appeared in 12 contests and completed 185 of 296 passes for 2,263 yards with 19 touchdowns and eight interceptions. Ranked fourth in the MAC in passing efficiency (142.5) and completion percentage (62.5%).

As a freshman (2013), played in four games with one start as a true freshman. Completed 21 of 41 attempts for 240 yards and one touchdown.
Graduated from Toledo in 2016 with a degree in marketing.

#### **PERSONAL:**

• Attended Franklin County (Ky.) High School and earned first-team allstate honors from MaxPreps as a senior.

• As a senior, completed 138 of 212 passes for 2,951 yards and a school record 41 touchdowns. Led his school to a 12-1 record and advanced to the third round of state playoffs. Rushed for 428 yards and nine touchdowns, and added 65.5 tackles, five interceptions and 13 passes defensed on defense.

• As a junior, threw for 2,560 yards and 29 touchdowns. Rushed for 417 yards and seven touchdowns.

• Son of Jason Woodside and Emily Cleveland.

- Has one step-brother, Tyler Cleveland.
- Born Logan Miles Woodside on Jan. 27, 1995 in Frankfort, Ky.

LOGAN WOODSIDE'S GAME-BY-GAME CONT.																						
2020 Ter	nesse	e Titans	6		PASSING											R	USHING		COMBINED RUSH + PASS			
Date		Орр	W/L	P/S	Att	Cmp	Pct	Yds Y	ds/Att	TD	Int	Lg	Sk	Lst	Rating	Att	Yds	Avg	Lg	TD	Yards	Touchdowns
Sept 14	@	Den	W	DNP																		
Sept 20		Jax	W	DNP																		
Sept 27	0	Min	W	DNP																		
Oct 13	0	Buf	W	DNP																		
Oct 18		Hou	W	DNP																		
Oct 25		Pit	L	DNP																		
Nov 1	0	Cin	L	DNP																		
Nov 8	e	Chi	W	DNP																		
Nov 12		Ind	1	p	0	0		0	-	0	0	0	0	0	-	0	0	-	0	0	0	
Nov 22	@	Bal	Ŵ	p	1	1	100.0	7	7.0	Ő	Ũ	7	Ő	Õ	95.8	Ő	Ő	-	Ő	Õ	7	
Nov 29	@	Ind	Ŵ	p	0	0	-	0	-	Ő	0 0	0	0	Ũ	-	3	-5	-1.7	-1	Ő	-5	
Dec 6	w.	Cle	ï	DNP	v	0		0		0	v	Ū	U	0			U	1.7	'	v	Ŭ	
Dec 0 Dec 13	@	Jax	Ŵ	p	0	0		0		٥	0	0	0	0	-	1	18	18.0	18	0	18	
Dec 13 Dec 20	W	Det	Ŵ		0	0		0		0	0	0	0	0		3	-3	-1.0	-1	0	-3	
Dec 20 Dec 27	0	GB	VV I	р	2	0	0.0	0	0.0	0	0	0	0	0	- 39.6		-3 0		-1	0	0	
	@			p DNP	2	0	0.0	0	0.0	0	0	0	0	0	59.0		0	-	0	0	0	
Jan 3	@	Hou	W		0	4	22.2	7	0.0	•	•	7	0	•	40.4	-	40	4.4	40	0	47	
Totals			11-5	6/0	3	1	33.3	1	2.3	0	0	1	0	0	42.4	7	10	1.4	18	0	17	

## LOGAN WOODSIDE'S NFL STATISTICS

REGL	ILAR SI	EASON				PASSI	RUSHING											
Year	Team	GP/GS	Att	Cmp	Pct	Yds	Yd/Att	TD	INT	Lg	Sk	Yds	Rat	Att	Yds	Avg	Lg	TD
2020	TEN	6/0	3	1	33.3	7	2.3	0	0	7	0	0	42.4	7	10	1.4	18	0
NFL Totals		6/0	3	1	33.3	7	2.3	0	0	7	0	0	42.4	7	10	1.4	18	0

#### Single-Game Highs

Attempts - 2 at Green Bay (12/27/20) Completions - 1 at Baltimore (11/22/20) Passing Yards - 7 at Baltimore (11/22/20) Touchdown Passes -Long Completion - 7 at Baltimore (11/22/20) Completion Percentage -Passer Rating - Rushes - 3 (Twice, last vs. Detroit 12/20/20) Rushing Yards - 18 at Jacksonville (12/13/20) Long Rush - 18 at Jacksonville (12/13/20)