# TITHIS 2014 MEDIA GUIDE





Tennessee Titans 2014 Media Guide Team Information

### **TITANS FINGERTIP INFORMATION**

### SAINT THOMAS SPORTS PARK

Tennessee Titans 460 Great Circle Rd. Nashville, TN 37228 615-565-4000 (same for training camp)



### TRAINING CAMP

· Saint Thomas Sports Park

### LP FIELD/TICKET OPERATIONS

Tennessee Titans
One Titans Way
Nashville, TN 37213
615-565-4200 (Ticket Dept.)
615-565-4300 (LP Field Administration)
(69,149 capacity)

### **TITANS' OFFICIAL WEB SITE**

www.TitansOnline.com

### **MOBILE APP**

apps.yinzcam.com/nfl/ten

### **SOCIAL MEDIA**

twitter.com/tennesseetitans facebook.com/titans instagram.com/tennesseetitans plus.google.com/+Titans foursquare.com/tennesseetitans

### **ONLINE MEDIA GUIDE**

www.TitansOnline.com/mediaguide

### **TITANS COLORS**

Titans Blue (Pantone 279), Titans Navy (282), Titans Red (186), Titans Silver (877 metallic)

### **DIVISION/CONF./LEAGUE TITLES**

- Two AFL Championships (1960, 1961)
- One AFC Championship (1999)
- Four AFL Eastern Division Championships (1960, 1961, 1962, 1967)
- Two AFC South Division Championships (2002, 2008)
- Three AFC Central Division Championships (1991, 1993, 2000)
- Four AFL Championship Game Appearances (1960, 1961, 1962, 1967)
- Four AFC Championship Game Appearances (1978, 1979, 1999, 2002)
- One Super Bowl Appearance (XXXIV)
- 21 Playoff Appearances (1960, 1961, 1962, 1967, 1969, 1978, 1979, 1980, 1987, 1988, 1989, 1990, 1991, 1992, 1993, 1999, 2000, 2002, 2003, 2007, 2008)

### FRANCHISE TIMELINE

1960–1996 Houston Oilers
1997 Team Relocates from Houston to Nashville
1997 Tennessee Oilers (Liberty Bowl, Memphis)
1998 Tennessee Oilers (Vanderbilt Stadium, Nashville)
1999-Present Tennessee Titans (LP Field, Nashville)

### TITANS/OILERS ALL-TIME RECORD

Regular Season: 399-415-6 Home: 230-178-2 Road: 169-237-4 As Titans: 132-108-0 As Oilers: 267-307-6 Postseason: 14-19 Home: 6-5 Road: 8-13 Super Bowl (XXXIV): 0-1

### **2014 TITANS SCHEDULE**

### **PRESEASON**

Date	Opponent	Kickoff	TV
Aug. 9	GREEN BAY	7 p.m.	WKRN
Aug. 15	at New Orleans	7 p.m.	WKRN
Aug. 23	at Atlanta	6 p.m.	WKRN
Aug. 28	MINNESOTA	7 p.m.	WKRN
	Aug. 9 Aug. 15 Aug. 23	Aug. 9 GREEN BAY Aug. 15 at New Orleans Aug. 23 at Atlanta	Aug. 9       GREEN BAY       7 p.m.         Aug. 15       at New Orleans       7 p.m.         Aug. 23       at Atlanta       6 p.m.

### REGULAR SEASON

Day	Date	Opponent	Kickoff	TV
Sun.	Sept. 7	at Kansas City	Noon	CBS
Sun.	Sept. 14	DALLAS	Noon	FOX
Sun.	Sept. 21	at Cincinnati	Noon	CBS
Sun.	Sept. 28	at Indianapolis	Noon	CBS
Sun.	Oct. 5	CLEVELAND	Noon*	CBS
Sun.	Oct. 12	JACKSONVILLE	Noon*	CBS
Sun.	Oct. 19	at Washington	Noon*	CBS
Sun.	Oct. 26	HOUSTON	Noon*	CBS
Sun.	Nov. 2	BYE		
Sun.	Nov. 9	at Baltimore	Noon*	CBS
Mon.	Nov. 17	PITTSBURGH	7:30 p.m.	ESPN
Sun.	Nov. 23	at Philadelphia	Noon*	CBS
Sun.	Nov. 30	at Houston	Noon*	CBS
Sun.	Dec. 7	N.Y. GIANTS	Noon*	FOX
Sun.	Dec. 14	N.Y. JETS	3:05 p.m.*	CBS
Thur.	Dec. 18	at Jacksonville	7:25 p.m.	NFLN
Sun.	Dec. 28	INDIANAPOLIS	Noon*	CBS

All kickoff times Central

### FRANCHISE RECORD HOLDERS/CAREER

Rushing Yards	Eddie George (1996-03)	10,009
Passing Yards	Warren Moon (1984-1993)	33,685
Receiving Yards	Ernest Givins (1986-1994)	7,935
Receptions	Ernest Givins (1986-1994)	542
Interceptions	Jim Norton (1960-1968)	45
Sacks	Elvin Bethea (1968-83)	105
Field Goals	Al Del Greco (1991-2000)	246
Points	Al Del Greco (1991-2000)	1,060
Touchdowns	Eddie George (1996-2003)	74
Wins (Coach)	Jeff Fisher (1994-2010)	147
Wins (QB)	Steve McNair (1995-2005)	81

### FRANCHISE RECORD HOLDERS/SEASON

Rushing Yards	Chris Johnson (2009)	2,006
Passing Yards	Warren Moon (1991)	4,690
Receiving Yards	Charles Hennigan (1961)	1,746
Receptions	Charles Hennigan (1964)	101
Interceptions	Fred Glick (1963)	12
	Mike Reinfeldt (1979)	12
Sacks	Elvin Bethea (1973)	17
Field Goals	Al Del Greco (1998)	36
Points	Al Del Greco (1998)	136
Touchdowns	Earl Campbell (1979)	19

<sup>\*</sup> Times subject to change

Tennessee Titans 2014 Media Guide Team Information

		TITANS STAFF DIRECTORY	
Evecutives		Football Operations - Player Engagement	Administration Information Technology
Executives Susie Adams Smith	Co Chairman	Tre Stallings Director of Player	Administration - Information Technology Russ Hudson Director of Information
Amy Adams Hunt		Engagement	Systems
Thomas Smith		Engagement	Craig Pelat Assistant Director of
		Football Operations - Equipment	Information Systems
<b>Executives - Executives</b>	ve Vice Presidents	Paul Noska Equipment Manager	, 
Don MacLachlan	. Executive Vice President	Joey Barranco Assistant Equipment	Administration - Tickets
	of Administration and	Manager	Marty Collins Senior Director of
	Facilities	Matt Thompson Equipment Assistant	Ticketing
Ruston Webster	. Executive Vice President/		Tim Zenner Director of Ticket
	General Manager	Football Operations - Equipment Anthony Pastrana Video Director	Operations Tighted Salas Manager
Executives - Senior \	lica Presidents	Craig Patterson Assistant Video Director	Josh Ward Ticket Sales Manager Anthony Hall Club Member Manager
	. Senior Vice President and	Clarg Fatterson Assistant video Director	Stephanie Atkins Manager of Ticket
Liza Ballook	General Counsel	Football Operations - Medical Staff	Operations
		Todd Toriscelli Director of Sports	Calli Johnson Coordinator of Ticket
<b>Executives - Vice Pre</b>	<u>esidents</u>	Medicine .	Operations
Lake Dawson	. Vice President of Player	Don Moseley Assistant Athletic Trainer	Wade Longmire Account Executive
	Personnel	Casey Carter Assistant Athletic Trainer	Michael McLendon Account Executive
Jenneen Kaufman		Jerome Reid Assistant Athletic Trainer	Matt Owens Account Executive
Vin Marino	. Vice President/Football	Dr. Thomas Byrd Team Physician	Skye Tilson Account Executive
Ralph Ockenfels	Administration	Dr. Burton F. Elrod Team Physician Dr. Craig Rutland Team Physician	Cooper Torrez Account Executive Bill Wainwright Director of Suite Sales
Kaipii Ockenieis	Marketing	Dr. John Williams Team Physician	and Services
Stuart Spears	. Vice President of Busi-	Di. John Williams Team i mysiciam	and Scrvices
	ness Operations and	Administration - Security	Administration - Cheerleading & Mascot
	Sales	Jim Arts Director of Security	Stacie Kinder Director of Cheerleaders
		·	Pete Nelson Mascot Coordinator
Coaching		Administration - Finance/Human Resources	
Ken Whisenhunt		Shereme Siewnarine Accounting Manager	Administration - Legal & Executive Staff
Ray Horton	. Defensive Coordinator	Gwen Hernandez Accounting Services	Blu Whipple Assistant General
Bob Bostad	. Offensive Coordinator	Shannon McPeters Payroll/Accounting Services	Counsel Jorene Martin Assistant to Senior VP
Steve Brown		Ryan Thramer Accounting / Legal	and General Counsel
Louie Cioffi		Assistant	Cindy Zermeno Assistant to Assistant
Sylvester Croom		Alesia Schulz Human Resources	General Counsel
Nick Eason	. Assistant Defensive Line	Coordinator	Cynthia Randolph Executive Assistant to the
Steve Hoffman	. Assistant Special Teams		President/CEO
Shawn Jefferson		Administration - Business Operations/Sales	Brenda Saradjian Senior Executive Assistant
Nate Kaczor		Brent Akers Operations Manager	
	. Defensive Quality Control	A durinistration Biodestino	LP Field & Saint Thomas Sports Park
John McNulty Mike Mularkey		Administration - Marketing Brad McClanahan Director of Marketing	Management Walter Overton General Manager/LP Field
	. Assistant Wide Receivers	Brad McCharlanan Director of Marketing	Dempsey Henderson Facilities Manager
	. Offensive Asst./Tight Ends	Administration - Media Relations	Tracy Holliday Event and Customer
Giff Smith	_	Robbie Bohren Director of Media	Relations Coordinator
Lou Spanos	. Linebackers	Relations	Brian Seeliger Event Game Day
Luke Steckel		Dwight Spradlin Assistant Director of	Producer
	. Assistant Offensive Line	Media Relations	Terry Porch Head Groundskeeper
	Strength & Conditioning	Jared Puffer Media Relations Assistant	Michael Henry Groundskeeper
Jason Novak	. Assistant to Strength & Conditioning Coach	Administration - Internet & Publications	George Sargent Engineering Manager James Bohling Operations Technician
Kristen Sheft	. Administrative Assistant to	Gary Glenn Director of Internet	Jose Medrano Maintenance Technician
	the Head Coach	Operations/Publications	Jose Reyes Maintenance Technician
		Jeff Harding Assistant Director of	Derek Amelunke Audio/Visual Technician
Football Operations		Internet Operations	Lorena Batts Operations Assistant
Blake Beddingfield		Amie Wells Communications	
December 1981	Scouting	Coordinator	
Dennis Polian		Administration Drandonation	
Brian Gardner	Football Administration  Pro Scouting Coordinator	Administration - Broadcasting  Mike Keith Director of Broadcasting	
Wes Slay		winte reduit Director of broadcasting	
Phil Neri		Administration - Public Affairs &	
Tim Ruskell		Community Relations	
Jon Salge		Kenneth S. Adams, IV Director of Public and	
Richard Shelton		Charitable Affairs	
Marv Sunderland		Tina Tuggle Director of Community	
Brandon Taylor		Relations	
Mike Yowarsky		Lynne McCracken Community Relations	
Dale HIDHIPSON	. Titans Combine Scout	Coordinator	İ

Assistant

Joshua Love ..... Community Relations

Jessica McClanahan Scouting Administrative

Carly Mygrants ..... Executive Assistant to

Assistant

EVP & General Manager



# **TITANS EXECUTIVES**

Tennessee Titans 2014 Media Guide Executives



# DON MacLACHLAN Executive Vice President of Administration and Facilities

Don MacLachlan is in his 24th season with the Titans and his 17th as Executive Vice President in 2014. He is responsible for nearly all of the non-football operations with the organization, including marketing, corporate sales, ticketing, community relations and broadcasting. He is also president of Tennessee Titans Entertainment, Inc. and oversees LP Field and Saint Thomas Sports Park.

He plays an integral role in securing team sponsorships and corporate relationships, while interfacing with the Titans' radio and broadcasting partners. MacLachlan's efforts have created an excitement surrounding the team, built a fun and festive experience for fans at home games, and linked the organization with the greater Nashville community and the entire Mid-South region on a number of different levels.

In 2012, he was instrumental in coordinating the \$26 million in upgrades for LP Field, including new video boards, ribbon boards, sound system, elevators for the upper deck and new fan gathering areas.

MacLachlan's labors helped launch a successful campaign in 1999 that increased the team's recognition throughout the region. Under his leadership, the club has sold out a franchise-record 154 consecutive home games (through 2013). For the 15th consecutive season in 2013, the team drew over 500,000 fans, a mark that was never touched for the franchise's first 39 years. The team's radio network is comprised of over 50 stations in the Mid-South and ranks as one of the largest in the league. In addition, MacLachlan helped oversee the club's move to Nashville in 1997.

The Detroit, Mich., native started his tenure with the Houston Oilers in March 1991, as Vice President of Marketing and Broadcasting. He was el-

evated to Senior Vice President in 1994 and was promoted to Executive Vice President of Marketing, Broadcasting and Ticketing in 1997. MacLachlan oversaw marketing, media, community relations and the ticket office while in Houston. He also served as the liaison between both the radio and television rights-holders. MacLachlan administered off the field operations in both Memphis and Nashville during the club's first season in Tennessee in 1997.

MacLachlan began his career in 1978 in the athletic department at Northwestern University, where he worked for 13 years. He

first served as both Assistant Sports Information Director and Golf Coach. In 1981, MacLachlan was named Athletic Ticket Manager, and he was promoted to Assistant Athletic Director in 1985. MacLachlan was promoted to Associate Athletic Director in 1988 and remained in that role until joining the Oilers.

MacLachlan currently serves on the board for the Music City Bowl, Nashville Community Foundation, Nashville Convention and Visitors Bureau, Pencil Foundation and the Tennessee Sports Hall of Fame.

A 1978 graduate of the University of Michigan, Don and his wife Kathy are parents of two grown daughters: Shannon and Kelly.





# RUSTON WEBSTER Executive Vice President/General Manager

Ruston Webster is in his third season as general manager after being elevated to the role on Jan. 18, 2012. The previous two seasons he served as the team's vice president of player personnel.

This past offseason saw noteworthy changes in the organization. Webster's leadership was significant in spearheading a coaching search that led to the hiring of Ken Whisenhunt. A number of key veterans were added to the roster through free agency, including RB Dexter McCluster, LB Wesley Woodyard, LB Shaun Phillips and T Michael Oher; and the draft brought building block players like T Taylor Lewan and RB Bishop Sankey.

The 2013 offseason he oversaw a free agency period that brought veteran talent and leadership to an already talented, but young roster. A total of 17 free agents were added to the roster to boost competition and add to the depth of the roster, including G Andy Levitre, RB Shonn Greene, DT Sammie Hill, TE Delanie Walker, QB Ryan Fitzpatrick, S Bernard Pollard, S George Wilson, DL Ropati Pitoitua and LB Moise Fokou. Each of these veteran players played significant roles for the 2013 team. In the draft he continued to reshape the roster as the offensive line was bolstered with Chance Warmack and Brian Schwenke and the team also added playmaker WR Justin Hunter.

In his first offseason as general manager, Webster addressed several areas of the team through free agency, the NFL Draft and building continuity with long-term deals for core players. During the free agency period, the team added seven-time Pro Bowl G Steve Hutchinson and DE/LB Kamerion Wimbley. Speed and athleticism were added to the roster with the first-round selection of WR Kendall Wright and throughout the remainder of the draft. Prior to free agency opening in March, TE Craig Stevens signed a long-term deal and over the summer S Michael Griffin and CB Jason McCourty also signed extensions.

Prior to his arrival in Tennessee in 2010, Webster gained 22 years of personnel experience split between the Seattle Seahawks and the Tampa Bay Buccaneers. In his four years in Seattle, Webster was the vice president of player personnel and oversaw the day-to-day management of the pro personnel and college scouting departments. Upon the departure of Tim Ruskell in December 2009, Webster was named interim general manager

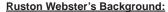
until John Schneider was hired to fill that role in January 2010.

Webster spent 18 years with Tampa Bay in a variety of roles, including the director of player personnel (2005), director of college scouting (2001-04), director of pro personnel (1989-91) and regional college scout (1988, Northeast; 1992, South; 1993, Midwest; 1995-2000, Southwest). He was a part of the front office staff that helped build the Super Bowl XXXVII Champion Buccaneers in 2002.

Webster started his career as a college

coach with stops as a graduate assistant at Southwestern Louisiana (1985), Alabama (1986) and Tulsa (1987).

A native of Madison, Miss., Webster earned his college degree at the University of Mississippi. He and his wife, Gayle, have a daughter, Hannah, and two sons, Jacob and Drew.



2012-14: Tennessee Titans - General Manager

2010-11: Tennessee Titans - Vice President of Player Personnel
 2006-09: Seattle Seahawks - Vice President of Player Personnel
 2005: Tampa Bay Buccaneers - Director of Player Personnel
 2001 At Tampa Bay Puggangers - Director of College Securing

2001-04: Tampa Bay Buccaneers - Director of College Scouting

**1992-00:** Tampa Bay Buccaneers - Regional Scout **1989-91:** Tampa Bay Buccaneers - Director of Pro Personnel

1988: Tampa Bay Buccaneers - Regional Scout1987: Tulsa - Graduate Assistant/Tight Ends Coach

1986: Alabama - Graduate Assistant1985: SW Louisiana - Graduate Assistant



Tennessee Titans 2014 Media Guide Executives



# **ELZA BULLOCK**Senior Vice President and General Counsel

Elza Bullock is in his 16th season with the Titans and his fourth as Senior Vice President and General Counsel.

Bullock spent the previous six years (2005-10) as Vice President/Assistant General Counsel.

He handles a variety of legal duties for the Titans and the related football companies, including involvement in negotiation and preparation of stadium, promotional and corporate agreements, employment matters and management of litigation. He also serves as General Counsel for KSA Industries, Inc., the private holding company of the Titans' ownership group. Prior to joining the Titans, Bullock was in private practice in Houston working in a wide variety of legal areas, including corporate securities, municipal bonds, corporate transactions and litigation.

He served as outside counsel for the Houston Oilers and was actively involved in negotiations to move the franchise to Tennessee.

Bullock is a member of the State Bar of Texas, the Houston Bar As-

sociation and is licensed to practice law in the State of Texas, the United States District Court for the Southern District of Texas, the United States Court of Appeals for the Fifth Circuit, the United States Court of Appeals for the Sixth Circuit and the United States Tax Court. He is also a Certified Public Accountant licensed in Texas.

A Houston native, Bullock received his B.B.A., with honors, from the University of Texas at Austin. He received his law degree, with honors, from the University of Houston where he was a member of the Houston Law Review and the Order of the Barons.





# LAKE DAWSON Vice President of Player Personnel

Lake Dawson is entering his eighth season with the Titans and third as VP of Player Personnel in 2014. He has 20 years of NFL experience as a player and executive.

Dawson works alongside general manager Ruston Webster by managing day-to-day football operations with a primary focus on player personnel. He is responsible for overseeing both the pro personnel and college scouting departments.

A highly-respected talent evaluator, Dawson assists general manager Ruston Webster and head coach Ken Whisenhunt with the team's daily roster moves and all transactions via free agency and the annual NFL Draft. In his role, he manages draft meetings, assists with all draft selections and oversees off-season pro personnel free agent visits or acquisitions. He scouts all levels of professional football, including the NFL, CFL and Arena Football League. In addition to his various football operations responsibilities, he assists with contract negotiations. In 2013, he was selected to participate in the prestigious NFL's Career Development Symposium at the Wharton School of Business in Philadelphia.

Dawson joined the Titans in 2007 as Director of Pro Personnel and was promoted in 2011 to VP of Football Operations. He came to the Titans' organization with 12 years of NFL experience. While with the Seattle Seahawks, Dawson was an instrumental member of the personnel department, as the organization won the NFC West Divisional Championship in three consecutive seasons and earned a Super Bowl appearance in 2005. In Seattle,

Dawson last held the title of Assistant Director of Pro Personnel and he originally joined the Seahawks as a Pro Personnel Assistant in 2001.

Dawson was an NFL wide receiver and a third-round selection by the Kansas City Chiefs in 1994. He also spent time on the Indianapolis Colts' roster before retiring due to injuries, ending his six-year NFL career. He is a graduate from the University of Notre Dame, where he played football for four years. He is working towards a Master's degree in business.

Dawson and his wife, Lori, have three children: Bella, Myles and Leila.



### Lake Dawson's Background:

2012-14: Tennessee Titans — VP of Player Personnel
2011: Tennessee Titans — VP/Football Operations
2007-10: Tennessee Titans — Director of Pro Scouting
2005-06: Seattle Seahawks — Asst. Director of Pro Personnel
2001-04: Seattle Seahawks — Pro Personnel Assistant



# JENNEEN KAUFMAN Vice President/Chief Financial Officer

Jenneen Kaufman is in her 18th season and her sixth as Vice President/ CFO for the Titans in 2014. Kaufman spent her first 11 seasons as the team's controller before being promoted to Vice President/Controller in 2008.

Kaufman is responsible for financial reporting, budgeting and the Collective Bargaining Agreement audit for the franchise. She also oversees the accounting of ticket and suite sales, sponsorships and broadcast revenues, player and staff payroll, while assisting with special projects. In addition, she oversees the accounting for LP Field, including concerts, TSU football games, the Music City Bowl and other events; and has served as human resources liaison for all Titans employees in Nashville.

In 2008, Titans owner K.S. "Bud" Adams, Jr. selected Kaufman to attend the NFL's Stanford Program for Managers, which included a wide range of educational programs designed for league executives.

Before joining the Titans, Kaufman was Vice President of Finance and Human Resources for the American Cancer Society from 1995-97. She previously worked for Arthur Andersen LLP (1992-95) as an audit division senior accountant.

A native of Knoxville, Tenn., Kaufman graduated summa cum laude with a B.S. in Business Administration from the University of Tennessee. She earned her CPA certification in 1994 and is a member of the Tennessee Society of

CPA's, serving as the chair of the Sports and Entertainment Conference Committee.

For the past 12 years, Kaufman has participated in the Tennessee Society of CPA's Accounting Academy, promoting accounting to high school students throughout Tennessee. Kaufman is featured in an awardwinning video produced by the American Institute of Certified Public Accountants. The video is played for high school and college students across the country seeking to get into the accounting field.

In 2011, she was named one of Nashville's "Most Powerful Women" by the Nash-

ville Post and subsequently honored during a luncheon by Nashville's premier business publication.

An active member of the Nashville community, Kaufman serves on the United Way Board and the Downtown Partnership Board. She also volunteers at her church and speaks at various financial seminars in Nashville.

She and her daughter, Maggie, reside in Nashville, Tenn.

Tennessee Titans 2014 Media Guide Executives



# VINCENT MARINO Vice President/Football Administration

Vincent Marino is in his eighth season with the Titans and fourth as the Vice President/Football Administration in 2014. He originally joined the organization in 2007 as the Senior Director of Football Administration after spending 18 years in the NFL offices in New York. Marino's primary responsibilities include the management of the Titans' salary cap and player contract negotiations. He interacts closely with Titans GM Ruston Webster on numerous football-related issues. Marino also serves as the Titans liaison with the NFL office regarding labor and contract issues as well as player personnel matters.

During his time with the NFL's Management Council, Marino spent eight years in the Player Personnel Department (Analyst, 1990-95; Manager/ Player Personnel, 1995-98) and eight years in Labor Operations (Sr. Manager of Labor Operations, 1998-03), the last three as the Director of Labor Operations (2003-06). Marino gained expertise in various capacities and his experience includes: being a primary club contact for player contract valuations, enforcing the rules of the CBA (collective bargaining agreement), salary cap regulation and participating in a strategic group related to forming the last CBA between the league and the players.

Additionally, he has assisted the league in Super Bowl game operations and has served as a replay communicator at numerous games during his tenure. He originally joined the NFL as an assistant in the Public Relations department, where he spent two years.

Born and raised in the Bronx, N.Y., Marino graduated from Bronx High School of Science and went on to earn summa cum laude honors from Fordham University. While at Fordham, he earned a communications degree and is a member of Phi Beta Kappa.

Marino has completed six marathons, including four New York City Marathons. Marino and his wife, Nikoleta, have two children: Nikolas and Alexander. They reside in Brentwood, Tenn.





# RALPH OCKENFELS Vice President of Marketing

Ralph Ockenfels is in his 17th season with the Titans, ninth as Vice President of Marketing and 24th overall in the National Football League in 2014.

Ockenfels is responsible for developing corporate sponsorship packages, retail promotions, gameday presentations and enhancements for Titans games. He was responsible for introducing the "12th Titan" campaign in 2010, as a way to incorporate and celebrate the role of the fans in the gameday experience. In 2013, he directed the Titans 15-Year Campaign by coordinating a number of elements that helped celebrate the team's 15th season as "Titans."

In 2006, Ockenfels was the point person for negotiating a 10-year naming rights deal with LP Building Products that resulted in the LP Field name and various marketing offshoots between the Titans and LP.

Ockenfels also helped launch the Titans' syndicated feature television show, "Titans All Access," which enters its 12th season in 2014 and brings Titans programming into multiple television markets throughout the Mid-South region.

During the 2000 season, The Sporting News selected the Tennessee

Titans' gameday atmosphere the best in the NFL. Ockenfels has worked with a variety of national programs and personalities to create fun and interesting elements for fans at LP Field, including Jeopardy, Family Feud, Who Wants to Be a Millionaire, Wheel of Fortune, The Rock, Frank Caliendo and Budweiser's "Real Men of Genius."

Prior to joining the Titans, Ockenfels was the Assistant Director of Marketing for the Green Bay Packers from 1992-98 after joining the team as an intern in 1991. Ockenfels served on the advance team for the Packers in Super Bowls XXXI and XXXII and Super Bowl XXXIV for the Titans.



He and his wife, Jannette, reside in Franklin, Tenn.





# STUART SPEARS Vice President of Business Operations and Sales

Stuart Spears is in his 28th season with the organization and his sixth as Vice President of Business Operations and Sales in 2014.

Spears' primary responsibilities include the administration of the club's sales and advertising efforts and the coordination of all team travel and training camp activities.

Spears began his tenure with the Oilers in 1987 in the ticket office. He worked in the ticket department for five years, finishing as the club's Assistant Director of Ticket Administration and Services until 1992, when he assumed the duties of Marketing and Broadcasting Assistant. He was promoted to Sales and Promotions Coordinator in 1995, to Director of Sales and Operations in 1998, to Senior Director of Sales and Operations in 2006 and to Vice President of Business Operations and Sales in 2010.

Playing a role in preparing for the team's relocation to Tennessee,

Spears was actively involved in the promotion of luxury suite and personal seat license sales. He also worked on a wide range of operational and political activities. He moved to Tennessee in December of 1995 in order to prepare for the team's arrival in 1997.

A native of Wilmington, Del., Spears is a graduate of Baylor University with a B.A. degree in Journalism and Marketing. He and his wife Joyce reside in Franklin, Tenn. They have two sons -- Wesley and Dustin.





# **COACHING STAFF**



Ken Whisenhunt enters his first season with the Titans after becoming the 17th head coach in franchise history on Jan. 14, 2014.

Whisenhunt has 17 seasons of NFL coaching experience, including six years (2007-12) as head coach of the Arizona Cardinals. As head coach for the Cardinals, he won a franchise-record 49 games, including an appearance in Super Bowl XLIII after a team-record 12-win season in 2008. Last year, as offensive coordinator for San Diego, he led the Chargers offense to the fifth most yards in the NFL and the league's top ranking in third-down offense. Quarterback Philip Rivers earned a Pro Bowl invitation and matched the highest passer rating of his career (105.5), which was the fourth highest rating for an NFL quarterback in 2013. For his work with the Chargers, he was named NFL Assistant Coach of the Year by the Pro Football Writers of America

Through the years, Whisenhunt has been associated with prolific offenses, top-flight quarterbacks and winning cultures. In his years as an offensive coordinator or head coach, he has coached two different quarterbacks to Super Bowl berths (Ben Roethlisberger and Kurt Warner) and two signal callers to Pro Bowl selections (Warner and Rivers). Additionally, those teams combined to reach the playoffs in five of his 10 seasons as offensive coordinator or head coach, including one Super Bowl win (XL) with Pittsburgh and one Super Bowl loss (XLIII) with Arizona.

Whisenhunt earned his first head coaching job in 2007 with the Arizona Cardinals, a job he would hold for six seasons. After joining a franchise that had experienced losing seasons in 20 of the previous 22 seasons, he would produce four seasons at .500 or better. His ability to change the culture yielded early results as the team went 8-8 in his first season and laid the foundation for what was to come. In his second season (2008) at the helm, the Cardinals captured the NFC West title, an NFC Championship and the franchise's first-ever trip to a Super Bowl. Year three (2009) produced another NFC West title, the franchise's first back-to-back titles since 1974-75, with a 10-6 record.

Upon his arrival in the desert, Whisenhunt inherited quarterback Kurt Warner and guided him to some of the best years of his career. In three years together, Warner passed for 11,753 yards and 83 touchdowns, and earned his first Pro Bowl appearance in seven years, along with setting the team record for points scored in 2008 (427). The 2008 team fielded the fourth best offense in the NFL, and its 188 postseason points were the third-highest in postseason history on its way to the Super Bowl. His 2009 team led the NFL in red zone scoring (70.4%) as well as red zone touchdown efficiency (65.1%). Wide receiver Larry Fitzgerald earned Pro Bowl selections in each of the six seasons Whisenhunt was in Arizona. Warner and wide receiver Anquan Boldin each earned Pro Bowl nods following the 2008 season. For his career at Arizona, Whisenhunt posted a 49-53 record, which included a 4-2 postseason mark.

Before his hiring in Arizona, Whisenhunt spent six seasons (2001-06) with the Pittsburgh Steelers, the first three as tight ends coach and the final three as offensive coordinator. In each of his years as the Steelers offensive coordinator the team ranked in the top 10 in rushing offense, including placing second in 2004, when the team won 13 games and averaged 154 rushing yards per game with rookie quarterback Ben Roethlisberger, who earned NFL Offensive Rookie of the Year honors. In his second season leading the offense, the Steelers won Super Bowl XL 21-10 against the Seattle Seahawks and Big Ben became the youngest quarterback to win a Super Bowl. As Roethlisberger progressed, the Steelers fielded the seventh best offense in 2006 and the ninthbest passing offense. In two of Whisenhunt's three years at the offensive controls, the Steelers ranked sixth in the NFL in third down offense.

Whisenhunt entered the NFL coaching ranks in 1997 as the tight ends coach for the Baltimore Ravens. He stayed in Baltimore for two seasons before spending one season (1999) with the Cleveland Browns as special teams coach and one year (2000) with the New

York Jets as tight ends coach. He began his coaching career as the special teams/tight ends coach at Vanderbilt in 1995 and 1996.

Whisenhunt played tight end as a walk-on at Georgia Tech from 1980-84. He was named All-ACC as a senior and earned a civil engineering degree. In 1985, the Atlanta Falcons drafted him in 12th round, and he played nine seasons in the NFL, including four with the Falcons (1985-88), two with the Washington Redskins (1989-90) and three with the New York Jets (1991-93). He played in 74 games during his career and caught 62 passes for 601 yards and six touchdowns.



An avid and accomplished golfer, Whisenhunt has been a scratch player. At the conclusion of his NFL career, he spent the following year working on his golf game, including an appearance in the 1994 U.S. Mid-Amateur at Hazeltine. His career-best score is a 65, and he has recorded two holes in one during his golfing career. As a high school student, he worked the famous manual scoreboard at the 18th hole at Augusta National and since has had the privilege of playing the course several times, including an even-par 72 in 2008, which included an eagle 2 on the 11th hole.

A native of Augusta, Ga., Whisenhunt (age 51) and his wife, Alice, have two grown children – son, Kenneth, and daughter, Mary Ashley.

### Ken Whisenhunt's Coaching Experience:

2014: Head Coach, Tennessee Titans

2013: Offensive Coordinator, San Diego Chargers

2007-12: Head Coach, Arizona Cardinals

2004-06: Offensive Coordinator, Pittsburgh Steelers

2001-03: Tight Ends, Pittsburgh Steelers
2000: Tight Ends, New York Jets
1999: Special Teams, Cleveland Browns
1997-98: Tight Ends, Baltimore Ravens
1995-96: Special Teams & Tight Ends, Vanderbilt

### Ken Whisenhunt's Playing Experience:

1991-93: Tight End, New York Jets 1989-90: Tight End, Washington Redskins 1985-88: Tight End, Atlanta Falcons 1980-84: Tight End/H-Back, Georgia Tech

### WHISENHUNT'S HEAD COACHING RECORD

### Regular Season Year Team W Pct. Notes 8 Best record for Cardinals in 10 years 2007 Arizona 8 500 2008 Arizona 9 7 .563 NFC West Champions, NFC Champions 2009 Arizona 10 6 .625 **NFC West Champions** 2010 Arizona 5 11 313 2011 Arizona 8 8 500 2012 Arizona 5 11 313 **Totals** 45 51 .469

### Postseason

Year	Team	W	L	Pct.	Notes
2008	Arizona	3	1	.750	NFC Champions, Super Bowl XLII
2009	Arizona	1	1	.500	
Totals		4	2	.667	
Overall	Totals	49	53	.480	



Ray Horton enters his 21st season in the NFL, his fourth as a defensive coordinator and first with the Titans. As a player and a coach, he has participated in a total of five Super Bowls during his NFL career. A disciple of legendary coordinator Dick LeBeau, Horton has either played for (six seasons) or coached with (12 seasons) LeBeau for 18 seasons.

He joins the Titans after spending the 2013 season with the Cleveland Browns as defensive coordinator. In his one season with the Browns, Horton transformed the defense into the ninth best in the NFL, raising it 14 spots above the previous season. Cleveland also ranked third in the NFL in fewest yards per opponent pass attempts (6.15) and ninth in pass yards allowed. Cornerback Joe Haden and safety T.J. Ward both earned their first Pro Bowl appearances as well.

For the previous two seasons (2011-12), Horton served as the defensive coordinator for the Arizona Cardinals, under Titans head coach Ken Whisenhunt. Horton's presence brought immediate change to the defense in 2011, with the Cardinals defense allowing only 34 total touchdowns, their fewest since 1994. Over the course of two years, Horton guided the unit to signification improvement, taking the defense from a rank of 29th in 2010 to 18th in 2011 and 12th in 2012. Even more impressive, his defense was the NFL's best in third-down defense in 2011 and ranked second in 2012. His 2012 unit also led the NFL in passer rating defense (71.2), ranked second in interceptions (22), third in red-zone defense (44.4%), fifth in takeaways (33) and fifth in passing yards allowed (200.8 yards/game). Cornerback Patrick Peterson earned his first Pro Bowl selection in 2012, ranking fourth in the NFL with seven interceptions and leading the league with five fumble recoveries.

Prior to joining the Arizona staff, Horton spent seven seasons (2004-10) as the defensive backs/assistant defensive backs coach for the Pittsburgh Steelers. Notably, the Steelers defense ranked in the top 10 in the NFL in total defense each year he was there, including three number one rankings. He helped develop safety Troy Polamalu during his time and saw him earn six Pro Bowl (2005-10) invites, named first-team All-Pro three times (2005, 2008, 2010) and earn AP Defensive Player of the Year honors in 2010. Throughout the course of his time with the Steelers, Horton coached in three Super Bowls – winning Super Bowls XL and XLIII and losing Super Bowl XLV.

Horton began his coaching career as a defensive assistant for the

Washington Redskins from 1994-96. Following his debut, Horton spent five seasons (1997-2001) coaching the secondary with the Cincinnati Bengals and two campaigns (2002-03) as secondary coach with the Detroit Lions.

Prior to coaching, Horton was a secondround selection (53rd overall) by the Bengals in the 1983 NFL Draft. As a safety, Horton played in 147 games, including 99 starts during his 10-year NFL career split between the Bengals (1983-88) and Dallas Cowboys (1989-92). He retired with 19 interceptions, 11 fumble recoveries, five forced fumbles.



five defensive touchdowns, and two Super Bowl appearances. Horton played Super Bowl XXIII with Cincinnati and won Super Bowl XXVII with Dallas.

A native of Tacoma, Wash., Horton was a three-year letterman at the University of Washington, earning All-Pac 10 honors and playing in two Rose Bowls

Horton has a private pilot license and enjoys flying in his free time. He and his wife, Karena, have three daughters - Taylor, Camrin and Mikail - and a son, Jarren.

### Ray Horton Coaching Ledger:

2014: Defensive Coordinator, Tennessee Titans
2013: Defensive Coordinator, Cleveland Browns
2011-12: Defensive Coordinator, Arizona Cardinals
2007-10: Defensive Backs Coach, Pittsburgh Steelers

2004-06: Assistant Defensive Backs Coach, Pittsburgh Steelers

2002-03: Secondary Coach, Detroit Lions
2001: Safeties Coach, Cincinnati Bengals
1997-00 Defensive Backs Coach: Cincinnati Bengals

**1995-96:** Assistant Defensive Backs Coach, Washington Redskins

1994: Defensive Assistant Coach, Washington Redskins



# JASON MICHAEL Offensive Coordinator

Jason Michael enters his ninth season in the NFL, his first season with the Titans and first as an offensive coordinator. He joins the Titans coaching staff following three seasons (2011-2013) as the tight ends coach for the San Diego Chargers.

In his final year with the Chargers, Michael worked under the direction of current Titans head coach Ken Whisenhunt, then the offensive coordinator for the Chargers. Through his work with tight end Antonio Gates, who led the Chargers in receptions (77) in 2013, and with tight end Ladarius Green, who posted 22.1-yards per catch, Michael helped the Chargers offense rank fifth in the league. In his three years working with the tight ends in San Diego, he guided Gates to the fourth most receptions (190) among NFL tight ends over that three-year timespan, while totaling 2,188 yards and 18 touchdowns

In 2011, his first year with the Chargers, he delved into an offensive system that would rank sixth in the league, and Gates led the team with 64 catches.

Prior to joining the Chargers, he spent two seasons (2009 & 2010) with the San Francisco 49ers as an offensive assistant and then quarterbacks coach. In 2010, his trio of quarterbacks passed for more than 3,600 yards and 19 touchdowns combined.

Michael began his coaching career at the University of Tennessee in 2003, where he worked as a graduate assistant with the secondary and special teams for two seasons. His NFL debut came with the Oakland Raiders in 2005 as a quality control coach. He spent the following season as the offensive quality control coach for the New York Jets in 2006 and assisted coaching the quarterbacks in Chad Pennington's Comeback Player of the Year season. He was promoted to tight ends coach in 2007 with the Jets be-

fore returning to the University of Tennessee as the tight ends coach in Phillip Fulmer's final season in 2008.

As a college player, Michael was a twotime captain, who as a senior quarterbacked Western Kentucky to the 2002 NCAA I-AA championship; and was named the school's Male Athlete of the Year. Graduating with a degree in civil engineering technology, Michael was named a I-AA Athletic Directors Academic All-Star and a second-team Verizon Academic All-District IV honoree.

A native of Louisa, Ky., Michael and his wife, Jamie, originally from Knoxville, have one son, Wyatt.



### Jason Michael Coaching Ledger:

**2014:** Offensive Coordinator, Tennessee Titans **2011-13:** Tight Ends, San Diego Chargers

2010: Quarterbacks, San Francisco 49ers
2009-10: Offensive Assistant, San Francisco 49ers

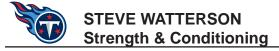
**2008:** Tight Ends, University of Tennessee

2007: Tight Ends, New York Jets

2006: Quality Control, Quarterbacks, New York Jets

2005: Quality Control, Oakland Raiders

2003-04: Graduate Assistant, University of Tennessee



One of the top strength and rehabilitation experts in the NFL, Steve Watterson is in his 29th season as the Titans' strength and conditioning coach. He stands as the longest tenured active coach with one team currently in the NFL.

Qualities of a Titans team include strength, physicality and conditioning. Watterson has been entrusted with instilling many of these attributes.

In 2010, Watterson earned his 'Art of Strength' Kettlebell Instructor Certification during the 'A.O.S' seminar held at Punch Gym in Franklin, Tenn. He became the first NFL Head Strength and Conditioning coach to complete the certification program and along with his assistant, Jason Novak, were the first tandem of 'A.O.S' certified instructors in professional sports. At the request of the Army's 5th Special Forces Group, Watterson has coached many of their instructors in kettlebell training techniques and team building activities.

In 2008, he was elected to the Alliance for Natural Health's Scientific Advisory Board. The Alliance for Natural Health USA (ANH-USA), which was formed in 1992, is part of an international organization dedicated to promoting sustainable health and freedom of choice in healthcare through good science and good law.

In 2002, Watterson was awarded the President's Award from the Professional Football Strength and Coaches Society for his contributions to the field of strength and conditioning. In 1999, he was appointed to the National Research Council for Health (NRCH) scientific advisory council. NRCH was formed in 1977 to expand the scientific foundation and understanding of natural health science.

In 1992, Watterson received one of the highest honors of his career when he was named Professional Strength and Conditioning Coach of the Year. Watterson has been instrumental in helping to develop and implement various strength and conditioning programs with the Titans and directs the club's successful offseason conditioning program. Watterson joined the Oilers in 1986 as strength and conditioning coordinator before becoming an assistant coach in those areas prior to the 1988 season.

Before joining the Oilers, Watterson spent two seasons (1984-85) as the assistant trainer for the Philadelphia Eagles. From 1979-80, he served as the head trainer at Tucson (Ariz.) High School before accepting a similar post at Amphitheater High School in Tucson (1980-84). Watterson's other activities have included serving as a trainer at the 1982 Olympic Development Camp and at the National Sports Festival in Colorado Springs in 1983. Following the 1990 season, Watterson received national attention when he personally supervised the rehabilitation of auto racing superstar A.J. Foyt. Foyt credits



Watterson with his ability to come back from severe leg injuries to race in the 1991 Indianapolis 500.

Watterson has advised Olympic and World-Class athletes on proper nutritional supplementation. NASCAR teams, such as Richard Petty's, have called on Watterson to advise them on proper nutrition for improved performance. He also has advised NASCAR teams on training for proper biomechanics for their pit crews.

Watterson has patents pending on shoulder and leg rehabilitation devices and on a leg measuring device through his company, Kelsea Plus Corp. He received his bachelor's degree from Rhode Island and his master's degree from Arizona.

A native of Newport, R.I. (11/27/56), Watterson has three daughters, Kelsea, Bergen and Dottie, and three sons, Brock, Cole and Caden. Steve and his wife, Heidi, live in Hendersonville, Tenn.

### Steve Watterson Coaching Ledger:

1986-14: Strength and Conditioning, Tennessee Titans/Houston Oilers

1984-85: Assistant Trainer, Philadelphia Eagles



# BOB BOSTAD Offensive Line

Bob Bostad joins the Titans for his third season of NFL coaching and his first in Tennessee, after spending two seasons (2012-13) with the Tampa Bay Buccaneers coaching the offensive line. He entered the NFL coaching ranks after 22 years of college coaching experience. His line philosophies and development of many collegiate-turned-professional players highlight his coaching resume.

In his first season (2012) with Tampa Bay, his offensive line only gave up 26 sacks, tying for third fewest in the league, and paved the way for rookie running back Doug Martin, who rushed for 1,454 yards and 11 touchdowns, ranking fifth in both categories. Martin earned Pro Bowl recognition for his season.

Prior to joining the Buccaneers, Bostad served for six years as run game coordinator at Wisconsin. In his first two seasons (2006-07) he coached tight ends, during which time he directed All-American tight end Travis Beckum, who set school records for a tight end for receptions (75) and yards (982). His stable of tight ends also included current NFL players, Garrett Graham (Houston) and Lance Kendricks (St. Louis). His final four years were spent managing the offensive line, at which time he tutored four firstteam All-Americans - center Peter Konz and guard Kevin Zeitler in 2011 and tackle Gabe Carimi and guard John Moffit in 2010. Three of his players would develop into NFL first-round picks - Carimi, Zeitler and Travis Frederick. He directed one of the nation's best rushing attacks year after year, allowing the Badgers to total 3,000 rushing yards on their way to two Big Ten titles in his final two seasons and would lead the conference in rushing yards for five consecutive seasons. Running back Monte Ball rushed for 1,923 yards and set an NCAA record with 39 touchdowns during the 2011 campaign.

Bostad spent six seasons (1999-2005) with New Mexico as the offensive line coach before he joined the Badgers staff. During this time, he designed blocking schemes for the 2005 conference offensive player of the year, running back DonTrell Moore. For Moore's career, he posted four con-

secutive 1,000-yard rushing seasons. With the Lobos, Bostad developed four linemen who would be drafted in the NFL – Ryan Cook, Claude Terrell, Robert Turner and Terrance Pennington. Prior to this, he served as offensive line coach at San Jose State for two seasons (1997-98) and was elevated to co-offensive coordinator in his final season. Bostad's other experience includes stops at Cal State Northridge (1995-96) and the University of Minnesota (1992-94).

Bostad was a four-year starting linebacker for the University of Wisconsin – Stevens Point, where he launched his coaching career in 1990 as the offensive line coach.



A native of Wisconsin, Bostad and his wife, Cara, have four children – Rachel, Bryn, Annika and John.

### **Bob Bostad Coaching Ledger:**

2014: Offensive Line, Tennessee Titans

2012-13: Offensive Line, Tampa Bay Buccaneers

2008-11: Run Game Coordinator/Offensive Line, Wisconsin

2006-07: Run Game Coordinator/Tight Ends Coach, Wisconsin

1999-05: Offensive Line, New Mexico

1998: Co-Offensive Coordinator/Offensive Line, San Jose State

1997: Offensive Line, San Jose State

1995-96: Offensive Line, California State University Northridge

1992-94: Graduate Assistant/Offensive Line, University of Minnesota

1990-91: Offensive Line, University of Wisconsin-Stevens Point



Steve Brown enters his third season as the Titans assistant secondary coach after rejoining the organization. He played his entire eight-year career as a cornerback for the Houston Oilers.

Last year, the Titans secondary led the NFL is fewest passing touchdowns allowed (15) and cornerback Alterraun Verner earned his first Pro Bowl selection, while posting a career-best five interceptions. Additionally, the Titans defense ranked 11th against the pass for the season.

In his first season with the Titans, the team ranked seventh in the NFL in interceptions, including 13 from the secondary. Safety Michael Griffin and cornerback Jason McCourty tied for the team lead with four interceptions each and McCourty's total was a career high.

Brown came to the Titans after nine years with the University of Kentucky, including five seasons as defensive coordinator. In 2011, he was the co-defensive coordinator/defensive backs coach for the Wildcats. Two players off the defense were drafted, which increased the total to 14 players who moved on to the NFL from Kentucky in his final five seasons. From 2007-10, Brown was the defensive coordinator at Kentucky. Under his guidance, the Wildcats showed marked improvement, participating in a bowl game each season and placing a player on the All-SEC defense each season. He originally joined the Kentucky staff in 2003, as the secondary coach, when Rich Brooks took over the program.

Prior to working at Kentucky, Brown spent six seasons (1995-00) with the St. Louis Rams and earned a Super Bowl Championship during the 1999 season. His final three seasons with the Rams were as secondary coach. He guided safety Todd Lyght to his first Pro Bowl selection in 1999. His entered the coaching ranks with the Rams as a defensive assistant

in 1995 and was promoted to work with the cornerbacks from 1996-97.

Before joining the coaching ranks, Brown had an eight-year (1983-90) NFL career as a cornerback for the Houston Oilers. He played in a total of 119 games for the franchise and tallied 18 career interceptions. Brown earned Pro Football Weekly NFL All-Rookie honors in 1983. The Oilers drafted Brown in the third round of the 1983 NFL Draft from the University of Oregon, where he earned All-PAC 10 accolades as a senior. He was a member of Kappa Alpha Psi fraternity while at Oregon.



Brown and his wife, Michele, have two sons, Cole and Jared.

### Steve Brown Coaching Ledger:

2012-14: Assistant Secondary, Tennessee Titans

2011: Co-Defensive Coordinator/Defensive Backs, University of Ken-

tucky

**2007-10:** Defensive Coordinator, University of Kentucky **2003-06:** Defensive Backs, University of Kentucky

1998-00: Secondary, St. Louis Rams

1996-97: Cornerbacks, St. Louis Rams

1995: Defensive Assistant, St. Louis Rams



Louie Cioffi brings 19 years of coaching experience to the Titans staff in his first season in Tennessee.

Last year, Cioffi was the defensive backs coach for the Cleveland Browns. His secondary ranked eighth in the NFL in passing yards allowed and third in fewest yards per passing attempt (6.15). Cioffi guided cornerback Joe Haden and safety T.J. Ward to their first Pro Bowl selections.

Prior to his time with the Browns, Cioffi coached the defensive backs for the Arizona Cardinals, where he worked under Titans head coach Ken Whisenhunt. In 2012, Cioffi's unit helped the Arizona defense lead the NFL in passer rating defense (71.2) and interception percentage (4.4%). This same group also ranked second in interceptions (22), second in third-down efficiency (32.9%), fourth in takeaways (33), and fifth in passing yards allowed (200.8). Under Cioffi's tutelage, cornerback Patrick Peterson posted seven interceptions, which ranked fourth in the league, led the league with five fumble recoveries and earned his first Pro Bowl selection in 2012. Safety Adrian Wilson earned a Pro Bowl invite following the 2011 season.

Before the Cardinals, Cioffi spent 14 seasons with the Cincinnati Bengals. There, he coached six seasons (1997-2002) as a defensive assistant and eight years (2003-10) as assistant defensive backs coach. In his eight seasons with the defensive backs, the Bengals logged 150 interceptions, fifth most in the NFL during that time span. He joined the league in 1997 as

the youngest (23) full-time assistant coach in the NFL at the time.

Cioffi began his coaching career in 1993 as a staff assistant with the New York Jets, where he remained for two seasons before coaching wide receivers for two seasons (1995-96) at C.W. Post University.

Raised in Queens, N.Y., Cioffi attended SUNY-Stony Brook. He and his wife, Cindy, have two daughters, Cecilia Elle and Corrine, and a son, Sigismondo Connor.

### Louie Cioffi Coaching Ledger:

2014: Defensive Backs, Tennessee Titans
2013: Defensive Backs, Cleveland Browns
2011-12: Defensive Backs, Arizona Cardinals

**2003-10:** Assistant Defensive Backs, Cincinnati Bengals

**1997-02:** Defensive Assistant, Cincinnati Bengals **1995-96:** Wide Receivers, C.W. Post University

1993-94: Staff Assistant, New York Jets





Sylvester Croom enters his second season with the Titans as running backs coach and 23rd as an NFL coach. He is no stranger to working with elite talent, coaching a who's who of running backs in his time in the NFL, including Chris Johnson, Maurice Jones-Drew, Steven Jackson, Ahman Green, Barry Sanders and Eric Dickerson. Last year, Croom guided Johnson to his sixth consecutive 1,000-yard season.

Croom joined the Titans after spending one season as the running backs coach for the Jacksonville Jaguars. Jones-Drew posted a 4.8-yards average per rush in his first six games, before missing the remainder of the season with a foot injury.

Croom spent three seasons (2009-11) with the St. Louis Rams. Jackson posted the fourth highest rushing total in the NFL over that three-year period, as he gained 3,802 yards and earned two Pro Bowl selections (2009 and 2010).

Prior to joining the Rams, Croom was the head coach at Mississippi State from 2004-08. He became the first African-American head football coach in SEC history. The high point of his tenure with the Bulldogs was the 2007 season, as the Bulldogs posted an 8-5 record and a Liberty Bowl victory. He earned SEC Coach of the Year honors by the Associated Press for his work in 2007. His overall record at Mississippi State was 21-38.

Before taking over Mississippi State, he was the running backs coach for the Green Bay Packers from 2001-03. Under Croom's guidance, Green posted three consecutive 1,200-yard seasons, including a team record and career-best 1,883 yards in 2003, and three Pro Bowl appearances.

Croom spent four seasons (1997-2000) as the offensive coordinator for the Detroit Lions. In his first season, Croom's offense ranked second in the NFL and Sanders became the third player in NFL history to surpass 2,000 yards rushing in a season. Wide receivers Herman Moore and Johnnie Morton each had 1,000-yard receiving seasons, and Moore's 104 receptions led the NFL in 1997. The Lions became the first team in NFL history to have teammates lead the league in rushing and receptions in the same season.

Croom also spent time as running backs coach for the San Diego Chargers (1992-96), Tampa Bay Buccaneers (1987-90) and Indianapolis Colts (1991). While with the Chargers, Natrone Means posted a then-team record 1,350 rushing yards and earned a Pro Bowl selection.

After playing offensive line during the 1975 season for the New Orleans Saints, Croom returned to his alma mater, the University of Alabama, as a graduate assistant for the 1976 season. He spent the next 10 years as an assistant coach for the Crimson Tide, coaching inside linebackers (1977-81, 1984-86) and outside linebackers (1982-83).

A native of Tuscaloosa, Ala., Croom was a three-year letterman at Alabama and was the starting center on the 1973 National Championship team. The "Sylvester Croom Commitment to Excellence Award" is given annually to an Alabama player at the end of spring practice.



Croom and his wife, Jerri, have one daughter, Jennifer.

### Sylvester Croom Coaching Ledger:

2013-14: Running Backs, Tennessee Titans

2012: Running Backs, Jacksonville Jaguars
2009-11: Running Backs, St. Louis Rams
2004-08: Head Coach, Mississippi State
2001-03: Running Backs, Green Bay Packers
1997-00: Offensive Coordinator, Detroit Lions
1992-96: Running Backs, San Diego Chargers
1991: Running Backs, Indianapolis Colts
1987-90: Running Backs, Tampa Bay Buccaneers
1984-86: Inside Linebackers, University of Alabama
1977-81: Inside Linebackers, University of Alabama
1976: Graduate Assistant, University of Alabama



# NICK EASON Assistant Defensive Line

Nick Eason joins the Titans as assistant defensive line coach after assisting the defensive staff for the Cleveland Browns last season, where he worked with current Titans defensive coordinator Ray Horton. Eason brings 10 years and 117 games of experience as an NFL player to his new position.

Eason had a 10-year NFL career as a defensive lineman for the Browns, Pittsburgh Steelers and Arizona Cardinals. He finished his career playing two seasons (2011-12) for the Cardinals, where he appeared in 32 games and registered two sacks. Prior to his time with the Cardinals, Eason played four seasons (2007-10) with the Steelers. He appeared in 55 games, including the team's victory at Super Bowl XLIII and loss at Super Bowl XLV.

Originally a fourth-round selection by the Denver Broncos in the 2003 NFL Draft, he spent the season on injured reserve recovering from a training camp injury to his Achilles. The following season, Eason reemerged on the Broncos active roster before being waived and signed by the Browns, with whom he played for three seasons (2004-06).

A native of Lyons, Ga., Eason played college football at Clemson, where he was the first football player in school history to graduate with two years

of eligibility remaining, earning his degree in Sociology in August 2001. In 2008, he earned his Master's in human resources. He played in 47 games with 35 starts for the Tigers and recorded 15 sacks and 30 tackles for loss. He earned first-team All-ACC honors as a senior defensive tackle.

### Nick Eason Coaching Ledger:

2014: Assistant Defensive Line,

Tennessee Titans

2013: Intern Coach, Cleveland Browns





Steve Hoffman enters his 25th season as an NFL coach and his second with the Titans.

In his first season working with the Titans special teams, Tennessee ranked eighth in kickoff return average (24.9) and third in the NFL in punt return defense (6.0). Punter Brett Kern posted the second-highest net average of his career (39.7), a career-high number of punts placed inside the 20 (32) and a career-low number of touchbacks (2).

Hoffman joined the Titans after spending one season as the special teams coordinator for the Oakland Raiders in 2012. In his one season with the Raiders, kicker Sebastian Janikowski posted the highest field goal percentage of his career (91.2%) and was perfect (25/25) inside of 50 yards for the first time in his career.

Hoffman spent three seasons as the special teams coordinator for the Kansas City Chiefs from 2009-11. In his first year with the Chiefs, the special teams group showed significant improvement, moving from 29th to 12th in the yearly special teams rankings by the Dallas Morning News. Punter Dustin Colquitt posted the top single-season net punting average (40.8) in franchise history and kicker Ryan Succop tied for the highest field goal percentage (86.2%) by an NFL rookie since 1970.

Hoffman spent two seasons (2007-08) as an assistant special teams coach for the Miami Dolphins and a season (2006) in the same role for the Atlanta Falcons. In his first season with Miami, kicker Jay Feely established a Dolphins single-season record for field goal percentage (91.3%) and punter Brandon Fields led all rookie punters with a 43.2-yard average.

Hoffman entered the NFL in 1989 with the Dallas Cowboys as the kicking coach, a position he would hold for 16 years. During his time in Dallas, Hoffman's specialists established 15 club records, and he contributed to three world championships as the Cowboys claimed titles in Super Bowls XXVII, XXVIII and XXX. In addition to his special teams role, he also served as the offensive/defensive quality control coach from 1989-95, offensive

quality control coach from 1996-99 and defensive quality control coach from 2000-04.

He started in the coaching ranks with the University of Miami as the kicking coach from 1985-88. While with the Hurricanes, he guided punter Jeff Feagles, who went on to have a stellar NFL career.

Hoffman played quarterback, running back, wide receiver and handled kicking and punting duties during his collegiate career at Dickinson College. He spent one year punting for the Washington Federals of the USFL (1983) and attended NFL training camps with the Washington Redskins (1981, 1983),

Seattle Seahawks (1984) and New Orleans Saints (1985).

Raised in York, Penn., Hoffman has a daughter, Micaela, a son, Luca, and is married to Aline Bazerghi.



2013-14: Special Teams Assistant, Tennessee Titans2012: Special Teams Coordinator, Oakland Raiders

2009-11: Special Teams, Kansas City Chiefs
2007-08: Assistant Special Teams, Miami Dolphins
2006: Assistant Special Teams, Atlanta Falcons

1989-04: Kicking Coach, Dallas Cowboys

Offensive/Defensive Quality Control (1989-04)

Offensive Quality Control (1996-99) Defensive Quality Control (2000-04)

1985-88: Kicking Coach, University of Miami



# SHAWN JEFFERSON Wide Receivers

Shawn Jefferson enters his second season as the wide receivers coach with the Titans after spending eight seasons as a coach for the Detroit Lions, including the last five years as the wide receivers coach.

In his first season with the Titans, Jefferson oversaw wide receiver Kendall Wright's first 1,000-yard season as a pro, the second highest totals of Nate Washington's career in receptions and yards and the maturation of rookie Justin Hunter into a big-play receiver. Wright became the first receiver in franchise history to lead the team in receptions in each of his first two years in the NFL and his 94 receptions last season were the fifth-most for a season in franchise history.

Under Jefferson's guidance in 2012, Calvin Johnson broke the NFL record for receiving yards in a season (1,964), which surpassed Jerry Rice's 1995 record. In fact, over the five years that Jefferson coached Johnson, he led the NFL in receiving yards with 7,080, receiving touchdowns with 50 and receptions of 25 yards or more with 70. He also earned three Pro Bowl invitations (2010, 2011, 2012) and was named All Pro in 2011 and 2012.

In the 2011 season, the wide receiver corps helped the Lions offense reach new heights as the team set franchise marks for completions (423) and passing yards (5,071). Johnson set a then-career mark with 1,681 receiving yards and 16 touchdowns. Wide receiver Nate Burleson posted a career-high 73 receptions and rookie wide receiver Titus Young totaled 48 grabs.

Jefferson originally joined the Lions in 2005 as a coaching assistant. He was promoted to offensive assistant in 2006 and assistant wide receivers coach in 2007.

After his NFL career was complete, he joined the coaching ranks as a volunteer coach at his high school alma mater, Williams Raines H.S. in 2004.

A 13-year NFL veteran, Jefferson played for four teams (San Diego, New England, Atlanta, Detroit) and totaled 195 games played, 7,023 receiving yards and two Super Bowls appearances (XXXIX with the Chargers and XXXI with the Patriots). Jefferson was originally a ninth-round selection of the Houston Oilers in 1991. He played his college football at Central Florida.

Raised in Florida, Jefferson and his wife, Marla, have two daughters, Paige and Faith; and a son, Van.



**2013-14:** Wide Receivers, Tennessee Titans **2008-12:** Wide Receivers, Detroit Lions

2007: Assistant Wide Recievers, Detroit Lions2006: Offensive Assistant, Detroit Lions

2005: Coaching Assistant, Detroit Lions

2004: Volunteer Coach, Williams Raines H.S. (Jacksonville, Fla.)





Nate Kaczor enters his seventh season as an NFL coach, his third with the Titans and second as special teams coach.

In his first season leading the Titans special teams, Tennessee ranked eighth in kickoff return average (24.9) and third in the NFL in punt return defense (6.0). Punter Brett Kern posted the second-highest net average of his career (39.7), a career-high number of punts placed inside the 20 (32) and a career-low number of touchbacks (2).

In 2011, his first campaign with the Titans, Kaczor was the assistant offensive line coach, assisting Bruce Matthews with the group.

Kaczor joined the Titans after spending four seasons (2008-11) with the Jacksonville Jaguars as assistant special teams coach. The Jaguars fielded some of the best special teams units each of those seasons, with Montell Owens earning the AFC special teams spot in the Pro Bowl each of Kaczor's last two years (2010 & 2011). Additionally, Jacksonville's units ranked in the top 10 in a number of categories, including punt return average allowed (2008-11), kickoff return average allowed (2010, 2008) and net punt return average (2010). Punter Adam Podlesh posted a then team-record 39.2 net average in 2010.

Prior to joining the NFL coaching ranks, Kaczor spent 17 years coaching in college. He spent two years at Louisiana-Monroe as co-offensive coordinator (2007) and tight ends coach (2006). The team ranked second in the Sun Belt conference in rushing offense in 2007 and averaged the most points scored (23.5) at the school since 1993.

Kaczor served two seasons (2004-05) as co-offensive coordinator/tight ends coach at Idaho. In 2005, the Vandals passing attack ranked 28th in the nation.

As the offensive coordinator/quarterbacks coach at Nebraska-Kearney from 2000-03, the offense broke or tied 31 records and averaged 35 points per game and 442 yards of offense.

Kaczor began his coaching career at his alma mater, Utah State, in 1991. He would spend nine seasons as an assistant coach for the Aggies as the team won three conference championships and played in two bowl games. As a player at Utah State, Kaczor was a center who was a team captain and earned all-conference honors in 1989.



A native of Scott City, Kan., Kaczor and his wife, Angie, have two children, Kaylee and Micah.

### Nate Kaczor Coaching Ledger:

2013-14: Special Teams, Tennessee Titans

**2012:** Assistant Offensive Line, Tennessee Titans

2008-11: Assistant Special Teams, Jacksonville Jaguars

2007: Co-Offensive Coordinator, Louisiana-Monroe

**2006:** Tight Ends, Louisiana-Monroe

**2004-05:** Co-Offensive Coordinator/Tight Ends, Idaho **2000-03:** Offensive Coordinator, Nebraska-Kearney

1991-99: Offensive Assistant, Utah State



# CANNON MATTHEWS Quality Control Coordinator - Defense

Cannon Matthews joins the Titans after spending 2013 as the defensive coaching intern for the Cleveland Browns.

Prior to his time with the Browns, Matthews spent a season (2012) coaching running backs at Kentucky Christian University. He joined the Knights after assisting the Buffalo Bills coaching staff for four years. With the Bills, he worked with the defense and special teams from 2008-09 and the offense with the running backs from 2010-11. He entered the professional coaching circuit as a personnel intern for the Arena League's Arizona Rattlers

A native of Bedford Heights, Ohio, Matthews earned his sport management degree from Ohio University.

### **Cannon Matthews Coaching Ledger:**

**2014:** Defensive Quality Control, Tennessee Titans

2013: Defensive Coaching Intern,

Cleveland Browns

2012: Running Backs, Kentucky

Christian University

2010-11: Offensive Coaching Assistant,

Buffalo Bills

**2008-09:** Defensive and Special Teams Coaching Assistant, Buffalo Bills





John McNulty brings 23 years of prior coaching experience and 11 NFL seasons to his first year with the Titans. He joins the Titans coaching staff following a season (2013) with the Tampa Bay Buccaneers as quarterbacks coach.

In the time he spent coaching wide receivers and quarterbacks in Arizona (2009-2012), McNulty worked closely with Titans head coach Ken Whisenhunt, then the head coach for the Cardinals.

With the Buccaneers, McNulty guided rookie quarterback Mike Glennon to rookie franchise marks for passing yards and touchdowns. Furthermore, Glennon registered the top passer rating (82.0) among NFL rookies in 2013 and was named to the Pro Football Writers of America All-Rookie team.

Prior to joining Tampa Bay, McNulty spent four seasons (2009-12) with the Arizona Cardinals, three (2009-11) as the wide receivers coach and one (2012) as quarterbacks coach. Under his direction, wide receiver Larry Fitzgerald was selected to three Pro Bowls and earned two All-Pro selections (2009, 2011). Fitzgerald also led the NFL in touchdown receptions (13) in 2010 and became the franchise leader in receiving yards, receiving touchdowns and 100-yard games during their time together.

Between NFL coaching positions, McNulty spent five seasons (2004-08) with Rutgers in varying capacities. His first two seasons with the team were spent as wide receivers coach before being promoted to assistant offensive coordinator/quarterbacks coach for a year and finally offensive coordinator/quarterbacks coach for his final season with the Scarlet Knights. Notably, his 2007 offense set school records for total offense (5,841 yards), points scored (421) and first downs (295). The offensive unit also became the first in NCAA history to include a 3,000-yard passer (Mike Teel-3,140), a 2,000-yard rusher (Ray Rice-2,069) and two 1,000-yard receivers (Kenny Britt-1,232; Tiquan Underwood-1,100) in a single season.

McNulty began his coaching career in 1991 as a graduate assistant for

the University of Michigan, where he spent four years before coaching wide receivers for another three seasons at the University of Connecticut. He joined the NFL ranks with the Jacksonville Jaguars in 1998 as their quality control coach, where he stayed until 2002. He followed his time with the Jaguars with a single season coaching wide receivers for the Dallas Cowboys in 2003.

Playing safety for the Penn State Nittany Lions (1988-90), McNulty was a member of two bowl teams. He graduated in 1990 with a degree in business management.

A native of Pennsylvania, McNulty and his wife, Kim, have four daughters: Abigail, Allison, Megan and Kaitlyn.



### John McNulty Coaching Ledger:

2014: Quarterbacks, Tennessee Titans
2013: Quarterbacks, Tampa Bay Buccaneers
2012: Quarterbacks, Arizona Cardinals
2009-11: Wide Receivers, Arizona Cardinals

2007-08: Offensive Coordinator/Quarterbacks, Rutgers University2006: Asst. Offensive Coordinator/Quarterbacks, Rutgers University

2004-05: Wide Receivers, Rutgers University
2003: Wide Receivers, Dallas Cowboys
2000-02: Wide Receivers, Jacksonville Jaguars
1998-99: Offensive Quality Control, Jacksonville Jaguars

1995-97: Wide Receivers, University of Connecticut
1991-94: Graduate Assistant, University of Michigan



### MIKE MULARKEY Tight Ends

Mike Mularkey enters his 20th year of NFL coaching, three of which were spent as a head coach. As a former NFL tight end, Mularkey played a total of 114 games in nine seasons with the Minnesota Vikings and Pittsburgh Steelers. His experience as a player has molded his style as a position coach.

Mularkey joins the Titans after one season (2012) with the Jacksonville Jaguars as the franchise's fourth head coach, and four seasons (2008-11) with the Atlanta Falcons as offensive coordinator. Over the four-year time span with the Falcons, the team advanced to the postseason three times, ranked ninth in the NFL in total yards (354.8 per game), seventh in points (24.5), eighth in rushing yards (125.7), third in fewest turnovers (84), fourth in fewest sacks allowed (93), and sixth in third down conversions (44.2).

In three of the four years with the Falcons, Mularkey's offense produced a 3,000-yard passer, a 1,000-yard receiver and a 1,000-yard rusher in the same season. His guidance saw the rise of quarterback Matt Ryan, wide receiver Roddy White, running back Michael Turner; and the continued growth of tight end Tony Gonzalez, who totaled 233 receptions and 19 touchdowns in their three years together. In 2010, Sporting News named Mularkey "Coordinator of the Year."

Prior to his time with the Falcons, Mularkey spent two seasons (2006-07) with the Miami Dolphins as the offensive coordinator in 2006, and tight ends coach in 2007. He joined the Dolphins after serving as head coach for the Buffalo Bills for two seasons (2004-05). In his first season with the team, the Bills finished 9-7, marking their only winning season over the last decade.

Eight seasons (1996-2003) with the Pittsburgh Steelers preceded Mularkey's time with the Bills. Mularkey served as the tight ends coach in his first five seasons. He molded Mark Bruener into an outstanding run-blocking tight end. His final three seasons were spent as offensive coordinator, during which time he directed two top five offenses (3rd, 2001 and 5th, 2002) and earned Assistant Coach of the Year in 2001 from the Pro Football

Writers of America.

Mularkey entered the coaching ranks in 1993, overseeing the offensive line at Concordia College. He transitioned into the NFL in 1994, where he began as a quality control coach for the Tampa Bay Buccaneers before being promoted to tight ends coach the following season (1995).

Selected in the ninth round by the San Francisco 49ers in 1983, Mularkey was waived following his first training camp. He was signed by the Vikings, where he played for six seasons, before finishing his career with three years at Pittsburgh. He totaled 102 receptions and 1,222 career yards.



Raised in South Florida, Mularkey attended the University of Florida. He and his wife, Betsy, have two sons – Patrick and Shane.

### Mike Mularkey Coaching Ledger:

2014: Tight Ends, Tennessee Titans
2012: Head Coach, Jacksonville Jaguars
2008-11: Offensive Coordinator, Atlanta Falcons
2007: Tight Ends, Miami Dolphins

**2006:** Offensive Coordinator, Miami Dolphins **2004-05:** Head Coach, Buffalo Bills

2001-03: Offensive Coordinator, Pittsburgh Steelers

1996-00: Tight Ends, Pittsburgh Steelers
1995: Tight Ends, Tampa Bay Buccaneers
1994: Quality Control, Tampa Bay Buccaneers
1993: Offensive Line, Concordia College

16



Kevin Patullo enters his sixth season in the NFL as the assistant wide receivers coach for the Titans after spending three seasons (2010-12) with the Buffalo Bills.

In his three years with the Bills, he served as quality control coach and assistant wide receivers coach. In his time there, he saw wide receiver Stevie Johnson post three consecutive 1,000-yard receiving seasons (2010-1,073; 2011-1,004; 2012-1,046).

His NFL coaching debut came in 2007 with the Kansas City Chiefs, where he spent two seasons as offensive assistant/quality control coach, including a stint working with the wide receivers. Prior to his time with the Chiefs, Patullo served three years (2004-06) as an offensive graduate assistant at the University of Arizona. He began his coaching career for his alma mater, the University of South Florida, in 2003 as a graduate assistant. Patullo graduated from South Florida after playing both quarterback and wide receiver from 1999 to 2002.

A native of Hillsborough, N.J., Patullo and his wife, Nichole, have a daughter, Lauren, and son, Logan.

### **Kevin Patullo Coaching Ledger:**

2014: Assistant Wide Receivers,

Tennessee Titans

2012: Offensive Quality Control/Assis-

tant Wide Receivers, Buffalo Bills

2010-11: Offensive Quality Control, Buffalo

Bills

2007-08: Offensive Assistant/Quality

Control, Kansas City Chiefs

2004-06: Offensive Graduate Assistant,

University of Arizona

2003-04: Graduate Assistant, University of

South Florida





# ARTHUR SMITH Assistant Tight Ends

Arthur Smith enters his fourth season with the Titans and first as the assistant tight ends coach. Last season he assisted both the offensive line and tight ends coaches.

In 2012, he was an offensive assistant/quality control coach. In his first year with the team in 2011, he assisted the defense as a defensive assistant/quality control coach.

Smith spent two years as the defensive quality control coach for the Washington Redskins from 2007-08. During the spring of 2007, he worked as a college scouting assistant for the Redskins. In 2010, he worked at Ole Miss as an administrative assistant/defensive intern and coached primarily with the linebackers. Smith graduated from North Carolina and played offensive line before joining the coaching staff for one season (2006) as a graduate assistant, where he worked with the offensive line.

Born and raised in Memphis, Tenn., he went to high school at Georgetown Prep (North Bethesda, Md.). Smith and his wife, Allison, currently live in Nashville with their son, Tanner.

### **Arthur Smith Coaching Ledger:**

2014: Assistant Tight Ends, Tennessee

Titans

2013: Offensive Line/Tight End

Assistant, Tennessee Titans

2012: Offensive Assistant/Quality

Control, Tennessee Titans

**2011:** Defensive Assistant/Quality Control, Tennessee Titans

2010: Administrative Asst./Defensive

Intern, University of Mississippi

**2007-08:** Defensive Assistant/Quality Control, Washington Redskins

**2006:** Graduate Assistant, University of

North Carolina





Giff Smith enters his 22nd year of coaching, his fourth NFL seasons and his first with the Titans. After three seasons (2010-12) as the defensive line coach for the Buffalo Bills, Smith arrives with experience and knowledge from working with a both 4-3 (2012) and 3-4 (2010-11) defensive fronts on the NFL level

In his final season with the Bills, defensive end Mario Williams arrived as a free agent and posted a team-high 10.5 sacks. Under Smith's watchful eye, defensive tackle Kyle Williams developed into one of the best young interior linemen in the NFL, earning his first Pro Bowl selection in 2010 and a second designation in 2012. In 2011, rookie defensive tackle Marcell Dareus led the team with 5.5 sacks and posted 43 total tackles, 10 of which were for a loss.

Prior to joining the NFL circuit, Smith spent 19 years in the college arena. Six of these seasons (2004-09) were spent as the defensive line coach at Georgia Tech. Under his direction, the Yellow Jackets led the nation in sacks (47) in 2007, and ranked second in the nation for tackles for loss. Furthermore, Smith coached current Titans defensive end/linebacker Derrick Morgan to ACC Defensive Player of the Year in 2009. Morgan posted 12.5 sacks in his final college season and, over the course of his collegiate career, he registered 19.5 sacks.

Smith launched his coaching career as a graduate assistant at Arkansas (1991-93) and Georgia (1994-95). He went on to spend three seasons (1996-98) coaching the wide receivers and then the secondary for his alma mater, Georgia Southern. Before joining the Georgia Tech staff, Smith spent five seasons (1999-03) at Tulane coaching the defensive line. In his final three years with the Green Wave, he served as recruiting coordinator and

also held the title of associate head coach.

A three-time All-America defensive end at Georgia Southern, Smith served as a team captain as a senior and was part of three NCAA I-AA national title teams (1986, 1989, 1990). He was inducted into the Eagles Athletic Hall of Fame in 2000.

A native of Mableton, Ga., Smith and his wife, Jennifer, have two children: Ava and Sam

### Giff Smith Coaching Ledger:

2014: Defensive Line, Tennessee Titans

2010-12: Defensive Line, Buffalo Bills

2006-09: Defensive Line/Recruiting Coordinator, Georgia Tech

2004-05: Defensive Line, Georgia Tech

2001-03: Associate Head Coach/Defensive Line/Recruiting Coordinator,

Tulane

2000: Defensive Line/Recruiting Coordinator, Tulane

1999: Defensive Line, Tulane
1997-98: Secondary, Georgia Southern
1996: Wide Receivers, Georgia Southern
1994-95: Graduate Assistant, Georgia

1991-93: Graduate Assistant, Arkansas



Lou Spanos enters his 20th year of coaching, his 18th in the NFL and first year for the Titans. Spanos joined the staff after spending two seasons as UCLA's defensive coordinator.

Last year, as defensive coordinator for the Bruins, Spanos' defense only allowed 23.2 points per game and 34.9 percent on third down, to rank among the top teams in the PAC-12. The team finished eighth in the nation in sacks; and in his two years as coordinator, the Bruins totaled 79 sacks and 58 forced turnovers. During his two seasons with the Bruins, he transitioned 2014 first-round pick Anthony Barr from an offensive player into an All-American linebacker who totaled 23.5 sacks. He also coached defensive end Datone Jones, who would become the Green Bay Packers first-round pick in 2013.

Prior to his time with the Bruins, Spanos spent two seasons (2010-11) as the linebackers coach for the Washington Redskins, during which time linebacker London Fletcher earned two Pro Bowl selections and Brian Orakpo earned one invite.

The previous 15 seasons, Spanos was a defensive assistant with the Pittsburgh Steelers. He joined the Steelers in 1994 as an intern in the scouting department before being promoted to a defensive assistant the following season. As an assistant, he worked closely with the linebackers and the secondary. During this time, the Steelers defense ranked among the top 10 in total yards allowed 13 times, including four number-one rankings. Spanos earned two championships in Super Bowls XL and XLIII, and

coached in Super Bowl XXX. During his tenure, nine Steeler linebackers made a total of 19 Pro Bowl appearances – Kevin Greene (2), Greg Lloyd (2), Chad Brown (1), Levon Kirkland (2), Jason Gildon (3), Kendrell Bell (1), Joey Porter (3), James Farrior (2) and James Harrison (3).

Raised in Pittsburgh, Pa., Spanos played four years (1989-92) at center/guard for Tulsa, where he spent one additional season as a student assistant working with the linebackers. He and his wife, Timme, have three children: Zachary, Caleb, and Gabriella.

### Lou Spanos Coaching Ledger:

2014: Linebackers, Tennessee Titans
2012-13: Defensive Coordinator, UCLA
2010-11: Linebackers, Washington Redskins
1995-09: Defensive Assistant, Pittsburgh Steelers

1993: Student Assistant, Tulsa







Luke Steckel enters his second season with the Titans and first as an offensive assistant. In his first year with Tennessee he served as the assistant to the head coach.

Steckel joined the Titans after spending four seasons with the Cleveland Browns as the assistant to the head coach. In that capacity, he handled a variety of duties for the head coach and the coaching staff.

Steckel was a three-year letterman as a linebacker at Princeton (2004-06), where he earned a degree in political economy. As a senior, he served as team captain and led the Tigers to a 9-1 record and the Ivy League Championship.

Born in Boston, Steckel is the son of former Titans offensive coordinator Les Steckel. Luke Steckel went to Brentwood (Tenn.) High School, where

he helped the team to a 5A State Championship as team captain in his senior season.

### **Luke Steckel Coaching Ledger:**

2014: Offensive Assistant, Tennessee Titans

2013: Assistant to the Head Coach, Tennessee Titans

2009-12: Assistant to the Head Coach,

Cleveland Browns





# MIKE SULLIVAN Assistant Offensive Line

Mike Sullivan enters his 12th as an NFL coach and his first season as assistant offensive line coach for the Titans. He joined the Titans staff after coaching the offensive line for the Cleveland Browns in 2013. Having played the position for a number of years within the league, Sullivan brings experience and insight to his new position.

In 2013, Sullivan coached two of the Browns linemen to Pro Bowl selections – tackle Joe Thomas and center Alex Mack. His third stint with the Browns was preceded by four seasons as an offensive line coach for the San Diego Chargers. His coaching helped lead the Chargers offensive unit to average 1,640 rushing yards and 13 rushing touchdowns per season. He also guided guard Kris Dielman to three Pro Bowl selections (2009, 2010, 2011).


Prior to joining the Chargers, Sullivan coached for the Browns on two separate occasions: first from 2001-04 as an assistant offensive line coach and then from 2007-08 as offensive line coach. His second round with the team helped produce two consecutive Pro Bowl selections for tackle Joe Thomas.

Sullivan also has three seasons of college experience, as an offensive line coach for Western Michigan from 2005-06 and as a graduate assistant for his alma mater, the University of Miami (Fla.) in 2000. His coaching career began abroad in 1997, where he spent five seasons coaching in Germany, France and Spain for teams within the European Federation of American Football.

A four-year starter (48 games) at the University of Miami (Fla.) from

1987-90, Sullivan played both guard and tackle collegiately before being drafted in the sixth round of the 1991 NFL Draft by the Dallas Cowboys. He was a member of two National Title teams for the Miami Hurricanes in 1987 and 1989 and was inducted into the University of Miami Sports Hall of Fame in 2009. Sullivan would go on to play a total of 48 NFL games, all for the Tampa Bay Buccaneers from 1992-95.

A native of Chicago, Sullivan and his wife, Carole, have two sons, Patrick and John, and a daughter, Teagan.



### Mike Sullivan Coaching Ledger:

2014: Assistant Offensive Line, Tennessee Titans

2013: Offensive Line, Cleveland Browns2009-12: Offensive Line, San Diego Chargers

2007-08: Offensive Line, Cleveland Browns 2005-06: Offensive Line, Western Michigan University

2001-04: Assistant Offensive Line, Cleveland Browns2000: Graduate Assistant, University of Miami (Fla.)



# **VETERANS & DRAFT PICKS**

	TENNESSEE TITANS ALPHABETICAL ROSTER								
NO.	NAME	POS.	HT.	WT.	BIRTHDATE	EXP.	COLLEGE	HOMETOWN	ACQUIRED
76	Adams, Jeff	Т	6-7	305	9/6/89	1	Columbia	Berwyn, III.	FA-'13
26	Anderson, Ri'Shard	CB	5-11	194	4/3/91	R	Syracuse	Miramar, Fla.	FA-'14
350	Andrews, Antonio	RB	5-10	225	8/17/92	R	Western Kentucky	Fort Campbell, Ky.	FA-'14
35d	Anthony, Marc	СВ	5-11	196	11/14/89	1	California	Chandler, Ariz.	FA-'14
78	Anunoby, Chigbo	DL	6-4	324	1/4/89	1	Morehouse	Jefferson City, Mo.	FA-'13
56	Ayers, Akeem	LB	6-3	255	7/10/89	4	UCLA	Los Angeles, Calif.	D2-'11
57	Bailey, Patrick	LB	6-4	243	11/19/85	7	Duke	Elmendorf, Texas	W (PIT)-'10
44	Battle, Jackie	RB	6-2	240	10/1/83	7	Houston	Houston, Texas	FA-'13
3	Bonani, Maikon	K	5-10	183	1/29/89	1	South Florida	Matáo, Brazil	FA-'14
48	Brinkley, Beau	LS	6-4	248	1/25/90	3	Missouri	Kearney, Mo.	FA-'12
55	Brown, Zach	LB	6-1	248	10/23/89	3	North Carolina	Estill, S.C.	D2-'12
37	Campbell, Tommie	СВ	6-3	198	9/19/87	4	California (Pa.)	Aliquippa, Pa.	D7b-'11
99	Casey, Jurrell	DL	6-1	305	12/5/89	4	Southern California	Long Beach, Calif.	D3-'11
4	Coons, Travis	K	6-1	194	2/6/92	R	Washington	Alta Loma, Calif.	FA-'14
51	Copeland, Brandon	LB	6-3	260	7/2/91	1	Pennsylvania	Sykesville, Md.	FA-'13
41	Dickerson, Dorin	TE	6-1	226	3/31/88	4	Pittsburgh	Oakdale, Pa.	FA-'14
79d	Dixon, Marcus	DE	6-4	295	9/16/84	3	Hampton	Rome, Ga.	FA-'14
98	Edwards, Lavar	DE	6-4	278	4/29/90	2	Louisiana State	New Orleans, La.	D5-'13
53	Fokou, Moise	LB	6-1	243	8/28/85	6	Maryland	Rockville, Md.	UFA (IND)-'13
46	Gilbert, David	LB	6-4	254	10/31/91	R	Miami (Fla.)	Coral Springs, Fla.	FA-'14
50	Gooden, Zaviar	LB	6-1	231	8/31/90	2	Missouri	Pflugerville, Texas	D3b-'13
23	Greene, Shonn	RB	5-11		8/21/85	6	lowa	Sicklerville, N.J.	UFA (NYJ)-'13
33	Griffin, Michael	S	6-0	233 215	1/4/85	8	Texas	Austin, Texas	D1-'07
	·							•	
80	Hagan, Derek	WR	6-2	210	9/21/84	8	Arizona State	Palmdale, Calif.	FA-'14
94	Hill, Sammie	DL	6-4	328	11/8/86	6	Stillman	West Blocton, Ala.	UFA (DET)-'13
47	Hinds, David	LB	6-0	235	2/25/90	1	Florida Atlantic	Miami, Fla.	FA-'14
69	Horn, Tyler	G/C	6-4	305	3/1/89	1	Miami (Fla.)	Memphis, Tenn.	FA-'13
18	Horton, Julian	WR	6-1	205	12/12/91	R	Arkansas	Norcross, Ga.	FA-'14
28	Huff, Marqueston	DB	5-11	196	4/6/92	R	Wyoming	Texarkana, Texas	D4b-'14
15	Hunter, Justin	WR	6-4	203	5/20/91	2	Tennessee	Virginia Beach Va.	D2-'13
61	Ikard, Gabe	С	6-4	304	9/26/90	R	Oklahoma	Oklahoma City, Okla.	FA-'14
45	James, Waymon	RB	5-8	203	1/24/91	R	Texas Christian	Sherman, Texas	FA-'14
90	Johnson, Antonio	DL	6-3	328	12/8/84	8	Mississippi State	Leland, Miss.	UFA (IND)-'13
75	Jones, DaQuan	DL	6-4	322	12/17/91	R	Penn State	Johnson City, N.Y.	D4a-'14
6	Kern, Brett	P	6-2	214	2/17/86	7	Toledo	Grand Island, N.Y.	W (DEN)-'09
97	Klug, Karl	DE	6-3	278	3/31/88	4	Iowa	Caledonia, Minn.	D5-'11
67	Levitre, Andy	G	6-2	303	5/15/86	6	Oregon State	Santa Cruz, Calif.	UFA (BUF)-'13
77	Lewan, Taylor	Т	6-7	309	7/22/91	R	Michigan	Cave Creek, Ariz.	D1-'14
10	Locker, Jake	QB	6-3	223	6/15/88	4	Washington	Ferndale, Wash.	D1-'11
83	Mariani, Marc	WR	6-1	187	5/2/87	5	Montana	Havre, Mont.	D7a-'10
93	Martin, Mike	DL	6-1	298	9/1/90	3	Michigan	Detroit, Mich.	D3-'12
52	McCarthy, Colin	LB	6-1	243	5/30/88	4	Miami (Fla.)	Tampa, Fla.	D4a-'11
22	McCluster, Dexter	RB	5-8	170	8/25/88	5	Mississippi	Largo, Fla.	UFA (KC)-'14
30	McCourty, Jason	CB	6-0	193	8/13/87	6	Rutgers	Nyack, N.J.	D6a-'09
64	McCray, Justin	G	6-3	321	5/31/92	R	Central Florida	Miami, Fla.	FA-'14
79o	Merisma, Viondy	G/T	6-2	294	6/20/91	R	American International	Waltham, Mass.	FA-'14
7	Mettenberger, Zach	QB	6-5	224	7/16/91	R	Louisiana State	Watkinsville, Ga.	D6-'14
42	Mooney, Collin	FB	5-10	238	4/3/86	2	Army	Katy, Texas	FA-'12
91	Morgan, Derrick	LB/DE	6-3	261	1/6/89	5	Georgia Tech	Coatesville, Pa.	D1-'10
72	Oher, Michael	Т	6-4	315	5/28/86	6	Mississippi	Memphis, Tenn.	UFA (BAL)-'14
66	Olsen, Eric	G/C	6-3	305	6/16/88	3	Notre Dame	Staten Island, N.Y.	UFA (PIT)-'14
32	Pellerin, Micah	DB	6-0	192	11/23/88	2	Hampton	New Orleans, La.	W (DAL)-'13
58	Phillips, Shaun	LB	6-3	255	5/13/81	11	Purdue	Willingboro, N.J.	UFA (DEN)-'14
92	Pitoitua, Ropati	DE	6-8	298	4/6/85	5	Washington State	Lakewood, Wash.	UFA (KC)-'13
73	Poehls, Will	T	6-8	334	11/27/91	R	Montana	Chandler, Ariz.	FA-'14
31	Pollard, Bernard	S	6-1	226	12/23/84	9	Purdue	Fort Wayne, Ind.	FA-'13
14	Preston, Michael	WR	6-5	213	6/1/89	2	Heidelberg	Euclid, Ohio	FA-'11
16	Reynolds, Jaz	WR	6-2	201	2/26/91	R	Oklahoma	Houston, Texas	FA-'14
81	Richardson, Rico	WR	6-1	185	7/1/91	1	Jackson State	Natchez, Miss.	FA-'14
17	Robiskie, Brian	WR	6-4	212	12/3/87	6	Ohio State	Cleveland, Ohio	FA-'14
. /	Robiolio, Dilaii	**!	U T	-12	12/0/01	0	Jillo Otato	Ciovolaria, Offic	171 17

		TENN	ESSE	E TIT	ANS ALPH	IABI	TICAL ROSTER	R (CONTINUED)	
NO.	NAME	POS.	HT.	WT.	BIRTHDATE	EXP.	COLLEGE	HOMETOWN	ACQUIRED
71	Roos, Michael	Т	6-7	313	10/5/82	10	Eastern Washington	Vancouver, Wash.	D2-'05
20	Sankey, Bishop	RB	5-10	209	9/15/92	R	Washington	Wadsworth, Ohio	D2-'14
89	Schepler, Jason	TE	6-2	262	2/6/90	1	Northern Illinois	Sycamore, III.	FA-'14
86	Schiltz, Adam	TE	6-4	256	6/27/90	1	Emporia State	Ponca City, Okla.	FA-'13
62	Schwenke, Brian	С	6-3	318	3/22/91	2	California	Oceanside, Calif.	D4-'13
24	Sensabaugh, Coty	СВ	5-11	187	11/15/88	3	Clemson	Kingsport, Tenn.	D4-'12
38	Smith, Hakeem	S	6-0	194	11/9/89	R	Louisville	Jonesboro, Ga.	FA-'14
60	Spencer, Chris	G/C	6-3	308	3/28/82	10	Mississippi	Flora, Miss.	UFA (CHI)-'13
39	Stafford, Daimion	S	6-1	218	2/18/91	2	Nebraska	Riverside, Calif.	D7-'13
88	Stevens, Craig	TE	6-3	263	9/1/84	7	California	San Pedro, Calif.	D3-'08
68	Stingily, Byron	Т	6-5	318	9/9/88	4	Louisville	Country Club Hills, III.	D6-'11
84	Thompson, Taylor	TE	6-6	268	10/19/89	3	Southern Methodist	Prosper, Texas	D5-'12
82	Walker, Delanie	TE	6-0	248	8/12/84	9	Central Missouri	Pomona, Calif.	UFA (SF)-'13
19	Walker, Derel	WR	6-1	188	6/29/91	R	Texas A&M	Hillsboro, Texas	FA-'14
70	Warmack, Chance	G	6-2	323	9/14/91	2	Alabama	Atlanta, Ga.	D1-'13
29	Washington, Leon	RB	5-8	192	8/29/82	9	Florida State	Jacksonville, Fla.	FA-'13
85	Washington, Nate	WR	6-1	183	8/28/83	10	Tiffin	Toledo, Ohio	UFA (PIT)-'09
12	Whitehurst, Charlie	QB	6-5	226	8/6/82	9	Clemson	Duluth, Ga.	UFA (SD)-'14
49	Willard, Jonathan	LB	6-2	231	1/10/90	1	Clemson	Loris, S.C.	FA-'13
11	Williams, Isaiah	WR	6-2	201	1/30/87	1	Maryland	Montclair, N.J.	FA-'14
54	Williamson, Avery	LB	6-1	246	3/9/92	R	Kentucky	Milan, Tenn.	D5-'14
21	Wilson, George	S	6-0	210	3/14/81	9	Arkansas	Paducah, Ky.	FA-'13
8	Wilson, Tyler	QB	6-2	215	8/16/89	1	Arkansas	Fort Smith, Ark.	FA-'13
95	Wimbley, Kamerion	LB/DE	6-4	258	10/13/83	9	Florida State	Wichita, Kansas	FA-'12
96	Woods, Al	DL	6-4	307	3/25/87	5	Louisiana State	Elton, La.	UFA (PIT)-'14
59	Woodyard, Wesley	LB	6-0	233	7/21/86	7	Kentucky	LaGrange, Ga.	UFA (DEN)-'14
36	Wooten, Khalid	CB	5-11	212	2/19/90	1	Nevada	Rialto, Calif.	D6-'13
25	Wreh-Wilson, Blidi	CB	6-1	198	12/5/89	2	Connecticut	Edinboro, Pa.	D3a-'13
13	Wright, Kendall	WR	5-10	191	11/12/89	3	Baylor	Pittsburg, Texas	D1-'12
40	Wright, Winston	CB	5-10	190	3/16/91	R	South Dakota State	Lee's Summit, Mo.	FA-'14
RES	ERVE/INJURED:								
41	Gayle, James	LB	6-4	259	2/15/91	R	Virginia Tech	Hampton, Va.	FA-'14
81	Stewart, Josh	WR	5-10	178	10/22/92	R	Oklahoma State	Denton, Texas	FA-'14
18	Ward, Eric	WR	5-11	203	7/24/90	R	Texas Tech	Wichita Falls, Texas	FA-'14

Active Roster Count: 90 As of July 14, 2014

TENNESSEE TITANS NUMERICAL ROSTER									
10.	NAME	POS.	HT.	WT.	AGE	EXP.	COLLEGE	HOMETOWN	ACQUIRED
3	Maikon Bonani	K	5-10	183	25	1	South Florida	Matáo, Brazil	FA-'14
ļ	Travis Coons	K	6-1	194	22	R	Washington	Alta Loma, Calif.	FA-'14
6	Brett Kern	Р	6-2	214	28	7	Toledo	Grand Island, N.Y.	W (DEN)-'09
,	Zach Mettenberger	QB	6-5	224	22	R	Louisiana State	Watkinsville, Ga.	D6-'14
3	Tyler Wilson	QB	6-2	215	24	1	Arkansas	Fort Smith, Ark.	FA-'13
0	Jake Locker	QB	6-3	223	26	4	Washington	Ferndale, Wash.	D1-'11
1	Isaiah Williams	WR	6-2	201	27	1	Maryland	Montclair, N.J.	FA-'14
2	Charlie Whitehurst	QB	6-5	226	31	9	Clemson	Duluth, Ga.	UFA (SD)-'14
3	Kendall Wright	WR	5-10	191	24	3	Baylor	Pittsburg, Texas	D1-'12
4	Michael Preston	WR	6-5	213	25	2	Heidelberg	Euclid, Ohio	FA-'11
5	Justin Hunter	WR	6-4	203	23	2	Tennessee	Virginia Beach, Va.	D2-'13
6	Jaz Reynolds	WR	6-2	201	23	R	Oklahoma	Houston, Texas	FA-'14
7	Brian Robiskie	WR	6-4	212	26	6	Ohio State	Cleveland, Ohio	FA-'14
8	Julian Horton	WR	6-1	205	22	R	Arkansas	Norcross, Ga.	FA-'14
9	Derel Walker	WR	6-1	188	23	R	Texas A&M	Hillsboro, Texas	FA-'14
20	Bishop Sankey	RB	5-10	209	21	R	Washington	Wadsworth, Ohio	D2-'14
21	George Wilson	S	6-0	210	33	9	Arkansas	Paducah, Ky.	FA-'13
22	Dexter McCluster	RB	5-8	170	25	5	Mississippi	Largo, Fla.	UFA (KC)-'14
23	Shonn Greene	RB	5-11	233	28	6	Iowa	Sicklerville, N.J.	UFA (NYJ)-'13
24	Coty Sensabaugh	СВ	5-11	187	25	3	Clemson	Kingsport, Tenn.	D4-'12

		TEN	INES <u>S</u>	SEE T	TANS	NUME	RICAL ROSTER (	CONTINUED)	
NO.	NAME	POS.	HT.	WT.	AGE	EXP.	COLLEGE	HOMETOWN	ACQUIRED
25	Blidi Wreh-Wilson	СВ	6-1	198	24	2	Connecticut	Edinboro, Pa.	D3a-'13
26	Ri'Shard Anderson	СВ	5-11	194	23	R	Syracuse	Miramar, Fla.	FA-'14
28	Marqueston Huff	DB	5-11	196	22	R	Wyoming	Texarkana, Texas	D4b-'14
29	Leon Washington	RB	5-8	192	31	9	Florida State	Jacksonville, Fla.	FA-'13
30	Jason McCourty	CB	6-0	193	26	6	Rutgers	Nyack, N.J.	D6a-'09
31	Bernard Pollard	S	6-1	226	29	9	Purdue	Fort Wayne, Ind.	FA-'13
32	Micah Pellerin	DB	6-0	192	25	2	Hampton	New Orleans, La.	W (DAL)-'13
33	Michael Griffin	S	6-0	215	29	8	Texas	Austin, Texas	D1-'07
		RB	5-10	225	29			•	FA-'14
350	Antonio Andrews					R	Western Kentucky	Fort Campbell, Ky.	
	Marc Anthony	CB	5-11	196	24	1	California	Chandler, Ariz.	FA-'14
36	Khalid Wooten	СВ	5-11	212	24	1	Nevada	Rialto, Calif.	D6-'13
37	Tommie Campbell	СВ	6-3	198	26	4	California (Pa.)	Aliquippa, Pa.	D7b-'11
38	Hakeem Smith	S	6-0	194	24	R	Louisville	Jonesboro, Ga.	FA-'14
39	Daimion Stafford	S	6-1	218	23	2	Nebraska	Riverside, Calif.	D7-'13
10	Winston Wright	CB	5-10	190	23	R	South Dakota State	Lee's Summit, Mo.	FA-'14
11	Dorin Dickerson	TE	6-1	226	26	4	Pittsburgh	Oakdale, Pa.	FA-'14
12	Collin Mooney	FB	5-10	238	28	2	Army	Katy, Texas	FA-'12
14	Jackie Battle	RB	6-2	240	30	7	Houston	Houston, Texas	FA-'13
45	Waymon James	RB	5-8	203	23	R	Texas Christian	Sherman, Texas	FA-'14
46	David Gilbert	LB	6-4	254	22	R	Miami (Fla.)	Coral Springs, Fla.	FA-'14
17	David Hinds	LB	6-0	235	24	1	Florida Atlantic	Miami, Fla.	FA-'14
18	Beau Brinkley	LS	6-4	248	24	3	Missouri	Kearney, Mo.	FA-'12
19	Jonathan Willard	LB	6-2	231	24	1	Clemson	Loris, S.C.	FA-'13
50	Zaviar Gooden	LB	6-1	231	23	2	Missouri	Pflugerville, Texas	D3b-'13
51	Brandon Copeland	LB	6-3	260	23	1	Pennsylvania	Sykesville, Md.	FA-'13
52	Colin McCarthy	LB	6-1	243	26	4	Miami (Fla.)	Tampa, Fla.	D4a-'11
	Moise Fokou	LB	6-1		28		, ,	Rockville, Md.	
53				243		6	Maryland		UFA (IND)-'13
54	Avery Williamson	LB	6-1	246	22	R	Kentucky	Milan, Tenn.	D5-'14
55	Zach Brown	LB	6-1	248	24	3	North Carolina	Estill, S.C.	D2-'12
56	Akeem Ayers	LB	6-3	255	25	4	UCLA	Los Angeles, Calif.	D2-'11
57	Patrick Bailey	LB	6-4	243	28	7	Duke	Elmendorf, Texas	W (PIT)-'10
58	Shaun Phillips	LB	6-3	255	33	11	Purdue	Willingboro, N.J.	UFA (DEN)-'14
59	Wesley Woodyard	LB	6-0	233	27	7	Kentucky	LaGrange, Ga.	UFA (DEN)-'14
60	Chris Spencer	G/C	6-3	308	32	10	Mississippi	Flora, Miss.	UFA (CHI)-'13
61	Gabe Ikard	С	6-4	304	23	R	Oklahoma	Oklahoma City, Okla.	FA-'14
62	Brian Schwenke	С	6-3	318	23	2	California	Oceanside, Calif.	D4-'13
64	Justin McCray	G	6-3	321	22	R	Central Florida	Miami, Fla.	FA-'14
66	Eric Olsen	G/C	6-3	305	26	3	Notre Dame	Staten Island, N.Y.	UFA (PIT)-'14
67	Andy Levitre	G	6-2	303	28	6	Oregon State	Santa Cruz, Calif.	UFA (BUF)-'13
68	Byron Stingily	Т	6-5	318	25	4	Louisville	Country Club Hills, III.	D6-'11
50 59	Tyler Horn	G/C	6-4	305	25	1	Miami (Fla.)	Memphis, Tenn.	FA-'13
70	Chance Warmack	G G	6-2	323	22	2	Alabama	Atlanta, Ga.	D1-'13
71	Michael Roos	T	6-7	313	31	10	Eastern Washington	Vancouver, Wash.	D1- 13 D2-'05
	Michael Oher	T			28		•	Memphis, Tenn.	
72 72			6-4	315		6 P	Mississippi Montana		UFA (BAL)-'14
73	Will Poehls	T	6-8	334	22	R	Montana	Chandler, Ariz.	FA-'14
75	DaQuan Jones	DL	6-4	322	22	R	Penn State	Johnson City, N.Y.	D4a-'14
76	Jeff Adams	T	6-7	305	24	1	Columbia	Berwyn, III.	FA-'13
77	Taylor Lewan	Т	6-7	309	22	R	Michigan	Cave Creek, Ariz.	D1-'14
78	Chigbo Anunoby	DL	6-4	324	25	1	Morehouse	Jefferson City, Mo.	FA-'13
'9d	Marcus Dixon	DE	6-4	295	29	3	Hampton	Rome, Ga.	FA-'14
<b>7</b> 90	Viondy Merisma	G/T	6-2	294	23	R	American International	Waltham, Mass.	FA-'14
30	Derek Hagan	WR	6-2	210	29	8	Arizona State	Palmdale, Calif.	FA-'14
31	Rico Richardson	WR	6-1	185	23	1	Jackson State	Natchez, Miss.	FA-'14
32	Delanie Walker	TE	6-0	248	29	9	Central Missouri	Pomona, Calif.	UFA (SF)-'13
33	Marc Mariani	WR	6-1	187	27	5	Montana	Havre, Mont.	D7a-'10
	Taylor Thompson	TE	6-6	268	24	3	Southern Methodist	Prosper, Texas	D5-'12
34	.ajioi illollipaoli							• •	
	Nate Washington	WR	6-1	183	30	1()	Littin	INIEGO UNIO	I JEA / PI I 1_'Nu
84 85 86	Nate Washington Adam Schiltz	WR TE	6-1 6-4	183 256	30 24	10 1	Tiffin Emporia State	Toledo, Ohio Ponca City, Okla.	UFA (PIT)-'09 FA-'13

	TENNESSEE TITANS NUMERICAL ROSTER (CONTINUED)								
NO.	NAME	POS.	HT.	WT.	AGE	EXP.	COLLEGE	HOMETOWN	ACQUIRED
89	Jason Schepler	TE	6-2	262	24	1	Northern Illinois	Sycamore, III.	FA-'14
90	Antonio Johnson	DL	6-3	328	29	8	Mississippi State	Leland, Miss.	UFA (IND)-'13
91	Derrick Morgan	LB/DE	6-3	261	25	5	Georgia Tech	Coatesville, Pa.	D1-'10
92	Ropati Pitoitua	DE	6-8	298	29	5	Washington State	Lakewood, Wash.	UFA (KC)-'13
93	Mike Martin	DL	6-1	298	23	3	Michigan	Detroit, Mich.	D3-'12
94	Sammie Hill	DL	6-4	328	27	6	Stillman	West Blocton, Ala.	UFA (DET)-'13
95	Kamerion Wimbley	LB/DE	6-4	258	30	9	Florida State	Wichita, Kansas	FA-'12
96	Al Woods	DL	6-4	307	27	5	Louisiana State	Elton, La.	UFA (PIT)-'14
97	Karl Klug	DE	6-3	278	26	4	Iowa	Caledonia, Minn.	D5-'11
98	Lavar Edwards	DE	6-4	278	24	2	Louisiana State	New Orleans, La.	D5-'13
99	Jurrell Casey	DL	6-1	305	24	4	Southern California	Long Beach, Calif.	D3-'11
RES	SERVE/INJURED:								
18	Eric Ward	WR	5-11	203	23	R	Texas Tech	Wichita Falls, Texas	FA-'14
41	James Gayle	LB	6-4	259	23	R	Virginia Tech	Hampton, Va.	FA-'14
81	Josh Stewart	WR	5-10	178	21	R	Oklahoma State	Denton, Texas	FA-'14

Active Roster Count: 90 As of July 14, 2014

### **HEAD COACH:** KEN WHISENHUNT

ASSISTANT COACHES: RAY HORTON (defensive coordinator), JASON MICHAEL (offensive coordinator), STEVE WATTERSON (strength and conditioning), BOB BOSTAD (offensive line), STEVE BROWN (asst. secondary), LOUIE CIOFFI (secondary), SYLVESTER CROOM (running backs), NICK EASON (asst. defensive line), STEVE HOFFMAN (special teams asst.), SHAWN JEFFERSON (wide receivers), NATE KACZOR (special teams), CANNON MATTHEWS (quality control coordinator - defense), JOHN McNULTY (quarterbacks), MIKE MULARKEY (tight ends), KEVIN PATULLO (asst. wide receivers), ARTHUR SMITH (asst. tight ends), GIFF SMITH (defensive line), LOU SPANOS (linebackers), LUKE STECKEL (offensive asst.), MIKE SULLIVAN (asst. offensive line)

### **PRONUNCIATION GUIDE:**

CHIGBO ANUNOBYchee-BOO an-uh-NO-bee	Karl KLUG KLOOG	Will POEHLSPales
MAIKON BONANI MY-con bo-NAH-knee	Andy LEVITRE luh-VEE-tree	Jason SCHEPLERSHEP-lur
MOISE FOKOUMo-EES FOE-koo	Taylor LEWAN leh-WAHN	Adam SCHILTZShillts
ZAVIAR GoodenZAY-vee-er	Marc MARIANI MARY-annie	Brian SCHWENKE SHWANK-ee
SHONN GreeneShawn	VIONDY MERISMA. vee-ON-dee mar-IS-ma	Byron STINGILY STING-lee
MARQUESTON Huffmar-QUEST-un	Michael OHER Oar	KAMERION Wimbley Cameron
DAQUAN Jones Day-QUAN	ROPATI PITOITUA . roe-POT-ee Puh-TOE-ul	n-TWO-ah
		BLIDI WREH-WilsonBLEED-ee ray

HOW ACQUIRED KEY: FA (free agent), UFA (unrestricted free agent), RFA (restricted free agent), D (draft pick), W (waivers), T (trade)


			TIT	ANSI	POSITIO	NAL	<b>ROSTER - OFFE</b>	NSE	
QUA	RTERBACKS (4)								
10	Locker, Jake	QB	6-3	223	6/15/88	4	Washington	Ferndale, Wash.	D1-'11
7	Mettenberger, Zach	QB	6-5	224	7/16/91	R	Louisiana State	Watkinsville, Ga.	D6-'14
12	Whitehurst, Charlie	QB	6-5	226	8/6/82	9	Clemson	Duluth, Ga.	UFA (SD)-'14
8	Wilson, Tyler	QB	6-2	215	8/16/89	1	Arkansas	Fort Smith, Ark.	FA-'13
RUN	NING BACKS/FULLBA	CKS (8)							
350	Andrews, Antonio	RB	5-10	225	8/17/92	R	Western Kentucky	Fort Campbell, Ky.	FA-'14
44	Battle, Jackie	RB	6-2	240	10/1/83	7	Houston	Houston, Texas	FA-'13
23	Greene, Shonn	RB	5-11	233	8/21/85	6	Iowa	Sicklerville, N.J.	UFA (NYJ)-'13
45	James, Waymon	RB	5-8	203	1/24/91	R	Texas Christian	Sherman, Texas	FA-'14
22	McCluster, Dexter	RB	5-8	170	8/25/88	5	Mississippi	Largo, Fla.	UFA (KC)-'14
42	Mooney, Collin	FB	5-10	238	4/3/86	2	Army	Katy, Texas	FA-'12
20	Sankey, Bishop	RB	5-10	209	9/15/92	R	Washington	Wadsworth, Ohio	D2-'14
29	Washington, Leon	RB	5-8	192	8/29/82	9	Florida State	Jacksonville, Fla.	FA-'13
WIDI	E RECEIVERS (12)								
80	Hagan, Derek	WR	6-2	210	9/21/84	8	Arizona State	Palmdale, Calif.	FA-'14
18	Horton, Julian	WR	6-1	205	12/12/91	R	Arkansas	Norcross, Ga.	FA-'14
15	Hunter, Justin	WR	6-4	203	5/20/91	2	Tennessee	Virginia Beach Va.	D2-'13
83	Mariani, Marc	WR	6-1	187	5/2/87	5	Montana	Havre, Mont.	D7a-'10
14	Preston, Michael	WR	6-5	213	6/1/89	2	Heidelberg	Euclid, Ohio	FA-'11
16	Reynolds, Jaz	WR	6-2	201	2/26/91	R	Oklahoma	Houston, Texas	FA-'14
81	Richardson, Rico	WR	6-1	185	7/1/91	1	Jackson State	Natchez, Miss.	FA-'14
17	Robiskie, Brian	WR	6-4	212	12/3/87	6	Ohio State	Cleveland, Ohio	FA-'14
19	Walker, Derel	WR	6-1	188	6/29/91	R	Texas A&M	Hillsboro, Texas	FA-'14
85	Washington, Nate	WR	6-1	183	8/28/83	10	Tiffin	Toledo, Ohio	UFA (PIT)-'09
11	Williams, Isaiah	WR	6-2	201	1/30/87	1	Maryland	Montclair, N.J.	FA-'14
13	Wright, Kendall	WR	5-10	191	11/12/89	3	Baylor	Pittsburg, Texas	D1-'12
TIGH	IT ENDS (6)								
41	Dickerson, Dorin	TE	6-1	226	3/31/88	4	Pittsburgh	Oakdale, Pa.	FA-'14
89	Schepler, Jason	TE	6-2	262	2/6/90	1	Northern Illinois	Sycamore, III.	FA-'14
86	Schiltz, Adam	TE	6-4	256	6/27/90	1	Emporia State	Ponca City, Okla.	FA-'13
88	Stevens, Craig	TE	6-3	263	9/1/84	7	California	San Pedro, Calif.	D3-'08
84	Thompson, Taylor	TE	6-6	268	10/19/89	3	Southern Methodist	Prosper, Texas	D5-'12
82	Walker, Delanie	TE	6-0	248	8/12/84	9	Central Missouri	Pomona, Calif.	UFA (SF)-'13
CEN	TERS (3)								
61	Ikard, Gabe	С	6-4	304	9/26/90	R	Oklahoma	Oklahoma City, Okla.	FA-'14
62	Schwenke, Brian	С	6-3	318	3/22/91	2	California	Oceanside, Calif.	D4-'13
60	Spencer, Chris	G/C	6-3	308	3/28/82	10	Mississippi	Flora, Miss.	UFA (CHI)-'13
GUA	RDS (6)								
69	Horn, Tyler	G/C	6-4	305	3/1/89	1	Miami (Fla.)	Memphis, Tenn.	FA-'13
67	Levitre, Andy	G	6-2	303	5/15/86	6	Oregon State	Santa Cruz, Calif.	UFA (BUF)-'13
64	McCray, Justin	G	6-3	321	5/31/92	R	Central Florida	Miami, Fla.	FA-'14
790	Merisma, Viondy	G/T	6-2	294	6/20/91	R	American International	Waltham, Mass.	FA-'14
66	Olsen, Eric	G/C	6-3	305	6/16/88	3	Notre Dame	Staten Island, N.Y.	UFA (PIT)-'14
70	Warmack, Chance	G	6-2	323	9/14/91	2	Alabama	Atlanta, Ga.	D1-'13
TAC	KLES (6)								
76	Adams, Jeff	Т	6-7	305	9/6/89	1	Columbia	Berwyn, III.	FA-'13
77	Lewan, Taylor	Т	6-7	309	7/22/91	R	Michigan	Cave Creek, Ariz.	D1-'14
72	Oher, Michael	T	6-4	315	5/28/86	6	Mississippi	Memphis, Tenn.	UFA (BAL)-'14
73	Poehls, Will	T	6-8	334	11/27/91	R	Montana	Chandler, Ariz.	FA-'14
71	Roos, Michael	T	6-7	313	10/5/82	10	Eastern Washington	Vancouver, Wash.	D2-'05
68	Stingily, Byron	Т	6-5	318	9/9/88	4	Louisville	Country Club Hills, III.	D6-'11
	G SNAPPER (1)		0.4	0.40	4/05/00	•	Minanusi	Kaanan Ma	EA 240
48	Brinkley, Beau	LS	6-4	248	1/25/90	3	Missouri	Kearney, Mo.	FA-'12
	CEKICKERS (2)	14		4.5.5	4 /0.0 /	٠	0 4 5	M ( 5 "	EA 14.4
3	Bonani, Maikon	K	5-10	183	1/29/89	1	South Florida	Matáo, Brazil	FA-'14
4	Coons, Travis	K	6-1	194	2/6/92	R	Washington	Alta Loma, Calif.	FA-'14

			TIT	ANS I	POSITION	NAL	ROSTER - DEFE	NSE	
DEF	ENSIVE LINEMEN (11)								
78	Anunoby, Chigbo	DL	6-4	324	1/4/89	1	Morehouse	Jefferson City, Mo.	FA-'13
99	Casey, Jurrell	DL	6-1	305	12/5/89	4	Southern California	Long Beach, Calif.	D3-'11
79d	Dixon, Marcus	DE	6-4	295	9/16/84	3	Hampton	Rome, Ga.	FA-'14
98	Edwards, Lavar	DE	6-4	278	4/29/90	2	Louisiana State	New Orleans, La.	D5-'13
94	Hill, Sammie	DL	6-4	328	11/8/86	6	Stillman	West Blocton, Ala.	UFA (DET)-'13
90	Johnson, Antonio	DL	6-3	328	12/8/84	8	Mississippi State	Leland, Miss.	UFA (IND)-'13
75	Jones, DaQuan	DL	6-4	322	12/17/91	R	Penn State	Johnson City, N.Y.	D4a-'14
97	Klug, Karl	DE	6-3	278	3/31/88	4	Iowa	Caledonia, Minn.	D5-'11
93	Martin, Mike	DL	6-1	298	9/1/90	3	Michigan	Detroit, Mich.	D3-'12
92	Pitoitua, Ropati	DE	6-8	298	4/6/85	5	Washington State	Lakewood, Wash.	UFA (KC)-'13
96	Woods, Al	DL	6-4	307	3/25/87	5	Louisiana State	Elton, La.	UFA (PIT)-'14
			•		0/20/01			2.001, 201	0.7.()
	BACKERS (15)								
56	Ayers, Akeem	LB	6-3	255	7/10/89	4	UCLA	Los Angeles, Calif.	D2-'11
57	Bailey, Patrick	LB	6-4	243	11/19/85	7	Duke	Elmendorf, Texas	W (PIT)-'10
55	Brown, Zach	LB	6-1	248	10/23/89	3	North Carolina	Estill, S.C.	D2-'12
51	Copeland, Brandon	LB	6-3	260	7/2/91	1	Pennsylvania	Sykesville, Md.	FA-'13
53	Fokou, Moise	LB	6-1	243	8/28/85	6	Maryland	Rockville, Md.	UFA (IND)-'13
46	Gilbert, David	LB	6-4	254	10/31/91	R	Miami (Fla.)	Coral Springs, Fla.	FA-'14
50	Gooden, Zaviar	LB	6-1	231	8/31/90	2	Missouri	Pflugerville, Texas	D3b-'13
47	Hinds, David	LB	6-0	235	2/25/90	1	Florida Atlantic	Miami, Fla.	FA-'14
52	McCarthy, Colin	LB	6-1	243	5/30/88	4	Miami (Fla.)	Tampa, Fla.	D4a-'11
91	Morgan, Derrick	LB/DE	6-3	261	1/6/89	5	Georgia Tech	Coatesville, Pa.	D1-'10
58	Phillips, Shaun	LB	6-3	255	5/13/81	11	Purdue	Willingboro, N.J.	UFA (DEN)-'14
49	Willard, Jonathan	LB	6-2	231	1/10/90	1	Clemson	Loris, S.C.	FA-'13
54	Williamson, Avery	LB	6-1	246	3/9/92	R	Kentucky	Milan, Tenn.	D5-'14
95	Wimbley, Kamerion	LB/DE	6-4	258	10/13/83	9	Florida State	Wichita, Kan.	FA-'12
59	Woodyard, Wesley	LB	6-0	233	7/21/86	7	Kentucky	LaGrange, Ga.	UFA (DEN)-'14
COR	NERBACKS (10)								
26	Anderson, Ri'Shard	СВ	5-11	194	4/3/91	R	Syracuse	Miramar, Fal.	FA-'14
35d	Anthony, Marc	СВ	5-11	196	11/14/89	1	California	Chandler, Ariz.	FA-'14
37	Campbell, Tommie	СВ	6-3	198	9/19/87	4	California (Pa.)	Aliquippa, Pa.	D7b-'11
28	Huff, Marqueston	DB	5-11	196	4/6/92	R	Wyoming	Texarkana, Texas	D4b-'14
30	McCourty, Jason	СВ	6-0	193	8/13/87	6	Rutgers	Nyack, N.J.	D6a-'09
32	Pellerin, Micah	DB	6-0	192	11/23/88	2	Hampton	New Orleans, La.	W (DAL)-'13
24	Sensabaugh, Coty	СВ	5-11	187	11/15/88	3	Clemson	Kingsport, Tenn.	D4-'12
36	Wooten, Khalid	СВ	5-11	212	2/19/90	1	Nevada	Rialto, Calif.	D6-'13
25	Wreh-Wilson, Blidi	СВ	6-1	198	12/5/89	2	Connecticut	Edinboro, Pa.	D3a-'13
40	Wright, Winston	СВ	5-10	190	3/16/91	R	South Dakota State	Lee's Summit, Mo.	FA-'14
	Criffin Michael	c	6.0	215	1///05	0	Toyoo	Austin Toyon	D1 '07
33	Griffin, Michael	S	6-0 6-1	215	1/4/85	8	Texas	Austin, Texas	D1-'07
31	Pollard, Bernard	S	6-1	226	12/23/84	9	Purdue	Fort Wayne, Ind.	FA-'13
38	Smith, Hakeem	S	6-0	194	11/9/89	R	Louisville	Jonesboro, Ga.	FA-'14
39	Stafford, Daimion	S	6-1	218	2/18/91	2	Nebraska	Riverside, Calif.	D7-'13
21	Wilson, George	S	6-0	210	3/14/81	9	Arkansas	Paducah, Ky.	FA-'13
PUN'	TERS (1)								
6	Kern, Brett	Р	6-2	214	2/17/86	7	Toledo	Grand Island, N.Y.	W (DEN)-'09
-	····, -····	-	- <b>-</b>		_, , 00	•		5	(= =/-)

As of July 14, 2014

			HOW T	HE TITANS WERE E	BUILT	
YEAR	DR	AFTEES (32)	FRE	E AGENTS (55)	TR	RADES/WAIVERS (3)
2014	T RB DL DB LB QB	Taylor Lewan (1) Bishop Sankey (2) DaQuan Jones (4a) Marqueston Huff (4b) Avery Williamson (5) Zach Mettenberger (6)	K DE TE LB WR RB DL QB LB T LB G/C WR CB RB C G WR K T LB WR RB G/T CB WR K T LB WR RB T CB WR K T CB WR T CB WR T CB	Maikon Bonani (FA) Marcus Dixon (FA) Jason Schepler (FA) David Hinds (FA) Isaiah Williams (FA) Dexter McCluster (UFA-KC) Al Woods (UFA-PIT) Charlie Whitehurst (UFA-SD) Wesley Woodyard (UFA-DEN) Michael Oher (UFA-BAL) Shaun Phillips (UFA-DEN) Eric Olsen (UFA-PIT) Brian Robiskie (FA) Ri'Shard Anderson (FA) Antonio Andrews (FA) Gabe Ikard (FA) Justin McCray (FA) Jaz Reynolds (FA) Hakeem Smith (FA) Derel Walker (FA) Travis Coons (FA) Will Poehls (FA) David Gilbert (FA) Julian Horton (FA) Waymon James (FA) Winston Wright (FA) Mirc Anthony (FA) Rico Richardson (FA) Poerek Hagan (FA) Dorin Dickerson (FA)		
2013	G WR CB LB C DE CB S	Chance Warmack (1) Justin Hunter (2) Blidi Wreh-Wilson (3a) Zaviar Gooden (3b) Brian Schwenke (4) Lavar Edwards (5) Khalid Wooten (6) Daimion Stafford (7)	S G TE DL RB LB S DE G/C DL RB WR QB LB T DL LC TE	George Wilson (FA) Andy Levitre (UFA-BUF) Delanie Walker (UFA-SF) Sammie Hill (UFA-DET) Shonn Greene (UFA-NYJ) Moise Fokou (UFA-IND) Bernard Pollard (FA) Ropati Pitoitua (UFA-KC) Chris Spencer (UFA-CHI) Antonio Johnson (UFA-IND) Jackie Battle (FA) Leon Washington (FA) Michael Preston (FA) Tyler Wilson (FA) Jonathan Willard (FA) Jeff Adams (FA) Chigbo Anunoby (FA) Brandon Copeland (FA) Tyler Horn (FA) Adam Schiltz (FA)	DB	Micah Pellerin (W-DAL)
2012	WR LB DL CB TE	Kendall Wright (1) Zach Brown (2) Mike Martin (3) Coty Sensabaugh (4) Taylor Thompson (5)	LB/DE LS FB	Kamerion Wimbley (FA) Beau Brinkley (FA) Collin Mooney (FA)		
2011	QB LB DL LB DE T CB	Jake Locker (1) Akeem Ayers (2) Jurrell Casey (3) Colin McCarthy (4a) Karl Klug (5) Byron Stingily (6) Tommie Campbell (7b)				
2010	LB/DE WR	Derrick Morgan (1) Marc Mariani (7a)			LB	Patrick Bailey (W-PIT)
2009	СВ	Jason McCourty (6a)	WR	Nate Washington (UFA-PIT)	Р	Brett Kern (W-DEN)
2008	TE	Craig Stevens (3)				
2007	S	Michael Griffin (1)				
2006						
2005	Т	Michael Roos (2)				

# 76



### **JEFF ADAMS**

TACKLE • 6'7" • 305 lbs • COLLEGE: COLUMBIA ACQUIRED: FREE AGENT - 2013 NFL EXP. (NFL/TITANS): 1/1 • HOMETOWN: BERWYN, ILL. GAMES PLAYED/GAMES STARTED: 0/0 (PLAYOFFS: 0/0)



PRO: A first-year offensive lineman, Adams joined the Titans practice squad one week into the 2013 campaign and spent the remainder of the season with the team. He was re-signed to a future contract at the conclusion of the season. The towering former Columbia standout initially entered the NFL in 2012 as an undrafted free agent with the Dallas Cowboys and has also spent time with the Cincinnati Bengals and Miami Dolphins.

### **CAREER TRANSACTIONS:**

- The native of Berwyn, Ill., was signed by the Dallas Cowboys as a rookie free agent on April 30, 2012.
- Waived by the Cowboys on Aug. 31, 2012.
- Signed to the Cincinnati Bengals practice squad on Sept. 2, 2012 and released on Nov. 12, 2012.
- Signed to the Miami Dolphins practice squad on Nov. 19, 2012.
- Re-signed by the Dolphins as a free agent on Jan. 2, 2013 and waived on Aug. 31, 2013.
- Signed by the Titans to the practice squad on Sept. 11, 2013.
- · Re-signed by the Titans on Dec. 31, 2013.

### **SEASON RECAPS:**

**2013 (0/0 - Tennessee):** Spent 15 games on the practice squad after joining the Titans in Week 2.

**2012** (0/0 - Cincinnati, 0/0 - Miami): Spent nine games on Cincinnati's practice squad and eight games on Miami's practice squad.

### **COLLEGE:**

- As a senior, named to the All-Ivy League team for the third straight time.
- Played in all 10 games as a junior and was named to the All-Ivy League first-team at left tackle.

- Named first-team All-Ivy League at left tackle after starting all 10 games as a sophomore.
- Was the only sophomore offensive lineman on either the first or secondteam All-Ivy League.
- Did not see any action as a freshman, primarily serving as a backup left tackle.
- · Received his degree in sociology.

### **PERSONAL:**

- Was an All-West Suburban Conference selection in both football and basketball at Lyons Township (La Grange, Ill.) High School.
- Captained the football team as a senior and was a Class 8A Academic All-State selection.
- · Earned two letters in football and one in basketball.
- Born Jeffrey Goggin Adams on Sept. 6, 1989 in Berwyn, III.

### **JEFF ADAMS' NFL STATISTICS**

### **REGULAR SEASON**

 Year
 Team
 GP
 GS

 2012
 Cin/Mia
 Practice Squad

 2013
 Miami
 Practice Squad

 NFL Totals
 0
 0





## MARC ANTHONY

DEFENSIVE BACK • 5'11" • 196 lbs • COLLEGE: CALIFORNIA ACQUIRED: FREE AGENT - 2014 • NFL EXP. (NFL/TITANS): 1/1 HOMETOWN: CHANDLER, ARIZ.

GAMES PLAYED/GAMES STARTED: 0/0 (PLAYOFFS: 0/0)



PRO: The Titans signed Marc Anthony as a free agent on June 4, 2014. The 5-foot-11-inch, 196-pounder entered the league as a 2013 seventh-round selection of the Baltimore Ravens. The University of California product spent his entire rookie campaign as a member of the Tampa Bay Buccaneers' practice squad. He will have a chance to contribute immediately on special teams and will add depth in the secondary.

### **TITANS TIDBITS:**

 Anthony was a four-star recruit at cornerback coming out of high school and drew interest from Michigan and Nebraska before finally deciding to attend the University of California.

### **CAREER TRANSACTIONS:**

- The Chandler, Ariz., native was originally selected by the Baltimore Ravens in the seventh round (247th overall) of the 2013 NFL Draft.
- · Released by the Ravens on Aug. 30, 2013.
- Signed by the Tampa Bay Buccaneers to their practice squad on Sept. 2, 2013.
- Signed by the Buccaneers to a future contract on Jan. 6, 2014.
- Released by the Buccaneers on May 30, 2014.
- Signed by the Titans as a free agent on June 4, 2014.

### **SEASON RECAPS:**

2013 (0/0 - Tampa Bay): Spent the entire season on the team's practice squad.

### **COLLEGE:**

- In four seasons at California, Anthony saw action in 41 games with 32 starts and tallied 138 tackles, 13 tackles for loss, five interceptions for 96 yards and a touchdown, 21 passes defensed and two forced fumbles.
- As a senior (2012), saw action in 11 games with 10 starts and recorded career highs of 52 tackles and seven and a half tackles for loss. Tied a career-high with two interceptions and returned them for a career-high 64 yards and a touchdown. Added three passes defensed and a forced fumble.
- As a junior (2011), started 11 games and finished with a career-high and team-leading 12 passes defensed, tying for seventh on the school's all-time single-season list. Tallied 38 tackles and five tackles for loss. Had at least a pass defensed in seven of the last eight games, including five in a row.
- As a sophomore (2010), started all 11 games and tallied 48 tackles, a half tackle for a loss, a team-high two interceptions for 18 yards, six passes defensed and a forced fumble. Posted a pass defensed in six different games.
- As a redshirt freshman (2009), saw action in eight games, seeing time on special teams and from scrimmage as a reserve
- As a freshman (2008), was redshirted in his first season.
- Graduated in December 2012 with a bachelor's degree in African American studies from California.

### PERSONAL:

- Single, splits time between Nashville and Chandler, Ariz.
- Attended at Chandler (Ariz.) High School, where he was a four-star recruit by Rivals. He was ranked as the No. 14 CB prospect in the country and the fourth-best overall prospect in Arizona.
- Was selected to the All-Far West team by SuperPrep and voted a firstteam All-State selection.
- As a senior in 2007, posted 77 tackles, a sack and four interceptions.
   Played in the Offense-Defense All-American Bowl following his senior campaign.

- Named second-team All-Region as a junior in 2006 after tallying 58 tackles and five interceptions.
- Born Marc Phillip Anthony on Nov. 14, 1989 in Chandler, Ariz.





### CHIGBO ANUNOBY

DEFENSIVE LINEMAN • 6'4" • 324 lbs • COLLEGE: MOREHOUSE ACQUIRED: FREE AGENT - 2013 • NFL EXP. (NFL/TITANS): 1/1 HOMETOWN: JEFFERSON CITY, MO. GAMES PLAYED/GAMES STARTED: 0/0 (PLAYOFFS: 0/0)



PRO: The Titans signed Chigbo Anunoby (pronounced chi-BOO an-uh-NO-bee) at the conclusion of the 2013 season after Anunoby spent the majority of the campaign on the team's practice squad and practice squad/injured list. The big-bodied defensive lineman also has practice squad experience with the Indianapolis Colts and Washington Redskins. He entered the NFL as an undrafted free agent with the Redskins in 2012.

### **TITANS TIDBITS:**

- Anunoby, whose parents are of Nigerian heritage, was born in England and lived there until he was 14.
- Anunoby, who owns separate undergraduate degrees in biology (Lincoln University) and math (Morehouse), plans to attend medical school following his football career.

### **CAREER TRANSACTIONS:**

- The Jefferson City, Mo., native was originally signed by the Indianapolis Colts as a rookie free agent on April 30, 2012.
- Released by the Colts on Aug. 31, 2012 and signed to the practice squad the following day.
- Released by the Colts on Sept. 18, 2012.
- Signed by the Washington Redskins to the practice squad on Sept. 25, 2012.
- Re-signed by the Redskins on Jan. 8, 2013 and waived on Aug. 31, 2013.
- Signed by the Titans to the practice squad on Oct. 30, 2013 and placed on the practice squad/injured list on Nov. 26, 2013.
- Signed by the Titans on Dec. 31, 2013.

### **SEASON RECAPS:**

**2013 (0/0 - Tennessee):** Spent four games on the Titans practice squad before being placed for the remainder of the season on practice squad/injured.

**2012 (0/0 - Indianapolis, 0/0 - Washington):** Was on the Colts practice squad for two games before being released and signed to the Redskins practice squad, where he remained for the rest of the campaign.

### **COLLEGE:**

- In two seasons at Morehouse College, saw action in 21 games and recorded 93 tackles, 19.0 tackles for loss, 4.5 sacks, six forced fumbles and six fumble recoveries.
- In 2011, totaled 49 tackles, a team-leading 14 tackles for loss, 3.5 sacks, three forced fumbles and one fumble recovery as a defensive tackle.
- Was named a first-team All-SIAC choice and was selected to the All-SIAC second-team in the 2011 preseason.
- Participated in the HBCU Bowl and inaugural NFLPA Collegiate Bowl.
- Was out of football in 2008 and 2009 while attending Lincoln University before returning to the game in 2010 at Morehouse.
- Spent the 2006 and 2007 seasons as a defensive lineman for Lincoln University in Jefferson City, Mo.
- Received a degree in biology from Lincoln in 2011 and received a degree in math from Morehouse in 2014.

### PERSONAL:

- Attended Jefferson City (Mo.) High School.
- Follow Anunoby on Twitter at @datquelondon.
- List of favorites: (movie) "The Wood"; (TV show) "Game of Thrones"; (music artist) Kendrick Lamar; (video game) FIFA; and (food) barbecue.
- Born Chigbo Anunoby on Jan. 4, 1989 in London, England.

				CI	HIGI	BO A	NUI	NOB	Y'S I	NFL	STA	TIST	rics	;					
REGU	REGULAR SEASON TACKLES INTERCEPTIONS FUMBLES Year Team GP GS Tot Solo Asst Sk Yds QBP TFL   No Yds Lg TD PD   FF FR Yds SpT																		
Year	Team	GP	GS	Tot	Solo	Asst	Sk	Yds	QBP	TFL	No	Yds	Lg	TD	PD	FF	FR	Yds	SpT
2012	IND/WAS	0	0			Р	ractic	e Squa	ad										
2013	TEN	0	0			Р	ractic	e Squa	ad										
NFL T	otals	0	0	0	0	0	0.0	0.0	0	0	0	0	0	0	0	0	0	0	0





### **AKEEM AYERS**

LINEBACKER • 6'3" • 255 lbs • COLLEGE: UCLA ACQUIRED: 2ND ROUND - 2011 • NFL EXP. (NFL/TITANS): 4/4 HOMETOWN: LOS ANGELES, CALIF.

GAMES PLAYED/GAMES STARTED: 48/44 (PLAYOFFS: 0/0)



PRO: The Titans used their second-round selection in 2011 on versatile former UCLA standout Akeem Ayers. A smooth, agile defender, he lined up mostly as a strongside linebacker in his first three seasons, but he also grew increasingly into an end rusher on passing downs. Ayers became the first Titans rookie to start all 16 games since 2002, and led all Titans linebackers with 88 tackles, the second-highest total for a Titans rookie since 1999. He built on that effort in 2012, when he led the defense with 110 tackles and ranked second on the squad with six sacks.

### **CAREER HIGHLIGHTS:**

- In 2013, Ayers saw action in all 16 games for the third straight season and posted 56 tackles, a sack and an interception.
- In his second NFL season, Ayers led the team with 110 tackles and tied for second on the squad with six sacks.
- Ayers had a strong rookie season in 2011, starting all 16 games and leading all Titans linebackers with 88 tackles, to go along with two sacks, seven quarterback pressures and three tackles for loss.
- Ayers has a knack for finding the end zone on defense. He scored three touchdowns during his UCLA career, including two interception returns and a fumble return for a score.

### **TITANS TIDBITS:**

- Ayers is a skilled free-hand artist. His favorite things to sketch are super heroes.
- After attending the first round of the draft in New York on Friday night, Ayers had to fly back to Los Angeles on Saturday for a previously scheduled event. He was at LAX airport when the second round started and got the call from the Titans on his car ride home with his brother and sister.

### **CAREER TRANSACTIONS:**

 The Los Angeles, Calif., native was selected by the Titans in the second round (39th overall) of the 2011 NFL Draft.

### **SEASON RECAPS:**

2013 (16/14): Appeared in all 16 games for the third straight season. Started 14 games at linebacker and collected 56 tackles, a sack, three stops for loss, four quarterback pressures, an interception, eight passes defensed and a forced fumble. Tied for the team lead in tackles once in 2013 (vs. SF). Tied for the team lead in sacks once in 2013 (vs. SD). Tied for the team lead in quarterback pressures twice in 2013 (at HOU, at OAK). Tied for the team lead in passes defensed three times in 2013 (vs. SD, vs. JAX, at IND).

- At Houston (9/15), started at linebacker and compiled three tackles, a pass defensed and a quarterback pressure. Deflected a Matt Schaub pass that was then intercepted by Bernard Pollard late in the second quarter.
- Against San Diego (9/22), started at linebacker and notched a sack and a pass defensed. Dropped Philip Rivers for a five-yard sack during the second quarter.
- Against San Francisco (10/20), started at linebacker and tied for the team lead with nine tackles and a quarterback pressure. Stopped Frank Gore for no gain on a rush off right tackle early in the third quarter.
- At St. Louis (11/3), started at linebacker and collected five tackles and a pass defensed. Halted a Rams' drive by breaking up a pass intended for Jared Cook on third-and-10 late in the fourth quarter.
- Against Indianapolis (11/14), started at linebacker and compiled eight tackles, including a stop for loss. Dropped Donald Brown for no gain on a rush off left tackle in the third quarter. Stuffed Trent Richardson for a oneyard loss on a rush off right guard in the fourth quarter.

- At Oakland (11/24), started at linebacker and posted seven tackles, including a stop for loss, a quarterback pressure and a pass defensed. Teamed with Jason McCourty to stuff Rashad Jennings for a two-yard loss on a rush off right end in the third stanza. Stopped Matt McGloin for a one-yard loss on a rush off right tackle in the third quarter.
- At Indianapolis (12/1), started at linebacker and amassed a tackle and two passes defensed. Forced the Colts to settle for a field goal by batting down a pass intended for LaVon Brazill on third-and-nine in the first quarter.
- Against Houston (12/29), started at linebacker and tallied two tackles, including a stop for loss, an interception and a forced fumble. Stonewalled Ray Graham for a one-yard loss on a rush off right tackle in the second quarter. Forced a Jonathan Grimes fumble that was recovered by Zach Brown in the second quarter. Intercepted a pass that was deflected by Bernard Pollard in the third quarter.

2012 (16/14): Played in all 16 games with 14 starts. Led the team with 110 tackles and tied for second on the squad with six sacks. Also notched eight quarterback pressures, eight passes defensed, four tackles for loss, an interception and a forced fumble. Registered a career-best 15 tackles against Detroit (9/23/12). Led the team in tackles twice (vs. NE, vs. DET). Led or tied for the team lead in sacks three times (vs. DET, vs. IND, vs. CHI). Led or tied for the team lead in quarterback pressures four times (vs. NE, at BUF, vs. IND, vs. CHI). Led or tied for the team lead in passes defensed four times (vs. DET, at HST, at MIA, vs. HST).

- Against New England (9/9), led the team with 11 tackles, including a stop for loss. Stonewalled Stevan Ridley for a one-yard loss on a rush off left guard in the opening quarter.
- Against Detroit (9/23), led the team with a career-high 15 tackles, including a sack and a pass defensed. Forced the Lions to settle for a field goal by batting down a third-and-two pass intended for Brandon Pettigrew in the first quarter. Halted a Lions' drive by dropping Matthew Stafford for an eight-yard sack on third-and-nine in the fourth quarter.
- Against Indianapolis (10/28), tallied seven tackles, including a sack, two quarterback pressures and a pass defensed. Batted down a pass intended for Dwayne Allen in the second quarter. Came off the edge and dropped Andrew Luck for a seven-yard sack in the third quarter.
- At Chicago (11/4), notched eight tackles, including a sack, a tackle for loss and a quarterback pressure. Chased down Jay Cutler for a sack along the sideline in the first quarter. Combined with Zach Brown to stuff Michael Bush for no gain on a rush off left tackle in the opening stanza. Stopped Bush for a one-yard loss on a carry off left guard in the second quarter. Teamed with Derrick Morgan to stonewall Matt Forte for a four-yard loss on a rush off right tackle in the second quarter. Stopped Bush for no gain on a carry off right tackle in the final stanza.
- At Miami (11/11), started recorded two tackles, an interception and two passes defensed. Tipped a Ryan Tannehill pass that was then intercepted by Colin McCarthy and returned 49 yards for a touchdown with 14:05 left to play in the second quarter. Set up a Titans' score before the half by intercepting a Ryan Tannehill intended for Anthony Fasano on a third-andone pass late in the second quarter.
- At Jacksonville (11/25), sacked Chad Henne for a seven-yard loss in the first quarter.
- Against Houston (12/2), played as a reserve at linebacker as the team opened the game in five defensive back formation. Posted six tackles and two passes defensed.
- Against N.Y. Jets (12/17), registered six tackles and a sack. Ended a
  Jets' drive by sacking Mark Sanchez for an eight-yard loss on third-andseven in the fourth quarter.
- · Against Jacksonville (12/30), recorded eight tackles, including a sack,

a forced fumble and a quarterback pressure. Forced a Justin Blackmon fumble in the third quarter. Halted a Jaguars' drive by teaming with Derrick Morgan to drop Chad Henne for a six-yard sack on third-and-12 in the fourth quarter. Ended a Jaguars' drive by combining with Karl Klug to sack Chad Henne for a four-yard loss on fourth-and-two late in the fourth quarter.

2011 (16/16): Became the first Titans rookie to start all 16 games since safety Tank Williams in 2002, and led all Titans linebackers with 88 tackles, the second-highest total for a Titans rookie since 1999 (103 by Alterraun Verner in 2010). Added two sacks, seven quarterback pressures, three tackles for loss, two passes defensed, one forced fumble and one fumble recovery. Led the team in tackles once (vs. JAX). Tied for the team lead in sacks twice (at CLE, at CAR). Tied for the team lead in quarterback pressures twice (at JAX, at ATL). Tied for the team lead in special teams tackles once (at CAR). Tied for the team lead in passes defensed once (at ATL). Registered a career-best 10 tackles against Jacksonville (12/24/11). Collected his first career sack by dropping Colt McCoy for a one-yard loss at Cleveland (10/2/11).

- At Jacksonville (9/11), started at strongside linebacker in his NFL debut and posted seven tackles and a quarterback pressure. Teamed with Barrett Ruud to stonewall Maurice Jones-Drew for a two-yard loss on a third-andone goalline rush in the third quarter.
- At Cleveland (10/2), started at strongside linebacker and collected four tackles, a sack and a quarterback pressure. Registered his first career sack by dropping Colt McCoy for a one-yard loss in the third quarter.
- At Carolina (11/13), started at strongside linebacker and tallied seven tackles, a sack, a fumble recovery, a pass defensed and two quarterback pressures. Ended a Panthers' drive by recovering a Greg Olsen fumble that was forced out by Will Witherspoon at the Titans' eight-yard line in the first quarter. Broke up a pass intended for Jonathan Stewart in the second quarter. Came off the edge and dropped Cam Newton for a nine-yard sack late in the fourth quarter. Tied for the team lead with a special teams tackle.
- At Atlanta (11/20), started at strongside linebacker and collected seven tackles, including two stops for loss, a pass defensed and a quarterback pressure. Helped forced a Falcons' field goal by stonewalling Michael Turner for no gain on a third-and-one goalline rush in the second quarter. Stopped Turner for a one-yard loss on a rush off left tackle late in the second quarter. Batted down a deep pass intended for Tony Gonzalez late in the second quarter. Tackled Jacquizz Rodgers for a one-yard loss on a rush off right end in the third quarter.
- At Indianapolis (12/18), started at strongside linebacker and tallied five tackles and a forced fumble. Forced a Pierre Garcon fumble that was recovered by Chris Hope just before halftime and the turnover led to a Titans' field goal. Posted a special teams tackle.
- Against Jacksonville (12/24), started at strongside linebacker and led the team with a career-best 10 tackles and a quarterback pressure.

### COLLEGE:

- In three seasons, Ayers played in 37 games at UCLA with 28 starts at strongside outside linebacker, recording 183 tackles with 14.0 sacks and 29.5 tackles for loss. He also caused seven fumbles, recovered four fumbles and tallied six interceptions for 100 yards with two touchdowns. Ayers earned All-America honors in his final two seasons and was one of five finalists for the 2010 Butkus Award.
- As a junior (2010), earned second-team All-America honors from the Walter Camp Football Foundation and was one of five Butkus Award finalists, finishing third in voting. Selected as a team captain and started all 12 games. Finished fourth on the team with 68 tackles, tied for first with four sacks, second with 10.0 tackles for loss and tied for second with two interceptions. Named third-team Associated Press All-American, second-team Phil Steele All-American and first-team All-Pac-10 selection.
- As a sophomore (2009), started all 13 games at strongside linebacker and earned honorable mention All-Pac-10. Tied a UCLA season record with two touchdowns on interceptions and scored three defensive touchdowns in all (one fumble return). Led the team with four forced fumbles and finished second on the team with six sacks and 14.5 tackles for loss. In his final four games of the season, Ayers made 30 tackles, including four sacks and 9.5 tackles for loss, three interceptions (returned one for a touchdown) and returned a fumble for a touchdown. Named co-defensive winner of UCLA's Captain Don Brown Memorial Award for Most Improved Player.
- As a freshman (2008), appeared in 12 games with three starts at strongside linebacker and was named to Rivals.com Pac-10 All-Freshman team. Posted 40 tackles, four sacks, three passes defensed and a forced fumble. Earned honorable mention All-Pac-10 from the league's coaches.

Was the defensive co-winner of UCLA's John Boncheff, Jr. Memorial Award for Rookie of the Year.

- As a red-shirt frehman (2007), did not see action in his first year with the program.
- Was a History major at UCLA and was Director's Honor Roll in Fall 2007.

### PERSONAL:

- Single and splits time between Nashville and Los Angeles, Calif. Has twin daughters Peyton and Cassidy.
- Lettered three seasons at Verbum Dei High School in Los Angeles, playing defensive end, linebacker and wide receiver.
- Named PrepStar All-American, SuperPrep All-American and a four-star recruit as a defensive end by Rivals.com and Scout.com. Rated No. 50 player in nation by scout.com. Rated No. 1 defensive end and No. 9 player in California by Scout.com. Ranked No. 9 among outside linebackers by Rivals.com.
- Member of Long Beach Press-Telegram Best in the West first team.
   Named first-team All-State (Small Schools) by Cal-Hi Sports and CIF-Southern Section Mid Valley Defensive Player of the Year. Led Verbum Dei to CIF Mid-Valley title.
- As a senior outside linebacker, he made 94 tackles, including 22 versus Temple City and collected two quarterback sacks. Totaled 21 receptions for 413 yards and nine touchdowns on offense. Returned 20 kickoffs for 626 yards.
- As a junior, made Cal-Hi Sports All-State (Small Schools) first team and All-CIF-SS Division XI first team. Made 116 tackles, 23 sacks, 15 other tackles for loss, an interception and five fumble recoveries. On offense, made 19 receptions for 441 yards and seven touchdowns.
- As a sophomore, he was credited with 87 tackles, 18 sacks and two blocked punts. On offense, he caught four passes for 132 yards.
- Has one brother, Kevin, and one sister, Jonnae.
- · Hobbies include art and basketball.
- Follow Ayers on Twitter at @Akeem\_Ayers and on Instagram @themanstill.
- List of favorites: (movie) "Remember the Titans"; (TV show) "Family Guy"; (actor) Denzel Washington; (video game) Call of Duty; (music artist) Lil Wayne; (school subjects) History; (car) 1969 Camaro; (food) Italian; (sports hero) Michael Jordan and Jerry Rice; and (sports teams as a child) San Francisco 49ers and Philadelphia 76ers (when Allen Iverson was there).
- Born Akeem Christopher Ayers on July 10, 1989 in Los Angeles, Calif.

											٩K	Œ	Ī	1	A	ſΕ	R	5'	GAN	IE-E	3 <b>Y</b>	-G	AN	ΛE													
2011 Ter																			Nov 4	Chi	L	S	8	6	2	1.0	0.0	1	1	0	0	0	0	0	0	0	0
Date	Орр	W/L	P/S	Tot S	Solo A	sst	Sk	- Yds	QBP	TFL	Int-	Yds -	'D F	D F	F F	R - Yds	Sp	Γ	Nov 11	@ Mia	W	S	2	1	1	0.0	0.0	0	0	1	2	0	2	0	0	0	0
Sept 11	@ Jax	L	S	7	6	1	0.0	0.0	1	0	0	0	0	0	0	0 (	)	0	Nov 25	@ Jax	L	S	5	5	0	1.0	7.0	0	0	0	0	0	0	0	0	0	0
Sept 18	Bal	W	S	3	1	2	0.0	0.0	0	0	0	0	0	0	0	0 (	)	0	Dec 2	Hou	L	р	6	5	1	0.0	0.0	0	0	0	0	0	2	0	0	0	0
Sept 25	Den	W	S	6	3	3	0.0	0.0	0	0	0	0	0	0	0	0 (	)	0	Dec 9	@ Ind	L	S	2	1	1	0.0	0.0	1	1	0	0	0	0	0	0	0	0
Oct 2	@ Cle	W	S	4	3	1	1.0	1.0	1	0	0	0	0	0	0	0 (	)	0	Dec 17	NYJ	W	S	6	4	2	1.0	8.0	0	0	0	0	0	0	0	0	0	0
Oct 9	@ Pit	L	S	2	1	1	0.0	0.0	0	0	0	0	0	0	0	0 (	)	0	Dec 23	@ GB	L	р	6	5	1	0.0	0.0	0	0	0	0	0	0	0	0	0	0
Oct 23	Hou	L	S	2	2	0	0.0	0.0	0	0	0	0	0	0	0	0 (	)	0	Dec 30	Jax	W	Ś	8	6	2	1.0	5.0	1	0	0	0	0	0	1	0	0	0
Oct 30	Ind	W	S	2	1	1	0.0	0.0	0	0	0	0	0	0	0	0 (	)	2	Totals		6-10	16/14	110	79	31	6.0	35.0	8	4	1	2	0	8	1	0	0	0
Nov 6	Cin	L	S	6	4	2	0.0	0.0	1	0	0	0	0	0	0	0 (	)	1																			
Nov 13	@ Car	W	S	7	7	0	1.0	9.0	2	0	0	0	0	1	0	1 (	)	1	2013 Ter	nessee 1	Titans	S															
Nov 20	@ Atl	L	S	7	6	1	0.0	0.0	1	2	0	0	0	1	0	0 (	)	0	Date	Opp	W/L	P/S	Tot S	olo A	sst	Sk	- Yds	QBP	TFL	Int-	Yds -	TD I	PD	FF F	R-Y	ds S	pT
Nov 27	TB	W	S	8	8	0	0.0	0.0	0	1	0	0	0	0	0	0 (	)	0	Sept 8	@ Pit	W	S	0	0	0	0.0	0.0	0	0	0	0	0	0	0	0	0	0
Dec 4	@ Buf	W	S	6	4	2	0.0	0.0	0	0	0	0	0	0	0	0 (	)	0	Sept 15	@ Hou	L	S	3	2	1	0.0	0.0	1	0	0	0	0	1	0	0	0	0
Dec 11	NO	L	S	8	6	2	0.0	0.0	0	0	0	0	0	0	0	0 (	)	0	Sept 22	SD	W	S	1	1	0	1.0	5.0	0	0	0	0	0	1	0	0	0	0
Dec 18	@ Ind	L	S	5	4	1	0.0	0.0	0	0	0	0	0	0	1	0 (	)	1	Sept 29	NYJ	W	р	5	3	2	0.0	0.0	1	0	0	0	0	0	0	0	0	0
Dec 24	Jax	W	S	10	5	5	0.0	0.0	1	0	0	0	0	0	0	0 (	)	0	Oct 6	KC	L	S	5	3	2	0.0	0.0	0	0	0	0	0	0	0	0	0	0
Jan 1	@ Hou	W	S	5	5	0	0.0	0.0	0	0	0	0	0	0	0	0 (	)	0	Oct 13	@ Sea	L	S	3	2	1	0.0	0.0	0	0	0	0	0	0	0	0	0	0
Totals		9-7	16/16	88	66	22	2.0	10.0	7	3	0	0	0	2	1	1 (	)	5	Oct 20	SF	L	S	9	8	1	0.0	0.0	1	0	0	0	0	0	0	0	0	0
																			Nov 3	@ StL	W	S	5	4	1	0.0	0.0	0	0	0	0	0	1	0	0	0	0
2012 Ter																			Nov 10	Jax	L	S	3	3	0	0.0	0.0	0	0	0	0	0	1	0	0	0	0
Date	Орр	W/L		Tot S	Solo A	sst	Sk	- Yds	QBP	TFL	Int-	Yds -	'D F	D F	F FI	R - Yds	Sp	Γ	Nov 14	Ind	L	S	8	6	2	0.0	0.0	0	1	0	0	0	0	0	0	0	0
Sept 9	NE	L	S	11	7	4	0.0	0.0	1	1	0	0	0	0	0	0 (	)	0	Nov 24	@ Oak	W	S	7	6	1	0.0	0.0	1	1	0	0	0	1	0	0	0	0
Sept 16	@ SD	L	S	9	8	1	0.0	0.0	0	0	0	0	0	1	0	0 (	)	D	Dec 1	@ Ind	L	S	1	1	0	0.0	0.0	0	0	0	0	0	2	0	0	0	0
Sept 23	Det	W	S	15	11	4	1.0	8.0	0	0	0	0	0	1	0	0 (	)	0	Dec 8	@ Den	L	р	0	0	0	0.0	0.0	0	0	0	0	0	0	0	0	0	0
Sept 30	@ Hou	L	S	8	5	3	0.0	0.0	0	0	0	0	0	1	0	0 (	)	0	Dec 15	Ari	L	S	2	2	0	0.0	0.0	0	0	0	0	0	0	0	0	0	0
Oct 7	@ Min	L	S	7	5	2	0.0	0.0	1	0	0	0	0	0	0	0 (	)	0	Dec 22	@ Jax	W	S	2	1	1	0.0	0.0	0	0	0	0	0	0	0	0	0	0
Oct 11	Pit	W	S	6	4	2	0.0	0.0	0	1	0	0	0	0	0	0 (	)	0	Dec 29	Hou	W	S	2	2	0	0.0	0.0	0	1	1	5	0	1	1	0	0	0
Oct 21	@ Buf	W	S	4	3	1	0.0	0.0	1	0	0	0	0	0	0	0 (	)	0	Totals		7-9	16/14	56	44	12	1.0	5.0	4	3	1	5	0	8	1	0	0	0
Oct 28	Ind	L	S	7	3	4	1.0	7.0	2	0	0	0	0	1	0	0 (	)	0																			
																			I																		

					AK	EEM	AY	ERS	' NF	L ST	ATIS	TIC	S						
REGU	LAR SEASON	l		TAC	KLES						INT	ERCE	PTIO	NS		FUN	/IBLE	S	
Year	Team	GP	GS	Tot	Solo	Asst	Sk	Yds	QBP	TFL	No	Yds	Lg	TD	PD	FF	FR	Yds	SpT
2011	Tennessee	16	16	88	66	22	2.0	10.0	7	3	0	0	Ō	0	2	1	1	0	5
2012	Tennessee	16	14	110	79	31	6.0	35.0	8	4	1	2	2	0	8	1	0	0	0
2013	Tennessee	16	14	56	44	12	1.0	5.0	4	3	1	5	5	0	8	1	0	0	0
NFL T	otals	48	44	254	189	65	9.0	50.0	19	10	2	7	5	0	18	3	1	0	5
											•					•			

### **Single-Game Highs**

Tackles - 15 vs. Detroit (9/23/12)

Sacks - 1 (Nine times, last vs. San Diego 9/22/13)

Forced Fumble - 1 (Three times, last vs. Houston 12/29/13)

Fumble Recovery - 1 at Carolina (11/13/11)

Quarterback Pressures - 2 (Twice, last vs. Indianapolis 10/28/12)

Interceptions - 1 (Twice, last vs. Houston 12/29/13)

Pass Defensed - 2 (Three times, last at Indianapolis 12/1/13)





# PATRICK BAILEY

LINEBACKER • 6'4" • 243 lbs • COLLEGE: DUKE ACQUIRED: WAIVERS (PIT) - 2010 • NFL EXP. (NFL/TITANS): 7/5 HOMETOWN: ELMENDORF, TEXAS

GAMES PLAYED/GAMES STARTED: 84/0 (PLAYOFFS: 3/0)





2013

**SUPER BOWLS** 



PRO: Patrick Bailey is a savvy linebacker that has enjoyed most of his success as a pro on special teams. He joined the Titans after spending his first two NFL seasons with the Pittsburgh Steelers. Bailey, who earned a Super Bowl ring as a rookie, provides depth at linebacker, but makes his biggest impact as a core member of the Titans' special teams units.

### **CAREER HIGHLIGHTS:**

- In 2013, his fourth season with the Titans, Bailey was named special teams captain and finished third on the team with 13 special teams stops.
- In 2011, Bailey tied for the team lead with 15 special teams tackles and collected a career-best four special teams stops against Jacksonville (12/24/11).
- In his first season with the Titans in 2010, Bailey appeared in all 16 games and finished second on the squad with a career-high 19 special teams stops.
- As a rookie in 2008, saw action in 12 games for the Steelers and ranked third on the team with 12 special teams stops. He posted a solo special teams tackle in the Super Bowl XLIII victory over Arizona.

### **TITANS TIDBITS:**

- Bailey is an accomplished pilot, receiving his flying license in 2009. He has more than 100 hours of flight time in the air.
- In 2008, Bailey earned the Pittsburgh Steelers' Joe Greene Great Performance Award as the teams' Rookie of the Year.

### **CAREER TRANSACTIONS:**

- The Elmendorf, Texas, native was originally signed by the Pittsburgh Steelers as a rookie free agent on April 28, 2008.
- Released by the Steelers following training camp and signed to the team's practice squad.
- Signed to the Steelers' active roster from the practice squad on Sept. 20, 2008 and appeared in two games before being released on Oct. 4, 2008.
- Re-signed to the Steelers' practice squad on Oct. 6, 2008.
- Signed to the Steelers' active roster from the practice squad on Oct. 25, 2008 where he spent the remainder of the season.
- Released by the Steelers on Sept. 4, 2010 and was claimed off waivers by the Titans on Sept. 5, 2010.

### **SEASON RECAPS:**

**2013 (13/0 - Tennessee):** Played as a reserve in 13 games and ranked third on the team with 13 special teams stops. Was inactive for three games. Led or tied for the team lead in special teams tackles four times in 2013 (vs. IND, at DEN, at JAX, vs. HOU). Was voted a team captain for the 2013 season by his teammates.

- At Pittsburgh (9/8), saw action on special teams coverage units and tallied two special teams stops.
- Against San Diego (9/22), saw action as a reserve on special teams before leaving the game in the third quarter with an injury.
- Against Kansas City (10/6), played as a reserve on special teams before leaving the game in the second quarter with an injury.
- Against Jacksonville (11/10), played as a reserve on special teams and notched a tackle on coverage units.
- $\bullet$  Against Indianapolis (11/14), tied for the team lead with three special teams tackles.
- At Denver (12/8), saw action as a reserve on special teams and tied for the team lead with two special teams tackles.
- At Jacksonville (12/22), led the team with two special teams tackles on coverage units.

• Against Houston (12/29), tied for the team lead with a special teams stop.

**2012 (12/0 - Tennessee):** Saw action in 12 games and ranked third on the the team with 10 special teams tackles. Was inactive for four contests. Tied for the team lead in special teams tackles four times in 2012 (at BUF, at JAX, at IND, vs NYJ).

- At Jacksonville (11/25), tied for the team lead with a solo special teams tackle
- At Indianapolis (12/9), tied for the team lead with a special teams tackle.
- Against N.Y. Jets (12/17), tied for the team lead with a special teams tackle.
- Against Jacksonville (12/30), recorded three special teams tackles on coverage units.

**2011 (15/0 – Tennessee):** Played as a reserve in 15 games and tied for the team lead with 15 special teams tackles. Led or tied for the team lead in special teams tackles six times in 2011 (at CLE, at PIT, vs. IND, at ATL, vs. JAX, at HST). Registered a career-high four special teams tackles against Jacksonville (12/24/11). Was inactive against New Orleans (12/11).

- At Cleveland (10/2), played as a reserve on special teams and tied for the team lead with three special teams stops.
- Against Indianapolis (10/30), tied for the team lead with a then careerhigh tying three special teams tackles and his first career blocked punt. Gave the Titans a 10-0 lead by blocking a Pat McAfee punt that was recovered by Jason McCourty in the end zone for a touchdown.
- Against Jacksonville (12/24), led the team with a career-best four special teams tackles on coverage units.

2010 (16/0 - Tennessee): Appeared as a reserve in all 16 games and finished second on the team with a career-best 19 special teams tackles. Notched a career-best three special teams tackles at Dallas (10/10). Posted at least one special teams stop in 14 of the 16 games. Tied for the team lead in special teams tackles five times in 2010 (vs. PIT, at DAL, at MIA, vs. JAX, at KC).

- Against Oakland (9/12), played in a reserve role on special teams and posted a solo tackle in his first game with the Titans.
- Against Pittsburgh (9/19), tied for the team lead with two special teams tackles against his former team.
- At Dallas (10/10), tied for the team lead with a career-high three special teams tackles.
- At Kansas City (12/26), tied for the team lead with two special teams tackles on coverage units.

**2009 (16/0 - Pittsburgh):** Played in all 16 games for the first time in his career and posted 11 special teams tackles, ranking sixth on the team.

 At Baltimore (11/29), saw action on special teams coverage units and collected two solo tackles.

**2008 (12/0, 3/0 - Pittsburgh):** Played in 12 regular season games as a valuable contributor on special teams and finished tied for third on the team with 12 special teams tackles. Played in all three postseason games and posted one solo special teams tackle in the Super Bowl XLIII victory over the Arizona Cardinals.

- At Philadelphia (9/21), made his NFL debut and had one assisted tackle on special teams.
- Against Baltimore (9/29), saw action on special teams coverage units and recorded two solo tackles.
- Against Indianapolis (11/9), recorded two solo tackles on special teams.

- Against Cleveland (12/28), saw action as a reserve at linebacker and recorded an assisted tackle.
- Against Arizona in Super Bowl XLIII (2/1), notched a solo tackle on special teams coverage units.

### **COLLEGE:**

- Played in 36 career games with 26 starts at Duke and finished his career with 191 tackles, 24.5 tackles for loss, 8.5 sacks, one interception, one fumble recovery and four forced fumbles.
- As a senior in 2007, started in six games for the Blue Devils before suffering a season-ending knee injury against Wake Forest. Finished the season with 37 tackles, seven tackles for loss, 4.5 sacks, a forced fumble and four quarterback hurries. Recorded a career-high 12 tackles at Northwestern.
- As a junior in 2006, started all 12 games and received Duke's co-Most Outstanding Defensive Player honors. Finished third on the team with 77 tackles. Led the squad in sacks (3.5) and quarterback pressures (5) while ranking second in tackles for loss (12.5).
- As a sophomore in 2005, started the first eight games at linebacker before suffering a season-ending foot injury against Florida State. Finished fourth on the team with 52 total tackles and added two tackles for loss and three forced fumbles.
- As a freshman in 2004, saw action in 10 games and finished the year with 25 tackles and three tackles for loss.
- Earned a degree in electrical and computer engineering at Duke.

### **PERSONAL:**

- Married to Maggie. The couple has a son, Beau, and splits time between Nashville and Elmendorf, Texas.
- Attended Alamo Heights (Elmendorf, Texas) High School and was a twoyear letterman. Led his team to a 13-2 record in 2003, advancing to the

state playoff semifinals.

- As a senior, earned first-team all-district honors as a tight end, defensive end and punter. Named all-city and honorable mention all-state honoree as a defensive end after recording 126 tackles, 13 tackles for loss and six sacks. Also caught 26 passes and three touchdowns.
- Competed in track and field and was a member of the National Honor Society and Spanish Honor Society.
- As a junior at Duke, was selected Academic All-District. Was named an Academic All-ACC selection as a junior and sophomore.
- Born Patrick Bailey on Nov. 19, 1985 in Elmendorf, Texas.

								P	AT	RI	Cł	( E	3 A	$\Pi^{L}$	Ξ	Y'S	TITA	INS	6 G/	AN	ΛE	- <b>B</b> }	<b>/-</b> (	À	M	E										
2010 Ta	nnessee	Titano	e														l a	012 Ton	nessee 1	Titono																
Date	Opp		P/S	Tot S	olo A	sst	Sk	- Yds	QBP	TFI	Int - '	Yds -	TD F	D FF	FR	- Yds Si		o iz ieii )ate	Opp		P/S	Tot So	olo As	ect	Sk.	- Yds	QBP	TEI	Int - \	راد -	ת חד	ו חכ	FF F	B - A4	s SpT	-
Sept 12		W	D D	0	0	()	0.0	0.0	0	0	0	0	0	0 0			_   -	ept 9	NE	VV/L	n n	0	) ()	()	0.0	0.0	()	0	0	ius -	0	0			0 1	
Sept 19		Ľ	D	0	0	0	0.0	0.0	0	0	0	0	0	0 0	-	0		ept 16	@ SD	ī	D D	0	0	0	0.0	0.0	0	0	0	0	0	0	•	•	0 0	)
Sept 26			p	0	0	0	0.0	0.0	0	0	0	0	0	0 0	0	0		ept 23	Det	W	D P	0	0	0	0.0	0.0	0	0	0	0	0	0	-		0 1	
Oct 3	Den	L	p	0	0	0	0.0	0.0	0	0	0	0	0	0 0	0	0		Sept 30	@ Hou	Ľ	D	0	0	0	0.0	0.0	0	0	0	0	0	0	-		0 0	)
Oct 10	@ Dal	W	p p	0	0	0	0.0	0.0	0	0	0	0	0	0 0	0	0		oct 7	@ Min	Ĺ	ΙÁ	•	•	•	• • •		•	•	•	•	•	•	•	•		
Oct 18	@ Jax	W	p	0	0	0	0.0	0.0	0	0	0	0	0	0 0	0	0	1 0	oct 11	Pit	W	IA															
Oct 24	Phi	W	р	0	0	0	0.0	0.0	0	0	0	0	0	0 0	0	0	1 0	ot 21	@ Buf	W	р	0	0	0	0.0	0.0	0	0	0	0	0	0	0	0	0 1	
Oct 31	@ SD	L	p	0	0	0	0.0	0.0	0	0	0	0	0	0 0	0	0	0 0	oct 28	Ind	L	ΙÀ															
Nov 14	@ Mia	L	p	0	0	0	0.0	0.0	0	0	0	0	0	0 0	0	0	1 N	lov 4	Chi	L	IA															
Nov 21	Was	L	p	0	0	0	0.0	0.0	0	0	0	0	0	0 0		•	1 N	lov 11	@ Mia	W	p	0	0	0	0.0	0.0	0	0	0	0	0	0	0	0	0 1	
Nov 28	@ Hou	L	p	0	0	0	0.0	0.0	0	0	0	0	0	0 0	-	-		lov 25	@ Jax	L	p	0	0	0	0.0	0.0	0	0	0	0	0	0	0	•	0 1	ı
Dec 5	Jax	L	р	0	0	0	0.0	0.0	0	0	0	0	0	0 0	-	•		ec 2	Hou	L	p	0	0	0	0.0	0.0	0	0	0	0	0	0	0	0	0 0	)
Dec 9	Ind	L	p	0	0	0	0.0	0.0	0	0	0	0	0	0 0	-	•		ec 9	@ Ind	L	p	0	0	0	0.0	0.0	0	0	0	0	0	0	0	•	0 1	
Dec 19	Hou	W	p	0	0	0	0.0	0.0	0	0	0	0	0	0 0	-	•		ec 17	NYJ	W	p	0	0	0	0.0	0.0	0	0	0	0	0	0	0	•	0 1	'
Dec 26	@ KC	L	p	0	0	0	0.0	0.0	0	0	0	0	0	0 0		•		ec 23	@ GB	L	p	0	0	0	0.0	0.0	0	0	0	0	0	0	-	-	0 0	
Jan 2	@ Ind	L	p	0	0	0	0.0	0.0	0	0	0	0	0	0 0	_			ec 30	Jax	W	p	0	0	0	0.0	0.0	0	0	0	0	0	0	-	-	0 3	_
Totals		6-10	16/0	0	0	0	0.0	0.0	0	0	U	U	U	0 0	U	0	19 To	otals		6-10	12/0	0	0	0	0.0	0.0	0	0	0	0	0	0	0	0	0 10	)
2011 Ta	nnessee	Titang	2														21	012 Ton	noccoo T	Titano																
	nnessee Opp			Tot S	olo A	sst	Sk	- Yds	QBP	TFL	Int-	Yds -	TD F	D FF	FR	- Yds Si	_		nessee 1			Tot S	nin As	et	Sk	. Vde	ORP	TFI	Int - \	نا کار	א חד	ו חפ	FF F	B - A4	s SnT	
Date	Орр		<b>P/S</b>	Tot S	olo A	sst 0	<b>Sk</b>	- Yds 0.0	<b>QBP</b> 0	TFL 0	Int - '	<b>Yds -</b>	<b>TD F</b>	<b>D FF</b>		- Yds Sj	D To	ate	Орр	W/L	P/S	Tot So								Yds -					s SpT	_
Date Sept 11	Opp @ Jax	W/L	P/S								Int - '				0	0	0 D S	ate lept 8	Opp @ Pit		P/S	<b>Tot S</b>	olo As	0 0	<b>Sk</b> 0.0	0.0	0	<b>TFL</b> 0 0	Int - \	<b>Yds -</b>	TD F	0 0	0	0	0 2	2
Date	Opp @ Jax Bal	W/L L	<b>P/S</b>	0	0	0	0.0	0.0	0	0	0	0	0	0 0	0	0	0 S 1 S	ept 8 ept 15	Opp @ Pit @ Hou	W/L W L	<b>P/S</b>	0	0	0	0.0	0.0 0.0		0	0	0	0	0	0	0	0 2	2
Date Sept 11 Sept 18	Opp @ Jax Bal	W/L L W	<b>P/S</b> p p	0	0	0	0.0	0.0	0	0	0	0	0	0 0	0 0	0 0 0	DT 0 Si 1 Si 0 Si 0 Si 0 Si 0 Si 0 Si 0 Si	ept 8 ept 15	Opp @ Pit	W/L	<b>P/S</b> p p	0	0	0	0.0	0.0	0	0	0	0	0	0	0	0	0 2	2
Date Sept 11 Sept 18 Sept 25	Opp @ Jax Bal Den	W/L L W	<b>Р/S</b> р р р	0 0 0	0 0 0	0 0 0	0.0 0.0 0.0	0.0 0.0 0.0	0 0	0 0 0	0	0 0 0	0 0 0	0 0	) 0 ) 0 ) 0	0 0 0 0	DT 0 Si 1 Si 0 Si 3 Si Si	ept 8 lept 15 lept 22	Opp @ Pit @ Hou SD	W/L W L W	P/S p p p	0	0	0	0.0	0.0 0.0	0	0	0	0	0	0	0 0 0	0 0 0	0 2	)
Date Sept 11 Sept 18 Sept 25 Oct 2 Oct 9 Oct 23	@ Jax Bal Den @ Cle	W/L W W W L L	P/S  p p p p	0 0 0 0	0 0 0 0	0 0 0 0	0.0 0.0 0.0 0.0	0.0 0.0 0.0 0.0	0 0 0	0 0 0 0	0	0 0 0	0 0 0	0 0 0 0 0 0	) 0 ) 0 ) 0 ) 0	0 0 0 0	DT 0 Si 1 Si 3 Si 1 O	ept 8 Sept 15 Sept 22 Sept 29	Opp  @ Pit @ Hou SD NYJ	W/L W L W	P/S P P P IA	0 0 0	0 0 0	0 0 0	0.0 0.0 0.0	0.0 0.0 0.0	0 0 0	0 0 0	0 0 0	0 0 0	0 0 0	0 0 0	0 0 0	0 0 0	0 2 0 0 0 0	)
Date Sept 11 Sept 18 Sept 25 Oct 2 Oct 9 Oct 23 Oct 30	Opp  @ Jax Bal Den @ Cle @ Pit Hou Ind	W/L W W W L L	P/S  p p p p	0 0 0 0	0 0 0 0 0 0	0 0 0 0 0 0	0.0 0.0 0.0 0.0 0.0 0.0 0.0	0.0 0.0 0.0 0.0 0.0 0.0 0.0	0 0 0 0 0	0 0 0 0 0	0	0 0 0	0 0 0 0	0 0 0 0 0 0 0 0	0 0 0 0 0 0 0 0	0 0 0 0 0 0	DT 0 S S S S S S S O O O	ept 8 Sept 15 Sept 22 Sept 29 Oct 6	Opp  @ Pit @ Hou SD NYJ KC	W/L W L W	P/S p p IA p	0 0 0	0 0 0	0 0 0	0.0 0.0 0.0	0.0 0.0 0.0	0 0 0	0 0 0	0 0 0	0 0 0	0 0 0	0 0 0	0 0 0	0 0 0	0 2 0 0 0 0	)
Date Sept 11 Sept 18 Sept 25 Oct 2 Oct 9 Oct 23 Oct 30 Nov 6	Opp  @ Jax Bal Den @ Cle @ Pit Hou Ind Cin	W/L W W L L	P/S  p p p p p p	0 0 0 0 0	0 0 0 0 0 0	0 0 0 0 0 0 0	0.0 0.0 0.0 0.0 0.0 0.0 0.0 0.0	0.0 0.0 0.0 0.0 0.0 0.0 0.0 0.0	0 0 0 0 0 0	0 0 0 0 0 0	0	0 0 0 0 0	0 0 0 0 0 0	0 0 0 0 0 0 0 0 0 0 0 0	0 0 0 0 0 0 0 0 0 0 0 0 0 0 0 0 0 0 0 0	0 0 0 0 0 0	DT 0 S S S S S S S S S S S S S S S S S S	Sept 8 Sept 15 Sept 22 Sept 29 Oct 6 Oct 13	Opp  @ Pit @ Hou SD NYJ KC @ Sea	W/L W L W	P/S P P IA P IA	0 0 0	0 0 0	0 0 0	0.0 0.0 0.0	0.0 0.0 0.0	0 0 0	0 0 0	0 0 0	0 0 0	0 0 0	0 0 0	0 0 0	0 0 0	0 2 0 0 0 0	2))))))
Date Sept 11 Sept 18 Sept 25 Oct 2 Oct 9 Oct 23 Oct 30 Nov 6 Nov 13	Opp  @ Jax Bal Den @ Cle @ Pit Hou Ind Cin @ Car	W/L W W W L L	P/S  P  P  P  P  P  P  P  P  P  P	0 0 0 0 0 0 0	0 0 0 0 0 0 0	0 0 0 0 0 0 0	0.0 0.0 0.0 0.0 0.0 0.0 0.0 0.0	0.0 0.0 0.0 0.0 0.0 0.0 0.0 0.0	0 0 0 0 0 0 0	0 0 0 0 0 0 0	0 0 0 0 0 0	0 0 0 0 0 0	0 0 0 0 0 0 0	0 0 0 0 0 0 0 0 0 0 0 0 0 0	0 0 0 0 0 0 0 0 0 0 0 0 0 0 0 0 0 0 0 0	0 0 0 0 0 0 0	DT 0 S S S S S S S S S S S S S S S S S S	Jate Jept 8 Jept 15 Jept 22 Jept 29 Jet 6 Jet 13 Jet 20 Je	Opp  @ Pit @ Hou SD NYJ KC @ Sea SF	W/L W W W L L	P/S P P IA P IA IA	0 0 0	0 0 0 0	0 0 0 0 0	0.0 0.0 0.0 0.0	0.0 0.0 0.0 0.0	0 0 0 0 0 0	0 0 0	0 0 0	0 0 0	0 0 0	0 0 0	0 0 0 0	0 0 0 0	0 2 0 0 0 0 0 0	2 )) )) ))
Date Sept 11 Sept 18 Sept 25 Oct 2 Oct 9 Oct 23 Oct 30 Nov 6 Nov 13 Nov 20	Opp  @ Jax Bal Den @ Cle @ Pit Hou Ind Cin @ Car @ Atl	W/L W W L L W L	P/S  p p p p p p p p p p p	0 0 0 0 0 0 0	0 0 0 0 0 0 0 0	0 0 0 0 0 0 0 0	0.0 0.0 0.0 0.0 0.0 0.0 0.0 0.0 0.0	0.0 0.0 0.0 0.0 0.0 0.0 0.0 0.0 0.0	0 0 0 0 0 0 0 0	0 0 0 0 0 0 0	0 0 0 0 0 0	0 0 0 0 0	0 0 0 0 0 0 0	0 0 0 0 0 0 0 0 0 0 0 0 0 0 0 0	0 0 0 0 0 0 0 0 0 0 0 0 0 0 0 0 0 0 0 0	0 0 0 0 0 0 0	DT 0 Si	ept 8 dept 15 dept 22 dept 29 Oct 6 Oct 13 Oct 20 dov 3 dov 10 dov 14	Opp  @ Pit @ Hou SD NYJ KC @ Sea SF @ StL Jax Ind	W/L W W L L L L L	P/S  p p IA p IA IA p	0 0 0 0	0 0 0 0	0 0 0 0	0.0 0.0 0.0 0.0 0.0 0.0 0.0	0.0 0.0 0.0 0.0	0 0 0 0	0 0 0	0 0 0 0	0 0 0	0 0 0	0 0 0 0	0 0 0 0	0 0 0 0	0 2 0 0 0 0 0 0	2 )) )) )) ) ]
Date Sept 11 Sept 18 Sept 25 Oct 2 Oct 9 Oct 23 Oct 30 Nov 6 Nov 13 Nov 20 Nov 27	Opp  @ Jax Bal Den @ Cle @ Pit Hou Ind Cin @ Car @ Atl TB	W/L W W L L W L W U W	P/S  p p p p p p p p p p p p p	0 0 0 0 0 0 0 0	0 0 0 0 0 0 0 0	0 0 0 0 0 0 0 0	0.0 0.0 0.0 0.0 0.0 0.0 0.0 0.0 0.0 0.0	0.0 0.0 0.0 0.0 0.0 0.0 0.0 0.0 0.0 0.0	0 0 0 0 0 0 0 0	0 0 0 0 0 0 0 0	0 0 0 0 0 0 0 0	0 0 0 0 0 0 0	0 0 0 0 0 0 0 0	0 0 0 0 0 0 0 0 0 0 0 0 0 0 0 0 0 0	0 0 0 0 0 0 0 0 0 0 0 0 0 0 0 0 0 0 0 0	0 0 0 0 0 0 0	DT         D           0         S           1         S           0         S           3         S           3         S           0         O           0         O           0         N           1         N           0         N           1         N           0         N           0         N	Jept 8 Jept 15 Jept 22 Jept 29 Joct 6 Joct 13 Joct 20 Jov 10 Jov 14 Jov 24	Opp @ Pit @ Hou SD NYJ KC @ Sea SF @ StL Jax Ind @ Oak	W/L W W W L L	P/S P P P IA P IA P P P P P P P P P	0 0 0 0 0 0 0 0 0 0	0 0 0 0	0 0 0 0	0.0 0.0 0.0 0.0 0.0 0.0 0.0 0.0	0.0 0.0 0.0 0.0 0.0 0.0 0.0 0.0	0 0 0 0	0 0 0 0	0 0 0 0	0 0 0	0 0 0	0 0 0 0	0 0 0 0	0 0 0 0	0 2 0 0 0 0 0 0 0 1 0 3 0 0	2 )) )) )) ) ]
Date Sept 18 Sept 18 Sept 25 Oct 2 Oct 9 Oct 23 Oct 30 Nov 6 Nov 13 Nov 20 Nov 27 Dec 4	@ Jax Bal Den @ Cle @ Pit Hou Ind Cin @ Car @ Atl TB @ Buf	W/L W W L W L W W W	P/S  P  P  P  P  P  P  P  P  P  P  P  P  P	0 0 0 0 0 0 0	0 0 0 0 0 0 0 0	0 0 0 0 0 0 0 0	0.0 0.0 0.0 0.0 0.0 0.0 0.0 0.0 0.0	0.0 0.0 0.0 0.0 0.0 0.0 0.0 0.0 0.0	0 0 0 0 0 0 0 0	0 0 0 0 0 0 0	0 0 0 0 0 0	0 0 0 0 0 0	0 0 0 0 0 0 0	0 0 0 0 0 0 0 0 0 0 0 0 0 0 0 0	0 0 0 0 0 0 0 0 0 0 0 0 0 0 0 0 0 0 0 0	0 0 0 0 0 0 0	DT         D           0         S           1         S           0         S           3         S           1         O           0         O           33         O           1         N           0         O           0         N           1         N           0         N           0         D	ept 8 ept 15 ept 22 ept 29 oct 6 oct 13 oct 20 lov 3 lov 10 lov 14 lov 24 lect 1	Opp  @ Pit @ Hou SD NYJ KC @ Sea SF @ StL Jax Ind @ Oak @ Ind	W/L W W L L L L L	P/S P P IA P IA IA P P	0 0 0 0	0 0 0 0	0 0 0 0	0.0 0.0 0.0 0.0 0.0 0.0 0.0 0.0 0.0	0.0 0.0 0.0 0.0 0.0 0.0 0.0 0.0 0.0	0 0 0 0	0 0 0 0 0	0 0 0 0	0 0 0	0 0 0	0 0 0 0	0 0 0 0	0 0 0 0	0 2 0 0 0 0 0 0 0 1 0 3 0 0 0 1	0 0 0 0 0 0 0 0 0 0 0 0 0 0 0 0 0 0 0 0
Date Sept 11 Sept 18 Sept 25 Oct 2 Oct 9 Oct 23 Oct 30 Nov 6 Nov 13 Nov 20 Nov 27 Dec 4 Dec 11	Opp  @ Jax Bal Den @ Cle @ Pit Hou Ind Cin @ Car @ Atl TB @ Buf NO	W/L W W L L W L W U W	P/S  P P P P P P P P P P P P P P P P P P	0 0 0 0 0 0 0 0	0 0 0 0 0 0 0 0 0	0 0 0 0 0 0 0 0 0 0	0.0 0.0 0.0 0.0 0.0 0.0 0.0 0.0 0.0 0.0	0.0 0.0 0.0 0.0 0.0 0.0 0.0 0.0 0.0 0.0	0 0 0 0 0 0 0 0	0 0 0 0 0 0 0 0	0 0 0 0 0 0 0 0	0 0 0 0 0 0 0 0	0 0 0 0 0 0 0 0	0 0 0 0 0 0 0 0 0 0 0 0 0 0 0 0 0 0	0 0 0 0 0 0 0 0 0 0 0 0 0 0 0 0 0 0 0 0	0 0 0 0 0 0 0 0	DT         D           0         S           1         S           0         S           3         S           1         O           0         O           3         O           1         N           0         N           1         N           0         D           D         D	Pate Sept 8 Sept 15 Sept 22 Sept 29 Oct 6 Oct 13 Oct 20 Slov 10 Slov 10 Slov 14 Slov 24 Sec 1 Sec 8	Opp  @ Pit @ Hou SD NYJ KC @ Sea SF @ StL Jax Ind @ Oak @ Ind @ Den	W/L W W L L L L L	P/S  P P P IA P IA P P P P P P P P P	0 0 0 0	0 0 0 0	0 0 0 0 0 0 0 0 0	0.0 0.0 0.0 0.0 0.0 0.0 0.0 0.0 0.0	0.0 0.0 0.0 0.0 0.0 0.0 0.0 0.0 0.0 0.0	0 0 0 0	0 0 0 0	0 0 0 0	0 0 0	0 0 0	0 0 0 0	0 0 0 0	0 0 0 0 0 0 0 0 0	0 2 0 0 0 0 0 0 0 1 0 3 0 0 0 1 0 2	0 0 0 0 0 0 0 0 0 0 0 0 0 0 0 0 0 0 0 0
Date Sept 11 Sept 18 Sept 25 Oct 2 Oct 9 Oct 23 Oct 30 Nov 6 Nov 13 Nov 20 Nov 27 Dec 4 Dec 11 Dec 18	Opp  @ Jax Bal Den @ Cle @ Pit Hou Ind Cin @ Car @ Atl TB @ Buf NO @ Ind	\( \begin{align*} \be	P/S P P P P P P P P P P P P P P P P P P	0 0 0 0 0 0 0 0 0	0 0 0 0 0 0 0 0 0	0 0 0 0 0 0 0 0 0 0 0	0.0 0.0 0.0 0.0 0.0 0.0 0.0 0.0 0.0 0.0	0.0 0.0 0.0 0.0 0.0 0.0 0.0 0.0 0.0 0.0	0 0 0 0 0 0 0 0 0	0 0 0 0 0 0 0 0 0	0 0 0 0 0 0 0 0 0 0	0 0 0 0 0 0 0 0 0	0 0 0 0 0 0 0 0 0	0 0 0 0 0 0 0 0 0 0 0 0 0 0 0 0 0 0 0 0	) 0 0 0 0 0 0 0 0 0 0 0 0 0 0 0 0 0 0 0		DT         D           0         S           1         S           0         S           3         S           1         O           0         O           3         O           0         O           0         N           0         N           0         D           0         D	ept 8 ept 15 ept 15 ept 22 ept 29 oct 6 oct 13 oct 20 elov 3 elov 10 elov 14 eloc 1 eloc 8 eloc 15	Opp  @ Pit @ Hou SD NYJ KC @ Sea SF @ StL Jax Ind @ Oak @ Ind @ Den Ari	\( \begin{align*} \text{W/L} \\ \text{W} \\ \text{U} \\ \text{U} \\ \text{U} \\ \text{U} \\ \text{U} \\ \text{U} \\ \text{L} \\ \text{U} \\ \text{L} \\ \text{U} \\ \text{L} \\ \text{L} \\ \text{U} \\ \text{L} \	P/S  P P IA P IA IA P P P P P P P P P	0 0 0 0	0 0 0 0	0 0 0 0 0 0 0 0 0	0.0 0.0 0.0 0.0 0.0 0.0 0.0 0.0 0.0 0.0	0.0 0.0 0.0 0.0 0.0 0.0 0.0 0.0 0.0 0.0	0 0 0 0 0 0 0 0 0	0 0 0 0 0 0 0 0	0 0 0 0	0 0 0 0	0 0 0 0 0 0 0 0 0	0 0 0 0	0 0 0 0 0 0 0 0 0	0 0 0 0 0 0 0 0 0 0	0 2 0 0 0 0 0 0 0 1 0 3 0 0 0 1 0 2 0 1	)))))
Date Sept 11 Sept 18 Sept 25 Oct 2 Oct 9 Oct 23 Oct 30 Nov 6 Nov 13 Nov 20 Nov 27 Dec 4 Dec 11 Dec 18 Dec 24	Opp  @ Jax Bal Den @ Cle @ Pit Hou Ind Cin @ Car @ Atl TB @ Buf NO @ Ind Jax	W/L	P/S P P P P P P P P P P P P P P P P P P	0 0 0 0 0 0 0 0 0	0 0 0 0 0 0 0 0 0 0 0 0	0 0 0 0 0 0 0 0 0 0 0	0.0 0.0 0.0 0.0 0.0 0.0 0.0 0.0 0.0 0.0	0.0 0.0 0.0 0.0 0.0 0.0 0.0 0.0 0.0 0.0	0 0 0 0 0 0 0 0 0 0	0 0 0 0 0 0 0 0 0	0 0 0 0 0 0 0 0 0 0 0	0 0 0 0 0 0 0 0 0	0 0 0 0 0 0 0 0 0	0 C C C C C C C C C C C C C C C C C C C	0 0 0 0 0 0 0 0 0 0 0 0 0 0 0 0 0 0 0		DT         D           0         S           1         S           0         S           3         S           1         O           0         O           3         O           0         O           0         N           0         N           0         D           0         D           0         D           0         D           0         D           0         D           0         D           0         D           0         D	ept 8 ept 15 ept 22 ept 29 oct 6 oct 13 oct 20 elov 3 elov 10 elov 14 eloc 1 elec 8 elec 15 elec 22	©pp  @ Pit @ Hou SD NYJ KC @ Sea SF @ StL Jax Ind @ Oak @ Ind @ Den Ari @ Jax	W/L W U W U U U W U U U W U U U W U U W U U W U U W U U W U W U W	P/S  P P P IA P IA P P P P P P P P P	0 0 0 0	0 0 0 0 0 0 0 0 0	0 0 0 0 0 0 0 0 0 0	0.0 0.0 0.0 0.0 0.0 0.0 0.0 0.0 0.0 0.0	0.0 0.0 0.0 0.0 0.0 0.0 0.0 0.0 0.0 0.0	0 0 0 0 0 0 0 0 0	0 0 0 0	0 0 0 0 0 0 0 0 0 0	0 0 0 0	0 0 0 0 0 0 0 0 0 0	0 0 0 0 0 0 0 0 0	0 0 0 0 0 0 0 0 0 0	0 0 0 0 0 0 0 0 0 0 0	0 2 0 0 0 0 0 0 0 1 0 3 0 0 0 1 0 2 0 1 0 2	0) 0 0 0 0 0 0 0 0 0 0 0 0 0 0 0 0 0 0
Date Sept 11 Sept 18 Sept 25 Oct 2 Oct 9 Oct 23 Oct 30 Nov 6 Nov 13 Nov 20 Nov 27 Dec 4 Dec 11 Dec 18 Dec 24 Jan 1	Opp  @ Jax Bal Den @ Cle @ Pit Hou Ind Cin @ Car @ Atl TB @ Buf NO @ Ind	W/L	P/S P P P P P P P P P P P P P P P P P P	0 0 0 0 0 0 0 0 0	0 0 0 0 0 0 0 0 0 0 0 0	0 0 0 0 0 0 0 0 0 0 0	0.0 0.0 0.0 0.0 0.0 0.0 0.0 0.0 0.0 0.0	0.0 0.0 0.0 0.0 0.0 0.0 0.0 0.0 0.0 0.0	0 0 0 0 0 0 0 0 0 0	0 0 0 0 0 0 0 0 0	0 0 0 0 0 0 0 0 0 0 0	0 0 0 0 0 0 0 0 0 0	0 0 0 0 0 0 0 0 0 0	0 C C C C C C C C C C C C C C C C C C C	0 0 0 0 0 0 0 0 0 0 0 0 0 0 0 0 0 0 0	0 0 0 0 0 0 0 0 0 0 0 0 0 0 0 0 0 0 0 0	DT         D           0         S           1         S           0         S           3         S           1         O           0         O           3         O           0         O           0         O           0         N           0         N           0         D	lept 8 lept 15 lept 22 lept 29 loct 6 loct 13 loct 20 lov 3 lov 10 lov 14 lov 24 lect 1 lect 8 lect 25 lect 22 lect 29	Opp  @ Pit @ Hou SD NYJ KC @ Sea SF @ StL Jax Ind @ Oak @ Ind @ Den Ari	W/L W W L L W U U W U U W U U W U U W W U W W	P/S P P P P IA P IA P P P P P P P P P P		0 0 0 0 0 0 0 0 0	0 0 0 0 0 0 0 0 0 0	0.0 0.0 0.0 0.0 0.0 0.0 0.0 0.0 0.0 0.0	0.0 0.0 0.0 0.0 0.0 0.0 0.0 0.0 0.0 0.0	0 0 0 0 0 0 0 0 0 0	0 0 0 0 0 0 0 0 0 0	0 0 0 0 0 0 0 0 0 0	0 0 0 0 0 0 0 0 0 0	0 0 0 0 0 0 0 0 0 0	0 0 0 0 0 0 0 0 0 0	0 0 0 0 0 0 0 0 0 0	0 0 0 0 0 0 0 0 0 0 0	0 2 2 0 0 0 0 0 0 0 0 0 0 0 0 0 0 0 0 0	22
Date Sept 11 Sept 18 Sept 25 Oct 2 Oct 9 Oct 23 Oct 30 Nov 6 Nov 13 Nov 20 Nov 27 Dec 4 Dec 11 Dec 18 Dec 24	Opp  @ Jax Bal Den @ Cle @ Pit Hou Ind Cin @ Car @ Atl TB @ Buf NO @ Ind Jax	W/L	P/S P P P P P P P P P P P P P P P P P P	0 0 0 0 0 0 0 0 0	0 0 0 0 0 0 0 0 0 0 0 0	0 0 0 0 0 0 0 0 0 0 0	0.0 0.0 0.0 0.0 0.0 0.0 0.0 0.0 0.0 0.0	0.0 0.0 0.0 0.0 0.0 0.0 0.0 0.0 0.0 0.0	0 0 0 0 0 0 0 0 0 0	0 0 0 0 0 0 0 0 0	0 0 0 0 0 0 0 0 0 0 0	0 0 0 0 0 0 0 0 0	0 0 0 0 0 0 0 0 0	0 C C C C C C C C C C C C C C C C C C C	0 0 0 0 0 0 0 0 0 0 0 0 0 0 0 0 0 0 0	0 0 0 0 0 0 0 0 0 0 0 0 0 0 0 0 0 0 0 0	DT         D           0         S           1         S           0         S           3         S           1         O           0         O           3         O           0         O           0         O           0         N           0         N           0         D	ept 8 ept 15 ept 22 ept 29 oct 6 oct 13 oct 20 elov 3 elov 10 elov 14 eloc 1 elec 8 elec 15 elec 22	©pp  @ Pit @ Hou SD NYJ KC @ Sea SF @ StL Jax Ind @ Oak @ Ind @ Den Ari @ Jax	W/L W W L L W U U W U U W U U W U U W W U W W	P/S  P P P IA P IA P P P P P P P P P	0 0 0 0	0 0 0 0 0 0 0 0 0	0 0 0 0 0 0 0 0 0 0	0.0 0.0 0.0 0.0 0.0 0.0 0.0 0.0 0.0 0.0	0.0 0.0 0.0 0.0 0.0 0.0 0.0 0.0 0.0 0.0	0 0 0 0 0 0 0 0 0	0 0 0 0	0 0 0 0 0 0 0 0 0 0	0 0 0 0	0 0 0 0 0 0 0 0 0 0	0 0 0 0 0 0 0 0 0	0 0 0 0 0 0 0 0 0 0	0 0 0 0 0 0 0 0 0 0 0	0 2 0 0 0 0 0 0 0 1 0 3 0 0 0 1 0 2 0 1 0 2	22
Date Sept 11 Sept 18 Sept 25 Oct 2 Oct 9 Oct 23 Oct 30 Nov 6 Nov 13 Nov 20 Nov 27 Dec 4 Dec 11 Dec 18 Dec 24 Jan 1	Opp  @ Jax Bal Den @ Cle @ Pit Hou Ind Cin @ Car @ Atl TB @ Buf NO @ Ind Jax	W/L	P/S P P P P P P P P P P P P P P P P P P	0 0 0 0 0 0 0 0 0	0 0 0 0 0 0 0 0 0 0 0 0	0 0 0 0 0 0 0 0 0 0 0	0.0 0.0 0.0 0.0 0.0 0.0 0.0 0.0 0.0 0.0	0.0 0.0 0.0 0.0 0.0 0.0 0.0 0.0 0.0 0.0	0 0 0 0 0 0 0 0 0 0	0 0 0 0 0 0 0 0 0	0 0 0 0 0 0 0 0 0 0 0	0 0 0 0 0 0 0 0 0 0	0 0 0 0 0 0 0 0 0 0	0 C C C C C C C C C C C C C C C C C C C	0 0 0 0 0 0 0 0 0 0 0 0 0 0 0 0 0 0 0	0 0 0 0 0 0 0 0 0 0 0 0 0 0 0 0 0 0 0 0	DT         D           0         S           1         S           0         S           3         S           1         O           0         O           3         O           0         O           0         O           0         N           0         N           0         D	lept 8 lept 15 lept 22 lept 29 loct 6 loct 13 loct 20 lov 3 lov 10 lov 14 lov 24 lect 1 lect 8 lect 25 lect 22 lect 29	©pp  @ Pit @ Hou SD NYJ KC @ Sea SF @ StL Jax Ind @ Oak @ Ind @ Den Ari @ Jax	W/L W W L L W U U W U U W U U W U U W W U W W	P/S P P P P IA P IA P P P P P P P P P P		0 0 0 0 0 0 0 0 0	0 0 0 0 0 0 0 0 0 0	0.0 0.0 0.0 0.0 0.0 0.0 0.0 0.0 0.0 0.0	0.0 0.0 0.0 0.0 0.0 0.0 0.0 0.0 0.0 0.0	0 0 0 0 0 0 0 0 0	0 0 0 0 0 0 0 0 0 0	0 0 0 0 0 0 0 0 0 0	0 0 0 0 0 0 0 0 0 0 0	0 0 0 0 0 0 0 0 0 0	0 0 0 0 0 0 0 0 0 0	0 0 0 0 0 0 0 0 0 0	0 0 0 0 0 0 0 0 0 0 0 0	0 2 2 0 0 0 0 0 0 0 0 0 0 0 0 0 0 0 0 0	22

				ا	PATE	RICK	BA	ILEY	"S N	IFL S	TAT	ISTI	CS						
REGUI	LAR SEASON			TAC	KLES						INT	ERCE	PTIOI	NS		FUN	/IBLE	S	
Year	Team	GP	GS	Tot	Solo	Asst	Sk	Yds	QBP	TFL	No	Yds	Lg	TD	PD	FF	FR	Yds	SpT
2008	Pittsburgh	12	0	1	0	1	0.0	0.0	0	0	0	0	0	0	0	0	0	0	12
2009	Pittsburgh	16	0	0	0	0	0.0	0.0	0	0	0	0	0	0	0	0	0	0	11
2010	Tennessee	16	0	0	0	0	0.0	0.0	0	0	0	0	0	0	0	0	0	0	19
2011	Tennessee	15	0	0	0	0	0.0	0.0	0	0	0	0	0	0	0	0	0	0	15
2012	Tennessee	12	0	0	0	0	0.0	0.0	0	0	0	0	0	0	0	0	0	0	10
2013	Tennessee	13	0	0	0	0	0.0	0.0	0	0	0	0	0	0	0	0	0	0	13_
NFL To	otals	84	0	1	0	1	0.0	0.0	0	0	0	0	0	0	0	0	0	0	80
																•			
PLAYO	OFFS			TAC	KLES						INT	<b>ERCE</b>	PTIO	NS		FUN	/IBLE	S	
Year	Team	GP	GS	Tot	Solo	Asst	Sk	Yds	QBP	TFL	No	Yds	Lg	TD	PD	FF	FR	Yds	SpT
2008	Pittsburgh	3	0	0	0	0	0.0	0.0	0	0	0	0	0	0	0	0	0	0	1
Playof	f Totals	3	0	0	0	0	0.0	0.0	0	0	0	0	0	0	0	0	0	0	1

### **Single-Game Highs**

Tackles - 1 vs. Cleveland (12/28/08)

Special Teams Tackles - 4 vs. Jacksonville (12/24/11)

### Additional Statistics

Blocked Punt - 1 vs. Indianapolis (10/30/11)

### Playoff Single-Game Highs

Special Teams Tackles - 1 vs. Arizona (2/1/09)

# 44



### JACKIE BATTLE

RUNNING BACK • 6'2" • 240 lbs • COLLEGE: HOUSTON ACQUIRED: FREE AGENT - 2013 NFL EXP. • (NFL/TITANS): 7/2 HOMETOWN: HOUSTON, TEXAS GAMES PLAYED/GAMES STARTED: 80/9 (PLAYOFFS: 1/0)



PRO: The Titans added Jackie Battle to the roster on the first day of 2013 training camp to provide competition at the running back position, and on special teams coverage units. After appearing as a reserve in all 16 games in 2013, the Titans re-signed the veteran prior to the start of free agency during the 2014 offseason. Battle previously played with the Kansas City Chiefs (2007–2011) and San Diego Chargers (2012), totaling 64 games and nine starts before arriving in Tennessee. The Houston product was originally signed by the Dallas Cowboys as an undrafted free agent.

#### **CAREER HIGHLIGHTS:**

- In his first season with the Titans in 2013, Battle saw action in all 16 games and rushed 36 times for 142 yards with a touchdown. He also registered 10 special teams tackles on coverage units.
- In 2012, Battle's only season in San Diego, he appeared in all 16 games with a career-best five starts and rushed for 311 yards on 95 carries with three touchdowns. He also caught a career-high 15 receptions for 108 yards with a score.
- In 2011, Battle set career-highs with 149 rushing attempts and 597 rushing yards for the Chiefs.

#### **CAREER TRANSACTIONS:**

- The Houston, Texas, native was originally signed by the Dallas Cowboys as a rookie free agent on May 14, 2007.
- Released by the Cowboys on Aug. 28, 2007.
- Signed by the Kansas City Chiefs to their practice squad on Nov. 21, 2007 and elevated to the Chiefs' active roster on Dec. 12, 2007.
- Released by the Chiefs on Sept. 9, 2008 and signed to the team's practice squad a day later.
- Signed by the Chiefs to their active roster from the practice squad on Nov. 1, 2008.
- Released by the Chiefs on Nov. 10, 2008 and signed to the team's practice squad two days later.
- Signed by the Chiefs to their active roster from the practice squad on Nov. 19, 2008.
- Re-signed by the Chiefs as an unrestricted free agent on March 5, 2010.
- Re-signed by the Chiefs as an unrestricted free agent on July 29, 2011.
- Signed by the San Diego Chargers as an unrestricted free agent on July 20, 2012.
- Signed by the Titans as a free agent on July 24, 2013.

#### **SEASON RECAPS:**

**2013 (16/0 - Tennessee):** Played as a reserve in all 16 games in his first season with the Titans and rushed 36 times for 142 yards with a touchdown. Caught four passes for 36 yards. Registered 10 special teams tackles on coverage units. Led the team in rushing once in 2013 (vs. NYJ). Tied for the team lead in special teams tackles twice in 2013 (vs. KC, vs. HOU).

- At Pittsburgh (9/8), saw action as a reserve at running back and carried the ball eight times for 21 yards and a touchdown. Picked up four rushing first downs, including one on third down and one on fourth down. Collected a special teams tackle on coverage units. Extended the Titans' touchdown drive with a one-yard plunge on fourth-and-one in the second quarter. Gave the Titans a 7-2 lead with a three-yard touchdown run with 44 seconds remaining in the second quarter. Kept the Titans' first scoring drive of the fourth quarter alive with a two-yard run on third-and-one in the final stanza.
- At Houston (9/15), played as a reserve at running back and ran for 13 yards on six carries.
- Against San Diego (9/22), saw action as a reserve running back and

carried the ball four times for 12 yards.

- Against N.Y. Jets (9/29), played as a reserve at running back and led the team with 42 rushing yards on 11 carries. Sealed the game with a 20-yard run on third-and-nine late in the fourth quarter. Collected a special teams tackle on coverage units.
- Against Kansas City (10/6), played as a reserve at running back and carried the ball six times for 38 yards. Hauled in one reception for 24 yards late in the fourth quarter. Tied for the team lead with two special teams tackles. Rumbled for 37 yards on a rush off left tackle in the second quarter.
- At Seattle (10/13), saw action as a reserve on special teams and limited work at running back before leaving the game in the second quarter with an injury.
- Against San Francisco (10/20), played in a reserve role at running back and caught a screen pass for six yards.
- Against Arizona (12/15), played as a reserve on special teams. Supplied a big hit on Larry Fitzgerald allowing Daimion Stafford to recover the onside kick late in the fourth quarter. Compiled a special teams tackle on coverage units
- Against Houston (12/29), played as a reserve at running back and carried the ball once for 16 yards while hauling in one pass for two yards. Tied for the team lead with a special teams stop.

**2012 (16/5 - San Diego):** Saw action in all 16 games and rushed the ball 95 times for 311 yards and a career-high three rushing touchdowns. Hauled in a career-high 15 passes for 108 yards with a touchdown.

- Against Tennessee (9/16), notched 14 carries for 69 yards with a career-high two rushing touchdowns.
- Against Atlanta (9/23), carried the ball three times for 55 yards, including a career-long 52-yard rush.
- At Kansas City (9/30), rushed 15 times for 39 yards with a score. Hauled in a career-high four receptions for 42 yards with a touchdown.

**2011 (15/4 - Kansas City):** Played in 15 games with four starts and carried the ball a career-best 149 times for a career-high 597 yards with two touchdowns. Caught nine passes for 68 yards. Posted five special teams tackles on coverage units.

- At Indianapolis (10/9), carried a career-high 19 times for a career-best 119 yards.
- Against San Diego (10/31), rushed 19 times for 70 yards with a touchdown.
- Against Green Bay (12/18), registered 10 carries for 37 yards including a touchdown.

**2010 (16/0, 1/0 - Kansas City):** Saw action in 16 games on special teams and nine contests on offense. Tallied 20 rushes for 50 yards (2.5 avg.) with a touchdown and one catch for nine yards. Collected 10 special teams tackles.

- Against Jacksonville (10/24), rushed three times for 12 yards with a touchdown.
- At St. Louis (12/19), rushed twice for nine yards, including a key fourthand-one conversion from the Chiefs 48-yard line.
- Against Baltimore (1/9), played as a reserve RB and on special teams in an AFC Wild Card Game.

**2009 (5/0 - Kansas City):** Played in five games on offense and special teams. Had seven carries for 21 yards and two catches for a three-yard loss. Added six special teams tackles. Placed on injured reserve with a

shoulder injury on Oct. 15.

- At Baltimore (9/13), registered a team-high three special teams tackles.
- Against Oakland (9/20), recorded five carries for 19 yards.
- At Philadelphia (9/27), posted a team-high three special teams tackles.

**2008** (9/0 - Kansas City): Saw action in nine games on special teams and in one contest on offense, registering one catch for a two-yard loss and four special teams tackles.

**2007 (3/0 - Kansas City):** Appeared in three games as a rookie and totaled 14 carries for 47 yards (3.4 avg.) with a touchdown and one reception for four yards. Was added to the practice squad on Nov. 21 and promoted to the 53-man roster on Dec. 12.

- Against Tennessee (12/16), made his NFL debut on special teams.
- At Detroit (12/23), produced a three-yard touchdown run on his first NFL carry.
- At N.Y. Jets (12/30), rushed 13 times for 44 yards.

#### **COLLEGE:**

- Played in 41 games with 12 starts at the University of Houston. Posted 441 carries for 2,120 yards (4.8 avg.) with a school-record 31 rushing touchdowns and six receptions for 45 yards.
- As a senior (2006), played in 13 games with seven starts) and compiled 184 carries for 943 yards with 15 touchdowns and two catches for 13 yards. His 15 rushing touchdowns were the highest single-season total in school history.
- As a junior (2005), saw action in 12 games with three starts, totaling 106 carries for 408 yards with five touchdowns.
- As a sophomore (2004), appeared in five games with one start and carried the ball 49 times for 209 yards with two touchdowns.
- As a redshirt freshman (2003), played in 11 games and rushed 102 times for 560 yards with a team-leading nine touchdowns and caught three passes for 27 yards.
- · Redshirted as a true freshman in 2002.

· Majored in Sports Administration at Houston.

- Married to Christine and the couple splits time between Nashville and Houston, Texas.
- Attended Humble (Texas) High School and tallied 1,524 rushing yards and 20 total touchdowns.
- While at Humble he was twice selected first team All-District and was ranked by Rivals.com as the 38th best high school running back in America.
- Born Ewart Haron Battle III on Oct. 1, 1983 in Humble, Texas.

				JA	CK	(IE	BA	TLE'S	GAM	IE-B	Y-G	AN	ΙE									
2007 Kansas City Chiefs	RUSHING	ì				RECE	IVING		2011 Kan	sas City (	Chiefs		RUS	HING					RECE	IVING		
Date Opp W/L P/S	Att Yds	Avg	Lg	TD	No	Yds	Avg	Lg TD	Date	Орр	W/L	P/S	Att	Yds	Avg	Lg	TD	No	Yds	Avg	Lg '	TD
Dec 16 Ten L p	0 0		-	0	0	0	-	- 0	Sept 11	Buf	L	р	2	7	3.5	4	0	1	-1	-1.0	-1	0
Dec 23 @ Det L p	1 3	3.0	3t	1	0	0	-	- 0		@ Det	L	p	2	6	3.0	3	0	0	0	-	-	0
Dec 30 @ NYJ L p	13 44		6	0	1	4	4.0	4 0		@ SD	L	р	1	2	2.0	2	0	1	3	3.0	3	0
Totals 0-3 3/0	14 47	3.4	6	1	1	4	4.0	4 0	Oct 2	Min	W	р	5	22	4.4	10	0	0	0	-	-	0
2000 Kanasa Citu Chiafa	DUCUINO					DECE			ı	@ Ind	W	р	19	119	6.3	24	0	2	21	10.5	12	0
2008 Kansas City Chiefs Date Opp W/L P/S	RUSHING Att Yds	Avg	Lg	TD	No	Yds	IVING Avg	Lg TD	Oct 23 Oct 31	@ Oak SD	W	p S	16 19	76 70	4.8 3.7	24 18	0 1	0	0	-	-	0
Sept 7 @ NE L p	0 0	_	y	0	0	0	Avg	- 0	Nov 6	Mia	Ľ	S	14	40	2.9	8	0	2	9	9.0	9	0
Nov 2 TB L p	0 0		-	0	0	0	-	- 0	Nov 13	Den	Ĺ	S	9	61	6.8	34	0	0	0	-	-	0
Nov 9 @ SD L p	0 0	-	-	0	0	0	-	- 0	Nov 21	@ NE	L	р	8	33	4.1	19	0	1	3	3.0	3	0
Nov 23 Buf L p	0 0		-	0	0	0	-	- 0	Nov 27	Pit	L	Š	9	20	2.2	9	0	1	0	-	-	0
Nov 30 @ Oak W p	0 0	-	-	0	0	0	-	- 0	Dec 4	@ Chi	W	p	11	15	1.4	5	0	0	0	-	-	0
Dec 7 @ Den L p	0 0		-	0	1	-2	-2.0	-2 0		@ NYJ	L	p	10	33	3.3	11	0	2	26	13.0	24	0
Dec 14 SD L p	0 0		-	0	0	0	-	- 0	Dec 18	GB	W	р	10	37	3.7	15	1	1	7	7.0	7	0
Dec 21 Mia L p	0 0		-	0	0	0	-	- 0	Dec 24	Oak	L	p	14	56	4.0	9	0	1	0	-	-	0
Dec 28 @ Cin L p  Totals 1-8 9/0	0 0		-	0 <b>0</b>	0	- <b>2</b>	-2.0	- 0	Totals		6-9	15/4	149	597	4.0	34	2	9	68	7.6	24	0
Totals 1-8 9/0	0 0	•	•	U	1	-2	-2.0	-2 0	2012 San	Diago Cl	hardore		DIIG	HING					DECE	IVING		
2009 Kansas City Chiefs	RUSHING					RECE	IVING		Date	Opp	W/L	P/S	Att	Yds	Avg	Lg	TD	No	Yds	Avg	Lg '	TD
Date Opp W/L P/S	Att Yds	Avg	Lg	TD	No	Yds	Avg	Lg TD		@ Oak	W	р	0	0		-9	0	0	0		-5	0
Sept 13 @ Bal L p	1 -1	-1.0	-1	0	0	0	-	- 0	Sept 16	Ten	W	p	14	69	4.9	16	2	0	0	-	-	0
Sept 20 Oak L p	5 19	3.8	12	0	1	-6	-6.0	-6 0	Sept 23	Atl	L	p	3	55	18.3	52	0	0	0	-	-	0
Sept 27 @ Phi L p	0 0		-	0	0	0	-	- 0		@ KC	W	S	15	39	2.6	12	1	4	42	10.5	18	1
Oct 4 NYG L p	1 3		3	0	0	0	-	- 0	ı	@ NO	L	S	4	10	2.5	4	0	2	7	3.5	4	0
Oct 11 Dal L p	0 0		-	0	1	3	3.0	3 0	Oct 15	Den	L	р	2	3	1.5	2	0	0	0	-	-	0
Totals 0-5 5/0	7 21	3.0	12	0	2	-3	-1.5	3 0	Oct 28	@ Cle	L	р	3	6	2.0	6	0	0	0	-	-	0
		•.•		- 1				•	ı		۱۸/	'n	1		5.0	11	Λ	۱ ۸	٥			Λ
2010 Kaneae City Chiefe	RUSHING			- 1				•	Nov 1	KC	W	p n	4	20	5.0	11 21	0	0	0	-	-	0
2010 Kansas City Chiefs Date Opp W/L P/S	RUSHING Att Yds	<b>.</b>		'	l No	RECE	IVING		Nov 1 Nov 11	KC @ TB	W L L	p	4 1 4	20 21	21.0	11 21 1	0	0 0 1	0 0 1	1.0	- - 1	0 0 0
2010 Kansas City Chiefs           Date         Opp         W/L         P/S           Sept 13         SD         W         p	RUSHING Att Yds	i a Avg		<b>TD</b> 0	<b>No</b>			<b>Lg TD</b>	Nov 1 Nov 11	KC	L		1	20		21	-	0	0	1.0 10.0	- 1 10	0
Date Opp W/L P/S	Att Yds	Avg		TD		RECE Yds	IVING	Lg TD	Nov 1 Nov 11 Nov 18	KC @ TB @ Den	L L	p S	1 4	20 21 -3	21.0	21 1	0	0	0		1 10	0
Date Opp W/L P/S Sept 13 SD W p	Att Yds	i Avg		<b>TD</b> 0	0	RECE Yds	IVING	<b>Lg TD</b> - 0	Nov 1 Nov 11 Nov 18 Nov 25 Dec 2	KC @ TB @ Den Bal	L L L	p S p	1 4 2	20 21 -3 2	21.0	21 1	0 0	0 1 1	0 1 10	10.0	1 10 -	0 0 0
Date         Opp         W/L         P/S           Sept 13         SD         W         p           Sept 19         @ Cle         W         p           Sept 26         SF         W         p           Oct 10         @ Ind         L         p	Att Yds 0 0 0 0 4 9 0 0	6 Avg 2.3	Lg	<b>TD</b> 0 0 0 0 0	0 0 0 0	RECE Yds 0 0	IVING	Lg TD - 0 - 0 - 0 - 0	Nov 1 Nov 11 Nov 18 Nov 25 Dec 2 Dec 9 Dec 16	KC @ TB @ Den Bal Cin @ Pit Car	L L L W L	p S p p	1 4 2 0 2 3	20 21 -3 2 0 1	21.0 -0.8 1.0 - 0.5 0.7	21 1 2 - 2 3	0 0 0 0 0	0 1 1 0 0 2	0 1 10 0 0	10.0	- 6	0 0 0 0 0
Date         Opp         W/L         P/S           Sept 13         SD         W         p           Sept 19         @ Cle         W         p           Sept 26         SF         W         p           Oct 10         @ Ind         L         p           Oct 17         @ Hou         L         p	Att Yds 0 0 0 0 4 9 0 0 0 0 0 0	Avg	<b>Lg</b> 4 -	<b>TD</b> 0 0 0 0	0 0 0 0	RECE Yds 0 0 0	IVING	Lg TD - 0 - 0 - 0 - 0 - 0 - 0	Nov 1 Nov 11 Nov 18 Nov 25 Dec 2 Dec 9 Dec 16 Dec 23	KC  TB  Den  Bal  Cin  Pit  Car  NYJ	L L L W L	p S p p p S	1 4 2 0 2 3 19	20 21 -3 2 0 1 2 49	21.0 -0.8 1.0 - 0.5 0.7 2.6	21 1 2 - 2 3 9	0 0 0 0 0	0 1 1 0 0 0 2 1	0 1 10 0 0 12 5	10.0 - - 6.0 5.0	- 6 5	0 0 0 0 0 0
Date         Opp         W/L         P/S           Sept 13         SD         W         p           Sept 19         © Cle         W         p           Sept 26         SF         W         p           Oct 10         @ Ind         L         p           Oct 17         @ Hou         L         p           Oct 24         Jax         W         p	Att Yds 0 0 0 0 4 9 0 0 0 0 3 12	Avg 2.3 2.4.0	<b>Lg</b> 4 6	TD 0 0 0 0 0 1	0 0 0 0 0	RECE Yds 0 0 0 0 0 0 0 0 0 0 0 0 0 0 0 0 0 0 0	IVING	Lg TD - 0 - 0 - 0 - 0 - 0 - 0 - 0 - 0	Nov 1 Nov 11 Nov 18 Nov 25 Dec 2 Dec 9 Dec 16 Dec 23 Dec 30	KC @ TB @ Den Bal Cin @ Pit Car	L L L W L W	P S P P P S S	1 4 2 0 2 3 19	20 21 -3 2 0 1 2 49 37	21.0 -0.8 1.0 - 0.5 0.7 2.6 1.9	21 1 2 - 2 3 9 8	0 0 0 0 0 0	0 1 1 0 0 2 1 4	0 1 10 0 0 12 5 31	10.0 - - 6.0 5.0 7.8	6 5 11	0 0 0 0 0 0
Date         Opp         W/L         P/S           Sept 13         SD         W         p           Sept 19         @ Cle         W         p           Sept 26         SF         W         p           Oct 10         @ Ind         L         p           Oct 17         @ Hou         L         p           Oct 24         Jax         W         p           Oct 31         Buf         W         p	Att Yds 0 0 0 0 0 4 9 0 0 0 0 0 3 12 1 3	Avg	<b>Lg</b> 4 -	TD 0 0 0 0 0 1 0 0	0 0 0 0 0	RECE Yds 0 0 0 0 0 0 0 0 0 0 0 0 0 0 0 0 0 0 0	IVING	Lg TD - 0 - 0 - 0 - 0 - 0 - 0 - 0 - 0 - 0 - 0	Nov 1 Nov 11 Nov 18 Nov 25 Dec 2 Dec 9 Dec 16 Dec 23	KC  TB  Den  Bal  Cin  Pit  Car  NYJ	L L L W L	p S p p p S	1 4 2 0 2 3 19	20 21 -3 2 0 1 2 49	21.0 -0.8 1.0 - 0.5 0.7 2.6	21 1 2 - 2 3 9	0 0 0 0 0	0 1 1 0 0 0 2 1	0 1 10 0 0 12 5	10.0 - - 6.0 5.0	- 6 5	0 0 0 0 0 0
Date         Opp         W/L         P/S           Sept 13         SD         W         p           Sept 19         @ Cle         W         p           Sept 26         SF         W         p           Oct 10         @ Ind         L         p           Oct 17         @ Hou         L         p           Oct 24         Jax         W         p           Nov 7         @ Oak         L         p	Att Yds 0 0 0 4 9 0 0 0 3 12 1 3 0 0 0	Avg	Lg - 4 - 6 3 -	TD 0 0 0 0 0 1 0 0 0 0	0 0 0 0 0 0	RECE Yds 0 0 0 0 0 0 0 0 0 0 0 0 0 0 0 0 0 0 0	IVING	Lg TD - 0 - 0 - 0 - 0 - 0 - 0 - 0 - 0 - 0 - 0	Nov 1 Nov 11 Nov 18 Nov 25 Dec 2 Dec 9 Dec 16 Dec 23 Dec 30 Totals	KC  TB  Den  Bal  Cin  Pit  Car  RYJ  Oak	L L L W L W W	P S P P P S S	1 4 2 0 2 3 19 19	20 21 -3 2 0 1 2 49 37 311	21.0 -0.8 1.0 - 0.5 0.7 2.6 1.9	21 1 2 - 2 3 9 8	0 0 0 0 0 0	0 1 1 0 0 2 1 4	0 1 10 0 0 12 5 31	10.0 - 6.0 5.0 7.8 <b>7.2</b>	6 5 11	0 0 0 0 0 0
Date         Opp         W/L         P/S           Sept 13         SD         W         p           Sept 19         @ Cle         W         p           Sept 26         SF         W         p           Oct 10         @ Ind         L         p           Oct 17         @ Hou         L         p           Oct 24         Jax         W         p           Oct 31         Buf         W         p	Att Yds 0 0 0 0 0 4 9 0 0 0 0 0 3 12 1 3	Avg	<b>Lg</b> 4 6	TD 0 0 0 0 0 1 0 0	0 0 0 0 0	RECE Yds 0 0 0 0 0 0 0 0 0 0 0 0 0 0 0 0 0 0 0	IVING	Lg TD - 0 - 0 - 0 - 0 - 0 - 0 - 0 - 0 - 0 - 0	Nov 1 Nov 11 Nov 18 Nov 25 Dec 2 Dec 9 Dec 16 Dec 23 Dec 30	KC  TB  Den  Bal  Cin  Pit  Car  RYJ  Oak	L L L W L W W	P S P P P S S	1 4 2 0 2 3 19	20 21 -3 2 0 1 2 49 37 311	21.0 -0.8 1.0 - 0.5 0.7 2.6 1.9	21 1 2 - 2 3 9 8	0 0 0 0 0 0	0 1 1 0 0 2 1 4	0 1 10 0 0 12 5 31	10.0 - - 6.0 5.0 7.8	6 5 11 18	0 0 0 0 0 0
Date         Opp         W/L         P/S           Sept 13         SD         W         p           Sept 19         @ Cle         W         p           Sept 26         SF         W         p           Oct 10         @ Ind         L         p           Oct 17         @ Hou         L         p           Oct 24         Jax         W         p           Nov 7         @ Oak         L         p           Nov 14         @ Den         L         p	Att Yds 0 0 0 4 9 0 0 0 3 12 1 3 0 0 2 4	Avg - 2.3 2.3 2.4.0 3.0 2.0 0.0	Lg - 4 - 6 3 - 4	TD 0 0 0 0 0 1 0 0 0 0 0 0 0 0 0 0 0 0 0	0 0 0 0 0 0 0	RECE Yds 0 0 0 0 0 0 0 0 0 0 0 0 0 0 0 0 0 0 0	IVING	Lg TD - 0 - 0 - 0 - 0 - 0 - 0 - 0 - 0 - 0 - 0	Nov 1 Nov 11 Nov 18 Nov 25 Dec 2 Dec 9 Dec 16 Dec 23 Dec 30 Totals	KC  TB  Den  Bal  Cin  Pit  Car  NYJ  Oak	L L W L W W 7-9	P S P P P S S S 16/5	1 4 2 0 2 3 19 19 <b>95</b>	20 21 -3 2 0 1 2 49 37 311	21.0 -0.8 1.0 - 0.5 0.7 2.6 1.9 3.3	21 1 2 - 2 3 9 8	0 0 0 0 0 0 0 0	0 1 1 0 0 2 1 4	0 1 10 0 0 12 5 31 108	10.0 - 6.0 5.0 7.8 7.2	6 5 11 <b>18</b>	0 0 0 0 0 0 0 0 0
Date         Opp         W/L         P/S           Sept 13         SD         W         p           Sept 19         © Cle         W         p           Sept 26         SF         W         p           Oct 10         @ Ind         L         p           Oct 17         @ Hou         L         p           Oct 24         Jax         W         p           Nov 7         @ Oak         L         p           Nov 14         @ Den         L         p           Nov 21         Ari         W         1           Nov 28         @ Sea         W         p           Dec 5         Den         W         p	Att Ydsx 700 0 0 0 0 0 0 0 0 0 0 0 0 0 0 0 0 0	3 Avg	Lg - 4 - 6 3 - 4	TD 0 0 0 0 0 1 0 0 0 0 0 0 0 0 0 0 0 0 0	0 0 0 0 0 0 0	RECE Yds 0 0 0 0 0 0 0 0 0 0 0 0 0 0 0 0 0 0 0	IVING	Lg TD - 0 - 0 - 0 - 0 - 0 - 0 - 0 - 0 - 0 - 0	Nov 1 Nov 11 Nov 18 Nov 25 Dec 2 Dec 9 Dec 16 Dec 23 Dec 30 Totals  2013 Teni Date Sept 8	KC @ TB @ Den Bal Cin Cin Car NYJ Oak	L L W L W <b>7-9</b> itans <u>W/L</u> W	P/S P/S P/S	1 4 2 0 2 3 19 95 RUSH	20 21 -3 2 0 1 2 49 37 311 HING Yds	21.0 -0.8 1.0 -0.5 0.7 2.6 1.9 3.3	21 1 2 - 2 3 9 8 <b>52</b>	0 0 0 0 0 0 0 0 3	0 1 1 0 0 2 1 4 15	0 1 10 0 0 12 5 31 108 RECI	10.0 - 6.0 5.0 7.8 7.2	6 5 11 <b>18</b>	0 0 0 0 0 0 0 0 0 0
Date         Opp         W/L         P/S           Sept 13         SD         W         p           Sept 19         @ Cle         W         p           Sept 26         SF         W         p           Oct 10         @ Ind         L         p           Oct 17         @ Hou         L         p           Oct 24         Jax         W         p           Nov 7         @ Oak         L         p           Nov 14         @ Den         L         p           Nov 21         Ari         W         1           Nov 28         @ Sea         W         p           Dec 5         Den         W         p           Dec 12         @ SD         L         p	Att Yds 0 0 0 4 9 0 0 0 3 12 1 3 0 0 2 4 1 0 0 0 3 8	Avg 2.3 2.3 2.4.0 3.0 2.0 0.0 0.0 2.7	Lg - 4 - 6 3 - 4	TD 0 0 0 0 0 0 0 0 0 0 0 0 0 0 0 0 0 0 0	0 0 0 0 0 0 0 0 0	RECE Yds 0 0 0 0 0 0 0 0 0 0 0 0 0 0 0 0 0 0 0	IVING	Lg TD - 0 - 0 - 0 - 0 - 0 - 0 - 0 - 0 - 0 - 0	Nov 1 Nov 11 Nov 18 Nov 25 Dec 2 Dec 9 Dec 16 Dec 23 Dec 30 Totals  2013 Teni Date Sept 8 Sept 15 Sept 22	KC @ TB @ Den Bal Cin @ Pit Car @ NYJ Oak  nessee Ti Opp @ Pit @ Hou SD	L L L W L W 7-9 itans W/L W	P/S P/S P/S	1 4 2 0 2 3 19 19 <b>95</b> <b>RUSH</b> <b>Att</b>	20 21 -3 2 0 1 2 49 37 311 HING Yds 21 13 12	21.0 -0.8 1.0 - 0.5 0.7 2.6 1.9 <b>3.3</b> <b>Avg</b> 2.6 2.2 3.0	21 1 2 2 3 9 8 <b>52</b> <b>Lg</b> 8 9 6	0 0 0 0 0 0 0 0 0 0 3	0 1 1 0 0 2 1 4 15	0 1 10 0 0 12 5 31 108 RECI Yds 0 0	10.0 - 6.0 5.0 7.8 7.2	6 5 11 18 Lg 0 0 0	0 0 0 0 0 0 0 0 0 0 0 1
Date         Opp         W/L         P/S           Sept 13         SD         W         p           Sept 19         @ Cle         W         p           Sept 26         SF         W         p           Oct 10         @ Ind         L         p           Oct 17         @ Hou         L         p           Oct 24         Jax         W         p           Nov 7         @ Oak         L         p           Nov 14         @ Den         L         p           Nov 21         Ari         W         1           Nov 28         Sea         W         p           Dec 5         Den         W         p           Dec 12         @ SD         L         p           Dec 19         @ StL         W         p	Att Yds 0 0 0 4 9 0 0 0 3 12 1 3 0 0 2 4 1 0 0 0 0 3 8 2 9	Avg 2.3 2.3 2.4.0 3.0 2.0 0.0 0.0 2.7 4.5	Lg - 4 - 6 3 - 4 0	TD 0 0 0 0 0 0 0 0 0 0 0 0 0 0 0 0 0 0 0	0 0 0 0 0 0 0 0 0 0	RECE Yds 0 0 0 0 0 0 0 0 0 0 0 0 0 0 0 0 0 0 0	IVING	Lg TD - 0 - 0 - 0 - 0 - 0 - 0 - 0 - 0 - 0 - 0	Nov 1 Nov 11 Nov 18 Nov 25 Dec 2 Dec 9 Dec 16 Dec 23 Dec 30 Totals  2013 Teni Date Sept 8 Sept 15 Sept 22 Sept 29	KC @ TB @ Den Bal Cin @ Pit Car @ NYJ Oak  nessee Ti Oppp @ Pit @ Hou SD NYJ	L L W L W <b>7-9</b> itans <u>W/L</u> W	P/S P/S P/S P	1 4 2 0 2 3 19 19 95 RUSH Att 8 6 4 11	20 21 -3 2 0 1 2 49 37 311 HING Yds 21 13 12 42	21.0 -0.8 1.0 - 0.5 0.7 2.6 1.9 3.3 Avg 2.6 2.2 3.0 3.8	21 1 2 2 3 9 8 <b>52</b> <b>Lg</b> 8 9 6 20	0 0 0 0 0 0 0 0 0 0 0 3	0 1 1 1 0 0 2 1 1 4 15	0 1 10 0 0 12 5 31 108 RECI Yds	10.0 - 6.0 5.0 7.8 7.2 EIVING Avg	6 5 11 18 Lg 0 0 0 0 0	0 0 0 0 0 0 0 0 0 0 0 1
Date         Opp         W/L         P/S           Sept 13         SD         W         p           Sept 19         @ Cle         W         p           Sept 26         SF         W         p           Oct 10         @ Ind         L         p           Oct 17         @ Hou         L         p           Oct 24         Jax         W         p           Nov 23         Buf         W         p           Nov 14         @ Den         L         p           Nov 21         Ari         W         1           Nov 28         @ Sea         W         p           Dec 5         Den         W         p           Dec 12         @ SD         L         p           Dec 26         Ten         W         p	Att Yds 0 0 0 0 4 9 0 0 0 3 12 1 3 0 0 0 2 4 1 0 0 0 3 8 2 9 0 0 0	Avg 2.3 2.3 2.4 4.0 3.0 2.3 2.0 0.0 2.3 2.7 4.5 2.7	Lg	TD 0 0 0 0 0 0 0 0 0 0 0 0 0 0 0 0 0 0 0	0 0 0 0 0 0 0 0 0	RECE Yds 0 0 0 0 0 0 0 0 0 0 0 0 0 0 0 0 0 0 0	Avg	Lg TD - 0 - 0 - 0 - 0 - 0 - 0 - 0 - 0 - 0 - 0	Nov 1 Nov 11 Nov 18 Nov 25 Dec 2 Dec 9 Dec 16 Dec 23 Dec 30 Totals  2013 Teni Date Sept 8 Sept 15 Sept 22 Sept 29 Oct 6	KC @ TB @ Den Bal Cin @ Pit Car @ NYJ Oak  nessee Ti Opp @ Pit @ Hou SD NYJ KC	L L L W L W 7-9 itans W/L W	P S S S 16/5  P/S P P P P P P P P P P P P P P P P P P	1 4 2 0 2 3 19 95 RUSH Att 8 6 4 11 6	20 21 -3 2 0 1 1 2 49 37 311 HING Yds 21 13 12 42 38	21.0 -0.8 1.0 - 0.5 0.7 2.6 1.9 <b>3.3</b> <b>Avg</b> 2.6 2.2 3.0	21 1 2 3 9 8 <b>52</b> <b>Lg</b> 8 9 6 20 37	0 0 0 0 0 0 0 0 0 0 0 0 0 0 0	0 1 1 1 0 0 2 1 4 15	0 1 10 0 0 12 5 31 108 RECI Yds 0 0 0 0 0	10.0 - 6.0 5.0 7.8 7.2	6 5 11 18	0 0 0 0 0 0 0 0 0 1
Date         Opp         W/L         P/S           Sept 13         SD         W         p           Sept 19         @ Cle         W         p           Sept 26         SF         W         p           Oct 10         @ Ind         L         p           Oct 17         @ Hou         L         p           Oct 24         Jax         W         p           Nov 7         @ Oak         L         p           Nov 14         @ Den         L         p           Nov 21         Ari         W         1           Nov 21         Ari         W         p           Dec 5         Den         W         p           Dec 12         @ SD         L         p           Dec 19         @ StL         W         p           Jan 2         Oak         L         p	Att Yds 0 0 0 4 9 0 0 0 3 12 1 3 0 0 0 2 4 1 0 0 3 8 2 9 0 4 5	Avg 2.3 2.3 2.4 4.0 3.3 0.0 0.0 2.7 4.5 2.7 4.5 1.3	Lg - 4 6 3 - 4 0 5 7 - 3	TD 0 0 0 0 0 0 0 0 0 0 0 0 0 0 0 0 0 0 0	0 0 0 0 0 0 0 0 0 0 0 0 0 0 0 0 0 0 0	RECE Yds 0 0 0 0 0 0 0 0 0 0 0 0 0 0 0 0 0 0 0	EiVING Avg	Lg TD - 0 - 0 - 0 - 0 - 0 - 0 - 0 - 0 - 0 - 0	Nov 1 Nov 11 Nov 18 Nov 25 Dec 2 Dec 9 Dec 16 Dec 23 Dec 30 Totals  2013 Teni Date Sept 8 Sept 15 Sept 22 Sept 29 Oct 6 Oct 13	KC @ TB @ Den Bal Cin @ Pit Car @ NYJ Oak  nessee Ti Opp @ Pit @ Hou SD NYJ KC @ Sea	L L L W L W 7-9 itans W/L W	P P P P P P P P P P P P P P P P P P P	1 4 2 0 2 3 19 95 RUSH Att 8 6 4 11 6 0	20 21 -3 2 0 1 2 49 37 311 HING Yds 21 13 12 42 38 0	21.0 -0.8 1.0 0.5 0.7 2.6 1.9 3.3 Avg 2.6 2.2 3.0 3.8 6.3	21 1 2 3 9 8 <b>52</b> <b>Lg</b> 8 9 6 20 37 0	0 0 0 0 0 0 0 0 0 0 0 3	0 1 1 1 0 0 2 1 4 15	0 1 10 0 0 0 12 5 31 108 RECI Yds 0 0 0 0 0 0 0 0 0 0 0 0 0 0 0 0 0 0 0	10.0 	6 5 11 18 Lg 0 0 0 0 0 24 0	0 0 0 0 0 0 0 0 0 1
Date         Opp         W/L         P/S           Sept 13         SD         W         p           Sept 19         @ Cle         W         p           Sept 26         SF         W         p           Oct 10         @ Ind         L         p           Oct 17         @ Hou         L         p           Oct 24         Jax         W         p           Nov 7         @ Oak         L         p           Nov 14         @ Den         L         p           Nov 21         Ari         W         1           Nov 21         Ari         W         1           Nov 21         Ari         W         p           Dec 5         Den         W         p           Dec 12         @ SD         L         p           Dec 19         @ StL         W         p           Dec 26         Ten         W         p           Jan 2         Oak         L         p           Totals         10-6         16/0	Att Yds 0 0 0 0 4 9 0 0 0 3 12 1 3 0 0 0 2 4 1 0 0 0 3 8 2 9 0 0 0	Avg 2.3 2.3 2.4 4.0 3.3 0.0 0.0 2.7 4.5 2.7 4.5 1.3	Lg	TD 0 0 0 0 0 0 0 0 0 0 0 0 0 0 0 0 0 0 0	0 0 0 0 0 0 0 0 0 0	RECE Yds 0 0 0 0 0 0 0 0 0 0 0 0 0 0 0 0 0 0 0	Avg	Lg TD - 0 - 0 - 0 - 0 - 0 - 0 - 0 - 0 - 0 - 0	Nov 1 Nov 11 Nov 18 Nov 25 Dec 2 Dec 9 Dec 16 Dec 23 Dec 30 Totals  2013 Teni Date Sept 8 Sept 15 Sept 22 Sept 29 Oct 6 Oct 13 Oct 20	KC @ TB @ Den Bal Cin @ Pit Car @ NYJ Oak  nessee Ti Opp @ Pit @ Hou SD NYJ KC @ Sea SF	L L L W L W W 7-9 7-9 L W L W W L W U L	P P P P P P P P P P P P P P P P P P P	1 4 2 0 2 3 19 19 95 RUSH Att 11 6 0 0	20 21 -3 2 0 1 2 49 37 311 Vds 21 13 12 42 38 0	21.0 -0.8 1.0 - 0.5 0.7 2.6 1.9 3.3 Avg 2.6 2.2 3.0 3.8	21 1 2 3 9 8 52 Lg 8 9 6 20 37 0	0 0 0 0 0 0 0 0 0 0 0 0 0 0 0 0 0 0 0	0 1 1 1 0 0 2 1 4 15	0 1 10 0 0 0 12 5 31 108 RECI Yds 0 0 0 0 0 0 0 0 0 0 0 0 0 0 0 0 0 0 0	10.0 - 6.0 5.0 7.8 7.2 EIVING Avg	6 5 11 18 Lg 0 0 0 0 0 24 0 6	0 0 0 0 0 0 0 0 0 1
Date         Opp         W/L         P/S           Sept 13         SD         W         p           Sept 19         @ Cle         W         p           Sept 26         SF         W         p           Oct 10         @ Ind         L         p           Oct 17         @ Hou         L         p           Oct 24         Jax         W         p           Nov 7         @ Oak         L         p           Nov 14         @ Den         L         p           Nov 21         Ari         W         1           Nov 21         Ari         W         1           Nov 21         Ari         W         p           Dec 5         Den         W         p           Dec 12         @ SD         L         p           Dec 19         @ StL         W         p           Dec 26         Ten         W         p           Jan 2         Oak         L         p           Totals         Playoffs         10-6         16/0	Att Yds 0 0 0 0 0 4 9 0 0 0 3 12 1 3 0 0 0 2 4 1 0 0 3 8 2 9 0 4 5 20 50	3 Avg 2.3 2.3 4.0 3.0 4.0 6.0 6.0 6.0 6.0 6.0 6.0 6.0 6.0 6.0 6	Lg - 4 6 3 - 4 0 5 7 - 3	TD 0 0 0 0 0 0 0 0 0 0 0 0 0 0 0 1 1	0 0 0 0 0 0 0 0 0 0 0 0 0 0 0 0 0 0 0	RECE Yds 0 0 0 0 0 0 0 0 0 0 0 0 0 0 0 0 0 0 0	EiVING Avg	Lg TD - 0 - 0 - 0 - 0 - 0 - 0 - 0 - 0 - 0 - 0	Nov 1 Nov 11 Nov 18 Nov 25 Dec 2 Dec 9 Dec 16 Dec 23 Dec 30 Totals  2013 Teni Date Sept 8 Sept 15 Sept 22 Sept 29 Oct 6 Oct 13 Oct 20 Nov 3	KC @ TB @ Den Bal Cin @ Pit Car @ NYJ Oak  nessee Ti Opp @ Pit @ Hou SD NYJ KC @ Sea SF @ StL	L L L W L W 7-9 itans W/L W	P P P P P P P P P P P P P P P P P P P	1 4 2 0 2 3 19 95 RUSH Att 8 6 4 11 6 0	20 21 -3 2 0 1 2 49 37 311 Vds 21 13 12 42 38 0	21.0 -0.8 1.0 0.5 0.7 2.6 1.9 3.3 Avg 2.6 2.2 3.0 3.8 6.3	21 1 2 - 2 3 9 8 52 Lg 8 9 6 20 37 0 0 0	0 0 0 0 0 0 0 0 0 0 0 3	0 1 1 1 0 0 2 1 4 15	0 1 10 0 0 0 12 5 31 108 RECI Yds 0 0 0 0 0 0 0 0 0 0 0 0 0 0 0 0 0 0 0	10.0 	6 5 11 18 Lg · · · · · · · · · · · · · · · · · ·	0 0 0 0 0 0 0 0 0 1
Date         Opp         W/L         P/S           Sept 13         SD         W         p           Sept 19         @ Cle         W         p           Sept 26         SF         W         p           Oct 10         @ Ind         L         p           Oct 17         @ Hou         L         p           Oct 24         Jax         W         p           Nov 7         @ Oak         L         p           Nov 14         @ Den         L         p           Nov 21         Ari         W         p           Dec 5         Den         W         p           Dec 5         Den         W         p           Dec 12         @ SD         L         p           Dec 19         @ StL         W         p           Dec 26         Ten         W         p           Jan 2         Oak         L         p           Totals         10-6         16/0	Att Yds 0 0 0 4 9 0 0 0 3 12 1 3 0 0 0 2 4 1 0 0 3 8 2 9 0 4 5	Avg 2.3 2.3 2.7 4.5 2.7 4.5 2.5 2.5	Lg - 4 6 3 - 4 0 5 7 - 3	TD 0 0 0 0 0 0 0 0 0 0 0 0 0 0 0 0 0 0 0	0 0 0 0 0 0 0 0 0 0 0 0 0 0 0 0 0 0 0	RECE Yds  0 0 0 0 0 0 0 0 0 0 0 0 0 0 0 0 0 9 9	EiVING Avg	Lg TD - 0 - 0 - 0 - 0 - 0 - 0 - 0 - 0 - 0 - 0	Nov 1 Nov 11 Nov 18 Nov 25 Dec 2 Dec 9 Dec 16 Dec 23 Dec 30 Totals  2013 Teni Date Sept 8 Sept 15 Sept 22 Sept 29 Oct 6 Oct 13 Oct 20	KC @ TB @ Den Bal Cin @ Pit Car @ NYJ Oak  nessee Ti Opp @ Pit @ Hou SD NYJ KC @ Sea SF	L L L W L W W 7-9 7-9 L W L W W L W U L	P P P P P P P P P P P P P P P P P P P	1 4 2 0 2 3 19 19 95 RUSH Att 11 6 0 0 0	20 21 -3 2 0 1 1 2 49 37 311 HING Yds 21 13 12 42 38 0 0	21.0 -0.8 1.0 0.5 0.7 2.6 1.9 3.3 Avg 2.6 2.2 3.0 3.8 6.3	21 1 2 3 9 8 52 Lg 8 9 6 20 37 0	0 0 0 0 0 0 0 0 0 0 0 0 0 0 0 0 0 0 0	0 1 1 1 0 0 2 1 4 15	0 1 10 0 0 0 12 5 31 108 RECI Yds 0 0 0 0 0 24 0 6 0	10.0 	6 5 11 18 Lg 0 0 0 0 0 24 0 6	0 0 0 0 0 0 0 0 0 1
Date         Opp         W/L         P/S           Sept 13         SD         W         p           Sept 19         @ Cle         W         p           Sept 26         SF         W         p           Oct 10         @ Ind         L         p           Oct 17         @ Hou         L         p           Oct 24         Jax         W         p           Oct 31         Buf         W         p           Nov 7         @ Oak         L         p           Nov 14         @ Den         L         p           Nov 21         Ari         W         1           Nov 28         @ Sea         W         p           Dec 12         @ SD         L         p           Dec 12         @ SD         L         p           Dec 26         Ten         W         p           Jan 2         Oak         L         p           Totals         p         10-6         16/0           Playoffs         Jan 9         Ball         L         p	Att Yds 0 0 0 0 4 9 0 0 0 3 12 1 0 0 2 4 1 0 0 0 3 3 2 2 4 4 1 0 0 0 0 3 8 8 2 0 0 4 5 20 50	Avg 2.3 2.3 2.7 4.5 2.7 4.5 2.5 2.5	Lg - 4 6 3 - 4 0 5 7 - 3	TD 0 0 0 0 0 0 0 0 0 0 0 0 0 0 1 1 0	0 0 0 0 0 0 0 0 0 0 0 0 0 0 0 0 0 0 0	RECE Yds 0 0 0 0 0 0 0 0 0 0 0 0 0 0 0 0 0 0 0	EiVING Avg	Lg TD - 0 - 0 - 0 - 0 - 0 - 0 - 0 - 0 - 0 - 0	Nov 1 Nov 11 Nov 18 Nov 25 Dec 2 Dec 9 Dec 16 Dec 23 Dec 30 Totals  2013 Tent Date Sept 8 Sept 15 Sept 22 Sept 29 Oct 6 Oct 13 Oct 20 Nov 3 Nov 10 Nov 14	KC @ TB @ Den Bal Cin @ Pit Car @ NYJ Oak  nessee Ti Opp @ Pit SD NYJ KC @ Sea SF @ StL Jax	L L L W W W W 7-9 sitans W/L W U L W W L W W L W W L W W L W W L W W L W W L W W L W L S W L S W S W	P S S S S S S S S S S S S S S S S S S S	1 4 2 0 2 3 3 19 19 95 RUSH 8 6 4 11 6 0 0 0 0 0 0	20 21 -3 2 0 1 1 2 49 37 311 HING Yds 21 1 3 1 2 49 37 311 2 49 49 37 30 0 0 0 0 0 0 0 0 0 0 0 0 0 0 0 0 0	21.0 -0.8 1.0 0.5 0.7 2.6 1.9 3.3 Avg 2.6 2.2 3.0 3.8 6.3	21 1 2 2 3 9 8 52 Lg 8 9 6 20 37 0 0 0 0	0 0 0 0 0 0 0 0 0 0 0 0 0 0 0 0 0 0 0	0 1 1 0 0 2 1 4 15	0 1 10 0 0 0 12 5 31 108 RECI Yds 0 0 0 0 0 24 0 6 0	10.0 	6 5 11 18 Lg · · · · · · · · · · · · · · · · · ·	0 0 0 0 0 0 0 0 0 1
Date         Opp         W/L         P/S           Sept 13         SD         W         p           Sept 19         @ Cle         W         p           Sept 26         SF         W         p           Oct 10         @ Ind         L         p           Oct 17         @ Hou         L         p           Oct 24         Jax         W         p           Oct 31         Buf         W         p           Nov 7         @ Oak         L         p           Nov 14         @ Den         L         p           Nov 21         Ari         W         1           Nov 28         @ Sea         W         p           Dec 12         @ SD         L         p           Dec 12         @ SD         L         p           Dec 26         Ten         W         p           Jan 2         Oak         L         p           Totals         p         10-6         16/0           Playoffs         Jan 9         Ball         L         p	Att Yds 0 0 0 0 4 9 0 0 0 3 12 1 0 0 2 4 1 0 0 0 3 3 2 2 4 4 1 0 0 0 0 3 8 8 2 0 0 4 5 20 50	Avg 2.3 2.3 2.7 4.5 2.7 4.5 2.5 2.5	Lg - 4 6 3 - 4 0 5 7 - 3	TD 0 0 0 0 0 0 0 0 0 0 0 0 0 0 1 1 0	0 0 0 0 0 0 0 0 0 0 0 0 0 0 0 0 0 0 0	RECE Yds 0 0 0 0 0 0 0 0 0 0 0 0 0 0 0 0 0 0 0	EiVING Avg	Lg TD - 0 - 0 - 0 - 0 - 0 - 0 - 0 - 0 - 0 - 0	Nov 1 Nov 11 Nov 18 Nov 25 Dec 2 Dec 9 Dec 16 Dec 23 Dec 30 Totals  2013 Tent Date Sept 8 Sept 15 Sept 22 Sept 29 Oct 6 Oct 13 Oct 20 Nov 3 Nov 10 Nov 14 Nov 24 Dec 1	KC @ TB @ Den Bal Cin @ Pit Car @ NYJ Oak  nessee Ti Opp @ Pit @ Hou SD NYJ KC @ Sea SF @ StL Jax Ind @ Oak @ Ind	L L L W W W 7-9 iitans W/L W W L L W W U	P P P P P P P P P P P P P P P P P P P	1 4 2 0 2 3 3 19 19 95 RUSHAtt 8 6 4 4 11 6 0 0 0 0 0 0 0 0	20 21 -3 2 0 1 1 2 49 37 311 HING Yds 21 1 3 1 2 42 38 0 0 0 0 1 1 2 49 37 37 30 0 0 0 0 0 0 0 0 0 0 0 0 0 0 0	21.0 -0.8 1.0 -0.5 0.7 2.6 1.9 3.3 Avg 2.6 2.2 3.0 3.8 6.3	21 1 2 3 9 8 52 Lg 8 9 6 20 37 0 0 0 0	0 0 0 0 0 0 0 0 0 0 0 0 0 0 0 0 0 0 0	0 0 1 1 0 0 2 1 4 15	0 1 10 0 0 0 12 5 31 108 RECI Yds 0 0 0 0 0 24 0 6 0	10.0 	- 6 5 11 18	0 0 0 0 0 0 0 0 0 0 0 0 0 0 0 0 0 0 0
Date         Opp         W/L         P/S           Sept 13         SD         W         p           Sept 19         @ Cle         W         p           Sept 26         SF         W         p           Oct 10         @ Ind         L         p           Oct 17         @ Hou         L         p           Oct 24         Jax         W         p           Oct 31         Buf         W         p           Nov 7         @ Oak         L         p           Nov 14         @ Den         L         p           Nov 21         Ari         W         1           Nov 28         @ Sea         W         p           Dec 12         @ SD         L         p           Dec 12         @ SD         L         p           Dec 26         Ten         W         p           Jan 2         Oak         L         p           Totals         p         10-6         16/0           Playoffs         Jan 9         Ball         L         p	Att Yds 0 0 0 0 4 9 0 0 0 3 12 1 0 0 2 4 1 0 0 0 3 3 2 2 4 4 1 0 0 0 0 3 8 8 2 0 0 4 5 20 50	Avg 2.3 2.3 2.7 4.5 2.7 4.5 2.5 2.5	Lg - 4 6 3 - 4 0 5 7 - 3	TD 0 0 0 0 0 0 0 0 0 0 0 0 0 0 1 1 0	0 0 0 0 0 0 0 0 0 0 0 0 0 0 0 0 0 0 0	RECE Yds 0 0 0 0 0 0 0 0 0 0 0 0 0 0 0 0 0 0 0	EiVING Avg	Lg TD - 0 - 0 - 0 - 0 - 0 - 0 - 0 - 0 - 0 - 0	Nov 1 Nov 11 Nov 18 Nov 25 Dec 2 Dec 9 Dec 16 Dec 23 Dec 30 Totals  2013 Tent Date Sept 8 Sept 15 Sept 22 Sept 29 Oct 6 Oct 13 Oct 20 Nov 3 Nov 10 Nov 14 Nov 24 Dec 1 Dec 8	KC  TB  Den  Bal Cin  Pit Car  NYJ Oak   nessee Ti Opp  Pit SD NYJ KC Sea SF StL Jax Ind Oak Ind Den	L L L W W W 7-9 iitans W/L W W L L W W U	P S S S S S S S P P P P P P P P P P P P	1 4 2 0 2 3 3 19 19 95 RUSH Att 8 6 4 11 6 0 0 0 0 0 0 0 0 0 0 0 0 0 0 0 0 0	20 21 -3 2 0 1 1 2 49 37 311 1 10 42 38 0 0 0 0 0 0 0 0 0 0 0 0 0 0 0 0 0 0	21.0 -0.8 1.0 -0.5 0.7 2.6 1.9 3.3 <b>Avg</b> 2.6 2.2 3.0 3.8 6.3	21 1 2 3 9 8 52 Lg 8 9 6 20 37 0 0 0 0 0 0	0 0 0 0 0 0 0 0 0 0 0 0 0 0 0 0 0 0 0	0 1 1 0 0 2 1 4 15	0 0 1 1 10 0 0 0 12 5 31 108 RECI Yds 0 0 0 0 0 0 0 0 0 0 0 0 0 0 0 0 0 0 0	10.0 	6 5 11 18 Lg 0 0 0 0 0 0 0 0 0 0 0 0 0 0 0 0 0 0	0 0 0 0 0 0 0 0 0 0 0 0 0 0 0 0 0 0 0
Date         Opp         W/L         P/S           Sept 13         SD         W         p           Sept 19         @ Cle         W         p           Sept 26         SF         W         p           Oct 10         @ Ind         L         p           Oct 17         @ Hou         L         p           Oct 24         Jax         W         p           Nov 7         @ Oak         L         p           Nov 14         @ Den         L         p           Nov 21         Ari         W         1           Nov 28         @ Sea         W         p           Dec 12         @ SD         L         p           Dec 12         @ SD         L         p           Dec 26         Ten         W         p           Jan 2         Oak         L         p           Totals         p         10-6         16/0           Playoffs         Jan 9         Ball         L         p	Att Yds 0 0 0 0 4 9 0 0 0 3 12 1 0 0 2 4 1 0 0 0 3 3 2 2 4 4 1 0 0 0 0 3 8 8 2 0 0 4 5 20 50	Avg 2.3 2.3 2.7 4.5 2.7 4.5 2.5 2.5	Lg - 4 6 3 - 4 0 5 7 - 3	TD 0 0 0 0 0 0 0 0 0 0 0 0 0 0 1 1 0	0 0 0 0 0 0 0 0 0 0 0 0 0 0 0 0 0 0 0	RECE Yds 0 0 0 0 0 0 0 0 0 0 0 0 0 0 0 0 0 0 0	EiVING Avg	Lg TD - 0 - 0 - 0 - 0 - 0 - 0 - 0 - 0 - 0 - 0	Nov 1 Nov 11 Nov 18 Nov 25 Dec 2 Dec 9 Dec 16 Dec 23 Dec 30 Totals  2013 Tent Date Sept 8 Sept 15 Sept 22 Sept 29 Oct 6 Oct 13 Oct 20 Nov 3 Nov 10 Nov 14 Nov 24 Dec 1 Dec 8 Dec 15	KC @ TB @ Den Bal Cin @ Pit Car @ NYJ Oak  nessee Ti Opp @ Pit @ Hou SD NYJ KC @ Sea SF @ StL Jax Ind @ Oak @ Ind @ Den Ari	L L L W W W 7-9 iitans W/L W W L L W W L L W W L L	р S P P P P P P P P P P P P P	1 4 2 0 2 3 3 19 19 95 RUSF Att 8 6 4 11 6 0 0 0 0 0 0 0 0 0 0 0 0 0 0 0 0 0	20 21 -3 2 0 1 1 2 49 37 311 HING Yds 21 13 12 42 38 0 0 0 0 0 0 0 0 0 0 0 0 0 0 0 0 0 0	21.0 -0.8 1.0 -0.5 0.7 2.6 1.9 3.3 Avg 2.6 2.2 3.0 3.8 6.3	21 1 2 3 9 8 52 Lg 8 9 6 20 37 0 0 0 0 0 0 0 0	0 0 0 0 0 0 0 0 0 0 0 0 0 0 0 0 0 0 0	No   No   0   0   0   0   0   0   0   0   0	0 0 1 1 10 0 0 0 12 5 31 108 REC( Yds 0 0 0 0 0 0 0 0 0 0 0 0 0 0 0 0 0 0 0	10.0 6.0 5.0 7.8 7.2 EIVING Avg 24.0 6.0	- 6 5 111 118 U.g 0 0 0 0 0 0 0 0 0 0 0 0 0 0 0 0 0 0 0	0 0 0 0 0 0 0 0 0 0 0 0 0 0 0 0 0 0 0
Date         Opp         W/L         P/S           Sept 13         SD         W         p           Sept 19         @ Cle         W         p           Sept 26         SF         W         p           Oct 10         @ Ind         L         p           Oct 17         @ Hou         L         p           Oct 24         Jax         W         p           Nov 7         @ Oak         L         p           Nov 14         @ Den         L         p           Nov 21         Ari         W         1           Nov 28         @ Sea         W         p           Dec 12         @ SD         L         p           Dec 12         @ SD         L         p           Dec 26         Ten         W         p           Jan 2         Oak         L         p           Totals         p         10-6         16/0           Playoffs         Jan 9         Ball         L         p	Att Yds 0 0 0 0 4 9 0 0 0 3 12 1 0 0 2 4 1 0 0 0 3 3 2 2 4 4 1 0 0 0 0 3 8 8 2 0 0 4 5 20 50	Avg 2.3 2.3 2.7 4.5 2.7 4.5 2.5 2.5	Lg - 4 6 3 - 4 0 5 7 - 3	TD 0 0 0 0 0 0 0 0 0 0 0 0 0 0 1 1 0	0 0 0 0 0 0 0 0 0 0 0 0 0 0 0 0 0 0 0	RECE Yds 0 0 0 0 0 0 0 0 0 0 0 0 0 0 0 0 0 0 0	EiVING Avg	Lg TD - 0 - 0 - 0 - 0 - 0 - 0 - 0 - 0 - 0 - 0	Nov 1 Nov 11 Nov 18 Nov 25 Dec 2 Dec 9 Dec 16 Dec 23 Dec 30 Totals  2013 Tent Date Sept 8 Sept 15 Sept 22 Sept 29 Oct 6 Oct 13 Oct 20 Nov 3 Nov 10 Nov 14 Nov 24 Dec 1 Dec 8 Dec 15 Dec 22	KC @ TB @ Den Bal Cin @ Pit Car @ NYJ Oak  nessee Ti Opp @ Pit @ Hou SD NYJ KC @ Sea SF @ StL Jax Ind @ Oak @ Ind @ Den Ari @ Jax	L L W W W 7-9 iitans W/L W W L L W W L L W W L L W	р S S P P P P P P P P P P P P P P P P P	1 4 2 0 2 3 3 19 19 95 RUSF Att 8 6 4 11 6 0 0 0 0 0 0 0 0 0 0 0 0 0 0 0 0 0	20 21 -3 2 0 1 1 2 49 37 311 HING Yds 21 13 12 42 38 0 0 0 0 0 0 0 0 0 0 0 0 0 0 0 0 0 0	21.0 -0.8 1.0 -0.5 0.7 2.6 1.9 2.6 2.2 3.0 3.8 6.3	21 1 2 3 9 8 52 8 9 6 20 37 0 0 0 0 0 0 0 0	0 0 0 0 0 0 0 0 0 0 0 0 0 0 0 0 0 0 0	0 0 1 1 0 0 0 0 0 0 0 0 0 0 0 0 1 1	0 0 1 1 10 0 0 0 12 5 31 108 RECI Yds 0 0 0 0 0 0 0 0 0 0 0 0 0 0 0 0 0 0 0	10.0 6.0 5.0 7.8 7.2 EIVING Avg 24.0 6.0	- 6 5 111 118 U.g	0 0 0 0 0 0 0 0 0 0 0 0 0 0 0 0 0 0 0
Date         Opp         W/L         P/S           Sept 13         SD         W         p           Sept 19         @ Cle         W         p           Sept 26         SF         W         p           Oct 10         @ Ind         L         p           Oct 17         @ Hou         L         p           Oct 24         Jax         W         p           Nov 7         @ Oak         L         p           Nov 14         @ Den         L         p           Nov 21         Ari         W         1           Nov 28         @ Sea         W         p           Dec 12         @ SD         L         p           Dec 12         @ SD         L         p           Dec 26         Ten         W         p           Jan 2         Oak         L         p           Totals         p         10-6         16/0           Playoffs         Jan 9         Ball         L         p	Att Yds 0 0 0 0 4 9 0 0 0 3 12 1 0 0 2 4 1 0 0 0 3 3 2 2 4 4 1 0 0 0 0 3 8 8 2 0 0 4 5 20 50	Avg 2.3 2.3 2.7 4.5 2.7 4.5 2.5 2.5	Lg - 4 6 3 - 4 0 5 7 - 3	TD 0 0 0 0 0 0 0 0 0 0 0 0 0 0 1 1 0	0 0 0 0 0 0 0 0 0 0 0 0 0 0 0 0 0 0 0	RECE Yds 0 0 0 0 0 0 0 0 0 0 0 0 0 0 0 0 0 0 0	EiVING Avg	Lg TD - 0 - 0 - 0 - 0 - 0 - 0 - 0 - 0 - 0 - 0	Nov 1 Nov 11 Nov 18 Nov 25 Dec 2 Dec 9 Dec 16 Dec 23 Dec 30 Totals  2013 Teni Date Sept 8 Sept 15 Sept 22 Sept 29 Oct 6 Oct 13 Oct 20 Nov 3 Nov 10 Nov 14 Nov 24 Dec 1 Dec 8 Dec 15 Dec 22 Dec 29	KC @ TB @ Den Bal Cin @ Pit Car @ NYJ Oak  nessee Ti Opp @ Pit @ Hou SD NYJ KC @ Sea SF @ StL Jax Ind @ Oak @ Ind @ Den Ari	L L L W W W 7-9 WI L W W L L W U L W U U W U U U W W U U W W U U U U	Р S P P P P P P P P P P P P P P P P P P	1 4 2 0 2 3 3 19 95    RUSH 8 6 4 11 6 0 0 0 0 0 0 0 0 0 0 0 0 0 0 0 0 0	20 21 -3 2 0 1 1 2 49 37 311 HING Yds 21 13 12 42 38 0 0 0 0 0 0 0 0 0 0 0 0 0 0 0 0 0 0	21.0 -0.8 1.0 -0.5 0.7 2.6 1.9 3.3 Avg 2.6 2.2 3.0 3.8 6.3 	21 1 2 3 9 8 52 Lg 8 9 6 20 37 0 0 0 0 0 0 0 0 0 16 16 16 16 16 16 16 16 16 16 16 16 16	0 0 0 0 0 0 0 0 0 0 0 0 0 0 0 0 0 0 0	0 1 1 0 0 2 1 4 15	0 1 10 0 0 12 5 31 108 RECI Yds 0 0 0 0 0 24 0 0 0 0 0 0 0 0 0 0 0 0 0	10.0 6.0 5.0 7.8 7.2 EIVING Avg 6.0 - 6.0 - 4.0 2.0	- 6 5 111 118 ULg Lg C	0 0 0 0 0 0 0 0 1 1 TD 0 0 0 0 0 0 0 0 0 0 0 0 0 0 0 0 0 0
Date         Opp         W/L         P/S           Sept 13         SD         W         p           Sept 19         @ Cle         W         p           Sept 26         SF         W         p           Oct 10         @ Ind         L         p           Oct 17         @ Hou         L         p           Oct 24         Jax         W         p           Nov 7         @ Oak         L         p           Nov 14         @ Den         L         p           Nov 21         Ari         W         1           Nov 28         @ Sea         W         p           Dec 12         @ SD         L         p           Dec 12         @ SD         L         p           Dec 26         Ten         W         p           Jan 2         Oak         L         p           Totals         p         10-6         16/0           Playoffs         Jan 9         Ball         L         p	Att Yds 0 0 0 0 4 9 0 0 0 3 12 1 0 0 2 4 1 0 0 0 3 3 2 2 4 4 1 0 0 0 0 3 8 8 2 0 0 4 5 20 50	Avg 2.3 2.3 2.7 4.5 2.7 4.5 2.5 2.5	Lg - 4 6 3 - 4 0 5 7 - 3	TD 0 0 0 0 0 0 0 0 0 0 0 0 0 0 1 1 0	0 0 0 0 0 0 0 0 0 0 0 0 0 0 0 0 0 0 0	RECE Yds 0 0 0 0 0 0 0 0 0 0 0 0 0 0 0 0 0 0 0	EiVING Avg	Lg TD - 0 - 0 - 0 - 0 - 0 - 0 - 0 - 0 - 0 - 0	Nov 1 Nov 11 Nov 18 Nov 25 Dec 2 Dec 9 Dec 16 Dec 23 Dec 30 Totals  2013 Tent Date Sept 8 Sept 15 Sept 22 Sept 29 Oct 6 Oct 13 Oct 20 Nov 3 Nov 10 Nov 14 Nov 24 Dec 1 Dec 8 Dec 15 Dec 22	KC @ TB @ Den Bal Cin @ Pit Car @ NYJ Oak  nessee Ti Opp @ Pit @ Hou SD NYJ KC @ Sea SF @ StL Jax Ind @ Oak @ Ind @ Den Ari @ Jax	L L W W W 7-9 iitans W/L W W L L W W L L W W L L W	р S S P P P P P P P P P P P P P P P P P	1 4 2 0 2 3 3 19 19 95 RUSF Att 8 6 4 11 6 0 0 0 0 0 0 0 0 0 0 0 0 0 0 0 0 0	20 21 -3 2 0 1 1 2 49 37 311 HING Yds 21 13 12 42 38 0 0 0 0 0 0 0 0 0 0 0 0 0 0 0 0 0 0	21.0 -0.8 1.0 -0.5 0.7 2.6 1.9 2.6 2.2 3.0 3.8 6.3	21 1 2 3 9 8 52 8 9 6 20 37 0 0 0 0 0 0 0 0	0 0 0 0 0 0 0 0 0 0 0 0 0 0 0 0 0 0 0	0 0 1 1 0 0 0 0 0 0 0 0 0 0 0 0 1 1	0 0 1 1 10 0 0 0 12 5 31 108 RECI Yds 0 0 0 0 0 0 0 0 0 0 0 0 0 0 0 0 0 0 0	10.0 6.0 5.0 7.8 7.2 EIVING Avg 24.0 6.0	- 6 5 111 118 U.g	0 0 0 0 0 0 0 0 0 0 0 0 0 0 0 0 0 0 0

				JAC	KIE B	ATTLE'	'S NFI	L STATI	ISTICS					
REGU	LAR SEASON				RUSI	HING				RECE	IVING			
Year	Team	GP	GS	No	Yds	Avg	Lg	TD	Att	Yds	Avg	Lg	TD	
2007	Kansas City	3	0	14	47	3.4	6	1	1	4	4.0	4	0	
2008	Kansas City	9	0	0	0	-	-	0	1	-2	-2.0	-2	0	
2009	Kansas City	5	0	7	21	3.0	12	0	2	-3	-1.5	3	0	
2010	Kansas City	16	0	20	50	2.5	7	1	1	9	9.0	9	0	
2011	Kansas City	15	4	149	597	4.0	34	2	9	68	7.6	24	0	
2012	San Diego	16	5	95	311	3.3	52	3	15	108	7.2	18	1	
2013	Tennessee	16	0	36	142	3.9	37	1	4	36	9.0	24	0	
NFL T	otals	80	9	321	1,168	3.6	52	8	33	220	6.7	24	1	
									•					
PLAY	OFFS				RUSI	HING				RECE	IVING			
Year	Team	GP	GS	Att	Yds	Avg	Lg	TD	No	Yds	Avg	Lg	TD	
2010	Kansas City	1	0	0	0	-	-	0	0	0	-	-	0	
Playof	f Totals	1	0	0	0	-	-	0	0	0	-	-	0	

### Single-Game Highs

Rushing Attempts - 19 (Four times, last vs. Oakland 12/30/12) Rushing Yards - 119 at Indianapolis (10/9/11)

Long Rush - 52 vs. Atlanta (9/23/12)

Rushing Touchdowns - 2 vs. Tennessee (9/16/12)

Receptions - 4 (Twice, last vs. Oakland 12/30/12)

Receiving Yards - 42 at Kansas City (9/30/12)

Long Reception - 24 (Twice, last vs. Kansas City (10/6/13)

Receiving Touchdowns - 1 at Kansas City (9/30/12)

### **Additional Statistics**

Special Teams Tackles - 4 (2008), 6 (2009), 10 (2010), 5 (2011), 10 (2012), 10 (2013)

Kickoff Return - 1 for 0 yards vs. Oakland (1/2/11); 1 for 26

yards at St. Louis (11/3/13)

Forced Fumble - 1 at Seattle (11/28/10)





### Maikon Bonani

KICKER • 5'10" • 183 lbs • COLLEGE: SOUTH FLORIDA ACQUIRED: FREE AGENT - 2014 • NFL EXPERIENCE: 1/1 HOMETOWN: MATÀO, BRAZIL

GAMES PLAYED/GAMES STARTED: 0/0 (PLAYOFFS: 0/0)



PRO: Maikon Bonani (pronounced MY-con bo-NAH-knee) was originally signed by the Titans as an undrafted free agent following the 2013 NFL Draft. The 5-foot-10-inch, 183-pounder showed a strong leg in his rookie training camp with the team, but he was released prior to the 2013 regular season.

#### **TITANS TIDBITS:**

- Bonani grew up in Sao Paulo, Brazil, and moved to Lake Wales, Fla., at the age of 11.
- Bonani had a major injury that he had to overcome prior to his sophomore season at South Florida. He suffered broken vertebrae while working as an attendant for a gondola ride at Busch Gardens Tampa. After sending a gondola out of the station, Bonani thought the door of a car carrying three passengers might be unlocked. He grabbed the car to check the safety valve and held on too long after it left the platform as it ascended for about 50 feet. He was dangling some 35 feet above the ground when he finally let go. Bonani dropped into a landscaped area near the park's Jungala exhibit. The injuries suffered forced him to sit out 2009 campaign but he returned to the field for the 2010 season.

#### **CAREER TRANSACTIONS:**

- The Matào, Brazil, native was originally signed by the Titans as an undrafted free agent on May 10, 2013.
- Waived by the Titans on Aug. 26, 2013.
- Signed by the Titans to a future contract on Jan. 4, 2014.

#### COLLEGE:

- In four seasons at South Florida, made 69 of 91 field goals (75.8 percent) and 112 of 116 extra points (96.6 percent) in 48 games. Also kicked off 78 times with eight touchbacks.
- Became USF's all-time scoring leader with 319 points and set school records in field goal attempts (91), field goals made (69) and field goal percent (75.8).
- As a senior (2012), appeared in all 12 games and earned first-team All-Big East honors after making 18 of 23 field goal attempts and 21 of 23 PATs. Set USF single-game records with five made field goals and 18 total points Oct. 27 against Syracuse.
- As a junior (2011), played in all 12 games and finished the season 19-of-26 on field goal attempts, including successful field goals on his final seven attempts. Was 42-of-42 on extra points. Named second-team All-Big East. Set the school record for career field goals made against UTEP (Sept. 24).
- As a sophomore (2010), played in all 13 games, handling kickoff duties during the first nine games and the place-kicking duties for the final 11 contests. Made 17 of 21 field goal attempts, including four of over 40 yards. Set a school record with a percentage of 81.0 on field goals (second in Big East in 2010). Was 13-for-13 on attempts under 40 yards and 17-of-19 on attempts under 50 yards.
- In 2009, suffered a broken vertebrae while working as an attendant for a gondola ride at Busch Gardens Tampa and missed the season.
- As a freshman (2008), took over the kicking duties after the first two games of the season. Connected on 15 of 21 field goals. Made the gamewinning field goal in the final seconds against Kansas (Sept. 12).

 Graduated in Spring 2012 with a degree in physical education with an emphasis on exercise science from South Florida.

- As a senior at Lake Wales (Fla.) High School, was a 3A first-team all-state placekicker as a junior and second-team as a senior. Was also an all-state punter as a high school senior.
- Named Male Athlete of the Year in 2007 by the Lakeland Ledger and was named 2007 Polk County Soccer Player of the Year.
- Lettered in tennis (three years), football (three years) and soccer (four years).
- Named to the Big East All-Academic team three times (2009, 2010, 2011).
- His name is pronounced MY-con bo-NAH-knee.
- · Born Maikon Sidney Bonani on Jan. 29, 1989 in Matào, Brazil.





### **BEAU BRINKLEY**

LONG SNAPPER • 6'4" • 248 lbs • COLLEGE: MISSOURI ACQUIRED: FREE AGENT - 2012 • NFL EXPERIENCE: 3/3 HOMETOWN: KEARNEY, MO.

GAMES PLAYED/GAMES STARTED: 32/0 (PLAYOFFS: 0/0)



PRO: Beau Brinkley was signed by the Titans as an undrafted free agent following the 2012 NFL Draft. As a rookie, the 6-foot-4-inch, 248-pounder won the job as the team's long snapper. His consistency helped Brett Kern set the franchise records for both gross and net punting average in 2012.

#### **CAREER HIGHLIGHTS:**

- In 2013, Brinkley saw action in all 16 games for the second consecutive campaign and posted six special teams stops.
- As a rookie in 2012, Brinkley played in every game and contributed six special teams tackles. He was the team's long snapper for every punt, field goal and extra point attempt.

#### **TITANS TIDBITS:**

- Brinkley's father, Mike, was an All-American defensive end and long snapper at Missouri Valley College. He taught Beau the skill of long snapping when he was just seven years old. Beau's football idol growing up was Kansas City Chiefs long snapper Kendall Gammon.
- Brinkley raced four-wheelers in the Extreme Dirt Track Racing Series while growing up in Missouri. He traveled the country competing in both motor cross and flat track competitions and won a flat track regional title in 2005.

#### **CAREER TRANSACTIONS:**

• The Kearney, Mo., native was signed by the Titans as an undrafted free agent on May 4, 2012.

#### **SEASON RECAPS:**

**2013 (16/0):** Played in all 16 games as a reserve long snapper and collected six special teams tackles. Tied for the team lead in special teams tackles twice in 2013 (vs. SD, vs. KC).

- Against San Diego (9/22), played as the team's long snapper and notched a special teams tackle.
- Against N.Y. Jets (9/29), served as the team's long snapper and posted a special teams tackle on coverage units.
- Against Kansas City (10/6), saw action as the team's long snapper and tied for the team lead with two special teams tackles.
- Against San Francisco (10/20), served as the team's long snapper and posted a special teams tackle on coverage units.
- At St. Louis (11/3), played as a reserve at long snapper and collected a solo tackle on coverage units.

**2012 (16/0):** Appeared in all 16 games as a rookie long snapper and posted six special teams tackles. Helped Brett Kern set franchise records in both gross (47.6 yards) and net (40.4) punting average. Led or tied for the team lead in special teams tackles twice (vs. PIT, at IND). Played in his first career NFL game against New England (9/9/12).

- Against New England (9/9), made his NFL debut as a reserve long snapper.
- Against Detroit (9/23), snapped for Rob Bironas' game-winning field goal in overtime.
- Against Pittsburgh (10/11), led the team with three special teams tackles and snapped for Rob Bironas' game-winning field goal.
- At Miami (11/11), snapped for Brett Kern's career-long 71-yard punt.
- Against Houston (12/2), posted a special teams tackle.
- At Indianapolis (12/9), tied for the team lead with a special teams tackle.
- Against Jacksonville (12/30), posted a solo special teams tackle.

#### COLLEGE:

• Spent four seasons as Missouri's long snapper after joining the team

as a preferred walk-on. Appeared in 50 career games during his time at Missouri and helped field goal kickers make a combined 79-of-98 field goal attempts (80.6 pct.) and 210-of-212 on extra point attempts (99.1 pct.).

- As a senior (2011), played in all 13 games as the team's long snapper and also registered five tackles on special teams. Named the Tigers' 2011 Co-Special Teams Player of the Year. Helped Tigers kickers make a combined 16-of-25 field goal attempts and 53-of-53 PATs.
- As a junior (2010), played in 11 games as the long snapper and helped the Tigers rank 14th in the NCAA in net punting. Snapped for placekicker Grant Ressel, who was 17-of-19 on field goal attempts and 45-of-47 on PATs. Posted one special teams stop.
- As a sophomore (2009), played in all 13 games as the team's long snapper and was named the Tigers' Special Teams Player of the Year. Helped Ressel set an NCAA single-season kicking accuracy record for combined kicks (26-of-27 on field goals and 39-of-39 extra points). Also helped MU rank fourth in the NCAA in team net punting (40.48 avg.).
- As a freshman (2008), joined the team as a walk-on and won the long-snapping job for placekicks and punts. Appeared in all 13 games and was named the Tigers' Walk-On Player of the Year. Helped Jeff Wolfert to a perfect 73-for-73 mark on extra point attempts and a 20-for-27 mark on field goals. Posted three tackles as part of the punt coverage team.
- Graduated in May 2012 with a major in general studies at Missouri.


#### **PERSONAL:**

- Single and lives in Nashville.
- Attended Kearney (Mo.) High School.
- Born Beau Michael Brinkley on Jan. 25, 1990 in Kansas City, Mo.

### **BEAU BRINKLEY'S NFL STATISTICS**

#### **REGULAR SEASON** SpT GP GS **Tackles** Year **Team** 2012 Tennessee 16 0 6 2013 Tennessee 16 6 **NFL Totals** 32 12





### **ZACH BROWN**

LINEBACKER • 6'1" • 248 lbs • COLLEGE: NORTH CAROLINA ACQUIRED: 2ND ROUND - 2012 • NFL EXPERIENCE: 3/3 HOMETOWN: ESTILL, S.C.

GAMES PLAYED/GAMES STARTED: 32/26 (PLAYOFFS: 0/0)



PRO: The Titans acquired former North Carolina Tar Heels linebacker Zach Brown in the second round of the 2012 NFL Draft, and he appeared in every game through his first two campaigns as a weakside linebacker. Brown's speed and athleticism allow him to chase the ball from sideline to sideline and be disruptive against the run and the pass. As a rookie, he made an immediate impact, starting 13 games. He started 13 contests again in 2013 and built his two-year totals to 210 tackles, 9.5 sacks and four interceptions.

#### **CAREER HIGHLIGHTS:**

- In 2013, Brown ranked second on the team and set a career high with 117 tackles.
- In the first two weeks of the 2013 season, Brown set or matched singlegame career highs in sacks (two at Pittsburgh on Sept. 8) and tackles (13 at Houston on Sept. 15).
- As a rookie in 2012, Brown tied for third on the squad with 93 tackles and added 5.5 sacks and three interceptions. He was the only NFL rookie to finish among the top five rookies in both interceptions (tied for fourth) and sacks (tied for fifth).
- Against the Jaguars in the season finale of his rookie season (12/30/12), Brown tallied five tackles, two interception returns for touchdowns (79 and 30 yards) and a sack. He tied the NFL record (reached several times) for interception return touchdowns in a game, and he became the third player in franchise history to accomplish the feat, joining Miller Farr (Dec. 7, 1968) and Ken Houston (Dec. 19, 1971).
- As a senior at North Carolina, Brown was a Butkus Award semifinalist and earned All-Atlantic Coast Conference first-team honors, as he led the team with a career-high 105 tackles. He also ranked second on the squad with 5.5 sacks and 13.5 stops for loss.

#### **TITANS TIDBITS:**

- At the 2012 NFL Scouting Combine, Brown showed his speed and athleticism by posting times of 1.52 seconds in the 10-yard dash, 2.55 in the 20 and 4.44 in the 40-yard dash. He again performed the drills in front of teams at North Carolina's pro day. The linebacker was timed at 4.37 seconds in the 40-yard dash and also improved his vertical jump, producing a 35-inch leap on campus after coming up with a 33 1/2 inch jump at the Combine
- As a sophomore at North Carolina, Brown set the Tar Heels school record in the indoor 60-meter dash with a time of 6.72 seconds.
- Since his childhood, Brown has always been interested in deep sea creatures. Eventually, he would liked to have a huge circular fish tank in his home with a few small sharks.
- Brown was a unique athlete in high school. He was a state champion wrestler and a two-time state champion sprinter in Maryland. As a senior, he posted a 29-0 record on the wrestling mat, recording 17 pins and five technical falls. He also captured the state class 3-A title in the 100-meter dash (10.67 seconds) and 200-meter dash (21.52), becoming the first player in school history to win a state title in track.

#### **CAREER TRANSACTIONS:**

• The Columbia, Md., native was selected by the Titans in the second round (52nd overall) of the 2012 NFL Draft.

#### **SEASON RECAPS:**

**2013 (16/13):** Played in all 16 games with 13 starts at linebacker and ranked second on the team with a career-high 117 tackles. Led the team with four tackles for loss and tied for third on the team with four sacks. Collected an interception, four quarterback pressures, five passes

defensed, a forced fumble and a fumble recovery. Posted a special teams tackle. Led or tied for the team lead in tackles five times in 2013 (at PIT, at HOU, at OAK, at IND, vs. HOU).

- At Pittsburgh (9/8), led the team with 10 tackles, while tying a career-high with two sacks. Registered a pass defensed. Ended a Steelers' drive by sacking Ben Roethlisberger for a one-yard loss on third-and-15. Halted a Steelers' drive by dropping Roethlisberger for an eight-yard sack on thirdand-three.
- At Houston (9/15), led the team with a career-best 13 tackles and a quarterback pressure. Stuffed Ben Tate for no gain on a rush up the middle in the second quarter.
- Against N.Y. Jets (9/29), posted eight tackles, including a sack, a forced fumble and two quarterback pressures. Forced a Geno Smith fumble that was recovered by Alterraun Verner in the second quarter. Sacked Smith for an 11-yard loss late in the fourth quarter.
- At Oakland (11/24), recorded a team-high 11 tackles, a stop for loss and an interception. Intercepted a pass intended for Marcel Reece at the Raiders' 14-yard line early in the second quarter. Read the screen and stuffed Marcel Reece for a three-yard loss in the second quarter.
- At Indianapolis (12/1), tied for the team lead with nine tackles, including a sack and a pass defensed. Sacked Andrew Luck for a six-yard loss late in the second guarter.
- Against Houston (12/29), tied for the team lead with nine tackles, including a stop for loss, a fumble recovery and a pass defensed. Recovered a Jonathan Grimes fumble that was forced by Akeem Ayers in the second quarter.

2012 (16/13): Appeared in all 16 games with 13 starts as a rookie and tied for third on the team with 93 tackles. Ranked fourth on the team with 5.5 sacks and finished third on the squad with three interceptions, including two returned for touchdowns. Also posted six tackles for loss, six passes defensed, two fumble recoveries, two quarterback pressures and a forced fumble. Led or tied for the team lead in tackles three times (vs. CHI, at JAX, vs. NYJ). Led or tied for the team lead in sacks three times (at SD, at JAX, vs. NYJ). Saw action in his first career NFL game against New England (9/9/12). Made his first career NFL start and posted his first career NFL sack at San Diego (9/16/12). Registred his first career interception when he picked off Ryan Tannehill at Miami (11/11/12).

- Against New England (9/9), made his NFL debut as a reserve at linebacker and on special teams. Collected two tackles on defense, including a stop for loss. Stuffed Brandon Bolden for a two-yard loss on a rush off left end late in the fourth quarter.
- At San Diego (9/16), made his first career NFL start at linebacker and totaled 10 tackles, a sack and a forced fumble. Dropped Philip Rivers for a five-yard sack and forced a fumble that was recovered by the Chargers early in the third quarter.
- Against Pittsburgh (10/11), posted four tackles and a pass defensed. Combined with Jason McCourty to stop Antonio Brown for a one-yard loss on a short pass in the second quarter. Broke up a pass intended for Heath Miller in the end zone early in the fourth quarter.
- At Chicago (11/4), led the team with a season-high 11 tackles, including two stops for loss and a fumble recovery. Combined with Akeem Ayers to stuff Michael Bush for no gain on a rush off left tackle in the opening stanza. Halted Matt Forte for no gain on a rush off left guard in the second quarter. Recovered a Jay Cutler fumble and returned it six yards after a Jurrell Casey strip-sack in the second quarter. Stonewalled Bush for a three-yard loss on a rush off left tackle in the final stanza. Stuffed Armando Allen for a seven-yard loss on a rush off left end in the fourth quarter.
- At Miami (11/11), recorded six tackles and his first career interception.

Picked off a Ryan Tannehill pass intended for Jabar Gaffney and returned the interception 47 yards in the fourth quarter.

- At Jacksonville (11/25), led the team with nine tackles and two sacks. Dropped Chad Henne for a two-yard sack early in the first quarter. Ended a Jaguars' drive by teaming with Kamerion Wimbley to sack Henne for a nine-yard loss on third-and-four in the third stanza.
- Against N.Y. Jets (12/17), tied for the team lead with eight tackles, including a career-best two sacks, a tackle for loss and a fumble recovery. Stuffed Shonn Greene for a three-yard loss on a short pass in the second quarter. Dropped Tim Tebow for a two-yard sack in the second stanza. Halted a Jets' drive by sacking Sanchez for a seven-yard loss on third-and-five in the third quarter. Sealed the game by recovering a botched snap late in the fourth quarter.
- Against Jacksonville (12/30), started at linebacker and recorded five tackles, two interception returns for touchdowns, a sack and three total passes defensed. Teamed with Jurrell Casey to stuff Keith Toston for no gain on a rush off left guard in the first quarter. Ended a Jaguars' drive by breaking up a third-and-six pass intended for Justin Blackmon in the second quarter. Evened the score at 14-14 by stepping in front of a pass intended for Marcedes Lewis and sprinting for a 79-yard interception return for a touchdown with 1:48 left to play in the second quarter. Gave the Titans a 35-14 lead by securing a tipped pass by Tommie Campbell and racing 30 yards for a touchdown with 12:03 remaining in the third quarter. Dropped Chad Henne for an eight-yard sack in the final quarter.

#### **COLLEGE:**

- Started 23 of 47 games at North Carolina, including 11 starts at weakside outside linebacker and 12 starts at the strongside spot. Recorded 230 tackles with 5.5 sacks for minus 37 yards, 19 stops for losses of 64 yards and six quarterback pressures. Also caused three fumbles, posted a fumble recovery, deflected four passes and intercepted seven others for 137 yards in returns (19.57 avg). His 70-yard interception return against Virginia in 2010 ranked as the 11th-longest interception runback in school history.
- As a senior (2011), the Butkus Award semi-finalist was named All-Atlantic Coast Conference by the Atlantic Coast Sports Media Association. Was named All-American honorable mention by The NFL Draft Report and was the recipient of the 2011 Elite Linebacker Trophy from the College Football Performance Awards. Named the Tar Heels Most Valuable Player after starting 12 games at strongside outside linebacker. Led the team with 105 tackles, ranked second on the squad with 5.5 sacks for minus 37 yards and 13.5 stops for losses of 49 yards. Added six quarterback pressures, three forced fumbles, a fumble recovery, four passes defensed and three interceptions for 24 yards in returns. Finished seventh in the ACC with an average of 1.04 tackles-for-loss, ninth with 8.08 tackles per game and 10th with 0.42 sacks each contest. Recorded at least 10 tackles in five games, including his final three contests.
- As a junior (2010), played in all 13 games with five starts and finished second on the team with 72 tackles that included 1.5 stops for minus four yards and a trio of interceptions for 113 yards in returns (37.7 avg). Earned enough points to be named a special teams captain (Carolina awards points throughout the year on special teams and the player with the most points are named captains).
- As a sophomore (2009), started the first six games at weakside outside linebacker after playing primarily on special teams as a freshman. Finished the season with 47 tackles, including four for losses of 11 yards.
- As a true freshman (2008), played on special teams and as a reserve linebacker, recording six tackles.
- Was an African-American studies major at North Carolina.

- Single, and resides in Columbia, Md.
- In 2007, attended Hargrave (Chatham, Va.) Military Academy prior to enrolling at the University of North Carolina. Played outside linebacker for renowned head coach Robert Prunty. Rivals.com regarded the four-star prospect as the 12th-best prep school player in the country and Scout.com also awarded him a four-star rating and ranked him among the nation's Top 10 linebacker recruits.
- Attended Wilde Lake High School in Columbia, Md., playing football for head coach Doug Duvall. The standout 210-pound tailback and weakside outside linebacker was an All-Howard County selection as a senior, as he rushed for 1,537 yards and 20 touchdowns and collected over 90 solo tackles
- Also starred in wrestling and track. During his 29-0 record on the wrestling mat, he recorded 17 pins and five technical falls. Captured the

- state class 3-A title in the 100-meter dash (10.67 seconds) and 200-meter dash (21.52), becoming the first player in school history to win a state title in track
- List of favorites: (movie) "The Wood"; (TV show) "Family Guy"; (music artist) T.I.; (school subject) math; (car) Audi; (restaurant) Outback Steakhouse; and (sports team other than the Titans) Boston Red Sox and N.Y. Knicks.
- Follow Brown on Twitter at @ZachBrown\_55 and on Instagram at @zbrown47.
- Born Zachery Vinzale Brown on Oct. 23, 1989 in Beaufort, S.C.

										Z	A	CH	:	3R	0	W	V'S	GAI	ME-	B)	<b>/-</b> G	A	ME	Ξ											
2012 To	nnessee	Titans	;															2013 Te	nnessee '	Titan	s														
Date	Opp	W/L	P/S	Tot S	Solo A	Asst	Sk	- Yds	QBP	TFL	Int-	/ds -	TD P	D FF	FR	- Yds	SpT	Date	Opp	W/L	P/S	Tot S	Solo A	Asst	Sk	- Yds	QBP	TFL	Int - \	'ds -1	'D P	D F	F FR	- Yds	SpT
Sept 9	NE	L	р	2	2	0	0.0	0.0	0	1	0	0	0	0 0	0	0	0	Sept 8	@ Pit	W	S	10	6	4	2.0	9.0	0	0	0	0	0	1	0 0	0	0
Sept 16	@ SD	L	S	10	6	4	1.0	5.0	0	0	0	0	0	0 1	0	0	0	Sept 15	@ Hou	L	S	13	11	2	0.0	0.0	1	0	0	0	0	0	0 0	0	0
Sept 23	Det	W	S	2	2	0	0.0	0.0	0	0	0	0	0	0 0	0	0	1	Sept 22	SD	W	S	1	1	0	0.0	0.0	0	0	0	0	0	0	0 0	0	0
Sept 30	@ Hou	L	S	4	2	2	0.0	0.0	0	0	0	0	0	0 0	0	0	0	Sept 29	NYJ	W	S	8	6	2	1.0	11.0	2	0	0	0	0	0	1 0	0	0
Oct 7	@ Min	L	S	7	5	2	0.0	0.0	0	0	0	0	0	0 0	0	0	0	Oct 6	KC	L	S	4	1	3	0.0	0.0	1	0	0	0	0	0	0 0	0	0
Oct 11	Pit	W	S	4	3	1	0.0	0.0	0	0	0	0	0	1 0	0	0	0	Oct 13	@ Sea	L	S	8	5	3	0.0	0.0	0	0	0	0	0	0	0 0	0	1
Oct 21	@ Buf	W	р	3	2	1	0.0	0.0	0	1	0	0	0	0 0	0	0	0	Oct 20	SF	L	S	6	5	1	0.0	0.0	0	0	0	0	0	0	0 0	0	0
Oct 28	Ind	L	S	4	4	0	0.0	0.0	1	1	0	0	0	0 0	0	0	0	Nov 3	@ StL	W	S	9	3	6	0.0	0.0	0	0	0	0	0	0	0 0	0	0
Nov 4	Chi	L	р	11	9	2	0.0	0.0	0	2	0	0	0	0 0	1	6	0	Nov 10	Jax	L	р	8	6	2	0.0	0.0	0	1	0	0	0	0	0 0	0	0
Nov 11	@ Mia	W	S	6	5	1	0.0	0.0	0	0	1	47	0	1 0	0	0	0	Nov 14	Ind	L	S	7	2	5	0.0	0.0	0	0	0	0	0	0	0 0	0	0
Nov 25	@ Jax	L	S	9	5	4	1.5	6.5	0	0	0	0	0	0 0	0	0	0	Nov 24	@ Oak	W	S	11	8	3	0.0	0.0	0	1	1	3	0	2	0 0	0	0
Dec 2	Hou	L	S	5	4	1	0.0	0.0	0	0	0	0	0	0 0	0	0	0	Dec 1	@ Ind	L	S	9	8	1	1.0	6.0	0	0	0	0	0	1	0 0	0	0
Dec 9	@ Ind	L	S	4	4	0	0.0	0.0	1	0	0	0	0	1 0	0	0	0	Dec 8	@ Den	L	р	8	6	2	0.0	0.0	0	1	0	0	0	0	0 0	0	0
Dec 17	NYJ	W	S	8	7	1	2.0	9.0	0	1	0	0	0	0 0	1	0	0	Dec 15	Ari	L	S	2	2	0	0.0	0.0	0	0	0	0	0	0	0 0	0	0
Dec 23	@ GB	L	S	9	8	1	0.0	0.0	0	0	0	0	0	0 0	0	0	0	Dec 22	@ Jax	W	р	4	4	0	0.0	0.0	0	0	0	0	0	0	0 0	0	0
Dec 30	Jax	W	S	5	3	2	1.0	8.0	0	0	2	109	2	3 0	0	0	0	Dec 29	Hou	W	S	9	6	3	0.0	0.0	0	1	0	0	0	1	0 1	0	0
Totals		6-10	16/13	93	70	23	5.5	28.5	2	6	3	156	2	6 1	2	6	1	Totals		7-9	16/13	117	80	37	4.0	26.0	4	4	1	3	0	5	1 1	0	1

					ZA	сн в	RO۱	WN'S	S NF	L ST	ATIS	STIC	S						
REGU	LAR SEASON			TAC	KLES						INT	ERCE	PTIO	NS		FUN	/IBLE	S	
Year	Team	GP	GS	Tot	Solo	Asst	Sk	Yds	QBP	TFL	No	Yds	Lg	TD	PD	FF	FR	Yds	SpT
2012	Tennessee	16	13	93	70	23	5.5	28.5	2	6	3	156	79t	2	6	1	2	6	1
2013	Tennessee	16	13	117	80	37	4.0	26.0	4	4	1	3	3	0	5	1	1_	0	1
NFL To	otals	32	26	210	150	60	9.5	54.5	6	10	4	159	79t	2	11	2	3	6	2

### Single-Game Highs

Tackles - 13 at Houston (9/15/13)

Sacks - 2 (Twice, last at Pittsburgh 9/8/13)

Tackles for Loss - 2 vs. Chicago (11/4/12)


Forced Fumbles - 1 (Twice, last vs. N.Y. Jets 9/29/13)

Fumble Recovery - 1 (Three times, last vs. Houston 12/29/13)

Interceptions - 2 vs. Jacksonville (12/30/12)

<u>Additional Statistics</u>
Touchdowns - 2 (79-yard interception return vs.Jacksonville, 30-yard interception return vs. Jacksonville 12/30/12)





### TOMMIE CAMPBELL

CORNERBACK • 6'3" • 198 lbs • COLLEGE: CALIFORNIA (PA.) ACQUIRED: 7TH ROUND - 2011 • NFL EXP. (NFL/TITANS): 4/4 HOMETOWN: ALIQUIPPA, PA.

GAMES PLAYED/GAMES STARTED: 37/0 (PLAYOFFS: 0/0)



PRO: Tommie Campbell is a big, athletic cornerback that displays the speed and physical attributes necessary to compete at the pro level. The 6-foot-3-inch, 198-pounder excelled on special teams in his first three NFL seasons, amassing 28 tackles and returning a pair of kicks for touchdowns, an 84-yard kickoff return and a 65-yard punt return. He also brings a physical presence to the cornerback position having played linebacker and safety earlier in his collegiate career.

#### **CAREER HIGHLIGHTS:**

- In 2013, Campbell played in just eight games as a reserve but finished fifth on the team with a career-best 11 special teams tackles.
- In 2012, Campbell saw action in 14 games primarily on special teams and tied for fourth on the the team with nine special teams tackles.
- As a rookie in 2011, Campbell appeared in 15 games and tied for third on the team with eight special teams tackles.
- Campbell has proven to be a dynamic return man on special teams in his first two NFL campaigns. He posted his first career NFL touchdown with an 84-yard kickoff return against Tampa Bay (11/27/11) when he took a handoff from Marc Mariani on a reverse and raced 84 yards down the right sideline for the score. In 2012, he hauled in a lateral from Darius Reynaud and returned a punt 65 yards for a touchdown against Detroit (9/23/12).
- At the Cactus Bowl All-Star Game after his senior season, Campbell was easily the fastest player in attendance posting 40 yard-dash times of 4.31 and 4.33 seconds.

#### TITANS TIDBITS:

- Prior to enrolling at California (Pa.) in 2010, Campbell held a full-time job as a janitor for six months at Pittsburgh International Airport.
- Campbell comes from a storied prep football program at Aliquippa High School. Former All-Pro cornerback Ty Law and Pro Football Hall of Famer Mike Ditka both attended the school, and Campbell played alongside current New England Patriots Pro Bowl cornerback Darrelle Revis.
- Campbell captured the Pennsylvania state title in the 100 meters (10.65) as a senior, becoming the first Aliquippa athlete to win a PIAA title in a running event. He also anchored Aliquippa's gold-medal winning 400-meter relay team (42.63) and was the state runner-up in the 200 meters.

#### **CAREER TRANSACTIONS:**

 The Aliquippa, Pa., native was selected by the Titans with their second pick in the seventh round (251st overall) of the 2011 NFL Draft.

#### **SEASON RECAPS:**

**2013** (8/0): Played in eight games as a reserve and finished fifth on the team with a career-high 11 special teams tackles. Registered four tackles on defense. Was inactive for two games before being placed on injured reserve on Nov. 18, 2013. Led or tied for the team lead in special teams tackles three times in 2013 (at HOU, vs. SD, vs. KC).

- At Houston (9/15), played as a reserve on special teams and led the team with a career-high four special teams tackles on coverage units.
   Stonewalled Keshawn Martin for a one-yard gain and no gain on back-toback punt returns in the fourth quarter.
- Against N.Y. Jets (9/29), posted two tackles on special teams coverage units. Saw limited action at cornerback in the fourth quarter and notched a solo tackle. Pinned the Jets' deep in their territory by downing Brett Kern's 34-yard punt at the New York one-yard line in the third quarter.
- Against Kansas City (10/6), saw action as a reserve at cornerback after Coty Sensabaugh left the game with an injury. Recorded three tackles on defense and tied for the team lead with two special teams tackles.

**2012 (14/0):** Saw action in 14 games primarily on special teams and tied for fourth on the team with nine special teams tackles. Registered six tackles and a pass defensed in limited play on defense. Was inactive for two games. Scored his second career touchdown after hauling in a lateral from Darius Reynaud and returning a punt 65 yards for a touchdown against Detroit (9/23/12). Led or tied for the team lead in special teams tackles three times in 2012 (vs. NE, at SD, at MIN).

- Against New England (9/9), led the team with three special teams tackles on coverage units.
- Against Detroit (9/23), played as a reserve on special teams. Hauled in a lateral from Darius Reynaud and returned a punt 65 yards for a touchdown with 33 seconds remaining in the first quarter.
- At Houston (9/30), saw action as a reserve on special teams. Recovered a Darius Reynaud fumble on a punt return in the second quarter.
- At Miami (11/11), played as a reserve on special teams and collected a solo stop on coverage units. Saw limited action at cornerback late in the fourth quarter and recorded his first career tackle on defense.
- Against Jacksonville (12/30), saw significant action as a reserve at cornerback and recorded five solo tackles and a pass defensed. Registered two special teams tackles on coverage units. Helped give the Titans a 35-14 lead by tipping a pass that was then intercepted by Zach Brown and returned 30 yards for a touchdown with 12:03 remaining in the third quarter.

**2011 (15/0):** As a rookie, played in 15 games primarily on special teams and tied for third on the team with eight special teams tackles. Tied for the team lead in special teams tackles three times in 2011 (vs. DEN, vs. IND, at ATL). Registered his first career NFL touchdown with an 84-yard kickoff return for a score against Tampa Bay (11/27/11). Was inactive at Buffalo (12/4).

- At Jacksonville (9/11), saw action as a reserve on special teams in his first career NFL contest and posted a special teams tackle. Halted Cecil Shorts for a one-yard loss on a punt return in the first quarter. Raced down the field and caught a Brett Kern punt, downing it at the Jaguars' sevenyard line.
- Against Indianapolis (10/30), tied for the team lead with three special teams tackles. Forced a Joe Lefeged fumble on the opening kickoff of the game but the loose ball was recovered by the Colts.
- Against Tampa Bay (11/27), saw action on special teams and scored a touchdown on a kickoff return before leaving the game late in the first quarter with an injury. Took a handoff from Marc Mariani on a kickoff return and raced 84 yards down the right sideline for a touchdown with 7:47 remaining in the first quarter.

#### COLLEGE:

- Campbell played 42 career collegiate games with three different schools. He spent his first two seasons at the University of Pittsburgh, playing in 22 games with six starts. After leaving the Panthers program, he transferred to Edinboro for the 2007 campaign. Campbell was out of school for two and a half years before enrolling at California (Pa.) for his final season of eligibility in 2010.
- As a senior (2010), appeared in all 12 games with four starts as a cornerback at California (Pa.), posting 29 tackles and two interceptions. Selected to Eastham Energy All-Star Game and Cactus Bowl.
- As a junior (2007), played in eight games with four starts at strong safety at Edinboro. Totaled 27 tackles (19 solo), 1.5 tackles for loss and a six-yard sack. Recorded five passes defensed and two forced fumbles.
- As a sophomore (2006), made a successful transition from defensive back to WILL linebacker during the spring at Pittsburgh. Played in 11 games with

six starts at linebacker and tallied 49 tackles, four tackles for losses of 27 yards, an interception that was returned 61 yards, three passes defensed and a fumble recovery. Played alongside former Washington Redskins linebacker H.B. Blades and current Jacksonville Jaguars linebacker Clint Session.

 As a freshman (2005), played in all 11 games at Pittsburgh as a reserve strong safety as a true freshman, largely in special teams capacities. Collected five tackles on the season.

#### PERSONAL

- Single and splits time between Nashville and Aliquippa, Pa.
- A multi-faceted athlete who was named to The Associated Press Pennsylvania Class AA All-State Team (first team) in the "specialist" category. Led Aliquippa with 26 catches for 502 yards (19.3 avg.) and eight touchdowns as a senior. At safety compiled 74 tackles and four interceptions, returning one for a touchdown. Set an Aliquippa record with a 99-yard punt return for a touchdown (against Quaker Valley).
- Named Pittsburgh Post-Gazette "Fabulous 22," Pittsburgh Tribune-Review "Terrific 25," Pittsburgh Tribune-Review All-Class AA, Harrisburg Patriot-News "Platinum 33," Beaver County Times Male Athlete of the Year (2004-05), first team All-Midwestern Conference on both sides of the ball and Midwestern Conference's Co-Most Valuable Player.
- Led Aliquippa to a 26-2 record (.929) in his two years as a starter. As a senior, the Quips went 12-1, earning a berth in the WPIAL Class AA title game. His junior season Aliquippa went 14-1, winning both the

Pennsylvania Class AA championship and the WPIAL Class AA title. Selected to play in the prestigious Big 33 Football Classic.

- Was a track standout who helped Aliquippa to the 2005 PIAA Class AA championship. Captured the state title in the 100 meters (10.65), becoming the first Aliquippa athlete to win a PIAA title in a running event. Also anchored Aliquippa's gold-medal winning 400-meter relay team (42.63) and was the state runner-up in the 200 meters.
- Was part of three record-breaking performances at the 2005 WPIAL Class AA track and field championships. Won the 100 (10.69) and 200 meters (22.13) in meet-record times. Anchored the 400-meter relay team that set a WPIAL Class AA championship record by finishing in 42.75.
- Also lettered in basketball and baseball.
- Born Tommie James Campbell on Sept. 19, 1987 in Aliquippa, Pa.

											W	П	-	<b>-</b> /	11	Шř	В	31	ĽS (	ЯAN	/II=	-В	Y-(	7 A	W	Œ										
2011 Ten	nessee	Γitans																	Nov 4	Chi	L	р	0	0	0	0.0	0.0	0	0	0	0	0	0	0	0 (	) (
Date	Орр	W/L	P/S	Tot S	olo A	sst	Sk	- Yds	QBP	TFL	Int-	Yds -	TD	PD I	FF F	R - Y	ds S	pΤ	Nov 11	@ Mia	W	p p	1	1	0	0.0	0.0	0	0	0	0	0	0	0	0 (	) 1
Sept 11	@ Jax	L	р	0	0	0	0.0	0.0	0	0	0	0	0	0	0	0	0	1	Nov 25	@ Jax	L	p	0	0	0	0.0	0.0	0	0	0	0	0	0	0	0 0	) (
Sept 18	Bal	W	p	0	0	0	0.0	0.0	0	0	0	0	0	0	0	0	0	0	Dec 2	Hou	L	p	0	0	0	0.0	0.0	0	0	0	0	0	0	0	0 0	) (
Sept 25	Den	W	p	0	0	0	0.0	0.0	0	0	0	0	0	0	0	0	0	1	Dec 9	@ Ind	L	p	0	0	0	0.0	0.0	0	0	0	0	0	0	0	0 (	) (
Oct 2	@ Cle	W	р	0	0	0	0.0	0.0	0	0	0	0	0	0	0	0	0	1	Dec 17	NYJ	W	p	0	0	0	0.0	0.0	0	0	0	0	0	0	0	0 (	) (
Oct 9	@ Pit	L	p	0	0	0	0.0	0.0	0	0	0	0	0	0	0	0	0	0	Dec 23	@ GB	L	p	0	0	0	0.0	0.0	0	0	0	0	0	0	0	0 (	) (
Oct 23	Hou	L	p	0	0	0	0.0	0.0	0	0	0	0	0	0	0	0	0	0	Dec 30	Jax	W	p	5	5	0	0.0	0.0	0	0	0	0	0	1	0	0 (	) 2
Oct 30	Ind	W	p	0	0	0	0.0	0.0	0	0	0	0	0	0	0	0	0	3	Totals		6-10	14/0	6	6	0	0.0	0.0	0	0	0	0	0	1	0	0 (	) (
Nov 6	Cin	L	р	0	0	0	0.0	0.0	0	0	0	0	0	0	0	0	0	1																		
Nov 13	@ Car	W	р	0	0	0	0.0	0.0	0	0	0	0	0	0	0	0	0	0	2013 Ter	nnessee	Titans	5														
Nov 20	@ Atl	L	p	0	0	0	0.0	0.0	0	0	0	0	0	0	0	0	0	1	Date	Opp	W/L	P/S	Tot S	olo A	Asst	Sk	- Yds	QBP	TFL	Int-	· Yds	-TD	PD I	FF FI	R - Yds	s Sp1
Nov 27	TB	W	р	0	0	0	0.0	0.0	0	0	0	0	0	0	0	0	0	0	Sept 8	@ Pit	W	р	0	0	0	0.0	0.0	0	0	0	0	0	0	0	0 (	) (
Dec 4	@ Buf	W	IA																Sept 15	@ Hou	L	p	0	0	0	0.0	0.0	0	0	0	0	0	0	0	0 0	) 4
Dec 11	NO	L	р	0	0	0	0.0	0.0	0	0	0	0	0	0	0	0	0	0	Sept 22	SD	W	р	0	0	0	0.0	0.0	0	0	0	0	0	0	0	0 0	) 1
Dec 18	@ Ind	L	р	0	0	0	0.0	0.0	0	0	0	0	0	0	0	0	0	0	Sept 29	NYJ	W	p	1	1	0	0.0	0.0	0	0	0	0	0	0	0	0 (	) 2
Dec 24	Jax	W	р	0	0	0	0.0	0.0	0	0	0	0	0	0	0	0	0	0	Oct 6	KC	L	р	3	2	1	0.0	0.0	0	0	0	0	0	0	0	0 (	) 2
Jan 1	@ Hou	W	р	0	0	0	0.0	0.0	0	0	0	0	0	0	0	0	0	0	Oct 13	@ Sea	L	р	0	0	0	0.0	0.0	0	0	0	0	0	0	0	0 (	) 1
Totals		9-7	15/0	0	0	0	0.0	0.0	0	0	0	0	0	0	0	0	0	8	Oct 20	SF	L	р	0	0	0	0.0	0.0	0	0	0	0	0	0	0	0 0	) (
																			Nov 3	@ StL	W	р	0	0	0	0.0	0.0	0	0	0	0	0	0	0	0 0	) 1
2012 Ten	nessee																		Nov 10	Jax	L	IA														
Date	Opp	W/L	P/S	Tot S	olo A	sst	Sk	- Yds	QBP	TFL	Int -	Yds -	TD	PD I	FF	R - Y	ds S	pΤ	Nov 14	Ind	L	IA														
Sept 9	NE	L	р	0	0	0	0.0	0.0	0	0	0	0	0	0	0	0	0	3	Nov 24	@ Oak				P	lace	d on i	injured	reserv	e on	Nov.	18,	2013				
Sept 16	@ SD	L	р	0	0	0	0.0	0.0	0	0	0	0	0	0	0	0	0	1	Dec 1	@ Ind																
Sept 23	Det	W	р	0	0	0	0.0	0.0	0	0	0	0	0	0	0	0	0	0	Dec 8	@ Den																
Sept 30	@ Hou	L	р	0	0	0	0.0	0.0	0	0	0	0	0	0	0	0	0	0	Dec 15	Ari																
Oct 7	@ Min	L	р	0	0	0	0.0	0.0	0	0	0	0	0	0	0	0	0	1	Dec 22	@ Jax																
Oct 11	Pit	W	p	0	0	0	0.0	0.0	0	0	0	0	0	0	0	0	0	1	Dec 29	Hou																
Oct 21	@ Buf	W																	Totals		4-6	8/0	4	3	1	0.0	0.0	0	0	0	0	0	0	0	0 (	0 11
Oct 28	Ind	L	IA																																	

				TC	MM	IIE C	AMI	PBE	LĽS	NFL	ST/	ATIS	TIC	5					
REGU	LAR SEASON	ı		TAC	KLES						INT	ERCE	PTIO	NS		FUN	/IBLE	S	
Year	Team	GP	GS	Tot	Solo	Asst	Sk	Yds	QBP	TFL	No	Yds	Lg	TD	PD	FF	FR	Yds	SpT
2011	Tennessee	15	0	0	0	0	0.0	0.0	0	0	0	0	Ō	0	0	0	0	0	8
2012	Tennessee	14	0	6	6	0	0.0	0.0	0	0	0	0	0	0	1	0	0	0	9
2013	Tennessee	8	0	4	3	1	0.0	0.0	0	0	0	0	0	0	0	0	0	0	<u>11</u>
NFL T	otals	37	0	10	9	1	0.0	0.0	0	0	0	0	0	0	1	0	0	0	28

#### **Single-Game Highs**

Tackles - 5 vs. Jacksonville (12/30/12)

Passes Defensed - 1 vs. Jacksonville (12/30/12)

Special Teams Tackles - 4 at Houston (9/15/13)

#### **Additional Statistics**

Touchdowns - 2 (84-yard kickoff return vs. Tampa Bay 11/27/11; 65-yard punt return vs. Detroit 9/23/12)

Fumble Recovery on Special Teams - 1 at Houston (9/30/12)





# JURRELL CASEY

DEFENSIVE LINEMAN • 6'1" • 305 lbs

COLLEGE: SOUTHERN CAL • ACQUIRED: 3RD ROUND - 2011

NFL EXP. (NFL/TITANS): 4/4 • HOMETOWN: LONG BEACH, CALIF.

GAMES PLAYED/GAMES STARTED: 47/45 (PLAYOFFS: 0/0)



PRO: The Titans used their third-round pick in the 2011 NFL Draft on University of Southern California defensive tackle Jurrell Casey. In his first three pro seasons, Casey quickly developed as one of the top interior defensive linemen in the NFL, a force against both the run and pass. During that timespan, he played in all but one game and ranked fifth among all defensive tackles with 16 total sacks (Geno Atkins, Marcell Dareus, Ndamukong Suh and Justin Smith). In 2013, he tied for second among NFL defensive tackles with a career-high 10.5 sacks and set a career high with 90 tackles

#### **CAREER HIGHLIGHTS:**

- In 2013, Casey was named Associated Press second-team All-Pro after putting together one of the best seasons by a defensive tackle in franchise history. His 10.5 sacks set a career high and made up the second-highest total by a franchise defensive tackle since sacks became an official statistic in 1982, finishing behind only Ray Childress' 13 sacks in 1992. Only Jason Hatcher of the Dallas Cowboys (11) finished with more sacks than Casey among defensive tackles in 2013. Casey's season totals also included a career-high 90 tackles and a career- and team-high 10 quarterback pressures.
- In 2012, he notched 80 tackles to lead the defensive line and added three sacks.
- As a rookie in 2011, Casey recorded 74 tackles, which led the team's defensive linemen, and tied for second on the defense with five tackles for loss
- Casey totaled nine sacks and 22 tackles for loss during his three seasons at Southern California. In 2010, Casey's junior year, he was named firstteam All-Pac-10.

#### **TITANS TIDBITS:**

- Family members, friends and teammates call him "Tut-Tut," a nickname he earned from his aunt as a small child because she said he walked like a turtle.
- Casey has nine brothers and sisters.
- When he was in high school, his older brother, Jurray, was convicted of first-degree murder. Despite the turmoil it caused, Jurrell credits his brother for helping him re-focus on becoming a better football player and student.
- Casey calls his mother, Collette Burns, a cafeteria worker in the Long Beach Unified School District, "the inspiration in my life" for how hard she worked to provide for Jurrell and his siblings.

#### **CAREER TRANSACTIONS:**

 The Long Beach, Calif., native was selected by the Titans in the third round (77th overall) of the 2011 NFL Draft.

#### **SEASON RECAPS:**

2013 (15/14): Played in 15 games with 14 starts at defensive tackle. Named second-team Associated Press All-Pro and selected to the PFWA All-AFC team. Led the team and finished tied for second among all NFL defensive tackles with a career-best 10.5 sacks. Became only the seventh NFL 4-3 defensive tackle or 3-4 nose tackle in the past 10 seasons (2004-present) to tally 10 sacks in a season. Led the squad with 10 quarterback pressures. Posted a career-high 90 tackles, three stops for loss, three passes defensed, a forced fumble and a fumble recovery. Was inactive for the regular season finale, the first game he missed in his first three NFL seasons. Registered a career-high two sacks at Pittsburgh (9/8/13), at St. Louis (11/3/13) and at Indianapolis (12/1/13). Tied for the team lead in tackles twice in 2013 (at IND, vs. ARI). Led or tied for the team lead in sacks six times in 2013 (at PIT, vs. SF, at STL, vs. JAX, at

IND, vs. ARI).

- At Pittsburgh (9/8), tallied four tackles, including a career-best two sacks.
   Dropped Ben Roethlisberger for a six-yard sack in the first quarter. Ended a Steelers' drive by sacking Roethlisberger for an eight-yard loss late in the fourth quarter.
- Against N.Y. Jets (9/29), posted five tackles, including a sack and a quarterback pressure. Dropped Geno Smith for a one-yard sack in the second quarter.
- Against San Francisco (10/20), notched four tackles and led the team with two quarterback pressures and a sack. Sacked Colin Kaepernick for a two-yard loss early in the fourth quarter.
- At St. Louis (11/3), set a career-high with 10 tackles and tied a career-high with two sacks and a forced fumble. Dropped Kellen Clemens for a two-yard sack in the first quarter. Strip-sacked Clemens on third-and-seven and the loose ball was recovered by Derrick Morgan at the Rams' 19-yard line in the fourth quarter.
- Against Jacksonville (11/10), notched eight tackles, a sack and a stop for loss. Stonewalled Maurice Jones-Drew for no gain on a rush up the middle in the first stanza. On back-to-back plays in the second quarter stuffed Jones-Drew for a five-yard loss on a rush off left tackle and sacked Chad Henne for an eight-yard loss on third-and-eight.
- At Oakland (11/24), sealed the victory by recovering a Rod Streater fumble that was forced by Blidi Wreh-Wilson on the final lateral play.
- At Indianapolis (12/1), tied for the team lead with nine tackles, including two sacks, and added a tackle for loss and two quarterback pressures.
   Sacked Andrew Luck for a six-yard loss in the second quarter. Dropped Luck for a 10-yard sack on a rush up the middle in the third quarter. Sniffed out a reverse and nailed Darrius Heyward-Bey for an 11-yard loss late in the third quarter.
- Against Arizona (12/15), tied for the team lead with 10 tackles, including 1.5 sacks, and added a tackle for loss and a quarterback pressure.
   Dropped Carson Palmer for a seven-yard sack with a rush up the middle in the second quarter. Teamed with Bernard Pollard to sack Palmer for a nine-yard sack on the final play of the first half. Stuffed Rashard Mendenhall for a two-yard loss on a rush off right guard in overtime.
- Against Houston (12/29), was inactive for the first time in his career with an injury.

**2012 (16/16):** Started all 16 games at defensive tackle and led all Titans defensive linemen with a career-best 80 tackles. Also posted a career-high three sacks, six tackles for loss, three quarterback pressures and two forced fumbles. Led the team in tackles once (vs. HST). Tied for the team lead in sacks once (vs. CHI). Tied for the team lead in quarterback pressures once (vs. JAX).

- Against Detroit (9/23), posted a career-high nine tackles, including a stop for loss. Ended the game and secured the win by stuffing Shaun Hill for a one-yard loss on a fourth-and-one rush at the Titans' seven-yard line in overtime.
- At Houston (9/30), recorded six tackles, including a career-best two stops for loss. Teamed with Derrick Morgan to stop Arian Foster for a one-yard loss on a third-and-one rush off right guard in the first quarter. Combined with Akeem Ayers to stonewall Foster for no gain on a third-and-one rush off left tackle in the opening stanza. Tracked down Ben Tate for a six-yard loss on a screen pass in the second quarter. Stuffed Foster for a three-yard loss on a rush up the middle in the second quarter.
- At Minnesota (10/7), totaled four tackles, including a stop for loss. Combined with Colin McCarthy to stop Adrian Peterson for no gain on a rush off left tackle in the third quarter.
- Against Pittsburgh (10/11), posted three tackles, including a stop for

loss before leaving the game in the second quarter with an injury. Stuffed Defensive Player of the Year. Rashard Mendenhall for a four-yard loss on a rush up the middle in the first

- At Chicago (11/4), notched five tackles, including a sack and a forced fumble. Strip-sacked Jay Cutler and the fumble was recovered by Zach Brown in the second quarter.
- At Jacksonville (11/25), collected seven tackles, including a sack. Ended a Jaguars' drive by dropping Chad Henne for a 10-yard sack on a thirdand-17 in the first quarter. Stuffed Rashad Jennings for no gain on a rush up the middle in the fourth quarter.
- · Against Houston (12/2), led the team with eight tackles and forced a
- · Against Jacksonville (12/30), recorded five tackles, including a sack, a stop for loss and two quarterback pressures. Teamed with Zach Brown to stuff Keith Toston for no gain on a rush off left guard in the first guarter. Stonewalled Toston for a two-yard loss on a third-and-one rush early in the third quarter. Sacked Chad Henne for a six-yard loss in the fourth quarter.

2011 (16/15): As a rookie, played in all 16 games with 15 starts at defensive tackle and led all defensive linemen on the team with 74 tackles. Tied for second on the squad with five tackles for loss. Added 2.5 sacks, nine quarterback pressures, one pass defensed, one forced fumble and a fumble recovery. Led the team in sacks twice in 2011 (at PIT, at HST). Tied for the team lead in quarterback pressures twice in 2011 (at CLE, at

- At Jacksonville (9/11), made his first career NFL start at defensive tackle and posted six tackles.
- At Cleveland (10/2), collected seven tackles and tied a team-high two quarterback pressures.
- At Pittsburgh (10/9), registered six tackles, including his first career sack. Sacked Ben Roethlisberger for a four-yard loss in the third stanza.
- At Carolina (11/13), tallied five tackles, a stop for loss and a quarterback pressure. Stuffed Jonathan Stewart for a five-yard loss on a rush off left end in the second quarter.
- · Against Tampa Bay (11/27), posted four tackles, a forced fumble and fumble recovery. Stripped LeGarrette Blount of the ball and recovered it at the Buccaneers' 29-yard line in the third quarter.
- · Against New Orleans (12/11), recorded five tackles, a pass defensed and quarterback pressure. Ended a Saints' drive and got the Titans' offense the ball back for the final drive by breaking up a pass in the flat that was intended for Chris Ivory on third-and-seven late in the fourth quarter.
- At Indianapolis (12/18), tallied six tackles, including a stop for loss. Stuffed Donald Brown for a four-yard loss on a rush up the middle in the fourth quarter.
- · Against Jacksonville (12/24), totaled three tackles, including a stop for loss. Stopped Maurice Jones-Drew for a one-yard loss on a rush off right tackle in the third quarter.
- At Houston (1/1), collected five tackles, a team-best one-and-a-half sacks, a stop for loss and three quarterback pressures. Teamed with Derrick Morgan to drop T.J. Yates for a five-yard sack on the Texans' first play from scrimmage. Stuffed Ben Tate for a two-yard loss on a rush up the middle in the second quarter. Combined with William Hayes to stonewall Tate for a one-yard loss on a rush off right tackle in the fourth quarter.

#### COLLEGE:

- · In three seasons at the University of Southern California, Casey started 26 of 38 games on the defensive line (24 at right defensive tackle and two at nose tackle). He recorded 138 tackles, nine sacks, 22 tackles for loss, three quarterback pressures, four fumble recoveries, three forced fumbles, an interception and three passes defensed.
- As a junior (2010), started all 13 games for the second consecutive season and had 67 tackles, a team-best 11 tackles for loss, a team-leading 4.5 sacks, one interception, one fumble recovery and two passes defensed. Named 2010 SI.com All-American honorable mention, All-Pac-10 first team, ESPN.com All-Pac-10 first team, Scout.com All-Pac-10 first team and Phil Steele All-Pac-10 first team. Also was named USC's team MVP and USC's Defensive Lineman of the Year.
- As a sophomore (2009), started all 13 games (two games at nose tackle and 11 games at defensive tackle) and registered 59 tackles, nine tackles for loss, 4.5 sacks, a team-best three fumble recoveries, two forced fumbles and a pass deflection. Honors included second-team CollegeFootballNews. com Sophomore All-American, All-Pac-10 honorable mention, Phil Steele's All-Pac-10 first team and USC Co-Defensive Lineman of the Year Award.
- As a freshman (2008), played in 12 games and registered 12 tackles, two tackles for loss and one forced fumble. Named USC's Service Team

· Majored in sociology.

- · Single, resides in Long Beach, Calif.
- · As a senior defensive tackle at Long Beach (Calif.) Polytechnic High School, tallied 134 tackles, seven sacks and two fumble recoveries, helping Jackrabbits win the CIF Pac-5 Division title. Also played offensive guard. Honors included All-Moore League Defensive MVP, All-CIF Pac-5 Division Co-Defensive MVP, Long Beach Press-Telegram Dream Team MVP and second-team EA Sports All-American.
- As a junior, registered 104 tackles.10 sacks and six fumble recoveries. earning first-team All-CIF Pac-5 Division honors.
- List of favorites: (movie) "The Wood"; (TV show) "The Simpsons"; (actor) Denzel Washington; (music artist) Lil Twist; (school subject) math; (car) Cadillac Escalade; (video game) NBA 2K; (food) pizza; (restaurant) Red Lobster, and (sports team as a child) Philadelphia Eagles.
- · Follow Casey on Twitter at @jurrellc.
- Born Jurrell Jule Casey on Dec. 5, 1989 in Long Beach, Calif.

										JU	R	RE	L	L	C	AS	E	Y'	S GA	<b>ME</b>		BY-	GA	M	Ξ												
2011 Ter	nessee '	Titans	,																Nov 4	Chi	L	S	5	2	3	1.0	15.0	0	0	0	0	0	0	1	0	0	0
Date	Opp	W/L	P/S	Tot S	iolo A	sst	Sk	- Yds	QBP	TFL	Int-	Yds -1	D P	D F	F FI	R - Yds	s Sp	T	Nov 11	@ Mia	W	S	4	1	3	0.0	0.0	1	0	0	0	0	0	0	0	0	0
Sept 11	@ Jax	L	S	6	3	3	0.0	0.0	0	0	0	0	0	0	0	0 (	0	0	Nov 25	@ Jax	L	S	7	6	1	1.0	10.0	0	0	0	0	0	0	0	0	0	0
Sept 18	Bal	W	S	3	1	2	0.0	0.0	1	0	0	0	0	0	0	0 (	0	0	Dec 2	Hou	L	S	8	3	5	0.0	0.0	0	0	0	0	0	0	1	0	0	0
Sept 25	Den	W	S	3	2	1	0.0	0.0	0	0	0	0	0	0	0	0 (	0	0	Dec 9	@ Ind	L	S	4	1	3	0.0	0.0	0	0	0	0	0	0	0	0	0	0
Oct 2	@ Cle	W	S	7	6	1	0.0	0.0	2	0	0	0	0	0	0	0 (	0	0	Dec 17	NYJ	W	S	7	2	5	0.0	0.0	0	0	0	0	0	0	0	0	0	0
Oct 9	@ Pit	L	S	6	3	3	1.0	4.0	0	0	0	0	0	0	0	0 (	0	0	Dec 23	@ GB	L	S	6	3	3	0.0	0.0	0	0	0	0	0	0	0	0	0	0
Oct 23	Hou	L	S	5	3	2	0.0	0.0	0	1	0	0	0	0	0	0 (	0	0	Dec 30	Jax	W	S	5	3	2	1.0	6.0	2	1	0	0	0	0	0	0	0	0
Oct 30	Ind	W	S	5	4	1	0.0	0.0	1	0	0	0	0	0	0	0 (	0	0	Totals		6-10	16/16	80	38	42	3.0	31.0	3	6	0	0	0	0	2	0	0	0
Nov 6	Cin	L	S	3	1	2	0.0	0.0	0	0	0	0	0	0	0	0 (	0	0																			
Nov 13	@ Car	W	S	5	2	3	0.0	0.0	1	1	0	0	0	0	0	0 (	0	0	2013 Te	nnessee '	Titans	3															
Nov 20	@ Atl	L	р	3	1	2	0.0	0.0	0	0	0	0	0	0	0	0 (	0	0	Date	Opp	W/L	P/S	Tot S	iolo A	sst	Sk	- Yds	QBP	TFL	Int-	Yds -	TD I	PD	FF F	R - Y	ds S	SpT
Nov 27	TB	W	Š	4	3	1	0.0	0.0	0	0	0	0	0	0	1	1 (	0	0	Sept 8	@ Pit	W	S	4	2	2	2.0	14.0	1	0	0	0	0	0	0	0	0	0
Dec 4	@ Buf	W	S	5	4	1	0.0	0.0	0	0	0	0	0	0	0	0 (	0	0	Sept 15	@ Hou	L	S	6	4	2	0.0	0.0	0	0	0	0	0	1	0	0	0	0
Dec 11	NO	L	S	5	0	5	0.0	0.0	1	0	0	0	0	1	0	0 (	0	0	Sept 22	SD	W	S	4	3	1	0.0	0.0	1	0	0	0	0	1	0	0	0	0
Dec 18	@ Ind	L	S	6	3	3	0.0	0.0	0	1	0	0	0	0	0	0 (	0	0	Sept 29	NYJ	W	S	5	4	1	1.0	1.0	1	0	0	0	0	0	0	0	0	0
Dec 24	Jax	W	S	3	1	2	0.0	0.0	0	1	0	0	0	0	0	0 (	0	0	Oct 6	KC	L	S	4	3	1	0.0	0.0	0	0	0	0	0	0	0	0	0	0
Jan 1	@ Hou	W	S	5	4	1	1.5	11.5	3	1	0	0	0	0	0	0 (	0	0	Oct 13	@ Sea	L	р	7	3	4	0.0	0.0	0	0	0	0	0	0	0	0	0	0
Totals		9-7	16/15	74	41	33	2.5	15.5	9	5	0	0	0	1	1	1 (	0	0	Oct 20	SF	L	Š	4	3	1	1.0	2.0	2	0	0	0	0	0	0	0	0	0
																			Nov 3	@ StL	W	S	10	5	5	2.0	7.0	1	0	0	0	0	0	1	0	0	0
2012 Ter	nessee	Titans	;																Nov 10	Jax	L	S	8	6	2	1.0	8.0	0	1	0	0	0	0	0	0	0	0
Date	Opp	W/L	P/S	Tot S	olo A	sst	Sk	- Yds	QBP	TFL	Int-	Yds -T	D P	D F	F FI	R - Yd	s Sp	Т	Nov 14	Ind	L	S	4	2	2	0.0	0.0	1	0	0	0	0	1	0	0	0	0
Sept 9	NE	L	S	2	2	0	0.0	0.0	0	0	0	0	0	0	0	0 (	0	0	Nov 24	@ Oak	W	S	7	0	7	0.0	0.0	0	0	0	0	0	0	0	1	0	0
Sept 16	@ SD	L	S	2	2	0	0.0	0.0	0	0	0	0	0	0	0	0 (	0	0	Dec 1	@ Ind	L	S	9	6	3	2.0	17.0	2	1	0	0	0	0	0	0	0	0
Sept 23	Det	W	S	9	5	4	0.0	0.0	0	1	0	0	0	0	0	0 (	0	0	Dec 8	@ Den	L	S	2	1	1	0.0	0.0	0	0	0	0	0	0	0	0	0	0
Sept 30	@ Hou	L	S	6	2	4	0.0	0.0	0	2	0	0	0	0	0	0 (	0	0	Dec 15	Ari	L	S	10	6	4	1.5	11.5	1	1	0	0	0	0	0	0	0	0
Oct 7	@ Min	L	S	4	2	2	0.0	0.0	0	1	0	0	0	0	0	0 (	0	0	Dec 22	@ Jax	W	S	6	1	5	0.0	0.0	0	0	0	0	0	0	0	0	0	0
Oct 11	Pit	W	S	3	2	1	0.0	0.0	0	1	0	0	0	0	0	0 (	0	0	Dec 29	Hou	W	IA															
Oct 21	@ Buf	W	S	3	0	3	0.0	0.0	0	0	0	0	0	0	0	0 (	0	0	Totals		7-9	15/14	90	49	41	10.5	60.5	10	3	0	0	0	3	1	1	0	0
Oct 28	Ind	L	S	5	2	3	0.0	0.0	0	0	0	0	0	0	0	0 (	0	0																			
																			I																		

					JURI	REL	L CA	SEY	'S N	FL S	TAT	ISTI	CS						
REGU	LAR SEASON			TAC	KLES						INT	ERCE	PTIOI	NS		FUN	/IBLE	S	
Year	Team	GP	GS	Tot	Solo	Asst	Sk	Yds	QBP	TFL	No	Yds	Lg	TD	PD	FF	FR	Yds	SpT
2011	Tennessee	16	15	74	41	33	2.5	15.5	9	5	0	0	0	0	1	1	1	0	0
2012	Tennessee	16	16	80	38	42	3.0	31.0	3	6	0	0	0	0	0	2	0	0	0
2013	Tennessee	15	14	90	49	41	10.5	60.5	10	3	0	0	0	0	3	1	1	0	0
NFL T	otals	47	45	244	128	116	16.0	107.0	22	14	0	0	0	0	4	4	2	0	0
Tackle Sacks	e-Game Highs s - 10 (Twice, - 2 (Three time erback Pressur	es, las	st at Ir	ndianap	oolis 1	2/1/13	)		Fun	ced Fu able Re kles fo	ecove	ry - 1 (	Twice	e, last	at Oal	kland		,	





# **BRANDON COPELAND**

LINEBACKER • 6'3" • 260 lbs • COLLEGE: PENNSYLVANIA ACQUIRED: FREE AGENT - 2013 • NFL EXPERIENCE: 1/1 HOMETOWN: SYKESVILLE, MD.

GAMES PLAYED/GAMES STARTED: 0/0 (PLAYOFFS: 0/0)



PRO: Brandon Copeland was originally signed as a rookie free agent by the Baltimore Ravens following the 2013 NFL Draft. After being released by the Ravens, the 6-foot-3-inch, 260-pounder spent the bulk of his rookie campaign on the Titans' practice squad. The University of Pennsylvania product will compete for playing time at outside linebacker and on special teams coverage units.

#### **TITANS TIDBITS:**

 Copeland's grandfather Roy Hilton played 11 years in the NFL (Atlanta Falcons, NY Giants and Baltimore Colts) and appeared in Super Bowl III and Super Bowl V.

#### **CAREER TRANSACTIONS:**

- The Sykesville, Md., native was originally signed by the Baltimore Ravens as an undrafted free agent on May 3, 2013.
- Waived by the Ravens on Aug. 30, 2013 and was signed to team's practice squad a day later.
- Released from the Ravens' practice squad on Sept. 25, 2013.
- Signed by the Titans to their practice squad on Oct. 8, 2013.
- Released from the Titans' practice squad on Nov. 5, 2013, but re-signed to the team's practice squad on Nov. 12, 2013.
- Signed by the Titans to a future contract on Dec. 31, 2013.

#### **SEASON RECAPS:**

**2013 (0/0 - Baltimore; 0/0 - Tennessee):** Spent training camp with the Ravens and was on the team's practice squad for the first three weeks of the season. Signed by the Titans to their practice squad on Oct. 8 where he spent the next three weeks before being released on Nov. 5. Re-signed by the Titans to their practice squad on Nov. 12 and spent the final seven weeks of the regular season in that capacity.

#### **COLLEGE:**

- Was a three-time Ivy League champion at Pennsylvania. Finished his collegiate career playing in 39 games with 30 straight starts and tallied 160 tackles, 11 sacks for 70 yards, 26.5 tackles for loss, an interception, four passes defensed, two forced fumbles, two fumble recoveries, a blocked kick, a safety and a touchdown. Earned first-team All-Ivy League three times (2010-12).
- Capped off his collegiate career in 2012, earning first-team All-Ivy League by tallying 51 tackles. Led the team and finished seventh in the league with five sacks for 23 yards and recorded 8.5 tackles for loss, ranking second on the team. Placed third in the league with two fumble recoveries and posted five-or-more tackles during six contests.
- As a senior was awarded Ivy League Co-Defensive Player of the Week honors and NCAA National Defensive Player of the Week following his performance in a win against Harvard, where he helped clinch the Ivy League with his first safety and a career-high two sacks.
- During his junior season in 2011, he earned first-team All-Ivy and Lindy's second-team All-America. In 10 starts, recorded 51 tackles, ranking second on the team. Also ranked fourth on the team with six tackles for loss and two sacks.
- Helped lead the Quakers to a 9-1 overall record as a sophomore in 2010

by starting all 10 games and finishing with first-team All-Ivy League honors. Had at least a tackle in every game, tallying 45 tackles, placing fifth on the team. Ranked fifth in the league with a team-high 10 tackles for loss and also posted three sacks for 22 yards.

- Saw action in the final nine games of the season as a freshman and collected 13 tackles, two tackles for loss, a fumble recovery and a nine-yard sack.
- Majored in management with a specialization in entrepreneurship at Pennsylvania.

- Attended at Gilman School (Baltimore, Md.), where he was a three-sport athlete in football, basketball and track. Was awarded the 2008 National Football Foundation Scholar Athlete of the Year award and was a 2008 Academic All-State team honoree.
- Participated in Maryland Crab Bowl and the Baltimore Touchdown Club All-Star games in 2008 and was a member of the 2006 MIAAA Conference championship squad.
- Nominated for the Army All-American game and earned All-Baltimore City honors.
- Born Brandon Matthew Copeland on July 2, 1991 in Sykesville, Md.

431



### DORIN DICKERSON

TIGHT END • 6'1" • 226 lbs • COLLEGE: PITTSBURGH ACQUIRED: FREE AGENT - 2014 • NFL EXP. (NFL/TITANS): 4/1 HOMETOWN: OAKDALE. PA.

GAMES PLAYED/GAMES STARTED: 23/0 (PLAYOFFS: 0/0)



PRO: The Titans signed Dorin Dickerson as a free agent on June 19, 2014 following a tryout with the team during their mini-camp. The 6-foot-1-inch, 226-pounder was originally a seventh-round draft choice of the Houston Texans in 2010. Prior to arriving in Tennessee, the University of Pittsburgh product spent time with the Texans, Pittsburgh Steelers, New England Patriots, Buffalo Bills and Detroit Lions.

#### **TITANS TIDBITS:**

- Dickerson was a versatile player during his time at the University of Pittsburgh. He began his career as a freshman wide receiver, before transitioning to linebacker as a sophomore. During his final two collegiate campaigns he lined up at tight end.
- Dickerson's father, Randy, played college basketball at Kansas State and Lock Haven.

#### **CAREER TRANSACTIONS:**

- The Oakdale, Pa., native was originally selected by the Houston Texans in the seventh round (227th overall) of the 2010 NFL Draft.
- Waived by the Texans on Sept. 3, 2011.
- Signed by the Pittsburgh Steelers to their practice squad on Sept. 12, 2011 and released on Sept. 15, 2011.
- Signed by the New England Patriots to their practice squad on Dec. 7, 2011 and released on Jan. 25, 2012.
- Signed by the Buffalo Bills as a free agent on May 14, 2012.
- Released by the Bills on Aug. 30, 2013.
- Signed by the Detroit Lions on Oct. 15, 2013 and released by the team on Oct. 19, 2013.
- Re-signed by the Lions on Nov. 19, 2013.
- Signed by the Titans as a free agent on June 19, 2014.

#### **SEASON RECAPS:**

**2013** (5/0 - Detroit): Played in five games as a reserve after signing with the Lions as a free agent on Nov. 19. Caught two passes for 34 yards. Was placed on injured reserve prior to the regular season finale.

- Against Green Bay (11/28), played as a reserve at tight end and snared a career-long 26-yard reception.
- Against N.Y. Giants (12/22), caught one pass for eight yards.

**2012 (11/0 - Buffalo):** Played in a career-high 11 games as a reserve and hauled in nine receptions for 117 yards. Had one rush for minus-eight yards. Did not play in five contests.

- Against New England (9/30), recorded his first career receptions, finishing with two grabs for 36 yards. Both receptions resulted in first downs, including a long of 24 yards.
- At Miami (12/23), tallied a career-high four catches for a game- and career-best 54 yards.

**2011 (0/0 - Pittsburgh; 0/0 - New England):** Spent three days on the Steelers' practice squad before being released on Sept. 15. Signed to the Patriots' practice squad on Dec. 7 and released from the team on Jan. 25.

**2010 (7/0 - Houston):** Saw action in seven games at wide receiver and on special teams. Was inactive for nine contests.

• At Oakland (10/3), made his NFL debut, seeing action at wide receiver.

#### COLLEGE:

 Played in 46 games at Pittsburgh – eight at receiver, 12 at strongside linebacker and 26 at tight end – while making 11 starts at tight end.

- Posted 63 career catches for 708 yards with 12 touchdowns and carried the ball five times for 50 yards a score. Also returned 10 kickoffs for 106 yards.
- Tallied 15 tackles, one quarterback pressure and a pass defensed.
- As a senior, became the first Pittsburgh tight end since Mike Ditka in 1960 to earn first-team All-American honors from the Football Writers Association and the first ever school tight end to be named First Team All-Big East Conference. Was also a John Mackey Award finalist.
- In 2009, finished second on the team with 49 receptions, the secondbest season total by a Panthers tight end. Gained 529 yards and his 10 touchdown catches tied for sixth on the school's overall season-record list and established a new mark for Pittsburgh tight ends.
- In 2008, played his first season at tight end, appearing in 13 games, while starting two. Posted 13 catches for 174 yards and two touchdowns. Had two rushes for 25 yards.
- In 2007, played in all 12 games as a reserve Sam linebacker and had 15 total tackles.
- In 2006, played in eight games, primarily seeing time at wide receiver and on the kick return unit.
- · Majored in communications at Pittsburgh.

- Attended West Allegheny (Imperial, Pa.) High School Played and played wide receiver, running back, quarterback, safety and cornerback.
- Rushed for 1,429 yards and 30 touchdowns on 132 carries and added 22 catches for 423 yards and six scores as a senior, leading his team to a third straight Class AAA title.
- Named the Pennsylvania Class AAA Player of the Year by the *Associated Press* and the *Pittsburgh Post-Gazette* Player of the Year.
- As a junior, rushed for 1,065 yards and 13 touchdowns, while catching 25 passes for 517 yards and eight touchdowns.
- Also lettered in basketball and track.
- Born Dorin R. Dickerson on March 31, 1988 in Oakdale, Pa.

				ORIN	I DICK	(ERSO	N'S N	IFL ST	ATISTI	CS				
REGU	LAR SEASON				RECI	EIVING				RUSH	IING			
Year	Team	GP	GS	No	Yds	Avg	Lg	TD	Att	Yds	Avg	Lg	TD	
2010	Houston	7	0	0	0	-	Ō	0	0	0	-	Ō	0	
2011	PIT/NE	0	0			Pra	actice So	quad						
2012	Buffalo	11	0	9	117	13.0	24	0	1	-8	-8.0	-8	0	
2013	Detroit	5	0	2	34	17.0	26	0	0	0	-	0	0	
NFL T	otals	23	0	11	151	13.7	26	0	1	-8	-8.0	-8	0	

Single-Game Highs
Receptions - 4 at Miami (12/23/12)
Receiving Yards - 54 at Miami (12/23/12)

Longest Reception - 26 vs. Green Bay (11/28/13)

Additional Statistics
Kickoff Returns - 1 for 18 yards, at Philadelphia (12/8/13)





### MARCUS DIXON

DEFENSIVE END • 6'4" • 295 lbs • COLLEGE: HAMPTON ACQUIRED: FREE AGENT - 2014 • NFL EXP. (NFL/TITANS): 3/1 HOMETOWN: ROME, GA.

GAMES PLAYED/GAMES STARTED: 22/4 (PLAYOFFS: 0/0)



PRO: The Titans signed Marcus Dixon to provide veteran depth at defensive end. Originally an undrafted free agent with the Dallas Cowboys in 2008, Dixon spent two years on the Cowboys practice squad before playing for the New York Jets from 2010 through 2012. During his time with the Jets, he appeared in 22 games with four starts, recording 20 tackles, 2.5 sacks, a forced fumble, a fumble recovery and a quarterback pressure.

### CAREER TRANSACTIONS:

- The Rome, Ga., native was originally signed by the Dallas Cowboys as a rookie free agent on May 2, 2008.
- Released by the Cowboys on Aug. 30, 2008 and signed to the practice squad on Sept. 1, 2008.
- · Re-signed with Dallas on Dec. 30, 2008.
- Released by Dallas on Sept. 5, 2009 and signed to the practice squad the following day.
- Re-signed with Dallas on Jan. 22, 2010.
- Waived by Dallas on Sept. 4, 2010 and claimed off waivers by the New York Jets on Sept. 5, 2010.
- Re-signed with the Jets on Jan. 26, 2011 and released on Sept. 1, 2012.
- Re-signed with the Jets on Sept. 4, 2012 and released on Sept. 24, 2012.
- Signed by the Kansas City Chiefs on Feb. 11, 2013 and released on Aug. 31, 2013.
- Signed by the Titans on Jan. 3, 2014.

#### **SEASON RECAPS:**

2012 (3/0 - N.Y. Jets): Played in three games, recording two tackles and one quarterback pressure.

**2011 (16/3 - N.Y. Jets):** Appeared in all 16 games with three starts. Recorded 14 tackles, 1.5 sacks, a forced fumble and a fumble recovery.

• At Philadelphia (12/18), notched a solo sack.

**2010** (3/1 - N.Y. Jets): Played in three games with one start. Inactive for the first 13 games of the season. Posted four tackles, one tackle for loss and one sack.

- At Pittsburgh (12/19), played in his first regular-season NFL game.
- At Chicago (12/26), notched his first career sack.

#### **COLLEGE:**

- Attended Hampton and recorded 58 tackles, including 16 for loss, six sacks, two passes defensed, two forced fumbles, one fumble recovery.
   Also blocked a kick as a senior in 2007 and added one catch for a 13-yard touchdown.
- Started all 11 games as a junior in 2006, posting 25 tackles, including 5.5 tackles for loss and 4.0 sacks, en route to being a second-team All-MEAC selection.
- Played in 10 games (nine starts) as a sophomore in 2005, producing 33 tackles, including seven for loss, and 2.5 sacks. Added his first career interception.
- Played in all 12 games (six starts) as a true freshman in 2005, recording 38 tackles, including nine for loss.
- · Majored in health and physical education.

- Earned first-team All-Area honors as a junior defensive end at Pepperell (Lindale, Ga.) High School, recording 98 tackles, 12 tackles for loss, three sacks and seven passes defensed.
- Also lettered in basketball and track in high school.
- Favorite TV show: "Martin."
- Born on Sept. 16, 1984 in Rome, Ga.

REGU	LAR SEASOI	N		TAC	KLES						INT	ERCE	PTIO	NS		FUN	<b>IBLE</b>	S	
Year	Team	GP	GS	Tot	Solo	Asst	Sk	Yds	QBP	TFL	No	Yds	Lg	TD	PD	FF	FR	Yds	SpT
2008	Dallas	0	0			Р	ractic	e Squa	ıd				_						-
2009	Dallas	0	0			Р	ractic	e Squa	ıd										
2010	N.Y. Jets	3	1	4	4	0	1.0	10.0	0	1	0	0	-	0	0	0	0	0	0
2011	N.Y. Jets	16	3	14	9	5	1.5	4.0	0	1	0	0	-	0	0	1	1	0	0
2012	N.Y. Jets	3	0	2	0	2	0.0	0.0	1	0	0	0	-	0	0	0	0	0	0
NFL T	otals	22	4	20	13	7	2.5	14.0	1	2	0	0	-	0	0	1	1	0	0





### LAVAR EDWARDS

DEFENSIVE END • 6'4" • 278 lbs • COLLEGE: LOUISIANA ST. ACQUIRED: 5TH ROUND - 2013 • NFL EXPERIENCE: 2/2 HOMETOWN: NEW ORLEANS, LA.

GAMES PLAYED/GAMES STARTED: 7/1 (PLAYOFFS: 0/0)



PRO: The Titans used their fifth-round pick in the 2013 NFL Draft on Louisiana State defensive end Lavar Edwards. In Edwards, the Titans saw unquestioned athleticism and impressive pass rush technique that allows him to be a disruptive force. As a rookie, he played in seven games with one start and recorded 10 tackles, a quarterback pressure, a tackle for loss and a pass defensed.

#### **CAREER HIGHLIGHTS:**

 As a senior at LSU, Edwards was one of the recipients of the school's Unsung Hero Award in 2012. He appeared in all 13 games with six starts, posting 26 tackles and 4.5 sacks. He put the numbers in limited snaps with the Tigers playing behind a pair of high-round 2013 draft picks.

#### **TITANS TIDBITS:**

- Edwards and his family were one of many in New Orleans affected by Hurricane Katrina. The storm hit when he was 15 and a high school sophomore. Edwards was displaced to Austin, Texas, with family members. He then returned to his school, which was originally located in New Orleans but had moved entirely to Niceville, Fla., for a few months and then finally to Baton Rouge where he finished his high school career.
- Edwards was quite the athlete in high school. Besides his exploits on the gridiron, he was an all-star performer in basketball, an exceptional track and field athlete excelling in the shot put and a first baseman and designated hitter for the baseball team.

#### CAREER TRANSACTIONS:

• The Baton Rouge, La., native was selected by the Titans in the fifth round (142nd overall) of the 2013 NFL Draft.

#### **SEASON RECAPS:**

**2013** (7/1): As a rookie, saw action in seven games with one start at defensive end. Registered 10 tackles, a quarterback pressure, a stop for loss and a pass defensed. Was inactive for nine contests. Played in his first career NFL game against Kansas City (10/6). Started his first NFL contest against San Francisco (10/20).

- Against Kansas City (10/6), saw significant action as a reserve defensive end in his first career NFL contest and recorded three tackles and a pass defensed. Stuffed Jamaal Charles for no gain on a rush off left guard in the third quarter. Forced the Chiefs to settle for a field goal by batting down a pass at the line of scrimmage on third-and-eight late in the fourth quarter.
- At Seattle (10/13), tallied two tackles and a quarterback pressure. Combined with Ropati Pitoitua to stuff Marshawn Lynch for a two-yard loss in the second quarter.
- Against San Francisco (10/20), made his first NFL start at defensive end and notched a tackle.
- Against Houston (12/29), tallied two tackles, including a stop for loss.

#### **COLLEGE:**

- In four seasons at Louisiana State, Edwards started 15 of 52 games and recorded 96 tackles (41 solo), 10.5 sacks for minus 70 yards, 20 stops for losses totaling 106 yards and six quarterback pressures. Recovered two fumbles, advancing one 29 yards for a touchdown, as he also scored on a 23-yard interception return, gaining 40 yards on two pass thefts. Also caused two fumbles and deflected five other passes.
- As a senior (2012), one of the recipients of the team's Unsung Hero Award. Appeared in all 13 games with six starts while seeing action at both defensive end positions. Registered 26 tackles with 4.5 sacks for minus 31 yards, seven stops for losses of 46 yards and three quarterback pressures.
- As a junior (2011), was the key reserve at both defensive end positions,

appearing in 14 games with one start in the Auburn clash. Recorded 26 tackles that included a five-yard sack, 4.5 stops for minus 16 yards, two pressures, a pair of pass deflections and a fumble recovery.


- As a sophomore (2010), played in 13 games, starting seven contests during the second half and produced 21 tackles with 2.5 sacks, four stops for losses of 23 yards, an interception, a pass deflection and a fumble recovery.
- As a redshirt freshman (2009), appeared in 12 games with one start and posted 23 tackles, 2.5 sacks for minus 16 yards, a forced fumble, a quarterback pressure and 4.5 stops for losses of 21 yards.
- · Redshirted in 2008.
- Majored in general studies at Louisiana State.

- Single, splits time between Nashville and New Orleans, La.
- Attended Desire Street (Baton Rouge, La.) Academy, where he was ranked among one of the top 40 prospects in the state of Louisiana by Rivals.com.
- Named to the Baton Rouge Advocate's Super Dozen team as a defensive end, but also competed as a fullback and tight end.
- Rushed for 850 yards and 10 touchdowns as a junior, followed by 12 touchdowns and 400 yards receiving as a senior.
- Received a three-star prospect grade from Rivals.com, as that recruiting service placed him 42nd among the nation's defensive ends and listed him on their Louisiana Top 40 chart.
- Was a "double-double" performer for the school's basketball team. Also excelled in track, tossing a personal-best 46'7" in the shot put. Competed as a first baseman and designated hitter for the baseball team.
- List of favorites: (movie) "The Dark Knight"; (TV show) "The Fresh Prince of Bel-Air"; (actor) Denzel Washington and Will Smith; (music artists) Lil Wayne; (school subject) history; (car) Bugatti; (food) shrimp; (sports hero) Jerry Rice; (video game) NBA 2K and (sports teams as a child) San Francisco 49ers.
- Follow Edwards on Twitter at @scoopNscore\_89\_.
- Born Lavar Michael Edwards on April 29, 1990 in New Orleans, La.

										LA	V	AF	2	=1	V	V	R	D	5' G/	AME	-	3 <b>Y</b> -	GA	M	E												
2013 Tei Date	nessee T		s P/S	Tot S	olo A	eet	٩k	- Yds	ORP	TEI	Int - 1	Vde -	TD	ו חם	FF I	:D _ \	'de G	nT.	Nov 10 Nov 14	Jax Ind	L	IA IA															
Sept 8	@ Pit	W	IA	1000	OIO A	331	UK	- ius	QDI	11 6	IIIL-	ius	טו	וטו		11.	us c	ppi	Nov 24	@ Oak	W	р	1	0	1	0.0	0.0	0	0	0	0	0	0	0	0	0	0
Sept 15 Sept 22	@ Hou SD	_	IA IA																Dec 1 Dec 8	@ Ind @ Den	L	p IA	1	1	0	0.0	0.0	0	0	0	0	0	0	0	0	0	0
Sept 29 Oct 6	NYJ KC	W	IA n	3	2	1	0.0	0.0	0	0	0	0	0	1	0	0	0	0	Dec 15 Dec 22	Ari @ Jax	L	p IA	0	0	0	0.0	0.0	0	0	0	0	0	0	0	0	0	0
Oct 13	@ Sea	Ĺ	р	2	1	1	0.0	0.0	1	0	0	0	0	0	0	0	0	0	Dec 29		W	р	2	2	0	0.0	0.0	0	1	0	0	0	0	0	0	0	0
Oct 20 Nov 3	SF @ StL	W	S IA	1	0	1	0.0	0.0	0	0	0	0	0	U	U	0	0	0	Totals		7-9	7/1	10	6	4	0.0	0.0	1	1	0	0	0	1	0	0	0	0

					LAV	AR E	DW.	ARD	S' N	IFL S	TAT	ISTI	CS						
REGU	LAR SEASON			TAC	KLES						INT	ERCE	PTIOI	NS		FUN	/BLE	S	
Year	Team	GP	GS	Tot	Solo	Asst	Sk	Yds	QBP	TFL	No	Yds	Lg	TD	PD	FF	FR	Yds	SpT
2013	Tennessee	7	1	10	6	4	0.0	0.0	1	1	0	0	Ö	0	1	0	0	0	0
NFL T	otals	7	1	10	6	4	0.0	0.0	1	1	0	0	0	0	1	0	0	0	0
Tackle	e-Game Highs es - 3 vs. Kansa s Defensed - 1	as Cit	•	,	(10/6/1	3)													





# **MOISE FOKOU**

LINEBACKER • 6'1" • 243 lbs • COLLEGE: MARYLAND ACQUIRED: UNRESTRICTED FREE AGENT (IND) - 2013 NFL EXP. (NFL/TITANS): 6/2 • HOMETOWN: ROCKVILLE, MD. GAMES PLAYED/GAMES STARTED: 71/35 (PLAYOFFS: 3/2)



PRO: The Titans signed Moise Fokou (pronounced Mo-EES FOE-koo) in the early stages of the 2013 unrestricted free agency period, adding a young and versatile veteran capable of manning different positions among the linebacking corps. Following his career at the University of Maryland, Fokou was drafted by the Philadelphia Eagles in the seventh round of the 2009 NFL Draft. He spent three seasons and played in 43 games (22 starts) with the Eagles before being traded to the Indianapolis Colts in 2012. He played in all 16 games (one start) in his only campaign in Indianapolis before coming to Tennessee where he posted a career-best 98 tackles last season.

#### **CAREER HIGHLIGHTS:**

- In 2013, Fokou started 12 games at middle linebacker in his first season with the Titans and finished fourth on the team with a career-high 98 tackles.
- In 2012, Fokou played in all 16 games for the third time in his career. He totaled 46 tackles, a sack, two passes defensed and a forced fumble in his only season with the Colts.
- In 2010, set a career high with 11 starts and posted 41 tackles with the Eagles.

#### TITANS TIDBITS:

- Fokou created The ROOT 53 Foundation in 2012 to provide hands-on learning opportunities for the at-risk youth in urban Maryland, DC and Tennessee regions. The Foundation helps put on healthy living workshops for youth in under-served communities and donates resources to youth with their Root 53 Backpack, Lunchbox and Future Rulers Initiatives. The mission of The ROOT 53 Foundation is to prepare children to be successful by providing educational and resource support.
- Fokou was born in the African nation of Cameroon and immigrated to the United States in 1990.
- Fokou originally enrolled at Division III Frostburg State in 2004 to play football and study electrical engineering. He transferred to Maryland as a walk-on after his freshman season and eventually earned a scholarship with the Terrapins.

#### **CAREER TRANSACTIONS:**

- The Cameroon, Africa, native was originally selected by the Philadelphia Eagles in the seventh round (230th overall) of the 2009 NFL Draft.
- On Aug. 2, 2012, traded from the Eagles along with linebacker Greg Lloyd to the Indianapolis Colts in exchange for cornerback Kevin Thomas and a conditional seventh-round selection in the 2013 NFL Draft.
- Signed by the Titans as an unrestricted free agent on March 14, 2013.

#### **SEASON RECAPS:**

2013 (12/12 - Tennessee): Started 12 games at middle linebacker in his first season with the Titans and ranked fourth on the team with a careerhigh 98 tackles. Registered a sack, a quarterback pressure, a tackle for loss, two forced fumbles and a fumble recovery. Was inactive for four games in the middle of the season because of injury. Led or tied for the team lead in tackles five times in 2013 (vs. NYJ, vs. KC, at DEN, at JAX, vs. HOU). Tied for the team lead in sacks once in 2013 (at SEA). Set a career-high with 14 tackles at the Denver (12/8/13). Registered a career-best two forced fumbles at Seattle (10/13/13).

 At Pittsburgh (9/8), started at middle linebacker in his Titans debut and tallied five tackles and a fumble recovery. Teamed with Ropati Pitoitua to stuff Isaac Redman for no gain on a rush off left tackle in the first quarter. Recovered a Redman fumble in the end zone ending the Steelers first drive.

- Against San Diego (9/22), started at middle linebacker and tied a then career-high with nine tackles.
- Against N.Y. Jets (9/29), started at middle linebacker and led the team with a then career-high 11 tackles and a quarterback pressure.
- Against Kansas City (10/6), started at linebacker and recorded a teamhigh nine tackles, including a stop for loss. Stuffed Jamaal Charles for a one-yard loss on a rush off left tackle in the first stanza. Stopped Dwayne Bowe for no gain on a short pass over the middle in the second quarter. Combined with Jurrell Casey to stuff Jamaal Charles for no gain on a rush off right guard in the fourth quarter.
- At Seattle (10/13), started at linebacker and tallied seven tackles, a career-best two forced fumbles and a sack before leaving the game in the third quarter with an injury. Sacked Russell Wilson for no gain on a third-and-goal play in the second quarter. Forced a Sidney Rice fumble that was recovered by Michael Griffin at the Titans' 46-yard line in the third quarter. Forced a Marshawn Lynch fumble deep in Titans' territory that was recovered by Russell Wilson in the fourth quarter.
- At Denver (12/8), started at linebacker and led the team with a careerhigh 14 tackles. Stuffed Montee Ball for no gain on a short pass in the first quarter.
- At Jacksonville (12/22), started at linebacker and tied for the team lead with nine tackles.
- Against Houston (12/29), started at linebacker and tied for the team lead with nine tackles.

**2012 (16/1, 1/0 – Indianapolis):** After being traded to the Colts during training camp, played in all 16 games with one start. Totaled 46 tackles, a sack, two passes defensed and a forced fumble. Added five special teams tackles.

- At Chicago (9/9), competed at Chicago in his first game in a Colts uniform and finished the game with two tackles and one special teams stop.
- Against Green Bay (10/7), logged six tackles and one sack. Also added one special teams tackle.
- At Jacksonville (11/8), set a season high with seven tackles and added one forced fumble, one pass defensed and one special teams stop. The fumble was recovered by teammate Darius Butler and led to a Colts touchdown on the ensuing possession.
- At New England (11/18), made his only start of the season at middle linebacker.
- At Detroit (12/2), tied his season high with seven tackles (six solo) in a Week 13 victory at Detroit (12/2).
- At Baltimore (1/6), tallied two tackles and one pass defensed in the team's Wild Card playoff loss.

**2011 (11/7 – Philadelphia):** Played in 11 games (seven starts) and totaled 27 tackles (15 solo) and one pass defensed in his final season in Philadelphia. Ranked second on the team with 10 special teams tackles before being placed on Injured Reserve on Nov. 29.

 At St. Louis (9/11), set a season high with seven tackles in the season opener.

**2010 (16/11, 1/1 – Philadelphia):** Saw action in all 16 contests (11 starts) and posted 41 tackles (33 solo), one sack, one pass defensed and two forced fumbles. Also led the team with 19 special teams tackles.

- At San Francisco (10/10), started at linebacker and notched his first career forced fumble.
- At New York Giants (12/19), registered his first career sack and

contributed a season-best seven tackles and a team-leading four special teams stops.

 Against Green Bay (1/9), finished with six tackles in the team's Wild Card playoff loss to the Packers.

**2009 (16/4 – Philadelphia):** In his rookie season, played in all 16 games (four starts) and contributed with 30 tackles (18 solo) and one pass defensed. Tied for first on the team in special teams tackles (20) and recovered two fumbles on special teams.

- Against the New York Giants (11/1), recovered a fumble on a kickoff return by Domenik Hixon, which led to a field goal.
- Against Dallas (11/8), started his first NFL game and recorded four tackles.
- At San Diego (11/15), set a career-high with nine tackles (11/15).
- At Dallas (1/9), finished with three tackles in the team's Wild Card playoff loss to the Cowboys.

#### **COLLEGE:**

- Registered 182 tackles in 39 career games at Maryland.
- As a senior, was an All-ACC selection at strongside linebacker after totaling 77 tackles, a career-best 12 tackles for loss and five sacks. His five sacks in 2008 were the most by a Maryland linebacker since Shawne Merriman had a team-best 8.5 in 2004. Fokou was the only player in the ACC in 2008 to finish with 75 or more tackles and at least five sacks.

- Selected to play in the 2009 Under Armour Senior Bowl.
- In 2007, tallied 84 tackles, three forced fumbles and a team-high 17 special teams stops.
- Started his collegiate career at Division III Frostburg State, where he registered 70 tackles in 10 games.
- Graduated with a degree in criminology and criminal justice.

- Attended Bullis (Potomac, Md.) High School, where he was an All-IAC and second-team All-Met selection as a senior running back and linebacker. Also garnered team MVP honors that year.
- · Also lettered in basketball at Bullis.
- Fokou is on Twitter at @moisefokou.
- Born on Aug. 28, 1985 in in Cameroon, Africa.

										ľ	10	IS	Ε	F	ΣK	Ol	J'S	GAI	ME-	B)	Y-G	A	VIE													
2009 Phi	iladelphia	a Eagl	es															Nov 13	Ari	L	р	1	1	0	0.0	0.0	NA	NA	0	0	0	0	0 (	0 0		0
Date	Орр		P/S	Tot S				- Yds	QBP						FR-		_	Nov 20	@ NYG	W	p	0	0	0	0.0	0.0	NA	NA	0	0	0	•	0 (			0
Sept 13	@ Car	W	р	0	0	0	0.0	0.0	NA	NA	0	0	0		•	0	0	Nov 27	NE	L	p	0	0	0	0.0	0.0	NA	NA	0	0	0	0	0 (	0 0	)	0
Sept 20	NO	L	р	0	0	0	0.0	0.0	NA	NA	0	0		0 0	•	0	0	Dec 1	@ Sea	L																
Sept 27	KC	W	р	0	0	0	0.0	0.0	NA	NA	0	0	0		-	0	0	Dec 11	@ Mia	W																
Oct 11 Oct 18	TB @ Oak	W	p D	0	0	0	0.0	0.0	NA NA	NA NA	0	0	0		0	0	0	Dec 18	NYJ	W																
Oct 16	@ Was	_	p D	0	0	0	0.0	0.0	NA	NA	0	0	-	00		0	0	Dec 24 Jan 1	@ Dal Was	W																
Nov 1	NYG	W	D D	3	1	2	0.0	0.0	NA	NA	0	0	0	n n	0	0	0	Totals	vvas		11/7	27	15	12	0.0	0.0	NA	NA	0	0	0	0	0 (	0 0		0
Nov 8	Dal	Ľ	Š	4	2	2	0.0	0.0	NA	NA	0	0	0	0 0	0	0	0	Totals		0-0	11//	21	10	12	0.0	0.0	IVA	IVA	U	v	v	U	•	, ,	'	,
Nov 15	@ SD	L	S	9	6	3	0.0	0.0	NA	NA	0	0	0	0 0	0	0	0	2012 Inc	lianapolis	Colt	s															
Nov 22	Chi	W	р	0	0	0	0.0	0.0	NA	NA	0	0	0	0 0	0	0	0	Date	Орр			Tot S	olo A	sst	Sk	- Yds	QBP	TFL	Int-	Yds -	TD I	PD F	F FR	R - Yds	Sp	Γ
Nov 29	Was	W	p	0	0	0	0.0	0.0	NA	NA	0	0	0	0 0	0	0	0	Sept 9	@ Chi	L	р	2	2	0	0.0	0.0	NA	NA	0	0	0	0	0 (	0 0	) (	0
Dec 6	@ Atl	W	p	1	1	0	0.0	0.0	NA	NA	0	0	0	0 0	0	0	0	Sept 16	Min	W	p	2	2	0	0.0	0.0	NA	NA	0	0	0	0	0 (	0 0	) (	0
Dec 13	@ NYG		р	0	0	0	0.0	0.0	NA	NA	0	0	•	0 0	0	0	0	Sept 23	Jax	L	p	4	4	0	0.0	0.0	NA	NA	0	0	0	0	0 (	0 0	)	0
Dec 20	SF	W	p	3	1	2	0.0	0.0	NA	NA	0	0	0		•	0	0	Oct 7	GB	W	p	6	3	3	1.0	NA	NA	NA	0	0	0	0	0 (	0 0		)
Dec 27	Den	W	S	5	4	1	0.0	0.0	NA	NA	0	0	0		-	0	0	Oct 14	@ NYJ	L	p	3	1	2	0.0	0.0	NA	NA	0	0	0		0 (			0
Jan 3 Totals	@ Dal	11-5	S 16/4	5 <b>30</b>	3 18	2 12	0.0	0.0	NA NA	NA NA	0	0	-	0 0 <b>n n</b>		0	0	Oct 21	Cle	W	p	1	1	0	0.0	0.0	NA	NA	0	0	0	0	0 (	0 0		0 0
TOLAIS		11-5	10/4	30	10	12	0.0	0.0	NA	NA	U	U	U	U U	U	U	U	Oct 28 Nov 4	@ Ten Mia	W	p D	0 4	0	0	0.0	0.0	NA NA	NA NA	0	0	0	0	0 (	0 0 0 0		0 0
2010 Phi	iladelphia	a Eagl	es															Nov 8	@ Jax	W	p n	7	3	4	0.0	0.0	NA	NA	0	0	0	1	1 (			0
Date	Орр		P/S	Tot S	Solo A	Asst	Sk	- Yds	QBP	TFL	Int-	Yds -	TD PI	) FF	FR-	Yds S	TaS	Nov 18	@ NE	Ľ	S	0	0	0	0.0	0.0	NA	NA	0	0	0	0	0 (			0
Sept 12	GB	L	р	0	0	0	0.0	0.0	NA	NA	0	0	0	0 0	0	0	0	Nov 25	Buf	W	р	4	3	1	0.0	0.0	NA	NA	0	0	0	1	0 (	0 0	)	0
Sept 19	@ Det	W	p	0	0	0	0.0	0.0	NA	NA	0	0	0	0 0	0	0	0	Dec 2	@ Det	W	p	7	6	1	0.0	0.0	NA	NA	0	0	0	0	0 (	0 0	) (	0
Sept 26	@ Jax	W	p	1	1	0	0.0	0.0	NA	NA	0	0	0	0 0	0	0	0	Dec 9	Ten	W	p	4	4	0	0.0	0.0	NA	NA	0	0	0	0	0 (	0 0	) (	0
Oct 3	Was	L	p	0	0	0	0.0	0.0	NA	NA	0	0	0	0 0	0	0	0	Dec 16	@ Hou	L	p	1	1	0	0.0	0.0	NA	NA	0	0	0	0	0 (	0 0	) (	0
Oct 10	@ SF	W	S	3	2	1	0.0	0.0	NA	NA	0	0	0		0	0	0	Dec 23	@ KC	W	p	1	0	1	0.0	0.0	NA	NA	0	0	0	•	0 (			0
Oct 17	Atl	W	S	5	4	1	0.0	0.0	NA	NA	0	0	0 1	0 0	0	0	0	Dec 30	Hou	W	p	0	0	0	0.0	0.0	NA	NA	0	0	0		0 (			0_
Oct 24 Nov 7	@ Ten Ind	L W	S	5 0	4	1	0.0	0.0	NA NA	NA NA	0	0	0	0 1 0 0	0	0	0	Totals		11-5	16/1	46	34	12	1.0	NA	NA	NA	0	0	0	2	1 (	0 0		0
Nov 15	@ Was		S	3	3	0	0.0	0.0	NA	NA	0	0	0			0	0	2012 To	nnessee 1	Titon/																
Nov 21	NYG	W	S	4	2	2	0.0	0.0	NA	NA	0	0	0	n n	0	0	0	Date	Opp	W/L		Tot S	olo A	eet	Sk	- Yds	QBP	TFL	Int-	Yds -	ו חד	PD F	F FR	R - Yds	Sn'	г
Nov 28	@ Chi	Ľ	S	3	3	0	0.0	0.0	NA	NA	0	0	0	0 0	0	0	0	Sept 8	@ Pit	W	S	5	3	2	0.0	0.0	()	0	0	0	0		0 1	1 (		0
Dec 2	Hou	W	S	1	1	0	0.0	0.0	NA	NA	0	0	0	0 0	0	0	0	Sept 15	@ Hou	Ĺ	S	5	2	3	0.0	0.0	0	0	0	0	0	0	0 (	) (		0
Dec 12	@ Dal	W	S	5	4	1	0.0	0.0	NA	NA	0	0	0	0 0	0	0	0	Sept 22	SD	W	S	9	8	1	0.0	0.0	0	0	0	0	0	0	0 (	0 0	) (	0
Dec 19	@ NYG	W	S	7	6	1	1.0	NA	NA	NA	0	0	0	0 0	0	0	0	Sept 29	NYJ	W	S	11	7	4	0.0	0.0	1	0	0	0	0	0	0 (	0 0	) (	0
Dec 28	Min	L	S	2	2	0	0.0	0.0	NA	NA	0	0	0		•	0	0	Oct 6	KC	L	S	9	6	3	0.0	0.0	0	1	0	0	0	•	0 0	0 0	) (	0
Jan 2	Dal	L	S	2	1	1	0.0	0.0	NA	NA	0	0		0 0		0	0	Oct 13	@ Sea	L	S	7	4	3	1.0	0.0	0	0	0	0	0	0	2 (	0 0	)	0
Totals		10-6	16/11	41	33	8	1.0	NA	NA	NA	0	0	0	0 2	0	0	0	Oct 20	SF	L	IA															
2011 PL	iladalah:	o Eacl	••															Nov 3	@ StL	W	IA															
2011 Phi Date	Opp	a Eagi W/L		Tot S	Solo A	Acct	Sk	- Yds	QBP	TFL	Int-	. ۸۹۰	TD PI	) EE	FR-	Vde (	SnT	Nov 10	Jax	L	IA IA															
Sept 11	@ StL	W	S S	7	4	3	0.0	0.0	NA	NA	0	nus -	ח עו			rus c	0 0	Nov 14 Nov 24	Ind @ Oak	W	IA S	3	3	0	0.0	0.0	0	0	0	0	Λ	0	0 (	) (	, ,	0
Sept 18	@ Atl	Ľ	S	3	0	3	0.0	0.0	NA	NA	0	0	0		0	0	0	Dec 1	@ Ind	I	S	8	5	3	0.0	0.0	0	0	0	0	0	0	0 (			0
Sept 25	NYG	Ĺ	S	3	2	1	0.0	0.0	NA	NA	0	0	0	0 0	0	0	0	Dec 1	@ Den	Ĺ	S	14	9	5	0.0	0.0	0	0	0	0	0	•	0 (			0
Oct 2	SF	L	S	4	3	1	0.0	0.0	NA	NA	0	0	0	0 0	0	0	0	Dec 15	Ari	Ĺ	S	9	7	2	0.0	0.0	0	0	0	0	0	0	0 (	) (		0
Oct 9	@ Buf	L	p	2	1	1	0.0	0.0	NA	NA	0	0	0	0 0	0	0	0	Dec 22	@ Jax	W	S	9	5	4	0.0	0.0	0	0	0	0	0	0	0 (	0 0	)	0
Oct 16	@ Was		S	3	2	1	0.0	0.0	NA	NA	0	0	0	0 0	0	0	0	Dec 29	Hou	W	S	9	8	1	0.0	0.0	0	0	0	0	0	0	0 (	0 0	) (	0_
Oct 30	Dal	W	S	1	0	1	0.0	0.0	NA	NA	0	0	0	0 0	0	0	0	Totals		7-9	12/12	98	67	31	1.0	0.0	1	1	0	0	0	0	2 1	1 0	)	0
Nov 7	Chi	L	S	3	2	1	0.0	0.0	NA	NA	0	0	0	0 0	0	0	0																			

					MO	ISE I	FOK	OU'!	S NF	L ST	ATI:	STIC	S						
REGU	LAR SEASON			TAC	KLES						INT	ERCE	PTIOI	NS		FUN	/BLES	S	
Year	Team	GP	GS	Tot	Solo	Asst	Sk	Yds	QBP	TFL	No	Yds	Lg	TD	PD	FF	FR	Yds	SpT
2009	Philadelphia	16	4	30	18	12	0.0	0.0	1	1	0	0	-	0	1	0	0	0	20
2010	Philadelphia	16	11	41	33	8	1.0	18.0	4	2	0	0	-	0	1	2	0	0	19
2011	Philadelphia	11	7	27	15	12	0.0	0.0	1	2	0	0	-	0	2	0	0	0	10
2012	Indianapolis	16	1	46	34	12	1.0	6.0	NA	NA	0	0	-	0	2	1	0	0	5
2013	Tennessee	12	12	98	67	31	1.0	0.0	1	1	0	0	0	0	0	2	1	0	0
NFL T	otals	71	35	242	167	75	3.0	24.0	7	6	0	0	0	0	6	5	1	0	54

PLAY	OFFS			TAC	KLES						INT	ERCE	PTIO	NS		FUN	/IBLE	S	
Year	Team	GP	GS	Tot	Solo	Asst	Sk	Yds	QBP	TFL	No	Yds	Lg	TD	PD	FF	FR	Yds	SpT
2009	Philadelphia	1	1	3	2	1	0.0	0.0	0	0	0	0	-	0	0	0	0	0	0
2010	Philadelphia	1	1	6	3	3	0.0	0.0	0	1	0	0	-	0	0	0	0	0	1
2012	Indianapolis	1	0	2	2	0	0.0	0.0	NA	NA	0	0	-	0	1	0	0	0	0
NFL T	otals	3	2	11	7	4	0.0	0.0	0	1	0	0	-	0	1	0	0	0	1

### Single-Game Highs

Tackles - 14 at Denver (12/8/13)

Sacks - 1 (Three times, last at Seattle, 10/13/13)


Forced Fumble - 2 at Seattle (10/13/13) Fumble Recovery - 1 at Pittsburgh (9/8/13)

Special Teams Tackles - 4 at N.Y. Giants (12/19/10)

### **Additional Statistics**

Special Teams Forced Fumbles - 1 (2010) Special Teams Fumble Recoveries - 2 (2009)





# **ZAVIAR GOODEN**

LINEBACKER • 6'1" • 231 lbs • COLLĒGE: MISSOURI ACQUIRED: 3RD ROUND - 2013 • NFL EXP. (NFL/TITANS): 2/2 HOMETOWN: PFLUGERVILLE, TEXAS

GAMES PLAYED/GAMES STARTED: 9/1 (PLAYOFFS: 0/0)



PRO: The Titans acquired former Missouri Tigers linebacker Zaviar Gooden in the third round of the 2013 NFL Draft. Gooden's tremendous speed—his 4.47-second 40-yard dash was the fastest among linebackers at the 2013 NFL Combine—gives him an advantage in chasing ball carriers and receivers from sideline to sideline. Gooden shifts to inside linebacker in the Titans' new defensive alignment and will continue to make an impact on special teams coverage units.

#### **CAREER HIGHLIGHTS:**

- In 2013, Gooden posted seven tackles on defense and seven stops on special teams in his first NFL campaign.
- As a senior at Missouri, Gooden was named a team captain and registered 61 tackles, two fumble recoveries and an interception for a touchdown.
- As a sophomore, Gooden set career highs in tackles (85), tackles for loss (7.5), passes defensed (five) and sacks (three).
- Gooden's fourth-quarter interception on Oct. 23, 2010 helped seal a victory against the third-ranked Oklahoma Sooners.

#### **TITANS TIDBITS:**

- At the 2013 NFL Scouting Combine, Gooden showed his speed and athleticism by posting a 4.47-second 40-yard dash, the top time among his class of linebackers. When the Titans drafted him, it marked the second time in as many years they selected the fastest linebacker available in the draft. Their 2012 second-rounder, Zach Brown, led his group with a 4.44-second 40-yard dash.
- His father, Maury, who works for UPS in Pflugerville, Texas, took a second job to afford the trips to Missouri to watch his son play.
- Gooden began his career at Missouri as a safety. Initially reluctant to switch, he moved to linebacker after his 2008 redshirt season and by 2010 was thriving as a 13-game starter.

#### **CAREER TRANSACTIONS:**

 The Pflugerville, Texas, native was selected by the Titans in the third round (97th overall) of the 2013 NFL Draft.

#### **SEASON RECAPS:**

**2013 (9/1):** As a rookie, played in nine games with one start at linebacker. Collected seven tackles on defense and seven stops on special teams. Was inactive for seven games. Led or tied for the team lead in special teams tackles twice in 2013 (at STL, at DEN).

- Against N.Y. Jets (9/29), made his NFL debut as a reserve on special teams.
- Against Kansas City (10/6), recorded a special teams tackle on coverage units.
- At St. Louis (11/3), tied for the team lead with two special teams tackles on coverage units. Stonewalled Tavon Austin for a five-yard loss on a punt return in the first quarter.
- At Oakland (11/24), posted a special teams tackle on coverage units.
- At Denver (12/8), made his first career NFL start and totaled a solo tackle on defense. Tied for the team lead with two special teams stops.
- Against Arizona (12/15), saw significant action as a reserve at linebacker and compiled a career-high six tackles. Notched a special teams tackle.

#### **COLLEGE:**

 Played in 49 games at Missouri, including 36 starts at weakside outside linebacker. Recorded 256 tackles with four sacks, 20.5 stops for losses, 11 passes defensed, five interceptions, two forced fumbles, five fumble recoveries and a blocked kick.

- As a senior (2012), served as a team captain in his final season. Started 10 games at outside linebacker and finished seventh on the team with 61 tackles (36 solos). He added four tackles for loss, two fumble recoveries and an interception for a touchdown.
- As a junior (2011), started all 13 games, ranking third on the squad with 80 tackles (54 solos), adding a three-yard sack and six stops for losses of 23 yards. Batted away four passes and intercepted two others.
- As a sophomore (2010), led the team with 85 tackles (50 solos) in his first year as a starter. Delivered three sacks and 7.5 stops behind the line of scrimmage. Also caused a fumble and recovered two others. Gained 10 yards on two interceptions and deflected five additional passes. Named All-Big 12 Conference honorable mention by the league's coaches after the season.
- As a redshirt freshman (2009), received first-team Academic All-Big 12 Conference honors. Appeared in all 13 games as a reserve, finishing with 30 tackles (27 solos), including three tackles for loss. Recovered and caused a fumble and also deflected a pass.
- Redshirted as a safety in 2008.
- Graduated in December 2012 with a degree in business management from Missouri.

- Single, and resides in Pflugerville, Texas.
- Attended Pflugerville (Texas) High School, where as a senior he rushed for 1,128 yards and nine touchdowns, intercepted a pair of passes, and had a fumble recovery while guiding the team to a 12-4 record and a secondplace finish in the Class 5A ranks. Selected the district's 2007 All-Purpose Player of the Year. Rivals.com rated him the 32nd-best safety in the nation and regarded him as the 56th-best player in the state of Texas.
- As a high school junior, started on both sides of the ball. The All-District first-team safety posted 61 tackles with two interceptions. Also named second-team All-District as a running back with 800 yards and 10 touchdowns on the ground.
- Earned a starting job on defense as a sophomore, responding with 50 tackles, two interceptions and a forced fumble.
- Also spent four years on the track team in high school, competing in the 200-meter, long jump, 4x100 relay and 4x400 relay.
- Enjoys bow bunting and playing dominoes.
- Aspires to do mission work in Senegal.
- List of favorites: (movie) "Remember the Titans"; (TV show) "The Fresh Prince of Bel-Air"; (actor) Martin Lawrence; (music artists) The Temptations; (school subject) math; (car) Bugatti; (books) "The Art of War" by Sun Tzu and the Bible; (video game) NCAA Football; (food) soul food; and (athlete as a child) Barry Sanders.
- Born Zaviar Raynal Gooden on Aug. 31,1990 in Austin, Texas.

2013 Ter	nessee 1	Titans																	Nov 10	Jax	L	р	0	0	0	0.0	0.0	0	0	0	0	0	0	0	0	0	(
Date	Орр	W/L	P/S	Tot S	olo A	sst	Sk	- Yds	QBP	TFL	Int-	Yds	-TD	PD	FF	FR-	Yds \$	SpT	Nov 14	Ind	L	ΙÀ															
Sept 8	@ Pit	W	IA																Nov 24	@ Oak	W	р	0	0	0	0.0	0.0	0	0	0	0	0	0	0	0	0	1
Sept 15	@ Hou	L	IA																Dec 1	@ Ind	L	p	0	0	0	0.0	0.0	0	0	0	0	0	0	0	0	0	(
Sept 22	SD	W	IA																Dec 8	@ Den	L	S	1	1	0	0.0	0.0	0	0	0	0	0	0	0	0	0	2
Sept 29	NYJ	W	р	0	0	0	0.0	0.0	0	0	0	0	0	0	0	0	0	0	Dec 15	Ari	L	р	6	3	3	0.0	0.0	0	0	0	0	0	0	0	0	0	1
Oct 6	KC	L	р	0	0	0	0.0	0.0	0	0	0	0	0	0	0	0	0	1	Dec 22	@ Jax	W	ΙÀ															
Oct 13	@ Sea	L	ΙÀ																Dec 29	Hou	W	р	0	0	0	0.0	0.0	0	0	0	0	0	0	0	0	0	(
Oct 20	SF	L	IA																Totals		7-9	9/1	7	4	3	0.0	0.0	0	0	0	0	0	0	0	0	0	7
Nov 3	@ StL	W	р	0	0	0	0.0	0.0	0	0	0	0	0	0	0	0	0	2																			

DECLUAR SEASON					AR (		DEN	13 N	IFL S				10		FUN	IDI E		
REGULAR SEASON	0.0			KLES		01	V 1.	000	<b>TE</b> :		ERCE			-		IBLE	_	O T
<u>Year Team</u>	· · · · · · · · · · · · · · · · · · ·																	
013 Tennessee 9 1 7 4 3 0.0 0.0 0 0 0 0 0 0 0 0 7																		
NFL Totals	9	1	7	4	3	0.0	0.0	0	0	0	0	0	0	0	0	0	0	7
Single-Game Highs																		





### SHONN GREENE

RUNNING BACK • 5'11" • 233 lbs • COLLEGE: IOWA ACQUIRED: UNRESTRICTED FREE AGENT (NYJ) - 2013 NFL EXP. (NFL/TITANS): 6/2 • HOMETOWN: SICKLERVILLE, N.J. GAMES PLAYED/GAMES STARTED: 72/31 (PLAYOFFS: 6/0)



PRO: The Titans identified Shonn Greene in 2013 as a priority early in free agency to serve as a between-the-tackles rusher in the Titans' backfield. The 5-foot-11-inch, 233-pounder is a compact, powerful runner who now helps lead the team's talented and versatile stable of running backs. In his first season in Tennessee, he was limited by injuries but managed 295 yards and four touchdowns on 77 carries. The six-year veteran put up back-to-back 1,000-yard rushing seasons with the N.Y. Jets and scored 14 total touchdowns over his last two years (2011-2012) there. The former lowa Hawkeye excels in short-yardage situations. When the Jets faced third-and-two or shorter in 2012, Greene gained first downs on an NFL-best 11 of 11 attempts and on second-and-two or shorter, he was 12 of 15.

#### **CAREER HIGHLIGHTS:**

- In 2012, Greene set a career-high with 1,063 rushing yards, marking his second-consecutive season over 1,000 yards.
- In 2011, Greene started a career-high 15 games and registered the first 1,000-yard season of his career, carrying 253 times for 1,054 yards and six touchdowns
- Greene scored three rushing touchdowns in his Jets postseason career, tying Curtis Martin and Freeman McNeil for the most in Jets history. His 502 rushing yards in the postseason rank behind only McNeil (632) and Martin (528) for most in Jets postseason history.
- Greene collected 263 rushing yards in his first two postseason games, the second-most rushing yards a rookie runner has ever amassed, trailing only Duane Thomas (Dallas), who posted 278 yards in his first two contests as a rookie in 1970.

#### TITANS TIDBITS:

- Greene was raised by his grandmother, Cheryl Greene. He has a big heart with "Cheryl" tattooed in the middle of it on his neck.
- Greene took a job assembling furniture at McGregor's while taking classes at Kirkwood Community College in Iowa City.

#### CAREER TRANSACTIONS:

- The Sicklerville, N.J., native was selected by the N.Y. Jets in the third round (65th overall) the 2009 NFL Draft.
- Signed by the Titans as an unrestricted free agent on March 14, 2013.

#### **SEASON RECAPS:**

**2013 (11/0 - Tennessee):** Saw action as a reserve running back in 11 games in his first season with the Titans, missing five contests due to injury. Carried the ball 77 times for 295 yards with four touchdowns. Caught six passes for 39 yards. Led or tied for the team lead in rushing yards twice in 2013 (at DEN, at JAX).

- At Pittsburgh (9/8), saw action as a reserve at running back in his Titans debut and carried the ball four times for 18 yards before leaving the game in the second quarter with an injury.
- At St. Louis (11/3), rushed nine times for 38 yards and a touchdown.
   Gave the Titans an early 7-0 lead with a five-yard touchdown plunge off left tackle with 11:53 left to play in the opening stanza. Hauled in a 28-yard reception out of the backfield on a third-and-one screen pass in the second quarter.
- Against Jacksonville (11/10), carried the ball nine times for 22 yards. Caught three passes for 10 yards. Kept the Titans' second scoring drive alive with a two-yard plunge on third-and-one in the third stanza.
- At Indianapolis (12/1), played as a reserve and carried the ball 10 times for 39 yards.
- At Denver (12/8), tied for the team lead with 46 rushing yards on nine

carries with two touchdowns. Got the Titans on the scoreboard with a oneyard touchdown plunge in the first quarter. Extended the Titans' lead to 21-10 with a 28-yard touchdown jaunt off left tackle in the second quarter.

• At Jacksonville (12/22), led the team with 91 rushing yards on 19 carries with a touchdown. Extended the Titans' scoring drive in the second quarter with a four-yard run on fourth-and-one. Set up the Titans' first touchdown with a 29-yard rumble to the Jaguars' five-yard line in the third quarter. Cut the Jaguars' lead to 16-13 with a one-yard touchdown in the third quarter.

**2012** (16/14 – N.Y. Jets): Rushed for a career-high 1,063 yards on 276 carries, breaking the 1,000 yard mark for the second-consecutive season. Established a new career best with eight rushing touchdowns. Hauled in 19 receptions for 151 yards.

- At Buffalo (9/9), carried a then career-high 27 times for 94 yards and a touchdown marking the most successful opening day game of his career. In the second half, recorded 16 rushes for 52 allowing the Jets to run the clock out after having a 27-7 halftime lead.
- Against Indianapolis (10/14), posted career highs with 161 yards rushing and 32 carries and matched his career best with three rushing touchdowns. His 161 yards rushing were the most by a Jet since Thomas Jones ran for 210 yards against Buffalo (10/18/09).
- At New England (10/21), recorded a touchdown for the second-consecutive game and for the third-consecutive game in Foxborough. Finished with six receptions, one shy of his career best set at Oakland (09/25/11).
- Against Arizona (12/2), rushed for the second 100-yard game (104 yards) of the season, eighth of his career, as the Jets improved to 8-0 in games where he rushes for 100 yards or more.
- Against San Diego (12/23), set career-high for touchdowns in a season (8) when he scored on a pair of one-yard runs in the first quarter.

2011 (16/15 – N.Y. Jets): Established then career-highs in every offensive category as he earned the starting role at running back. Carried the ball 253 times for 1,054 yards and six touchdowns. Compiled a career-best 30 catches for 211 yards.

- At Oakland (9/25), made his third start of the season, establishing a career-best as he led the club in receptions for the first time, collecting seven passes for 47 yards. Combined for 106 total yards, his first game of 100-or-more total yards since he gained 117 yards on the ground at Buffalo (10/03/10).
- Against San Diego (10/23), recorded the first 100-yard rushing game of 2011, when he tallied 112 yards on 20 carries (5.6 avg.).
- At Washington (12/4), set a single-game high with three rushing touchdowns. It was his first multiple touchdown game in the regular season since his rookie season when he rushed for two scores at Oakland (10/25/09). Finished the game with 22 carries for 88 yards and the three rushing touchdowns, also registered three receptions for 26 yards.
- Against Kansas City (12/11), recorded his sixth touchdown and second 100-yard effort of the season when he rushed for 129 yards and a score on 24 carries (5.4 avg.) in the Jets 37-10 victory.

**2010** (15/2, 3/0 - N.Y. Jets): Appeared in the first 15 games, starting the first two games of his career in the season's first two games. Rushed 185 times for 766 yards and two touchdowns. Hauled in 16 receptions for 120 yards. Played in all three postseason games, finishing with 198 yards on 45 carries (4.4 avg.) and one touchdown and caught one pass for nine yards. Was inactive for the season finale as he was rested for the postseason.

• Against Baltimore (9/13), made the first start of his career as he gained

18 yards on five carries. Added his first regular-season reception when he caught a Mark Sanchez pass for nine yards.

- At Buffalo (10/3), registered the second 100-yard rushing performance of his career in the regular season when he ran 22 times for 117 yards. Combined with LaDainian Tomlinson to become the first Jets running backs to both surpass 100 yards rushing in a game since both he and Thomas Jones accomplished the feat at Oakland (10/25/09).
- Against Minnesota (10/11), increased the Jets lead to 22-13 with his 23-yard touchdown run with 4:30 remaining in the fourth quarter. Finished the game with 57 yards on 10 carries.
- At Chicago (12/26), led the club with 70 yards rushing on 12 carries, scoring on a three-yard run in the second quarter.
- At New England (1/16), ran 17 times for 76 yards (4.5 avg.) and caught one pass for nine yards in the Divisional Playoff. Scored on a 16-yard touchdown run with 1:41 to play in the fourth quarter to put the Jets ahead 28-14.

2009 (14/0, 3/0 – N.Y. Jets): Was the second-leading rusher on the NFL's top ranked rushing offense after finishing his rookie season with 540 yards on 108 carries (5.0 avg.). Played in 14 games in his rookie season and three more in the postseason. Rushed for 304 yards and two touchdowns on 54 postseason carries (5.6 avg.). Registered 100-yard rushing games in each of the Jets first two postseason wins.

- At New Orleans (10/4), saw his first NFL carry when he ran for nine yards in the second quarter. Finished the game with four carries for 23 yards.
- At Oakland (10/25), saw his first extended action after an injury to Leon Washington in the first quarter. Finished the game with 19 carries for 144 yards and his first two NFL touchdowns, earning a game ball for his performance. Scored on runs of eight and 33 yards, the latter the longest play of his rookie regular season.
- At Indianapolis (12/27), received a game ball after a performance that saw him gain 95 yards on 16 carries. His 21-yard rush in the second quarter led to the Jets first points of the game.
- At Cincinnati (1/9), made his postseason debut and received a game ball after he carried 21 times for 135 yards and touchdown in the win.
   Registered the then-longest scoring play of his career and the then-longest scoring run in Jets postseason history when he tied up the game, 7-7, on a 39-yard touchdown run.
- At San Diego (1/17), racked up over 100 yards rushing for the second consecutive week as he amassed 128 yards on 23 carries in the win. Put the Jets ahead to stay when he raced 53 yards for a touchdown with 7:17 left in the game. The 53-yard touchdown eclipsed his own mark, set the week prior, for the longest scoring run in Jets postseason history.
- At Indianapolis (1/24), totaled 41 yards rushing on 10 carries before an injury in the third quarter sidelined him for the remainder of the AFC Championship Game.

#### COLLEGE:

- Played in 33 career games with 13 starts at lowa and rushed for 2,228 yards (5.9 avg.) and 22 touchdowns. Added 72 yards on 11 receptions and 114 yards on six kickoff returns.
- As a senior (2008), set the school record with 1,850 yards rushing and 20 touchdowns, becoming Iowa's first consensus All-American running back since Nile Kinnick in 1939.
- In 2008, was named Big Ten Offensive Player of the Year and was the recipient of the Doak Walker Award, given to the nation's top running back. Also named the team's offensive captain and offensive MVP, while being named a semifinalist for the Maxwell Award, given to the nation's top player.
- Rushed for more than 100 yards in every game (13) in 2008, a Big Ten record, and was the third player at lowa to rush for more than 200 yards twice in a season (217 vs. Wisconsin, 211 vs. Purdue).

- Prepped at Milford Academy (Conn.) in 2004, rushing for 1,274 yards.
- Attended Winslow Township (N.J.) High School and played running back and linebacker. Gained 1,378 yards rushing and 16 touchdowns as a senior and rushed for 1,267 yards and 18 touchdowns as a junior. Registered 191 tackles with one interception during his career.
- Named first-team all-conference and second-team all-state choice as a senior. The previous year, awarded all-state, All-South Jersey and allconference honors.
- Born Shonn Greene on Aug. 21, 1985 in Sicklerville, N.J.

	SH	HONN GREENE'S	<b>GAME-BY</b>	/-GAME		
2009 N.Y. Jets	RUSHING	RECEIVING I	Oct 9 @ NE	L S 21 83	4.0 9 1	2 9 4.5 5 0
Date Opp W/L P/S	Att Yds Avg Lg TD			W S 21 74		1 3 3.0 3 0
Sept 13 @ Hou W IA		0	Oct 23 SD	W p 20 112	5.6 24 0	1 5 5.0 5 0
Sept 20 NE W DNP		N	Nov 6 @ Buf	W S 19 76	4.0 10 0	0 0 - 0 0
Sept 27 Ten W p		I .	Nov 13 NE	L S 13 61	4.7 8 0	2 14 7.0 7 0
Oct 4 @ NO L p				L S 3 10	3.3 5 0	1 4 4.0 4 0
Oct 12 @ Mia L p				W S 13 78		3 12 4.0 7 0
Oct 18 Buf L p				W S 22 88		3 26 8.7 10 0
10/25 @ Oak W p				W S 24 129		3 58 19.3 36 0
Nov 1 Mia L p Nov 15 Jax L p				L S 18 73	4.1 13 0	1 0 0.0 0 0
Nov 15 Jax L p Nov 22 @ NE L p			Dec 24 NYG Jan 1 @ Mia	L S 14 58 L S 14 55		3 20 6.7 8 0 0 0 - 0 0
Nov 29 Car W p		·   · · ·   •		8-8 16/15 253 1,054	4.2 31 6 3	
Dec 3 @ Buf W p		0 0 - 0 0	Totals	0-0 10/13 233 1,034	4.2 31 0   3	00 211 7.0 30 0
Dec 13 @ TB W p		·   · · ·	2012 N.Y. Jets	F	RUSHING	RECEIVING
Dec 20 Atl L p				N/L P/S Att Yds	Avg Lg TD N	
Dec 27 @ Ind W p	16 95 5.9 21 0	0 0 0 - 0 0 s	Sept 9 Buf	W S 27 94		0 0 - 0 0
Jan 3 Cin W p		0 0 0 - 0 0 S		L S 11 23	2.1 9 0	0 0 - 0 0
Totals 9-7 14/0	108 540 5.0 33t 2	I .		W S 19 40		2 9 4.5 6 0
Playoffs				L p 11 34		0 0 - 0 0
Jan 9 @ Cin W p	21 135 6.4 39t 1	_		L S 8 26	0.0 .= 0	1 19 19.0 19 0
Jan 17 @ SD W p	20 120 010 001			W S 32 161		0 0 - 0 0
Jan 24 @ Ind L p			Oct 21 @ NE	L S 16 54		6 34 5.7 12 0
Totals 2-1 3/0	54 304 5.6 53t 2	-		L S 15 77 L S 15 58		2 29 14.5 21 0 1 5 5.0 9 0
2010 N.Y. Jets	RUSHING			L S 15 58 W S 18 64		1 5 5.0 9 0 0 0 - 0 0
Date Opp W/L P/S	Att Yds Avg Lg TE			L S 14 71		1 9 9.0 9 0
Sept 13 Bal L S	J J	J J		W p 24 104		0 0 - 0 0
Sept 19 NE W S				W S 20 77		0 0 - 0 0
Sept 26 @ Mia W p	10 36 3.6 9 0	0 0 - 0 0 0	Dec 17 @ Ten	L S 13 68	5.2 16 0	2 1 0.5 1 0
Oct 3 @ Buf W p	22 117 5.3 17 (	0 0 - 0 0 0	Dec 23 SD	L S 14 38	2.7 12 2	2 42 21.0 30 0
Oct 11 Min W p	10 57 5.7 23t	1 0 0 - 0 0 🔯	Dec 30 @ Buf	L S 19 74	3.9 13 0	2 3 1.5 3 0
Oct 17 @ Den W p		_ I	Totals 6	i-10 16/14 276 1,063	3.9 36 8 1	9 151 7.9 30 0
Oct 31 GB L p		0 1 10 10.0 10 0		_		
Nov 7 @ Det W p			2013 Tennessee		RUSHING	RECEIVING
Nov 14 @ Cle W p				N/L P/S Att Yds	Avg Lg TD N	
Nov 21 Hou W p Nov 25 Cin W p		I .	'	W p 4 18	4.5 5 0	0 0 - 0 0
Nov 25 Cin W p Dec 4 @ NE L p		0   1 11 1110 11 0   0		L IA W IA		
Dec 12 Mia L p				W IA		
Dec 19 @ Pit W p		_	2.11	L IA		
Dec 26 @ Chi L p			Oct 13 @ Sea	L IA		
Jan 2 Buf W IA			Oct 20 SF	L p 1 2	2.0 2 0	0 0 - 0 0
Totals 11-5 15/2	185 766 4.1 23t 2			W p 9 38		1 28 28.0 28 0
Playoffs			Nov 10 Jax	L p 9 22	2.4 6 0	3 10 3.3 7 0
Jan 8 @ Ind W p		I .	Nov 14 Ind	L p 3 10		0 0 - 0 0
Jan 16 @ NE W p		I .		W p 4 15		0 0 - 0 0
Jan 23 @ Pit L p			Dec 1 @ Ind	L p 10 39	3.9 8 0	1 1 1.0 1 0
Totals 2-1 3/0	45 198 4.4 23 1	•	Dec 8 @ Den	L p 9 46		0 0 - 0 0
2011 N.Y. Jets	RUSHING		Dec 15 Ari	L p 3 4		0 0 - 0 0
Date Opp W/L P/S	Att Yds Avg Lg TE			W p 19 91 W p 6 10		1 0 0.0 0 0 0 0 0 0 0 0 0 0 0 0 0 0 0 0
Sept 11 Dal W S	•			7-9 11/0 77 295		6 39 6.5 28 0
Sept 18 Jax W S		1 2 6 3.0 5 0	i otalo I	10 11/0 11 255	J.U 2J 4	0 00 0.0 EU U
Sept 25 @ Oak L S		0 7 47 6.7 15 0				
Oct 2 @ Bal L S		0 0 0 - 0 0				
		•				
			the state of the s			the state of the s

				SHO	NN GR	REENE	'S NF	L STAT	ISTIC	5				
REGU	LAR SEASON				RUSI	HING				RECE	IVING			
Year	Team	GP	GS	Att	Yds	Avg	Lg	TD	No	Yds	Avg	Lg	TD	
2009	N.Y. Jets	14	0	108	540	5.0	33t	2	0	0	-	0	0	
2010	N.Y. Jets	15	2	185	766	4.1	23t	2	16	120	7.5	15	0	
2011	N.Y. Jets	16	15	253	1,054	4.2	31	6	30	211	7.0	36	0	
2012	N.Y. Jets	16	14	276	1,063	3.9	36	8	19	151	7.9	30	0	
2013	Tennessee	11	0	77	295	3.8	29	4	6	39	6.5	28	0	
NFL T	otals	72	31	899	3,718	4.1	36	22	71	521	7.3	36	0	
PLAY	OFFS				RUS	HING				RECE	IVING			
Year	Team	GP	GS	Att	Yds	Avg	Lg	TD	No	Yds	Avg	Lg	TD	
2009	N.Y. Jets	3	0	54	304	5.6	53t	2	1	4	4.0	4	0	
2010	N.Y. Jets	3	0	45	198	4.4	23	1	1	9	9.0	9	0	
Playof	f Totals	6	0	99	502	5.1	53t	3	2	13	6.5	9	0	

#### **Single-Game Highs**

Rushing Attempts - 32 vs. Indianapolis (10/14/12) Rushing Yards - 161 vs. Indianapolis (10/14/12)

Long Rush - 36 vs. Miami (10/28/12)

Rushing Touchdowns - 3 (Twice, last vs. Indianapolis 10/14/12)

Receptions - 7 at Oakland (9/25/11)

Receiving Yards - 58 vs. Kansas City (12/11/11)

Long Reception - 36 vs. Kansas City (12/11/11)

#### **Playoff Single-Game Highs**

Rushing Attempts - 23 at San Diego (1/17/10)

Rushing Yards - 135 at Cincinnati (1/9/10)

Long Rush - 53 at San Diego (1/17/10)

Rushing Touchdowns - 1 (Three times, last at New England 1/16/11)

Receptions - 1 (Twice, last at New England 1/16/11)

Receiving Yards - 9 at New England (1/16/11)

Long Reception - 9 at New England (1/16/11)

#### **100-Yard Rushing Games**

Regular Season - 6 (last vs. Arizona 12/2/12) Playoffs - 2 (last at San Diego 1/17/10)





### MICHAEL GRIFFIN

SAFETY • 6'0" • 215 lbs • COLLEGE: TEXAS

ACQUIRED: 1ST ROUND - 2007 • NFL EXP. (NFL/TITANS): 8/8

HOMETOWN: AUSTIN, TEXAS

GAMES PLAYED/GAMES STARTED: 110/103 (PLAYOFFS: 2/2)



**PRO BOWLS** 





PRO: Safety Michael Griffin, a two-time Pro Bowl selection, displays great range and playmaking ability in the secondary. Throughout his career, the Titans' 2007 first-round pick has shown an uncanny knack for being around the football and making big plays on defense and special teams. Griffin's 22 interceptions from 2007 through 2013 put him in a tie for 12th place in franchise history and fifth place among safeties. He also has been highly durable, missing only two total games in his first seven seasons.

#### **CAREER HIGHLIGHTS:**

- In 2013, Griffin's consecutive games streak came to an end at 103 games due to a quad injury.
- In 2012, Griffin tied for the team lead with four interceptions and ranked second on the squad with 103 tackles.
- By tying Jason McCourty for the team lead in 2012 with four interceptions, Griffin recorded his fourth career season to lead the squad or tie for the team lead. He joined Darryl Lewis (five times) and Samari Rolle (four) as the only players in franchise history to accomplish the feat at least four times. Griffin moved into a tie with Gregg Bingham for 13th place in franchise history with his 21st career interception.
- In 2010, Griffin was named to his second Pro Bowl after leading the team with four interceptions and finishing second on the squad with a career-high 153 tackles.
- Griffin's streak of four consecutive games in 2010 with an interception tied for the second-longest streak in franchise history, trailing only Pete Jaquess' record of five games. The streak earned Griffin the October AFC Defensive Player of the Month Award.
- Griffin was named to his first Pro Bowl in 2008 after finishing tied for second in the NFL with a team-high seven interceptions.
- In 2007, Griffin began his rookie campaign as a cornerback before shifting back to his collegiate position of safety midway through the season. His three interceptions were the most by a Titans/Oilers rookie safety since Bubba McDowell recorded four in 1989.

#### **TITANS TIDBITS:**

- Griffin grew up playing football with his fraternal twin brother, Marcus, as a teammate. Both attended the University of Texas with Marcus redshirting his first season while Michael played immediately.
- Griffin returned to the University of Texas during the 2008 offseason to pursue his college degree in youth and community studies.
- Griffin is the product of two military parents. His father, Ronald, served more than 20 years with the U.S. Air Force, while his mother, Mae, was in the U.S. Navy for more than two decades. The couple met while serving in Korea and were later married and had twin sons, Michael and Marcus.

#### **CAREER TRANSACTIONS:**

 The Austin, Texas, native was selected by the Titans in the first round (19th overall) of the 2007 NFL Draft.

#### **SEASON RECAPS:**

**2013** (14/14): Started 14 games at safety and ranked third on the team with 106 tackles. Registered an interception, a stop for loss, five passes defensed, two forced fumbles and a fumble recovery. Posted three special teams tackles. Was inactive for one contest and suspended by the league for one game. Led the team in tackles once in 2013 (vs. SD). Tied for the team lead in special teams tackles once in 2013 (vs. SD). Played in his 100th career regular season game against N.Y. Jets (9/29/13). Was inactive for the first time in his career at St. Louis (11/3/13), ending his streak of 103 consecutive games played.

· Against San Diego (9/22), led the team with a season-high 12 tackles.

Stuffed Ronnie Brown for no gain on a goal line rush up the middle in the third quarter.

- Against N.Y. Jets (9/29), started at safety in his 100th career regular season game and posted five tackles, including a stop for loss. Combined with Derrick Morgan to stonewall Alex Green for a two-yard loss on a fourthand-one toss in the fourth quarter.
- Against Kansas City (10/6), forced a Jamaal Charles fumble that was recovered by Coty Sensabaugh in the second quarter.
- At Seattle (10/13), tallied nine tackles, a forced fumble and a fumble recovery. Forced a Chris Maragos fumble that Jason McCourty recovered and returned 77 yards for a touchdown on a botched field goal attempt on the final play of the second quarter. Recovered a Sidney Rice fumble that was forced by Moise Fokou at the Titans' 46-yard line in the third quarter.
- At Denver (12/8), totaled 11 tackles.
- Against Houston (12/29), totaled seven tackles and an interception.
   Sealed the Titans victory by intercepting a pass intended for Keshawn Martin late in the fourth quarter.

**2012** (16/16): Started all 16 games at safety and tied for the team lead with four interceptions. Finished second on the team with 103 tackles. Also posted two tackles for loss, two forced fumbles and a sack. Led or tied for the team lead in tackles three times (at SD, vs. IND, vs. NYJ). Tied for the team lead in passes defensed once (vs. NYJ). Registered a career-best 18 tackles at San Diego (9/16/12).

- At San Diego (9/16), led the team with a career-high 18 tackles, including a stop for loss and a forced fumble. Teamed with Scott Solomon to stop Jackie Battle for a two-yard loss on a rush in the fourth quarter.
- Against Indianapolis (10/28), tied for the team lead with 11 tackles, including an interception, a forced fumblle and a blocked field goal. Forced a Dwayne Allen fumble that rolled out of bounds in the first quarter. Burst through the line and blocked an Adam Vinatieri field goal that was then returned 42 yards by Jordan Babineaux on the final play of the first half. Intercepted a deep pass intended for Reggie Wayne in the end zone at the start of the third quarter.
- At Jacksonville (11/25), collected seven tackles, including a sack. Halted a Jaguars' drive and knocked them out of field goal range by sacking Chad Henne for an eight-yard loss on third-and-six early in the fourth quarter.
- At Indianapolis (12/9), tallied six tackles, including a stop for loss and a pass defensed. Stuffed Vick Ballard for a one-yard loss on a rush off left end in the first quarter.
- Against N.Y. Jets (12/17), tied for the team lead with eight tackles. Tied a
  career-best with two interceptions. Intercepted a Mark Sanchez deep pass
  intended for Braylon Edwards in the final stanza. Stepped in front of and
  picked off a Sanchez pass intended for Jeff Cumberland at the goal line late
  in the fourth quarter.
- Against Jacksonville (12/30), recorded three tackles and an interception.
   Picked off a deep pass intended for Justin Blackmon and returned it 33 yards.

**2011 (16/16):** Started all 16 games at safety and tied for the team lead with two interceptions. Ranked third on the squad with 96 tackles and added one quarterback pressure, two tackles for loss, six passes defensed and one forced fumble. Led or tied for the team lead in tackles twice (vs. BAL, at HST). Tied for the team lead in passes defensed once (vs. IND).

- At Jacksonville (9/11), posted six tackles and stuffed Mike Thomas for a one-yard loss on a third-and-two play in the fourth quarter.
- Against Baltimore (9/18), tied for the team lead with five tackles, including a stop for loss and a pass defensed. Stuffed Ray Rice for a two-yard loss on a rush up the middle in the first quarter. Broke up a deep pass over the

middle intended for Anguan Boldin in the fourth quarter.

- At Cleveland (10/2), collected six tackles. Ended a Browns' drive by stopping Armond Smith for no gain on a fourth-and-one flip play in the second quarter.
- Against Indianapolis (10/30), posted four tackles, an interception and two passes defensed. Hauled in a tipped pass by Jason McCourty for an interception along the sideline in the second quarter. Ended a Colts' drive by knocking down a fourth-and-three pass intended for Dallas Clark late in the fourth quarter.
- At Buffalo (12/4), tallied five tackles and a forced fumble. Forced a C.J.
   Spiller fumble but the loose ball was recovered by Spiller in the end zone for a touchdown.
- Against New Orleans (12/11), recorded eight tackles, including a stop for loss. Shot through potential blockers and stuffed Pierre Thomas for a three-yard loss on a short pass in the left flat in the third quarter.
- Against Jacksonville (12/24), totaled four tackles and interception. Ended a Jaguars' scoring chance by intercepting a pass in the end zone that was tipped by Jason McCourty in the fourth quarter.
- At Houston (1/1), led the team with 11 tackles.

2010 (16/16): Named to the Pro Bowl and selected Associated Press second team All-Pro. Started all 16 games at safety and tied for sixth in the AFC with a team-high four interceptions. Finished second on the team with 153 tackles and 14 passes defensed. Led or tied for the team lead in tackles six times (vs. OAK, at NYG, at SD, at MIA, vs. WAS, vs. HST). Led or tied for the team lead in passes defensed four times (vs. PIT, vs. PHI, vs. JAX, vs. HST). Named AFC Defensive Player of the Month for October after leading the AFC and ranking second in the NFL with four interceptions.

- Against Oakland (9/12), led the team with 11 tackles. Recovered a
  fumble that was caused by a Jacob Ford strip-sack in the first quarter.
   Broke up a potential touchdown pass to Louis Murphy in the end zone late
  in the second quarter.
- At N.Y. Giants (9/26), led the team with 15 tackles and a forced fumble.
   Caught and downed a Brett Kern 37-yard punt at the Giants' one-yard line, which led to a Titans' safety in the third quarter. Halted a potential Giants' scoring drive by forcing an Ahmad Bradshaw fumble that was recovered by Alterraun Verner at the Titans' five-yard line in the third stanza. Collected a special teams tackle on coverage units.
- Against Denver (10/3), picked off a Kyle Orton pass that was tipped by Will Witherspoon in the fourth quarter.
- At Dallas (10/10), tied for second on the team with 10 tackles. Halted a potential Cowboys' scoring chance with an acrobatic interception of a pass intended for Martellus Bennett in the end zone late in the third quarter.
- At Jacksonville (10/18), picked off a David Garrard pass intended for Tiquan Underwood in the first quarter and returned it 13 yards to the Jaguars' 37-yard line.
- Against Philadelphia (10/24), tallied five tackles and three passes defensed, including an interception in his fourth consecutive game. Intercepted a Kevin Kolb pass intended for Jeremy Maclin and returned it 28 yards to the Eagles' 45-yard line in the second quarter. Became the seventh player in franchise history with an interception in four consecutive games. He also moved into a tie for 19th on the franchise's all-time career interceptions list.
- At San Diego (10/31), led the team with 11 tackles and teamed with Stephen Tulloch to stuff Ryan Mathews for a one-yard loss in the third quarter.
- Against Washington (11/21), led the team with 11 tackles.
- Against Jacksonville (12/5), started at safety and tallied 14 tackles and a pass defensed.
- Against Indianapolis (12/9), started at safety and notched 11 tackles, including a stop for loss. Teamed with Chris Hope to stonewall Donald Brown for a three-yard loss on a rush off right guard in the second quarter.
- Against Houston (12/19), tied for the team lead with nine tackles, including a forced fumble and two passes defensed. Forced an Andre Johnson fumble that was recovered by Johnson along the sideline in the third quarter. Broke up a pass intended for Owen Daniels along the sideline in the fourth quarter. Batted down a pass intended for Jacoby Jones late in the final stanza.
- At Indianapolis (1/2), totaled nine tackles, a pass defensed and a fumble recovery. Broke up a pass intended for Pierre Garcon in the fourth quarter.
   Recovered a Dominic Rhodes fumble that was forced by Sen'Derrick Marks and returned it 20 yards to the Colts' 37-yard line late in the fourth quarter.

**2009** (16/15): Played in all 16 games with 15 starts at safety and finished third on the team with 108 tackles. Posted seven passes defensed, a sack, an interception, two forced fumbles, two fumble recoveries and nine special teams tackles on coverage units. Led or tied for the team lead in tackles four times in 2009, including a career-best 12 stops at Jacksonville (10/4/09). Led or tied for the team lead in special teams tackles twice in 2009. Led or tied for the team lead in passes defensed four times in 2009.

- At Pittsburgh (9/10), posted six solo tackles, a forced fumble and a pass defensed. Led the team with three special teams tackles. With the game tied at 10-10, halted a potential Steelers' scoring opportunity by forcing a Hines Ward fumble that was recovered by Stephen Tulloch at the Titans four-yard line with less than a minute remaining in regulation.
- At Jacksonville (10/4), led the team with a career-high 12 tackles and a fumble recovery. Recovered a David Garrard fumbled snap at the Titans' 12-yard line in the third quarter.
- Against Jacksonville (11/1), collected three tackles and a forced fumble in the Titans' 30-13 victory. Blocked Josh Scobee's extra point attempt following the Jaguars' touchdown in the third quarter. Forced a Marcedes Lewis fumble that was recovered by the Jaguars in the third quarter.
- Against Miami (12/20), posted 11 tackles, an interception, a fumble recovery and two passes defensed in the Titans' 27-24 overtime win. Ended a potential Dolphins' scoring drive by recovering a Ricky Williams' fumble that was caused by Tony Brown at the Titans' 20-yard line early in the second quarter. Helped set up the Titans' winning field goal by intercepting a pass intended for Davone Bess in overtime.

**2008** (16/16, 1/1): Named to the 2008 Pro Bowl after starting all 16 games at free safety and finishing tied for second in the NFL with a team-high seven interceptions. Registered 81 tackles, two tackles for loss, a forced fumble and finished third on the team with 12 passes defensed. Continued to excel on special teams finishing second on the squad with 17 special teams stops. Notched a career-high two interceptions against Houston (9/21/08) and against Pittsburgh (12/21/08). Posted 115 interception return yards against Pittsburgh (12/21/08) which ranks second in franchise history for a single-game total (Miller Farr, 128 yards, at N.Y. Jets, 10/15/67).

- Against Jacksonville (9/7), tied for the team lead with eight tackles in the Titans' 17-10 victory on opening day. Registered his first career sack when he dropped David Garrard for a four-yard loss in the third quarter.
- At Cincinnati (9/14), collected six tackles and an interception in the 24-7 road victory. Intercepted a Carson Palmer pass intended for Reggie Kelly and returned it 15 yards in the fourth quarter.
- Against Houston (9/21), registered three solo tackles, a career-high three passes defensed, two interceptions and a tackle for loss in the Titans' 31-12 victory. Made an acrobatic interception of a pass intended for Joel Dreessen along the left sideline in the first quarter. Picked off a fourth-and-10 pass intended for Andre Johnson in the fourth quarter.
- At Baltimore (10/5), registered two tackles and an interception in the Titans' 13-10 comeback victory over the Ravens. Stepped in front of Demetrius Williams, picked off a Joe Flacco pass and returned it six yards to the Ravens' 32-yard line in the second guarter.
- Against Cleveland (12/7), notched five tackles, an interception and two
  passes defensed in the Titans' division-clinching 28-9 victory. Knocked
  down a deep pass intended for Braylon Edwards in the second quarter.
  Intercepted a pass intended for Edwards and raced 36 yards to the
  Cleveland 22-yard line, setting up the Titans' third touchdown of the
  afternoon in the third quarter.
- Against Pittsburgh (12/21), registered five tackles, two interceptions, including one that was returned for a touchdown, and three passes defensed in the Titans' 31-14 victory. Halted a Steelers' drive by knocking away a deep pass intended for Nate Washington on third-and-10 late in the first quarter. Intercepted a pass intended for Nate Washington on third-and-two late in the third quarter. Sealed the victory by intercepting Roethlisberger and returning the pick 83 yards for a touchdown with 16 seconds remaining in the game.

2007 (16/10, 1/1): Saw action in all 16 games, starting the final 10 contests at free safety. Registered 49 tackles, three interceptions, eight passes defensed, a forced fumble and a tackle for loss. Led the team with 16 special teams tackles. Made his first career NFL start at safety against Oakland (10/28). Collected his first career interception by picking off Sage Rosenfels against Houston (12/2). Saw action in his first career NFL game against Jacksonville (9/9). Tied for the team lead in passes defensed three times in 2007 (vs. CAR, at CIN, at IND). Led or tied for the team lead in special teams tackles three times in 2007 (at NO, at HST, vs. SD).

• At Houston (10/21), led the team with six special teams tackles in the

Titans' thrilling 38-36 victory over the Texans. Downed a Craig Hentrich 47-yard punt at the Houston 2-yard line in the fourth quarter and returned two kickoffs for 55 yards.

- Against Oakland (10/28), made his first career NFL start at safety and registered five tackles in the Titans' 13-9 win.
- Against Houston (12/2), recorded four tackles and an interception in the Titans' 28-20 victory. Collected his first career NFL interception by picking off a Sage Rosenfels pass intended for Kevin Walter in the fourth quarter.
- In AFC Wild Card Game at San Diego (1/6), registered seven tackles, including a tackle for loss and a pass defensed. Batted down a deep pass intended for Chris Chambers in the end zone on a third-and-11 play in the second quarter.

#### **COLLEGE:**

- The 19th overall selection in the 2007 NFL Draft developed into one of the top safeties in college football during his four years at Texas. He started 28 times in 50 career games at Texas and totaled 364 tackles, 15 tackles for loss, four sacks, eight interceptions, 23 passes defensed, nine forced fumbles and seven fumble recoveries. As one of the country's top special teams players, he set a Big 12 Conference record and ranked second in NCAA Division I-A history with eight career blocked punts.
- Led Texas in special teams tackles in each of his first two seasons and led the defense in tackles in his junior (124 tackles) and senior seasons (126). He was only the eighth player in Longhorns history to lead the team in tackles more than once in his career. His 364 career tackles on defense ranked eighth on the school's all-time list.
- As a senior, started all 13 games at free safety. Named second-team All-American by Associated Press and Walter Camp Football Foundation, first-team All-Big 12 by Associated Press and league's coaches and was semifinalist for Lott Trophy. Led team with 126 tackles and added four interceptions, 10 passes defensed, one sack, four tackles for loss, four forced fumbles, two fumble recoveries and two blocked punts. Set season high with 16 tackles and added two passes defensed at Texas Tech (10/28).
- As a junior, played 13 games with 12 starts at strong safety. Named second-team All-Big 12 after leading team with 124 tackles and adding three interceptions, eight passes defensed, four tackles for loss, three fumble recoveries, one forced fumble and school-record four blocked punts. Matched school's highest single-game total since 1992 with careerhigh 23 tackles and blocked punt that was returned for touchdown at Texas A&M (11/25). Posted eight tackles and made crucial interception off Matt Leinart in Texas end zone to halt USC drive in 41-38 victory in Rose Bowl National Championship Game against USC (1/4).
- As a sophomore, played 12 games with one start and recorded 49 tackles, one sack, one interception, one forced fumble, one fumble recovery and two blocked punts. Also led team with 11 special teams tackles.
- As a freshman, played in 12 games with two starts and totaled 51 tackles, two sacks, three forced fumbles and one fumble recovery. Named team's Outstanding Defensive Newcomer. Also led squad with 21 special teams
- · Majored in youth and community studies.

- Single, splits time between Nashville and Austin, Texas.
- Has a son, Michael Braylen Griffin, and a daughter, Mya Devin Griffin.
- Two-year starter at running back and senior starter at defensive back for Bowie (Austin, Texas) High School. As senior, named honorable mention All-State Class 5A on offense, District 25-5A Offensive MVP, Academic All-District and All-Central Texas as two-way performer. On offense, totaled 132 carries for 1,181 yards and 11 scores and added 46 tackles on defense.
- Also earned two letters in basketball and three in track & field, competing in 100m, 200m and mile relay.
- Participated in Pals program working with elementary school children while at Texas.
- Twice named to Athletics Director's Honor Roll at Texas.
- List of favorites: (TV show) "Martin"; (actor) Denzel Washington; (musician) Lil' Wayne; (school subject) math; (vacation getaway) Hawaii; (video game) NCAA Football; and (food) "anything cajun."
- Born Michael Devin Griffin on Jan. 4, 1985 in Austin, Texas.

Section   Column	MICHAEL GRIFFIN	'S GAME-BY-GAME
Dec		
Seys B Se		
Signate   March   Ma	Sept 9 @ Jax W p 0 0 0 0.0 0.0 0 0 0 0 0 0 0 0	
Colt   STL		
Charle   Mile		
Carlo   Carl		
Nov.	· ·	
No.11   Stant   L. S.   4   4   0   0   0   0   0   0   0   0		
Sect		
New 25   Gir		
Dec   19		10tais 6-10 16/16 153 99 54 0.0 0.0 2 1 4 50 0 14 2 2 20 2
Dec   10   Dec   10   Dec   10   Dec   10   Dec   De		2011 Tennessee Titans
Dec 23   Shift   W   S   F   6 1 0 0 0 0 0 0 1 0 0 0 0 0 0 0 0 0 0 0		
Dec		
Table   194   19		'
Playoff   Surface   Play		· ·
Series   S		
Totals		
Model   Mode		
Sept 2   Mov   Sept 3   Mov   Sept 3   Mov   Sept 4   Mov   Sept	2000 T	
Sept 7 - New 7 - New 8		
Sept 14   Glor   W   S   6   4   2   0.0   0.0   0   1   5   0   1   5   0   0   0   0   2   Dect 1   Move 1   Dect 1   Move 1   Dect 1   Move 2   Dect 1   Move 2   Dect 1   Move 2   Dect 1   Dect 1   Move 2   Dect 1   Dect 1   Move 2   Dect 1		
Supple   How   W   S   3   3   0   0   0   0   0   1   2   0   0   3   0   0   0   1   0   0   0   0   0   0		
CRIT 9 6 Star W S F 7 6 1 00 00 0 0 1 0 0 1 0 0 0 0 0 0 0 0 0	· ·	
Cat	Sept 28 Min W S 3 1 2 0.0 0.0 0 0 0 0 1 0 0 1	Dec 18 @ Ind L S 2 1 1 0.0 0.0 0 0 0 0 0 0 0 0 0
Cat 2   No. 1   No. 2   No.		
Nov 9		
Nov   16		10tals 9-7 10/10 90 70 20 0.0 0.0 1 2 2 0 0 0 1 0 0 0
Novi 23   Novi 25   Novi 25   Novi 25   Novi 25   Novi 25   Novi 25   Novi 27   Novi 25   Novi 27   Novi 27   Novi 28   Novi 27   Novi 28   Novi 27   Novi 28   Novi		2012 Tennessee Titans
Nov 27   8 C Bet   W S   1 0 1 0 0 0 0 0 1 0 0 0 0 0 1 1 0 0 0 0 0 1 1 0		
Dec 1		
Dec   1		'
Dec 23   Pick   W   S   5		
Dec 28		'
Playoffs		
Sept 10   Bal   L   S   4   4   4   0.0   0.0   NA   0   0   0   0   0   0   0   0   0	Totals 13-3 16/16 81 49 32 1.0 4.0 2 2 7 172 1 12 1 0 0 17	Oct 21 @ Buf W S 8 7 1 0.0 0.0 0 0 0 0 0 0 0 0
Totals   T		
2009 Tennessee Titans    Sept 10		
Date   Opp   WIL   P/S   Tot Solo Asst   Sk - Yds   OBP   TFL   Int - Yds - TD   PD   FF   FR - Yds   SpT   Opp   FF   FR - Yds   SpT   Opp	lotais 0-1 1/1 4 4 4 0.0 0.0 NA 0 0 0 0 0 0 0 0	
Date   Opp   W/L   P/S   Tot Solo Asst   Sk - Yds   QBP   TFL   Int-Yds - TD   PD   FF   FF - Yds   SpT	2009 Tennessee Titans	
Sept 22		
Sept 27	Sept 10 @ Pit L S 6 6 0 0.0 0.0 0 0 0 0 1 1 0 0 3	Dec 17 NYJ W S 8 5 3 0.0 0.0 0 0 2 26 0 2 0 0 0 0
Cot 4		
Oct 11		
Oct 18		10tais 0-10 10/10 103 12 31 1.0 0.0 0 2 4 33 0 3 2 0 0 0
Nov 8 @ SF W S 11 9 2 0.0 0.0 0 0 0 0 0 0 1 0 0 0 1 Sept 8 @ Pit W S 3 2 1 0.0 0.0 0 0 0 0 0 0 0 0 0 0 0 0 0 0 0	· ·	2013 Tennessee Titans
Nov 15 Buf W S 3 0 0 0 0 0 0 0 0 0 0 0 0 0 0 0 0 0 0	Nov1 Jax W S 3 2 1 0.0 0.0 0 0 0 0 0 1 <b>0 0 1</b>	
Nov 23		
Nov 29 Ari W S 6 3 3 0.0 0.0 0 1 0 0 0 0 0 0 0 0 0 0 0 0 0 0		
Dec 6   @ Ind   L   S   3   2   1   0.0   0.0   0   0   0   0   0   0   0		
Dec 13 StL   W   S   7   4   3   0.0   0.0   0   1   0   0   0   0   0   0   0		
Dec 25   SD   L   S   10   4   6   0.0   0.0   0   0   0   0   0   0   0	Dec 13 StL W S 7 4 3 0.0 0.0 0 1 0 0 0 0 0 0 1	Oct 13 @ Sea L S 9 6 3 0.0 0.0 0 0 0 0 0 1 1 0 0
Jan 3   @ Sea   W   S   10   8   2   1.0   10.0   0   0   0   0   0   0   0   0   0		
Totals 8-8 16/15 108 62 46 1.0 10.0 1 2 1 3 0 7 2 2 0 9  Nov 14 Ind L S 8 7 1 0.0 0.0 0 0 0 0 0 0 0 0 0 0 0 0 0 0 0		
Nov 24 @ Oak W S 8 7 1 0.0 0.0 0 0 0 0 0 0 0 0 0 0 0 0 0 0 0		
2010 Tennessee Titans         Dec 1         @ Ind         L SUS           Date         Opp         W/L         P/S         Tot Solo Asst         Sk - Yds         QBP         TFL         Int - Yds -TD         PD         FF         FR - Yds         SpT         Dec 8         @ Den         L         S         11         6         5         0.0         0.0         0	10000 00 1010 00 02 70 1.0 10.0 1 2 1 3 0 1 2 2 0 9	
Sept 12 Oak         W S         11         8         3         0.0         0         0         0         1         0         0         1         L         S         8         6         2         0.0         0	2010 Tennessee Titans	
	· ·	
Sept 19 Pir L S	Sept 19 Pit L S 5 3 2 0.0 0.0 1 0 0 0 1 0 0 0 0 Sept 26 @ NYG W S 15 11 4 00 00 0 0 0 0 0 0 0 1 0 0 1	Dec 22 @ Jax W S 8 4 4 0.0 0.0 0 0 0 0 0 1 0 0 0 0 0 0 0 0 0 0
Oct 3 Den L S 9 6 3 0.0 0.0 0 0 1 9 0 1 0 0 0 1 Totals 7-9 14/14 106 71 35 0.0 0.0 0 1 1 0 0 5 2 1 0 3	· ·	
Oct 10 @ Dal W S 10 5 5 0.0 0.0 0 0 1 0 0 1 0 0 0		
	4	

				N	IICH	AEL	GR		<b>1</b> '5 I	NFL:	STA	IISI	ics						
REGU	LAR SEASON	ı		TAC	KLES						INT	ERCE	PTIOI	NS		FUN	/IBLE	S	
Year	Team	GP	GS	Tot	Solo	Asst	Sk	Yds	QBP	TFL	No	Yds	Lg	TD	PD	FF	FR	Yds	SpT
2007	Tennessee	16	10	49	34	15	0.0	0.0	0	1	3	3	3	0	8	1	0	0	16
2008	Tennessee	16	16	81	49	32	1.0	4.0	2	2	7	172	83t	1	12	1	0	0	17
2009	Tennessee	16	15	108	62	46	1.0	10.0	1	2	1	3	3	0	7	2	2	0	9
2010	Tennessee	16	16	153	99	54	0.0	0.0	2	1	4	50	28	0	14	2	2	20	2
2011	Tennessee	16	16	96	70	26	0.0	0.0	1	2	2	0	0	0	6	1	0	0	0
2012	Tennessee	16	16	103	72	31	1.0	8.0	0	2	4	59	33	0	5	2	0	0	0
2013	Tennessee	14	14	106	71	35	0.0	0.0	0	1	1	0	0	0	5	2	1	0	3
NFL T	otals	110	103	696	457	239	3.0	22.0	6	11	22	287	83t	1	57	11	5	20	47

REGU	LAR SEASON		KIC	KOFF I	RETUR	RNS		PUI	NT RE	TURN	S	
Year	Team	No	Yds	Avg	Lg	TD	No	FC	Yds	Avg	Lg	TD
2007	Tennessee	18	422	23.4	48	0	0	0	0	0.0	0	0
2008	Tennessee	2	32	16.0	28	0	0	0	0	0.0	0	0
2009	Tennessee	6	143	23.8	31	0	0	0	0	0.0	0	0
NFL T	otals	26	597	23.0	48	0	0	0	0	0.0	0	0

PLAY	OFFS			TAC	KLES						INT	ERCE	PTIO	NS		FUN	/IBLE	S	
Year	Team	GP	GS	Tot	Solo	Asst	Sk	Yds	QBP	TFL	No	Yds	Lg	TD	PD	FF	FR	Yds	SpT
2007	Tennessee	1	1	7	6	1	0.0	0.0	0	0	0	0	0	0	1	0	0	0	0
2008	Tennessee	1	1	4	4	0	0.0	0.0	0	0	0	0	0	0	0	0	0	0	0
Playof	f Totals	2	2	11	10	1	0.0	0.0	0	0	0	0	0	0	1	0	0	0	0

PLAY	OFFS		KIC	(OFF	RETUR	RNS		PUI	NT RE	TURN	S	
Year	Team	No	Yds	Avg	Lg	TD	No	FC	Yds	Avg	Lg	TD
2007	Tennessee	0	0	0.0	0	0	0	0	0	0.0	0	0
2008	Tennessee	1	25	25.0	25	0	0	0	0	0.0	0	0
Playof	f Totals	1	25	25.0	25	0	0	0	0	0.0	0	0

#### Single-Game Highs

Tackles - 18 at San Diego (9/16/12)

Sacks - 1 (Three times, last at Jacksonville 11/25/12) Interceptions - 2 (Three times, last vs. N.Y. Jets 12/17/12)

Interception Long - 83t vs. Pittsburgh (12/21/08)
Passes Defensed - 3 (Three times, last vs. Philadelphia

Passes Defensed - 3 (Three times, last vs. Philadelphia 10/24/10)

Forced Fumble - 1 (11 times, last at Seattle 10/13/13)

Fumble Recovery - 1 (Five times, last at Seattle 10/13/13)

Kickoff Returns - 5 vs. Indianapolis (9/16/07)

Kickoff Return Yards - 126 vs. Indianapolis (9/16/07)

Kickoff Return Long - 48 at New Orleans (9/24/07)

Special Teams Tackles - 6 at Houston (10/21/07)

#### **Playoff Single-Game Highs**

Tackles - 7 at San Diego (1/6/08)

Passes Defensed - 1 at San Diego (1/6/08)

### **Additional Statistics**

Touchdowns - 1 (83-yard interception return vs. Pittsburgh 12/21/08)

Blocked Field Goal - 1 vs. Indianapolis (10/28/12)

Blocked PAT - 1 vs. Jacksonville (11/1/09)





### **DEREK HAGAN**

WIDE RECEIVER • 6'2" • 210 lbs • COLLEGE: ARIZONA STATE ACQUIRED: FREE AGENT - 2014 • NFL EXP. (NFL/TITANS): 8/1 HOMETOWN: PALMDALE, CALIF.
GAMES PLAYED/GAMES STARTED: 83/10 (PLAYOFFS: 1/0)



PRO: Derek Hagan joined the Titans as a free agent on June 17, 2014 to provide depth and competition at wide receiver. The 6-foot-2-inch, 210-pounder has amassed 129 receptions for 1,480 yards and six touchdowns in his first seven NFL seasons. The former third-round selection of the Miami Dolphins has also spent time with the N.Y. Giants, Oakland Raiders, Buffalo Bills and Tampa Bay Buccaneers.

#### **CAREER HIGHLIGHTS:**

- In 2007, Hagan saw action in all 16 games for the Dolphins and grabbed a career-high 29 passes for 373 yards and two touchdowns.
- In 2012, Hagan played in 14 games and posted 20 receptions for 259 vards.

#### **TITANS TIDBITS:**

- Hagan spent the 2013 season working as an NFL analyst for Fox Sports Radio on the Jason Smith Show.
- Hagan helps promote GameBreaker Helmets, which is a uniquely designed performance cap for athletes. The helmets helps reduce the nicks and abrasions that come with playing a contact sport. The company has gained a foothold in a number of California high schools.

#### **CAREER TRANSACTIONS:**

- The Palmdale, Calif., native was selected by the Miami Dolphins in the third round (82nd overall) of the 2006 NFL Draft.
- Waived by the Dolphins on Nov. 5, 2008.
- Signed by the N.Y. Giants as a free agent on Dec. 16, 2008.
- Waived by the Giants on Sept. 4, 2010 and re-signed by the team on Nov. 16, 2010.
- Signed by the Oakland Raiders as an unrestricted free agent on Aug. Aug. 7, 2011 and released on Nov. 2, 2011.
- Signed by the Buffalo Bills as a free agent on Nov. 22, 2011.
- Released by the Bills on Aug. 31, 2012.
- Signed by the Raiders as a free agent on Sept. 6, 2012.
- Signed by the Tampa Bay Buccaneers as an unrestricted free agent on June 13, 2013 and released by the team on Aug. 26, 2013.
- Signed by the Titans as a free agent on June 17, 2014.

#### **SEASON RECAPS:**

**2012 (14/2 - Oakland):** Played in 14 games with two starts and totaled 20 receptions for 259 yards. Was inactive for two contests.

 At Atlanta (10/14), had a season-high 85 receiving yards, including a career-long 38-yard reception.

**2011 (6/2 - Oakland; 4/1 - Buffalo):** Played in six games with two starts for the Raiders in the first seven weeks and amassed 11 receptions for 114 yards. Waived on Nov. 2 and signed by the Bills on Nov. 22. Was inactive for the first two games for the Bills and then appeared in four contests with a start and collected 13 catches for 138 yards with a touchdown.

- At Buffalo (9/18), started at wideout for the Raiders and caught five passes for 61 yards.
- At New England (1/1), started at wide receiver for the Bills and snared a season-high seven receptions for 89 yards.

**2010 (7/4 - N.Y. Giants):** Released by the Giants following training camp but was re-signed as a free agent on Nov. 16. Played in seven games with four starts and amassed 24 receptions for 223 yards with a touchdown.

- At Philadelphia (11/21), made his season debut and hauled in two passes for 21 yards and a score.
- Against Washington (12/5), recorded a season-best seven catches for 65

yards.

**2009 (16/0 - N.Y. Giants):** Saw action in all 16 games, primarily on special teams. Caught eight passes for 101 yards with a touchdown. Finished tied for fourth on the team with 11 special teams tackles.

• At Washington (12/21), hauled in a 23-yard touchdown from Eli Manning that was his longest reception of the season.

**2008 (4/0 - Miami, N.Y. Giants 0/0, 1/0):** Played in four games for the Dolphins and had three receptions for 51 yards before being released on Nov. 5. Signed by the Giants on Dec. 16 and was inactive for the final two games before appearing as a reserve in a postseason contest.

- Against Arizona (9/14), grabbed three receptions for 51 yards.
- Against Philadelphia (1/11), made his Giants debut in NFC Divisional Playoff game when he played on special teams.

**2007 (16/1 - Miami):** Played in all 16 games for the second consecutive season and caught a career-high 29 passes for 373 yards and two touchdowns.

- Against Dallas (9/16), totaled two receptions for 33 yards with a 21-yard touchdown.
- At Buffalo (12/9), made his first career start and caught career-best eight passes for a career-high 93 yards.
- Against Cincinnati (12/30), hauled in two receptions for 44 yards with a score.

2006 (16/0 - Miami): As a rookie, played as a reserve in all 16 games and collected 21 receptions for 221 yards and a touchdown.

- At Pittsburgh (9/7), registered his first career NFL catch on a 14-yarder from Daunte Culpepper.
- Against Green Bay (10/22), hauled in five receptions for 53 yards and scored his first career touchdown on a 13-yard pass from Joey Harrington.

#### COLLEGE:

- Started 36 of 50 games at Arizona State (2002-2005), totaling 258 receptions for 3,939 yards and 27 touchdowns. Finished his career as the Pac-10's all-time leader in receptions, and ranked second in conference history in career receiving yards.
- Left Arizona State as the school's all-time leader in receptions, receiving yards, receiving touchdowns, 100-yard games (18).
- Named a semifinalist for the Biletnikoff Award (Best Wide Receiver) as both a junior and senior and was a three-time All-Pac-10 selection (first-team 2005; second-team 2004; honorable mention 2003).
- Selected a two-time All-American by Rivals.com (Third-team 2005; second-team 2004). Earned an invitation to the 2005 Senior Bowl.
- Named first-team All-Pac 10 as a senior, when he caught 77 passes for 1,210 yards and eight touchdowns.
- In 2004, caught 83 passes, the second-most in school history.
- Has two of the top five receiving seasons in school history.
- Named to the Pac-10 All-Freshman team by the Sporting News.
- Majored in interdisciplinary justice studies at Arizona State.

- Attended Palmdale (Calif.) High School and earned honorable mention all-region honors from PrepStar Magazine as a senior.
- Earned all-conference honors in both his junior and senior seasons.
- As a senior, caught 65 passes for a school record 843 yards and five touchdowns. Also added nine interceptions on defense.
- Born Derek Steven Hagan, Jr. on Sept. 21, 1984 in Northridge, Calif.

DEREK HAGAN'S GAME-BY-GAME														ΛE					
2006 Miami Dolphins RECEIVING										Dec 6		Dal	W	р	0	0		0	0
Date		Орр.	W/L	P/S	No	Yds	Avg	Lg	TD	Dec 13		Phi	L	p	0	0	-	0	0
Sept 7	@	Pit	L	р	1	14	14.0	14	0	Dec 21	@	Was	W	р	1	23	23.0	23t	1
Sept 17		Buf	L	р	0	0	-	0	0	Dec 27		Car	L	р	1	21	21.0	21	0
Sept 24 Oct 1	@	Ten Hou	W	p	0	0	-	0	0	Jan 3 Totals	@	Min	8-8	p 16/0	2 8	31 <b>101</b>	15.5 <b>12.6</b>	16 <b>23t</b>	<u> </u>
Oct 8	@	NE	Ĺ	p p	1	17	17.0	17	0	Totals			0-0	10/0	0	101	12.0	231	'
Oct 15	@	NYJ	Ĺ	р	6	66	11.0	24	0	2010 N.Y.	Gian	ts				RECEIVING			
Oct 22	Ŭ	GB	Ĺ	р	5	53	10.6	17	1	Date		Орр.	W/L	P/S	No	Yds	Avg	Lg	TD
Nov 5	@	Chi	W	p	1	7	7.0	7	0	Nov 21	@	Phi	L	р	3	10	3.3	5t	1
Nov 12		KC	W	р	1	11	11.0	11	0	Nov 28		Jax	W	S	2	21	10.5	15	0
Nov 19		Min	W	р	1	7	7.0	7	0	Dec 5		Was	W	S	7	65	9.3	17	0
Nov 23 Dec 3	@	Det Jax	W L	p p	0 1	0 5	5.0	0 5	0	Dec 13 Dec 19	@	Min Phi	W L	p S	1	10 36	10.0 12.0	10 16	0
Dec 10		NE	W	р	0	0	-	0	0	Dec 15	@	GB	Ĺ	р	2	11	5.5	8	0
Dec 17	@	Buf	L	р	0	0	-	0	0	Jan 2	@	Was	W	Ś	6	70	11.7	17	0
Dec 25		NYJ	L	p	3	35	11.7	12	0	Totals			4-3	7/4	24	223	9.3	17	1
Dec 31	@	Ind	L	р	1	6	6.0	6	0										
lotais	Totals 6-10 16/0 21 221 10.5 24 1										land I	Raiders/ Opp.	Buffalo E W/L	IIIS P/S	No	RECEIVING Yds	Λνα	Lg	TD
2007 Mia	mi Do	lphins			RE	CEIVING				Date Sept 12	@	Den	W	IA	NU	TUS	Avg	Ly	שו
Date		Орр.	W/L	P/S	No	Yds	Avg	Lg	TD	Sept 18	@	Buf	Ľ.	S	5	61	12.2	25	0
Sept 9	@	Was	L	Р	0	0	-	0	0	Sept 25		NYJ	W	S	1	13	13.0	13	0
Sept 16	_	Dal	L	р	2	33	16.5	21t	1	Oct 2	_	NE	L	р	4	27	6.8	10	0
Sept 23	@	NYJ	L	р	1	9	9.0	9	0	Oct 9	@	Hst	W	р	1	13	13.0	13	0
Sept 30 Oct 7	@	Oak Hou	L L	p	0	0	-	0	0 0	Oct 16 Oct 23		Cle KC	W L	p p	0	0	-	0	0
Oct 14	@	Cle	L	p p	3	30	10.0	15	0	00123		NO	L	r		the Raiders on	Nov 2	U	U
Oct 21	•	NE	Ĺ	р	4	56	14.0	20	0							e Bills on Nov. 2			
Oct 28	@	NYG	L	p	2	27	13.5	15	0	Nov 27	@	NYJ	L	IA	, ,				
Nov 11		Buf	L	p	2	29	14.5	21	0	Dec 4		Ten	L	IA					
Nov 18	@	Phi	L	р	0	0	-	0	0	Dec 11	@	SD	L	р	2	28	14.0	17	0
Nov 26	@	Pit NYJ	L L	р	0 2	0	7.0	0	0	Dec 18		Mia	L	р	2	12	6.0	10	1
Dec 2 Dec 9	@	Buf	L	p S	8	14 93	7.0 11.6	9 21	0	Dec 24 Jan 1	@	Den NE	W	p S	2 7	9 89	4.5 12.7	6 29	0 0
Dec 3	w.	Bal	W	р	3	38	12.7	21	0	Totals	œ.	INL	5-8	10/3	24	252	10.5	29	1
Dec 23	@	NE	L	р	0	0	-	0	0										
Dec 30		Cin	L	р	2	44	22.0	22t	1	2012 Oak	land F					RECEIVING			
Totals			1-15	16/1	29	373	12.9	22t	2	Date Cont 10		Opp.	W/L	P/S	No	Yds	Avg	Lg	TD_
2008 Mia	mi Do	Inhine/N	IV Giant	e	RE	CEIVING				Sept 10 Sept 16	@	SD Mia	L L	p p	4	44 10	11.0 10.0	17 10	0
Date	1111 00	Opp.	W/L	P/S	No	Yds	Avg	Lg	TD	Sept 23	•	Pit	W	p	3	30	10.0	17	0
Sept 7		NYJ	L	р	0	0	-	0	0	Sept 30	@	Den	L	Ś	2	18	9.0	10	0
Sept 14	@	Ari	L	p	3	51	17.0	20	0	Oct 14	@	Atl	L	р	4	85	21.3	38	0
Sept 21	@	NE	W	р	0	0	-	0	0	Oct 21	_	Jax	W	р	0	0	-	0	0
Oct 5 Oct 12	@	SD Hou	W L	IA IA						Oct 28 Nov 4	@	KC TB	W L	р	0	0		0	0
Oct 12	w	Bal		IA						INOV 4		ID	L	р			- 6.0		
Oct 26			I	IΔ						Nov 11	@	Ral	- 1		1	6 24	6.0	6	0
		Buf	L W	IA p	0	0	-	0	0	Nov 11 Nov 18	@	Bal NO	L L	p S	1 2 1	6 24 17			0 0 0
Nov 2	@			p IA			-	0	0	Nov 18 Nov 25	@	NO Cin	L L	p	2 1 0	24 17 0	6.0 12.0 17.0	6 14 17 0	0 0 0
Nov 2	@	Buf	W	p IA Rel	eased by the	Dolphins on N		0	0	Nov 18 Nov 25 Dec 2	-	NO Cin Cle	L L L	p S p	2	24 17	6.0 12.0 17.0	6 14 17	0 0
	@	Buf Den	W	p IA Rel Sigi		Dolphins on N		0	0	Nov 18 Nov 25 Dec 2 Dec 6	-	NO Cin Cle Den	L L L	p S p p IA	2 1 0	24 17 0	6.0 12.0 17.0	6 14 17 0	0 0 0
Dec 21	@	Buf Den Car	W W	p IA Rel Sigi IA	eased by the	Dolphins on N		0	0	Nov 18 Nov 25 Dec 2 Dec 6 Dec 12	@	NO Cin Cle Den KC	L L L W	p S p p IA	2 1 0 1	24 17 0 6	6.0 12.0 17.0 - 6.0	6 14 17 0 6	0 0 0 0
	@	Buf Den	W	p IA Rel Sigi	eased by the	Dolphins on N		<b>20</b>	0	Nov 18 Nov 25 Dec 2 Dec 6	-	NO Cin Cle Den	L L L	p S p p IA	2 1 0	24 17 0	6.0 12.0 17.0	6 14 17 0	0 0 0
Dec 21 Dec 28	@	Buf Den Car	W W W L	p IA Rel Sigi IA IA	eased by the ned by the N.	Dolphins on N	Dec. 16			Nov 18 Nov 25 Dec 2 Dec 6 Dec 12 Dec 23	@	NO Cin Cle Den KC Car	L L L W	P S P P IA IA	2 1 0 1	24 17 0 6	6.0 12.0 17.0 - 6.0	6 14 17 0 6	0 0 0 0
Dec 21 Dec 28 Totals Playoffs Jan 3	@	Buf Den Car	W W L 5-5	P IA Rel Sign IA IA <b>4/0</b>	eased by the ned by the N.\ 3	Dolphins on N Y. Giants on N 51	Dec. 16	<b>20</b>	<b>0</b>	Nov 18 Nov 25 Dec 2 Dec 6 Dec 12 Dec 23 Dec 30	@	NO Cin Cle Den KC Car	L L L W L	P S P P IA IA P	2 1 0 1	24 17 0 6	6.0 12.0 17.0 - 6.0	6 14 17 0 6	0 0 0 0
Dec 21 Dec 28 Totals Playoffs	@	Buf Den Car Min	W W L 5-5	P IA Rel Sign IA IA 4/0	eased by the ned by the N.	Dolphins on N Y. Giants on I	17.0	20	0	Nov 18 Nov 25 Dec 2 Dec 6 Dec 12 Dec 23 Dec 30	@	NO Cin Cle Den KC Car	L L L W L	P S P P IA IA P	2 1 0 1	24 17 0 6	6.0 12.0 17.0 - 6.0	6 14 17 0 6	0 0 0 0
Dec 21 Dec 28 Totals Playoffs Jan 3 Totals		Buf Den Car Min	W W L 5-5	P IA Rel Sign IA IA <b>4/0</b>	eased by the ned by the N.'  3  0	Dolphins on N	17.0	<b>20</b>	<b>0</b>	Nov 18 Nov 25 Dec 2 Dec 6 Dec 12 Dec 23 Dec 30	@	NO Cin Cle Den KC Car	L L L W L	P S P P IA IA P	2 1 0 1	24 17 0 6	6.0 12.0 17.0 - 6.0	6 14 17 0 6	0 0 0 0
Dec 21 Dec 28 Totals Playoffs Jan 3		Buf Den Car Min Phi	W W L 5-5	P IA Rel Sign IA IA 4/0	eased by the ned by the N.'  3  0	Dolphins on N  C. Giants on N  51  0  0  CEIVING	17.0 -	20 0 0	0 0	Nov 18 Nov 25 Dec 2 Dec 6 Dec 12 Dec 23 Dec 30	@	NO Cin Cle Den KC Car	L L L W L	P S P P IA IA P	2 1 0 1	24 17 0 6	6.0 12.0 17.0 - 6.0	6 14 17 0 6	0 0 0 0
Dec 21 Dec 28 Totals Playoffs Jan 3 Totals 2009 N.Y Date Sept 13		Buf Den Car Min	W W L 5-5	P IA Rel Sign IA IA <b>4/0</b>	eased by the ned by the N.  3 0 0	Dolphins on N  Giants on N  51  0  0  CEIVING  Yds  0	17.0 - - Avg	<b>20</b>	<b>0</b>	Nov 18 Nov 25 Dec 2 Dec 6 Dec 12 Dec 23 Dec 30	@	NO Cin Cle Den KC Car	L L L W L	P S P P IA IA P	2 1 0 1	24 17 0 6	6.0 12.0 17.0 - 6.0	6 14 17 0 6	0 0 0 0
Dec 21 Dec 28 Totals Playoffs Jan 3 Totals 2009 N.Y Date Sept 13 Sept 20	. Gian	Buf Den  Car Min  Phi  ts  Opp.  Was  Dal	W W L 5-5 L 0-1 W/L W W	P IA Rel Sigu IA IA IA 1/0 P/S	eased by the ned by the N.  3 0 0 RE No 1	51  0 0 CEIVING Yds 0 12	17.0 - - - Avg	20 0 0 Lg 0 12	0 0 0	Nov 18 Nov 25 Dec 2 Dec 6 Dec 12 Dec 23 Dec 30	@	NO Cin Cle Den KC Car	L L L W L	P S P P IA IA P	2 1 0 1	24 17 0 6	6.0 12.0 17.0 - 6.0	6 14 17 0 6	0 0 0 0
Dec 21 Dec 28 Totals Playoffs Jan 3 Totals 2009 N.Y Date Sept 13 Sept 20 Sept 27	. <b>Gian</b> @ @	Buf Den  Car Min  Phi  ts  Opp.  Was  Dal  TB	W W L 5-5 L 0-1 W/L W W W	P IA Rel Sigu IA IA IA 1/0 P/S P/S	eased by the ned by the N.  3 0 0 RE No 0	Dolphins on N  Giants on N  51  0  0  CEIVING  Yds  0  12  0	17.0  Avg - 12.0	20 0 0 Lg 0 12 0	0 0 0 TD 0 0	Nov 18 Nov 25 Dec 2 Dec 6 Dec 12 Dec 23 Dec 30	@	NO Cin Cle Den KC Car	L L L W L	P S P P IA IA P	2 1 0 1	24 17 0 6	6.0 12.0 17.0 - 6.0	6 14 17 0 6	0 0 0 0
Dec 21 Dec 28 Totals Playoffs Jan 3 Totals  2009 N.Y Date Sept 13 Sept 20 Sept 27 Oct 4	. Gian	Buf Den Car Min Phi ts Opp. Was Dal TB KC	W W L 5-5 L O-1 W/L W W W W	P IA Rel Sign IA	eased by the ned by the N.  3 0 0 RE No 0 1 0 0	Dolphins on N  Giants on N  51  0  0  CEIVING Yds  0 12 0 0	17.0  Avg  12.0  .	20 0 0 Lg 0 12 0 0	0 0 0 TD 0 0 0	Nov 18 Nov 25 Dec 2 Dec 6 Dec 12 Dec 23 Dec 30	@	NO Cin Cle Den KC Car	L L L W L	P S P P IA IA P	2 1 0 1	24 17 0 6	6.0 12.0 17.0 - 6.0	6 14 17 0 6	0 0 0 0
Dec 21 Dec 28 Totals Playoffs Jan 3 Totals  2009 N.Y Date Sept 13 Sept 20 Sept 27 Oct 4 Oct 11	. <b>Gian</b> @ @ @ @	Buf Den  Car Min  Phi  ts  Opp.  Was Dal  TB  KC  Oak	W W L 5-55 L 0-1 W/L W W W W W	P IA Rel Sign IA	eased by the ned by the N.  3 0 0 RE No 0 1 0 1	Dolphins on N 7. Giants on N 7. Giants on N 9 0 0 CEIVING Yds 0 12 0 0 7	17.0  Avg - 12.0	20 0 0 12 0 0 7	0 0 0 TD 0 0 0 0	Nov 18 Nov 25 Dec 2 Dec 6 Dec 12 Dec 23 Dec 30	@	NO Cin Cle Den KC Car	L L L W L	P S P P IA IA P	2 1 0 1	24 17 0 6	6.0 12.0 17.0 - 6.0	6 14 17 0 6	0 0 0 0
Dec 21 Dec 28 Totals Playoffs Jan 3 Totals  2009 N.Y Date Sept 13 Sept 20 Sept 27 Oct 4	. <b>Gian</b> @ @	Buf Den Car Min Phi ts Opp. Was Dal TB KC	W W L 5-5 L O-1 W/L W W W W	P IA Rel Sign IA	eased by the ned by the N.  3 0 0 RE No 0 1 0 0	Dolphins on N  Giants on N  51  0  0  CEIVING Yds  0 12 0 0	17.0  Avg  12.0  7.0	20 0 0 Lg 0 12 0 0	0 0 0 TD 0 0 0	Nov 18 Nov 25 Dec 2 Dec 6 Dec 12 Dec 23 Dec 30	@	NO Cin Cle Den KC Car	L L L W L	P S P P IA IA P	2 1 0 1	24 17 0 6	6.0 12.0 17.0 - 6.0	6 14 17 0 6	0 0 0 0
Dec 21 Dec 28 Totals Playoffs Jan 3 Totals  2009 N.Y Date Sept 13 Sept 20 Sept 27 Oct 4 Oct 11 Oct 18 Oct 25 Nov 1	. <b>Gian</b> @ @ @ @	Car Min  Phi  ts  Opp.  Was  Dal  TB  KC  Oak  NO	W W L 5-55 L 0-1 W/L W W W W W L	P IA Rel Sign IA	eased by the ned by the N.  3 0 0 RE No 1 0 1 0 0 2	Dolphins on N  C. Giants on N  St  O  CEIVING Yds  O  12  O  7  O	17.0	20 0 0 12 0 0 7 0	0 0 0 TD 0 0 0 0 0	Nov 18 Nov 25 Dec 2 Dec 6 Dec 12 Dec 23 Dec 30	@	NO Cin Cle Den KC Car	L L L W L	P S P P IA IA P	2 1 0 1	24 17 0 6	6.0 12.0 17.0 - 6.0	6 14 17 0 6	0 0 0 0
Dec 21 Dec 28 Totals Playoffs Jan 3 Totals  2009 N.Y Date Sept 13 Sept 20 Sept 27 Oct 4 Oct 11 Oct 18 Oct 25 Nov 1 Nov 8	@ @ @ @	Buf Den  Car Min  Phi  ts  Opp.  Was Dal TB KC Oak NO Ari Phi SD	W W L 5-55 L 0-1 W/L W W W W L L L L L	P IA Rel Sign IA	eased by the ned by the N.  3 0 0 RE No 1 0 0 1 0 0 2 0	51 0 0 CEIVING Yds 0 7 0 7 0 0 7 0 0 7 0 0 7 0 0 7	17.0	20 0 0 12 0 0 7 0 0 8 0	0 0 0 0 0 0 0 0 0 0 0	Nov 18 Nov 25 Dec 2 Dec 6 Dec 12 Dec 23 Dec 30	@	NO Cin Cle Den KC Car	L L L W L	P S P P IA IA P	2 1 0 1	24 17 0 6	6.0 12.0 17.0 - 6.0	6 14 17 0 6	0 0 0 0
Dec 21 Dec 28 Totals Playoffs Jan 3 Totals  2009 N.Y Date Sept 13 Sept 20 Sept 27 Oct 4 Oct 11 Oct 18 Oct 25 Nov 1 Nov 8 Nov 22	. Gian	Buf Den  Car Min  Phi  ts  Opp.  Was  Dal  TB  KC  Oak  NO  Ari  Phi  SD  Atl	W W L L W W W L L L W W	P IA Rel Sigu IA IA 4/0  P/S  P/S  P P P P P P P P P P P P P P P P P P P	eased by the ned by the N.  3 0 0 RE No 1 0 1 0 2 0 0	51 0 0 CEIVING Yds 0 7 0 7 0 0 7 0 0 0 0 0 0 0 0 0 0 0 0	17.0	20 0 0 12 0 0 7 0 0 8 0	0 0 0 0 0 0 0 0 0 0 0	Nov 18 Nov 25 Dec 2 Dec 6 Dec 12 Dec 23 Dec 30	@	NO Cin Cle Den KC Car	L L L W L	P S P P IA IA P	2 1 0 1	24 17 0 6	6.0 12.0 17.0 - 6.0	6 14 17 0 6	0 0 0 0
Dec 21 Dec 28 Totals Playoffs Jan 3 Totals  2009 N.Y Date Sept 13 Sept 20 Sept 27 Oct 4 Oct 11 Oct 18 Oct 25 Nov 1 Nov 8	@ @ @ @	Buf Den  Car Min  Phi  ts  Opp.  Was Dal TB KC Oak NO Ari Phi SD	W W L 5-55 L 0-1 W/L W W W W L L L L L	P IA Rel Sign IA IA 4/0  1/0  P/S  P P P P P P P P P P P P P P P P P P P	eased by the ned by the N.  3 0 0 RE No 1 0 0 1 0 0 2 0	51 0 0 CEIVING Yds 0 7 0 7 0 0 7 0 0 7 0 0 7 0 0 7	17.0	20 0 0 12 0 0 7 0 0 8 0	0 0 0 0 0 0 0 0 0 0 0	Nov 18 Nov 25 Dec 2 Dec 6 Dec 12 Dec 23 Dec 30	@	NO Cin Cle Den KC Car	L L L W L	P S P P IA IA P	2 1 0 1	24 17 0 6	6.0 12.0 17.0 - 6.0	6 14 17 0 6	0 0 0 0

				DE	REK H	AGAN	'S NFI	L STATI	ISTICS	5				
REGU	LAR SEASON				REC	EIVING				KICK	OFF RET	URNS		
Year	Team	GP	GS	No	Yds	Avg	Lg	TD	Att	Yds	Avg	Lg	TD	
2006	Miami	16	0	21	221	10.5	24	1	0	0	-	0	0	
2007	Miami	16	1	29	373	12.9	22t	2	2	25	12.5	14	0	
2008	Miami	4	0	3	51	17.0	20	0	0	0	-	0	0	
2009	N.Y. Giants	16	0	8	101	12.6	23t	1	0	0	-	0	0	
2010	N.Y. Giants	7	4	24	223	9.3	17	1	0	0	-	0	0	
2011	OAK/BUF	10	3	24	252	10.5	29	1	0	0	-	0	0	
2012	Oakland	14	2	20	259	13.0	38	0	0	0	-	0	0	
NFL T	otals	83	10	129	1.480	11.5	38	6	2	25	12.5	14	0	

PLAY	OFFS				REC	EIVING				RUSH	IING			
Year	Team	GP	GS	No	Yds	Avg	Lg	TD	Att	Yds	Avg	Lg	TD	
2008	N.Y. Giants	1	0	0	0	-	0	0	0	0	-	0	0	
Plavo	f Totals	1	0	0	0	-	0	0	0	0	-	0	0	

## Single-Game Highs

Receptions - 8 at Buffalo (12/9/07) Receiving yards - 93 at Buffalo (12/9/07) Long Reception - 38 at Atlanta (10/14/12)


Touchdowns - 1 (Six times, last vs. Miami 12/18/11)

#### **Additional Statistics**

Special Teams Tackles - 4 (2006), 4 (2007), 11 (2009), 2 (2010), 1 (2011)

Special Teams Fumble Recovery - 1 (2007) Special Teams Forced Fumble - 1 (2007)

# 94



## SAMMIE HILL

DEFENSIVE TACKLE • 6'4" • 328 lbs • COLLEGE: STILLMAN ACQUIRED: UNRESTRICTED FREE AGENT (DET) - 2013 NFL EXP. (NFL/TITANS): 6/2 • HOMETOWN: WEST BLOCTON, ALA. GAMES PLAYED/GAMES STARTED: 72/28 (PLAYOFFS: 1/0)



PRO: Sammie Hill was a priority free agent target during the 2013 offseason for a Titans defense that was looking to get bigger in the trenches and improve against the run. The 6-foot-4-inch, 329-pounder is a good athlete with outstanding size and long arms that will provide a large presence on the Titans' defensive front. The Stillman product is quick and agile, but also is stout at the point of attack. He arrived in Tennessee after playing the first four seasons of his career as a member of the Detroit Lions.

#### **CAREER HIGHLIGHTS:**

- In his first season with the Titans in 2013, Hill saw action in 13 games with 10 starts at defensive tackle and tallied career-highs with 40 tackles and seven passes defensed.
- In 2011, appeared in all 16 games for the first time in his career and registered 24 tackles, 1.5 sacks, a forced fumble and a fumble recovery.
- In 2010, saw action in 15 games and recorded a career-high 30 tackles, 2.5 sacks for 18 yards and a fumble recovery.
- In his first pro season in 2009, Hill played 13 games with 12 starts at defensive tackle. The fourth-round pick earned one of the team's starting defensive tackle positions to start his rookie campaign.

#### **TITANS TIDBITS:**

- At Stillman, Hill and two college teammates were heroic in their efforts to save a man from a burning house. The three Stillman players were driving by a house when they noticed a distressed woman who needed help. She told Hill and his teammates that her father was inside and they proceeded to rescue him from the burning building.
- In the offseason, Hill likes to go home to visit family and friends. By joining the Titans, he is now just a short three-hour ride from his hometown of West Blocton, Ala.
- Hill is a big collector of hats and shoes. His favorite hat is his St. Louis Cardinals hat, and his favorite shoe is the Nike Air Force One.

#### **CAREER TRANSACTIONS:**

- The West Blocton, Ala., native was originally selected by the Detroit Lions in the fourth round (115th overall) of the 2009 NFL Draft.
- Signed by the Titans as an unrestricted free agent on March 14, 2013.

#### **SEASON RECAPS:**

**2013 (13/10 - Tennessee):** Played in 13 games with 10 starts at defensive tackle in his first season with the Titans. Tallied career-highs with 40 tackles and seven passes defensed. Also posted a quarterback pressure and a fumble recovery. Was inactive for three games because of injury. Registered a career-high six tackles at St. Louis (11/3/13) and at Oakland (11/24/13). Tied for the team lead in passes defensed once in 2013 (vs. JAX).

- At Pittsburgh (9/8), started at defensive tackle in his Titans debut and tallied two tackles, a quarterback pressure and a pass defensed. Batted down a pass at the line of scrimmage that was intended for Antonio Brown in the second quarter.
- At Houston (9/15), played as a reserve at defensive tackle and compiled a tackle before leaving the game with an injury early in the second quarter.
- At St. Louis (11/3), started at defensive tackle and collected a career-best six tackles. Stuffed Zac Stacy for no gain on a rush off right guard in the first quarter.
- Against Jacksonville (11/10), started at defensive tackle and notched two tackles and a pass defensed. Teamed with Derrick Morgan to stuff Maurice Jones-Drew for a two-yard loss on a carry off left tackle in the second quarter. Batted down a pass intended for Mike Brown late in the fourth quarter.

- At Oakland (11/24), started at defensive tackle and tied a career-high with six tackles and a pass defensed. Forced the Raiders to settle for a field goal by batting down a third-and-three pass intended for Rod Streater late in the second quarter.
- At Indianapolis (12/1), started at defensive tackle and amassed four tackles and a pass defensed. Batted down a pass at the line of scrimmage that was intended for LaVon Brazill in the final stanza.
- At Denver (12/8), started at defensive tackle and totaled four tackles.
   Stonewalled Montee Ball for no gain on a rush off right guard in the third stanza.
- Against Arizona (12/15), started at defensive tackle and compiled four tackles and a pass defensed. Stuffed Jake Ballard for no gain on a short pass on the first play from scrimmage. Halted Andre Ellington for no gain on a rush off right tackle in the opening quarter. Tipped a pass intended for Larry Fitzgerald in the second quarter. Combined with Jurrell Casey to stuff Rashad Mendenhall for no gain on a rush up the middle in the third quarter.
- Against Houston (12/29), started at defensive tackle and tallied three tackles, a fumble recovery and a pass defensed. Pounced on Matt Schaub botched snap fumble early in the fourth quarter.

2012 (15/3 – Detroit): Played in 15 games with three starts and registered 15 tackles and three passes defensed. Member of a deep defensive line and defensive tackle position. Earned three starts with injuries to Corey Williams and Nick Fairley. Was placed on injured reserve on Dec. 29, 2012.

- Against St. Louis (9/9), contributed two solo tackles in the Lions' 27-23 season home opener win. Part of a defensive line effort that tallied four sacks total in the game and held Rams running back Steven Jackson to only 53 yards rushing.
- At Tennessee (9/23), recorded his first career pass defensed in the Lions' 44-41 (OT) loss.
- At Jacksonville (11/4), had two solo tackles in the Lions' 31-14 win in Week 9. The Lions defensive line limited the Jaguars to only 64 yards on the ground, Detroit's lowest total of the season.
- At Minnesota (11/11), had a season-high four tackles (one solo).
- Against Indianapolis (12/2), recorded his second career pass defensed and had one solo tackle.

**2011 (16/3, 1/0 – Detroit):** Served as a significant contributor at defensive tackle on the team's stout defensive line rotation. Played in all 16 games with three starts and had 24 tackles, 1.5 sacks, a forced fumble and a fumble recovery.

- Against San Francisco (10/16), recorded a season-high four tackles (2 solo).
- Against Carolina (11/20), pressured quarterback Cam Newton in the first quarter to cause an inaccurate throw that resulted in an Eric Wright interception.
- At New Orleans (12/4), registered a half sack to go along with three tackles.
- Against Minnesota (12/11), posted two tackles and a fumble recovery.
- At Green Bay (1/1), started in season finale and tied a season-high four tackles and recorded his first full sack of the season for two yards.

**2010** (15/0 – Detroit): Completed second season and was a significant contributor as a backup defensive tackle on the team's stout defensive line rotation. Played in 15 games and recorded a career-high 30 tackles (21 solo). Notched 2.5 sacks for 18 yards and a fumble recovery. Was inactive for one game.

- At Chicago (9/12), recorded first career sack for a loss of eight yards in season opener. Also added a tackle for loss, two quarterback hurries and a fumble recovery.
- Against Philadelphia (9/19), recorded a half sack for a loss of two yards and a tackle. Was injured in the first quarter, but returned back to the lineup.
- At N.Y. Giants (10/17), posted a season-high three tackles (2 solo).
- At Tampa Bay (12/19), recorded a sack for a loss of eight yards, along with three solo tackles in the team's win.

**2009** (13/12 – Detroit): Played in 13 games with 12 starts and recorded 26 tackles and two fumble recoveries during his rookie season. Was one of four rookie starters in season opener: quarterback Matthew Stafford, tight end Brandon Pettigrew and safety Louis Delmas. Was inactive for three games.

- At New Orleans (9/13), was one of four rookies to start in season opener and recorded two tackles (one solo).
- Against Washington (9/27), part of defensive line unit that held the Redskins to 65 rushing yards and zero rushing yards in the first half.
- At Minnesota (11/15), recorded two tackles for the third week in a row and notched his first career fumble recovery.
- Against Cleveland (11/22), set a career-high with five tackles (three solo).
- At San Francisco (12/27), made one solo tackle and recovered a fumble.

#### **COLLEGE:**

- Was a four-year starter at Stillman where he set the school record with 44.5 tackles for loss.
- During his freshman and sophomore seasons, he played defensive tackle and then moved to defensive end for his final two seasons at Stillman. Named first-team All-SIAC in 2007 and 2008.
- As a senior (2008), earned first-team All-SIAC honors. Played in 11 games and registered career highs with 59 tackles for loss, 15.5 sacks and 7.5 sacks. Also scored on a two-point pass play and knocked down seven passes and recorded three fumble recoveries.
- As a junior (2007), was moved to defensive end by new head coach Greg Thompson. Was a first-team All-SIAC selection after collecting 52 tackles, 4.5 sacks and 14 tackles for loss. Also caused four fumbles. Took an interception back 38 yards for a touchdown after dropping back into coverage as a giant middle linebacker.
- As a sophomore (2006), he played in 10 games and garnered 41 tackles, two sacks and nine tackles for loss.
- As a redshirt freshman (2005), made a splash with 39 tackles, 3.5 sacks and six tackles for loss in the nine games he played. Also caught a pass as a tight end for a 16-yard touchdown.
- Majored in health and secondary education at Stillman.

- Single and splits time between Nashville and West Blocton, Ala.
- Graduated from West Blocton (Ala.) High School where he was selected All-Conference and All-Area.
- Was a versatile player as a prepster, playing both offensive and defensive line along with tight end, linebacker and even place kicker.
- Was recruited by some schools to play basketball, and he was a catcher on the school's baseball team.
- List of favorites: (movie) All Denzel Washington movies; (TV show) reality shows; (music artist) Young Jeezy; (school subject) math; (video game) Madden and NBA2K; (food) chicken; (sports heroes) Reggie White and Shaquille O'Neal; and (sports team as a child) New York Yankees.
- Born Sammie Lee Hill on Nov. 8, 1986 in West Blocton, Ala.

SAMMIE HILL'S	GAME-BY-GAME
2000 Patroit Linux	
2009 Detroit Lions	Nov 13 @ Chi L p 2 2 0 0.0 0.0 NA NA 0 0 0 0 1 0 0
Date         Opp         W/L         P/S         Tot Solo Asst         Sk         - Yds         QBP         TFL         Int- Yds-TD         PD         FF         FR- Yds         SpT           Sept 13         @ NO         L         S         2         1         1         0.0         0.0         NA         NA         0	Nov 20 Car W p 0 0 0 0.0 0.0 NA NA 0 0 0 0 0 0 0 0
Sept 20 Min L S 0 0 0 0.0 0.0 NA NA 0 0 0 0 0 0 0 0 0 0	Nov 24 GB L p 3 1 2 0.0 0.0 NA NA 0 0 0 0 0 0 0 0 0 0 0 0 0 0 0 0
Sept 27 Was W S 1 1 0 0.0 0.0 NA NA 0 0 0 0 0 0 0 0 0	Dec 4 @ NO L S 3 1 2 0.5 1.5 NA NA 0 0 0 0 0 0 0 0 Dec 11 Min W S 2 2 0 0.0 0.0 NA NA 0 0 0 0 0 1 0 0
Oct 4 @ Chi L IA	Dec 18 @ Oak W p 0 0 0 0.0 0.0 NA NA 0 0 0 0 0 0 0 0
Oct 11 Pit L IA	Dec 24 SD W p 1 0 1 0.0 0.0 NA NA 0 0 0 0 0 0 0 0
Oct 18 @ GB L IA	Jan 1 @ GB L S 4 2 2 1.0 2.0 NA NA 0 0 0 0 1 0 0 0
Nov 1 StL L S 2 2 0 0.0 0.0 NA NA 0 0 0 0 0 0 0	Totals 10-6 16/3 24 13 11 1.5 3.5 NA NA 0 0 0 0 1 1 0 0
Nov 8 @ Sea L p 2 2 0 0.0 0.0 NA NA 0 0 0 0 0 0 0	100 100 24 10 11 110 010 101 101 0 0 0 0 1 1 0 0
Nov 15 @ Min L S 2 1 1 0.0 0.0 NA NA 0 0 0 0 1 0 0	2012 Detroit Lions
Nov 22 Cle W S 5 3 2 0.0 0.0 NA NA 0 0 0 0 0 0 0	Date Opp W/L P/S Tot Solo Asst Sk - Yds QBP TFL Int- Yds -TD PD FF FR - Yds SpT
Nov 26 GB L S 2 0 2 0.0 0.0 NA NA 0 0 0 0 0 0 0	Sept 9 StL W p 2 2 0 0.0 0.0 NA NA 0 0 0 0 0 0 0
Dec 6 @ Cin L S 5 0 5 0.0 0.0 NA NA 0 0 0 0 0 0 0	Sept 16 @ SF L p 0 0 0 0.0 0.0 NA NA 0 0 0 0 0 0 0
Dec 13 @ Bal L S 2 1 1 0.0 0.0 NA NA 0 0 0 0 0 0 0	Sept 23 @ TEN L p 0 0 0 0.0 0.0 NA NA 0 0 0 1 0 0 0
Dec 20 Ari L S 1 1 0 0.0 0.0 NA NA 0 0 0 0 0 0 0	Sept 30 Min L S 1 0 1 0.0 0.0 NA NA 0 0 0 0 0 0 0
Dec 27 @ SF L S 1 1 0 0.0 0.0 NA NA 0 0 0 0 1 0 0	Oct 14 @ Phi W p 0 0 0 0.0 0.0 NA NA 0 0 0 0 0 0 0
Jan 3 Chi L S 1 1 0 0.0 0.0 NA NA 0 0 0 0 0 0 0	Oct 22 @ Chi L p 0 0 0 0.0 0.0 NA NA 0 0 0 0 0 0 0
Totals 2-14 13/12 26 14 12 0.0 0.0 NA NA 0 0 0 0 0 2 0 0	Oct 28 Sea W p 0 0 0 0.0 0.0 NA NA 0 0 0 0 0 0 0
and District Process	Nov 4 @ Jax W p 2 2 0 0.0 0.0 NA NA 0 0 0 0 0 0 0
2010 Detroit Lions	Nov 11 @ Min L p 4 1 3 0.0 0.0 NA NA 0 0 0 0 0 0 0
Date         Opp         W/L         P/S         Tot Solo Asst         Sk         - Yds         QBP         TFL         Int- Yds-TD         PD         FF         FR- Yds         SpT           Sept 12         @ Chi         L         p         1         1         0         1.0         8.0         NA         NA         0	Nov 18 GB L p 1 1 0 0.0 0.0 NA NA 0 0 0 0 0 0 0 0
Sept 12 @ Chi L p	Nov 22 Hou L p 1 0 1 0.0 0.0 NA NA 0 0 0 0 0 0 0 0
Sept 26 @ Min L p 1 1 0 0.0 0.0 NA NA 0 0 0 0 0 0 0 0 0	Dec2 Ind L p 1 1 0 0.0 0.0 NA NA 0 0 0 1 0 0 0 0 Dec9 @GB I p 0 0 0 00 NA NA 0 0 0 0 0 0 0 0
Oct 3 @ GB L IA	Dec 9 @ GB L p 0 0 0 0.0 0.0 NA NA 0 0 0 0 0 0 0 0 Dec 16 @ Ari L S 1 1 0 0.0 0.0 NA NA 0 0 0 1 0 0 0 0
Oct 10 StL W p 2 1 1 0.0 0.0 NA NA 0 0 0 0 0 0 0	Dec 22 Atl L S 2 1 1 0.0 0.0 NA NA 0 0 0 0 0 0 0 0
Oct 17 @ NYG L p 3 2 1 0.0 0.0 NA NA 0 0 0 0 0 0 0	Dec 30 Chi L Placed on injured reserve on Dec. 29, 2012
Oct 31 Was W p 1 1 0 0.0 0.0 NA NA 0 0 0 0 0 0 0	Totals 4-12 15/3 15 9 6 0.0 0.0 NA NA 0 0 0 3 0 0 0 0
Nov 7 NYJ L p 1 1 0 0.0 0.0 NA NA 0 0 0 0 0 0 0	10th 10 10 10 0 0 10 10 10 10 10 10 10 10 10
Nov 14 @ Buf L p 3 1 2 0.0 0.0 NA NA 0 0 0 0 0 0 0	2013 Tennessee Titans
Nov 21 @ Dal L p 2 2 0 0.0 0.0 NA NA 0 0 0 0 0 0 0	Date Opp W/L P/S Tot Solo Asst Sk - Yds QBP TFL Int- Yds -TD PD FF FR - Yds SpT
Nov 25 NE L p 2 2 0 0.0 0.0 NA NA 0 0 0 0 0 0 0	Sept 8 @ Pit W S 2 1 1 0.0 0.0 1 0 0 0 1 0 0 0
Dec 5 Chi L p 2 1 1 0.0 0.0 NA NA 0 0 0 0 0 0 0	Sept 15 @ Hou L p
Dec 12 GB W p 4 2 2 0.0 0.0 NA NA 0 0 0 0 0 0 0	Sept 22 SD W IA
Dec 19 @ TB W p 3 3 0 1.0 8.0 NA NA 0 0 0 0 0 0 0	Sept 29 NYJ W IA
Dec 26 @ Mia W p 3 2 1 0.0 0.0 NA NA 0 0 0 0 0 0 0	Oct 6 KC L IA
Jan 2 Min W p 1 1 0 0.0 0.0 NA NA 0 0 0 0 0 0 0 0	Oct 13 @ Sea L p 0 0 0 0.0 0.0 0 0 0 0 0 0 0 0 0
Totals 6-10 15/0 30 21 9 2.5 18.0 NA NA 0 0 0 0 0 1 0 0	Oct 20 SF L p 4 1 3 0.0 0.0 0 0 0 0 0 0 0 0 0 0
2011 Detroit Lions  Date: One Will Bis Tet Sale Acet Sk Vdc OBB TEL Int Vdc TD BD EE EB Vdc SaT	Nov 3 @ StL W S 6 4 2 0.0 0.0 0 0 0 0 0 0 0 0 0 0
Date         Opp         W/L         P/S         Tot Solo Asst         Sk         - Yds         QBP         TFL         Int-Yds -TD         PD         FF         FR-Yds         SpT           Sept 11         @ TB         W         p         0	Nov 10 Jax L S 2 2 0 0.0 0.0 0 0 0 0 0 1 0 0 0 0 Nov 14 Ind I S 2 1 1 00 00 0 0 0 0 0 1 0 0 0 0
Sept 11 @ TB W p 0 0 0 0.0 0.0 NA NA 0 0 0 0 0 0 0 0 Sept 18 KC W p 0 0 0 0.0 0.0 NA NA 0 0 0 0 0 0 0 0	1107 11 1110 2 0 2 1 1 010 010 0 0 0 0 0 0 0
Sept 25 @ Min W p 2 1 1 0.0 0.0 NA NA 0 0 0 0 0 0 0 0	Nov 24 @ Oak W S   6   5   1   0.0   0.0   0   0   0   0   1   0   0   0   0 Dec 1  @ Ind   L   S   4   3   1   0.0   0.0   0   0   0   0   1   0   0   0
Oct 2 @ Dal W p 0 0 0 0.0 NA NA 0 0 0 0 0 0 0	Dec 8 @ Den L S 4 2 2 0.0 0.0 0 0 0 0 0 0 0 0 0 0
Oct 9 Chi W p 0 0 0 0.0 0.0 NA NA 0 0 0 0 0 0 0	Dec 15 Ari L S 4 3 1 0.0 0.0 0 0 0 0 0 1 0 0 0 0
Oct 16 SF L p 4 2 2 0.0 0.0 NA NA 0 0 0 0 0 0 0 0	Dec 22 @ Jax W S 2 1 1 0.0 0.0 0 0 0 0 0 0 0 0 0 0
Oct 23 Atl L p 1 0 1 0.0 0.0 NA NA 0 0 0 0 0 0 0	Dec 29 Hou W S 3 2 1 0.0 0.0 0 0 0 0 0 1 0 1 0 0
Oct 30 @ Den W p 2 2 0 0.0 0.0 NA NA 0 0 0 0 0 0 0	Totals 7-9 13/10 40 26 14 0.0 0.0 1 0 0 0 7 0 1 0 0

					SA	ММІ	ЕН	ILL'S	NF	L ST	ATIS	STIC	S						
REGU	LAR SEASON	l		TAC	KLES						INT	ERCE	PTIO	NS		FUN	IBLE:	3	
Year	Team	GP	GS	Tot	Solo	Asst	Sk	Yds	QBP	TFL	No	Yds	Lg	TD	PD	FF	FR	Yds	SpT
2009	Detroit	13	12	26	14	12	0.0	0.0	NA	NA	0	0	Ō	0	0	0	2	0	0
2010	2011 Detroit 16 3 24 13 11 1.5 3.5 NA NA 0 0 0 0 1 1 0 0																		
2011	2011 Detroit 16 3 24 13 11 1.5 3.5 NA NA 0 0 0 0 0 1 1 0 0 2012 Detroit 15 3 15 9 6 0.0 0.0 NA NA 0 0 0 0 3 0 0 0 0																		
2012	2012 Detroit 15 3 15 9 6 0.0 0.0 NA NA 0 0 0 3 0 0 0																		
2013	2012       Detroit       15       3       15       9       6       0.0       0.0       NA       NA       0       0       0       3       0       0       0       0         2013       Tennessee       13       10       40       26       14       0.0       0.0       1       0       0       0       0       7       0       1       0       0																		
NFL T																			
POSTS	SEASON			TAC	KLES						INT	ERCE	PTIOI	NS		FUN	IBLES	6	
Year	Team	GP	GS	Tot	Solo	Asst	Sk	Yds	QBP	TFL	No	Yds	Lq	TD	PD	FF	FR	Yds	SpT
2011	Detroit	1	0	1	1	0	0.0	0.0	NA	NA	0	0	0	0	0	0	0	0	0
NFL T	otals	1	0	1	1	0	0.0	0.0	NA	NA	0	0	0	0	0	0	0	0	0
Tackle	-Game Highs s - 6 (Twice, I - 1 (Three tim	ast at				,			Pas	ses De	efense	ed - 1 (	10 tin	nes, la	ast vs.	Houst	on 12	/29/13	3)

Fumble Recoveries - 1 (Five times, last vs. Houston

Forced Fumble - 1 at Green Bay (1/1/12)

12/29/13)

Playoff Single-Game Highs
Tackles - 1 at New Orleans (1/7/12)





## **DAVID HINDS**

LINEBACKER • 6'0" • 235 lbs • COLLEGE: FLORIDA ATLANTIC ACQUIRED: FREE AGENT - 2014 • NFL EXPERIENCE: 1/1 HOMETOWN: MIAMI, FLA. GAMES PLAYED/GAMES STARTED: 0/0 (PLAYOFFS: 0/0)





PRO: David Hinds was originally signed as a rookie free agent by the Miami Dolphins following a three-day tryout with the team during their 2013 rookie minicamp. The 6-foot, 235-pounder spent training camp with the Dolphins before being released on the final cutdown. The Florida Atlantic product was signed by the Titans in the offseason to provide depth at the linebacker spot and on special teams coverage units.

#### **TITANS TIDBITS:**

• Forced off the football field because of grades in high school, Hinds enrolled in summer school before his junior year to start boosting his GPA and hopefully get back to doing something he loved. A little more than a year later, Hinds was on the field and able to salvage one year of football at Edison High School. The hard work on and off the gridiron was enough to earn him a scholarship to Florida Atlantic.

#### **CAREER TRANSACTIONS:**

- The Miami, Fla., native was originally signed by the Miami Dolphins as an undrafted free agent on May 5, 2013 after trying out for team during rookie mini-camp.
- · Waived by the Dolphins on Aug. 27, 2013.
- Signed by the Titans to a future contract on Jan. 8, 2014.

#### COLLEGE:

- Was a four-year letterman (2009-12) at Florida Atlantic and recorded career totals of 238 tackles, four sacks, three forced fumbles and two fumble recoveries.
- Started all 12 games as a senior in 2012 and recorded 80 tackles, 6.5 tackles for loss, one sack, two fumbles forced, two fumble recoveries and one pass defensed.
- Started all 12 games as a junior in 2011 and led the squad with 110 tackles. Recorded double-digit tackles in four games.
- Played in 11 games as a sophomore in 2010 and recorded at least one tackle in 10 games.
- Played in 10 games as a freshman in 2009. Recorded a season-high 12 tackles and a sack against Arkansas State.
- Majored in criminal justice at Florida Atlantic.

#### PERSONAL

 Attended Edison (Miami, Fla.) High School. Played just his senior season on the football team and tallied 107 tackles, three sacks, four interceptions,

two forced fumbles, one recovery and scored once.

- Was a three-sport athlete playing football, basketball and track.
- · Born David Hinds on Feb. 25, 1990 in Kingston, Jamaica.





## TYLER HORN

GUARD/CENTER • 6'4" • 305 lbs • COLLEGE: MIAMI (FLA.) ACQUIRED: FREE AGENT - 2013 NFL EXP. (NFL/TITANS): 1/1 • HOMETOWN: MEMPHIS, TENN. GAMES PLAYED/GAMES STARTED: 0/0 (PLAYOFFS: 0/0)



PRO: A first-year offensive lineman, Tyler Horn rejoined the Titans during the 2013 campaign for a second stint on the practice squad, where he spent the final five weeks of the season. He was re-signed to a future contract at the conclusion of 2013. He previously spent more than half of the 2012 campaign on the Titans practice squad. The former University of Miami standout initially entered the NFL in 2012 as an undrafted free agent with the Atlanta Falcons and has also spent time with the Houston Texans.

#### **TITANS TIDBITS:**

• Horn is a native of Memphis, Tenn. He attended Memphis University School and helped the Owls to back-to-back high school state championships during his sophomore and junior seasons.

#### **CAREER TRANSACTIONS:**

- The native of Memphis, Tenn., was signed by the Atlanta Falcons as a rookie free agent on April 30, 2012.
- Waived by the Falcons on Aug. 31, 2012.
- Signed to the Titans practice squad on Oct. 23, 2012.
- Signed by the Houston Texans on May 15, 2013 and waived on Aug. 31, 2013.
- Signed by the Titans to the practice squad on Nov. 27, 2013.
- · Re-signed by the Titans on Dec. 31, 2013.

#### **SEASON RECAPS:**

**2013 (0/0 - Tennessee):** Spent the final five games with the Titans on the practice squad.

**2012 (0/0 - Tennessee):** Spent the final nine games with the Titans on the practice squad.

#### **COLLEGE:**

 Started his final 25 games at center for Miami and played in 34 total games during his career.

- As a senior (2011), named a second-team All-ACC selection and team captain after starting at center in all 12 games. Blocked for running back Lamar Miller, who rushed for 1,335 yards and nine touchdowns while averaging 5.6 yards per carry.
- Anchored an offensive line that allowed the Hurricanes to average 145.7 rushing yards per game and 4.4 yards per carry in 2011.
- As a junior (2010), started all 13 games at center.
- Played in seven games as a sophomore (2009) and two games as a redshirt freshman (2008).
- Received his degree in business management with a double major in English literature.

#### **PERSONAL:**

- Prepped at Memphis (Tenn.) University School and helped his high school team win back-to-back state championships during his sophomore and junior seasons.
- Voted Team MVP after his senior season in 2006 as an offensive tackle.
- · Also played varsity basketball as a junior.
- List of favorites: (TV show) "Futurama"; (book) "To Kill a Mockingbird"; (food) pizza; and (favorite sports team other than the Titans) Memphis Grizzlies.
- Born James Tyler Horn on March 1, 1989 in Memphis, Tenn.

### TYLER HORN'S NFL STATISTICS

#### **REGULAR SEASON**

Year	Team	GP GS
2012	Tennessee	Practice Squad
2013	Tennessee	Practice Squad
NFL T	otals	0 0





## MARQUESTON HUFF

DEFENSIVE BACK • 5'11" • 196 lbs • COLLEGE: WYOMING ACQUIRED: 4TH ROUND - 2014 • NFL EXPERIENCE: ROOKIE HOMETOWN: TEXARKANA, TEXAS

GAMES PLAYED/GAMES STARTED: 0/0 (PLAYOFFS: 0/0)



PRO: The Titans used their second of two fourth-round picks in the 2014 NFL Draft on the versatile Marqueston Huff (pronounced mar-QUEST-un). The 5-foot-11-inch, 196-pounder played cornerback for Wyoming for his first three seasons before moving to free safety for his senior campaign. At the 2014 NFL Scouting Combine, he ran a 4.49-second 40-yard dash. Huff will have a chance to contribute immediately on special teams and will add depth in the secondary.

#### **CAREER HIGHLIGHTS:**

- As a senior at Wyoming, Huff's first season at safety, he was named second-team All-Conference after leading Mountain West defensive backs with 127 tackles.
- As a sophomore cornerback, Huff set career highs with three interceptions and three forced fumbles. He scored two touchdowns on fumble returns.

#### **TITANS TIDBITS:**

- Despite his many accomplishments in college, Huff says a special teams
  play stands out above all else as the most memorable. In his first college
  game, he helped preserve a Wyoming victory over Southern Utah by
  downing a punt on the two-yard line with a minute remaining in the fourth
  quarter.
- His wife, Sherelle, is in the Air Force Reserves.
- He overcame difficult circumstances as a child, thanks in large part to his aunt and uncle, Rhonda and Richard Carson, who took their nephew in when he was in the second grade.
- Huff is good friends with 49ers running back LaMichael James, who grew up in the same neighborhood in Texarkana.

#### **CAREER TRANSACTIONS:**

• The Texarkana, Texas, native was selected by the Titans in the fourth round (122nd overall) of the 2014 NFL Draft.

#### COLLEGE:

 In a four-year career at Wyoming, Huff started 35 of 49 career games, playing his first three seasons at cornerback and his final season at free safety. He ended his Wyoming career with six interceptions, tying him for 11th in school history. His career totals also included 249 total tackles, seven tackles for loss, three forced fumbles, six fumble recoveries and 16 passes defensed.

AS A SENIOR (2013), he transitioned to free safety and earned second-team All-Mountain West Conference honors in voting by conference head coaches and media. He was voted one of four team captains. He led all Mountain West defensive backs with 127 total tackles and also registered three tackles for loss, one forced fumble, two fumble recoveries, two interceptions, six passes defensed and a blocked field goal. His tackle tally also ranked third in the Mountain West and ninth in the nation (10.6 per game).

- At Nebraska (8/31), earned Mountain West Conference Defensive Player
  of the Week honors for his performance in the season opener. Credited
  with 18 tackles, one forced fumble, one fumble recovery and one pass
  defensed.
- At Texas State (9/28), recorded 11 tackles and an interception.
- Against Colorado State (10/19), notched seven tackles and an interception.
- At Utah State (11/30), in his final regular-season game as a Cowboy, credited with 20 tackles, tying him for the third best single-game performance in Cowboy history.

**AS A JUNIOR (2012)**, he finished fifth on the team with 57 tackles and was second on the team with seven pass breakups. Added 1.5 tackles for loss, a blocked extra point, and played a part in three turnovers—one fumble recovery and two forced fumbles. Named the team's Defensive Back of the Year and also received the Hammer Award for the most number of big hits throughout the season.

- At UNLV (11/17), his forced fumble at the UW one-yard line saved a touchdown in the third quarter of a game Wyoming won 28-23. Named the MW Defensive Player of the Week for his performance.
- At Idaho (9/22), posted a season-high 10 tackles.

**AS A SOPHOMORE (2011)**, he played in 13 games in his first year as a full-time starter at cornerback and led the team with six total takeaways. Posted 47 tackles, 2.5 tackles for loss, three fumble recoveries, three interceptions and two passes defensed. He was responsible for both of Wyoming's two defensive scores on fumble returns of eight and 48 yards.

- At Bowling Green (9/17), his eight-yard fumble return for a touchdown was a turning point in the Cowboys' close win over Bowling Green.
- At Air Force (11/12), helped seal the win with a 48-yard fumble return touchdown with just 25 seconds left in the game.
- At Colorado State (12/3), recorded a touchdown-saving interception in the end zone.

AS A FRESHMAN (2010), appeared in all 12 games and finished with 18 tackles, one interception and one pass breakup. Played as a nickel back and on special teams. Totaled 18 tackles and an interception.

- Against Utah (10/16), recorded his first career interception to go with two tackles.
- Maiored in communications.

- Married to Sherelle, the couple splits time between Nashville and Texarkana, Texas. Has a daughter, Samari.
- Attended Liberty-Eylau (Texarkana, Texas) High School, where he was a two-time team captain and was named All-Northeast Texas and All-District as a senior.
- Intercepted three passes, was credited with 85 tackles, forced three fumbles, recovered one fumble and blocked one punt during his senior season.
- As a junior, received All-District honors in football after he intercepted two passes, made 53 tackles, forced one fumble and blocked two field goals.
- Also named All-State in track and field as a sprinter and high jumper as a junior.
- During his time in Laramie, Wyo., he worked extensively with children at Cathedral Home for Children.
- List of favorites: (movie) "The Lion King"; (TV show) "Love and Hip Hop"; (actor) Jamie Foxx; (music artists) Lil Boosie and Yo Gotti; (video game) NBA 2K; (school subject) Math and P.E.; (car) 1996 Chevy Impala; and (food) soul food and southern cooking.
- Born Marqueston Devonte Huff on April 6, 1992 in Salinas, Calif.

			N	ЛAR	QUE	STO	N H	UFF'	s co	LL	EGE S	STA	TIS	rics				
REGU	LAR SEASON	١		Т	ACKL	ES				INT	ERCE	OIT	NS		FUN	/IBLE	S	
Year	Team	GP	GS	Tot	Solo	Asst	Sk	Yds	TFL	No	Yds	Lg	TD	PD	FF	FR	Yds	
2010	Wyoming	12	0	18	9	9	0.0	0	0.0	1	0	0	0	1	0	0	0	
2011	Wyoming	13	13	47	27	20	0.0	0	2.5	3	5	5	0	2	0	3	56	
2012	Wyoming	12	10	57	30	27	0.0	0	1.5	0	0	-	0	7	2	1	0	
2013	Wyoming	12	12	127	74	53	0.0	0	3.0	2	0	0	0	6	1	2	0	
Colleg	e Totals	49	35	249	140	109	0.0	0	7.0	6	5	5	0	16	3	6	56	

<u>Single-Game Highs</u> Tackles - 20 at Utah State (11/30/13)

Interceptions - 1 (five times, last vs. Colorado State, 10/19/13)

Passes Defensed - 3 (twice, last vs. Northern Colorado, 9/14/13)

## 15



## JUSTIN HUNTER

WIDE RECEIVER • 6'4" • 203 lbs • COLLEGE: TENNESSEE ACQUIRED: 2ND ROUND - 2013 • NFL EXPERIENCE: 2/2 HOMETOWN: VIRGINIA BEACH, VA.

GAMES PLAYED/GAMES STARTED: 14/0 (PLAYOFFS: 0/0)



PRO: Justin Hunter adds big-play potential to a talented corps of wide receivers that also includes veterans Nate Washington and Kendall Wright. The Titans coveted the University of Tennessee product in the second round of the 2013 NFL Draft and traded up to acquire him. His speed (4.40-second 40-yard dash), leaping ability (39½-inch vertical jump, 10-foot-7-inch broad jump) and receiving radius (6-feet 4-inches tall, 78-inch wingspan) provide quarterbacks an inviting target that is difficult for defenders to cover. He averaged 19.7 yards per reception and scored four touchdowns during his rookie campaign.

#### **CAREER HIGHLIGHTS:**

- As a rookie in 2013, Hunter totaled 18 receptions for 354 yards and four touchdowns. His four touchdown receptions tied Kendall Wright (2012) and Tyrone Calico (2003) for the most by a franchise rookie since Chris Sanders' nine in 1995.
- Hunter scored touchdowns on his first two career NFL receptions. He caught a game-winning, 34-yard touchdown pass against San Diego on Sept. 22, 2013, and he next hauled in a 15-yard touchdown pass against the New York Jets on Sept. 29, 2013.
- As a junior at Tennessee, Hunter returned from an ACL injury he suffered in 2011 and led the Volunteers with 73 receptions for 1,083 yards and nine touchdowns.

#### **TITANS TIDBITS:**

- Hunter was one of the nation's top track-and-field athletes in high school. He finished as the top junior in the long jump at the 2010 USA Outdoor Championships with a leap of 25-feet-10¾-inches and qualified for IAAF World Junior Championships. *Track & Field News* rated him the country's No. 3 long jumper, No. 7 high jumper and No. 14 triple jumper. He won Virginia state titles in both the high jump and long jump and finished second in the triple jump.
- Hunter continued his track and field career as a freshman at Tennessee. He was named first-team USTFCCCA Indoor All-American in the long jump after finishing eighth at the NCAA Indoor Championships with a leap of 25-feet 4½-inches. He was also named to the SEC Indoor All-Freshman Team as the highest finishing rookie in the long jump at the league championships. Earlier in the season he set the Tennessee freshman indoor record with a long jump of 26-feet 1½-inches. He also competed in the triple jump and placed 10th in the high jump at the SEC Outdoor meet.

#### **CAREER TRANSACTIONS:**

 The Virginia Beach, Va., native was selected by the Titans in the second round (34th overall) of the 2013 NFL Draft, a pick acquired from the San Francisco 49ers in exchange for the 40th overall pick (second round), the 216th overall pick (seventh round) and a 2014 third-round pick.

#### **SEASON RECAPS:**

**2013** (14/0): Appeared in 14 games as a reserve wide receiver in his rookie campaign. Led the team with a 19.7-yard per catch average on 18 receptions and 354 yards. Tied for second on the team with four receiving touchdowns. Led or tied for the team lead in receptions twice in 2013 (at OAK, at DEN). Led the team in receiving yards twice in 2013 (at OAK, at DEN). Posted two career 100-yard receiving performances (at OAK, at DEN)

- At Houston (9/15), made his NFL debut as a reserve at wide receiver.
- Against San Diego (9/22), caught the game-winning, 34-yard touchdown on his first career catch. Gave the Titans a 20-17 lead with a leaping, 34-yard touchdown grab in the end zone with 15 seconds remaining in the fourth quarter. He became the first NFL rookie since Jacksonville's Ernest

Wilford on Sept. 12, 2004 to score a game-winning touchdown with 15 seconds or less remaining in the game on his first career reception.

- Against N.Y. Jets (9/29), gave the Titans a 24-6 lead with a leaping, acrobatic 15-yard touchdown catch in the end zone with two seconds left to play in the second quarter. It was his second touchdown catch in two NFL receptions.
- At St. Louis (11/3), hauled in two third-down conversions for 13 yards.
- Against Jacksonville (11/10), hauled in two receptions for 51 yards. Set up the Titans' first field goal of the game with a 40-yard catch down the left sideline in the third quarter.
- At Oakland (11/24), tied for the team lead with a career-best six receptions for a team-best 109 receiving yards with a touchdown. Five of his six receptions were third-down conversions. Extended the Titans' first scoring drive with a 13-yard reception on third-and-11 in the opening stanza. Gave the Titans a 13-9 lead with a nifty catch-and-run along the sideline for a 54-yard touchdown in the third quarter. Kept the Titans' field goal drive alive in the second half with a 12-yard catch on third-and-seven. Extended the Titans' game-winning touchdown drive in the fourth quarter with a pair of third-down conversions: an eight-yard catch on third-and-seven and a nine-yard completion on third-and-six.
- At Denver (12/8), led the team with a career-high 114 receiving yards on a team-best four receptions, including a 41-yard touchdown catch. Kept a touchdown drive alive with a 10-yard catch on third-and-five, and on the next play, got open down the left sideline for a 57-yard reception down to the Broncos' one-yard line. Cut the Broncos' lead to 34-28 by hauling in 41-yard play-action bomb from Ryan Fitzpatrick in the third quarter.

#### **COLLEGE:**

- During a three-year career at Tennessee, appeared in 28 games with 17 starts. He totaled 106 receptions for 1,812 yards and 18 touchdowns (17.1 avg.) He also returned four punts for 21 yards and blocked a kick. His 1,812 receiving yards ranked 11th on the school's career list. His eight 100-yard receiving performances tied Tim McGee and Peerless Price for third all-time by a Volunteer, topped by Joey Kent (15) and Marcus Nash (11). His 18 touchdown catches tied Cory Fleming and Denarius Moore for fifth on the school's career charts, surpassed only by Kent (25), Cedrick Wilson (24), Nash (20) and Price (19).
- As a junior (2012), returned from a knee injury to play and start in all 12 games. Led the Vols with 73 catches for 1,083 yards and nine receiving touchdowns. Named All-SEC by CBSSports.com, second-team All-SEC by the league's coaches and Associated Press, and All-American by Pro Football Weekly. Ranked 19th in the NCAA and third in the SEC in receiving yards. Ranked 24th in the NCAA and third in the SEC in receiving yards per game (90.3). Recorded the second-highest single-season reception total in school history (76 by Marcus Nash in 1997). Finished third in school history in single-season receiving yards (Robert Meachem, Nash). Became the eighth Vol in history with a 1,000-yard receiving season.
- As a freshman (2010), played in 13 games with a pair of starts and caught 16 passes for 415 yards and seven touchdowns. Broke Tennessee's freshman record for receiving touchdowns and tied for first among all NCAA FBS freshmen receivers. Four of his seven touchdowns were 30 yards or longer. Led the team with a 25.9-yard receiving average. Earned Coaches' All-SEC Freshman Team honors.
- Majored in sociology.

- Splits time between Nashville and Virginia Beach, Va., with his sons, Braylon and Justin Jr.
- Attended Ocean Lake (Virginia Beach, Va.) High School, where as a

senior he tallied 46 receptions for 714 yards and nine touchdowns.

- Earned Virginia High School Coaches AAA All-State honors and was named the No. 75 overall prospect, the No. 8 overall wide receiver in the nation and the No. 3 prospect in Virginia by Rivals.com.
- As a junior in 2008, caught 34 passes for 545 yards and 13 touchdowns.
- Won the long jump junior portion of 2010 USA Outdoor Championships with a leap of 25-feet-10%-inches and qualified for IAAF World Junior Championships. *Track & Field News* rated him the country's No. 3 long jumper, No. 7 high jumper and No. 14 triple jumper. Posted a career-best high jump of 7-feet-3-inches.
- Won Virginia Class AAA state championship in the high jump and long jump as a junior.
- Placed second in state triple jump, ninth in 300M hurdles and ran a leg on Ocean Lakes' third-place 4x100-meter relay team.
- · Also competed on the basketball team at Ocean Lakes.
- On Twitter: @justinhunter\_11.
- On Instagram: @justinhunter11.
- List of favorites: (movies) comedies; (TV show) "The Wayans Bros."; (music artists) Kanye West and Kid Cudi; (school subject) history; (car) Lexus; (video game) NBA 2K; (food) lasagna; (athletes as a child) Kobe Bryant and Randy Moss; and (pro sports team as a child) Los Angeles Lakers.
- Born Justin Scott Parker Hunter on May 30, 1991 in Virginia Beach, Va.

						JUS	TIN F	IUN'	TER'	S GAN	ΛE	-BY-	GAI	ME					
2013 Ten	nesse	e Titans			RE	CEIVING				Nov 10		Jax	L	р	2	51	25.5	40	0
Date		Opp.	W/L	P/S	No	Yds	Avg	Lg	TD	Nov 14		Ind	L	p	0	0	-	0	0
Sept 8	@	Pit	W	IA			-	_		Nov 24	@	Oak	W	p	6	109	18.2	54t	1
Sept 15	@	Hou	L	р	0	0	-	0	0	Dec 1	@	Ind	L	р	1	9	9.0	9	0
Sept 22		SD	W	р	1	34	34.0	34t	1	Dec 8	@	Den	L	p	4	114	28.5	57	1
Sept 29		NYJ	W	p	1	16	16.0	16t	1	Dec 15		Ari	L	ΙÄ					
Oct 6		KC	L	p p	0	0	-	0	0	Dec 22	@	Jax	W	р	0	0	-	0	0
Oct 13	@	Sea	L	р	1	8	8.0	8	0	Dec 29		Hou	W	p	0	0	-	0	0
Oct 20		SF	L	p p	0	0	-	0	0	Totals			7-9	14/0	18	354	19.7	57	4
Nov 3	@	StL	W	р	2	13	6.5	8	0										
										1									

				JUST	IN HU	INTER	'S NF	L STAT	ISTICS	•					
REGU	EGULAR SEASON RECEIVING RUSHING														
Year	Team	GP	GS	No	Yds	Avg	Lg	TD	Att	Yds	Avg	Lg	TD		
2013	Tennessee	14	0	18	354	19.7	57	4	0	0	-	0	0		
NFL T	otals	14	0	18	354	19.7	57	4	0	0	-	0	0		

#### Single-Game Highs

Receptions - 6 at Oakland (11/24/13) Receiving Yards - 114 at Denver (12/8/13) Long Reception - 57 at Denver (12/8/13)

Touchdowns - 1 (Four times, last at Denver 12/8/13)





## ANTONIO JOHNSON

DEFENSIVE LINEMAN • 6'3" • 328 lbs • COLLEGE: MISSISSIPPI ST. ACQUIRED: UNRESTRICTED FREE AGENT (IND) - 2013
NFL EXP. (NFL/TITANS): 8/3 • HOMETOWN: LELAND, MISS.
GAMES PLAYED/GAMES STARTED: 83/52 (PLAYOFFS: 5/5)



PRO: Antonio Johnson returned to Tennessee during the 2013 offseason to help provide a run-stuffing presence in the middle of the Titans' defensive line. The 6-foot-3-inch, 328-pounder is a strong and agile lineman in 3-4 and 4-3 schemes. After the Titans selected him in the fifth round of the 2007 NFL Draft from Mississippi State, he spent five seasons as a member of the Indianapolis Colts franchise. The Colts signed him to their active roster from the Titans practice squad midway through the 2008 campaign.

#### **CAREER HIGHLIGHTS:**

- In 2013, Johnson returned to the Titans and played in all 16 games for the second time in his career. He set a career high with three sacks and also totaled 35 tackles.
- In 2012, Johnson manned the middle of the Colts 3-4 defense and compiled 30 tackles.
- In 2011, Johnson saw action in 16 games with 12 starts and totaled 20 tackles and two passes defensed.
- In 2009, Johnson helped the Indianapolis Colts reach the Super Bowl by collecting a career-high 57 tackles, a sack and two quarterback pressures.

#### **TITANS TIDBITS:**

- Johnson faced a difficult decision entering his senior year in high school because his football eligibility was exhausted. Instead of staying in school, Johnson and his parents decided the best thing for him to do was drop out of high school and obtain his GED. After gaining his GED Johnson enrolled at Mississippi Delta Community College to play football and improved his grades before eventually transferring to Mississippi State. Johnson is only nine hours short from receiving his degree in teaching and coaching and promises to his family that he will finish.
- Raised in Leland, Miss., (population of 5,500) Johnson is a down to earth person that leans on his work ethic and humble beginnings. Johnson has attended Beautuh Grove Baptist Church in Leland his entire life.
- Johnson was given the nickname "Mook" by his mother because that was the only name that he would warmly acknowledge as a baby.
- Johnson has a tattoo honoring his late grandmother, Ruby Lee Wright, on his inner left arm. He also has a tattoo of his late grandmother, Myrtle P. Johnson on his inner right arm. Their legacies serve as inspiration for him to excel on the football field.

#### **CAREER TRANSACTIONS:**

- The Leland, Miss., native was originally selected by the Titans in the fifth round (152nd overall) in the 2007 NFL Draft.
- Released by the Titans on Aug. 30, 2008 and signed to the team's practice squad a day later.
- Signed by the Indianapolis Colts to their 53-man roster from the Titans' practice squad on Nov. 4, 2008.
- Signed by the Titans as an unrestricted free agent on May 13, 2013.

#### **SEASON RECAPS:**

2013 (16/6 - Tennessee): Played in all 16 games with six starts at defensive tackle and collected 35 tackles and a career-high three sacks. Registered three quarterback pressures, two tackles for loss and a pass defensed. Tied for the team lead in sacks three times (vs. SD, vs. KC, vs. SF).

- At Houston (9/15), saw significant action as a reserve at defensive tackle and compiled two tackles, including a stop for loss. Stuffed Ben Tate for no gain on a rush off right tackle in the fourth quarter. Stonewalled Arian Foster for a four-yard loss.
- Against San Diego (9/22), made his first start of the season at defensive tackle and notched three tackles, including a sack and a quarterback

pressure. Teamed with Colin McCarthy to stuff Ryan Mathews for no gain on a rush off right guard in the first quarter. Dropped Philip Rivers for a four-yard sack in the third quarter.

- Against Kansas City (10/6), sacked Alex Smith for an eight-yard loss in the second quarter.
- Against San Francisco (10/20), started at defensive tackle and notched a season-high six tackles, including a sack. Dropped Colin Kaepernick for a one-yard sack in the second quarter.
- At Denver (12/8), totaled four tackles. Forced the Broncos to punt by stuffing Montee Ball for no gain on a third-and-one rush in the first quarter.
- Against Houston (12/29), started at defensive tackle and tallied three tackles and a pass defensed.

**2012 (14/13, 1/1 – Indianapolis):** Played in 14 games with 13 starts at the nose tackle position. Complied 30 tackles (20 solo).

- Against Jacksonville (9/23), notched five tackles starting at nose tackle.
- Against N.Y. Jets (10/14), added five tackles starting at nose tackle.
- At Jacksonville (11/8), finished with one tackle in a Colts 27-10 victory. Helped limit the Jaguars to 37 net rushing yards.
- At Detroit (12/2), contributed with a season-high eight tackles (seven solo) in the team's 35-33 victory.
- At Baltimore (1/6), started at nose tackle in the team's Wild Card playoff and notched four tackles.

**2011 (16/12 – Indianapolis):** Appeared in 16 games with 12 starts and totaled 20 tackles (eight solo) and two passes defensed.

- Against Cleveland (9/18), started at defensive tackle and recorded three tackles (one solo).
- Against Pittsburgh (9/25), posted two tackles and one pass defensed while helping to limit the Steelers to 67 total rushing yards.
- Against Atlanta (11/6), saw action on the defensive line and finished with two tackles and one pass defensed.

**2010** (14/2, 0/0 – Indianapolis): Appeared in 14 games with two starts at defensive tackle and finished the season with 26 tackles (20 solo), half of a sack, one fumble recovery and three quarterback pressures. Was inactive for two regular season contests and for the Wild Card Playoff game against the New York Jets (1/8).

- Against Cincinnati (11/14), had two tackles and one fumble recovery.
- At New England (11/21), totaled four tackles.
- Against San Diego (11/28), registered two tackles and half of a sack.
- At Oakland (12/26), logged five tackles.

**2009 (15/15, 3/3 – Indianapolis):** Started 15 games and totaled a careerhigh 57 tackles (37 solo), a sack and two quarterback pressures. Was inactive for the regular season finale at Buffalo (1/3).

- Against Jacksonville (9/13), had a season-high nine tackles (five solo).
- Against San Francisco (11/1), posted seven tackles and his first career
- At Baltimore (11/22), notched seven tackles.
- Against Tennessee (12/6), recorded eight stops and two quarterback pressures.
- Against New Orleans (2/7), compiled two tackles in Super Bowl XLIV.

**2008** (8/4, 1/1 – Indianapolis): Saw action in eight games for the Colts, starting the final four contests of the season. Finished the year with 31 tackles (21 solo). Spent the first eight weeks on the Titans' practice squad before being signed by the Colts to their active roster on Nov. 4, 2008.

• At Pittsburgh (11/9), tallied eight tackles.

- At Cleveland (11/30), collected seven solo stops.
- At San Diego (1/3), started at defensive tackle in the Wild Card Playoff game and notched four stops.

**2007 (0/0, 0/0 – Tennessee):** Missed the entire season after suffering a knee injury early in training camp. Was placed on injured reserve on Aug. 9, 2007

#### **COLLEGE:**

- Attended Mississippi State and played in 23 games with five starts and registered 36 tackles, 2.5 sacks, seven tackles for loss and two fumble recoveries.
- Coming out of high school, Johnson went to Mississippi Delta Community College for two years where he was an honorable mention All-America selection as a sophomore before transferring to Mississippi State.
- Was named the Most Improved Defensive Player for the Bulldogs during the spring practices leading up to his senior season. As a senior, played in all 12 contests posting five starts at nose guard and recorded career-highs in tackles (21), tackles for loss (4) and fumble recoveries (2). Also posted one blocked kick.
- As a junior, played in 11 games in a reserve role and tallied 15 tackles, three tackles for loss and 2.5 sacks.
- As a sophomore at Mississippi Delta Community College, named honorable mention All-America prior to season by J.C. Grid-Wire Magazine and ranked No. 24 on Jackson Clarion-Ledger list of the top junior college prospects in state of Mississippi. Posted 20 tackles, five quarterback pressures and three forced fumbles.
- Majored in teaching and coaching at Mississippi State.

- Married to Ebony. The couple has two daughters, Mahogany and Malia, and split time between Nashville and Leland, Miss.
- Attended Leland (Miss.) High School and played football for two years, sophomore and junior years. Played fullback, linebacker, defensive end and defensive tackle.
- Also played baseball and basketball in high school.
- List of favorites: (movie) "Boyz n the Hood"; (TV show) "The Jamie Foxx Show"; (actor) Samuel L. Jackson; (actress) Halle Berry; (music artist Avant; (vacation getaway) Florida; and (food) chicken.
- Born Antonio Rico Johnson on Dec. 8, 1984 in Greenville, Miss.

	ANTONIO JOHNSON'S GAME-BY- 2007 Tennessee Titans 2010 Indianapolis Colts														0	П	NS	60	N'S (	A£	M	Ξ-	BY	<b>'-G</b>	AV	ΙE											
2010 11141141000000000000000000000000000																																					
Date	qqO			Tot S	Solo	Asst	Sk	- Yds	QBP	TFL	Int-	Yds ·	-TD	PD	FF	FR - '	Yds :	Ta2	Date	Opp			P/S	Tot So	olo Asst	Sk	- Yds	QBP	TFL	Int-	Yds	-TD	PD F	F FR	- Yds	Sn1	r
								ured res										-	Sept. 12				D	1	0 1	0.0	0	NA.	NA	0	0	0	0	0 (		_	_
Totals		0-0	0/0	0	0	0	0.0	0.0	0	0	0	0	0	0	0	0	0	0	Sept. 19		V	V .	D	1	1 0	0.0	0	NA	NA	0	0	0	0	0 (	) ()	) (	)
																			Sept. 26				D D	1	1 0	0.0	0	NA	NA	0	0	0	0	0 (		) (	)
2008 Ind	ianapolis	Colt	S																Oct. 3	@ Ja			D	2	2 0	0.0	0	NA	NA	0	0	0	0	0 (	) 0	) (	)
Date	Opp	W/L	P/S	Tot S	Solo	Asst	Sk	- Yds	QBP	TFL	Int-	Yds -	-TD	PD	FF	FR - '	Yds :	SpT	Oct. 10	KC	V	V .	D	0	0 0	0.0	0	NA	NA	0	0	0	0	0 (	) ()	) (	)
Nov. 9	@ Pit	W	р	8	3	5	0.0	0	NA	NA	0	0	0	0	0	0	0	0	Oct. 17	@ Wa	ıs V	V .	D	3	0 3	0.0	0	NA	NA	0	0	0	0	0 (	) (	) (	)
Nov. 16	Hou	W	p	4	4	0	0.0	0	NA	NA	0	0	0	0	0	0	0	0	Nov. 1	Hou	V	V 1	A	-		• • •				-		-	-				
Nov. 23	@ SD	W	D	1	1	0	0.0	0	NA	NA	0	0	0	0	0	0	0	0	Nov. 7	@ Ph																	
Nov. 30	@ Cle	W	D	7	7	0	0.0	0	NA	NA	0	0	0	0	0	0	0	0	Nov. 14	Cin	V		n	2	2 0	0.0	0	NA	NA	0	0	0	0	0 1	1 0	) (	)
Dec. 7	Cin	W	Ś	2	1	1	0.0	0	NA	NA	0	0	0	0	0	0	0	0	Nov. 21	@ NE	i		n n	4	4 0	0.0	0	NA	NA	0	0	0	0	0 (	) (	) (	)
Dec. 14	Det	W	S	2	2	0	0.0	0	NA	NA	0	0	0	0	0	0	0	0	Nov. 28	SD	i		r n	2	1 1	0.5	1	NA	NA	0	0	0	0	0 (	) (	) (	)
Dec. 18	@ Jax	W	S	4	1	3	0.0	0	NA	NA	0	0	0	0	0	0	0	0	Dec. 5	Dal	Ĺ	- 1	r n	2	1 1	0.0	0	NA	NA	0	U	0	0	0 (	, ,	,	,
Dec. 28	Ten	W	S	3	2	1	0.0	0	NA	NA	0	0	0	0	0	0	0	0	Dec. 9	@ Te		- 1	r n	1	1 0	0.0	0	NA	NA	0	U	0	0	0 (	, ,	,	,
Totals		8-0	8/4	31	21	10	0.0	0.0	NA	NA	0	0	0	0	0	0	0	0	Dec. 19	Jax	· v		r n	0	0 0	0.0	0	NA	NA	0	0	n	0	0 (	, ,	,	ì
2008 Pla	voffs		٠, .	•							•	•	•	•	•	•	•	٠	Dec. 19	@ Oa			S S	5	5 0	0.0	0	NA	NA	0	U	٥	0	0 (	, ,	) (	)
Jan. 3	@ SD	1	S	4	2	2	0.0	0	NA	NA	0	0	0	0	0	0	0	0	Jan. 2	Ten	N V		S	2	2 0	0.0	0	NA	NA	0	0	0	0	0 (	, ,	) (	1
Totals	@ OD	0-1	1/1	4	2	2	0.0	0.0	N/A	N/A	0	0	0	0	0	0	0	0	Totals	1611		-6 1			20 6	0.5	1.0	NA	NA	0	0	0	0	0 (	1 0		_
Totals		0 1	1/1	7	-	-	0.0	0.0	IWA	INA	٠	٠	٠	٠	٠	٠	٠	٠	2010 Pla	woffe	10	-0 1	4/2	20	20 0	0.5	1.0	IVA	INA	U	U	U	U	U		, (	'
2009 Ind	iananolio	Colt																	Jan. 8	NYJ	L	. 1/	٨														
Date	Opp		P/S	Tot S	Solo?	Acct	٩k	- Yds	QBP	TFL	Int-	Vde .	.TD	ΡN	FF	ED - '	Vde (	SnT	Totals	INIJ	0-		0/0	0	0 0	0.0	0.0	0	0	0	0	0	0	0 (	) (	) (	_
Sept. 13		W	S	9	5	4	0.0	0	NA	NA	0	0	٥	0	0	Λ-	0	0	TOTALS		0-		0/0	U	0 0	0.0	0.0	U	U	U	U	U	U	0 (	, ,	, (	'
Sept. 13	@ Mia	W	S	4	4	0	0.0	0	NA	NA	0	0	0	0	0	٥	0	0	2011 Inc	d'anana	:. C.	-14-															
Sept. 27	@ Ari	W	S	0	0	0	0.0	0	NA	NA	0	٥	٥	0	0	٥	0	0	Date	nanapo Opp		ons /L I	D/C 1	Ta4 C	olo Asst	Sk	- Yds	QBP	TFL	ln4	Yds	TD	PD F	F FR	? - Yds		,
Oct. 4	Sea	W	S	2	1	1	0.0	0	NA	NA	0	٥	٥	0	0	٥	0	0	Sept. 11			/L !	7/3	00.30	0 0	0.0	- rus	NA	NA	0	rus	-וט	רט ר ח	O (			_
Oct. 11	@ Ten	W	S	4	١	1	0.0	0	NA	NA	0	٥	٥	٥	0	٥	0	0				-	þ	•	0 0		•			0	0	0	0	•	, ,	,	,
Oct. 25	@ StL	W	S	1	0	1	0.0	0	NA	NA	0	0	0	0	0	0	0	0	Sept. 18		L		S S	3	0 3	0.0	0	NA	NA	0	0	0	0	0 (	) 0	) ( ) (	1
Nov. 1	SF	W	S	7	0	2	1.0	3.0	NA	NA	0	0	0	0	0	0	0	0	Sept. 25		L		_	2	1 1	0.0	0	NA	NA	0	0	0	1	0 (	) (	,	,
		W	•	1	3	1		3.0			0	0	0	0	0	0	0	0	Oct. 3	@ TB	L		S	2	1 1	0.0	0	NA	NA	0	0	0	0	0 (	) (	) (	1
Nov. 8	Hou		S	5	4		0.0	•	NA	NA	0	0	0	0	0	0	-	•	Oct. 9	KC	L		S	1	0 1	0.0	0	NA	NA	0	0	0	0	0 (	) (	) (	1
Nov. 15	NE ® D-I	W	S	3	1	2	0.0	0	NA	NA	Û	Ú	U	U	U	U	0	0	Oct. 16	@ Cir			S	0	0 0	0.0	0	NA	NA	0	0	0	0	0 (	) 0	,	,
Nov. 22	@ Bal	W	S	(	4	3	0.0	0	NA	NA	U	U	U	U	U	U	0	0	Oct. 23	@ NC			S	2	2 0	0.0	0	NA	NA	0	0	0	0	0 (	) 0	) (	,
Nov. 29	@ Hou	W	S	4	3	1	0.0	0	NA	NA	0	Ú	0	U	0	U	0	0	Oct. 30	@ Te		- 1	p	1	1 0	0.0	0	NA	NA	0	0	0	0	0 (	) 0	) (	,
Dec. 6	Ten	W	S	8	5	3	0.0	0	NA	NA	0	U	0	0	0	0	0	0	Nov. 6	Atl	L	- 1	p	2	0 2	0.0	0	NA	NA	0	0	0	1	0 (	) 0	,	,
Dec. 13	Den	W	S	1	0	1	0.0	0	NA	NA	0	0	0	0	0	0	0	0	Nov. 13	Jax	L		S	0	0 0	0.0	0	NA	NA	0	0	0	0	0 (	, ,	'	,
Dec 17	@ Jax	W	S	3	3	0	0.0	0	NA	NA	0	0	0	0	0	0	0	0	Nov. 27	Car	L		S	1	0 1	0.0	0	NA	NA	0	0	0	0	0 (	) 0	) (	j
Dec. 27	NYJ	L	S	2	2	0	0.0	0	NA	NA	0	0	0	0	0	0	0	0	Dec. 4	@ NE			S	2	0 2	0.0	0	NA	NA	0	0	0	0	0 (	0	) (	j
Totals		14-1	15/15	57	37	20	1.0	3.0	NA	NA	0	0	0	0	0	0	0	0	Dec. 11	@ Ba			S	1	1 0	0.0	0	NA	NA	0	0	0	0	0 (	0	) (	)
2009 Pla	•																		Dec. 18	Ten	V		S	1	1 0	0.0	0	NA	NA	0	0	0	0	0 (	0	) (	)
Jan. 16	Bal	W	S	1	1	0	0.0	0	NA	NA	0	0	0	0	0	0	0	0	Dec. 22	Hou	V	٧	р	1	1 0	0.0	0	NA	NA	0	0	0	0	0 (	0	) (	)
Jan. 24	NYJ	W	S	0	0	0	0.0	0	NA	NA	0	0	0	0	0	0	0	0	Jan. 1	@ Ja	( L	. (	S	1	0 1	0.0	0	NA	NA	0	0	0	0	0 (	) (	) (	)
Feb. 7	NO	L	S	2	1	1	0.0	0	NA	NA	0	0	0	0	0	0	0	0	Totals		2-1	14 1	6/12	20	8 12	0.0	0.0	NA	NA	0	0	0	2	0 (	) 0	) (	)
Totals		2-1	3/3	3	2	1	0.0	0.0	N/A	N/A	0	0	0	0	0	0	0	0																			
																																					_

								AN	ITC	N	10	J	וס	П	N:	50	N	'S	I	GAN	E-E	Y	-G	AN	ΛE	C	0	NT.										
2012 I	dianapoli	s Coli	ts																ī	2013 Ter	nessee 1	Titans	6															
Date	Орр	W/L	. P/S	Tot S	Solo A	Asst	Sk	- Yds	QBP	TFL	Int-	Yds -	TD I	PD	FF I	FR -	Yds S	SpT	-	Date	Орр	W/L	P/S	Tot S	olo /	Asst	Sk	- Yds	QBP	TFL	Int-	Yds -	TD	PD	FF I	FR - Y	rds S	3pT
Sept. 9	@ Chi	L	S	1	1	0	0.0	0	NA	NA	0	0	0	0	0	0	0	0	-	Sept 8	@ Pit	W	р	1	1	0	0.0	0.0	0	1	0	0	0	0	0	0	0	0
	6 Min	W	S	0	0	0	0.0	0	NA	NA	0	0	0	0	0	0	0	0	1	Sept 15	@ Hou	L	p	2	2	0	0.0	0.0	0	1	0	0	0	0	0	0	0	0
Sept. 2		L	S	5	1	4	0.0	0	NA	NA	0	0	0	0	0	0	0	0	1	Sept 22	SD	W	S	3	2	1	1.0	4.0	1	0	0	0	0	0	0	0	0	0
Oct. 7	GB	W	S	0	0	0	0.0	0	NA	NA	0	0	0	0	0	0	0	0	-	Sept 29	NYJ	W	S	4	1	3	0.0	0.0	1	0	0	0	0	0	0	0	0	0
Oct. 14		L	S	5	3	2	0.0	0	NA	NA	0	0	0	0	0	0	0	0	-	Oct 6	KC	L	S	2	1	1	1.0	8.0	0	0	0	0	0	0	0	0	0	0
Oct. 2	Cle	W	S	2	2	0	0.0	0	NA	NA	0	0	0	0	0	0	0	0	-	Oct 13	@ Sea	L	S	4	2	2	0.0	0.0	0	0	0	0	0	0	0	0	0	0
Oct. 28		W	S	2	1	1	0.0	0	NA	NA	0	0	0	0	0	0	0	0	1	Oct 20	SF	L	S	6	5	1	1.0	1.0	0	0	0	0	0	0	0	0	0	0
Nov. 4	Mia	W	S	2	1	1	0.0	0	NA	NA	0	0	0	0	0	0	0	0	-	Nov 3	@ StL	W	р	0	0	0	0.0	0.0	0	0	0	0	0	0	0	0	0	0
Nov. 8	@ Jax	W	8	1	1	0	0.0	0	NA	NA	0	0	0	0	0	0	0	0	-	Nov 10	Jax	L	р	1	1	0	0.0	0.0	1	0	0	0	0	0	0	0	0	0
Nov. 1		L	p	2	1	1	0.0	0	NA	NA	0	0	0	0	0	0	0	0	-	Nov 14	Ind	L	р	0	0	0	0.0	0.0	0	0	0	0	0	0	0	0	0	0
Nov. 2		VV	8	1	1	0	0.0	0	NA	NA	0	0	0	0	0	0	0	0	-	Nov 24	@ Oak	W	р	1	0	1	0.0	0.0	0	0	0	0	0	0	0	0	0	0
Dec. 2	@ Det	W	5	8	1	1	0.0	0	NA	NA	0	0	0	0	0	0	0	0	-	Dec 1	@ Ind	L	р	2	0	2	0.0	0.0	0	0	0	0	0	0	0	0	0	0
Dec. 9 Dec. 1	Ten 6 @ Hou	W	5	0	0	0	0.0	0	NA NA	NA NA	0	0	0	0	0	0	0	0	-	Dec 8	@ Den	L	р	4	2	2	0.0	0.0	0	0	0	0	0	0	0	0	0	0
		W	IA	- 1	ı	U	0.0	U	INA	INA	U	U	U	U	U	U	U	U	-	Dec 15	Ari	L	р	0	0	0	0.0	0.0	0	0	0	0	0	0	0	0	0	0
Dec. 2 Dec. 3		W																	-	Dec 22	@ Jax	W	p	2	1	1	0.0	0.0	0	0	0	0	0	0	0	0	0	0
Totals	) 110U		14/13	30	20	10	0.0	0.0	NA	NA	0	0	0	۸	۸	0	0	0	-	Dec 29	Hou	W	S	J	40	40	0.0	0.0	0					1		U	0	
iolais		11-3	14/13	30	20	10	0.0	0.0	NA	NA	U	U	U	U	U	U	U	U	1	Totals		7-9	16/6	35	19	16	3.0	13.0	3	2	0	U	U	1	U	U	U	U
																															_				_			

				A	NTO	LOIN	ЮН	NSO	N'S	NFL	ST/	ATIS	TICS	5					
REGU	LAR SEASON			TAC	KLES						INT	ERCE	PTIO	NS		FUN	IBLE:	s	
Year	Team	GP	GS	Tot	Solo	Asst	Sk	Yds	QBP	TFL	No	Yds	Lg	TD	PD	FF	FR	Yds	SpT
2007	Tennessee	0	0			Ir	njured	Rese	rve										
2008	Indianapolis	8	4	31	21	10	0.0	0.0	NA	NA	0	0	-	0	0	0	0	0	0
2009	Indianapolis	15	15	57	37	20	1.0	3.0	NA	NA	0	0	-	0	0	0	0	0	0
2010	Indianapolis	14	2	26	20	6	0.5	1.0	NA	NA	0	0	-	0	0	0	1	0	0
2011	Indianapolis	16	12	20	8	12	0.0	0.0	NA	NA	0	0	-	0	2	0	0	0	0
2012	Indianapolis	14	13	30	20	10	0.0	0.0	NA	NA	0	0	-	0	0	0	0	0	0
2013	Tennessee	16	6	35	19	16	3.0	13.0	3	2	0	0	0	0	1	0	0	0	0
NFL To	otals	83	52	199	125	74	4.5	17.0	3	2	0	0	0	0	3	0	1	0	0
PLAYO	OFFS			TAC	KLES						INT	ERCE	PTIOI	NS		FUN	IBLE:	S	
Year	Team	GP	GS	Tot	Solo	Asst	Sk	Yds	QBP	TFL	No	Yds	Lg	TD	PD	FF	FR	Yds	SpT
2007	Tennessee	0	0			Ir	njured	Rese	rve										
2008	Indianapolis	1	1	4	2	2	0.0	0.0	NA	NA	0	0	-	0	0	0	0	0	0
2009	Indianapolis	3	3	3	2	1	0.0	0.0	NA	NA	0	0	-	0	0	0	0	0	0
2010	Indianapolis	0	0	0	0	0	0.0	0.0	NA	NA	0	0	-	0	0	0	0	0	0
2012	Indianapolis	1	1	4	2	2	0.0	0.0	NA	NA	0	0	-	0	0	0	0	0	0
Playof	f Totals	5	5	11	6	5	0.0	0.0	NA	NA	0	0	-	0	0	0	0	0	0

Tackles - 9 vs. Jacksonville (9/13/09) Sacks - 1 (Four times, last vs. San Francisco 10/20/13)

Fumble Recovery - 1 vs. Cincinnati (11/14/10)

Tackles - 4 (Twice, last at Baltimore 1/6/13)





## **DAQUAN JONES**

DEFENSIVE LINEMAN • 6'4" • 322 lbs • COLLEGE: PENN STATE ACQUIRED: 4TH ROUND - 2014 • NFL EXPERIENCE: ROOKIE HOMETOWN: JOHNSON CITY, N.Y.

GAMES PLAYED/GAMES STARTED: 0/0 (PLAYOFFS: 0/0)



PRO: Seeking a big, physical and versatile defensive lineman, the Titans selected Penn State's DaQuan Jones in the fourth round of the 2014 NFL Draft. The 6-foot-4-inch, 322-pounder arrives with potential to earn a significant role in the defensive front as a rookie. Jones offers an impressive combination of size, athleticism, intelligence and power. He was also a leader at State College, as one of the senior players to stay with the program in the face of the negativity and adversity surrounding the school during the end of the Joe Paterno era.

#### **CAREER HIGHLIGHTS:**

- As a senior at Penn State, Jones was named first-team All-Big Ten Conference after finishing fifth on the team with a career-high 56 tackles and a career-best three sacks.
- Jones was named Penn State's Outstanding Senior Player and the recipient of the team's Reid-Robinson Award.

#### TITANS TIDBITS:

- Jones majored in Criminology at Penn State and spent a portion of his 2013 summer as an intern observing the Spring Township Police Department near State College.
- Jones entered the Penn State program after being rated the second-best offensive lineman in the nation during his playing days at Johnson City High School. He switched to the other side of the ball and made an immediate impact as a true freshman.
- Jones lists his father, Steve, as the most inspirational person in his life. Steve raised DaQuan as a single father and one of his father's greatest traits is that he works extremely hard in everything he does. Steve works as an executive chef at Cornell University.

#### **CAREER TRANSACTIONS:**

• The Johnson City, N.Y., native was selected by the Titans in the fourth round (112th overall) of the 2014 NFL Draft.

#### COLLEGE:

- Started 23 of 46 games at Penn State, with all of his starting assignments coming during the last two seasons. Jones finished his career with 92 tackles, adding 4.5 sacks for minus 28 yards, 15.5 stops for losses totaling 55 yards, two fumble recoveries and a pass deflection.
- AS A SENIOR (2013), was first-team All-Big Ten Conference by the league's coaches and second-team All-Conference by the media and BTN.com. Was named Penn State's Outstanding Senior Player and the recipient of the team's Reid-Robinson Award. Also named to the Outland Trophy Watch List. Named Most Valuable Player by his teammates after the season.
- Started all 12 games at defensive tackle, finishing fifth on the team with a career-high 56 tackles (33 solos). His tackle total was the most for any interior defensive lineman in the Big Ten during the 2013 campaign.
- Added three sacks for minus 21 yards and led the Nittany Lions with 11.5 stops for losses of 42 yards and also recovered one fumble.
- Against Syracuse (8/31), logged a career-high nine tackles and added three stops behind the line of scrimmage and a nine-yard sack in the season opener.
- Against Eastern Michigan (9/7), posted nine tackles, a seven-yard sack and delivered two stops for minus nine yards.
- Against Michigan (10/12), tied his career high for the third time with nine tackles and added two stops for minus-six yards and his second career fumble recovery in the four overtime win.
- Against Purdue (11/16), made three tackles, including a sack for minus-

five yards in the win, as he helped hold the Boilermakers to 41 rushing yards on 20 carries.

- AS A JUNIOR (2012), secured a starting role during training camp and started the first 11 games at defensive tackle. Recorded 22 tackles, with an assisted sack, two stops for losses of six yards, a fumble recovery and a pass deflection. Played an instrumental role for a defense that ranked second in the Big Ten Conference and 16th nationally in scoring defense at 19.1 points per game, as the Nittany Lions held six teams to 17 or fewer points.
- Against Ohio (9/1), made his first career start and posted four tackles.
- Against Navy (9/15), notched 1.5 stops-for-loss among his four tackles.
- At Illinois (9/29), registered a half sack among his two stops.
- At lowa (10/20), recovered a fumble inside the lowa red zone that led to a touchdown and a 24-0 second-quarter lead en route to a 38-14 decision over the Hawkeyes.

**AS A SOPHOMORE (2011),** was a top reserve at defensive tackle and played in all 13 games, recording eight tackles.

- Against Indiana State (9/3), posted two tackles.
- Against Eastern Michigan (9/24), notched two tackles.
- AS A FRESHMAN (2010), held out of the initial four games for a possible redshirt season, but his play in practice and potential got him on the field. Made his debut in the Big Ten-opener at lowa and played in the final nine games. Was one of seven true freshmen to play, registering six tackles, including a sack and two tackles for loss.
- At Ohio State (11/13), had a season-high three tackles, including a tackle for minus-three yards.
- Against Florida (1/1), made two solo stops in the 2011 Outback Bowl, including a sack for minus-four yards.
- · Majored in criminal justice at Penn State.

- Single, splits time between Nashville and Johnson City, N.Y.
- Attended Johnson City (N.Y.) Senior High School and was rated as the second-best offensive lineman in the state by Rivals.com.
- Was a standout on both sides of the ball and earned four-star prospect status from Scout.com. Recorded 60 tackles as a senior.
- Totaled 70 tackles during his junior season, and also posted three sacks and recovered four fumbles.
- Served as football and basketball team captain and was also a member of the track and field team throwing the shot put.
- On Twitter and Instagram: @RiDQulous\_91
- List of favorites: (movie) "Captain America: The Winter Soldier"; (TV show) "Supernatural"; (actor) Martin Lawrence; (music artist) Jay-Z; (school subject) criminal justice; (car) Mercedes S Class; (video game) NBA 2K; (food) dad's chicken parmesan; (book) "The Five People You Meet in Heaven" by Mitch Albom; and (pro sports team as a child) Philadelphia Eagles.
- Born DaQuan Steven Jones on Dec. 27, 1991 in Johnson City, N.Y.

				D	aQU.	AN J	ONE	S' C	OLL	EGE	ST	ATIS	TIC	5					
REGUI	REGULAR SEASON TACKLES INTERCEPTIONS FUMBLES Year Team GP GS Tot Solo Asst Sk Yds QBP TFL   No Yds Lg TD PD   FF FR Yds																		
Year Team GP GS Tot Solo Asst Sk Yds QBP TFL No Yds Lg TD PD FF F															FR	Yds			
2010	Penn State	9	0	6	3	3	1.0	4.0	0	2	0	0	-	0	0	0	0	0	
2011	Penn State	13	0	8	4	4	0.0	0.0	1	0	0	0	-	0	0	0	0	0	
2012	Penn State	12	11	22	8	14	0.5	3.0	0	2	0	0	-	0	1	0	1	0	
2013	Penn State	12	12	56	33	23	3.0	21.0	0	11.5	0	0	-	0	0	0	1	0	
College Totals 46 23 92 48 44 4.5 28.0 1 15.5 0 0 - 0 1 0 2														0	1	0	2	0	

Single-Game Highs
Tackles - 9 (Three times, last vs. Michigan, 10/12/13)
Sacks - 1 (Four times, last vs. Purdue, 11/16/13)
Tackles For Loss - 3 vs. Syracuse (8/31/13)

## (a)



## **BRETT KERN**

PUNTER • 6'2" • 214 lbs • COLLEGE: TOLEDO ACQUIRED: WAIVERS - 2009 (DEN) • NFL EXP. (NFL/TITANS): 7/6

HOMETOWN: GRAND ISLAND, N.Y.

GAMES PLAYED/GAMES STARTED: 96/0 (PLAYOFFS: 0/0)



PRO: Brett Kern is a strong-legged punter that has shown a keen ability to down his kicks inside the opponents' 20-yard line. The seventh-year pro is coming off his two best seasons with the Titans. Last year, the 6-foot-2-inch, 214-pounder placed a career-best 32 punts inside the 20-yard line with a career-low two kicks as touchbacks. In 2012, he set career-highs and franchise records with a 47.6 gross punt average and a 40.4 net punt average. In 2011, the Toledo native tallied career-highs with 86 punts for 3,747 yards with 31 punts placed inside the 20-yard line. Kern joined the Titans franchise during the 2009 season when he was claimed off waivers from the Denver Broncos.

#### **CAREER HIGHLIGHTS:**

- In 2013, Kern punted 78 times for 3,386 yards (43.4 avg.). He placed a career-best 32 punts inside the 20-yard line with a career-low two kicks as touchbacks.
- Kern had his most productive season in 2012 when he ranked fifth in the AFC with a franchise record and career-best 47.6 gross punt average. He also finished ninth in the AFC with a franchise record and career-high 40.4 net punting average.
- In 2011, Kern set a new Titans/Oilers franchise record with his 39.4-yard net average. He also posted career-highs in punts (86), punt yards (3,747) and punts inside the 20-yard line (31).
- In 2009, Kern's combined average of 45.5 yards per punt with the Titans and Broncos ranked eighth in the NFL. He also downed a combined 27 punts inside the opponents' 20-yard line.
- In 2008, Kern ranked fifth in the league with a 46.7-yard punting average and was named to the All-Rookie team by Pro Football Weekly/PFWA and the Sporting News.

#### **TITANS TIDBITS:**

- Kern's father, Cal, owns a collegiate baseball team in Niagara Falls, N.Y., called the Niagara Power. The team plays in the New York Collegiate Baseball League and has had players from Lipscomb (Nashville) University in recent seasons. The summer of 2014 marks the club's eighth season.
- Kern is an avid golfer that sports a +1 handicap. He picked the game up late in his high school years and caddied for three summers at Inverness Golf Club while in college. The course is located in Toledo, Ohio, and has hosted PGA and NCAA Championships. In 2011, Kern competed in The Vinny, a local golf fundraising tournament hosted by singers Vince Gill and Amy Grant, and finished fourth in the event.

#### **CAREER TRANSACTIONS:**

- The Grand Island, N.Y., native was originally signed by the Denver Broncos as a rookie free agent on April 28, 2008.
- Claimed by the Titans off waivers from the Broncos on Oct. 27, 2009.

#### **SEASON RECAPS:**

**2013 (16/0 - Tennessee):** Appeared in all 16 games and punted 78 times for 3,386 yards (43.4 avg.). Placed a career-best 32 punts inside the 20-yard line with a career-low two kicks as touchbacks. Set a career-high and a franchise record by placing six punts inside the 20-yard line against Houston (12/29/13). Boomed 24 punts of 50 or more yards in 2013.

Against San Diego (9/22), punted three times for 140 yards (46.7 avg.) with two kicks placed inside the 20-yard line and a long of 63 yards. Flipped field position with a 63-yard punt that was downed at the Chargers' 17-yard line in the first quarter. Was credited with one rush for zero yards after fumbling a snap in the second quarter. Pinned the Chargers deep in their own territory with a 35-yard punt that was downed at the San Diego 11-yard line in the fourth quarter.

- Against N.Y. Jets (9/29), punted seven times for 293 yards (41.9 avg.) and tied a career-best with four kicks inside the 20-yard line. Boomed a 53-yard punt to the Jets' 15-yard line in the second quarter. Nailed a 50-yard punt to the Jets' 12-yard line early in the third quarter. Pinned the Jets deep in their territory with a 34-yard punt that was downed by Tommie Campbell at the New York one-yard line in the third quarter. Boomed a 54-yard punt to the Jets' 24-yard line in the third stanza.
- Against Kansas City (10/6), punted six times for 272 yards (45.3 avg.) with two kicks inside the 20-yard line. Boomed a 56-yard punt to the Chiefs' 12-yard line in the first quarter.
- At Denver (12/8), punted four times for 201 yards (50.3 avg.) with a long punt of 62 yards. Boomed a 62-yard punt to the Broncos' 15-yard line in the second quarter.
- Against Arizona (12/15), punted three times for 145 yards (48.3 avg.) with two kicks placed inside the 20-yard line. Pinned the Cardinals deep in their own territory with a 51-yard punt that was downed at the Arizona three-yard line in the second quarter.
- Against Houston (12/29), punted six times for 253 yards (42.2 avg.) and set a franchise record with all six kicks being placed inside the 20-yard line. Pinned the Texans at their own five-yard line with a 38-yard punt late in the third quarter. Boomed a 53-yard punt that was fair caught at the Houston 10-yard line. Nailed a 56-yard punt that went out of bounds at the Texans' nine-yard line.

**2012** (16/0 – Tennessee): Appeared in all 16 games and ranked fifth in the AFC with a franchise record 47.6 gross punt average. Ranked ninth in the AFC with a franchise record 40.4 net punting average. Posted career-highs with 10 punts and 391 punt yards against N.Y. Jets (12/17/12). Ranked third in franchise history with a career-best 49.0 net punting average at Jacksonville (11/25/12). Boomed a career-long 71-yard punt at Miami (11/11/12). Boomed 34 punts of 50 or more yards in 2012.

- Against New England (9/9), punted four times for 209 yards (52.3 avg.) and placed two punts inside the 20-yard line. Flipped field position by booming a 56-yard punt in the opening quarter. Nailed a 54-yard punt to the Patriots' eight-yard line late in the second quarter. Lined up in the back of the end zone and booted a 55-yard punt in the third quarter.
- At San Diego (9/16), punted seven times for a then career-best 361 yards (51.6 avg.). Notched the third-best net punt average in franchise history with a then career-high 48.6 net punt average. Boomed a 63-yard punt to the Chargers' 25-yard line in the second quarter. Nailed a 54-yard punt that was marked out of bounds at the Chargers' 16-yard line in the third quarter.
- At Houston (9/30), punted seven times for 326 yards (46.6 avg.) and placed two kicks inside the 20-yard line. Boomed a 50-yard punt to the Texans' 14-yard line in the first quarter. Pinned the Texans deep in their own territory with a 52-yard punt to the Houston 12-yard line in the second stanza. Placed a 33-yard punt that was downed at the Houston seven-yard line. Blasted a 60-yard punt to the Texans' 14-yard line late in the third quarter.
- Against Pittsburgh (10/11), punted five times for 261 yards (52.2 avg.) with two kicks placed inside the 20-yard line. Boomed a 61-yard punt to the Steelers' 15-yard line in the second quarter. Flipped field position by nailing a 58-yard punt late in the second quarter.
- At Miami (11/11), punted four times for 208 yards (52.0 avg.) with a net avg. of 48.0 yards. Placed three kicks inside the 20-yard line. Boomed a career-long 71-yard punt that rolled out of bounds at the Dolphins' 15-yard line in the first quarter. Nailed a 50-yard punt to the Dolphins' 14-yard line in the second quarter. Placed a 36-yard punt that was downed at the Miami eight-yard line in the fourth quarter.
- At Jacksonville (11/25), punted four times for 201 yards (50.3 avg.) and

posted a career-best 49.0 net punting average. The net punting average ranked third in Titans' franchise history.

- Against Houston (12/2), punted six times for 303 yards (50.5 avg.) with two kicks inside the 20-yard line. Boomed a 70-yard punt to flip field position in the first quarter. Pinned the Texans deep in their own territory with a 40-yard punt that was downed at the Houston one-yard line in the second quarter. Registered a special teams tackle on coverage units.
- At Indianapolis (12/9), punted three times for 165 yards (55.0 avg.) with one kick placed inside the 20-yard line. Boomed a 53-yard punt to the Colts' 16-yard line in the second quarter. Nailed a 57-yard punt to the Colts' 13-yard line late in the fourth quarter.
- Against N.Y. Jets (12/17), punted a career-best 10 times for a career-high 391 yards with four kicks placed inside the 20-yard line. Pinned the Jets deep in their territory with a 44-yard punt that was fair-caught at the New York seven-yard line in the second quarter. Flipped field position with a 43-yard punt that fair-caught at the Jets' eight-yard line in the fourth quarter.
- **2011** (16/0 Tennessee): Appeared in all 16 games and set a new franchise record with his 39.4-yard net average, topping Craig Hentrich's previous franchise high of 39.2 yards, set in 1998. Registered a career-high 86 punts for 3,747 yards (43.6 avg.). Set a career-high with 31 punts placed inside the 20-yard line in 2011. Ranked seventh in the AFC with a 39.4-yard net punt avg. Boomed 22 punts of 50 or more yards in 2011.
- Against Baltimore (9/18), punted three times for 119 yards with two punts placed inside the 20-yard line. Nailed a 55-yard punt in the first quarter. Pinned the Ravens deep in their own territory with a 33-yard punt that was downed by Gerald McRath at the Baltimore four-yard line in the opening stanza.
- Against Denver (9/25), punted four times for 176 yards (44.0 avg.).
   Boomed a 62-yard punt in the first quarter. Nailed a 51-yard punt later in the opening stanza. Kept a Titans' scoring drive alive by scooping up an errant snap and racing 21 yards down the right sideline in the second quarter.
- Against Houston (10/23), punted seven times for 319 yards (45.6 avg.) with two kicks inside the 20-yard line. Tallied a 44-yard punt that was downed at the Texans' eight-yard line in the first quarter. Boomed a 54-yard punt in the second quarter that went out of bounds at the Texans' six-yard line. Launched a 53-yard punt early in the third quarter.
- Against Indianapolis (10/30), tied a career-high with eight punts for 330 yards (41.3 avg.). Placed a 30-yard punt that was fair caught at the Colts' 13-yard line late in the first stanza. Boomed a 55-yard punt in the third quarter and a 54-yard punt in the final stanza.
- At Buffalo (12/4), punted five times for 239 yards (47.8 avg.) and tied a career-high with four punts placed inside the 20-yard line. Placed a 43-yard punt that was downed ar the Bills' eight-yard line in the second quarter. Pinned the Bills deep in their own territory with a 50-yard punt that was downed at the Buffalo three-yard line. Booted a 51-yard punt in the third quarter. Pinned the Bills deep in their own territory by launching a 57-yard punt to the Buffalo 11-yard line late in the fourth quarter.
- At Indianapolis (12/18), punted seven times for 329 yards (47.0 avg.) with a 45.0-yard net avg. Boomed a 55-yard punt to the Colts' 14-yard line in the first quarter. Nailed a 58-yard punt early in the second stanza.
- Against Jacksonville (12/24), punted four times for 172 yards (43.0 avg.) with three kicks placed inside the 20-yard line. Nailed a 47-yard punt that was downed at the Jaguars' three-yard line in the first quarter. Placed a 30-yard punt that was downed at the Jaguars' eight-yard line in the second stanza. Boomed a 51-yard punt that was fair caught at the Jaguars' 16-yard line in the third quarter.
- At Houston (1/1), punted six times for 286 yards (47.7 avg.) and tied a season-best with four kicks placed inside the 20-yard line and a 45.8 net avg. Placed a 35-yard punt that was downed at the Texans' 10-yard line in the first quarter. Nailed a 47-yard punt that was downed at the Texans' three-yard line in the second stanza. Boomed a 58-yard punt in the third quarter. Booted a 52-yard punt that went out of bounds at the Texans' five-yard line in the fourth quarter.
- **2010 (16/0 Tennessee):** Appeared in all 16 games and finished fifth in the AFC with a 39.1-yard net avg. Registered career-highs with 77 punts, 3,302 yards and 39.1 net avg. Tied a career high with four punts inside the 20-yard line at San Diego (10/31/10). Set new career-high with 352 punt yards at Kansas City (12/26/10). Boomed a career-best 68-yard punt against Philadelphia (10/24/10).
- Against Oakland (9/12), punted four times for 200 yards (50.0 avg.) with two kicks placed inside the 20-yard line. Booted a 37-yard punt that was downed at the Raiders' nine-yard line in the second quarter. Boomed a

- 59-yard punt in the fourth quarter.
- At N.Y. Giants (9/26), punted five times for 214 yards (42.8 avg.). Placed a 37-yard punt that was downed by Michael Griffin at the Giants' one-yard line, which led to a Titans' safety in the third quarter. Boomed a 55-yard punt in the third quarter.
- At Jacksonville (10/18), punted twice for 98 yards (49.0 avg.) with one kick placed inside the Jaguars' 20-yard line. Boomed a 51-yard punt to the Jaguars' seven-yard line and Mike Thomas registered a one-yard loss on the return in the first quarter.
- At San Diego (10/31), punted six times for 279 yards (46.5 avg.) and tied a career high by placing four punts inside the Chargers' 20-yard line. Placed a 35-yard punt that was downed at the San Diego nine-yard line. Boomed a 63-yard punt late in the third quarter. Nailed a 48-yard punt that was downed at the Chargers' three-yard line.
- At Houston (11/28), punted seven times for 328 yards (46.9 avg.) with two kicks placed inside the 20-yard line. Boomed a 56-yard punt to the Houston nine-yard line in the first quarter. Nailed a 50-yard punt later in the opening stanza. Booted a 56-yard punt to the Houston 15-yard line in the third quarter.
- At Kansas City (12/26), tied a career-high with eight punts for a careerbest 352 yards (44.0 avg.) with three kicks placed inside the 20-yard line.
   Angled a 43-yard punt that went out of bounds at the Chiefs' eight-yard line in the second quarter.
- **2009 (6/0 Denver; 10/0 Tennessee):** In 10 games with Titans, punted 37 times for 1,665 yards with 18 punts placed inside the 20-yard line and ranked fourth in the AFC with a 45.5 gross avg. Appeared in the first six games with the Denver Broncos and punted 27 times for 1,245 yards (46.1 avg.) while placing nine punts inside the 20-yard line.
- Against Dallas (10/4), boomed six punts for 305 yards (50.8 avg.) with two kicks downed inside the 20-yard line. Nailed four punts for a 55.3 average from Denver territory.
- Against Jacksonville (11/1), made his Titans debut and punted four times for 193 yards (48.3 avg.) with three punts placed inside the 20-yard line in the Titans' 30-13 victory. Boomed a 55-yard punt that sailed out of bounds at the Jaguars' seven-yard line in the second quarter. Nailed a 51-yard punt that was downed at the Jaguars' seven-yard line during the final stanza. Perfectly placed a 37-yard punt that was downed at the Jaguars' three-yard line late in the fourth quarter.
- Against Arizona (11/29), punted four times for 184 yards (46.0 avg.) with two kicks placed inside the 20-yard line in the Titans' 20-17 come-frombehind victory. Placed a 38-yard punt that was downed at the Cardinals' 10-yard line in the fourth quarter.
- Against Miami (12/20), punted five times for 244 yards (48.8 avg.) with two kicks inside the 20-yard line in the Titans' 27-24 overtime win. Pinned the Dolphins deep in their own territory with a 59-yard punt that was downed at the Miami two-yard line late in the fourth quarter.
- At Seattle (1/3), punted four times for 214 yards (53.5 avg.), including a career-best 46.5 net avg. and a career-long 67-yard punt in the Titans' season-ending 17-13 victory. Nailed a 56-yard punt to the Seahawks' 19-yard line in the second quarter. Booted a career-best 67-yard punt in the second stanza.
- 2008 (16/0 Denver): Appeared in all 16 games and ranked fifth in the league with a 46.7-yard gross punting average that marked the third-best season total by a Bronco in club history (min. 45 punts). Received all-rookie honors from Pro Football Weekly/PFWA and The Sporting News. Punted 46 times for 2,150 yards (46.7 gross / 37.8 net) with 13 punts placed inside the 20-yard line. Tied for the third-fewest touchbacks in the NFL with four, marking the fewest in a season by a Bronco with at least 45 punts since 1997 (Tom Rouen, 4).
- Against San Diego (9/14), punted three times for 161 yards (53.7 avg.)
- Against Tampa Bay (10/5), posted five punts for 248 yards (49.6 avg.) with two kicks placed inside the 20-yard line.
- At N.Y. Jets (11/30), nailed five punts for 214 yards (42.8 avg.) with four kicks inside the 20-yard line.

#### COLLEGE

- Played 47 career games at the University of Toledo, punting 189 times for 7,994 yards (42.3 avg.) with 59 punts placed inside the 20-yard line.
- Ranked second in the nation in gross punting average (46.1 yds., 52 punts for 2,399 yards) and was a finalist for the Ray Guy Award (nation's best punter) as a senior.
- Earned third team All-America honors as a senior as the only player from

the Mid-American Conference to receive Associated Press All-America | • Follow Kern on Twitter at @brettkern6.

- Named Mid-American Conference's Special Teams Player of the Year as a senior.
- · Earned a bachelor's degree in geography from Toledo and posted a 3.38 grade point average while earning CoSIDA second-team academic all-district recognition as a senior.

- Married to Tiffany Kern and the couple has a son, Bryce Jeremiah and a daughter, Anelle Naomi.
- · Was a two-time first-team all-state selection at Grand Island High School in Grand Island, N.Y., and averaged 39 yards per punt as a senior and 42.5 yards per punt as a junior.
- · Also played basketball and was a long jumper and high hurdler on the track team in high school.

- Born Brett Alan Kern on Feb. 17, 1986, in Grand Island, N.Y.

							BRI	411E	KER	N'S	GAM	E-B	Y-G/	AME							
2008 Den	ver Bronco	)S									2011 Teni	nessee Tit	ans								
Date	Орр	W/L	No	Yds	Avg	Net	TB	In 20	Lg	Blk	Date	Орр	W/L	No	Yds	Avg	Net	TB	In 20	Lg	Blk
Sept 8	@ Oak	W	2	80	40.0	38.5	0	1	42	0	Sept 11	@ Jax	L	7	291	41.6	34.3	1	2	48	0
Sept 14	SD	W	3	161	53.7	42.0	1	1	64	0	Sept 18	Bal	W	3	119	39.7	38.3	0	2	55	0
Sept 21	NO @ KC	W	2 2	105 77	52.5 38.5	37.5 38.0	0	0	56 51	0	Sept 25	Den	W	4	176	44.0	32.3	0	0	62	0
Sept 28 Oct 5	₩ NC TB	W	5	248	49.6	45.8	0	2	63	0	Oct 2 Oct 9	@ Cle @ Pit	W L	6 4	237 169	39.5 42.3	36.5 42.3	0	2 1	64 44	0
Oct 12	Jax	Ľ	4	192	48.0	39.5	1	0	52	0	Oct 23	Hou	Ĺ	7	319	45.6	42.7	1	2	54	0
Oct 20	@ NE	L	5	243	48.6	32.0	1	1	62	0	Oct 30	Ind	W	8	330	41.3	34.1	2	2	55	0
Nov 2	Mia	L	4	185	46.3	45.0	0	3	61	0	Nov 6	Cin	L	7	320	45.7	41.6	1	1	54	0
Nov 6	@ Cle	W	1	29	29.0	24.0	0	0	29	0	Nov 13	@ Car	W	5	221	44.2	38.2	1	1	48	0
Nov 16 Nov 23	@ Atl Oak	W	3 2	127 112	42.3 56.0	39.3 11.5	0	0	52 60	0	Nov 20 Nov 27	@ Atl TB	L W	5 3	225 88	45.0	39.6 29.3	0	0	57 44	0
Nov 30	@ NYJ	W	5	214	42.8	41.4	0	4	52	0	Dec 4	@ Buf	W	ა 5	239	29.3 47.8	29.3 45.8	0	3 4	41 57	0
Dec 7	KC	W	1	52	52.0	20.0	0	0	52	0	Dec 11	NO	Ľ	5	226	45.2	37.6	1	1	52	0
Dec 14	@ Car	L	5	241	48.2	39.8	1	0	57	0	Dec 18	@ Ind	Ĺ	7	329	47.0	45.0	0	3	58	0
Dec 21	Buf	L	0	0	0.0	0.0	0	0	0	0	Dec 24	Jax	W	4	172	43.0	41.8	0	3	51	0
Dec 28	@ SD	L	2	84	42.0	34.0	0	0	46	0	Jan 1	@ Hou	W	6	286	47.7	45.8	0	4	58	0
Totals		8-8	46	2,150	46.7	37.8	4	13	64	0	Totals		9-7	86	3,747	43.6	39.4	7	31	64	0
2009 Den	ver Bronco	s/Tenne	ssee Titan	s							2012 Teni	nessee Tit	ans								
Date	Орр	W/L	No	Yds	Avg	Net	TB	In 20	Lg	Blk	Date	Орр	W/L	No	Yds	Avg	Net	TB	In 20	Lg	Blk
Sept 13	@ Cin	W	8	340	42.5	36.4	0	3	56	0	Sept 9	NE	L	4	209	52.3	45.5	0	2	56	0
Sept 20	Cle	W	2	109	54.5	42.5	0	1	57	0	Sept 16	@ SD	L	7	361	51.6	48.6	1	3	63	0
Sept 27 Oct 4	@ Oak Dal	W	2 6	81 305	40.5 50.8	27.0 41.7	1	0 2	48 62	0	Sept 23	Det @ Hou	W L	1 7	41 326	41.0 46.6	41.0 41.7	0	0 2	41 60	0
Oct 11	NE	W	5	231	46.2	37.8	1	2	64	0	Sept 30 Oct 7	@ Min	L	6	256	42.7	42.8	0	3	53	0
Oct 19	@ SD	W	4	179	44.8	15.5	2	1	50	0	Oct 11	Pit	W	5	261	52.2	44.8	1	2	61	0
Nov 1	Jax	W	4	193	48.3	43.3	1	3	55	0	Oct 21	@ Buf	W	3	124	41.3	34.7	1	2	57	0
Nov 8	@ SF	W	5	217	43.4	44.0	0	2	57	0	Oct 28	Ind	L	3	130	43.3	39.0	0	1	61	0
Nov 15	Buf	W	3	119	39.7	31.3	0	2	58	0	Nov 4	Chi	L	6	299	49.8	30.0	1	1	59	1
Nov 23	@ Hou	W	4 4	176 184	44.0 46.0	41.5 41.3	0	2	51 56	0	Nov 11	@ Mia	W	4	208	52.0	48.0	0	3	71	0
Nov 29 Dec 6	Ari @ Ind	VV L	2	78	39.0	39.0	0	1	46	0	Nov 25 Dec 2	@ Jax Hou	L L	4 6	201 303	50.3 50.5	49.0 39.3	0	1 2	57 70	0
Dec 13	StL	W	3	115	38.3	36.3	0	1	54	0	Dec 2	@ Ind	Ĺ	3	165	55.0	47.0	0	1	57	0
Dec 20	Mia	W	5	244	48.8	44.0	1	2	59	0	Dec 17	NYJ	W	10	391	39.1	36.4	1	4	55	0
Dec 25	SD	L	3	125	41.7	39.7	0	2	46	0	Dec 23	@ GB	L	8	376	47.0	34.4	0	2	54	0
Jan 3	@ Sea	W	4	214	53.5	46.5	1_	1	67	0	Dec 30	Jax	W	4	204	51.0	35.8	0	1	55	1_
Totals	aamaa wii	14-2	64	2,910	45.5 th Tenness	38.5	10	27	67	0	Totals		6-10	81	3,855	47.6	40.4	5	30	71	2
LII2f 21X	yannes wi	iii Delive	a, illiai 10	yannes wii	iii reiiiless	ee					2013 Teni	nessee Tit	ans								
2010 Teni	nessee Tita	ans									Date	Орр	W/L	No	Yds	Avg	Net	TB	In 20	Lg	Blk
Date	Орр	W/L	No	Yds	Avg	Net	TB	In 20	Lg	Blk	Sept 8	@ Pit	W	5	208	41.6	41.4	0	4	55	0
Sept 12	Oak	W	4	200	50.0	44.5	0	2	60	0	Sept 15	@ Hou	L	8	382	47.8	46.6	0	1	54	0
Sept 19 Sept 26	Pit @ NYG	L W	5 5	244 214	48.8 42.8	42.2 36.6	0 1	1	57 55	0	Sept 22	SD	W	3 7	140	46.7	44.3	0	2	63	0
Oct 3	Den	L	6	245	40.8	31.5	1	0	60	0	Sept 29 Oct 6	NYJ KC	W L	6	293 272	41.9 45.3	40.9 38.8	0	4 2	54 56	0
Oct 10	@ Dal	W	5	174	34.8	34.6	0	2	45	0	Oct 13	@ Sea	Ĺ	4	140	35.0	31.3	0	1	46	0
Oct 18	@ Jax	W	2	98	49.0	50.0	0	1	51	0	Oct 20	SF	Ĺ	6	263	43.8	43.8	0	3	55	0
Oct 24	Phi	W	4	192	48.0	44.0	0	0	68	0	Nov 3	@ StL	W	5	228	45.6	35.0	1	1	55	0
Oct 31	@ SD	Ļ	6	279	46.5	44.2	0	4	63	0	Nov 10	Jax	L	5	219	43.8	42.6	0	1	53	0
Nov 14	@ Mia	L	5	209	41.8	37.8	1	2	52 51	0	Nov 14	Ind	L	3	117	39.0	34.0	0	0	48	0
Nov 21 Nov 28	Was @ Hou	L	5 7	169 328	33.8 46.9	31.4 43.6	0	2 2	51 56	0	Nov 24	@ Oak @ Ind	W L	4 6	163	40.8 37.0	29.0	0	1	49 35	1 0
Dec 5	Jax	Ī	2	72	36.0	36.0	0	0	40	0	Dec 1 Dec 8	@ Den	L	4	222 201	37.0 50.3	32.2 43.5	0	0	35 62	0
Dec 9	Ind	Ĺ	4	165	41.3	41.3	0	0	46	0	Dec 3	⊕ Den Ari	Ĺ	3	145	48.3	48.3	0	2	51	0
Dec 19	Hou	W	4	150	37.5	34.5	0	2	46	0	Dec 22	@ Jax	W	3	140	46.7	38.7	1	0	50	0
Dec 26	@ KC	L	8	352	44.0	37.0	1	3	58	0	Dec 29	Hou	W	6	253	42.2	42.2	0	6	56	0_
Jan 2	@ Ind	L	5	211	42.2	42.2	0	2	48	0	Totals		7-9	78	3,386	43.4	39.7	2	32	63	1
Totals		6-10	77	3,302	42.9	39.1	4	24	68	0											
											I										

			BRE	IT KER	N'S N	FL ST	ATISTIC	CS				
REGUL	AR SEASON			PI	UNTING							
Year	Team	GP	No.	Yds	Avg	Ret	Yds	TB	In	Lg	Blk	Net
2008	Denver	16	46	2,150	46.7	28	330	4	13	64	0	37.8
2009	Denver/Tennessee	16	64	2,910	45.5	27	249	10	27	67	0	38.5
2010	Tennessee	16	77	3,302	42.9	35	214	4	24	68	0	39.1
2011	Tennessee	16	86	3,747	43.6	36	221	7	31	64	0	39.4
2012	Tennessee	16	81	3,855	47.6	39	405	5	30	71	2	40.4
2013	Tennessee	16	78	3,386	43.4	35	210	2	32	63	11	39.7
NFL To	otals	96	432	19,350	44.8	200	1629	32	157	71	3	39.3

## Single-Game Highs

Punts - 10 vs. N.Y. Jets (12/17/12) Yards - 391 vs. N.Y. Jets (12/17/12) Gross Avg. - 56.0 vs. Oakland (11/23/08) Net Avg. - 49.0 at Jacksonville (11/25/12)

Long Punt - 71 at Miami (11/11/12)

In20 - 6 vs. Houston (12/29/13)

### **Additional Statistics**

Special Teams Tackles - 0 (2008), 0 (2009), 0 (2010), 1 (2012)

Rushing - 1 rush for 21 yards vs. Denver (9/25/11)

# 97



## KARL KLUG

DEFENSIVE END • 6'3" • 278 lbs • COLLEGE: IOWA ACQUIRED: 5TH ROUND - 2011 • NFL EXP. (NFL/TITANS): 4/4 HOMETOWN: CALEDONIA, MINN. GAMES PLAYED/GAMES STARTED: 48/5 (PLAYOFFS: 0/0)



PRO: The Titans used their fifth-round pick in the 2011 NFL Draft on lowa's Karl Klug (pronounced KLOOG). A largely unheralded selection at the time, Klug proceeded to assemble one of the top seasons in franchise history by a rookie defensive lineman. A blue-collar athlete who plays with tremendous effort and quickness, he led the Titans in 2011 with seven sacks, which also tied for sixth among all NFL rookies and tied for fourth among all NFL defensive tackles. His 3.5 sacks during his second season gave him more total sacks (10.5) than any other Titans defender during that time period. He followed with a two-sack season in 2013.

#### **CAREER HIGHLIGHTS:**

- In 2013, Klug played in all 16 games for a third consecutive season and set a career high with three starts. He saw time in defensive tackle and defensive end in the team's 4-3 scheme.
- Against the N.Y. Jets on Sept. 29, 2013, he strip-sacked Geno Smith for a 16-yard loss and recovered the loose ball in the end zone for his first career touchdown.
- In 2012, Klug played in all 16 games for a second consecutive season. His 3.5 sacks gave him a team-high 10.5 total sacks from 2011–2012.
- As a rookie in 2011, Klug compiled a team-high seven sacks. The total tied for sixth place in sacks among all NFL rookies, tied for fourth among all NFL defensive tackles, and led all NFL rookie defensive tackles.
- During his four-year career at lowa, Klug appeared in 40 games with 26 consecutive starts to end his career. Tallied 140 tackles, including 31 stops for loss, 9.5 sacks, eight quarterback pressures, eight passes defensed, four forced fumbles and a fumble recovery.

#### TITANS TIDBITS:

- Klug has an identical twin brother, Kevin, who played linebacker at Minnesota State University, Mankato. As high school teammates, Kevin played fullback, opening holes for Karl, the team's running back. They have an older sister, Kelsey.
- Klug's small hometown of Caledonia calls itself the "Wild Turkey Capital of Minnesota" and "The Heart of Quilt Country."
- Klug arrived on lowa's campus as an undersized defender who weighed only 207 pounds at the time.

#### **CAREER TRANSACTIONS:**

• The Caledonia, Minn., native was selected by the Titans in the fifth round (142nd overall) of the 2011 NFL Draft.

#### **SEASON RECAPS:**

**2013 (16/3):** Played in all 16 games with three starts at defensive tackle and registered 26 tackles, two sacks, four quarterback pressures, two passes defensed, two forced fumbles and a fumble recovery for a touchdown. Led or tied for the team lead in quarterback pressures three times (vs. KC, at OAK, vs. HOU).

- Against N.Y. Jets (9/29), posted three tackles, including a strip sack that he recovered for a touchdown. Jolted through the middle and strip-sacked Geno Smith for a 16-yard loss while recovering the loose ball in the end zone for touchdown to make the score 31-6 with 11:45 left to play in the final stanza.
- At Indianapolis (12/1), amassed three tackles, a sack, a forced fumble, a quarterback pressure and a pass defensed. Batted down a pass at the line of scrimmage that was intended for Darrius Heyward-Bey in the second quarter. Teamed with George Wilson to stuff Donald Brown for no gain on a rush up the middle in the second quarter. Strip-sacked Andrew Luck for a seven-yard loss, but the loose ball was recovered by the signal caller.
- At Denver (12/8), started at defensive end and totaled a career-high five

tackles.

**2012 (16/1):** Saw action in all 16 games with a start at defensive tackle and posted 12 tackles, 3.5 sacks, five quarterback pressures, a tackle for loss and a pass defensed. Led the team in sacks once (at IND). Tied for the team lead in quarterback pressures twice (vs. NE, vs. JAX). Tied a career-high with two sacks at Indianapolis (12/9/12).

- At Jacksonville (11/25), collected his first sack of the season. Halted a Jaguars' drive and got the Titans' offense the ball back with a two-yard sack on third-and-10 in the fourth quarter.
- At Indianapolis (12/9), tallied three tackles, including two sacks, a tackle for loss, a quarterback pressure and a pass defensed. Dropped Andrew Luck for a six-yard sack in the second quarter. Ended a Colts' drive by sacking Luck for a 10-yard loss on third-and-seven late in the second quarter. Batted down a pass intended for T.Y. Hilton at the line of scrimmage.
- Against Jacksonville (12/30), recorded a tackle, including a half sack and two quarterback pressures. Ended a Jaguars' drive by combining with Akeem Ayers to sack Chad Henne for a four-yard loss on fourth-and-two late in the fourth quarter.

**2011 (16/1):** As a rookie, appeared in all 16 games with one start at defensive tackle and led the team with seven sacks. Totaled 32 tackles, 10 quarterback pressures, two tackles for loss, four passes defensed and two forced fumbles. Registered his first career NFL sack and the first two forced fumbles of his career against Baltimore (9/18/11). Led or tied for the team lead in sacks six times in 2011 (vs. BAL, at CLE, vs. IND, at BUF, vs. NO, vs. JAX). Tied for the team lead in quarterback pressures once in 2011 (vs. IND). Made his first career NFL start at Atlanta (11/20/11).

- At Jacksonville (9/11), played as a reserve in his first career NFL contest and posted four tackles, including a stop for loss.
- Against Baltimore (9/18), saw action as a reserve at defensive tackle and tallied a sack and two forced fumbles. Stuffed Ricky Williams for a two-yard loss and forced a fumble that was recovered by Jordan Babineaux early in the second quarter. Had an eight-yard strip-sack of Joe Flacco but the loose ball was recovered by the Ravens late in the second quarter.
- At Cleveland (10/2), collected three solo tackles, including a sack. Kept contain and dropped Joshua Cribbs for a seven-yard sack on a reverse pass play on third-and-six in the first quarter.
- Against Indianapolis (10/30), posted two solo tackles, a sack, three quarterback pressures and a pass defensed. Halted a Colts' drive by dropping Curtis Painter for an eight-yard sack on third-and-11 in the second quarter.
- At Atlanta (11/20), made his first career NFL start at defensive tackle and collected two tackles.
- Against Tampa Bay (11/27), posted a tackle, a pass defensed and two quarterback pressures.
- At Buffalo (12/4), tallied a sack and a pass defensed. Ended a Bills' drive by dropping Ryan Fitzpatrick for a six-yard sack on third-and-six in the third quarter. Batted down a pass intended for David Nelson at the line of scrimmage in the third quarter.
- Against New Orleans (12/11), recorded three tackles, including a season-high two sacks and a quarterback pressure. Dropped Drew Brees for a seven-yard sack late in the second quarter. Halted a Saints' drive and got the Titans' offense the ball back by sacking Brees for a seven-yard loss on third-and-four in the fourth quarter.
- Against Jacksonville (12/24), halted a Jaguars' drive by sacking Blaine Gabbert for an 11-yard loss on third-and-seven in the third quarter.

#### **COLLEGE:**

- During his four-year career at lowa, Klug appeared in 40 games with 26 consecutive starts to end his career. Tallied 140 tackles, including 31 stops for loss, 9.5 sacks, eight quarterback pressures, eight passes defensed, four forced fumbles and a fumble recovery.
- As a senior (2010), started all 13 games at defensive tackle and led team with 13 tackles for loss and 5.5 sacks. Posted 57 total tackles en route to earning second-team All-Big Ten honors from league coaches and media and second-team All-Big Ten by Phil Steele's College Football. Honors also included Roy J. Carver Most Valuable Player Award on defense, Iron Hawk Award and Hayden Fry "Extra Heartbeat" Award. Was named a permanent team captain on defense and was selected to participate in East-West Shrine Game. Was one of seven seniors named to 2010 Leadership Group.
- As a junior (2009), started all 13 games at defensive tackle, recording 65 tackles, 13 tackles for loss, four sacks, five passes defensed and two forced fumbles. Named first team All-Big Ten by Sporting News and honorable mention All-Big Ten by league coaches. Received the Hustle Team Award for defense.
- As a sophomore (2008), played in 12 games and posted 17 tackles, five tackles for loss, two sacks and a forced fumble.
- As a redshirt freshman (2007), suffered foot injury during pre-season drills and appeared in just one game (vs. Minnesota) and posted one tackle.
- · Redshirted in 2006.
- Graduated in December 2010 with a degree in recreational management.

- Lives in Franklin, Tenn., with his wife, Stacy, and son, Rylan.
- Named first-team All-State as a senior at Caledonia (Minn.) High School after recording 77 tackles and 20 sacks at defensive end. Also had 1,212 rushing yards and 15 touchdowns. Also named to the Minnesota Vikings All-State team, *LaCrosse Tribune* Player of the Year and was a two-time first-team All-Conference player, including Player of the Year as a senior.
- Notched 89 tackles and 18 sacks as a junior.
- Was a three-year wrestling and two-year letterman in track.
- List of favorites: (movie) "Dumb and Dumber"; (TV shows) "SportsCenter" and "Everybody Loves Raymond"; (actor) Will Smith; (music artist) Red Hot Chili Peppers; (school subject) math; (car) 1998 Oldsmobile Cutlass; (book) "Heaven is For Real" by Todd Burpo; (video game) Halo; (food) steak and potatoes; (childhood sports hero) John Randle; and (sports teams as a child) "all the Minnesota teams."
- Born Karl Rainer Klug on March 31, 1988 in La Crosse, Wis.

											K	AR	₹L	K	П	U	G'	S	GAM	E-B	Y-	GA	M	Ξ													
	e         Opp         W/L         P/S         Tot Solo Asst         Sk - Yds         QBP         TFL         Int- Yds -TD         PD         FF         FR - Yds         SpT         Nov 11         @           st 11         @ Jax         L         p         4         2         2         0.0         0.0         0 <t< th=""><th>Chi</th><th>L</th><th>р</th><th>0</th><th>0</th><th>0</th><th>0.0</th><th>0.0</th><th>0</th><th>0</th><th>0</th><th>0</th><th>0</th><th>0</th><th>0</th><th>0</th><th>0</th><th>0</th></t<>															Chi	L	р	0	0	0	0.0	0.0	0	0	0	0	0	0	0	0	0	0				
Date Cont 11		VV/L	P/3	101 3	OIO A	SSI	OA		QDP	ITL 4	ınt-	rus -	ו עו	י עי	<b>Г</b> I	- K - 1	rus c			@ Mia	W	р	1	1	0	0.0	0.0	0	0	0	0	0	0	0	0	0	0
Sept 11		L	þ	4	2	2	0.0		0	1	0	0	0	0	0	0	0			@ Jax	L	р	1	1	0	1.0	2.0	0	0	0	0	0	0	0	0	0	0
Sept 18			p	1	1	0			0	0	0	0	0	U	2	0	-	-		Hou	L	р	0	0	0	0.0	0.0	0	0	0	0	0	0	0	0	0	0
Sept 25			р	1	0	1			1	0	0	0	0	1	0	0	-	0		@ Ind	L	р	3	3	0	2.0	16.0	1	1	0	0	0	1	0	0	0	0
Oct 2	@ Cle	W	p	3	3	0	1.0	7.0	0	0	0	0	0	0	0	0	0	0	Dec 17	NYJ	W	р	0	0	0	0.0	0.0	0	0	0	0	0	0	0	0	0	0
Oct 9	@ Pit	L	p	1	0	1	0.0	0.0	0	0	0	0	0	0	0	0	0	0	Dec 23	@ GB	L	р	0	0	0	0.0	0.0	0	0	0	0	0	0	0	0	0	0
Oct 23	Ind W p 2 2 0 1.0 8.0 3 0 0 0 0 1 0 0 0 0 Total  Cin L p 2 1 1 0.0 0.0 2 0 0 0 0 0 0 0 0 0 0 0  @ Car W p 2 1 1 0.0 0.0 0 0 1 0 0 0 0 0 0 0 0 0 0 0															Dec 30	Jax	W	р	1	1	0	0.5	2.0	2	0	0	0	0	0	0	0	0	0			
Oct 30	Ind W p 2 2 0 1.0 8.0 3 0 0 0 0 1 0 0 0 0 Total Cin L p 2 1 1 0.0 0.0 2 0 0 0 0 0 0 0 0 0 0 0 0 0 0 0															Totals		6-10	16/1	12	8	4	3.5	20.0	5	1	0	0	0	1	0	0	0	0			
Nov 6	Cin L p 2 1 1 0.0 0.0 2 0 0 0 0 0 0 0 0 0 0 0 0 0 0 0																																				
Nov 13	Cin L p 2 1 1 0.0 0.0 2 0 0 0 0 0 0 0 0 0 0 0 0 0 0 0															2013 Te	nnessee	Titans	3																		
Nov 20	@ Car W p 2 1 1 0.0 0.0 0 1 0 0 0 0 0 0 0 0 0 0 0 0															Date	Орр	W/L	P/S	Tot S	Solo A	sst	Sk	- Yds	QBP	TFL	Int-	Yds	-TD	PD	FF F	R - Yo	ds S	pΤ			
Nov 27	B @ Car W p 2 1 1 0.0 0.0 0 1 0 0 0 0 0 0 0 0 20 D @ Atl L S 2 1 1 0.0 0.0 0 0 0 0 0 0 0 0 0 0 0 0 0 0															Sept 8	@ Pit	W	р	2	0	2	0.0	0.0	0	0	0	0	0	0	0	0	0	0			
Dec 4	@ Buf	W	p	1	1	0	1.0	6.0	0	0	0	0	0	1	0	0	0	0	Sept 15	@ Hou	L	S	1	1	0	0.0	0.0	0	0	0	0	0	0	0	0	0	0
Dec 11	NO	L	р	3	2	1	2.0	14.0	1	0	0	0	0	0	0	0	0	0	Sept 22	SD	W	р	3	2	1	0.0	0.0	0	0	0	0	0	0	0	0	0	0
Dec 18	@ Ind	L	p	1	0	1	0.0	0.0	0	0	0	0	0	0	0	0	0	0	Sept 29	NYJ	W	p	3	1	2	1.0	16.0	0	0	0	0	0	0	1	1	0	0
Dec 24	Jax	W	р	2	1	1	1.0	11.0	0	0	0	0	0	0	0	0	0	0	Oct 6	KC	L	D.	2	1	1	0.0	0.0	1	0	0	0	0	0	0	0	0	0
Jan 1	@ Hou	W	p	3	0	3	0.0	0.0	1	0	0	0	0	0	0	0	0	0	Oct 13	@ Sea	L	D.	1	1	0	0.0	0.0	0	0	0	0	0	0	0	0	0	0
Totals		9-7	16/1	32	18	14	7.0	50.0	10	2	0	0	0	4	2	0	0	0	Oct 20	SF	Ĺ	D	1	0	1	0.0	0.0	0	0	0	0	0	0	0	0	0	0
																			Nov 3	@ StL	W	D	1	1	0	0.0	0.0	0	0	0	0	0	0	0	0	0	0
2012 Ten	nessee '	Titans																	Nov 10	Jax	ï	Ś	0	0	0	0.0	0.0	0	0	0	0	0	0	0	0	0	0
Date	Орр	W/L	P/S	Tot S	iolo A	sst	Sk	- Yds	QBP	TFL	Int-	Yds -	TD I	PD I	F	FR - Y	ds S	Τα	Nov 14	Ind	ī	n	1	1	0	0.0	0.0	0	0	0	0	0	0	0	0	0	0
Sept 9	NE	Ĺ	S	0	0	0	0.0	0.0	1	0	0	0	0	0	0	0	0	0	Nov 24	@ Oak	W	n D	0	0	0	0.0	0.0	1	0	0	0	0	0	0	0	0	0
Sept 16	@ SD	L	D	1	1	0	0.0	0.0	0	0	0	0	0	0	0	0	0	0	Dec 1	@ Ind	ï	n P	3	2	1	1.0	7.0	1	0	0	0	0	1	1	0	0	0
Sept 23	Det	w	D	2	0	2	0.0	0.0	0	0	0	0	0	0	0	0	0	0	Dec 8	@ Den	ī	S	5	1	4	0.0	0.0	'n	0	0	0	0	Ó	0	0	0	0
Sept 30	@ Hou	L	D	1	0	1	0.0	0.0	0	0	0	0	0	0	0	0	0	0	Dec 15	Ari	ī	n	0	'n	٥	0.0	0.0	0	U	0	n	0	1	n	n	٥	0
Oct 7	@ Min	ī	n	1	0	1	0.0	0.0	1	0	0	0	0	0	n	0	0	0	Dec 13	@ Jax	W	p n	1	1	٥	0.0	0.0	0	0	٥	0	٥	١	n	0	٥	0
Oct 11	Pit	W	n n	1	1	0	0.0	0.0	0	0	0	0	0	0	0	0	0	0	Dec 22	Hou	W	p n	2	2	0	0.0	0.0	1	0	٥	0	٥	٥	٥	0	0	0
Oct 21	@ Buf	W	p n	0	١	٥	0.0	0.0	0	٥	٥	٥	n	٥	٥	٥	0	٥	Totals	ΠUU		16/3			12	2.0	23.0	4	0	0	0	0	2	2	4	0	0
Oct 28	Ind	L	p p	0	0	0	0.0	0.0	0	0	0	0	0	0	0	0	0	0	iotals		1-9	10/3	20	14	12	2.0	23.0	4	U	U	U	U	2	4	1	U	U
	-							,											-																		

					K/	ARL	KLU	G'S	NFL	STA	TIS	<b>FICS</b>							
REGU	LAR SEASON			TAC	KLES						INT	ERCE	PTIOI	NS		FUN	IBLE	S	
Year	Team	GS	Tot	Solo	Asst	Sk	Yds	QBP	TFL	No	Yds	Lg	TD	PD	FF	FR	Yds	SpT	
2011	Tennessee	16	1	32	18	14	7.0	50.0	10	2	0	0	Ō	0	4	2	0	0	0
2012	Tennessee	16	1	12	8	4	3.5	20.0	5	1	0	0	0	0	1	0	0	0	0
2013	Tennessee	16	3	26	14	12	2.0	23.0	4	0	0	0	0	0	2	2	1	0	0
NFL T	otals	48	5	70	40	30	12.5	93.0	19	3	0	0	0	0	7	4	1	0	0

## Single-Game Highs

Tackles - 5 at Denver (12/8/13) Sacks - 2 (Twice, last at Indianapolis 12/9/12) Tackles For Loss - 1 (Three times, last at Indianapolis

Fumble Recovery - 1 vs. N.Y. Jets (9/29/13) Touchdowns - 1 vs. N.Y. Jets (9/29/13)

Forced Fumbles - 2 vs. Baltimore (9/18/11)

12/9/12)

## 67



## ANDY LEVITRE

GUARD • 6'2" • 303 lbs • COLLEGE: OREGON STATE ACQUIRED: UNRESTRICTED FREE AGENT (BUF) - 2013 NFL EXP. (NFL/TITANS): 6/2 • HOMETOWN: SANTA CRUZ, CALIF. GAMES PLAYED/GAMES STARTED: 80/80 (PLAYOFFS: 0/0)



PRO: As soon as the 2013 NFL free agency period began, the Titans reached out to standout guard Andy Levitre to gauge his interest in coming to Nashville. Before the conclusion of his first day on the open market, the two sides had agreed to terms on a deal that brought the four-year veteran to Tennessee. The 6-foot-2-inch, 303-pounder is a smart and athletic lineman, who plays with good toughness and leverage. The Oregon State product is considered a very good pass protector and his offensive lines in Buffalo paved the way for successful seasons by Fred Jackson and C.J. Spiller. Levitre was drafted by the Bills in the second round of the 2009 NFL Draft and he was very durable during his stay, starting all 64 games in his first four seasons with the club.

#### **CAREER HIGHLIGHTS:**

- Levitre is one of only four members of the 2009 NFL Draft class to start all 80 regular season games from 2009 through 2013. The other players who accomplished the feat are James Laurinaitis, Alex Mack and Titans teammate Michael Oher.
- In 2012, Levitre started all 16 games and was a part of an offensive line that held opponents to 30 sacks (fifth fewest in the AFC), while blocking for a rushing attack that averaged 138.6 yards per game, which ranked second in the AFC.
- In 2011, Levitre started all 16 games and was a member of an offensive front that led the NFL in fewest sacks allowed with 23.
- As a rookie in 2009, Levitre started all 16 games and was named to *The Sporting News* 2009 All-Rookie Team, *Pro Football Weekly*/Pro Football Writers of America All-Rookie Team and *The Football Outsiders* All-Rookie Team.

#### **TITANS TIDBITS:**

- Levitre enjoys traveling around the world. In March 2012, he visited the Great Wall of China and tobogganed down a stretch of the wall. He has also been to Phuket, Thailand where he had the opportunity to ride an elephant.
- Levitre enjoys fishing and once caught a 250-pound yellowfin tuna in Puerto Vallarta, Mexico. He also enjoys golfing and had the opportunity to play at Pebble Beach.
- Levitre has a signature ice cream that is named after him. Lake Effect Artisan Ice Cream in Buffalo created the Levitreland flavor, which is strawberry cheesecake ice cream with chocolate-covered pretzels throughout.
- Levitre has two Blue French Bulldogs named Titan and Olive.
- Levitre conquered the Burritozilla, a five-pound, 18-inch diabolical burrito at Iguanas restaurant in Santa Clara. He finished the entrée in 17 minutes, winning a commemorative T-shirt.
- Levitre fancies himself as a coffee connoisseur. He is also a skilled grillmaster, utilizing his Big Green Egg to cook masterpieces in his backyard.

#### **CAREER TRANSACTIONS:**

- A native of Felton, Calif., Levitre was selected by the Buffalo Bills in the second round (51st overall) of the 2009 NFL Draft.
- Signed by the Titans as an unrestricted free agent on March 14, 2013.

#### **SEASON RECAPS:**

**2013 (16/16 - Tennessee):** Started all 16 games at left guard in his first season with the Titans.

• At Pittsburgh (9/8), started at left guard in his Titans debut and helped

open holes for Titans' rushers to gain 112 yards on the ground.

- Against San Diego (9/22), started at left guard and helped block for an offense that amassed 452 total yards, including 170 on the ground.
- Against N.Y. Jets (9/29), started at left guard and blocked for the Titans' offense that amassed 322 total yards and four touchdowns.
- At St. Louis (11/3), started at left guard and blocked for Titans' ball carriers to gain 198 rushing yards on 35 carries (5.7 avg.).
- Against Jacksonville (11/10), started at left guard and was part of an offensive front that allowed just one sack on 42 pass attempts.
- At Oakland (11/24), started at left guard and was a part of an offensive front that protected Ryan Fitzpatrick, allowing him to throw for 320 yards and two touchdowns.
- Against Arizona (12/15), started at left guard and helped protect Ryan Fitzpatrick allowing him to throw for a career-high 402 yards.
- At Jacksonville (12/22), started at left guard and helped open holes for Titans ball carriers to accumulate 182 yards on the ground.

**2012** (16/16 - Buffalo): Started all 16 games for the fourth straight year and was a part of an offensive line that held opponents to 30 sacks (fifth fewest in the AFC), while blocking for a rushing attack that averaged 138.6 yards per game, which ranked second in the AFC.

- At N.Y. Jets (9/9), started at left guard and helped block for a rushing attack that amassed 195 yards, including a career-high 169 yards by C.J. Spiller. The offensive front did not allow a sack.
- Against Kansas City (9/16), notched 50th start of his career at left guard and helped block for a rushing attack that gained 201 yards. Did not allow a sack for the second straight week.
- Against New England (9/30), started at left guard and was a part of an offense that produced 438 total yards.
- Against Tennessee (10/21), started at left guard, his 55th consecutive start, and helped lead a rushing attack that amassed 166 yards.
- At New England (11/11), started at left guard and was a member of an offense that produced season bests of 481 total yards and a time of possession of 33:50.
- Against Jacksonville (12/2), started at left guard, his 60th consecutive start. Part of an offense that produced 232 rushing yards and did not give up a sack.

**2011 (16/16 - Buffalo):** Started all 16 games for third consecutive season and was a member of an offense that allowed a league-low 23 sacks in 2011 and ranked fifth in the NFL (first in the AFC) with 4.9 yards per rush. The 23 sacks allowed are the third-fewest in a Bills 16-game season.

- At Kansas City (9/11), started the third consecutive Kickoff Weekend game of his career. Got the nod at left guard before taking snaps at center in the final minutes. Part of an offensive line that helped produce 163 yards on the ground while yielding just a sack.
- Against Oakland (9/18), held the Raiders' defense to zero sacks while blocking for 217 rushing yards.
- Against New England (9/25), part of offensive line that did not allow a sack and offense gained 448 net yards.
- At N.Y. Giants (10/16), started at left guard and helped block for a rushing attack that tallied 155 yards on 23 attempts. Kicked out to left tackle in the fourth quarter for an injured Chris Hairston.
- Against Washington (10/30), started at left tackle for the first time of the season, helped block for rushing game that produced 138 yards and Fred Jackson's third straight 100-yard game. Was the first of three starts at left tackle.
- At Miami (11/20), started at center for the first time in his career before switching to left guard in the fourth quarter.

**2010 (16/16 - Buffalo):** Started all 16 games for the second year in a row. Manned the left guard position in each of his starts.

- At Baltimore (10/24), started at left guard, extending his streak of consecutive starts since entering the NFL to 22. Part of an offensive line that blocked for 506 yards of offense and held the Ravens' defense to one sack.
- Against Detroit (11/14), made the 25th start of his career and was a part of an offensive line that blocked for Fred Jackson's season-best 133 rushing yards, while holding the Lions' defense to one sack for the second straight week.
- At Cincinnati (11/21), started at left guard and was a part of an offensive line that helped produce 449 yards of offense, including 141 rushing.
- At Minnesota (12/5), started at left guard, but saw his first career action at center after Geoff Hangartner and back-up Kraig Urbik both left the game with knee injuries.
- Against Cleveland (12/12), started at left guard and was a part of an offensive line that helped block for a season-best 192 rushing yards on 42 carries (4.2 avg.).

**2009 (16/16 - Buffalo):** Was one of only four rookie offensive linemen (Alex Mack – CLE, Michael Oher – BAL, Max Unger – SEA) to start every game. Named to *The Sporting News* 2009 All-Rookie Team, *Pro Football Weekly*/Pro Football Writers of America All-Rookie Team and *The Football Outsiders* All-Rookie Team.

- At New England (9/14), made his NFL debut, starting at left guard. Joined fellow 2009 draft selection Eric Wood as the first two true rookies to start for the team in a season-opener since 1970. Had a critical block on Fred Jackson's 10-yard touchdown screen pass in fourth quarter.
- Against Tampa Bay (9/20), started for the second straight game at left guard and helped block for Fred Jackson's 163-yard rushing performance.
- At Tennessee (11/15), started at left guard, before making a switch to left tackle to replace Demetrius Bell, who left the game in the second quarter.
- At Jacksonville (11/22), made his first career start at left tackle in place of Demetrius Bell. Moved back to left guard after Seth McKinney left the game with an injury.
- At Kansas City (12/13), started at left guard and was a part of an offensive line that blocked for a 200-yard rushing performance.
- Against Indianapolis (1/3), started at left guard and was a member of an offensive front that blocked for Fred Jackson's 212-yard rushing performance, the team's first 200+ yard rusher since Thurman Thomas (9/24/90). Also held Indianapolis' defense to zero sacks.

#### **COLLEGE**

- Closed out his career with a string of 35 consecutive starts at Oregon State (39 total for his career). In his last two seasons, he started 17 times at left tackle and nine times at right tackle.
- In 2008, was an All-American first-team selection by the American Football Coaches Association and Pro Football Weekly. Earned second-team honors from the Associated Press and was a first-team All-Pac 10 Conference and Academic All-Pac 10 choice. As a senior, served as team co-captain and started all 13 games at left offensive tackle.
- As a junior in 2007, was a second team All-Pac 10 Conference and Academic All-Pac 10 selection. Started the team's first nine games at right offensive tackle before shifting to the left side for his final four contests.
- As a sophomore in 2006, named second-team Academic All-Pac 10 Conference choice, adding All-Pac 10 honorable mention while starting the final 10 games at right tackle.
- As a redshirt freshman in 2005, saw action in every game, serving as the team's top reserve at both guard positions for the first 10 contests. Earned his first career start at right tackle in the season finale against Oregon.
- Redshirted as a freshman in 2004.
- Graduated from Oregon State in March 2009 with degrees in finance and sociology.

#### PERSONAL:

- Engaged to Katie and the couple splits time between Santa Cruz, Calif., and Nashville.
- Earned Academic All-Pac 10 Conference honors four times.
- Was a SuperPrep Magazine selection as a senior at San Lorenzo Valley High School. Also named first-team All-CIF, first team All-Santa Cruz Coast League, and named to the all-region team by the San Jose Mercury News.

- Named team captain and co-MVP as a senior, while also competing on the defensive line.
- As a junior, his team finished 13-0 and won the Central Coast Section title. Was an honorable mention all-state and first team all-conference as an offensive lineman as a junior, and second team as a defensive tackle.
- Earned two letters in track throwing the shot put.
- He has four brothers Erick Travis, Logan, and Ryan. Erick was an offensive guard at the University of Arizona (2002-06).
- His last name is pronounced Luh-Vee-Tree.
- Born Andrew Steven Levitre on May 15, 1986 in Los Gatos, Calif.

### **ANDY LEVITRE'S NFL STATISTICS**

#### **REGULAR SEASON GP** GS Year Team 2009 Buffalo 16 16 2010 Buffalo 16 16 2011 Buffalo 16 16 2012 Buffalo 16 16 2013 Tennessee 16 16 **NFL Totals** 80 80

#### **Starts Breakdown:**

2009 - LG 15, LT 1; 2010 - LG 16; 2011 - LG 12, LT 3, C 1; 2012 - LG 16; 2013 - LG 16

#### **Additional Career Statistics**

Fumble Recoveries - 2 (2009)

Fumble - 1 (2011)

Tackles - 1 (2013)

77



## TAYLOR LEWAN

TACKLE • 6'7" • 309 lbs • COLLEGE: MICHIGAN
ACQUIRED: 1ST ROUND - 2014 • NFL EXPERIENCE: ROOKIE
HOMETOWN: CAVE CREEK, ARIZ.
GAMES PLAYED/GAMES STARTED: 0/0 (PLAYOFFS: 0/0)



PRO: With the 11th overall selection in the 2014 NFL Draft, the Titans selected former Michigan left tackle Taylor Lewan (prounounced The 6-foot-7-inch, 309-pound lineman possesses the measurables, athleticism and commitment to be a mainstay in the lineup for years to come. An outgoing personality off the field, he is tenacious and aggressive on it. At Michigan, he was a four-year starter, anchoring the line at left tackle for 48 career starts. At the 2014 NFL Scouting Combine, he ran the 40-yard dash in 4.87 seconds, beating all other offensive linemen in his class and clocking the fourth-fastest time among offensive linemen in the last five years (2010-14). He also ranked among the top offensive linemen at the 2014 combine in the broad jump (first at nine feet, nine inches), vertical jump (tied for third at 30.5 inches) and three-cone drill (fourth at 7.39 seconds). Lewan became the first offensive tackle selected by the Titans/Oilers in the first round since tackle Brad Hopkins (13th overall) in 1993. Paired with right guard Chance Warmack, who was the 10th overall pick in 2013, the duo became the first offensive linemen to be selected by the franchise in back-to-back first rounds since Mike Munchak (1982) and Bruce Matthews (1983).

#### **CAREER HIGHLIGHTS:**

- Lewan was named the Big Ten Conference Offensive Lineman of the Year in 2012 and 2013.
- Against Massachusetts on Sept. 15, 2012, he recovered a fumble in the end zone to become the first Michigan offensive lineman to score a touchdown since 1948 (Bob Erben).
- At the conclusion of the 2011 season, during which Lewan helped pave the way for a pair of 1,000-yard rushers (Denard Robinson and Fitzgerald Toussaint), the Wolverines scored an overtime victory over Virginia Tech in the Sugar Bowl.

#### TITANS TIDBITS:

- Lewan chose to wear jersey number 77 at Michigan and then at the pro level because of the legacy of Wolverine tackles who have donned the number, including Jake Long and Jon Jansen.
- His father, Dave, was a defensive lineman at the University of Minnesota.
- Lewan has a mustache tattooed on his right index finger and a stick figure tattooed on the outside edge of his right hand that he calls his "right-hand man."
- One of Lewan's close friends is Carolina Panthers defensive end Craig Roh. The two played together as high school seniors and then went to Michigan at the same time.

#### **CAREER TRANSACTIONS:**

• A native of Cave Creek, Ariz., Lewan was selected by the Titans in the first round (11th overall) of the 2014 NFL Draft.

#### COLLEGE:

• In four seasons at Michigan, Lewan appeared in 50 games with 48 starts at left tackle. He started the final 41 games of his career.

AS A SENIOR (2013), started all 13 games at left tackle for the third consecutive season.

- Named first-team All-American by Sporting News, second-team All-American by Walter Camp, Associated Press, CBSSports.com and Sl.com.
- Won the Hugh R. Rader Memorial Award for U-M's top offensive lineman and named Big Ten Rimington-Pace Offensive Lineman of the Year for second consecutive season.

• Added first-team All-Big Ten (coaches and media), *Sporting News* All-Big Ten, *Athlon Sports* All-Big Ten.

#### AS A JUNIOR (2012), started all 13 games at left tackle.

- Named first-team All-American by Walter Camp, Associated Press, ESPN.com and Sl.com. Added Big Ten Rimington-Pace Offensive Lineman of the Year, first-team All-Big Ten (coaches and media), second-team CBSSports.com All-American, second-team Phil Steele Postseason All-American, first-team Phil Steele Postseason All-Big Ten, Hugh R. Rader Memorial Award.
- Against Massachusetts (9/15), scored a touchdown on a fumble recovery to become the first Michigan offensive lineman since 1948 (Bob Erben) to score a touchdown.
- Against South Carolina (1/1), made 28th consecutive start at left tackle in Outback Bowl.

**AS A SOPHOMORE (2011),** started all 13 games at left tackle and helped the Wolverines to a Sugar Bowl title.

 Named second-team All-Big Ten by the league's coaches and honorable mention from the media.

**AS A REDSHIRT FRESHMAN (2010),** appeared in 11 games and started nine contests at left tackle. Named second-team Freshman All-American by *CollegeFootballNews.com*.

- At Notre Dame (9/11), made collegiate debut as a reserve left tackle in the goal line package.
- Against Bowling Green (Sept. 25), made his first career start at left tackle.
- Redshirted in 2009.
- Graduated in December 2013 with a degree in general studies.

- Single, splits time between Nashville and Cave Creek, Ariz.
- Attended Chaparral (Scottsdale, Ariz.) High School for his senior year (2009) after spending three years at Cactus Shadows (Phoenix, Ariz.) High School. Played offensive line for the first time as a senior after previously lining up on the defensive line.
- As a senior, started every game and helped lead his team to the 2008 Class 4A-I State Championship Game.
- Senior honors included SuperPrep All-American; Under Armour All-American game participant; Frank Kush Award as the state of Arizona's top interior offensive lineman; *Arizona Republic* and *East Valley Tribune* first-team All-State; and *Desert Sky* first-team All-Region.
- Totaled 96 tackles and seven sacks as a defensive lineman, including 46 tackles and two sacks as a junior.
- On Twitter: @TaylorLewan77
- List of favorites: (movies) "Animal House," "Wedding Crashers"; (TV show) "Scrubs"; (actor) Vince Vaughn; (music artist) Eric Church; (school subjects) history; (car) Ford; (favorite athlete as a child) John Elway; (video game) Super Smash Bros.; and (food) "Anything chicken."
- Born Taylor Curtis Lewan in Loomis, Calif., on July 22, 1991.

## **TAYLOR LEWAN'S COLLEGE STATS**

REGU	LAR SEASON			
Year	Team	GP	GS	
2010	Michigan	11	9	
2011	Michigan	13	13	
2012	Michigan	13	13	
2013	Michigan	13	13	
NFL T	otals	50	48	

#### Starts Breakdown:

2010 - LT 9; 2011 - LT 13; 2012 - LT 13; 2013 - LT 13

## 10



## **JAKE LOCKER**

QUARTERBACK • 6'3" • 223 lbs • COLLEGE: WASHINGTON ACQUIRED: 1ST ROUND - 2011 • NFL EXP. (NFL/TITANS): 4/4 HOMETOWN: FERNDALE, WASH.

GAMES PLAYED/GAMES STARTED: 23/18 (PLAYOFFS: 0/0)





2012, 2013

PRO: Starting quarterback Jake Locker entered the NFL in 2011 as a first-round draft selection from the University of Washington. The signal caller's arm strength, athleticism, toughness and competitiveness were qualities that convinced the team of his ability to lead a young and talented offense. He has earned the confidence of a new coaching staff in 2014 by displaying the same traits while battling back from a serious right foot injury that ended his third season prematurely. Through his first three campaigns, Locker appeared in 23 games with 18 starts and completed 322 of 563 passes for 3,974 yards, 22 touchdowns and 15 interceptions (81.1 passer rating). He also rushed for 502 yards and four touchdowns during that time. He was elected a team captain by his teammates in 2012 and 2013.

#### **CAREER HIGHLIGHTS:**

- In 2013, Locker set a career high with a completion percentage of 60.7. At the time he was placed on injured reserve due to a Lisfranc injury, his 86.7 passer rating ranked sixth in the AFC; his 105.9 fourth-quarter passer rating was third in the AFC and eighth in the NFL; and his 103.7 third-down passer rating ranked second in the AFC and fourth in the NFL.
- In the first four games of the 2013 season, while the Titans went 3-1, Locker led an offense that did not commit a turnover. The Titans joined the 1995 St. Louis Rams as the only teams in the Super Bowl era (1966-present) to go four games at the beginning fo the season without a turnover.
- As a first-time starter in 2012, Locker completed 177 of 314 passes for 2,176 yards, 10 touchdowns and 11 interceptions (74.0 passer rating) in 11 games. He also rushed for 291 yards and a score on 41 attempts.
- In 2011, Locker appeared in five games as a reserve and completed 34 of 66 passes for 542 yards with four touchdowns and no interceptions. Rushed the ball eight times for 56 yards and a touchdown.
- Locker's 282 passing yards against New Orleans (12/11/11) rank second in franchise history by a rookie quarterback and the most since the Oilers' inaugural 1960 season (Jacky Lee - 331 yards at Boston Patriots, 11/25/60)
- As a senior at Washington in 2010, completed 184 of 332 passes for 2,265 yards with 17 touchdowns. Avenged a 0-12 season in 2008, by leading the Huskies to a bowl game for the first time since 2002.
- Connected on a collegiate-best 230 of 395 passes for 2,800 yards with 21 touchdowns in 2009 as a junior at Washington. Earned All-Pac-10 honorable mention and was a semifinalist for the Davey O'Brien Quarterback Award.

#### **TITANS TIDBITS:**

- Locker built a chicken coop in his backyard. He has 15 chickens who produce approximately 70 eggs per week that he shares with family and friends.
- Locker has hosted a youth football camp every offseason since 2012 at Battle Ground Academy in Franklin, Tenn.
- Locker was very involved with charitable endeavors while at Washington and volunteered a lot of his time at local children's hospitals. He started a foundation with teammates called "Touchdowns for Kids" that benefitted youth hospitals.
- Locker was an outstanding baseball player in high school. He was originally selected in the 40th round by the Los Angeles Angels as a senior in 2006 coming out of Ferndale High School and the organization again tabbed him in the 10th round of the 2009 draft to play centerfield in their minor league system. Locker actually returned to Washington as a walk-on for his senior campaign, as the Angels paid his scholarship costs during the fall 2010 semester.

- Locker played outfield for the Bellingham Bells of the West Coast Collegiate Baseball League in 2008, where he was named by Baseball America as the league's top prospect. After suffering an offseason injury, he played in just 10 games, hitting .273 with one home run before returning to Washington for 2008 football fall camp. An anonymous baseball scout quoted in Baseball America said Locker "could be a potential Hall of Famer."
- In 2010, Locker's hometown of Ferndale declared the day of its annual Old Settlers Picnic to be "Jake Locker Day."
- Of all the impressive tailgate parties that take place before and after University of Washington football games, one of the most formidable the last few years was held by the "Ferndawgs," a passionate group of family and friends from Ferndale who cheered at every home game Locker played. While the Ferndawgs drape themselves in Washington purple and gold, very few of them attended the university.

#### **CAREER TRANSACTIONS:**

• The Ferndale, Wash., native was selected by the Titans in the first round (eighth overall) in the 2011 NFL Draft.

#### **SEASON RECAPS:**

2013 (7/7): Started seven games at quarterback and completed 111 of 183 passes for 1,256 yards with eight touchdowns and four interceptions. Carried the ball 24 times for 155 yards with two rushing scores. Was inactive for two games. Placed on injured reserve on Nov. 12, 2013. At the time of being placed on injured reserve ranked sixth in the AFC with a 86.7 passer rating; third in the AFC and eighth in the NFL with a 105.9 passer rating in the fourth quarter; and second in the AFC and fourth in the NFL with a 103.7 passer rating on third down. Has engineered three career comeback performances, defined as a game-winning drive when the team trailed or was tied in the fourth quarter or overtime, including two in 2013 (vs. SD, at STL). Rushed for a career-high 68 yards against San Diego (9/22/13). Was voted a team captain for the 2013 season by his teammates.

- At Pittsburgh (9/8), completed 11 of 20 passes for 125 yards. Picked up six first downs through the air with four conversions coming on third down. Extended the Titans' second scoring drive with a 25-yard connection to Delanie Walker on third-and-15 and a 14-yard pass to Nate Washington on third-and-13 in the third quarter.
- At Houston (9/15), connected on 17 of 30 throws for 148 yards and two touchdowns for a passer rating of 92.1. Kept the Titans' initial scoring drive alive with a 17-yard strike to Nate Washington on third-and-six in the first quarter. Tied the game at 7-7 with a six-yard touchdown pass to Kendall Wright on third-and-goal with 5:10 left to play in the first quarter. Kickstarted the Titans' nine-play, 99-yard drive with a 31-yard strike to Washington in the fourth quarter. Gave the Titans a 17-16 lead with a 10-yard touchdown pass to Delanie Walker with 6:37 left to play in the fourth quarter.
- Against San Diego (9/22), completed 23 of 37 passes for 299 yards with a touchdown for a 96.6 passer rating. Rushed for a career-best 68 yards on five carries with a touchdown. Kickstarted the Titans first scoring drive with a 39-yard run to the Chargers' 42-yard line. Connected with Nate Washington for a game-high 35-yard reception during the second quarter. Got the Titans' initial touchdown drive started with a 17-yard pass to Delanie Walker in the second quarter. Tied the game 10-10 with a seven-yard touchdown scamper on a designed run with 1:08 left to play in the second quarter. Kept a Titans' fourth quarter scoring drive alive with a 15-yard strike to Delanie Walker on third-and-10. Extended the same scoring drive with a 17-yard toss to Nate Washington on fourth-and-three. Completed seven of 10 passes during the game-winning 10-play, 94-yard

drive and found six different receivers for completions. Gave the Titans a 20-17 lead with a 34-yard touchdown pass to Justin Hunter with 15 seconds remaining in the fourth quarter. It gave Locker his second career "comeback performance." In the first quarter, he became the 16th passer in franchise history to reach the 3,000-yard passing mark.

- Against N.Y. Jets (9/29), completed 18 of 24 passes for 149 yards with a career-high three touchdown passes. Left the game early in the third quarter with knee and hip injuries. Got the Titans on the scoreboard with a one-yard touchdown pass to Delanie Walker on third-and-goal with 11:57 left to play in the first quarter. Kept a Titans' scoring drive alive with an 18-yard connection to Nate Washington on third-and-eight in the second quarter. Gave the Titans a 17-3 lead with a four-yard touchdown toss to Washington on third-and-goal in the second quarter. Gave the Titans a 24-6 lead with a 15-yard touchdown pass to Justin Hunter with two seconds left to play in the second quarter.
- Against San Francisco (10/20), returned to the starting lineup and completed 25 of 41 passes for 326 yards with two touchdowns and an interception. Notched his third career 300-yard passing game. Scrambled three times for 29 yards. Set up the Titans' field goal with a 42-yard connection to Nate Washington down the right sideline in the third quarter. Converted a third-and-six with a 16-yard scramble during the Titans' initial scoring drive in the fourth quarter. Cut the 49ers lead to 24-10 with a 66-yard touchdown pass to Chris Johnson with 7:07 remaining in the fourth quarter. Extended the Titans' second touchdown drive with a 33-yard toss to Kendall Wright on third-and-eight in the fourth quarter. Found Delanie Walker for a 26-yard touchdown pass with 3:17 left to play in the fourth quarter.
- At St. Louis (11/3), completed 13 of 22 passes for 185 yards with two interceptions. Rushed three times for 10 yards and a touchdown. Converted a pair of third downs during the Titans' third touchdown drive with a five-yard pass to Justin Hunter on third-and-one and a 20-yard connection to Damian Williams' on third-and-five in the fourth quarter. Gave the Titans a 21-14 lead with a five-yard touchdown run on third-and-goal with 9:42 remaining in the fourth quarter. He was credited with his third career "comeback performance," defined as a game-winning drive when the team trailed or was tied in the fourth quarter or overtime.
- Against Jacksonville (11/10), completed four of nine passes for 24 yards before leaving the game in the second quarter with a foot injury.

**2012 (11/11):** Started 11 games and completed 177 of 314 passes for 2,176 yards with 10 touchdowns and 11 interceptions. Finished second on the team with 291 rushing yards with a touchdown. Was inactive for five games with a shoulder injury (at MIN, vs. PIT, at BUF, vs. IND, vs. CHI). Posted career-highs with 29 completions and 378 passing yards against Detroit (9/23/12). Registered his first career NFL start at quarterback against New England (9/9/12). Led the team in rushing yards five times in 2012 (vs. NE, at SD, vs. DET, at IND, at GB). Was voted a team captain for the 2012 season by his teammates.

- Against New England (9/9), made his first career start at quarterback and completed 23 of 32 passes for 229 yards with one touchdown and one interception. Led the team with 11 rushing yards on two rushes. Extended the Titans' first scoring drive with a 17-yard pass to Kendall Wright on third-and-seven in the first quarter. Kept the first scoring drive alive with a 24-yard pass to Nate Washington down the left sideline in the opening stanza. Converted a third-and-eight with a nine-yard scramble in the second stanza. Kickstarted the Titans' touchdown drive with a 35-yard strike to Jared Cook early in the third quarter. Cut the Patriots lead to 21-10 with a 29-yard touchdown pass to Washington with 10:17 left to play in the third quarter. Left the game with an injured left shoulder in the fourth quarter.
- At San Diego (9/16), connected on 15 of 30 passes for 174 yards with a touchdown and an interception. Led the team with 21 rushing yards on two rushes. Extended the Titans' first scoring drive with a 20-yard rush on third-and-nine in the second quarter. Hooked up with Kendall Wright for a 15-yard touchdown pass with 2:20 remaining in the third quarter.
- Against Detroit (9/23), completed 29 of 42 passes for 378 yards with two touchdowns for a 113.0 passer rating. Led the team with 35 rushing yards on four carries, including a long of 31 yards. Kickstarted the Titans' initial scoring drive with a 32-yard connection with Nate Washington in the opening stanza. Gave the Titans a 17-6 lead with a 61-yard touchdown pass to Jared Cook with 13:00 remaining in the second quarter. Helped set up a Titans' field goal by scrambling for a 31 yards in the second quarter. Gave the Titans a 34-27 lead with a 71-yard touchdown pass to Nate Washington with 3:11 remaining in the fourth quarter. Got the Titans' game-winning drive in overtime started with a 24-yard pass to Craig

Stevens. Kept the Titans' game-winning drive alive with a 13-yard pass to Damian Williams on third-and-10 in overtime.

- At Houston (9/30), left the game in the first quarter with a left shoulder injury after attempting two passes.
- At Miami (11/11), returned to the lineup as the starting quarterback after missing five games. Completed nine of 21 passes for 122 yards with two touchdowns and carried the ball four times for 36 yards. Gave the Titans an early 7-0 lead with a nine-yard touchdown strike to Kendall Wright on third-and-goal with 6:49 remaining in the first quarter. Kickstarted the Titans' second touchdown drive by scampering for 20 yards after initially tripping over Chris Johnson's foot during a play-action fake in the first quarter. Extended the Titans' second touchdown drive with a five-yard run on fourth-and-two late in the first quarter. Kept the Titans' third-quarter touchdown drive alive with a pair of connections to Kenny Britt: an eight-yard pass on third-and-three and a 28-yard hookup on third-and-one. Extended the Titans' lead to 31-3 with a 26-yard touchdown toss to Jared Cook on third-and-15 in the third stanza.
- At Jacksonville (11/25), completed 23 of 40 passes for 261 yards with a touchdown. Connected with Damian Williams for a 27-yard pass during the Titans' scoring drive in the third quarter. Cut the Jaguars' lead to 21-19 with a six-yard touchdown pass to Kenny Britt in the corner of the end zone with 4:52 remaining in the game.
- Against Houston (12/2), started at quarterback and completed 21 of 45 passes for 309 yards with a touchdown and three interceptions. Rushed four times for 38 yards. Set up a touchdown with a 38-yard strike to Kendall Wright in the third quarter. Connected with Kenny Britt for a 34-yard touchdown to make the score 24-10 with 1:34 left to play in the third quarter. Found Nate Washington for a 49-yard catch on third-and-three early in the fourth quarter.
- At Indianapolis (12/9), completed 22 of 35 passes for 262 yards with a touchdown and two interceptions. Carried the ball four times for a careerbest 51 yards. Extended the Titans' opening touchdown drive with a 32-yard run to the Colts' 35-yard line in the first quarter. Gave the Titans an early 7-0 lead with an 18-yard touchdown pass to Jared Cook on third-and-six with 10:10 left to play in the first quarter. Helped set up the Titans' first field goal with a 46-yard pass to Kenny Britt down the right sideline. Set up the Titans' field goal just before halftime with a 46-yard bomb to Britt down the left sideline.
- Against N.Y. Jets (12/17), completed 13 of 22 passes for 149 yards. Rushed the ball seven times for 43 yards with a touchdown. Connected with Nate Washington for a 30-yard reception over the middle during the Titans' initial drive. Found Michael Preston for a 21-yard reception during the Titans' game-winning touchdown drive late in the third quarter. Gave the Titans a 14-10 lead with a designed 13-yard touchdown run with 20 seconds remaining in the third stanza.
- At Green Bay (12/23), hooked up with Kenny Britt for a two-yard touchdown pass.
- Against Jacksonville (12/30), completed nine of 15 passes for 152 yards.
   Extended the Titans' initial touchdown drive with a 21-yard pass to Nate Washington on third-and-five during the opening series. Set up the Titans' first touchdown with a 42-yard bomb to Lavelle Hawkins in the first stanza.
   Kept the Titans' final scoring drive alive with an 11-yard pass to Kenny Britt on third-and-seven and a three-yard scramble on third-and-two.
- 2011 (5/0): As a rookie, appeared in five games as a reserve and completed 34 of 66 passes for 542 yards with four touchdowns and no interceptions. Rushed the ball eight times for 56 yards and a touchdown. Made his NFL debut as a reserve at Cleveland (10/2/11). Did not play as the backup quarterback in 11 games. Notched his first career NFL completion on a 12-yard pass to Lavelle Hawkins against Houston (10/23/11). Posted his first career NFL touchdown pass with a 40-yard connection to Nate Washington at Atlanta (11/20/11). His 282 passing yards against New Orleans (12/11/11) rank second in franchise history by a rookie quarterback and the most since the Oilers' inaugural 1960 season (Jacky Lee 331 yards at Boston Patriots, 11/25/60). Led the team in rushing yards once in 2011 (vs. NO).
- At Cleveland (10/2), made his NFL debut by replacing Matt Hasselbeck for the team's final possession in the fourth quarter. Threw an incompletion on his only pass attempt.
- Against Houston (10/23), entered the game for the final two drives in the fourth quarter and completed his only pass for 12 yards. Posted his first career NFL completion on a 12-yard pass to Lavelle Hawkins.
- At Atlanta (11/20), entered the game late in the third quarter after Matt Hasselbeck left with an injury. Completed nine of 19 passes for 140 yards with two touchdowns. Cut the Falcons' lead to 23-10 with his first

career NFL touchdown pass on a 40-yard strike to Nate Washington on third-and-two late in the third quarter. Converted a third-and-10 with an 11-yard scramble during the Titans' touchdown drive in the fourth quarter. Connected with Jared Cook for a 22-yard pass on fourth-and-17 during the touchdown drive late in the final quarter. Found Lavelle Hawkins down the left sideline for a 32-yard pass during the scoring drive. Made it a one posssession game with a four-yard touchdown pass to Washington.

- Against New Orleans (12/11), entered the game early in the second quarter when Matt Hasselbeck left the contest with an injury and didn't return. Completed 13 of 29 passes for 282 yards with a touchdown. Rushed six times for 36 yards with a rushing score. His 282 passing yards rank second in franchise history by a rookie quarterback and the most since the Oilers' inaugural 1960 season (Jacky Lee 331 yards at Boston Patriots, 11/25/60). Kickstarted the Titans' first scoring drive with a 31-yard pass to Craig Stevens in the second quarter. Hooked up with Damian Williams for a 54-yard catch-and-run reception in the third quarter. Gave the Titans a 10-9 lead by avoiding defenders and extending the ball over the goalline for a six-yard touchdown run in the third stanza. Scrambled up the middle for a 17-yard gain in the fourth quarter. Cut the Saints lead to 22-17 with a 40-yard touchdown bomb to Nate Washington with 5:58 remaining in the fourth quarter. Connected with Washington for a 40-yard pass down to the Saints' five-yard with less than a minute remaining in the game.
- At Indianapolis (12/18), entered the game with a little more than six minutes remaining in the fourth quarter and completed 11 of 16 passes for 108 yards with a touchdown. Extended a Titans' touchdown drive with a nine-yard toss to Jared Cook on third-and-one in the fourth quarter. Found Nate Washington for a seven-yard touchdown pass with 3:43 left to play in the game.

#### COLLEGE:

- In four seasons at Washington, Locker started 40 games, completing 619 of 1,148 passes for 7,639 yards with 53 touchdowns and 35 interceptions, holding a career passer rating of 119.1. He rushed the ball 454 times for 1,939 yards (4.3 avg.) with 29 touchdowns. Locker amassed 9,578 yards in total offense on 1,602 plays (6.0 avg.), averaging 239.45 yards per game. Ended his Huskies' career at or near the top of most of the school's passing and quarterback rushing charts, holding the school record for season (986 in 2007) and career (1,939) rushing yards by a quarterback. His 29 career rushing touchdowns ranked No. 3 all-time (all positions). Ranked No. 2 all-time in career passing yards with 7,639 yards and also ranks second in career attempts (1,148), completions (619) and touchdown passes (53). Was responsible for 496 career points (touchdowns rushed and passed for), second-most in UW history (only eight points behind Cody Pickett's record). As far as total offense goes, ranked No. 2 in career yards (9,578), attempts (1,601) and yards per game (239.5).
- As a senior (2010), started 12 of 13 games at quarterback, missing the Oregon game due to a broken rib, which was initially injured in the Oregon State game. Completed 184 of 332 passes for 2,265 yards with 17 touchdowns and nine interceptions. Carried the ball 114 times for 385 yards and six rushing touchdowns. Earned honorable mention All-Pac-10. Named team captain for the second straight season and won the team's Guy Flaherty Most Inspirational Award at the postseason banquet. Became just the fourth player in the 103-year history of the award to win it twice.
- As a junior (2009), earned All-Pac-10 honorable mention and was a semifinalist for the Davey O'Brien Quarterback Award. Member of Watch Lists for the Maxwell Award, presented annually to the most outstanding collegiate football player in America, and the Manning Award, recognizing the nation's most outstanding quarterback. Recipient of the Guy Flaherty Most Inspirational Award, Washington's oldest and most prestigious team honor. Served as a team captain, starting all 12 games, as he completed a career-best 230 of 395 passes for 2,800 yards with 21 touchdowns and 11 interceptions. Carried the ball 112 times for 388 yards (3.5 avg.) and seven scores. On 507 offensive plays, he totaled 3,188 yards and was responsible for 28 touchdowns. His pass attempts rank fourth in school history behind Cody Pickett (612 in 2002, 454 in 2003) and Cary Conklin (404, 1989).
- As a sophomore (2008), named to the preseason watch lists for the Maxwell Award, presented annually to the most outstanding collegiate football player, and the Manning Award, recognizing the nation's most outstanding quarterback. Started the first four games of the season before breaking his thumb against Stanford. Completed 50 of 93 passes attempted for 512 yards and one touchdown. Carried the ball 56 times for 180 yards (3.2 avg.) and three touchdowns. Gained 692 yards in total offense on 149 plays.

- As a freshman (2007), selected All-Pac-10 honorable mention and named the league's Freshman of the Year. Named first-team redshirt freshman All-American choice by collegesportsreport.com and second-team pick by Rivals.com. Received the Travis Spring Most Outstanding Freshman Award for offense at the team's postseason awards banquet. Started every game but one and gained 2,062 yards with 14 touchdowns and 15 interceptions on 155 of 328 passes. Added 986 rushing yards with 13 more scores on a career-best 172 carries (5.7 avg.). Totaled 3,048 yards on 500 offensive touches, as he was responsible for 27 touchdowns. Set a school record for passing yards by a freshman with his 2,062 yards and 155 completions. Set another Huskies record for touchdown passes by a freshman with 14 and tied for 13th among all guarterbacks on the single-season record list. Set a school record for rushing attempts by a quarterback with 172 and set Pac-10 and UW records for rushing yards by a freshman guarterback with 986. That total also set school season records for rushing yards by a freshman and rushing yards by a quarterback and ranks 14th on the single-season record list. Set a school record for longest pass play with a 98-yard touchdown to Marcel Reece against Arizona. Also threw an 83-yard touchdown to Anthony Russo against Oregon, the sixth-longest pass play in school history. Was an Academic All-Pac-10 honorable mention in 2007.
- As a redshirt freshman (2006), quarterbacked the Washington service team. Dressed for all 12 games but didn't see game action. Won the team's Pepsi Player of the Week Award for his work on the service team leading up to games vs. Fresno State, Arizona and Washington State.
- Was a History major at Washington.

- Married to Lauren with their daughter, Colbie, and their son, Cooper, the family splits time between Nashville and Ferndale, Wash.
- Attended Ferndale (Wash.) High School, playing football for head coach Vic Randall and led the Golden Eagles to a 37-4 overall record in three years as a starting quarterback. Also started at cornerback in his first prep year before moving to safety, becoming the first freshman to start in Randall's 21-year career as head coach.
- One of four Seattle Times "Blue Chip" recruits, ranking fifth nationally at quarterback and first in the West, by Prep Star. Ranked 85th in Scout. com's National "Hot 100" squad. Given a four-star rating by Rivals.com, as that recruiting service listed him as the fourth dual-threat quarterback in the nation, the 68th prospect in the country and the third-best recruit in the state of Washington. Ranked fifth nationally at quarterback and first in the West by Prep Star.
- As a senior, led his team to a 14-0 record and a state title in 2005, throwing for 1,603 yards and 25 touchdowns with only three interceptions. An excellent running quarterback, he also rushed for 1,339 yards and 24 scores during his senior year, earning first-team All-American honors from Parade and EA Sports. That year, he was also named the Class 3A state Player of the Year by the Associated Press and Seattle Times, adding first-team All-State honors from both organizations. In the 2005 Washington 3A state title game, he had four touchdowns and 272 total yards in a 47-12 win over Prosser High School. Helped Ferndale to a seventh place ranking in USA Today's final West Region rankings, and the team ranked 12th in MaxPreps.com's final national rankings.
- As a junior, passed for 1,314 yards and 16 touchdowns while rushing for 987 yards and 15 scores in 2004, leading Ferndale to a 13-2 record and a Washington 3A state runner-up finish. In the state title game, the Golden Eagles fell to nationally-ranked prep powerhouse Bellevue, 31-28. Named first-team All-State by the Associated Press that season, adding All-State accolades as a pitcher and outfielder for the school's baseball team.
- As a sophomore, he threw for 713 yards with nine touchdowns, while running for 478 yards and three scores after taking over as the starting quarterback in the Golden Eagles' "Wing-T" offense, leading the team to a 10-2 record. Also moved to safety on defense, as Locker directed Ferndale to the second round of the 3A state playoffs before the team lost to O'Dea High, 31-0.
- Was also a standout pitcher and outfielder on the baseball diamond, as he was named the 3A State Player of the Year in 2006.
- Selected in the 40th round of the 2006 Major League Baseball Draft by the Los Angeles Angels of Anaheim. The Angels again selected him in the 10th round of the 2009 draft as an outfielder, signing him to a six-year contract that included a \$300,000 signing bonus.
- Father, Scott, and uncles, Mike, John and Patrick all played football at Western Washington University, where Patrick still holds the career total yardage record. Patrick, the Player of the Century at Western Washington after gaining 4,049 yards in his career, was introduced by Jake during his

induction into the Pacific Northwest Football Hall of Fame in 2008.

- Has two sisters, Alyssa and Erika and his cousin, Casey, is currently a safety on the Washington State football team. Another cousin, Brady, was a teammate on the Bellingham Bells baseball team.
- List of favorites: (movie) "Dumb and Dumber"; (TV show) "Friends"; (actor) Mark Wahlberg; (music artist) Justin Moore; (school subject)

History; (vehicle) "My Chevy truck"; (video game) NCAA Football; (food) steak and potatoes; (sports hero) Peyton Manning, Bo Jackson and most of the people my dad rooted for; (book) The playbook and (sports team as a child) Seattle Mariners and Seattle Seahawks.

• Born Jacob Cooper Locker on June 15, 1988 in Bellingham, Wash.

						JA	VE L	UCR	(ER'S	GA	VII==	91-U	JANV							
2011 Teni	ness	ee Titans					P/	ASSING									RU	JSHING		
Date		Орр	W/L	P/S	Att	Cmp	Pct	Yds	Yds/Att	TD	Int	Lg	Sk	Lst	Rating	Att	Yds	Avg	Lg	TD
Sept 11	@	Jax	L	DNP																
Sept 18		Bal	W	DNP																
Sept 25	_	Den	W	DNP																
Oct 2	@	Cle	W	р	1	0	0.0	0	0.0	0	0	-	0	0	39.6	0	0	-	0	0
Oct 9	@	Pit	L	DNP	4	4	400.0	40	40.0	0	0	40	4	٥	440.7	_	0		0	٥
Oct 23		Hou	L W	p DNP	1	1	100.0	12	12.0	0	0	12	1	9	116.7	0	0	-	0	0
Oct 30 Nov 6		Ind Cin	L VV	DNP																
Nov to	@	Car	W	DNP																
Nov 13	@	Atl	L	DINF D	19	9	47.4	140	7.4	2	0	40t	1	7	107.3	1	11	11.0	11	0
Nov 20	w	TB	W	DNP	13	9	47.4	140	7.4	2	U	401	1	ı	107.3	'	- 11	11.0	11	U
Dec 4	@	Buf	W	DNP																
Dec 4 Dec 11	<u>w</u>	NO	L	p	29	13	44.8	282	9.7	1	0	54	2	12	91.5	6	36	6.0	17	1
Dec 18	@	Ind	Ĺ	p	16	11	68.8	108	6.8	1	0	15	1	9	108.3	1	9	9.0	9	0
Dec 10 Dec 24	٣	Jax	W	DNP	10	- 11	00.0	100	0.0	'	U	10	'	J	100.0	'	J	0.0	J	U
Jan 1	@	Hou	W	DNP																
Totals		1100	9-7	5/0	66	34	51.5	542	8.2	4	0	54	5	37	99.4	8	56	7.0	17	1
0042 Ta	naac	oo Titono					D.	V CCINIO									D.	CHINO		
2012 Teni Date	ness	ee Titans Opp	W/L	P/S	Att	Cmp	Pct	ASSING Yds	Yds/Att	TD	Int	Lg	Sk	Lst	Rating	Att	Yds	JSHING Avg	Lg	TD
Sept 9		NE NE	L	\$	32	23	71.9	229	7.2	1	1	35	2	8	89.2	2	11	5.5	9	0
Sept 16	@	SD	Ĺ	S	30	25 15	50.0	174	5.8	1	1	46	0	0	65.1	2	21	10.5	20	0
Sept 10	٣	Det	W	S	42	29	69.0	378	9.0	2	0	71t	0	0	113.0	4	35	8.8	31	0
Sept 30	@	Hou	L	S	2	0	0.0	0	0.0	0	0	0	1	8	39.6	0	0	-	0	0
Oct 7	@	Min	Ĺ	IA	-	•	0.0	•	0.0	•	•	v		v	50.0		v		v	•
Oct 11	•	Pit	W	IA																
Oct 21	@	Buf	W	IA																
Oct 28		Ind	L	IA																
Nov 4		Chi	L	IA																
Nov 11	@	Mia	W	S	21	9	42.9	122	5.8	2	0	28	1	6	93.8	4	36	9.0	20	0
Nov 25	@	Jax	L	S	40	23	57.5	261	6.5	1	2	27	1	11	64.7	5	21	4.2	5	0
Dec 2		Hou	L	S	45	21	46.7	309	6.9	1	3	49	6	44	49.2	4	38	9.5	15	0
Dec 9	@	Ind	L	S	35	22	62.9	262	7.5	1	2	46	1	3	71.4	4	51	12.8	32	0
Dec 17		NYJ	W	S	22	13	59.1	149	6.8	0	0	30	4	22	79.5	7	43	6.1	15	1
Dec 23	@	GB	L	S	30	13	43.3	140	4.7	1	2	39	7	39	41.0	4	32	8.0	22	0
Dec 30		Jax	W	S	15	9	60.0	152	10.1	0	0	42	2	10	94.3	5	3	0.6	3	0
Totals			6-10	11/11	314	177	56.4	2,176	6.9	10	11	71t	25	151	74.0	41	291	7.1	32	1
2013 Ten	ness	ee Titans					P/	ASSING									RU	JSHING		
Date		Орр	W/L	P/S	Att	Cmp	Pct	Yds	Yds/Att	TD	Int	Lg	Sk	Lst	Rating	Att	Yds	Avg	Lg	TD
Sept 8	@	Pit	W	S	20	11	55.0	125	6.3	0	0	25	1	8	74.0	5	3	0.6	5	0
Sept 15	@	Hou	L	S	30	17	56.7	148	4.9	2	0	31	4	19	92.1	2	10	5.0	10	0
Sept 22		SD	W	S	37	23	62.2	299	8.1	1	0	35	2	17	96.6	5	68	13.6	39	1
Sept 29		NYJ	W	S	24	18	75.0	149	6.2	3	0	25	2	13	130.0	3	17	5.7	11	0
Oct 6	@	KC	L	IA IA																
Oct 13 Oct 20	@	Sea SF	L L	IA S	41	25	61.0	200	0.0	2	1	66+	3	28	02.4	2	20	0.7	16	Λ
Jot 20 Nov 3	@	StL	W	S	22	25 13	59.1	326 185	8.0 8.4	2	2	66t 45	3 4	28 20	92.1 48.5	3	29 10	9.7 3.3	16 6	0 1
Nov 3 Nov 10	w	Jax	L VV	S	9	4	59.1 44.4	24	0.4 2.7	0	1	45 15	0	0	46.5 12.0	3	18	5.5 6.0	10	0
Nov 10		Ind	L	9	J	4			2.7 njured reserve			ΙŪ	U	U	12.0	3	10	0.0	10	U
Nov 14 Nov 24	@	Oak					r.	uoou UII II	ijuiou ieselvi	J OII NOV.	12, 2013									
Dec 1	@	Ind																		
Dec 8	@	Den																		
Dec 15	٣	Ari																		
Dec 22	@	Jax																		
	٣	Hou																		
ec 29																	155	6.5		


#### **JAKE LOCKER'S NFL STATISTICS REGULAR SEASON PASSING RUSHING** Year Team GP/GS Att Cmp Yds Yd/Att TD Pct TD INT Lg Sk Yds Rat Att Yds Avg Lg 2011 Tenn. 5/0 66 34 51.5 542 8.2 4 0 54 5 37 99.4 8 56 7.0 17 1 2012 Tenn. 11/11 314 177 56.4 2,176 6.9 10 11 71t 25 151 74.0 41 291 7.1 32 1 2013 Tenn. 7/7 183 111 60.7 1,256 6.9 8 4 66t 105 86.7 24 155 6.5 39 2 16 **NFL Totals** 23/18 563 322 57.2 3,974 7.1 22 15 71t 46 293 81.1 73 502 6.9 39 4

Career record as starter: 8-10 (.444): 4-7 (2012), 4-3 (2013)

#### **Single-Game Highs**

Attempts - 45 vs. Houston (12/2/12) Completions - 29 vs. Detroit (9/23/12) Passing Yards - 378 vs. Detroit (9/23/12) Touchdown Passes - 3 vs. N.Y. Jets (9/29/13) Long Completion - 71t vs. Detroit (9/23/12) Rushes - 7 vs. N.Y. Jets (12/17/12) Rushing Yards - 68 vs. San Diego (9/22/13) Long Rush - 39 vs. San Diego (9/22/13) Rushing Touchdown - 1 (Four times, last at St. Louis (11/3/13)





## MARC MARIANI

WIDE RECEIVER • 6'1" • 187 lbs • COLLEGE: MONTANA ACQUIRED: D7a - 2010 • NFL EXP. (NFL/TITANS): 5/5 HOMETOWN: HAVRE, MONT. GAMES PLAYED/GAMES STARTED: 32/0 (PLAYOFFS: 0/0)



**PRO BOWLS** 



PRO: The Titans used their first of two seventh-round selections in 2010 on Montana wide receiver Marc Mariani, a shifty route runner that excels in the slot and in the return game. The former walk-on at Montana made an immediate impact as a rookie returner in 2010, earning Pro Bowl honors after finishing second in the AFC and fourth in the NFL with a 12.2-yard punt return avg. and finishing fourth in the AFC with 25.5-yard kickoff return avg. Mariani set the franchise record for most combined return yards on punts and kickoffs and became the second Titans/Oilers player to record a punt return touchdown and kickoff return touchdown in the same regular season. He missed the 2012 and 2013 seasons due to injury.

#### CAREER HIGHLIGHTS:

- In 2011, appeared in all 16 games as a reserve, ranking seventh in the AFC with a 10.7 punt return avg. and finishing eighth in the AFC with a 23.4 kickoff return avg.
- As a rookie in 2010, named to the Pro Bowl as a return specialist.
   Finished second in the AFC and fourth in the NFL with a 12.2-yard punt return avg., while finishing fourth in the AFC with 25.5-yard kickoff return avg.
- Set the franchise record for the most total return yards on punts and kickoffs in franchise history with 1,859 yards. His 2010 total exceeded Derrick Mason's previous record of 1,794 yards in 2000.
- Became the second Titans/Oilers player to record a punt return touchdown and kickoff return touchdown in the same regular season. Billy Johnson did it in both 1975 and 1977.

#### TITANS TIDBITS:

- Mariani has overcome a great deal of adversity to make it to the NFL.
   He was a non-preferred walk-on at Division I-AA Montana before working his way up the Grizzlies' depth chart and finally earning a scholarship as a junior.
- Mariani thought he was the victim of a practical joke when the Titans called to inform him that he was drafted. The former Montana teammate of then-Titans Coach Jeff Fisher's son, Brandon, had been on the phone back and forth with his buddy all day. Just before the Titans were scheduled to pick in the seventh round, Mariani got another call from Brandon, who informed him that he was now a Titan.

#### **CAREER TRANSACTIONS:**

• The Havre, Mont., native was selected by the Titans with their first of two picks in the seventh round (222nd overall) of the 2010 NFL Draft.

#### **SEASON RECAPS:**

**2013 (0/0):** Placed on injured reserve on Aug. 31, 2013 and missed the entire season with a shoulder injury.

2012 (0/0): Placed on injured reserve on Aug. 26, 2012 and missed the entire season with a leg injury.

2011 (16/0): Appeared in all 16 games as a reserve, ranking seventh in the AFC with a 10.7 punt return avg. and finishing eighth in the AFC with a 23.4 kickoff return avg. Caught five passes for 24 yards and added one rush for four yards. Registered his first career NFL reception on a four-yard pass from Matt Hasselbeck against Baltimore (9/18/11). Tied for the team lead in special teams tackles twice in 2011 (at PIT, at HST). Named AFC Special Teams Player of the Week after posting his second career punt return for a touchdown with a 79-yarder at Carolina (11/13/11).

 Against Baltimore (9/18), saw action as a reserve wide receiver and return specialist. Grabbed two receptions for nine yards. Returned three punts for 17 yards. Registered his first career NFL reception on a four-yard pass from Matt Hasselbeck in the third quarter.

- At Pittsburgh (10/9), grabbed one reception for five yards as a reserve wide receiver. Returned three kickoffs for 93 yards and one punt for 10 yards. Brought back a kickoff 42 yards to the Tennessee 43-yard line in the second quarter. Tied for the team lead with a solo special teams tackle.
- At Carolina (11/13), named AFC Special Teams Player of the Week after returning a career-high six punts for 103 yards with a touchdown. Gave the Titans a 7-0 lead with a 79-yard punt return for a touchdown with 13:56 remaining in the first quarter.
- Against Tampa Bay (11/27), returned four kickoffs for 83 yards and a punt for three yards as a return specialist. Returned a kickoff 16 yards before handing the ball off to Tommie Campbell who raced 84 yards for a touchdown with 7:47 remaining in the first quarter.
- At Buffalo (12/4), returned three punts for 72 yards and one kickoff for 21 yards. Had three punt returns of more than 22 yards. Helped set up the Titans' first scoring drive with a 22-yard punt return to the Bills' 44-yard line in the first quarter. Returned a punt 26 yards late in the second quarter. Gave the Titans good field position by returning a punt 24 yards to the Titans' 44-yard line in the third quarter.
- Against New Orleans (12/11), returned five kickoffs for 121 yards and four punts for 34 yards. Gave the Titans good field position with a 30-yard kickoff return to the Tennessee 35-yard line in the final stanza.
- Against Jacksonville (12/24), tied a career-high with six punt returns for 44 yards. Brought back four kickoffs for 90 yards. Posted a special teams tackle on coverage units.

**2010 (16/0):** Named to the Pro Bowl as a return specialist. Appeared in all 16 games and finished second in the AFC and fourth in the NFL with a 12.2-yard punt return avg. Finished fourth in the AFC with 25.5-yard kickoff return avg. Set the Titans/Oilers single-season record with 1,859 total return yards and 1,530 kickoff return yards in 2010. Tied for the team lead in special teams tackles once in 2010 (vs. JAX). Collected his first career touchdown with a 98-yard kickoff return against Denver (10/3/10). Named AFC Special Teams Player of the Week after posting an 87-yard punt return for a touchdown against Washington (11/21/10). Became the second Titans/Oilers player to record a punt return touchdown and kickoff return touchdown in the same regular season. Billy Johnson did it in both 1975 and 1977.

- Against Denver (10/3), returned six kickoffs for 187 yards with a touchdown and one punt for nine yards. Gave the Titans a 17-13 lead with a 98-yard kickoff return for a touchdown in the third quarter. He scored the team's first touchdown on a kickoff return since Derrick Mason at Cincinnati on Nov. 18, 2001.
- At Dallas (10/10), returned three kickoffs for 109 yards and fair caught one punt. Set up the Titans' winning touchdown with a 73-yard kickoff return to the Dallas 11-yard line late in the fourth quarter. Notched a special teams tackle on coverage units.
- At San Diego (10/31), returned seven kickoffs for 159 yards and one punt for 17 yards. Notched a solo tackle on special teams coverage units.
   Returned a punt 17 yards to the Titans' 26-yard line in the second quarter.
- Against Washington (11/21), named AFC Special Teams Player of the Week after returning three kickoffs for 82 yards and one punt for 87 yards and a touchdown. Gave the Titans a 7-0 lead with an 87-yard punt return for a touchdown with 8:18 remaining in the first quarter. It tied for the second-longest punt return for a touchdown in franchise history, equaling Billy Johnson's 87-yarder against Cleveland on Oct. 16, 1977.
- At Kansas City (12/26), returned five kickoffs for 98 yards and three punt returns for one yard. Set the Titans' single-season record for kickoff return

yards with a 14-yard return in the first quarter. Returned the opening kickoff of the second half 38 yards to the Titans' 39-yard line.

#### COLLEGE:

- Mariani ended his career as the most prolific receiver and all-purpose player in Montana history. He set school marks in career receiving yards (3,018), receiving touchdowns (29), and career all-purpose yards (5,441). His 164 receptions and 200 career points rank him seventh in the Grizzlies' record book. Mariani also had three of the longest scoring plays in school history in his career: a 98-yard kickoff return, a 94-yard punt return, and an 84-yard reception.
- As a senior (2009), was a unanimous All-Big Sky pick at wide receiver and a second team selection as a return specialist. Led the second-ranked and 14-1 Grizzlies in receiving with 80 catches for 1,479 yards and 13 touchdowns. His 1,479 receiving yards set a single-season record at Montana. Led the conference with seven 100-yard receiving games and in multiple touchdown games receiving (four). Was named a first team All-American by the Associated Press, Walter Camp, and the Sports Network, and he was also selected to the College Sporting News "Fab 50." Returned 32 punts for 507 yards (15.8 avg.) with a touchdown.
- As a junior (2008), started all 16 games and caught 69 receptions for 1,308 yards with a career-best 15 touchdowns. Set a school record with 2,265 all-purpose yards, which is the fifth most in Big Sky Conference history. His 1,308 receiving yards and 15 touchdowns were the second most in a season at Montana. Led the Big Sky in punt returns, averaging 16.22 an attempt, which ranked him fourth in the nation. Was a first team All-Big Sky pick at both wide receiver and as a returner. He was named second team All-American by the Sports Network and an honorable mention pick on the College Sporting News' "Fab 50."
- As a sophomore (2007), saw action in 11 games with three starts and caught 15 passes for 231 yards with one touchdown. Led the Big Sky and was 11th in the FCS in punt returns (13.32-yard avg.). Was an honorable mention All-Big Sky selection as a returner.
- As a freshman (2006), played in all 14 games, mostly on special teams, and had eight tackles in that role. He did not have a reception as a receiver.
- · Majored in Business at Montana.

- · Splits time between Nashville and Havre, Mont.
- Attended Havre High School (Havre, Mont.) and earned 10 letters: three each in football and basketball and four in tennis.
- As a senior, had 48 receptions for 1,237 yards and 16 touchdowns while leading his team to a 12-0 record and the state "A" championship. Was named all-state at wide receiver and at safety as a senior. Also named Great Falls Tribune's "Super State" team at wide receiver.
- As a junior, garnered all-state honors at safety while leading his team to a 10-2 mark. Was named to the Great Falls Tribune's "Super State" team at safety as a junior as well.
- Participated in Montana's annual East-West Shrine Game.
- Was a three-time team MVP in tennis. His varsity tennis teams won four straight state and conference titles. Was a team captain his junior and his senior seasons.
- Also was a two-time captain in basketball in high school and was an allstate selection as a senior point guard.
- As a senior at Montana, was the spokesman for the Griz for Kid Toy Drive.
- List of favorites: (movie) "Ironman"; (TV show) "Family Guy"; (actor) Johnny Depp; (music artist) local Montana band called The Clintons; (school subject) World trade and commerce class; (video game) Madden; (food) Italian; (sports hero) Jerry Rice and Brett Favre; and (sports team as a child) Chicago Bulls, Seattle Mariners and Green Bay Packers.
- Born Marc Steven Mariani on May 2, 1987 in Havre, Mont.

								M	A	RC	M	AR	IA	NI'	s GA	ME-I	BY-	GAI	ИΕ										
2010 Te	nnessee <sup>·</sup>			-		RETU				K	ICKO	FF RE	TURN	S	Nov 27	TB	W	р	1	1	3	3.0	3	0	4	83	20.8	25	0
Date	Орр	W-L	GP / GS	No	FC	Yds	Avg	Lg	TD	No	Yds	Avg	Lg	TD	Dec 4	@ Buf	W	p	3	1	72	24.0	26	0	1	21	21.0	21	0
Sept 12	Oak	W	р	3	0	21	7.0	12	0	3	70	23.3	28	0	Dec 11	NO	L	р	4	1	34	8.5	10	0	5	121	24.2	32	0
Sept 19	Pit	L	р	3	2	43	14.3	38	0	4	97	24.3	34	0	Dec 18	@ Ind	L	р	5	1	40	8.0	20	0	1	0	0.0	0	0
Sept 26	@ NYG	W	р	0	0	0	-	0	0	3	74	24.7	45	0	Dec 24	Jax	W	p	6	2	44	7.3	16	0	4	90	22.5	26	0
Oct 3	Den	L	р	1	3	9	9.0	9	0	6	187	31.2	98t	1	Jan 1	@ Hou	W	p	4	2	43	10.8	19	0	1	23	23.0	23	0
Oct 10	@ Dal	W	р	0	1	0	-	0	0	3	109	36.3	73	0	Totals		9-7	16/0	46	18	490	10.7	79t	1	32	748	23.4	49	0
Oct 18	@ Jax	W	р	1	2	9	9.0	9	0	2	50	25.0	27	0															
Oct 24	Phi	W	р	4	1	43	10.8	20	0	0	0	-	0	0	2012 Te	nnessee	Titans		Р	UNT	RETU	IRNS			K	ICKO	FF RE1	URNS	3
Oct 31	@ SD	L	р	1	1	17	17.0	17	0	7	159	22.7	36	0	Date	Opp	W-L	GP / GS	No	FC	Yds	Avg	Lq	TD	No	Yds	Avg	Lq	TD
Nov 14	@ Mia	L	р	3	0	61	20.3	30	0	4	92	23.0	27	0		•	Р	Placed on	iniured	rese	rve on	Aug. 2	26. 20	12				_	
Nov 21	Was	L	p	1	2	87	87.0	87t	1	3	82	27.3	30	0	Totals		0-0	0/0	0	0	0	0.0	0	0	0	0	0.0	0	0
Nov 28	@ Hou	L	р	2	0	25	12.5	14	0	4	93	23.3	27	0															
Dec 5	Jax	L	р	1	0	4	4.0	4	0	2	37	18.5	19	0	2013 Te	nnessee	Titans		Р	UNT	RETU	IRNS			K	ско	FF RE1	URNS	3
Dec 9	Ind	L	р	1	2	0	0.0	0	0	7	173	24.7	35	0	Date	Opp	W-L	GP / GS	No	FC	Yds	Ava	La	TD			Avg		
Dec 19	Hou	W	р	1	0	2	2.0	2	0	3	90	30.0	34	0				Placed on				_	_						
Dec 26	@ KC	L	р	3	1	1	0.3	1	0	5	98	19.6	38	0	Totals		0-0	0/0	0	0	0	0.0	0	0	0	0	0.0	0	0
Jan 2	@ Ind	L	р	2	2	7	3.5	5	0	4	119	29.8	47	0															
Totals		6-10	16/0	27	17	329	12.2	87t	1	60 ′	1,530	25.5	98t	1															
2011 To	nnessee '	Titano		ь	HINT	RETU	DNC			k	ורגט	FF RE	TIIDN	c															
Date		W-L	GP/GS					۱a	TD		Yds			o TD															
Sept 11	@ Jax	VV-L	<b>GP / GS</b>	NO 1	<u>Γ</u>	7 7	7.0	Lg 7	0	0	0	Avg	<b>Lg</b> 0	0															
	⊚ Jax Bal	W	r	1	0	17	5.7	7		-	0	-	-	-															
Sept 18		W	р	3	0				0	0	0	-	0	0															
Sept 25	Den		р	4	1	21	5.3	12	0	0	-	-	0	0															
Oct 2	@ Cle	W	р	2	1	17	8.5	9	0	2	48	24.0	24	0															
Oct 9	@ Pit	L	р	1	0	10	10.0	10	0	3	93	31.0	42	0															
Oct 23	Hou	L	р	2	0	33	16.5	20	0	5	103	20.6	29	0	1														
Oct 30	Ind	W	р	2	3	39	19.5	26	0	0	0	-	0	0	1														
Nov 6	Cin	L	р	1	2	8	8.0	8	0	1	27	27.0	27	0	1														
Nov 13	@ Car	W	р	6	2	103	17.2	79t	1	0	0	-	0	0	1														
Nov 20	@ Atl	L	р	1	1	-1	-1.0	-1	0	5	139	27.8	49	0	1														
															I														

				MAR	C MA	KIANI	'5 NF	L SIAI	15 HCS					
					RECE			RUSH	IING					
Year	Team	GP	GS	No	Yds	Avg	Lg	TD	Att	Yds	Avg	Lg	TD	
2010	Tennessee	16	0	0	0	0.0	0	0	0	0	0.0	0	0	
2011	Tennessee	16	0	5	24	4.8	6	0	1	4	4.0	4	0	
2012	Tennessee	0	0		Pl	aced on i	injured re	eserve						
2013	Tennessee	0	0		Pl	aced on i	injured re	eserve						
NFL T	otals	32	0	5	24	4.8	6	0	1	4	4.0	4	0	

		Р	UNT R	ETURNS				KI	CKOFF RE	ETURNS			
Year	Team	No	FC	Yds	Avg	Lg	TD	No	Yds	Avg	Lg	TD	
2010	Tennessee	27	17	329	12.2	87t	1	60	1,530	25.5	98t	1	
2011	Tennessee	46	18	490	10.7	79t	1	32	748	23.4	49	0	
2012	Tennessee			Pla	aced on in	jured res	serve						
2013	Tennessee			Pla	aced on in	jured res	serve						
NFL T	otals	73	35	819	11.2	87t	2	92	2,278	24.8	98t	1	

#### Single-Game Highs

Receptions - 2 vs. Baltimore (9/18/11) Receiving Yards - 9 vs. Baltimore (9/18/11)

Long Reception - 6 vs. Cincinnati (11/6/11)

Punt Returns - 6 (Twice, last vs. Jacksonville 12/24/11)

Punt Return Yards - 103 at Carolina (11/13/11)

Punt Return Long - 87t vs. Washington (11/21/10)

Punt Return Touchdown - 1 (Twice, last at Carolina 11/13/11)

Kickoff Returns - 7 (Twice, last vs. Indianapolis 12/9/10)

Kickoff Return Yards - 187 vs. Denver (10/3/10)


Kickoff Return Long - 98t vs. Denver (10/3/10)

Kickoff Touchdown - 1 vs. Denver (10/3/10)

#### **Additional Statistics**

Special Teams Tackles - 5 (2010), 1 (2011)





## MIKE MARTIN

DEFENSIVE LINE • 6'1" • 298 lbs • COLLEGE: MICHIGAN ACQUIRED: 3RD ROUND - 2012 • NFL EXP. (NFL/TITANS): 3/3 HOMETOWN: DETROIT, MICH.

GAMES PLAYED/GAMES STARTED: 29/2 (PLAYOFFS: 0/0)



PRO: The Titans used their third-round pick in the 2012 NFL Draft on University of Michigan defensive tackle Mike Martin. The 6-foot-1-inch, 298-pounder exhibits unquestioned athleticism and impressive power allowing him to be a disruptive force on the defensive front. Martin is also known for his non-stop motor and his wrestling background helps him gain leverage at the point of attack.

#### **CAREER HIGHLIGHTS:**

- In 2013, saw action in 13 games and posted 22 tackles, a sack, two quarterback pressures, two tackles for loss and a pass defensed.
- As a rookie in 2012, Martin played all 16 games with one start and posted 40 tackles, three sacks, five tackles for loss and three quarterback pressures.
- Martin was a three-time recipient of Michigan's Richard Katcher Award given to the team's top defensive lineman.

#### **TITANS TIDBITS:**

- Martin had a very successful prep career off the gridiron as well. He was a two-time state champion wrestler and an All-American as a senior. Martin was also a record-setting shot-putter and discus thrower in track and field. He broke former NFL star T.J. Duckett's Michigan prep shot put record on his way to a state championship as a senior.
- Martin is interested in film making and he has his own YouTube Channel
   GoMikeMartin. He documented his senior year at Michigan and developed his own web series.
- Martin loves dogs and shows working class Rottweilers. He was named the National Junior Handler of the Year.
- Martin played the saxophone in the jazz band in high school and still dabbles with the instrument.

#### **CAREER TRANSACTIONS:**

 The Detroit, Mich., native was selected by the Titans in the third round (82nd overall) of the 2012 NFL Draft.

#### **SEASON RECAPS:**

**2013 (13/1):** Played in 13 games with one start at defensive tackle. Amassed 22 tackles, a sack, two quarterback pressures, two tackles for loss and a pass defensed. Was inactive for three games. Tied for the the team lead in sacks once in 2013 (vs. JAX). Tied for the team lead in quarterback pressures twice in 2013 (at HOU, at STL). Tied for the team lead in passes defensed once in 2013 (vs. JAX).

- At Pittsburgh (9/8), played as a reserve at defensive tackle and tallied two tackles. Teamed with Bernard Pollard to stuff Isaac Redman for a two-yard loss on a rush off left tackle in the first quarter.
- Against N.Y. Jets (9/29), saw action as a reserve at defensive tackle and posted two tackles, including a stop for loss. Stuffed Bilal Powell for a twoyard loss on a rush up the middle in the third quarter.
- At Seattle (10/13), started at defensive tackle and tallied a season-high five tackles, including a stop for loss. Teamed with Jurrell Casey to stop Marshawn Lynch for no gain on a rush off left tackle in the fourth quarter.
- At St. Louis (11/3), played as a reserve at defensive tackle and collected two tackles and a quarterback pressure.
- Against Jacksonville (11/10), saw action as a reserve at defensive tackle and notched two tackles, a sack and a pass defensed. Dropped Chad Henne for a three-yard sack in the third quarter. Knocked down a pass intended for Mike Brown in the third stanza.

2012 (16/1): Appeared in all 16 games with one start as a rookie and posted 40 tackles, three sacks, five tackles for loss and three quarterback

pressures. Made his first career NFL start and posted his first career NFL sack at San Diego (9/16/12). Led or tied for the team lead in sacks three times in 2012 (at SD, at MIN, at GB). Led or tied for the team lead in quarterback pressures twice in 2012 (vs. NE, at HST).

- Against New England (9/9), made his NFL debut in a reserve role at defensive tackle and collected four tackles and a quarterback pressure.
- At San Diego (9/16), made his first career NFL start at defensive tackle and totaled four tackles, including a sack. Forced the Chargers to kick a field goal by sacking Philip Rivers for a four-yard loss on a third-and-four play in the second quarter.
- At Minnesota (10/7), played as a reserve at defensive tackle and totaled three tackles, including a sack and two tackles for loss. Forced the Vikings to kick a field goal by dropping Christian Ponder for a sack on third-and-10 in the second quarter.
- Against Pittsburgh (10/11), saw action as a reserve at defensive tackle and posted six tackles, including a stop for loss. Saw significant playing time after Jurrell Casey left the game with an injury in the second quarter. Stopped Isaac Redman for a one-yard loss on a rush off right tackle in the third quarter. Teamed with Michael Griffin to stop Baron Batch for no gain on a rush up the middle in the third stanza.
- At Green Bay (12/23), saw action as a reserve at defensive tackle and totaled four tackles, including a sack. Halted a Packers' drive by dropping Aaron Rodgers for an eight-yard sack on third-and-eight in the first quarter.

#### COLLEGE

- In four seasons at the University of Michigan, Martin played in 49 games with 37 starts at nose tackle, including 37 consecutive starts to finish his career. Was a four-year letterman who posted 172 tackles, 10 sacks and 25 tackles for loss. Was a captain as a senior and was an All-Big Ten second team selection by the coaches and media. Notched his 100th career tackle against Wisconsin (11/20/10).
- As a senior (2011), started all 13 games as the team captain and recorded a career-high 64 tackles, 3.5 sacks for 18 yards, six tackles for loss and a safety. Earned All-Big Ten second team by the coaches and media. Was also named to Phil Steele's Postseason All-Big Ten first team and the Midseason All-Big Ten second team. Received Michigan's Richard Katcher Award given to the top defensive lineman. Was voted a 2011 season captain by teammates during fall camp and was named to the Bednarik Award and Rotary Lombardi Award preseason watch lists.
- As a junior (2010), started 12 games at nose guard and finished with 37 tackles, 2.5 sacks for 32 yards and six tackles for loss. Named All-Big Ten second team by the coaches and honorable mention All-Big Ten by the media. Recieved Michigan's Richard Katcher Award given to the top defensive lineman. Named to Phil Steele's Midseason All-Big Ten second team.
- As a sophomore (2009), started all 12 games at nose guard and registered 51 tackles, two sacks for eight yards. Finished second on the squad with eight tackles for loss and posted two quarterback pressures and caused a fumble. Received the Richard Katcher Award as Michigan's top defensive lineman.
- As a freshman (2008), played in all 12 games as a reserve and led Michigan freshmen with 20 tackles. Also posted two sacks and 4.5 tackles for loss. Named to the Sporting News All-Freshman second team and Phil Steele's All-Freshman third team.
- Graduated with a degree in communications from Michigan.

- · Single, resides in Detroit, Mich.
- Attended Detroit Catholic Central High School and was a three-year

starter at defensive tackle. Finished varsity career with 206.5 tackles, 14.5 sacks and four fumble recoveries in three seasons.

- Recorded 96 tackles, 36 tackles for loss and six sacks senior year and posted 75 tackles and eight sacks as a junior.
- · Named 2007 Gatorade Player of the Year for the state of Michigan and was a PrepStar Magazine All-American. Selected to Detroit Free Press All-State Dream Team and the Associated Press All-State first team as a senior. Participated in the Penn State NIKE Camp in 2007.
- · Won Michigan state D1 wrestling title as a junior in first year competing. Followed it up with another state championship as a senior and was named an All-American.
- Was a record-setting shot-putter and discus thrower in track and field as he broke T.J. Duckett's former Michigan prep shot put record on his way to a state championship.
- · List of favorites: (movie) "Gladiator" and "Remember the Titans"; (TV show) "Entourage"; (actor) Mark Wahlberg; (books) "Disciplined Dreaming" by Josh Linkner, "Outliers" by Malcolm Gladwell and "The Alchemist" by Paulo Coelho; (music artists) Jay-Z, Jason Aldean, O.A.R. and Wiz Khalifa; (school subject) history; (car) Dodge Viper; (food) "All kinds of food - my horizon is very broad, just no insects"; (sports hero) Barry Sanders; and (sports teams as a child) Columbus Blue Jackets, Detroit Red Wings and

Detroit Tigers.

- Follow Martin on Twitter at @GoMikeMartin.
- Born Michael Brendan Martin on Sept. 1, 1990 in Detroit, Mich.

										Λ	ЛΠ	KE		M	A	Rī	Ш	ľS	GAI	ME-	B)	/-G	A	ИΕ													
2012 Ter							•													nnessee																	
Date	Opp	W/L	P/S	Tot S	5010	Asst	Sk	- Yds	QBP	TFL	Int-	Yds -	עו	עץ	H-	FR-	Yds		Date	Орр	W/L	P/S	Tot S	iolo A	sst	Sk	- Yds	QBP	TFL	Int -	Yds -	TD I	ו סיי	FF F	R - Yo	ds S	pΤ
Sept 9	NE	L	р	4	2	2	0.0	0.0	1	0	0	0	0	0	0	0	0	0	Sept 8	@ Pit	W	p	2	0	2	0.0	0.0	0	0	0	0	0	0	0	0	0	0
Sept 16	@ SD	L	S	4	2	2	1.0	4.0	0	0	0	0	0	0	0	0	0	0	Sept 15	@ Hou	L	р	0	0	0	0.0	0.0	1	0	0	0	0	0	0	0	0	0
Sept 23	Det	W	p	5	4	1	0.0	0.0	0	1	0	0	0	0	0	0	0	0	Sept 22	SD	W	р	0	0	0	0.0	0.0	0	0	0	0	0	0	0	0	0	0
Sept 30	@ Hou	L	р	0	0	0	0.0	0.0	2	0	0	0	0	0	0	0	0	0	Sept 29	NYJ	W	р	2	2	0	0.0	0.0	0	1	0	0	0	0	0	0	0	0
Oct 7	@ Min	L	р	3	3	0	1.0	0.0	0	2	0	0	0	0	0	0	0	0	Oct 6	KC	L	p	1	0	1	0.0	0.0	0	0	0	0	0	0	0	0	0	0
Oct 11	Pit	W	р	6	3	3	0.0	0.0	0	1	0	0	0	0	0	0	0	0	Oct 13	@ Sea	L	S	5	2	3	0.0	0.0	0	1	0	0	0	0	0	0	0	0
Oct 21	@ Buf	W	р	2	2	0	0.0	0.0	0	0	0	0	0	0	0	0	0	0	Oct 20	SF	L	D	2	1	1	0.0	0.0	0	0	0	0	0	0	0	0	0	0
Oct 28	Ind	L	p	1	0	1	0.0	0.0	0	0	0	0	0	0	0	0	0	0	Nov 3	@ StL	W	p	2	1	1	0.0	0.0	1	0	0	0	0	0	0	0	0	0
Nov 4	Chi	L	p	2	1	1	0.0	0.0	0	0	0	0	0	0	0	0	0	0	Nov 10	Jax	L	D	2	2	0	1.0	3.0	0	0	0	0	0	1	0	0	0	0
Nov 11	@ Mia	W	p	3	1	2	0.0	0.0	0	0	0	0	0	0	0	0	0	0	Nov 14	Ind	Ĺ	D	2	1	1	0.0	0.0	0	0	0	0	0	0	0	0	0	0
Nov 25	@ Jax	L	p	1	1	0	0.0	0.0	0	0	0	0	0	0	0	0	0	0	Nov 24	@ Oak	W	IA															Ť
Dec 2	Hou	L	D.	2	1	1	0.0	0.0	0	0	0	0	0	0	0	0	0	0	Dec 1	@ Ind	ï	IA															
Dec 9	@ Ind	L	D	2	1	1	0.0	0.0	0	1	0	0	0	0	0	0	0	0	Dec 8	@ Den	ī	D	2	0	2	0.0	0.0	0	0	0	0	0	0	0	0	0	0
Dec 17	NYJ	W	D.	1	0	1	0.0	0.0	0	0	0	0	0	0	0	0	0	0	Dec 15	Ari	ī	IÁ	-		_	2.0	5.0	·	·	-	•	-	-	-	-	-	
Dec 23	@ GB	Ĺ	D	4	2	2	1.0	8.0	0	0	0	0	0	0	0	0	0	0	Dec 22	@ Jax	w	'n	1	0	1	0.0	0.0	0	0	0	0	0	0	0	0	0	0
Dec 30	Jax	W	n	0	0	0	0.0	0.0	0	0	0	0	0	0	0	0	0	0	Dec 29	Hou	W	r n	1	٥	1	0.0	0.0	0	0	٥	0	0	0	٥	n	n	0
Totals	- un	6-10	16/1	40	23	17	3.0	12.0	3	5	0	0	0	0	0	0	0	0	Totals	iiuu	7-9	13/1	22	9	13	1.0	3.0	2	2	0		0	1	0	0	0	0
iolais		0.10	10/1	40	23	.,	3.0	12.0	J	J	J	U	J	J	J	J	U	•	TOLAIS		1-9	13/1	22	9	13	1.0	3.0	2	2	U	U	U		U	U	U	U

					MII	KE M	AR'	ΓIN'S	S NF	L ST	ATIS	STIC	S						
REGU	LAR SEASON			TAC	KLES						INT	ERCE	PTIO	NS		FUN	1BLE	S	
Year	Team	GP	GS	Tot	Solo	Asst	Sk	Yds	QBP	TFL	No	Yds	Lg	TD	PD	FF	FR	Yds	SpT
2012	Tennessee	16	1	40	23	17	3.0	12.0	3	5	0	0	Ō	0	0	0	0	0	0
2013	Tennessee	13	1	22	9	13	1.0	3.0	2	2	0	0	0	0	1	0	0	0	0
NFL T	otals	29	2	62	32	30	4.0	15.0	5	7	0	0	0	0	1	0	0	0	0
	e-Game Highs	urah	(10/11	/12)															

- 6 vs. Pittsburgh (10/11/12)

Sacks - 1 (Four times, last vs. Jacksonville 11/10/13)

Quarterback Pressures - 2 at Houston (9/30/12)



# **COLIN MCCARTHY**

LINEBACKER • 6'1" • 243 lbs • COLLEGE: MIAMI (FLA.) ACQUIRED: 4TH ROUND - 2011 • NFL EXP. (NFL/TITANS): 4/4 HOMETOWN: TAMPA, FLA.

GAMES PLAYED/GAMES STARTED: 36/19 (PLAYOFFS: 0/0)





2012

PRO: An intelligent and tough competitor, Colin McCarthy fits the mold of previous University of Miami standouts at linebacker. The former Hurricanes defender was selected in the fourth round of the 2011 NFL Draft and was in the starting lineup by Week 9 of his rookie campaign. He led the Titans with eight tackles for loss, and his 76 tackles made up the fourth-highest total by a Titans rookie since 1999. Injuries derailed his second season, limiting the defensive captain to seven games in 2012. The 6-foot-1-inch, 243-pounder saw action in all 16 games in 2013 and collected 51 tackles, a quarterback pressure, two tackles for loss, an interception and a forced fumble.

#### **CAREER HIGHLIGHTS:**

- McCarthy was voted by his teammates as a defensive captain in 2012.
   Injuries (ankle and concussion) limited him to seven starts, but he still managed to collect 45 tackles.
- McCarthy notched his first career NFL touchdown in Miami on Nov. 11, 2012, returning an interception 49 yards for a score.
- As a rookie in 2011, McCarthy entered the starting lineup after midseason and made a significant impact on the Titans defense. His totals included 76 tackles, a team-high eight tackles for loss, one interception, two forced fumbles and two fumble recoveries. Although he started in less than half of the team's games, his tackle total was the fourth-highest by a Titans rookie since 1999.
- McCarthy played in 49 games during his career at Miami (2006-10), tied for the sixth-most in school history and only three behind Brandon Meriweather's all-time mark
- His 35 starts and 308 career tackles for the Hurricanes were the most by a Miami linebacker since Jonathan Vilma (37, 371).

# **TITANS TIDBITS:**

- McCarthy survived a frightening car accident in 2007. He was asleep as
  a passenger in a car driven by a teammate when the teammate fell asleep.
  The car flipped six times, but McCarthy left the scene without serious injury.
  Two teammates—the driver and another passenger—suffered injuries that
  ended their football seasons.
- McCarthy grew up outside of Philadelphia and then moved to Tampa prior to high school.
- McCarthy was given jersey No. 44 when he got to Miami, the same number that was worn by another Hurricanes linebacker to whom McCarthy was often compared, Dan Morgan.

### **CAREER TRANSACTIONS:**

• The Philadelphia, Pa., native was selected by the Titans in the fourth round (109th overall) of the 2011 NFL Draft.

# **SEASON RECAPS:**

2013 (16/5): Played in all 16 games for the first time in his career with five starts at linebacker. Amassed 51 tackles, a quarterback pressure, two tackles for loss, an interception and a forced fumble. Ranked second on the team with a career-best 17 special teams tackles. Led or tied for the team lead in tackles three times in 2013 (vs. SF, at STL, vs. IND). Led or tied for the team lead in special teams tackles four times in 2013 (vs. NYJ, at SEA, at IND, at DEN). Tied for the team lead in passes defensed once in 2013 (vs. JAX). Tied for the team lead in quarterback pressures once in 2013 (vs. JAX).

- At Houston (9/15), played as a reserve on special teams and compiled two special teams stops.
- Against N.Y. Jets (9/29), led the team with four special teams tackles on coverage units.
- At Seattle (10/13), saw action as a reserve at linebacker after Moise

Fokou left the game with an injury. Tallied two tackles on defense. Tied for the team lead with two special teams tackles.

- Against San Francisco (10/20), made his first start of the season at linebacker and tied for the team lead with nine tackles, including a stop for loss. Stuffed Frank Gore for a three-yard loss on a rush off left tackle in the opening quarter. Stopped Kendall Hunter for no gain on a rush off left guard in the fourth quarter.
- At St. Louis (11/3), started at middle linebacker and tied for the team lead with a career-best 14 tackles. Stuffed Lance Kendricks for no gain on a short pass late in the first quarter.
- Against Jacksonville (11/10), started at middle linebacker and notched seven tackles, including a stop for loss, a forced fumble, a quarterback pressure and an interception. Stonewalled Denard Robinson for a oneyard loss on a rush off left tackle and forced a fumble that was recovered by the Jaguars. Intercepted a Chad Henne pass intended for Marcedes Lewis in the second quarter.
- Against Indianapolis (11/14), started at linebacker and led the team with 10 tackles. Stuffed Donald Brown for no gain on a rush off right tackle in the fourth quarter.
- At Denver (12/8), saw action as a reserve at linebacker and totaled four solo tackles. Tied for the team lead with two special teams stops.

**2012** (7/7): Started seven games at middle linebacker and posted 45 tackles, three stops for loss and an interception return for touchdown. Was inactive for eight total games and placed on injured reserve on Dec. 28, 2012 prior to the regular season finale. Tied for the team lead in tackles once (vs. IND). Was voted a team captain for the 2012 season by his teammates.

- Against New England (9/9), started at linebacker and collected five tackles before leaving the game for good early in the third quarter. Stuffed Stevan Ridley for no gain on a rush off right tackle in the first quarter.
- At Minnesota (10/7), returned to the starting lineup after a three-week absence and totaled eight tackles. Combined with Jurrell Casey to stop Adrian Peterson for no gain on a rush off left tackle in the third quarter.
- Against Indianapolis (10/28), tied for the team lead with 11 tackles, including two stops for loss and a pass defensed. Stonewalled Donald Brown for a one-yard loss on a rush off right tackle in the second quarter. Sprinted through the line and dropped Donald Brown for a three-yard loss on a rush up the middle in overtime. Teamed with Jordan Babineaux to stop Vick Ballard for no gain on a rush off left guard in overtime.
- At Miami (11/11), recorded four tackles, an interception return for a touchdown and a tackle for loss. Stuffed Daniel Thomas for a five-yard loss on a screen pass in the first quarter. Snared a Ryan Tannehill pass that was tipped by Akeem Ayers and rumbled 49 yards for a touchdown with 14:05 left to play in the second quarter.

**2011 (13/7):** As a rookie, appeared in 13 games with seven starts and led the team with eight tackles for loss. Added 76 tackles, one quarterback pressure, one interception, three passes defensed, two forced fumbles and two fumble recoveries. Although he started in less than half of the team's games, his tackle total was the fourth-highest by a Titans rookie since 1999. Led the team in tackles three times in 2011 (at CAR, vs. TB, at BUF). Led or tied for the team lead in special teams tackles twice in 2011 (at JAX, vs. BAL). Named AFC Defensive Player of the Week and NFL Rookie of the Week after leading the team with 11 tackles, two fumble recoveries, a forced fumble and a pass defensed at Buffalo (12/4/11). Made his first career NFL start at middle linebacker at Carolina (11/13/11). Registered a career-best 12 tackles at Carolina (11/13/11). Recovered a career-best two fumble recoveries at Buffalo (12/4/11).

- At Jacksonville (9/11), played in a reserve role at linebacker in his first career NFL contest and posted a tackle, including a stop for loss. Tied for the team lead with two special teams stops. Stuffed Deji Karim for no gain on a rush up the middle in the fourth quarter.
- Against Baltimore (9/18), led the team with two special teams tackles on coverage units.
- At Pittsburgh (10/9), exited the game in the second quarter with an injury, which caused him to miss the next three games.
- At Carolina (11/13), made his first NFL career start at middle linebacker and led the team with 12 tackles, including a stop for loss and a quarterback pressure. Stonewalled DeAngelo Williams for a five-yard loss on a rush off left tackle in the opening quarter.
- At Atlanta (11/20), saw significant action at middle linebacker after Barrett Ruud left the game in the second quarter with an injury. Finished second on the team with 10 tackles, including three stops for loss and a forced fumble. Stuffed Michael Turner for a one-yard loss on a rush off left end in the third quarter. Tackled Turner for a one-yard loss on a rush off right guard in the fourth quarter. Stonewalled Turner for a one-yard loss on a rush off right end in the final quarter. Halted a potential Falcons' scoring drive by forcing a Turner fumble that was recovered by Will Witherspoon at the Titans' 14-yard line in the fourth quarter.
- Against Tampa Bay (11/27), led the team with 11 tackles and an interception. Halted a Buccaneers' drive by tackling Josh Freeman on a third-and-10 scramble in the first quarter. Collected his first career interception by picking off a Freeman pass intended for Kellen Winslow in the fourth quarter.
- At Buffalo (12/4), named AFC Defensive Player of the Week and NFL Rookie of the Week after starting at middle linebacker and leading the team with 11 tackles, two fumble recoveries, a forced fumble and a pass defensed. Broke up a pass intended for David Nelson on the first play of the game. Ended a Bills' drive by forcing a Ryan Fitzpatrick fumble and then recovering the loose ball on a fourth-and-three play in the opening stanza. Changed momentum by recovering a Scott Chandler fumble that was forced by Sen'Derrick Marks early in the third quarter.
- Against Jacksonville (12/24), totaled seven tackles, including a stop for loss. Stonewalled Maurice Jones-Drew for a five-yard loss on a screen pass in the second quarter.
- At Houston (1/1), collected eight tackles and a pass defensed. Broke up a third-and-20 pass intended for Derrick Ward late in the fourth quarter.

### **COLLEGE:**

- Started 35 total games for the Hurricanes, including 20 at strong-side linebacker, four at weak-side linebacker and 11 at middle linebacker. He was moved to middle linebacker just prior to his senior season. He played in 49 games in his career (2006-10), which tied for the sixth-most in school history and only three less than all-time leader Brandon Meriweather (2002-06). Finished his career with 308 tackles, 34 tackles for loss, 4.5 sacks, three interceptions, six passes defensed, four forced fumbles and two fumble recoveries. He was a two-time All-ACC honoree.
- As a senior (2010), played in 12 games with 11 starts. Led the team and ranked third in ACC with 119 tackles and also led the team with four quarterback hurries. Ranked fourth with 10.5 tackles for loss. Earned honorable mention All-ACC by the Atlantic Coast Sports Media Association.
- As a junior (2009), played in all 13 games with 10 starts and ranked second on UM's defense with 95 total tackles. Also ranked second among Hurricane defenders with 10.5 tackles for loss. Named second-team All-ACC by the Atlantic Coast Sports Media Association. Also named third-team All-ACC by Phil Steele.
- As a junior (2008), started the first four games of the season before suffering a season-ending shoulder injury. Tallied 21 tackles before being awarded a medical hardship.
- As a sophomore (2007), played in 11 games with 10 starts at strongside linebacker and ranked fifth on the team with 74 tackles. Led the team with

- 12 tackles for loss and added two sacks, three quarterback pressures, one interception, one fumble recovery for a touchdown, one forced fumble and five pases defensed.
- As a freshman (2006), played in nine games primarily on special teams and had the team's only blocked punt of the season. Served as the team's backup at strongside linebacker most of the year and saw action on defense in two games. Tied for third on the team with six tackles on special teams.

- · Single, resides in Tampa.
- Earned All-State honors as a senior linebacker at Clearwater (Fla.) Central Catholic High School, where he played linebacker, tight end and wide receiver. Finished senior year with 133 tackles, four sacks, one interception and 25 tackles for loss on defense. On offense, caught 38 passes for 644 yards and seven touchdowns. Rated the No. 24 outside linebacker prospect by Rivals.com and the No. 5 linebacker by the *Florida Times-Union*.
- As a junior, played linebacker and tight end, making a school-record 163 tackles, five sacks and five interceptions.
- List of favorites: (movie) "300"; (TV show) "SportsCenter"; (actor) Zach Galifianakis; (music) country music and rap; (school subject) math; (car) BMW 650; (book) the playbook; (video game) NCAA Football; (food) tacos; (childhood sports hero) Brian Dawkins; and (sports team other than the Titans) Miami Heat.
- Follow McCarthy on Twitter at @COLINMcCARTHY52.
- · Born Colin Michael McCarthy on May 30, 1988 in Birdsboro, Pa.

									C	0	LI	N	M	C	C/	<b>A</b> R	П	HY	"S G	AM	E-	BY	-G	A	M	Ξ											
2011 Ter	nessee '	Titans	3																Nov 4	Chi	L	S	5	3	2	0.0	0.0	0	0	0	0	0	0	0	0	0	0
Date	Орр	W/L	P/S	Tot S	Solo A	Asst	Sk	- Yds	QBP	TFL	Int - '	Yds -	TD I	ו סי	FF I	-R - Y	ds S	βpT	Nov 11	@ Mia	W	S	4	3	1	0.0	0.0	0	1	1	49	1	1	0	0	0	0
Sept 11	@ Jax	L	р	1	1	0	0.0	0.0	0	1	0	0	0	0	0	0	0	2	Nov 25	@ Jax	L	S	4	3	1	0.0	0.0	0	0	0	0	0	0	0	0	0	0
Sept 18	Bal	W	р	0	0	0	0.0	0.0	0	0	0	0	0	0	0	0	0	2	Dec 2	Hou	L	IA															
Sept 25	Den	W	р	0	0	0	0.0	0.0	0	0	0	0	0	0	0	0	0	0	Dec 9	@ Ind	L	IA															
Oct 2	@ Cle	W	p	1	1	0	0.0	0.0	0	0	0	0	0	0	0	0	0	1	Dec 17	NYJ	W	IA															
Oct 9	@ Pit	L	p.	0	0	0	0.0	0.0	0	0	0	0	0	0	0	0	0	0	Dec 23	@ GB	L	IA															
Oct 23	Hou	L	ΙÀ																Dec 30	Jax							In	jured R	Reserve	Э							
Oct 30	Ind	W	IA																Totals		5-10	7/7	45	32	13	0.0	0.0	0	3	1	49	1	2	0	0	0	0
Nov 6	Cin	L	IA																																		
Nov 13	@ Car	W	S	12	9	3	0.0	0.0	1	1	0	0	0	0	0	0	0	0	2013 Te	nnessee	Titans	S															
Nov 20	@ Atl	L	р	10	9	1	0.0	0.0	0	3	0	0	0	0	1	0	0	0	Date	Opp	W/L	P/S	Tot S	Solo A	Asst	Sk	- Yds	QBP	TFL	Int-	Yds -	-TD	PD	FF I	FR - Y	/ds	SpT
Nov 27	TB	W	S	11	8	3	0.0	0.0	0	0	1	0	0	1	0	0	0	0	Sept 8	@ Pit	W	р	0	0	0	0.0	0.0	0	0	0	0	0	0	0	0	0	0
Dec 4	@ Buf	W	S	11	9	2	0.0	0.0	0	0	0	0	0	1	1	2	0	0	Sept 15	@ Hou	L	p	0	0	0	0.0	0.0	0	0	0	0	0	0	0	0	0	2
Dec 11	NO	L	S	8	5	3	0.0	0.0	0	0	0	0	0	0	0	0	0	0	Sept 22	SD	W	p.	1	1	0	0.0	0.0	0	0	0	0	0	0	0	0	0	1
Dec 18	@ Ind	L	S	7	5	2	0.0	0.0	0	1	0	0	0	0	0	0	0	0	Sept 29	NYJ	W	p	0	0	0	0.0	0.0	0	0	0	0	0	0	0	0	0	4
Dec 24	Jax	W	S	7	6	1	0.0	0.0	0	1	0	0	0	0	0	0	0	0	Oct 6	KC	L	p	1	1	0	0.0	0.0	0	0	0	0	0	0	0	0	0	1
Jan 1	@ Hou	W	S	8	8	0	0.0	0.0	0	1	0	0	0	1	0	0	0	0	Oct 13	@ Sea	L	p	2	1	1	0.0	0.0	0	0	0	0	0	0	0	0	0	2
Totals		9-7	13/7	76	61	15	0.0	0.0	1	8	1	0	0	3	2	2	0	5	Oct 20	SF	L	Ś	9	5	4	0.0	0.0	0	1	0	0	0	0	0	0	0	0
																			Nov 3	@ StL	W	S	14	10	4	0.0	0.0	0	0	0	0	0	0	0	0	0	0
2012 Ter	nessee '	Titans	3																Nov 10	Jax	L	S	7	2	5	0.0	0.0	1	1	1	1	0	1	1	0	0	0
Date	Орр	W/L	P/S	Tot S	Solo A	Asst	Sk	- Yds	QBP	TFL	Int-	Yds -	TD F	ו מי	FF F	-R - Y	ds S	Ta	Nov 14	Ind	L	S	10	9	1	0.0	0.0	0	0	0	0	0	0	0	0	0	0
Sept 9	NE	L	S	5	4	1	0.0	0.0	0	0	0	0	0	0	0	0	0	0	Nov 24	@ Oak	W	D	0	0	0	0.0	0.0	0	0	0	0	0	0	0	0	0	2
Sept 16	@ SD	Ĺ	IA	•						-						-	-		Dec 1	@ Ind	L	D	0	0	0	0.0	0.0	0	0	0	0	0	0	0	0	0	2
Sept 23	Det	W	IA																Dec 8	@ Den	Ĺ	D	4	4	0	0.0	0.0	0	0	0	0	0	0	0	0	0	2
Sept 30	@ Hou	Ĺ	IA																Dec 15	Ari	Ĺ	D	0	0	0	0.0	0.0	0	0	0	0	0	0	0	0	0	1
Oct 7	@ Min	ī	S	8	6	2	0.0	0.0	0	0	0	0	0	0	0	0	0	0	Dec 22	@ Jax	W	Ś	3	2	1	0.0	0.0	0	0	0	0	0	0	0	0	0	0
Oct 11	Pit	W	S	8	3	5	0.0	0.0	0	0	0	0	0	0	0	0	0	0	Dec 29	Hou	W	n	0	0	0	0.0	0.0	0	0	0	0	0	0	0	0	0	0
Oct 21	@ Buf	W	IA	·	•	·	0.0	0.0		Ū	·	٠	•	•	•		•	•	Totals			16/5	51	35	16	0.0	0.0	1	2	1	1	0	1	1	0	0	17
Oct 28	Ind	ï	S	11	10	1	0.0	0.0	0	2	0	0	0	1	0	0	0	0			. •		•.	••				•	-	•	•	•	•	•	٠	٠	
00.20	u	_					0.0	0.0	J	_			Ŭ		Ů	,		Ů																			

				C	OLI	N Mc	:CAI	Y'S 1	IFL:	STA	TIST	ics							
REGU	LAR SEASON	1		TAC	KLES					INT	ERCE	PTIO	NS		FUN	/IBLE	S		
Year	Team	GP	GS	Tot	Solo	Asst	Sk	QBP	TFL	No	Yds	Lg	TD	PD	FF	FR	Yds	SpT	
2011	Tennessee	13	7	76	61	15	0.0	0.0	1	8	1	0	0	0	3	2	2	0	5
2012	Tennessee	7	7	45	32	13	0.0	0.0	0	3	1	49	49t	1	2	0	0	0	0
2013	Tennessee	16	5	51	35	16	0.0	0.0	1	2	1	1	1	0	1	1	0	0	17
NFL T	otals	2	13	3	50	49t	1	6	3	2	0	22							
Tackle	e-Game Highs	ouis (´		,	/4.4\				ed Fu		- 1 (T	hree t	imes,	last vs	s. Jack	ksonv	ille		
	es For Loss - 3 eption - 1 (Thr					nville 1	1/10/	13)	Fur	ble R	ecove	ries - 2 Tackle			•	•	)/13)		



# DEXTER MCCLUSTER

RUNNING BACK • 5'8" • 170 lbs • COLLEGE: MISSISSIPPI ACQUIRED: UNRESTRICTED FREE AGENT - 2014 (KC) NFL EXP. (NFL/TITANS): 5/1 • HOMETOWN: LARGO, FLA. GAMES PLAYED/GAMES STARTED: 58/23 (PLAYOFFS: 2/0)



**PRO BOWLS** 



PRO: Dexter McCluster is an explosive weapon that has seen action at running back, wide receiver and return specialist during his NFL career. The Titans signed the former second-round selection on the first day of free agency in 2014, following his four-year stint with the Kansas City Chiefs. McCluster is a prolific return specialist that was named to his first Pro Bowl after a 2013 campaign in which he returned two punt returns for touchdowns. The 5-foot-8-inch, 170-pounder is a dynamic receiver that has hauled in receptions from the slot, the offensive backfield and as an outside receiver and he should bring versatility and big plays to the Titans' offense.

#### **CAREER HIGHLIGHTS:**

- During his Chiefs career (2010-2013), appeared in 58 games with 23 starts and logged 172 receptions for 1,500 yards (8.7 avg.) with four receiving touchdowns and has 152 carries for 662 yards with one rushing score. Also has returned 79 punts for 959 yards (12.1 avg.) with three touchdowns and 52 kickoffs for 1,087 yards. Also had one special teams tackle
- In 2013, was named to his first Pro Bowl, earning the honor as a punt returner. Was voted second-team All-Pro as a punt returner by the Associated Press. Returned a career-high 58 punts for a league-best 686 yards with two touchdowns.
- Owns the Chiefs franchise record for highest career punt return average among all players with at least 50 punt returns. His 12.14 yards per punt average (959 yards on 79 returns) ranks ahead of Noland Smith's 11.11 average (589 yards on 53 returns) and he registered two of the three longest punt returns in franchise history.
- Was named AFC Special Teams Player of the Week for Week 4 in 2013 when he returned four punts for 113 yards including an 89-yard TD in a win against the N.Y. Giants (9/29/13).
- Earned AFC Special Teams Player of the Month in December of the 2013 season
- Was named AFC Special Teams Player of the Week and Pepsi NFL Rookie of the Week for Week 1 in 2010 when he returned a punt 94 yards for a touchdown in a win against San Diego (9/13/10).

# TITANS TIDBITS:

- McCluster received the key to the city of his hometown of Largo, Fla., on May 4, 2010, a few days after being drafted by the Kansas City Chiefs.
- McCluster was a journalism major at Ole Miss and would like to get into the sports communications industry following his playing career.

# **CAREER TRANSACTIONS:**

- The Largo, Fla., native was originally selected by the Kansas City Chiefs in the second round (36th overall) of the 2010 NFL Draft.
- Signed by the Titans as an unrestricted free agent on March 13, 2014.

# **SEASON RECAPS:**

**2013** (15/6, 1/0 - Kansas City): Appeared in 15 games at wide receiver with six starts. Was inactive in one game with an ankle injury. Grabbed 53 receptions for 511 yards with two touchdowns, eight rushes for five yards, 58 punt returns for 686 yards with two touchdowns and one kickoff return for three yards.

- At Jacksonville (9/8), posted three receptions for 43 yards and returned seven punts for 80 yards.
- Against N.Y. Giants (9/29), caught five passes for 48 yards and returned four punts for 113 yards, including an 89-yard return for a touchdown.
- Against Houston (10/20), caught four passes for 70 yards, had two

carries for four yards and recorded four punt returns for 32 yards.

- Against Cleveland (10/27), recorded seven receptions for 67 yards with one touchdown and one rush for five yards, as well as five punt returns for 38 yards.
- At Washington (12/8), hauled in four receptions for 21 yards (5.3 avg.) and had seven punt returns for a franchise-record 177 yards (25.3 avg.) with a 74-yard touchdown.
- At San Diego (12/29), started at wide receiver and had six catches for 62 yards (10.3 avg.) and one touchdown along with one punt return for 32 yards.
- At Indianapolis (1/4), played in an AFC Wild Card Game, recording seven catches for 52 yards, one rush for three yards and one punt return for six yards.

**2012 (16/6 - Kansas City):** Appeared in 16 contests at wide receiver with six starts, posting 52 receptions for 452 yards. Posted 12 carries for 70 yards. Returned two punts for six yards.

- Against Atlanta (9/9), posted six catches for 82 yards.
- Against Oakland (10/28), hauled in six passes for 54 yards with one touchdown.
- At Oakland (12/16), caught a career-high seven passes for 59 yards.

**2011 (16/4 - Kansas City):** Played in 16 games with four starts, one at wide receiver and three at running back. Totaled 114 carries for 516 yards with a touchdown and 46 receptions for 328 yards with a touchdown. Had 25 kickoff returns for 557 yards and six punt returns for 65 yards.

- Against Denver (11/13), caught a career-high six passes for 48 yards.
- At Chicago (12/4), carried the ball nine times for a career-high 61 yards, including a career-long 32-yard rush and caught four passes for 46 yards, including a 38-yard Hail Mary touchdown just before halftime.
- Against Oakland (12/24), caught five passes for a career-high 89 yards, with a career-long 49-yard reception.
- At Denver (1/1), recorded 12 carries, tying a career-high with 61 yards, including a 21-yard touchdown run.

2010 (11/7, 1/0 - Kansas City): Played in 11 games on offense and special teams. Started five contests at wide receiver and two at running back. Was inactive for five contests with an ankle injury. Totaled 21 catches for 209 yards with a touchdown and 18 carries for 71 yards. Returned 13 punts for 202 yards, including one for a Chiefs record 94-yard touchdown. Averaged 12.9 yards per touch (rushing, receiving, kickoff and punt returns), ranking eighth in the NFL among all rookies. Compiled 1,009 total net yards and led all NFL rookie punt returners (min. 10 attempts) with a 15.5-yard average. Also had 26 kickoff returns for 527 yards.

- Against San Diego (9/13), returned three punts for 100 yards, including one for a 94-yard touchdown to earn AFC Special Teams Player of the Week honors and Pepsi NFL Rookie of the Week accolades.
- Against San Francisco (9/26), totaled three catches for 69 yards with a 31-yard touchdown.
- At Indianapolis (10/10), returned a career-high six kickoffs for 141 yards.
- Against Baltimore (1/9), caught a team-high four passes for 17 yards in an AFC Wild Card Game. Also returned four kickoffs for 83 yards.

#### **COLLEGE:**

- Saw action in 40 contests with 28 starts (22 at wide receiver and six at running back) at Mississippi and finished his career ranked eighth in school annals with 130 receptions for 1,703 yards and seven touchdowns.
- Notched 304 carries for 1,955 yards, finishing seventh in Ole Miss history, while tying for ninth in school annals with 15 rushing touchdowns.

- Added 19 kickoff returns for 374 yards and eight punt returns for 57 yards.
   Ranked second in school history with 4,089 all-purpose yards.
- Earned All-SEC honors as both a running back and wide receiver his final two seasons. Named the MVP in back-to-back Cotton Bowl wins for the Rebels.
- As a senior (2009), played in 13 games with 12 starts (seven at wide receiver and five at running back). Caught 44 passes for 520 yards with three touchdowns and rushed 181 times for 1,169 yards with eight touchdowns. Was a team captain and earned first-team All-SEC accolades. Added two punt returns for 28 yards. Also completed a 27-yard touchdown pass and recorded two special teams tackles. Registered 1,717 all-purpose yards, the second-highest seasonal total in school history. Rushed for 100-plus yards in five of his final six games, including four consecutive contests. Was a third-team All-America choice and received the National RB Trophy from the College Football Performance Awards.
- As a junior (2008), played in 13 games with eight starts (seven at wide receiver and one at running back) and earned second-team All-SEC honors as an all-purpose back. Totaled 44 receptions for 625 yards with one touchdown and rushed 109 times for 655 yards and six touchdowns. Amassed 1,280 all-purpose yards, the eighth-best single-season total in school history. Was one of two SEC players to rank in the Top 10 in the conference in rushing yards, receiving yards, receptions and all-purpose yards.
- As a sophomore (2007), saw action in eight games with three starts at

- wide receiver. Missed the first four games with a shoulder injury. Caught 27 passes for 326 yards with two touchdowns and recorded six carries for 63 yards. Added six kickoff returns for 100 yards and six punt returns for 29 yards.
- As a freshman (2006), appeared in six games with five starts at wide receiver before missing the final six contests with a shoulder injury. Notched 15 receptions for 232 yards and a touchdown and toted the ball eight times for 68 yards with a touchdown. Added 13 kickoff returns for 274 yards.
- · Majored in journalism at Mississippi.

- Has two daughters, DaKayla and Ava.
- Was a Class 5A first-team all-state running back at Largo (Fla.) High School and rushed for 2,490 yards and 39 touchdowns.
- Also lettered in basketball and track and was a state qualifier in the long jump and high jump.
- Born Dexter Marquise McCluster on Aug. 25, 1988 in Largo, Fla.

2010 Kan:	sas City Chie	efs			R	USHING	i			F	RECEIVI	NG			Pl	JNT RET	URNS				К	ICKOFF	RETURI	NS
Date	aaO Olly Ollic	W/L	P/S	Att	Yds	Avg	Lg	TD	. No	Yds	Avg	Lg	TD	. No	FC	Yds	Avg	Lq	TD	ı No	Yds	Avg	Lg	TD
Sept 13	SD	W	D	1	0	0.0	0	0	2	9	4.5	_ <b>5</b>	0	3	0	100	33.3	94t	1	0	0	-	-5	0
Sept 19	@ Cle	W	p	1	3	3.0	3	0	0	0	-		0	0	0	0	-	-	0	2	39	19.5	20	0
Sept 26	SF	W	Š	2	-1	-0.5	4	0	3	69	23.0	31t	1	3	1	42	14.0	30	0	1	17	17.0	17	0
Oct 10	@ Ind	Ľ	D	1	3	3.0	3	0	2	15	7.5	8	0	0	1	0		-	0	6	141	23.5	32	0
Oct 17	@ Hou	Ī	S	2	27	13.5	20	0	3	13	4.3	6	0	1	0	4	4.0	4	0	1	18	18.0	18	0
Oct 24	Jax	W	S	4	28	7.0	15	0	5	41	8.2	11	0	0	0	0	7.0		0		0	10.0	- 10	0
Oct 31	Buf	W	IA	7	20	7.0	10	U	5	41	0.2	- 11	U	"	U	U	-	-	U	"	U	_	-	U
Nov 7	@ Oak	L VV	IA																					
Nov 14		L																						
Nov 14 Nov 21	@ Den	W	IA																					
	Ari		IA																					
Nov 28	@ Sea	W	IA	-	44	0.0	-	0		0.5	40.5	40	^		^	•	0.0		^		00	00.0	00	
Dec 5	Den	W	S	5	11	2.2	5	0	2	25	12.5	19	0	2	0	6	3.0	4	0	3	60	20.0	28	0
Dec 12	@ SD	L	S	0	0	0.0	0	0	0	0			0	1	0	11	11.0	11	0	3	62	20.7	28	0
Dec 19	@ StL	W	p	1	-4	-4.0	-4	0	1	7	7.0	7	0	3	0	39	13.0	24	0	4	62	15.5	25	0
Dec 26	Ten	W	S	1	4	4.0	4	0	2	15	7.5	14	0	0	0	0	-	-	0	3	50	16.7	26	0
Jan 2	Oak	L	S	0	0	0.0	0	0	1	15	15.0	15	0	0	0	0	-	-	0	3	78	26.0	36	0
Totals		10-6	11/7	18	71	3.9	20	0	21	209	10.0	31t	1	13	2	202	15.5	94t	1	26	527	20.3	36	0
Playoffs																								
Jan 9	Bal	L	р	2	5	2.5	3	0	4	17	4.3	8	0	0	0	0	•	0	0	4	83	20.8	36	0
Playoffs 1	Totals	0-1	1/0	2	5	2.5	3	0	4	17	4.3	8	0	0	0	0	•	0	0	4	83	20.8	36	0
2011 Kan	sas City Chie	efs			R	USHING				F	RECEIVI	NG			Pl	JNT RET	URNS				К	ICKOFF	RETURI	NS
Date	Opp	W/L	P/S	Att	Yds	Avg	Lq	TD	No	Yds	Avq	Lg	TD	l No	FC	Yds	Avg	Lq	TD	. No	Yds	Avq	Lg	TD
Sept 11	Buf	L	р	4	42	10.5	23	0	5	25	5.0	10	0	0	0	0		-	0	4	92	23.0	35	0
Sept 18	@ Det	L	Ś	8	51	6.4	24	0	4	-2	-0.5	6	0	0	0	0	-	-	0	3	69	23.0	35	0
Sept 25	@ SD	L	D	9	45	5.0	16	0	5	17	3.4	4	0	0	0	0	-	-	0	1	29	29.0	29	0
Oct 2	Min	W	Ś	7	26	3.7	12	0	3	12	4.0	6	0	0	0	0	_	-	0	0	0			0
Oct 9	@ Ind	W	D	4	8	2.0	4	0	1	10	10.0	10	0	0	0	0	-	-	0	0	0	_	-	0
Oct 23	@ Oak	W	D	10	38	3.8	13	0	1	-3	-3.0	-3	0	0	0	0	_	_	0	0	0		_	0
UGL 7-3	SD	W	D D	6	0	0.0	4	0	3	28	9.3	13	0	1	0	6	6.0	6	0	5	137	27.4	33	0
	Mia	L	р	7	36	5.1	11	0	1	8	8.0	8	0	2	1	30	15.0	22	0	3	53	17.7	21	0
Oct 31	iviid	L	p D	8	45	5.6	10	0	6	48	8.0	14	0	0	0	0	10.0	-	0	0	0		-	0
Oct 31 Nov 6	Dan	L	S	9	45 45	5.0	9	0	1	3	3.0	3	0	0	0	0	-	-	0	1	18	18.0	18	0
Oct 31 Nov 6 Nov 13	Den ⊚ NE	- 1	J	9	28	3.1	9	0	2	ა 11	5.5	5 6	0	1	1	7	7.0	7	0	0	0	10.0	10	0
Oct 31 Nov 6 Nov 13 Nov 21	@ NE	L	n	9	28 61			0	4				1	0	1	,	7.0	-	0	1		22.0	- 22	0
Oct 31 Nov 6 Nov 13 Nov 21 Nov 27	@ NE Pit	L L	р	0		6.8	32	•	0	46 0	11.5	38		4	0	0	4.0		-		23	23.0	23 30	0
Oct 31 Nov 6 Nov 13 Nov 21 Nov 27 Dec 4	@ NE Pit @ Chi	W	p	9		0.2	0		1 ()	()	-	-	0	1	1	4	4.0	4	0	5	89	17.8	50	()
Oct 31 Nov 6 Nov 13 Nov 21 Nov 27 Dec 4 Dec 11	@ NE Pit @ Chi @ NYJ	W L	p S	4	1	0.3	2	0		•		0	^						^		00	00.0		
Oct 31 Nov 6 Nov 13 Nov 21 Nov 27 Dec 4 Dec 11 Dec 18	@ NE Pit @ Chi @ NYJ GB	W L W	p S p	4 5	1 14	2.8	7	0	2	11	5.5	8	0	0	0	0	-	-	0	1	22	22.0	22	0
Oct 31 Nov 6 Nov 13 Nov 21 Nov 27 Dec 4 Dec 11 Dec 18 Dec 24	@ NE Pit @ Chi @ NYJ GB Oak	W L W L	p S p p	4 5 3	1 14 15	2.8 5.0	7 6	0	2 5	11 89	17.8	49	0	0	0	0	-	-	0	1	25	22.0 25.0		0
Oct 31 Nov 6 Nov 13 Nov 21 Nov 27 Dec 4 Dec 11 Dec 18	@ NE Pit @ Chi @ NYJ GB	W L W	p S p	4 5	1 14	2.8	7	0	2	11		-		1 -	•	•	18.0 <b>10.8</b>		•				22	0

					DE	XTE	R	McC	LU	STE	R'S	G	AM	E-B	Y-G	AM	E C	ON	IT.					
2012 Kans	sas City Chie	efs			R	USHING	i			F	RECEIVI	NG			PL	JNT RET	URNS				KI	CKOFF I	RETURN	NS
Date	Орр	W/L	P/S	Att	Yds	Avg	Lg	TD	No	Yds	Avg	Lg	TD	No	FC	Yds	Avg	Lg	TD	No	Yds	Avg	Lg	TD
Sept 9	Atl	L	S	0	0	-	-	0	6	82	13.7	21	0	0	0	0	-	-	0	0	0	-		0
Sept 16	@ Buf	L	р	0	0	-	-	0	4	32	8.0	12	0	0	0	0	-	-	0	0	0	-	-	0
Sept 23	@ NO	W	p	1	5	5.0	5	0	3	28	9.3	20	0	0	0	0	-	-	0	0	0	-	-	0
Sept 30	SD	L	S	0	0	-	-	0	2	6	3.0	4	0	0	0	0	-	-	0	0	0	-	-	0
Oct 7	Bal	L	р	0	0	-	-	0	0	0	-	-	0	0	0	0	-	-	0	0	0	-	-	0
Oct 14	@ TB	L	Š	0	0	-	-	0	6	39	6.5	12	0	0	0	0	-	-	0	0	0	-	-	0
Oct 28	Oak	L	S	2	15	7.5	13	0	6	54	9.0	14	1	0	0	0	-	-	0	0	0	-	-	0
Nov 1	@ SD	L	р	4	17	4.3	13	0	2	17	8.5	12	0	1	0	0	0.0	0	0	0	0	-	-	0
Nov 12	@ Pit	L	p	0	0	-	-	0	2	18	9.0	13	0	0	0	0	-	-	0	0	0	-	-	0
Nov 18	Cin	L	Ś	0	0	-	-	0	3	37	12.3	26	0	0	0	0	-	-	0	0	0	-	-	0
Nov 25	Den	L	р	2	23	11.5	19	0	4	21	5.3	7	0	0	0	0	-	-	0	0	0	-	-	0
Dec 2	Car	W	p	1	0	0.0	0	0	2	16	8.0	12	0	1	2	6	3.0	6	0	0	0	-	-	0
Dec 9	@ Cle	L	p	1	0	0.0	0	0	1	8	8.0	8	0	0	0	0	-	-	0	0	0	-	-	0
Dec 16	@ Oak	L	p	0	0		-	0	7	59	8.4	31	0	0	0	0	-	-	0	0	0	-	-	0
Dec 23	Ind	L	p	1	10	10.0	10	0	3	30	10.0	11	0	0	0	0	-	-	0	0	0	-	-	0
Dec 30	@ Den	L	Ś	0	0		-	0	1	5	5.0	5	0	0	0	0	-	-	0	0	0	-	-	0
Totals		2-14	16/6	12	70	5.8	19	0	52	452	8.7	31	1	2	2	6	3.0	6	0	0	0	-		0
2013 Kans	sas City Chie	efs			R	USHING	i			F	RECEIVI	NG			Pl	JNT RET	URNS				KI	<b>CKOFF</b> F	RETURN	NS
						•••••																		
Date	Орр	W/L	P/S	Att	Yds	Avg	Lg	TD	No	Yds	Avg	Lg	TD	No	FC	Yds	Avg	Lg	TD	No	Yds	Avg	Lg	TD
Date Sept 8	@ Jax	W	<b>P/S</b> S	0	0			0	3	<b>Yds</b> 43	14.3	21	<b>TD</b> 0	7		<b>Yds</b> 80	<b>Avg</b> 11.4	36	0	<b>No</b>	Yds 0			<b>TD</b> 0
Sept 8 Sept 15	@ Jax Dal	W	S p	0	0	Avg -	<u>Lg</u> - -	0	3 2	Yds	14.3 7.0	21 9	0	7 3	<b>FC</b> 1 1	<b>Yds</b> 80 41	Avg 11.4 13.7	36 20	0		<b>Yds</b> 0 0	Avg	Lg - -	<b>TD</b> 0 0
Sept 8 Sept 15 Sept 19	@ Jax Dal @ Phi	W W W	S p S	0 0 1	0 0 -3			0 0 0	3 2 1	<b>Yds</b> 43 14 1	14.3 7.0 1.0	21 9 1	0 0 0	7	<b>FC</b> 1 1 0	80 41 12	Avg 11.4 13.7 6.0	36 20 7	0 0 0	0 0 1	7ds 0 0 3			0 0 0
Sept 8 Sept 15	@ Jax Dal @ Phi NYG	W	S p	0	0	Avg -	<u>Lg</u> - -	0	3 2	<b>Yds</b> 43 14	14.3 7.0	21 9	0	7 3	<b>FC</b> 1 1	<b>Yds</b> 80 41	Avg 11.4 13.7	36 20	0	0	<b>Yds</b> 0 0	Avg	Lg - -	<b>TD</b> 0 0
Sept 8 Sept 15 Sept 19 Sept 29 Oct 6	<ul><li>@ Jax</li><li>Dal</li><li>@ Phi</li><li>NYG</li><li>@ Ten</li></ul>	W W W W	S p S	0 0 1	0 0 -3	Avg -	<u>Lg</u> - -	0 0 0 0	3 2 1	43 14 1 48 0	14.3 7.0 1.0 9.6	21 9 1 17	0 0 0	7 3 2 4 5	1 1 0 0	90 41 12 113 39	Avg 11.4 13.7 6.0 28.3 7.8	36 20 7 89t 20	0 0 0 1	0 0 1 0	9 0 0 3 0 0 0 0	Avg	Lg - -	TD 0 0 0 0 0 0 0 0 0 0 0 0 0 0 0 0 0 0 0
Sept 8 Sept 15 Sept 19 Sept 29	@ Jax Dal @ Phi NYG	W W W	S p S S	0 0 1 0	0 0 -3 0	Avg -	<u>Lg</u> - -	0 0 0	3 2 1 5	Yds 43 14 1 48	14.3 7.0 1.0	21 9 1	0 0 0	7 3 2 4	<b>FC</b> 1 1 0	80 41 12 113	11.4 13.7 6.0 28.3 7.8 5.3	36 20 7 89t	0 0 0 1	0 0 1 0	7ds 0 0 3 0	Avg	Lg - -	0 0 0 0
Sept 8 Sept 15 Sept 19 Sept 29 Oct 6 Oct 13 Oct 20	<ul><li>@ Jax</li><li>Dal</li><li>@ Phi</li><li>NYG</li><li>@ Ten</li><li>Oak</li><li>Hou</li></ul>	W W W W W	S p S S	0 0 1 0 0 1 2	0 0 -3 0 0 4 4	-3.0 -4.0 2.0	-3 -4 3	0 0 0 0 0	3 2 1 5 0 1 4	Yds 43 14 1 48 0 10 70	14.3 7.0 1.0 9.6 - 10.0 17.5	21 9 1 17 - 10 43	0 0 0 0	7 3 2 4 5 6 4	FC 1 1 0 0 1 0 0 0 0	90 80 41 12 113 39 32 32	Avg 11.4 13.7 6.0 28.3 7.8 5.3 8.0	36 20 7 89t 20 11 26	0 0 0 1 0 0	0 0 1 0 0 0	9	Avg	Lg - -	TD 0 0 0 0 0 0 0 0 0 0 0 0 0 0 0 0 0 0 0
Sept 8 Sept 15 Sept 19 Sept 29 Oct 6 Oct 13	@ Jax Dal @ Phi NYG @ Ten Oak Hou Cle	W W W W W W	S P S P P	0 0 1 0 0	0 0 -3 0 0 4	-3.0 -4.0	-3 -4	0 0 0 0 0	3 2 1 5 0 1 4 7	Yds 43 14 1 48 0 10 70 67	14.3 7.0 1.0 9.6 - 10.0 17.5 9.6	21 9 1 17 - 10 43 28	0 0 0 0 0	7 3 2 4 5 6	FC 1 1 0 0 1 0	80 41 12 113 39 32 32 38	Avg 11.4 13.7 6.0 28.3 7.8 5.3 8.0 7.6	36 20 7 89t 20 11 26 20	0 0 0 1 0 0 0	0 0 1 0 0 0 0	90 0 3 0 0 0	Avg	Lg - -	TD 0 0 0 0 0 0 0 0 0 0 0 0 0 0 0 0 0 0 0
Sept 8 Sept 15 Sept 19 Sept 29 Oct 6 Oct 13 Oct 20 Oct 27 Nov 3	@ Jax Dal @ Phi NYG @ Ten Oak Hou Cle @ Buf	W W W W W	S P S P P	0 0 1 0 0 1 2 1	0 0 -3 0 0 4 4 4 5	-3.0 -4.0 2.0	-3 -4 3	0 0 0 0 0 0 0	3 2 1 5 0 1 4 7 2	Yds 43 14 1 48 0 10 70 67	14.3 7.0 1.0 9.6 - 10.0 17.5 9.6 4.5	21 9 1 17 - 10 43 28 7	0 0 0 0 0 0 0	7 3 2 4 5 6 4 5	FC 1 1 0 0 1 0 0 0 0	90 41 12 113 39 32 32 38 0	Avg 11.4 13.7 6.0 28.3 7.8 5.3 8.0 7.6 0.0	36 20 7 89t 20 11 26 20	0 0 0 1 0 0 0	0 0 1 0 0 0 0 0	9	Avg	Lg - -	TD 0 0 0 0 0 0 0 0 0 0 0 0 0 0 0 0 0 0 0
Sept 8 Sept 15 Sept 19 Sept 29 Oct 6 Oct 13 Oct 20 Oct 27 Nov 3 Nov 17	@ Jax Dal @ Phi NYG @ Ten Oak Hou Cle @ Buf @ Den	W W W W W W	S P S P P	0 0 1 0 0 1 2	0 0 -3 0 0 4 4 5	-3.0 -3.0 -4.0 2.0 5.0	3 4 3 5	0 0 0 0 0 0 0	3 2 1 5 0 1 4 7 2	Yds 43 14 1 48 0 10 70 67 9 53	14.3 7.0 1.0 9.6 - 10.0 17.5 9.6 4.5 10.6	21 9 1 17 - 10 43 28 7 18	0 0 0 0 0 0 0	7 3 2 4 5 6 4	FC 1 1 0 0 1 0 0 0 0	90 41 12 113 39 32 32 38 0 33	Avg 11.4 13.7 6.0 28.3 7.8 5.3 8.0 7.6 0.0 6.6	36 20 7 89t 20 11 26 20 0	0 0 0 1 0 0 0 0	0 0 1 0 0 0 0 0	Yds 0 0 3 0 0 0 0 0 0 0 0 0	Avg	Lg - -	TD 0 0 0 0 0 0 0 0 0 0 0 0 0 0 0 0 0 0 0
Sept 8 Sept 15 Sept 19 Sept 29 Oct 6 Oct 13 Oct 20 Oct 27 Nov 3	@ Jax Dal @ Phi NYG @ Ten Oak Hou Cle @ Buf @ Den SD	W W W W W W	S P S S P P P S	0 0 1 0 0 1 2 1 1 0	0 0 -3 0 0 4 4 5 -4 0	-3.0 -3.0 -4.0 2.0 5.0 -4.0 -	-3 -3 -4 3 5 -4 -1	0 0 0 0 0 0 0	3 2 1 5 0 1 4 7 2 5 7	Yds 43 14 1 48 0 10 70 67 9 53 59	14.3 7.0 1.0 9.6 - 10.0 17.5 9.6 4.5 10.6 8.4	21 9 1 17 - 10 43 28 7 18	0 0 0 0 0 0 0	7 3 2 4 5 6 4 5	FC 1 1 0 0 1 0 0 0 0	Yds 80 41 12 113 39 32 32 38 0 33 34	Avg 11.4 13.7 6.0 28.3 7.8 5.3 8.0 7.6 0.0 6.6 8.5	36 20 7 89t 20 11 26 20 0 13	0 0 0 1 0 0 0 0	0 0 1 0 0 0 0 0 0	Yds 0 0 3 0 0 0 0 0 0 0 0 0 0 0 0 0	Avg	Lg - -	TD 0 0 0 0 0 0 0 0 0 0 0 0 0 0 0 0 0 0 0
Sept 8 Sept 15 Sept 19 Sept 29 Oct 6 Oct 13 Oct 20 Oct 27 Nov 3 Nov 17 Nov 24 Dec 1	@ Jax Dal @ Phi NYG @ Ten Oak Hou Cle @ Buf @ Den SD Den	W W W W W W W L L	S P P P P P	0 0 1 0 0 1 2 1 1 0 1	0 0 -3 0 0 4 4 4 5 -4 0 -1	-3.0 -3.0 -4.0 2.0 5.0 -4.0	-3 -4 3 5 -4	0 0 0 0 0 0 0	3 2 1 5 0 1 4 7 2 5 7	Yds 43 14 1 48 0 10 70 67 9 53 59 43	14.3 7.0 1.0 9.6 - 10.0 17.5 9.6 4.5 10.6 8.4 8.6	21 9 1 17 - 10 43 28 7 18 17 28	0 0 0 0 0 0 0 1 0	7 3 2 4 5 6 4 5 1 5 4	FC 1 1 0 0 0 1 1 1 1 1 1	Yds 80 41 12 113 39 32 32 38 0 33 34 0	11.4 13.7 6.0 28.3 7.8 5.3 8.0 7.6 0.0 6.6 8.5 0.0	36 20 7 89t 20 11 26 20 0 13 18	0 0 0 1 0 0 0 0 0	0 0 1 0 0 0 0 0 0	Yds 0 0 0 3 0 0 0 0 0 0 0 0 0 0 0 0 0 0 0	Avg	Lg - -	TD 0 0 0 0 0 0 0 0 0 0 0 0 0 0 0 0 0 0 0
Sept 8 Sept 15 Sept 19 Sept 29 Oct 6 Oct 13 Oct 20 Oct 27 Nov 3 Nov 17 Nov 24 Dec 1 Dec 8	@ Jax Dal @ Phi NYG @ Ten Oak Hou Cle @ Buf @ Den SD Den @ Was	W W W W W W W L L	S p S S p p p S S p p S S	0 0 1 0 0 1 2 1 1 0	0 0 -3 0 0 4 4 5 -4 0	-3.0 -3.0 -4.0 2.0 5.0 -4.0 -	-3 -3 -4 3 5 -4 -1	0 0 0 0 0 0 0	3 2 1 5 0 1 4 7 2 5 7	Yds 43 14 1 48 0 10 70 67 9 53 59	14.3 7.0 1.0 9.6 - 10.0 17.5 9.6 4.5 10.6 8.4	21 9 1 17 - 10 43 28 7 18	0 0 0 0 0 0 0 1 0	7 3 2 4 5 6 4 5 1	FC 1 1 0 0 1 0 0 0 0	Yds 80 41 12 113 39 32 32 38 0 33 34	Avg 11.4 13.7 6.0 28.3 7.8 5.3 8.0 7.6 0.0 6.6 8.5	36 20 7 89t 20 11 26 20 0 13	0 0 0 1 0 0 0 0	0 0 1 0 0 0 0 0 0	Yds 0 0 3 0 0 0 0 0 0 0 0 0 0 0 0 0	Avg	Lg - -	TD 0 0 0 0 0 0 0 0 0 0 0 0 0 0 0 0 0 0 0
Sept 8 Sept 15 Sept 19 Sept 29 Oct 6 Oct 13 Oct 20 Oct 27 Nov 3 Nov 17 Nov 24 Dec 1 Dec 8 Dec 15	@ Jax Dal @ Phi NYG @ Ten Oak Hou Cle @ Buf @ Den SD Den	W W W W W W W L L	S P P P P P	0 0 1 0 0 1 2 1 1 0 1 1	0 0 -3 0 0 4 4 5 -4 0 -1 0	-3.0 -3.0 -4.0 2.0 5.0 -4.0 -	-3 -3 -4 3 5 -4 -1	0 0 0 0 0 0 0 0 0	3 2 1 5 0 1 4 7 2 5 7	Yds 43 14 1 48 0 10 70 67 9 53 59 43	14.3 7.0 1.0 9.6 - 10.0 17.5 9.6 4.5 10.6 8.4 8.6	21 9 1 17 - 10 43 28 7 18 17 28	0 0 0 0 0 0 0 1 0 0	7 3 2 4 5 6 4 5 1 5 4 1 7	FC  1 1 0 0 1 0 0 1 1 1 1 1 0 0 0 0 0 0 0	80 41 12 113 39 32 32 38 0 33 34 0	11.4 13.7 6.0 28.3 7.8 5.3 8.0 7.6 0.0 6.6 8.5 0.0 25.3	36 20 7 89t 20 11 26 20 0 13 18 0 74	0 0 0 1 0 0 0 0 0	0 0 1 0 0 0 0 0 0 0 0	Yds 0 0 0 3 0 0 0 0 0 0 0 0 0 0 0 0 0 0 0	Avg	Lg - -	TD 0 0 0 0 0 0 0 0 0 0 0 0 0 0 0 0 0 0 0
Sept 8 Sept 15 Sept 19 Sept 29 Oct 6 Oct 13 Oct 20 Oct 27 Nov 3 Nov 17 Nov 24 Dec 1 Dec 8 Dec 15 Dec 22	@ Jax Dal @ Phi NYG @ Ten Oak Hou Cle @ Buf @ Den SD Den @ Was @ Oak Ind	W W W W W W W L L	S P S P P P S IA P	0 0 1 0 0 1 2 1 1 0 1 1 0	0 0 -3 0 0 4 4 5 -4 0 -1 0	-3.0 -3.0 -4.0 2.0 5.0 -4.0 -	-3 -3 -4 3 5 -4 -1	0 0 0 0 0 0 0 0 0	3 2 1 5 0 1 4 7 2 5 7 5 4	Yds 43 14 1 48 0 10 70 67 9 53 59 43 21	14.3 7.0 1.0 9.6 - 10.0 17.5 9.6 4.5 10.6 8.4 8.6 5.3	21 9 1 17 - 10 43 28 7 18 17 28 10	0 0 0 0 0 0 0 0 1 0 0	7 3 2 4 5 6 4 5 1 5 4	FC 1 1 0 0 0 1 0 0 1 1 1 1 0 0 0 0 0 0 0	80 41 12 113 39 32 32 38 0 33 34 0 177	Avg 11.4 13.7 6.0 28.3 7.8 5.3 8.0 7.6 0.0 6.6 8.5 0.0 25.3	36 20 7 89t 20 11 26 20 0 13 18 0 74	0 0 0 1 0 0 0 0 0 0 0	0 0 1 0 0 0 0 0 0 0 0 0	Yds 0 0 0 3 0 0 0 0 0 0 0 0 0 0 0 0 0 0 0	Avg	Lg - -	TD 0 0 0 0 0 0 0 0 0 0 0 0 0 0 0 0 0 0 0
Sept 8 Sept 15 Sept 19 Sept 29 Oct 6 Oct 13 Oct 20 Oct 27 Nov 3 Nov 17 Nov 24 Dec 1 Dec 8 Dec 15 Dec 22 Dec 29	@ Jax Dal @ Phi NYG @ Ten Oak Hou Cle @ Buf @ Den SD Den @ Was @ Oak	W W W W W W L L L	S PS S P P P S A P S	0 0 1 0 0 1 2 1 1 0 1 1 0 0	0 0 -3 0 0 4 4 5 -4 0 -1 0 0	-3.0 -3.0 -4.0 2.0 5.0 -4.0 -1.0 0.0	Lg	0 0 0 0 0 0 0 0 0 0	3 2 1 5 0 1 4 7 2 5 7 5 4	Yds 43 14 1 48 0 10 70 67 9 53 59 43 21 11 62	14.3 7.0 1.0 9.6 - 10.0 17.5 9.6 4.5 10.6 8.4 8.6 5.3	21 9 1 17 - 10 43 28 7 18 17 28 10	0 0 0 0 0 0 0 1 0 0 0	7 3 2 4 5 6 4 5 1 5 4 1 7	FC 1 1 0 0 1 0 0 0 1 1 1 1 1 0 0	90 80 41 12 113 39 32 32 38 0 33 34 0 177 23 32	Avg 11.4 13.7 6.0 28.3 7.8 5.3 8.0 7.6 0.0 6.6 8.5 0.0 25.3	36 20 7 89t 20 11 26 20 0 13 18 0 74	0 0 0 1 0 0 0 0 0 0 0	0 0 1 0 0 0 0 0 0 0 0 0 0	Yds 0 0 3 0 0 0 0 0 0 0 0 0 0 0 0 0 0 0 0	3.0 	Lg	TD 0 0 0 0 0 0 0 0 0 0 0 0 0 0 0 0 0 0 0
Sept 8 Sept 15 Sept 19 Sept 29 Oct 6 Oct 13 Oct 20 Oct 27 Nov 3 Nov 17 Nov 24 Dec 1 Dec 8 Dec 15 Dec 22	@ Jax Dal @ Phi NYG @ Ten Oak Hou Cle @ Buf @ Den SD Den @ Was @ Oak Ind	W W W W W W W L L	S P S P P P S IA P	0 0 1 0 0 1 2 1 1 0 1 1 0	0 0 -3 0 0 4 4 5 -4 0 -1 0	-3.0 -3.0 -4.0 2.0 5.0 -4.0 -1.0 0.0	-3 -3 -4 3 5 -4 -1	0 0 0 0 0 0 0 0 0	3 2 1 5 0 1 4 7 2 5 7 5 4	Yds 43 14 1 48 0 10 70 67 9 53 59 43 21	14.3 7.0 1.0 9.6 - 10.0 17.5 9.6 4.5 10.6 8.4 8.6 5.3	21 9 1 17 - 10 43 28 7 18 17 28 10	0 0 0 0 0 0 0 0 1 0 0	7 3 2 4 5 6 4 5 1 5 4 1 7	FC 1 1 0 0 0 1 0 0 1 1 1 1 0 0 0 0 0 0 0	80 41 12 113 39 32 32 38 0 33 34 0 177	Avg 11.4 13.7 6.0 28.3 7.8 5.3 8.0 7.6 0.0 6.6 8.5 0.0 25.3	36 20 7 89t 20 11 26 20 0 13 18 0 74	0 0 0 1 0 0 0 0 0 0 0	0 0 1 0 0 0 0 0 0 0 0 0	Yds 0 0 0 3 0 0 0 0 0 0 0 0 0 0 0 0 0 0 0	Avg	Lg - -	TD 0 0 0 0 0 0 0 0 0 0 0 0 0 0 0 0 0 0 0
Sept 8 Sept 15 Sept 19 Sept 29 Oct 6 Oct 13 Oct 20 Oct 27 Nov 3 Nov 17 Nov 24 Dec 1 Dec 8 Dec 15 Dec 22 Dec 29 Totals	@ Jax Dal @ Phi NYG @ Ten Oak Hou Cle @ Buf @ Den SD Den @ Was @ Oak Ind	W W W W W W L L L	S PS S P P P S A P S	0 0 1 0 0 1 2 1 1 0 1 1 0 0	0 0 -3 0 0 4 4 5 -4 0 -1 0 0	-3.0 -3.0 -4.0 2.0 5.0 -4.0 -1.0 0.0	Lg	0 0 0 0 0 0 0 0 0 0	3 2 1 5 0 1 4 7 2 5 7 5 4	Yds 43 14 1 48 0 10 70 67 9 53 59 43 21 11 62	14.3 7.0 1.0 9.6 - 10.0 17.5 9.6 4.5 10.6 8.4 8.6 5.3	21 9 1 17 - 10 43 28 7 18 17 28 10	0 0 0 0 0 0 0 1 0 0 0	7 3 2 4 5 6 4 5 1 5 4 1 7	FC 1 1 0 0 1 0 0 0 1 1 1 1 1 0 0	90 80 41 12 113 39 32 32 38 0 33 34 0 177 23 32	Avg 11.4 13.7 6.0 28.3 7.8 5.3 8.0 7.6 0.0 6.6 8.5 0.0 25.3	36 20 7 89t 20 11 26 20 0 13 18 0 74	0 0 0 1 0 0 0 0 0 0 0	0 0 1 0 0 0 0 0 0 0 0 0 0	Yds 0 0 3 0 0 0 0 0 0 0 0 0 0 0 0 0 0 0 0	3.0 	Lg	TD 0 0 0 0 0 0 0 0 0 0 0 0 0 0 0 0 0 0 0
Sept 8 Sept 15 Sept 19 Sept 29 Oct 6 Oct 13 Oct 20 Oct 27 Nov 3 Nov 17 Nov 24 Dec 1 Dec 8 Dec 15 Dec 22 Dec 29 Totals Playoffs	@ Jax Dal @ Phi NYG @ Ten Oak Hou Cle @ Buf @ Den SD Den @ Was @ Oak Ind @ SD	W W W W W W L L L	S p S S p p p S S IA p S S 15/6	0 0 1 0 0 1 2 1 1 1 0 0 0 1 1 0 0 0 0 0	0 0 0 -3 0 0 0 4 4 4 5 -4 0 0 0	-3.0 -3.0 -4.0 2.0 5.0 -4.0 -1.0 0.0	Lg 5	0 0 0 0 0 0 0 0 0 0	3 2 1 5 0 1 4 7 2 5 7 5 4 1 6 5 5	Yds 43 14 1 1 48 0 0 10 67 9 53 59 43 21 11 62 511	14.3 7.0 1.0 9.6 - 10.0 17.5 9.6 4.5 10.6 8.4 8.6 5.3 11.0 10.3 <b>9.6</b>	21 9 1 17 - 10 43 28 7 18 17 28 10	0 0 0 0 0 0 0 1 0 0 0 0 1 0 0	7 3 2 4 5 6 4 5 1 5 4 1 7	FC 1 1 0 0 0 1 1 0 0 0 1 1 1 1 1 0 0 0 4 11	90	11.4 13.7 6.0 28.3 7.8 5.3 8.0 7.6 0.0 6.6 8.5 0.0 225.3 7.7 32.0	36 20 7 89t 20 11 26 20 0 13 18 0 74 25 32 89t	0 0 0 1 0 0 0 0 0 0 0 0 1	0 0 1 0 0 0 0 0 0 0 0 0 0 0 0 0 0	Yds 0 0 3 0 0 0 0 0 0 0 0 0 0 0 0 0 0 0 0	3.0 	Lg	TD 0 0 0 0 0 0 0 0 0 0 0 0 0 0 0 0 0 0 0

				EXTE	R McC	CLUST	ER'S	NFL S	TATIST	<b>ICS</b>			
REGU	LAR SEASON				RUS	HING				RECE	IVING		
Year	Team	GP	GS	Att	Yds	Avg	Lg	TD	No	Yds	Avg	Lg	TD
2010	Kansas City	11	7	18	71	3.9	20	0	21	209	10.0	31t	1
2011	Kansas City	16	4	114	516	4.5	32	1	46	328	7.1	49	1
2012	Kansas City	16	6	12	70	5.8	19	0	52	452	8.7	31	1
2013	Kansas City	15	6	8	5	0.6	5	0	53	511	9.6	43	2
NFL T	otals	58	23	152	662	4.4	32	1	172	1,500	8.7	49	5
		Р		ETURNS				KIC	CKOFF R	ETURNS			
Year	Team	No	FC	Yds	Avg	Lg	TD	No	Yds	Avg	Lg	TD	
2010	Kansas City	13	2	202	15.5	94t	1	26	527	20.3	36	0	
2011	Kansas City	6	3	65	10.8	22	0	25	557	22.3	35	0	
2012	Kansas City	2	2	6	3.0	6	0	0	0	-	0	0	
2013	Kansas City	58	11	686	11.8	89t	2	1	3	3.0	3	0	
NFL T	otals	79	18	959	12.1	94t	3	52	1,087	20.9	36	0	
POSTS	SEASON				RUSI	HING				RECE	IVING		
Year	Team	GP	GS	Att	Yds	Avg	Lg	TD	l No	Yds	Avq	Lg	TD
2010	Kansas City	1	0	2	5	2.5	3	0	4	17	4.3	<u>-9</u> 8	0
2013	Kansas City	1	0	1	3	3.0	3	0	7	52	7.4	19	0
NFL T	otals	2	0	3	8	2.7	3	0	11	69	6.3	19	0
		-		ETURNS					CKOFF R	ETURNS			
Year	Team	No	FC	Yds	Avg	Lg	TD	No	Yds	Avg	Lg	TD	
2010	Kansas City	0	0	0	-	0	0	4	83	20.8	36	0	
2013	Kansas City	1_	0	6	6.0	6	0	0	0	-	0	0	
NFL T	otals	1	0	6	6.0	6	0	4	83	20.8	36	0	

# Single-Game Highs

Rushing Attempts - 12 at Denver (1/1/12)

Rushing Yards - 61 (Twice, last at Denver 1/1/12)

Long Rush - 32 at Chicago (12/4/11)

Rushing Touchdowns - 1 at Denver (1/1/12)

Receptions - 7 (Three times, last vs. San Diego 11/24/13)

Receiving Yards - 89 vs. Oakland (12/24/11)

Long Reception - 49 vs. Oakland (12/24/11)

Receiving Touchdowns - 1 (Five times, last at San Diego 12/29/13)

Punt Returns - 7 at Washington (12/8/13)

Punt Return Yards - 177 at Washington (12/8/13)

Punt Return Long - 94t vs. San Diego (9/13/10)

Punt Return Touchdown - 1 (Three times last at Washington 12/8/13)

Kickoff Returns - 6 at Indianapolis (10/10/10)

Kickoff Return Yards - 141 at Indianapolis (10/10/10)


Kickoff Return Long - 36 vs. Oakland (1/2/11)

# **Playoff Single-Game Highs**

Receptions - 7 at Indianapolis (1/4/14) Receiving Yards - 52 at Indianapolis (1/4/14)

Long Reception - 19 at Indianapolis (1/4/14)





# JASON MCCOURTY

CORNERBACK • 6'0" • 193 lbs • COLLEGE: RUTGERS ACQUIRED: 6TH ROUND - 2009 • NFL EXP. (NFL/TITANS): 6/6 HOMETOWN: NYACK, N.J.

GAMES PLAYED/GAMES STARTED: 74/56 (PLAYOFFS: 0/0)





2012, 2013

PRO: Jason McCourty is a fast, athletic cornerback and one of the veteran leaders of the defense. The Titans rewarded the 6-foot, 193-pounder with a long-term contract extension during the 2012 preseason. Originally a sixth-round draft choice in 2009, the former Rutgers standout was selected a defensive captain by his teammates for the 2012 campaign and tied for the team lead with four interceptions. He was voted as a captain again in 2013. From the time he became a full-time starter in 2011 through 2013, McCourty led the Titans in passes defensed (46) and ranked third in interceptions (six).

#### **CAREER HIGHLIGHTS:**

- In 2013, McCourty started all 16 games for the second consecutive season. He ranked second on the squad with 16 passes defensed.
- At Seattle on Oct. 13, 2013, McCourty scored his second career touchdown, scooping up a loose ball on an aborted field goal attempt and racing 77 yards for a touchdown.
- In 2012, McCourty started all 16 games for the first time in his career and led the squad with a career-high 17 passes defensed, while finishing tied for third on the club with 93 tackles. He also posted a career-best four interceptions.
- In 2011, McCourty set a career high and ranked second on the squad with 107 tackles. He also led the club with 13 passes defensed and tied for the lead with two interceptions.
- Against the Indianapolis Colts on Oct. 30, 2011, McCourty scored his first career touchdown by recovering a Pat McAfee punt that was blocked by Patrick Bailey in the end zone.
- In 2010, McCourty appeared in 12 games with six starts at cornerback and tied for third on the squad with two interceptions. He also finished third on the team with 13 passes defensed.
- McCourty snared his first career NFL interception on a tipped pass from Eli Manning in the end zone at N.Y. Giants (9/26/10).
- As a rookie in 2009, McCourty was thrust into the starting lineup for three consecutive games (at Jacksonville, vs. Indianapolis, at New England) in the first half of the season after the Titans secondary suffered multiple injuries. He finished third on the team with 12 special teams tackles as a rookie.

# **TITANS TIDBITS:**

- McCourty played his last three seasons at Rutgers with his identical twin brother, Devin. The duo held down the starting cornerback spots for Scarlet Knights together for two years. Devin, who redshirted his first season at Rutgers, was a first-round draft pick by the New England Patriots in 2010. They also have an older brother, Larry.
- During the 2013 offseason, Jason and Devin spearheaded "Tackle Sickle Cell," a campaign that aimed to educate the public, increase blood donations, and raise money and awareness for the fight against sickle cell disease. The duo partnered with the Embrace Kids Foundation to host a 5K Run/Walk in Liberty State Park in Jersey City, N.J. as the major fundraising component of the campaign. They each set up their own fundraising team for the 5K to see which brother could raise more money Team J-Mac vs Team D-Mac. The loser of the competition agreed to fly to the other's home football city and make a public appearance dressed up as the opposing team mascot. Jason came up just short in the contest and was forced to wear the Pat Patriot outfit.
- Jason and Devin held the first McCourty Brothers Football Camp at St. Joseph Regional High School in New Jersey in 2012.
- McCourty excelled off the field at Rutgers as he was a semifinalist for the prestigious Vincent dePaul Draddy Trophy given to the college football player with the best combination of academics, community service

and on-field performance. He was also named an *ESPN The Magazine* Academic All-District first-team member.

 McCourty and former teammate Kenny Britt were featured in the July 2012 issue of GQ within the magazine's feature on Nashville.

#### **CAREER TRANSACTIONS:**

• The Nyack, N.Y., native was selected by the Titans in the sixth round (203rd overall) of the 2009 NFL Draft.

#### **SEASON RECAPS:**

**2013** (16/16): Started all 16 games at cornerback for the second consecutive season and ranked second on the squad with 16 passes defensed. Registered 77 tackles, including two stops for loss, a forced fumble and a fumble recovery for a touchdown. Led or tied for the team lead in passes defensed six times (at PIT, vs. SF, at STL, at OAK, at IND, vs. HOU). Registered his second career touchdown with a 77-yard fumble return at Seattle (10/13/13). Was voted a team captain for the 2013 season by his teammates.

- At Pittsburgh (9/8), tallied four tackles, including a stop for loss, and a season-high three passes defensed. Ended a Steelers' drive by breaking up a deep pass intended for Antonio Brown in the fourth quarter.
- At Houston (9/15), compiled seven tackles and a pass defensed. Halted a Texans' drive by batting down a third-and-two pass intended for Andre Johnson. Teamed with Bernard Pollard to stop Arian Foster for a two-yard loss on a rush off right tackle in overtime.
- At Seattle (10/13), tallied eight tackles (tied season high), a forced fumble and a 77-yard fumble return for a score. Teamed with Bernard Pollard to stonewall Jermaine Kearse for a one-yard loss on a short pass in the second quarter. Scooped up a Chris Maragos fumble and raced 77 yards for a touchdown on a botched field goal attempt on the final play of the second quarter. Forced a Derrick Coleman fumble that rolled out of bounds in the third quarter.
- Against San Francisco (10/20), notched six tackles and a team-best two passes defensed. Batted down a deep pass intended for Vernon Davis in the second quarter.
- At Oakland (11/24), posted five tackles, including a stop for loss, and two passes defensed. Halted a Raiders' drive by deflecting a third-andfive pass intended for Andre Holmes in the second quarter. Teamed with Akeem Ayers to stuff Rashad Jennings for a two-yard loss on a rush off right end in the third stanza.
- Against Arizona (12/15), tied season high with eight tackles and added a pass defensed.

2012 (16/16): Started all 16 games at cornerback for the first time in his career. Tied for the team lead with four interceptions and led the squad with a career-high 17 passes defensed. Finished tied for third on the club with 93 tackles. Also posted four tackles for loss, a forced fumble and a fumble recovery. Led or tied for the team lead in tackles four times (at MIN, at MIA, at IND, at GB). Led or tied for the team lead in passes defensed seven times (vs. DET, vs. PIT, at BUF, vs. IND, vs. CHI, vs. NYJ, vs. JAX). Was voted a team captain for the 2012 season by his teammates.

- At Minnesota (10/7), led the team with 10 tackles and a pass defensed. Broke up a pass intended for Jerome Simpson in the first quarter. Stopped Percy Harvin for no gain on a short pass in the third stanza.
- Against Pittsburgh (10/11), posted five tackles and two passes defensed, including an interception. Halted a Steelers' drive by breaking up a pass intended for Antonio Brown in the first quarter. Set up the Titans' first touchdown by recovering a Tim Shaw blocked punt at the Steelers' oneyard line on the final play of the first quarter. Combined with Zach Brown

to stop Antonio Brown for a one-yard loss on a short pass in the second quarter. Ended a potential Steelers' scoring drive by intercepting a pass intended for Antonio Brown at the Titans' 12-yard line late in the second quarter.

- At Buffalo (10/21), posted five tackles and an interception. Got the Titans' offense the ball back late in the fourth quarter by intercepting a Ryan Fitzpatrick third-and-seven pass intended for Donald Jones along the sideline.
- At Miami (11/11), led the team with eight tackles, a forced fumble, a fumble recovery and a pass defensed. Halted a Dolphins' drive and gave the Titans' offense great field position by stripping Reggie Bush and recovering the fumble at the Miami 28-yard line in the first quarter. Broke up a deep pass intended for Brian Hartline in the end zone in the fourth quarter.
- At Indianapolis (12/9), tied for the team lead with eight tackles, including a stop for loss. Fought through the block and dropped Reggie Wayne for a five-yard loss on a bubble screen in the second quarter.
- Against N.Y. Jets (12/17), registered five tackles and a career-best two interceptions. Intercepted a Mark Sanchez pass intended for Jeremy Kerley along the sideline in the second quarter. Picked off a Sanchez deep pass intended for Jeff Cumberland on the Jets' opening drive of the second half.
- At Green Bay (12/23), led the team with 12 tackles.
- Against Jacksonville (12/30), recorded five tackles and a career-best four passes defensed. Halted a Jaguars' drive by knocking down a third-andone pass intended for Justin Blackmon in the second quarter. Broke up another pass intended for Blackmon late in the second quarter. Knocked down a Hail Mary attempt intended for Jordan Shipley at the end of the second quarter. Deflected a pass intended for Blackmon late in the third stanza.

2011 (15/15): Started 15 games at cornerback and tied for the team lead with two interceptions, while also leading the squad with 13 passes defensed. Ranked second on the team with 107 tackles. Added a forced fumble, a fumble recovery and a recovery of a blocked punt for a touchdown. Was inactive with an injury against New Orleans (12/11). Tied for the team lead in tackles once (vs. BAL). Led the team in passes defensed four times (at JAX, vs. TB, vs. JAX, at HST). Registered a careerhigh 13 tackles against Houston (10/23/11).

- At Jacksonville (9/11), posted seven tackles, a sack, a forced fumble and a pass defensed. Broke up a pass intended for Marcedes Lewis in the second quarter. Blitzed and sacked Luke McCown for an 10-yard loss while causing a fumble that was recovered by the Jaguars.
- Against Baltimore (9/18), tied for the team lead with five tackles and an interception. Intercepted a Joe Flacco pass that was deflected by Cortland Finnegan and returned the pick 30 yards to the Ravens' 26-yard line.
- Against Denver (9/25), notched eight tackles and an interception. Picked off a Kyle Orton pass intended for Eric Decker and brought it back 21 yards in the second quarter.
- At Cleveland (10/2), started at cornerback and collected nine tackles and a pass defensed. Ended a Browns' drive by breaking up a fourth-and-nine pass intended for Mohamed Massaguoi in the fourth quarter.
- Against Houston (10/23), recorded a career-best 13 tackles.
- Against Indianapolis (10/30), gave the Titans a 10-0 lead by recovering a blocked punt by Patrick Bailey in the end zone for a touchdown in the second quarter. Tipped a pass intended for Pierre Garcon that was then intercepted by Michael Griffin along the sideline in the second quarter.
- Against Cincinnati (11/6), finished second on the squad with nine tackles.
- Against Tampa Bay (11/27), posted seven tackles, a fumble recovery and two passes defensed. Deflected a pass intended for Mike Williams on the first play from scrimmage. Recovered a LeGarrette Blount fumble that was forced by Jason Jones early in the first quarter. Broke up a pass intended for Williams in the end zone late in the second stanza.
- At Buffalo (12/4), tallied two tackles before leaving the game in the first quarter with a concussion, which also kept him out of the following game.
- Against Jacksonville (12/24), totaled five tackles and a team-best two passes defensed. Halted a Jaguars' drive by breaking up a pass intended for Chastin West on the first play of the fourth quarter. Ended a Jaguars' scoring chance by tipping a pass that was then intercepted by Michael Griffin in the end zone in the fourth quarter.
- At Houston (1/1), started at cornerback and collected nine tackles and a team-best three passes defensed. Halted a Texans' drive by breaking up a pass intended for Kevin Walter on third-and-two in the first quarter. Ended a Texans' drive by deflecting a pass intended for Jacoby Jones on thirdand-14 in the second quarter. Knocked down a third-and-six pass intended

for Jones late in the second quarter.

**2010 (12/6):** Appeared in 12 games with six starts at cornerback and tied for third on the squad with two interceptions. Finished third on the team with 13 passes defensed. Led or tied for the team lead in passes defensed six times in 2010 (vs. OAK, vs. PIT, at SD, at HST, at KC, at IND). Tied for the team lead in special teams tackles once in 2010 (at KC). Collected his first career interception at N.Y. Giants (9/26/10). Was inactive for four games because of an injury.

- Against Oakland (9/12), started at cornerback and posted eight tackles and two passes defensed. Knocked down a pass intended for Darrius Heyward-Bey in the third quarter.
- At N.Y. Giants (9/26), started at cornerback before leaving the game in the second quarter with an injury. Collected four tackles and his first career interception. Thwarted a Giants' scoring chance by intercepting an Eli Manning pass in the end zone after the ball was batted up in the air at the goal line by Will Witherspoon in the first quarter.
- At San Diego (10/31), returned to the field in the nickel package and notched two tackles and an interception. Notched a solo tackle on special teams coverage units. Intercepted a pass intended for Seyi Ajirotutu late in the second quarter. Knocked down a pass intended for Randy McMichael in the third quarter.
- At Kansas City (12/26), played in a reserve role at cornerback in nickel situations and recorded two passes defensed. Broke up a deep pass intended for Chris Chambers on third-and-eight in the second quarter. Defended a short pass intended for Chambers late in the second quarter. Tied for the team lead with two special teams tackles on coverage units.
- At Indianapolis (1/2), started at cornerback as the team opened the game in a nickel package and totaled five tackles and a team-best three passes defensed. Broke up a third-and-seven pass intended for Pierre Garcon in the first quarter. Defended a deep pass intended for Garcon in the second stanza. Knocked down a pass intended for Garcon in the fourth quarter.

**2009** (15/3): Ranked second among Titans rookies with 30 tackles and finished third on the team with 12 stops on special teams. Also totaled one tackle for loss and a forced fumble. Started in three contests as the Titans secondary struggled with injuries through September and October. Tied for the team lead in special teams tackles three times (at NYJ, at SF, vs. MIA).

- At N.Y. Jets (9/27), saw limited action at cornerback and collected a solo tackle. Also returned three kickoffs for 72 yards (24.0 avg.) and tied for the team lead with three special teams tackles.
- At Jacksonville (10/4), started his first career NFL contest at cornerback and posted six tackles.
- At Indianapolis (10/11), started at cornerback and posted season-high 11 tackles
- At New England (10/18), started at cornerback and posted seven tackles.
- Against St. Louis (12/13), made key special teams play in first quarter, racing down the field to bat back Brett Kern's 35-yard punt to allow the ball to be downed at the Rams' three-yard line.
- Against San Diego (12/25), saw significant action at cornerback in the second half after Nick Harper left the game with an injury. Notched five tackles, including a stop for loss and a forced fumble.

# **COLLEGE:**

- In a four-year career at Rutgers, totaled 150 tackles, 7.5 tackles for loss, two interceptions, 20 passes defensed, two fumble recoveries and a 25.8-yard average on 17 kickoff returns. Played in 47 games with 33 starts.
- As a senior (2008), was named a captain and started all 13 games at cornerback. Totaled 52 tackles, a team-best two interceptions, six passes defensed and a fumble recovery. Also assumed kickoff return duties and was second in the Big East with a 26.2 yards per return average in conference games.
- As a junior (2007), totaled 44 tackles, including three tackles for loss and a team-best 12 passes defensed in his second full year as the starter at cornerback. Tabbed a preseason second-team All-Big East selection by *Lindy*'s and third-team pick by *Athlon*.
- As a sophomore (2006), earned a starting corner spot in preseason and played in 12 games. Finished eighth on the team with 45 tackles and posted four tackles for loss, two passes defensed and a fumble recovery. Started seven games, including the last six of the season.
- As a true freshman (2005), played in nine games, including the Insight Bowl, and appeared primarily on special teams. Posted nine tackles, including six solo stops.
- Majored in information technology at Rutgers.

- Married to Melissa, the couple has a daughter, Liana. They split time between Nashville and Montvale, N.J.
- Attended St. Joseph's (Montvale, N.J.) High School and earned All-State recognition from the Newark Star-Ledger and the Associated Press and All-League honors as a senior.
- Named an All-Parochial pick as both a junior and senior. Named to MSG High School Heisman Team. Helped New York team to victory in the 2005 Governor's Bowl.
- As a senior, carried the ball 94 times for 1,083 yards, averaging a schoolrecord 11.5 yards per carry. Also posted 15 catches for 407 yards, an average of 27.8 per catch. Accounted for 25 touchdowns for St. Joseph's, which finished the season at 11-1 including a 42-8 win over Pope John in the Parochial Group III Final at Rutgers Stadium.
- Also played defensive back, returning an interception 81 yards for a touchdown against Paterson Eastside.
- Ranked as the 38th-best player in New Jersey by Scout.com.
- Also played basketball for four seasons and was the starting guard on a 26-2 team that won the county championship as a junior. As a senior was named first-team All-County.
- List of favorites: (movie) "Hitch"; (TV show) "King of Queens"; (actor) Jamie Foxx; (music artist/group) Jadakiss; (school subject) math; (car) Nissan Altima which he currently drives; (video game) NCAA College Football; (sports hero) Penny Hardaway; and (food) shrimp.
- Follow McCourty on Twitter at @McCourtyTwins.
- Born Jason McCourty on Aug. 13, 1987 in Nyack, N.Y.

									_	A 6		<b>T</b>				•	DT	VIC C		.V. I			<b>.</b>	AE	<b>.</b>											
									J	AS	$\mathbf{U}$	N	W	CU	$\mathcal{H}$	)U	ΚI	Y'S (	ĀA	W	==	ВΥ	-G	ΑI	ИL	=										
2009 Ter	nessee	Titans	6															Nov 6	Cir	n	L	S	9	8	1	0.0	0.0	0	0	0	0	0	0	0 0	0	0
Date	Орр	W/L	P/S	Tot S	Solo A	sst	Sk	- Yds	QBP	TFL	Int - '	/ds -	TD I	PD F	F FF	R - Yds	s SpT	Nov 13	@	Car	W	S	7	5	2	0.0	0.0	0	0	0	0	0	0	0 0	0	0
Sept 10	@ Pit	L	p	0	0	0	0.0	0.0	0	0	0	0	0	0	0 (	) (	0 0	Nov 20		Atl	L	S	5	5	0	0.0	0.0	0	0	0	0	0	0	0 0	0	0
Sept 20	Hou	L	p	0	0	0	0.0	0.0	0	0	0	0	0	0	0 (		0 0	Nov 27			W	S	7	5	2	0.0	0.0	0	0	0	0	0	2	0 1	0	0
Sept 27	@ NYJ		p	1	1	0	0.0	0.0	0	0	0	0	0	-	-		0 3	Dec 4		Buf	W	S	2	1	1	0.0	0.0	0	0	0	0	0	0	0 0	0	0
Oct 4	@ Jax	L	S	6	4	2	0.0	0.0	0	0	0	0	0	-	0 (		0 1	Dec 11			L	IA														
Oct 11	Ind	L	S	11	8	3	0.0	0.0	0	0	0	0	0	•	0 (	•	0 0	Dec 18		Ind	L	S	6	3	3	0.0	0.0	0	0	0	0	0	•	0 0	0	0
Oct 18	@ NE	L	S	7	3	4	0.0	0.0	0	0	0	0	0	-	-		0 0	Dec 24			W	S	5	4	1	0.0	0.0	0	0	0	0	0	_	0 0	0	
Nov 1	Jax	W	p	0	0	0	0.0	0.0	0	0	0	0	0	-	0 (		0 0	Jan 1		Hou	W	S	9	8	1	0.0	0.0	0	0	0	0	0		0 0	0	0
Nov 8	@ SF	W	р	0	0	0	0.0	0.0	0	0	0	0	0	0	0 (	) (	0 3	Totals			9-7	15/15	107	85	22	1.0	10.0	0	0	2	52	0	13	1 1	0	0
Nov 15	Buf	W	IA	^	0	٥	0.0	0.0	0	0	^	^	^	0				0040.7																		
Nov 23	@ Hou Ari		р	0	0	0	0.0	0.0	0	0	0	0	0	•	0 ( 0 (	•	0 1 0 1	2012 T					T-4 C	-l- A	4	CI.	Vda	ODD	TFL	lm4	Vطم	TD F	ם ר	D	Vda	Сът
Nov 29 Dec 6	@ Ind	W	p n	0	0	0	0.0	0.0	0	0	0	0	0	•			0 0	Date Sept 9	Op NE		W/L	P/S S	Tot S	3	<b>SST</b> 0	<b>Sk</b> 0.0	- Yds 0.0	QBP 0	1 <b>Г</b> L	Int-	Yds -	יו עוי ח		<b>F FR</b>	- Yas	<b>5p</b> 1
Dec 6 Dec 13	@ ina StL	W	p n	0	0	0	0.0	0.0	0	0	0	0	0	-			0 0 0 1	Sept 9 Sept 1		SD	L	S	ა 5	3	2	0.0	0.0	0	0	0	0	0	•	0 0	0	0
Dec 13	Mia	W	р	0	0	0	0.0	0.0	0	0	0	0	0	•	) ( ) (		0 1	Sept 1			W	S	5 6	ა 5	1	0.0	0.0	0	0	0	0	U	•	00	0	0
Dec 25	SD	L	p n	5	4	1	0.0	0.0	0	1	0	0	0	0			0 2	Sept 2		Hou	ľ	S	4	4	0	0.0	0.0	0	1	0	0	0		0 0	0	0
Jan 3	@ Sea	_	p	0	0	0	0.0	0.0	0	0	0	0	0	-			0 0	Oct 7		Min	Ĺ	S	10	10	0	0.0	0.0	0	0	0	0	0		0 0	0	0
Totals	e 00a		15/3	30	20	10	0.0	0.0	0	1	0	0	0		_		0 12	Oct 11	Pit		W	S	5	5	0	0.0	0.0	0	0	1	0	0	2	0 0	0	0
Addition	al Statis										•	•	٠	٠		•	0 12	Oct 21		Buf	W	S	5	2	3	0.0	0.0	0	0	1	0	0	1	0 0	0	0
7.444.11.01.	•				.0 .0.	, ~	40 41			op =	., 200	•						Oct 28			Ľ	S	2	2	0	0.0	0.0	0	0	0	0	0	2	0 0	0	0
2010 Ter	nessee	Titans																Nov 4	Ch		ī	S	6	5	1	0.0	0.0	0	0	0	0	0	2	0 0	0	0
Date	Орр		P/S	Tot S	Solo A	sst	Sk	- Yds	QBP	TFL	Int - '	/ds -	TD I	PD F	F FF	R - Yds	s SpT	Nov 11		 Mia	W	S	8	8	0	0.0	0.0	0	0	0	0	0	1	1 1	0	0
Sept 12	Oak	W	S	8	6	2	0.0	0.0	0	0	0	0	0				0 0	Nov 25		Jax	L	S	4	3	1	0.0	0.0	0	0	0	0	0	0	0 0	0	0
Sept 19	Pit	L	S	5	2	3	0.0	0.0	0	0	0	0	0	1	0 (	) (	0 0	Dec 2	Но	ou	L	S	5	5	0	0.0	0.0	0	1	0	0	0	1	0 0	0	0
Sept 26	@ NYO	W 6	S	4	2	2	0.0	0.0	0	0	1	0	0	1	0 (	) (	0 0	Dec 9	@	Ind	L	S	8	6	2	0.0	0.0	0	1	0	0	0	0	0 0	0	0
Oct 3	Den	L	IA															Dec 17	' NY	/J	W	S	5	4	1	0.0	0.0	0	0	2	29	0	2	0 0	0	0
Oct 10	@ Dal	W	IA															Dec 23	@	GB	L	S	12	9	3	0.0	0.0	0	0	0	0	0	0	0 0	0	0
Oct 18	@ Jax	W	IA															Dec 30	) Ja:	Х	W	S	5	5	0	0.0	0.0	0	0	0	0	0	4	0 0	0	0
Oct 24	Phi	W	IA															Totals			6-10	16/16	93	79	14	0.0	0.0	0	4	4	29	0	17	1 1	0	0
Oct 31	@ SD	L	р	2	1	1	0.0	0.0	0	0	1	11	0	1	0 (	) (	0 1																			
Nov 14	@ Mia	L	р	2	2	0	0.0	0.0	0	0	0	0	0	1	0 (		0 0	2013 T																		
Nov 21	Was	L	р	5	5	0	0.0	0.0	0	0	0	0	0	1	0 (		0 0	Date	Op.		W/L	P/S	Tot S	-		_	- Yds		TFL		Yds -			F FR		-
Nov 28	@ Hou		р	5	4	1	0.0	0.0	0	0	0	0	0		0 (		0 1	Sept 8		Pit	W	S	4	4	0	0.0	0.0	0	1	0	0	0	3	0 0	0	0
Dec 5	Jax	L	р	0	0	0	0.0	0.0	0	0	0	0	0	•	0 (	•	0 0	Sept 1		Hou	L	S	7	5	2	0.0	0.0	0	0	0	0	0		0 0	0	0
Dec 9	Ind	L	S	4	4	0	0.0	0.0	0	1	0	0	0	•	0 (		0 0	Sept 2			W	S	3	3	0	0.0	0.0	0	0	0	0	0		0 0	0	0
Dec 19	Hou	W	S	5	5	0	0.0	0.0	0	0	0	0	0	•		-	0 0	Sept 2			W	S	5	5	0	0.0	0.0	0	0	0	0	0	•	0 0	0	0
Dec 26	@ KC	L	р	0	0	0	0.0	0.0	0	0	0	0	0	-	-		0 2	Oct 6	KC		L	S	5	3	2	0.0	0.0	0	0	U	0	U	0	0 0	0	0
Jan 2	@ Ind	L 6 10	S 12/6	5 4 <b>5</b>	5	0	0.0	0.0	0	0	0	0	0		0 (	,	0 0 <b>0 4</b>	Oct 13		Sea	L	S	8	/ F	1	0.0	0.0	0	0	U	0	0	0	1 1	77 0	0
Totals		0-10	12/6	45	36	9	0.0	0.0	U	1	2	11	0	13	0 (	0 (	0 4	Oct 20 Nov 3		StL	L W	S S	6	5 2	0	0.0	0.0	0	0	0	0	U	2	0 0 0 0	0	0
2011 Ter	100000	Titons																Nov 3			٧V	S	4	4	0	0.0	0.0	0	0	0	0	0	0	0 0	0	0
Date	Opp	W/L		Tot S	colo A	1004	Sk	- Yds	QBP	TFL	Int-	/de '	י חד	ם ב		) _ V4	s SpT	Nov 10			L	S	3	3	0	0.0	0.0	0	0	0	0	0	•	0 0	0	0
Sept 11	@ Jax	VV/L	S S	7	5 5	2	1.0	10.0	()	0	0	0 ()	ו עו 0	υ r	r rr 1 (		<b>s ap</b> r 0 0	Nov 24		oak	W	S	5 5	3 4	1	0.0	0.0	0	1	n	0	U	2	0 U	0	n
Sept 18	@ Jax Bal	W	S	5	5 4	1	0.0	0.0	0	0	1	30	0	1			0 0	Dec 1		Ind	I	S	4	4	0	0.0	0.0	0	0	0	0	0	-	00	0	0
Sept 16	Den	W	S	8	6	2	0.0	0.0	0	0	1	22	0		-		0 0	Dec 8		Den	Ĺ	S	6	6	0	0.0	0.0	0	0	0	0	0	-	0 0	0	0
Oct 2	@ Cle	W	S	9	7	2	0.0	0.0	0	0	0	0	0		0 (		0 0	Dec 15			ī	S	8	6	2	0.0	0.0	0	0	0	0	0	•	0 0	0	0
Oct 9	@ Pit	Ľ	S	10	8	2	0.0	0.0	0	0	0	0	0		0 1		0 0	Dec 13		Jax	W	S	4	4	0	0.0	0.0	0	0	0	0	0		0 0	0	0
Oct 23	Hou	Ĺ	S	13	11	2	0.0	0.0	0	0	0	0	0			,	0 0	Dec 29			W	S	6	6	0	0.0	0.0	0	0	0	0	0	-	0 0	0	0
Oct 30	Ind	W	S	5	5	0	0.0	0.0	0	0	0	0	0		0 (		0 0	Totals				16/16		68	9	0.0	0.0	0	2	0	0		-	1 1	77	0
00.00			·	·	٠	·	0.0	0.0	,		•	·	•				- 0	1			. •		••		٠			•	-	٠	٠	•	•	•		•

				J	ASO	N Mc	:CO	URT	Y'S I	NFL:	STA	TIST	ICS						
REGU	LAR SEASON	l		TAC	KLES				INT	ERCE	PTIO	NS		FUN	IBLES	S			
Year	Team	GP	GS	Tot	Solo	Asst	Sk	Yds	QBP	TFL	No	Yds	Lg	TD	PD	FF	FR	Yds	SpT
2009	Tennessee	15	3	30	20	10	0.0	0.0	0	1	0	0	0	0	0	1	0	0	12
2010	Tennessee	12	6	45	36	9	0.0	0.0	0	1	2	11	11	0	13	0	0	0	4
2011	Tennessee	15	15	107	85	22	1.0	10.0	0	0	2	52	30	0	13	1	1	0	0
2012	Tennessee	16	16	93	79	14	0.0	0.0	0	4	4	29	28	0	17	1	1	0	0
2013	Tennessee	16	16	77	68	9	0.0	0.0	0	2	0	0	0	0	16	1	1	77	0
NFL T	otals	74	56	352	288	64	1.0	10.0	0	8	8	92	30	0	59	4	3	77	16

# Single-Game Highs

Tackles - 13 vs. Houston (10/23/11)

Interceptions - 2 vs. N.Y. Jets (12/17/12)

Sacks - 1 at Jacksonville (9/11/11)

Passes Defensed - 4 vs. Jacksonville (12/30/12)

Forced Fumble - 1 at Miami (11/11/12)

Fumble Recovery - 1 at Miami (11/11/12)

Special Teams Tackles - 3 (Twice, most recently at San

Francisco 11/8/09)

# **Additional Career Statistics**

Kickoff Returns - 3 for 72 yards at N.Y. Jets (9/27/09)
Touchdowns - 2 - recovery of blocked punt in the end zone vs. Indianapolis, 10/30/11; 77-yard fumble return at Seattle, 10/13/13

7/



# ZACH METTENBERGER

QUARTERBACK • 6'5" • 224 lbs • COLLEGE: LOUISIANA STATE ACQUIRED: 6TH ROUND - 2014 • NFL EXPERIENCE: ROOKIE HOMETOWN: WATKINSVILLE, GA.

GAMES PLAYED/GAMES STARTED: 0/0 (PLAYOFFS: 0/0)



PRO: The Titans traded up in the sixth round of the 2014 NFL Draft to select Louisiana State signal caller Zach Mettenberger. A two-year starter for the Tigers, Mettenberger possesses the toughness, competitiveness and arm strength to succeed at the pro level. The 6-foot-5-inch, 224-pounder was twice named a permanent team captain by his LSU teammates for the 2012 and 2013 campaigns.

#### **CAREER HIGHLIGHTS:**

- As a senior at Louisiana State, Mettenberger completed 192 of 296 passes for 3,082 yards and 22 touchdowns and just eight interceptions, ranking second in the SEC in pass efficiency.
- Became just the third player in LSU history to pass for 3,000 yards in a season in 2013 with 3,082 yards. Was the only player in LSU history to have back-to-back seasons of 2,500 yards or more (threw for 2,609 yards in 2012).
- Mettenberger's career numbers for the Tigers include 5,783 passing yards (No. 6 in LSU history), 35 touchdowns (No. 5 in LSU history), 407 completions (No. 6 in LSU history) and 659 attempts (No. 7 in LSU history).

### **TITANS TIDBITS:**

- Mettenberger is a big fan of 1970s and 1980s sports and watches a lot of ESPN Classic shows. He lists basketball great Larry Bird as the person he would most like to meet.
- Mettenberger's mother, Tammy, is an administrative assistant for head coach Mark Richt in the University of Georgia football offices.

# **CAREER TRANSACTIONS:**

 The Watkinsville, Ga., native was selected by the Titans in the sixth round (178th overall) of the 2014 NFL Draft.

# **COLLEGE:**

• Played in 30 games with 25 starts during his three-year career at Louisiana State and posted a 19-6 mark as a starting quarterback. Became just the third player in LSU history to pass for 3,000 yards in a season in 2013 with 3,082 yards. Is the only player in LSU history to have back-to-back seasons of 2,500 yards or more (threw for 2,609 yards in 2012). Spent one year at Georgia before transferring to Butler (Kan.) Community College for the 2010 season. Played one season at Butler Community College leading him team to an 11-1 record and a berth in the JUCO National Championship Game.

AS A SENIOR (2013), started all 12 regular season games for the Tigers, leading LSU to a 9-3 mark. Was injured in fourth quarter of season-finale against Arkansas and missed the Outback Bowl. Connected on 192 of 296 passes for 3,082 yards and 22 touchdowns and just eight interceptions. Ranked second in the SEC in pass efficiency behind Johnny Manziel (172.9) with a 171.4 rating. Just the third player in school history to pass for 3,000-yards or more in a season joining Rohan Davey (3,347 in 2001) and JaMarcus Russell (3,129 in 2006). Was the starting quarterback for the only team in SEC history with a 3,000-yard passer, two 1,000-yard receivers and a 1,000-yard rusher in the same season. Ranked third in school history with a 64.8 completion percentage in 2013 and eighth in completions (192).

- At Alabama-Birmingham (9/7), set a school-record with five touchdown passes in the win.
- At Georgia (9/28), threw for a career-best 372 yards and three touchdowns on 23-of-37 passing with no interceptions in 44-41 loss.
- At Mississippi State (10/5), set career-high with 25 completions on 29 attempts for 340 yards and a pair of touchdowns in a road win. Named

SEC Offensive Player of the Week for his performance.

• Against Furman (10/26), his other 300-yard game came in win over Furman with 328 yards and three touchdowns on 16 of 24 passing.

AS A JUNIOR (2012), started all 13 games, leading LSU to a 10-3 overall mark and to three wins over Top 25 teams. Threw for 2,609 yards and 12 touchdowns on 207 of 352 passing. Threw just seven interceptions and his 50:1 ratio of passes to interceptions rates as the best for a single-season in school history for quarterbacks with at least 300 attempts. His 2,609 passing yards ranked as the fifth-highest total in school history. Capped regular-season by throwing for 200 or more yards in four straight games, including three straight SEC games (298 vs. Alabama, 273 vs. Mississippi State, 282 vs. Ole Miss).

- Against Idaho (9/15), registered his first multi-touchdown game of his LSU career, finishing 17 of 22 for 222 yards, two touchdowns and one interception.
- Against Alabama (11/3), had best game as a Tiger in near upset of topranked Crimson Tide with then career highs of yards (298) and completions (24). Connected on 24 of 35 passes for Crimson Tide as LSU's offense racked up 435 total yards (298 passing, 172 rushing).
- Against Mississippi State (11/10), threw for 273 yards and two touchdowns on 19 of 30 passing. Fired a 19-yard touchdown pass to Jarvis Landry and a 20-yard touchdown pass to Spencer Ware against the Bulldogs.
- At Arkansas (11/23), wrapped up the regular season with at Arkansas by going 16 of 29 for 217 yards and one touchdown in 20-13 road win over Razorbacks.

**AS A SOPHOMORE (2011),** played in five games with no starts in his first season at Louisiana State. Completed eight of 11 passes for 92 yards and his first career touchdown on a 19-yard strike to Kadron Boone against Northwestern State.

- At Ole Miss (11/19), ran 25 yards on a bootleg down to the one-yard line.
- Entered late against Auburn, West Virginia, and Kentucky and did not attempt a pass as the team ran out the clock.

**AS A FRESHMAN (2010)**, played one season at Butler Community College leading him team to an 11-1 record and a berth in the JUCO National Championship Game. His team finished year ranked No. 2 in the nation.

- Started all 12 games at Butler, throwing for 2,678 yards and 32 touchdowns with only four interceptions. Connected on 176 of 299 passes for a 58.9 completion percentage.
- Rated as the top-ranked junior college quarterback for the 2011 class by multiple recruiting services.

**AS A FRESHMAN (2009),** originally signed with the University of Georgia out of high school. Did not see any game action at Georgia. Spent one year at Georgia before transferring to Butler (Kan.) Community College for the 2010 season.

- Single, splits time between Nashville and Watkinsville, Ga.
- Four-year letterwinner at Oconee County (Ga.) High School. Graduated early and enrolled at Georgia in January of 2009.
- As a senior, threw for 2,106 yards with 19 touchdowns and only six interceptions. Also ran for four scores. Was an Offense-Defense All-American selection as a senior and participated in the Hawai'i-Polynesian vs. Mainland All-American Bowl. Was also invited to the 2008 EA Sports Elite 11 Camp.
- Received 2008 Atlanta-Journal Constitution Georgia 150, Super Southern

100, and Class AAA All-State honorable mention and was named MVP of | • Born Zachary Rich Mettenberger on July 16, 1991 in Athens, Ga. Elite 11 Alabama Nike Camp.

- Was the 2008 Offensive Player of the Year and Coaches Award recipient at Oconee. Was selected for the All-County and All-Region first-team units.
- · As a junior, threw for 1,333 yards and 10 touchdowns while completing 117 of 189 attempts (61.9 percent).
- · As a sophomore, threw for four touchdowns and 671 yards, connecting on 53 of 86 attempts (61.6 percent) in five games under center.
- Graduated from Louisiana State in December of 2013.
- On Twitter: @mettshow
- List of favorites: (movie) "Anchorman: The Legend of Ron Burgundy"; (TV show) "Game of Thrones"; (actor) Vince Vaughn; (music artist) Red Hot Chili Peppers; (school subject) history; (car) 1994 Chevrolet Astro Van; (athlete as a child) Greg Maddux; (food) Mexican; and (pro sports team as a child) Atlanta Braves.

			Z	ZACH	MET	TENB	ERGE	R'S	COL	LEG	ES	<b>TATI</b> S	STICS					
						PASSII	NG								RUS	SHING		
Year	Team	GP/GS	Att	Cmp	Pct	Yds	Yd/Att	TD	INT	Lg	Sk	Yds	Rat	Att	Yds	Avg	Lg	TD
2010	Butler 0	CC 12/12	299	176	58.9	2,678	9.0	32	4	81	NA	NA	166.7	64	-124	-1.9	17	2
2011	LSU	5/0	11	8	72.7	92	8.4	1	0	24	NA	NA	173.0	2	28	14.0	25	0
2012	LSU	13/13	352	207	58.8	2,609	7.4	12	7	56	NA	NA	128.3	47	-208	-4.4	7	0
2013	LSU	12/12	296	192	64.9	3,082	10.4	22	8	63	NA	NA	171.4	34	-133	-3.9	10	0
Colle	ge Tota	ls 42/37	958	583	60.9	8,461	8.8	67	19	81	NA	NA	154.2	147	-437	-3.0	25	2

# LSU Single-Game Highs

Attempts - 37 (Twice, last at Georgia 9/28/13) Completions - 25 at Mississippi State (10/5/13)

Passing Yards - 372 at Georgia (9/28/13)

Touchdown Passes - 5 vs. Alabama-Birmingham (9/7/13)

Passer Rating - 295.7 vs. Alabama-Birmingham (9/7/13)

Rushing Attempts - 6 (Three times, last at Alabama 11/9/13) Rushing Yards - 25 at Mississippi (11/19/11) Long Rush - 25 at Mississippi (11/19/11)





# COLLIN MOONEY

FULLBACK • 5'10" • 238 lbs • COLLEGE: ARMY ACQUIRED: FREE AGENT - 2012 • NFL EXP. (NFL/TITANS): 2/2 HOMETOWN: KATY, TEXAS GAMES PLAYED/GAMES STARTED: 14/4 (PLAYOFFS: 0/0)



PRO: Collin Mooney is 238-pound fullback that can add depth in the offensive backfield as well as contribute on special teams units. The West Point product originally joined the Titans as a free agent in the 2012 offseason before being released at the end of training camp. Mooney spent the first 12 weeks of his rookie season on the Titans' practice squad before being elevated to the active roster for the first time. He then earned the starting role at the beginning of the 2013 campaign.

#### **CAREER HIGHLIGHTS:**

- In the 2013 season opener at Pittsburgh (9/8), Mooney made his first career NFL start at fullback. The Titans won the game and rushed for 112 yards.
- Mooney made his NFL regular-season debut against Houston on Dec. 2, 2012. Four weeks later against Jacksonville (Dec. 30), he recorded his first NFL rushing attempt and totaled five carries for 19 yards.
- As a senior at Army, Mooney set a school record with 1,339 rushing yards.

# TITANS TIDBITS:

- Mooney is a former West Point graduate that signed with the Titans after spending the previous three years fulfilling his commitment to the U.S. Army. He was commissioned in the field artillery branch of the U.S. Army.
- He currently serves in the U.S. Army Reserves, fulfilling his time commitment during the offseason.
- In a team meeting on May 28, 2013, Mooney was surprised by visiting officials from the U.S. Army with an Army Achievement Medal for work Mooney did for the U.S. Army Reserve during the 2013 offseason.
- In 2011, Mooney's childhood friend and West Point roommate, 1st Lt. Dimitri del Castillo, was killed in combat in Afghanistan. Mooney says he thinks about his friend on a daily basis.
- Mooney's paternal grandfather, U.S. Army Colonel Charles Mooney, served in the Korean War and Vietnam during the 1960s and was later stationed at the Pentagon.

# CAREER TRANSACTIONS:

- The Katy, Texas, native was originally signed by the Titans as an undrafted free agent on May 1, 2012.
- Waived by the Titans on Aug. 31, 2012 and signed to the team's practice squad the following day.
- Signed from the practice squad to the active roster on Dec. 1, 2012.
- Waived on Dec. 7, 2012 and signed to the team's practice squad on Dec. 10, 2012.
- Signed from the practice squad to the active roster on Dec. 28, 2012.
- Waived on Aug. 31, 2013 and signed to the team's practice squad a day later.
- Signed from the practice squad to the active roster on Sept. 7, 2013.

# **SEASON RECAPS:**

**2013 (12/4):** Played in 12 games with four starts at fullback and caught six passes for 32 yards. Registered four special teams tackles. Placed on injured reserve on Dec. 3, 2013.

- At Pittsburgh (9/8), made his first career NFL start at fullback and helped open holes for Titans' ball carriers to gain 112 yards on the ground.
- At Houston (9/15), started at fullback and caught one pass for five yards.
- Against N.Y. Jets (9/29), started at fullback and caught one pass for three yards.
- At St. Louis (11/3), started at fullback and helped block for Titans' ball carriers to gain 198 rushing yards. Hauled in a career-long 22-yard reception out of the backfield during the Titans' second touchdown drive in

the third quarter.

- At Oakland (11/24), caught two passes for six yards out of the backfield.
   Collected three special teams tackles on coverage units.
- At Indianapolis (12/1), caught one pass for minus-four yards before leaving the game in the second quarter with an injury. Collected a special teams tackle on coverage units.

**2012 (2/0 - Tennessee):** Saw action in two games as a rookie and carried the ball five times for 19 yards. Spent the other 15 weeks on the team's practice squad.

- Against Houston (12/2), made his NFL debut as a reserve on special teams
- Against Jacksonville (12/30), played as a reserve at running back and on special teams. Carried the ball five times for 19 yards. Sealed the victory with an eight-yard rumble on third-and-seven during the Titans' final drive.

#### **COLLEGE:**

- Played in 33 career games with 12 starts at Army and rushed for 1,361 career yards and scored nine rushing touchdowns.
- As a senior (2008), started all 12 contests at running back and led the team with 191 rushes for a school-record 1,339 yards and eight touchdowns. Added eight catches for 56 yards.
- Ranked 14th in the nation with 111.6 rushing yards per game. Recorded the 13th 1,000-yard rushing season in Academy history and was the 11th player in West Point history to total more than 200 rushing attempts.
- Was the only player in Academy history to run for 185 or more yards in consecutive games and the only West Pointer to ever reach 170 yards in three straight outings (187 at Tulane, 229 vs. Eastern Michigan, 172 at Buffalo)
- As a junior (2007), played in all 12 contests as an offensive reserve and key special teams contributor. Gained 13 yards rushing on five attempts and added five receptions for 45 yards. Returned two kickoffs for 39 yards.
- As a sophomore (2006), appeared in nine contests and registered one rush from scrimmage for nine yards. Also filled heavy role on special teams.
- As a freshman (2005), did not appear in a game.
- · Graduated with a bachelor's degree in management from Army.

- Married to Michalyn Mooney, the couple has two dogs a boxer named Knox and a malipoo named Chewbacca.
- Received All-State honors at Taylor (Katy, Texas) High School. Was a two-time all-district selection playing both fullback and linebacker positions.
- Named to All-Academic squad all four years and was presented school's "Most Athletic" award as a senior.
- Also lettered twice in baseball and helped team to district championship.
- Served as president of school's chapter of Fellowship of Christian Athletes and was a National Honor Society member that contributed to Peer Assistance Leadership group.
- Broke the Army Physical Fitness Test Bike record (10.9 kilometers).
- On Twitter: @collin\_mooney
- On Instagram: @COLLINMOONEY
- Born Collin Karl Mooney on April 3, 1986 in Katy, Texas.

							(	0	LL	IN I	MO	10	NEY	'S G/	M	IE-E	3 <b>Y</b> -	GA	ΜE									
2012 Ten	nessee Ti	tans		RUSH	IING				F	RECEIVI	NG			Oct 6		KC	L	р	0	0	-	0	0	0	0	-	0	0
Date	Орр	W/L	P/S	Att	Yds	Avg	Lg	TD	No	Yds	Avg	Lg	TD	Oct 13	@	Sea	L	p	0	0	-	0	0	0	0	-	0	0
Dec 2	Hou	L	p	0	0	-	0	0	0	0	-	0	0	Oct 20		SF	L	p	0	0	-	0	0	0	0	-	0	0
Dec 9	@ Ind			Re	eleased	d on De	c. 7, 2	2012						Nov 3	@	StL	W	S	0	0	-	0	0	1	22	22.0	22	0
Dec 17	NYJ			Pr	actice	Squad								Nov 10		Jax	L	р	0	0	-	0	0	0	0	-	0	0
Dec 23	@ GB			Pr	actice	Squad								Nov 14		Ind	L	p	0	0	-	0	0	0	0	-	0	0
Dec 30	Jax	W	р	5	19	3.8	8	0	0	0	-	0	0	Nov 24	@	Oak	W	p	0	0	-	0	0	2	6	3.0	4	0
Totals		1-1	2/0	5	19	3.8	8	0	0	0	-	0	0	Dec 1	@	Ind	L	р	0	0	-	0	0	1	-4	-4.0	-4	0
														Dec 8	@	Den	Pla	aced on	injured r	reserve	on De	c. 3, 2	2013					
2013 Ten	nessee Ti			RUSH	IING				F	RECEIVI	NG			Dec 15		Ari												
Date	Орр	W/L	P/S	Att	Yds	Avg	Lg	TD	No	Yds	Avg	Lg	TD	Dec 22	@	Jax												
	@ Pit	W	S	0	0	-	0	0	0	0	-	0	0	Dec 29		Hou												
	@ Hou	L	S	0	0	-	0	0	1	5	5.0	5	0	Totals			5-7	12/4	0	0	-	0	0	6	32	5.3	22	0
Sept 22	SD	W	p	0	0	-	0	0	0	0	-	0	0	1														
Sept 29	NYJ	W	S	0	0	-	0	0	1	3	3.0	3	0															
														•														

				COLL	IN MC	ONE	ľS NI	FL STA	TISTIC	S				
REGU	LAR SEASON				RUSI	HING				RECE	IVING			
Year	Team	GP	GS	Att	Yds	Avg	Lg	TD	l No	Yds	Avg	Lg	TD	
2012	Tennessee	2	0	5	19	3.8	8	0	0	0	-	0	0	
2013	Tennessee	12	4	0	0	-	0	0	6	32	5.3	22	0	
NFL T	otals	14	4	5	19	3.8	8	0	6	32	5.3	22	0	

# **Single-Game Highs**

Rushing Attempts - 5 vs. Jacksonville (12/30/12)

Rushing Yards - 19 vs. Jacksonville (12/30/12)

Long Rush - 8 vs. Jacksonville (12/30/12)

Receptions - 2 at Oakland (11/24/13)

Receiving Yards - 22 at St. Louis (11/3/13) Long Reception - 22 at St. Louis (11/3/13)

# **Additional Statistics**

Special Teams Tackles - 0 (2012), 4 (2013)



# **DERRICK MORGAN**

LINEBACKER/DEFENSIVE END • 6'3" • 261 lbs

COLLEGE: GEORGIA TECH • ACQUIRED: 1ST ROUND - 2010

NFL EXP. (NFL/TITANS): 5/5 • HOMETOWN: COATESVILLE, PA.

GAMES PLAYED/GAMES STARTED: 50/40 (PLAYOFFS: 0/0)



PRO: Derrick Morgan enjoyed a productive 2013 season and continued to show the promise that made him the Titans' 2010 first-round draft choice. He played in 15 games at defensive end and ranked second on the team with six sacks and eight quarterback pressures. In 2012, he started all 16 games and led the team with 6.5 sacks and 19 quarterback pressures. In 2011, the Georgia Tech product appeared in 15 games in his second season and led the team with 20 quarterback pressures after returning to the field following a rookie campaign that was cut short by a season-ending knee injury in the team's fourth game. Morgan is an explosive defender equally adept at rushing the passer and stopping the run. Morgan has a reputation as a gritty player with a non-stop motor, and he has the ability to play on either side of the defensive line or at outside linebacker.

#### **CAREER HIGHLIGHTS:**

- In 2013, Morgan finished second on the Titans with six sacks and eight quarterback pressures.
- In 2012, Morgan led the team with 6.5 sacks and 19 quarterback pressures, while also posting a career-high 66 tackles.
- In 2011, Morgan appeared in 15 games and led the team with 20 quarterback pressures. He also tallied 47 tackles, 2.5 sacks, three tackles for loss and two passes defensed.
- As a rookie in 2010, saw action in four games and amassed 10 tackles and 1.5 sacks before being placed on season-ending injured reserve.
- In 2009, Morgan's junior year, he won Conference Defensive Player of the Year honors after leading the ACC with 12.5 sacks and finishing second in the conference with 18.5 tackles for loss.

# TITANS TIDBITS:

- Morgan changed his jersey number from 90 to 91 during the 2012 offseason. He is familiar with the number 91, having worn it during his three seasons at Georgia Tech. Former Titans defensive lineman Jason Jones wore 91 in Morgan's first two seasons with the club.
- Morgan credits his mother, Pamela Wooden, as his primary role model in life. He also says that she should be credited with his football success, since, even as a single parent, she managed to take him to every practice and every game during his youth.
- Morgan experienced the 2010 NFL Draft as one of the players invited by the league to Radio City Music Hall. He was surrounded by his mother, father, grandparents and other loved ones when NFL Commissioner Roger Goodell announced his name with the 16th overall pick.

#### **CAREER TRANSACTIONS:**

 The Coatesville, Pa., native was selected by the Titans in the first round (16th overall) of the 2010 NFL Draft.

### **SEASON RECAPS:**

**2013** (15/14): Played in 15 games with 14 starts at defensive end and ranked second on the team with six sacks and eight quarterback pressures. Registered 54 tackles, including three stops for loss, a pass defensed, a forced fumble and a fumble recovery. Led or tied for the team lead in sacks five times in 2013 (at HOU, vs. JAX, vs. IND, at JAX, vs. HOU). Led or tied for the team lead in quarterback pressures six times in 2013 (at PIT, at HOU, vs. SD, vs. NYJ, vs. JAX, vs. IND).

- At Pittsburgh (9/8), started at defensive end and tallied four tackles, including a sack and two quarterback pressures. Dropped Ben Roethlisberger for a five-yard sack on the final play of the first half.
- At Houston (9/15), started at defensive end and compiled four tackles, including a sack, a stop for loss and a quarterback pressure. Stonewalled Arian Foster for a three-yard loss on a rush off left tackle in the third quarter.

Dropped Matt Schaub for a seven-yard sack in the fourth quarter.

- Against N.Y. Jets (9/29), started at defensive end and posted four tackles, including a stop for loss and two quarterback pressures. Combined with Michael Griffin to stonewall Alex Green for a two-yard loss on a fourth-and-one toss in the fourth quarter.
- At St. Louis (11/3), started at defensive end and collected two tackles and a fumble recovery. Recovered a Kellen Clemens fumble at the Rams' 19-yard line after a Jurrell Casey strip-sack in the fourth quarter.
- Against Jacksonville (11/10), started at defensive end and notched eight tackles, a sack, a tackle for loss and a quarterback pressure. Stuffed Maurice Jones-Drew for no gain on a rush up the middle in the second quarter. Teamed with Sammie Hill to stuff Jones-Drew for a two-yard loss on a carry off left tackle in the second quarter. Halted a Jaguars' drive by dropping Chad Henne for a nine-yard sack on third-and-six in the fourth quarter. Combined with Michael Griffin to stuff Jones-Drew for a two-yard loss on a rush off right end in the fourth quarter.
- Against Indianapolis (11/14), started at defensive end and compiled five tackles, including a sack and a quarterback pressure. Forced the Colts to settle for a field goal by dropping Andrew Luck for a three-yard sack on third-and-five late in the second quarter.
- At Indianapolis (12/1), started at defensive end and amassed three tackles and a forced fumble. During a Jurrell Casey sack forced an Andrew Luck fumble but the ball was recovered by the Colts in the second quarter.
- At Jacksonville (12/22), started at defensive end and tied for the team lead with a career-high nine tackles, including a sack. Sacked Chad Henne for a seven-yard loss in the third guarter.
- Against Houston (12/29), started at defensive end and tallied four tackles, including a sack. Dropped Matt Schaub for a six-yard sack in the fourth quarter.

2012 (16/16): Started all 16 games at defensive end for the first time in his career. Led the team with 6.5 sacks and 19 quarterback pressures. Also posted a career-high 66 tackles, five tackles for loss, five passes defensed, a forced fumble and a fumble recovery. Tied a career-best with eight tackles against New England (9/9/12). Led or tied for the team lead in sacks three times in 2012 (at SD, vs. PIT, vs. JAX). Led or tied for the team lead in quarterback pressures seven times in 2012 (vs. DET, vs. PIT, vs. CHI, at MIA, at JAX, vs. NYJ, at GB). Tied for the team lead in passes defensed once in 2012 (at BUF).

- Against New England (9/9), started at defensive end and tied a careerhigh with eight tackles, including a stop for loss. Stopped Stevan Ridley for a one-yard loss on a rush off right end early in the third quarter. Stuffed Brandon Bolden for no gain on a rush off left tackle late in the fourth quarter.
- At San Diego (9/16), started at defensive end and totaled five tackles, including a sack, a tackle for loss and a quarterback pressure. Teamed with Robert Johnson to stop Curtis Brinkley for a third-yard loss on a rush off right end in the first stanza. Stopped Eddie Royal for a two-yard loss on a short pass in the second quarter. Ended a Chargers' drive by sacking Philip Rivers for a five-yard loss on third-and-four late in the second quarter.
- Against Pittsburgh (10/11), started at defensive end and posted two tackles, including a sack, a stop for loss, two quarterback pressures and a pass defensed. Knocked down a pass intended for Antonio Brown in the second quarter. Ended a Steelers' drive by sacking Ben Roethlisberger for a seven-yard loss on third-and-six in the second quarter. Teamed with Kamerion Wimbley to stop Baron Batch for no gain on a rush up the middle early in the fourth quarter. Stonewalled Batch for a one-yard loss on a rush up the middle in the fourth quarter.
- At Buffalo (10/21), started at defensive end and posted five tackles, a

fumble recovery and a pass defensed. Teamed with Kamerion Wimbley to stuff C.J. Spiller for a three-yard loss on a rush off right guard in the second stanza. Batted down a pass intended for Fred Jackson in the second quarter. Pounced on a fumble at the Buffalo 32-yard line after Kamerion Wimbley came off the edge and strip-sacked Ryan Fitzpatrick early in the third quarter. Helped get the Titans' offense the ball back late in the fourth quarter by pressuring Ryan Fitzpatrick on a third-and-seven pass that was then intercepted by Jason McCourty along the sideline.

- Against Indianapolis (10/28), started at defensive end and tallied two tackles, a half sack, a forced fumble, a quarterback pressure and a pass defensed. Batted down a pass intended for Reggie Wayne at the line of scrimmage in the second quarter. Combined with Kamerion Wimbley to drop Andrew Luck for a four-yard sack and forced a fumble that was recovered by the Colts in the second quarter.
- At Miami (11/11), started at defensive end and recorded three tackles, a team-best four quarterback pressures, a tackle for loss and a pass defensed. Stonewalled Reggie Bush for a three-yard loss on a rush off right tackle in the first quarter. Batted down a pass at the line of scrimmage that was intended for Lamar Miller in the second quarter.
- At Indianapolis (12/9), started at defensive end and tallied three tackles, including a sack. Halted a Colts' drive by dropping Andrew Luck for a eight-yard sack on third-and-seven in the second quarter.
- Against N.Y. Jets (12/17), started at defensive end and registered four tackles, including a sack and two quarterback pressures. Sacked Mark Sanchez for a seven-yard loss in the second quarter.
- Against Jacksonville (12/30), started at defensive end and recorded three tackles, including two sacks. Stonewalled Keith Toston for no gain on a Wildcat run in the first quarter. Combined with Kamerion Wimbley to sack Chad Henne for a seven-yard loss in the second quarter. Ended a Jaguars' drive by sacking Chad Henne for a six-yard loss on third-and-five late in the second quarter. Halted a Jaguars' drive by teaming with Akeem Ayers to drop Chad Henne for a six-yard sack on third-and-12 in the fourth quarter.

2011 (15/10): Appeared in 15 games with 10 starts and led the team with 20 quarterback pressures. Added 47 tackles, 2.5 sacks, three tackles for loss and two passes defensed. Tied for the team lead in tackles once in 2011 (at IND). Tied for the team lead in sacks twice in 2011 (vs. BAL, at CLE). Led or tied for the team lead in quarterback pressures six times in 2011 (at PIT, vs. IND, vs. CIN, at BUF, vs. NO, vs. JAX). Made his first career start against Indianapolis (10/30/11). Was inactive for the season opener at Jacksonville (9/11).

- Against Baltimore (9/18), returned to the lineup as a reserve defensive end and tallied three tackles, a sack and two quarterback pressures. Dropped Joe Flacco for a five-yard sack on the final play of the game.
- Against Denver (9/25), played in a reserve role at defensive end and notched three tackles, including a stop for loss and a quarterback pressure.
   Completed a four-play goalline stand by stuffing Willis McGahee for a oneyard loss on a fourth-and-one rush in the final stanza.
- At Cleveland (10/2), played in a reserve role at defensive end and collected three solo tackles, including a sack and a quarterback pressure. Dropped Colt McCoy for a sack late in the fourth quarter.
- Against Indianapolis (10/30), made his first career start at defensive end and posted four tackles, three quarterback pressures and a pass defensed.
   Batted down a pass intended for Pierre Garcon at the line of scrimmage late in the fourth quarter.
- Against Cincinnati (11/6), started at defensive end and notched three tackles, including a stop for loss and a team-best three quarterback pressures. Dropped Cedric Benson for a one-yard loss on a rush off right quard early in the third quarter.
- At Indianapolis (12/18), started at defensive end and tied for the team lead with eight tackles.
- Against Jacksonville (12/24), started at defensive end and totaled seven tackles, a team-best three quarterback pressures, a stop for loss and a pass defensed. Stuffed Maurice Jones-Drew for a three-yard loss on a rush off right tackle in the first quarter. Batted down a pass intended for Jarett Dilliard at the line of scrimmage in the second quarter.
- At Houston (1/1), started at defensive end and collected three tackles, including a half sack and a quarterback pressure. Teamed with Jurrell Casey to drop T.J. Yates for a five-yard sack on the Texans' first play from scrimmage.

**2010** (4/0): Appeared in four games as a reserve defensive end and collected 10 tackles and 1.5 sacks. Placed on injured reserve on Oct. 5, 2010 with a knee injury. Collected his first career sack in his first career game against Oakland (9/12/10). Tied for the team lead in sacks once in

2010 (vs. OAK).

- Against Oakland (9/12), played in a reserve role at defensive end in his first NFL contest and posted a sack and a pass defensed. Registered his first career sack by droppiong Jason Campbell for an eight-yard loss in the first quarter. Batted down a pass intended for Darren McFadden in the fourth quarter.
- Against Pittsburgh (9/19), played in a reserve role at defensive end and collected five tackles, including a half sack. Halted a Steelers' drive by combining with Tony Brown to sack Charlie Batch for a five-yard loss on third-and-15 in the third quarter.
- Against Denver (10/3), played in a reserve role at defensive end before leaving the game in the second quarter with an injury.

#### COLLEGE

- In three seasons at Georgia Tech, Morgan totaled 115 tackles, 19.5 sacks, 29.5 tackles for loss, five passes defensed, six fumble recoveries and two forced fumbles in 39 games. He played in 12 games as a reserve defensive end during his freshman season and then started all 27 of the team's games during his sophomore and junior seasons at left defensive end. His 19.5 sacks ranked seventh in Georgia Tech history.
- As a junior (2009), named the ACC Defensive Player of the Year after leading the conference (eighth in nation) with 12.5 sacks, which tied for fourth on school's single-season record list. During his team's ACC Championship season, his career-best 55 tackles ranked fifth on the squad. With 18.5 tackles for losses, he ranked second in the ACC and also tied for seventh on Tech's annual record chart. He added one pass defensed, two fumble recoveries and two forced fumbles in 14 games. Earned first-team All-American honors from The NFL Draft Report, Associated Press and American Football Coaches Assocation, and added second-team honors from Walter Camp, Sports Illustrated and The Sporting News.
- As a sophomore (2008), started all 13 games and ranked second on the team (eighth in ACC) with seven sacks. Also led the team's defensive linemen with 51 tackles and added 9.5 tackles for loss, three passes defensed, four fumble recoveries (tied for second in nation) and one blocked field goal.
- As a freshman (2007), saw action in 12 of 13 games as a reserve and registered nine tackles, 1.5 tackles for loss and one pass defensed.
- Enrolled in January 2007 and participated in spring practice.
  Majored in business management.

- Married and has a son, Elias Lee Morgan.
- Splits time between Nashville and Coatesville, Pa.
- Listed by Rivals.com and SuperPrep as the first-overall prospect in Pennsylvania when he was coming out of Coatesville (Pa.) High School. He earned first-team All-State and league Defensive Player of the Year honors after collecting seven sacks, six tackles for loss and 47 tackles as a senior defensive end. He also recorded 523 yards and eight touchdowns as a running back.
- Member of Kappa Alpha Psi fraternity.
- Follow Morgan on Twitter at @dmorg91.
- List of favorites: (movie) "Boyz n the Hood"; (TV show) "The Fresh Prince of Bel Air"; (actor) Will Smith; (music artist) The Notorious B.I.G.; (school subject) entrepreneurship; (video game) Call of Duty; (food) pizza; (sports hero) Jerry Rice; and (sports team as a child) San Francisco 49ers.
- Born Derrick Lee Morgan on Jan. 6, 1989 in Lancaster, Pa.

									D	E;	RR	II C	K	N	10	) R	€	A	ľS G	AN	ΙĘ	-B)	<b>Y-</b> G	A	M	Ε										
2040 T		Titor																																		
2010 Ter				T-4 C	ala /	۱	CI.	Vda	ODD	TEI	lm4	۷۵۰ '	TD 1	י חו		n v	ا ما	э.т		nnessee '			T			01	V I.	000		1.7.3					v I.	o =
Date Sept 12	<b>Opp</b> Oak	W	P/S	Tot S	010 <i>F</i>	ASSI	<b>Sk</b> 1.0	- Yds 8.0	QBP	TFL	Int-	rus -	ו עו	יו ער י	()	^ T	us s	0 0	Date	Opp	W/L	P/S		iolo As	sst		- Yds		TFL	int-	Yas -	יו עו	ו עי	F FR		_
Sept 19	Pit	L	p n	5	2	3	0.5	2.5	0	0	0	0	0	0	0	0	0	0	Sept 9	NE O  D	L	S	8	1	1	0.0	0.0	0	1	0	0	0	0 1	0 0	0	0
Sept 19	@ NYG	_	p n	4	3	٥			0	0	0	0	0	0	0	0	0	0	Sept 16	@ SD	L	S	5	3	2	1.0	6.0	1	1	0	0	0	0 1	0 0	0	0
Oct 3	Den	, w	r	0	0	0	0.0	0.0	0	0	0	0	0	0	0	0	0	0	Sept 23	Det	W	S	5	3	2	0.0	0.0	2	0	0	0	0	0 (	0 0	0	0
Oct 10	@ Dal	L	р	U	U	•			-	U	0	U E 204	0	U	U	U	U	U	Sept 30	@ Hou	L	S	4	3	1	0.0	0.0	1	1	0	0	0	0 1	0 0	0	0
Oct 10	@ Jax					۲	laceu	on injui	ed rese	ive on	OCI.	5, 201	U						Oct 7	@ Min	L	S	6	2	4	0.0	0.0	0	0	0	0	0	0 (	0 0	0	0
Oct 24	⊕ Jax Phi																		Oct 11	Pit	W	S	2	1	1	1.0	7.0	2	1	0	0	0	1 (	0 0	0	0
Oct 31	@ SD																		Oct 21	@ Buf	W	S	5	1	4	0.0	0.0	0	0	0	0	0	1 (	0 1	0	0
Nov 14	@ Mia																		Oct 28	Ind	L	S	2	0	2	0.5	2.0	1	0	0	0	0	1	1 0	0	0
																			Nov 4	Chi	L	S	5	1	4	0.0	0.0	1	0	0	0	0	1 (	0 0	0	0
Nov 21	Was @ Hou																		Nov 11	@ Mia	W	S	3	1	2	0.0	0.0	4	1	0	0	0	1 (	0 0	0	0
Nov 28																			Nov 25	@ Jax	L	S	3	3	0	0.0	0.0	1	0	0	0	0	0 (	0 0	0	0
Dec 5	Jax																		Dec 2	Hou	L	S	5	3	2	0.0	0.0	1	0	0	0	0	0 (	0 0	0	0
Dec 9	Ind																		Dec 9	@ Ind	L	S	3	3	0	1.0	8.0	0	0	0	0	0	0 (	0 0	0	0
Dec 19	Hou																		Dec 17	NYJ	W	S	4	1	3	1.0	7.0	2	0	0	0	0	0 (	0 0	0	0
Dec 26	@ KC																		Dec 23	@ GB	L	S	3	2	1	0.0	0.0	3	0	0	0	0	0 (	0 0	0	0
Jan 2	@ Ind	• •	4/0	40	•	-	4.5	40.5		•	_	•	•	_	_	•	_	_	Dec 30	Jax	W	S	3	1	2	2.0	12.5	0	0	0	0	0		0 0	0	0_
Totals		2-2	4/0	10	6	4	1.5	10.5	1	0	0	0	0	1	0	0	0	0	Totals		6-10	16/16	66	35	31	6.5	42.5	19	5	0	0	0	5	1 1	0	0
2011 Ter																			2013 Te	nnessee '	Titan	S														
Date	Орр		P/S	Tot S	Solo A	Asst	Sk	- Yds	QBP	TFL	Int-	Yds -	TD I	PD F	FF	R - Y	ds S	SpT	Date	Opp		P/S	Tot S	iolo As	sst	Sk	- Yds	QBP	TFL	Int-	Yds -	TD P	D F	F FR	Yds	SpT
Sept 11	@ Jax	L	IA																Sept 8	@ Pit	W	S	4	3	1	1.0	5.0	2	0	0	0	0	0 (	0 0	0	0
Sept 18	Bal	W	р	3	3	0	1.0	5.0	2	0	0	0	0	0	0	0	0	0	Sept 15	@ Hou	L	S	4	3	1	1.0	7.0	1	1	0	0	0	0 (	0 0	0	0
Sept 25	Den	W	р	3	1	2	0.0	0.0	1	1	0	0	0	0	0	0	0	0	Sept 22	SD	W	S	4	1	3	0.0	0.0	1	0	0	0	0	0 (	0 0	0	0
Oct 2	@ Cle	W	р	3	3	0	1.0	1.0	1	0	0	0	0	0	0	0	0	0	Sept 29	NYJ	W	S	4	3	1	0.0	0.0	2	1	0	0	0	0 (	0 0	0	0
Oct 9	@ Pit	L	р	2	0	2	0.0	0.0	2	0	0	0	0	0	0	0	0	0	Oct 6	KC	L	S	2	1	1	0.0	0.0	0	0	0	0	0	0 (	0 0	0	0
Oct 23	Hou	L	p	1	0	1	0.0	0.0	0	0	0	0	0	0	0	0	0	0	Oct 13	@ Sea	L	p	0	0	0	0.0	0.0	0	0	0	0	0	1 (	0 0	0	0
Oct 30	Ind	W	S	4	2	2	0.0	0.0	3	0	0	0	0	1	0	0	0	0	Oct 20	SF	L	IA														
Nov 6	Cin	L	S	3	1	2	0.0	0.0	3	1	0	0	0	0	0	0	0	0	Nov 3	@ StL	W	S	2	1	1	0.0	0.0	0	0	0	0	0	0	0 1	0	0
Nov 13	@ Car	W	S	3	2	1	0.0	0.0	0	0	0	0	0	0	0	0	0	0	Nov 10	Jax	L	S	8	6	2	1.0	9.0	1	1	0	0	0	0	0 0	0	0
Nov 20	@ Atl	L	S	2	1	1	0.0	0.0	0	0	0	0	0	0	0	0	0	0	Nov 14	Ind	L	S	5	3	2	1.0	3.0	1	0	0	0	0	0 (	0 0	0	0
Nov 27	TB	W	S	0	0	0	0.0	0.0	0	0	0	0	0	0	0	0	0	0	Nov 24	@ Oak	W	S	2	1	1	0.0	0.0	0	0	0	0	0	0 (	0 0	0	0
Dec 4	@ Buf	W	S	1	0	1	0.0	0.0	2	0	0	0	0	0	0	0	0	0	Dec 1	@ Ind	L	S	3	0	3	0.0	0.0	0	0	0	0	0	0	1 0	0	0
Dec 11	NO	L	S	4	1	3	0.0	0.0	2	0	0	0	0	0	0	0	0	0	Dec 8	@ Den	L	S	2	0	2	0.0	0.0	0	0	0	0	0	0 (	0 0	0	0
Dec 18	@ Ind	L	S	8	4	4	0.0	0.0	0	0	0	0	0	0	0	0	0	0	Dec 15	Ari	L	S	1	1	0	0.0	0.0	0	0	0	0	0	0 (	0 0	0	0
Dec 24	Jax	W	S	7	5	2	0.0	0.0	3	1	0	0	0	1	0	0	0	0	Dec 22	@ Jax	W	S	9	5	4	1.0	7.0	0	0	0	0	0	0 (	0 0	0	0
Jan 1	@ Hou	W	S	3	0	3	0.5	2.5	1	0	0	0	0	0	0	0	0	0	Dec 29	Hou	W	S	4	3	1	1.0	6.0	0	0	0	0	0	0	0 0	0	0
Totals		9-7	15/10	47	23	24	2.5	8.5	20	3	0	0	0	2	0	0	0	0	Totals			15/14	54	31	23	6.0	37.0	8	3	0	0	0	1	1 1	0	0
																									-											

				D	ERR	ICK	MO	RGA	N'S	NFL	STA	\TIS	rics	5					
REGU	LAR SEASON	I		TAC	KLES						INT	ERCE	PTIO	NS		FUN	/IBLE	S	
Year	Team	GP	GS	Tot	Solo	Asst	Sk	Yds	QBP	TFL	No	Yds	Lg	TD	PD	FF	FR	Yds	SpT
2010	Tennessee	4	0	10	6	4	1.5	10.5	1	0	0	0	Ō	0	1	0	0	0	0
2011	Tennessee	15	10	47	23	24	2.5	8.5	20	3	0	0	0	0	2	0	0	0	0
2012	Tennessee	16	16	66	35	31	6.5	42.5	19	5	0	0	0	0	5	1	1	0	0
2013	Tennessee	15	14	54	31	23	6.0	37.0	8	3	0	0	0	0	1	1	1_	0	0
NFL T	otals	50	40	177	95	82	16.5	98.5	48	11	0	0	0	0	9	2	2	0	0

Single-Game Highs
Tackles - 9 at Jacksonville (12/22/13)
Sacks - 2 vs. Jacksonville (12/30/12)

Quarterback Pressures - 4 at Miami (11/11/12)

Fumble Recovery - 1 at Buffalo (10/21/12) Forced Fumble - 1 (Twice, last at Indianapolis 12/1/13)

# 7/2



# MICHAEL OHER

TACKLE • 6'4" • 315 lbs • COLLEGE: MISSISSIPPI ACQUIRED: UNRESTRICTED FREE AGENT (BAL) - 2014 NFL EXP. (NFL/TITANS): 6/1 • HOMETOWN: MEMPHIS, TENN. GAMES PLAYED/GAMES STARTED: 80/80 (PLAYOFFS: 10/10)



**SUPER BOWLS** 



PRO: The Titans signed Michael Oher during the free agency period to man the right tackle spot in 2014. The 6-foot-4-inch, 315-pounder is a smart and physical lineman, who plays with good toughness and technique. Oher was drafted by the Baltimore Ravens in the first round of the 2009 NFL Draft and he was very durable during his stay, starting all 80 regular season games in his first five seasons with the club. The Ole Miss product also has extensive playoff experience having started 10 career postseason games, including a Super Bowl XLVII victory over the San Francisco 49ers.

#### **CAREER HIGHLIGHTS:**

- Oher was one of only four members of the 2009 NFL Draft class to start all 80 regular season games from 2009 through 2013. The other players who accomplished the feat were Titans teammate Andy Levitre, James Laurinaitis and Alex Mack.
- In 2012, Oher earned a Super Bowl ring by starting all 16 games at left tackle and all four postseason games at right tackle during the Ravens' title run.
- Named to *Pro Football Writers/Pro Football Writers of America* All-Rookie Team in 2009 after starting all 16 games and helping the Ravens tie a then-franchise record for points, while also setting a record for most touchdowns scored (47).

# **TITANS TIDBITS:**

- Oher was the subject of the best seller "The Blind Side: The Evolution of a Game" by Michael Lewis, which was made into a major motion picture in 2009
- Oher authored "I Beat The Odds," which was published in Feb. 2011.
- In April 2010, Oher received the Sports Award at the signature event of Big Brothers Big Sisters of New York City, the founding agency for the national movement of Big Brothers Big Sisters of America, for his promotion of the importance of mentoring.

# **CAREER TRANSACTIONS:**

- The native of Memphis, Tenn., was selected by the Baltimore Ravens in the first round (23rd overall) of the 2009 NFL Draft.
- Signed by the Titans as an unrestricted free agent on March 15, 2014.

# **SEASON RECAPS:**

**2013 (16/16 - Baltimore):** Started all 16 games at right tackle, helping Joe Flacco set career highs in attempts (614), completions (362) and passing yards (3,912).

- Against N.Y. Jets (11/24), started at right tackle and helped protect Joe Flacco, allowing him to complete 65.4 percent of his passes (17 of 26) for 273 yards and a TD, including two 60-plus-yard completions.
- At Chicago (11/17), started at right tackle and helped protect Joe Flacco, allowing him to surpass the 20,000-yard career passing mark and helped the Ravens rush for 174 yards and a touchdown.
- At Miami (10/6), started at right tackle, helping the Ravens total 384 yards, including 133 yards and two touchdowns rushing, in the 26-23 victory.
- At Denver (9/5), started at right tackle and helped protect Joe Flacco, who set career highs in passing attempts (62) and completions (34), while throwing for 362 yards (franchise-record 14th-career 300-plus-yard game) and two touchdowns.

**2012 (16/16, 4/4 - Baltimore):** Started all 16 games left tackle and helped the Ravens win the Super Bowl, while scoring the most points (398) in franchise history and gaining the second-most total yards (5,640) in team history (5,723 in 1996), including a career-high 3,817 passing yards by

Joe Flacco. Started all four postseason games at right tackle and helped the Ravens average 410.3 yards per game in four playoff contests, while also protecting Joe Flacco, allowing him to become the second player in NFL history (Joe Montana - 1989) to throw 11 touchdowns and zero interceptions during the playoffs.

- Against Oakland (11/11), started at left tackle and helped the Ravens post a franchise-record 55 points while racking up 419 total yards, including 341 passing, in the 55-20 victory.
- Against N.Y. Giants (12/23), started at left tackle and helped the offense post a season-high 533 yards (224 rushing and 309 passing), the third-highest output in team history, in the 33-14 victory.
- Against San Francisco in Super Bowl XLVII (2/3), started at right tackle in the title victory and blocked for a Ravens' offense that amassed 367 total yards.

**2011** (16/16, 2/2 - Baltimore): Started all 16 games at right tackle and helped pave the way for Ray Rice to score a franchise-record 15 total touchdowns (12 rushing and 3 receiving) and rush for a career-high 1,364 yards, part of 1,996 rushing yards by the Ravens in 2011. Also helped protect Joe Flacco, allowing him to throw for 3,610 yards and 20 touchdowns. Started both playoff games at RT and helped protect Flacco, allowing him to set postseason career highs with 482 yards (36-of-63 passing), four touchdowns and a 96.1 QB rating.

- At St. Louis (9/25), started at right tackle and helped the Ravens produce a franchise-record 553 total yards, including a career-high 389 passing yards and three touchdowns from Joe Flacco.
- At Pittsburgh (11/6), started at right tackle and helped the Ravens gain 356 yards, including a 92-yard game-winning touchdown drive with eight seconds remaining in the 23-20 win.
- At Cleveland (12/4), started at right tackle and helped the Ravens rush for 290 yards (third most in franchise history), including a career-high 204 yards by Ray Rice (fourth most in franchise history), in the 24-10 victory.
- At Cincinnati (1/1), started at right tackle and helped Ray Rice rush for 191 yards and two touchdowns, including a career-long 70-yarder in the 24-16 victory in the season finale.

**2010** (16/16, 2/2 - Baltimore): Started all 16 games at left tackle and helped protect Joe Flacco, allowing him to complete 62.6 percent of his passes (306 of 489) and throw for 3,622 passing yards, and set career highs with 25 touchdowns and a 93.6 quarterback rating. Also helped the Ravens rush for 1,831 yards and 11 touchdowns. Started at left tackle in both playoff games and helped the Ravens produce 516 total yards, including a playoff-record 390 yards in the Wild Card Game at KC (1/9/11).

- Against Denver (10/10), started at left tackle and helped the Ravens rush for 233 yards, four touchdowns, and a franchise-record 17 first downs, in the 31-17 victory.
- At New England (10/17), started at left tackle and helped protect Joe Flacco, allowing him to complete a career-high 77.1 percent of his passes (min. 25 completions) for two touchdowns.
- Against Tampa Bay (11/28), started at left tackle and helped protect Joe Flacco, allowing him time to complete 71 percent of his passes (25 of 35) for 289 yards and two touchdowns.
- Against New Orleans (12/19), started at left tackle and helped pave the way for the Ravens to rush for 208 yards and Ray Rice to produce a career-high 233 yards from scrimmage (153 rushing and 80 receiving) in the 30-24 victory.

2009 (16/16, 2/2 - Baltimore): Started all 16 games, 11 at right tackle and five at left tackle, as a rookie. Earned NFL Rookie of the Month honors

(December) and named to Peter King's *Sports Illustrated* Mid-Season All-Pro Team. Helped the Ravens tie a then-franchise record for points (391 in 2003) and also set a record for most touchdowns scored (47). The Ravens also added a team-record 22 rushing touchdowns. Helped pave the way for the Ravens to rush for 2,200 yards, including 1,339 yards (third-highest total in franchise history) by Ray Rice. Named to the *Sports Illustrated* Midseason All-Pro, *USA Today's* All-Joe Team and NFL Rookie of the Month honors (December, 2009).

- Against Kansas City (9/13), started his first-career NFL game at right tackle and helped set a then-Ravens' franchise record with 501 total yards. Helped pave the way for 198 yards rushing and protected Flacco, allowing him to throw for 307 yards and three touchdowns in the 38-24 win.
- Against Detroit (12/13), started at left tackle and helped the Ravens gain a then-franchise-record 548 total yards, including 230 passing and 308 rushing yards (second-most in franchise history) and a franchise-record five rushing touchdowns.
- At New England (1/10), started his first-career postseason game at right tackle and helped the Ravens rush for a postseason-franchise-record 234 yards and four touchdowns, including a postseason-franchise-record 83-yard touchdown run (second-longest rush in NFL postseason history) by Ray Rice on the first play from scrimmage in the 33-14 victory in the Wild Card Game.

#### **COLLEGE:**

- Four-year starter at Ole Miss who began his career at guard, then moved to left tackle as a sophomore. Ended his career with the third-best active consecutive starting streak (47 games) among SEC players.
- Was a consensus first-team All-American and unanimous first-team All-SEC choice as a senior in 2008, when he won the SEC's Jacobs Blocking Trophy, given to the conference's top offensive lineman. Named team captain and started all 13 games at left tackle, allowing just 2.5 sacks on 340 pass plays, while posting a league-high 15 touchdown-resulting blocks.
- As a junior in 2007, was a consensus first-team All-SEC selection, after starting all 12 games at left tackle. Posted 12 touchdown-resulting blocks and 99 knockdowns/key blocks.
- Started all 12 games as a sophomore in 2006, earning second-team All-SEC honors after moving to left tackle from guard. Posted eight touchdown-resulting blocks (of the Rebels' 20 offensive touchdowns), while allowing just 3.5 sacks. Helped BenJarvus Green-Ellis become the third 1,000-yard runner in Ole Miss history and record four 100-yard rushing games.
- In 2005, earned first-team Freshman All-American by Rivals.com and *The Sporting News*, and he earned third-team honors from College Football News. Also earned first-team Freshman All-SEC accolades by the league's coaches and *The Sporting News*. Saw action in all 11 games, starting 10 at guard and netting six touchdown-resulting blocks.

# **PERSONAL:**

- Attended Briarcrest Christian (Memphis, Tenn.), earning USA Today and EA Sports All-American honors.
- Was a member of the 2005 Tennessee Athletic Coaches Association All-Star team, which was chosen to compete against the Kentucky prep All-Stars. Also competed in the US Army All-American Bowl and was named to Rivals.com's All-American Bowl All-Time Team.
- Selected by Tom Lemming/ESPN as the nation's top offensive tackle and was named to the SuperPrep All-American team, as he was ranked No. 24 among offensive linemen.
- Also earned two letters in track and basketball. Averaged 22 points and 10 rebounds a game, earning All-State honors by helping lead the basketball team to a 27-6 record, winning the district championship as a senior. Was also a state runner-up in the discus as a senior.
- Annually co-hosts the Goodwill Gridiron Halloween Party, a fundraiser with proceeds benefitting Goodwill Industries of the Chesapeake. More than 15 players attend, with the event generating over \$100,000 each year. Goodwill provides career development, employment and related social services to assist people with special needs to enjoy the dignity and benefits of work and a better quality of life.
- Named to *USA Today*'s All-Joe Team (players who are critical to their team, but don't receive Pro Bowl nods) in 2009.
- Was the subject of the best seller "The Blind Side: The Evolution of a Game" by Michael Lewis, which was made into a major motion picture in 2009.

- Authored "I Beat The Odds," which was published in Feb. 2011.
- Born Michael Jerome Oher on May 28, 1986 in Memphis, Tenn.

# **MICHAEL OHER'S NFL STATISTICS**

REGU	LAR SEASON			
Year	Team	GP	GS	
2009	Baltimore	16	16	
2010	Baltimore	16	16	
2011	Baltimore	16	16	
2012	Baltimore	16	16	
2013	Baltimore	16	16	
NFI T	otals	80	80	

# **POSTSEASON**

Year	Team	GP	GS	
2009	Baltimore	2	2	
2010	Baltimore	2	2	
2011	Baltimore	2	2	
2012	Baltimore	4	4	
NFL T	otals	10	10	

#### **Starts Breakdown:**

2009 - RT 11, LT 5 (Playoffs RT 2); 2010 - LT 16 (Playoffs LT 2); 2011 - RT 16 (Playoffs RT 2); 2012 - LT 16 (Playoffs RT 4); 2013 - RT 16

# **Additional Career Statistics**

Fumble Recoveries - 1 (2010), 1 (2012) Receptions - 1 for -8 yards (2009)





# **ERIC OLSEN**

GUARD/CENTER • 6'3" • 305 lbs • COLLEGE: NOTRE DAME ACQUIRED: UNRESTRICTED FREE AGENT (PIT) - 2014 NFL EXP. (NFL/TITANS): 3/1 • HOMETOWN: STATEN ISLAND, N.Y. GAMES PLAYED/GAMES STARTED: 17/4 (PLAYOFFS: 0/0)



PRO: A third-year offensive lineman with experience at all three interior positions, Olsen was signed by the Titans on April 3, 2014 to provide depth along the offensive front. The 6-foot-3-inch, 305-pounder spent his first full season with the Saints in 2012, appearing in all 16 games with four starts as an extra blocker. The Notre Dame standout spent part of the 2011 season on the Washington Redskins practice squad before joining the Saints active roster for the postseason. Olsen was drafted by the Denver Broncos in the sixth round, where he made the active roster and saw action in one contest as a rookie.

#### **TITANS TIDBITS:**

- Olsen's father, Andy Olsen, was a New York City firefighter. Just three days before the 9/11 attacks, his father was promoted to Lieutenant. Therefore he was in officer training on Sept. 11, and not with Ladder 80, his firehouse at the time. When his father finally arrived at the World Trade Center site, both towers had already collapsed. A few days later, when he was digging through the rubble, his father found a truck from his firehouse buried and destroyed. None of the firefighters in that particular unit survived.
- In memory of all the victims of 9/11, Olsen has a tattoo of the World Trade Center in New York on his left arm.

# **CAREER TRANSACTIONS:**

- The native of Staten Island, N.Y., was selected by the Denver Broncos in the sixth round (183rd overall) of the 2010 NFL Draft.
- Waived by the Broncos on Sept. 3, 2011 and signed to the Washington Redskins' practice squad two days later.
- Signed to the New Orleans Saints' active roster from the Redskins' practice squad on Jan. 4, 2012.
- Waived by the Saints on Sept. 9, 2013.
- Signed by the Pittsburgh Steelers as a free agent on Dec. 1, 2013.
- Signed by the Titans as an unrestricted free agent on April 3, 2014.

# **SEASON RECAPS:**

**2013 (0/0 - Pittsburgh):** Signed by the Steelers as a free agent on Dec. 1, 2013 after spending training camp with the Saints. Dressed but did not play in Pittsburgh's final four games.

**2012 (16/4 - New Orleans):** Appeared in all 16 games in his first season with the Saints, seeing action on special teams, as an extra blocker and at multiple spots on the offensive line. Started four contests as a blocking tight end.

- At Atlanta (11/29), recorded first career start and saw action on offense and special teams.
- At N.Y. Giants (12/9), started his second consecutive contest while participating on special teams and along the offensive line.

**2011 (0/0 - Washington; 0/0, 0/0 - New Orleans):** Spent the entire regular season on the Washington practice squad after going to training camp with Denver. Signed to the Saints active roster for the postseason, where he was inactive for both contests.

**2010 (1/0 - Denver):** Appeared in one contest as a reserve during his rookie campaign. Was inactive for 15 games.

• Against Seattle (9/19), made his NFL debut as a reserve offensive lineman.

# **COLLEGE:**

- Played 44 games at Notre Dame from 2006-09, starting his final 31 contests, seeing time at all three interior positions.
- Received third-team All-America honors from *The Sporting News* and was named the Guardian of the Year (Notre Dame's top offensive lineman) as a senior in 2009 while playing the center position for the first time.
- Was penalized just once during his final 1,731 plays and allowed only four quarterback sacks in his last two years.
- Earned a bachelor's degree in industrial design at Notre Dame.

#### **PERSONAL:**

- Named the 2005 Gatorade Player of the Year in New York following his senior season at Brooklyn Poly (Brooklyn, N.Y.) Prep, where he played left tackle and did not allow a sack in his career.
- As a defensive end, he recorded 53 tackles, eight sacks and forced three fumbles.
- Competed on Poly Prep's lacrosse team, setting an NYC record with 55 goals as a junior while leading the school to a league title. He then broke his own NYC record by posting 65 goals as a senior while winning the city championship.
- Olsen has one brother, Drew, who played safety at Gettysburg College.
- Born Eric Olsen on June 16, 1988 in Staten Island, N.Y.

# **ERIC OLSEN'S NFL STATISTICS**

#### **REGULAR SEASON** Year Team **GP** GS 2010 Denver 0 1 2011 **New Orleans** 0 0 2012 **New Orleans** 16 4 2013 Pittsburgh 0 0 **NFL Totals** 17

### **POSTSEASON**

Year	Team	GP	GS	
2011	New Orleans	0	0	
NFL T	otals	0	0	

# Starts Breakdown:

2012 - TE 4





# MICAH PELLERIN

DEFENSIVE BACK • 6'0" • 192 lbs • COLLEGE: HAMPTON ACQUIRED: WAIVERS (DAL) - 2013 • NFL EXP. (NFL/TITANS): 2/2 HOMETOWN: NEW ORLEANS, LA.

GAMES PLAYED/GAMES STARTED: 5/0 (PLAYOFFS: 0/0)



PRO: The Titans claimed Micah Pellerin off waivers on Nov. 22, 2013 to provide depth in the secondary and on special teams coverage units. The 6-foot, 192-pounder arrived in Tennessee after spending time with the Indianapolis Colts, Green Bay Packers and Dallas Cowboys.

# **TITANS TIDBITS:**

- Pellerin spent his childhood in Metairie, La., before his family moved to Mississippi following Hurricane Katrina.
- His younger brother, Jared Pellerin, is an up-and-coming hip-hop artist who performs under the name Pell.

# **CAREER TRANSACTIONS:**

- The Metairie, La., native was originally signed by the Indianapolis Colts as a rookie free agent on April 30, 2012.
- Released by the Colts on May 31, 2012.
- Claimed by the Green Bay Packers off waivers on June 1, 2012.
- · Released by the Packers on Aug. 24, 2012.
- Signed by the Dallas Cowboys to their practice squad on Dec. 11, 2012.
- Re-signed by the Cowboys on Dec. 31, 2012.
- Released by the Cowboys on Aug. 31, 2013 and signed to the team's practice squad a day later.
- Signed by the Cowboys to their active roster from the practice squad on Nov. 2, 2013.
- Released by the Cowboys on Nov. 21, 2013.
- · Claimed off waivers by the Titans on Nov. 22, 2013.

# **SEASON RECAPS:**

**2013** (2/0 - Dallas; 3/0 - Tennessee): Saw action as a reserve in three games with the Titans and collected a special teams tackle. Was inactive for three games in Tennessee. Prior to being claimed off waivers by the Titans, played in two games as a reserve with the Cowboys and collected a tackle and a pass defensed.

- At New Orleans (11/10), saw action as a reserve at safety and collected a tackle and a pass defensed.
- At Indianapolis (12/1), made his Titans debut on special teams coverage units
- At Jacksonville (12/22), played as a reserve on special teams coverage units and tallied a tackle.
- Against Houston (12/29), saw action as a reserve on special teams.

### **COLLEGE:**

- A four-year letterman in college, spent his final three seasons at Hampton after starting his collegiate career at Southern Mississippi.
- Played in 44 games with 28 starts and earned first-team All-Mid-Eastern Conference honors as senior after leading the conference with 19 pass

breakups and tying for second with four interceptions.

- Also as a senior, started 11 games and tallied a career-best 51 tackles, with a career-high 4.5 for losses. Let the FCS in total passes defensed.
- Started 10 of the 11 games he played as a junior and had 41 tackles, two interceptions and a conference-best 16 deflections (fourth in FCS).
- Played in 11 games with seven starts as a sophomore in his first season at Hampton and notched 32 tackles, two for losses, an interception, eight pass breakups, one fumble and a fumble recovery.
- As a redshirt freshman at Southern Miss, played in 11 games and had five tackles, a forced fumble and a fumble recovery.
- Earned his degree in finance from Hampton.

#### **PERSONAL:**

- Was an All-District selection at St. Joseph Catholic (Madison, Miss.) High School, playing wide receiver, running back and defensive back.
- Caught 24 passes for 513 yards and six touchdowns, rushed for 281 yards and five scores on 26 carries. Made 56 tackles with five interceptions as a senior.
- Also lettered four years in track and field, winning the district championship in the triple jump, long jump and 400 meters.
- Attended Country Day (Metairie, La.) High School his first two years of high school before his family moved to Mississippi following Hurricane Katrina.
- Was All-State in band, playing the flute.
- List of favorites: (movie) "City of God"; (TV show) "Mad Men"; (actor) Denzel Washington; (music artist) Pell; (video game) FIFA; (school subject) math; (book) "The Alchemist"; (food) jambalaya; and (favorite sports team other than the Titans) Real Madrid.
- Born Micah Paul Pellerin on Nov. 23, 1988 in Metairie, La.

	-)-		
MICAIL		-EMIN 3 N	FL STATISTICS

REGU	LAR SEASO	N		TAC	KLES						INT	ERCE	PTIO	NS		FUN	/BLES	S	
Year	Team	GP	GS	Tot	Solo	Asst	Sk	Yds	QBP	TFL	No	Yds	Lg	TD	PD	FF	FR	Yds	SpT
2013	DAL/TEN	5	0	1	1	0	0.0	0.0	0	0	0	0	Ō	0	1	0	0	0	1
NFL T	otals	5	0	1	1	0	0.0	0.0	0	0	0	0	0	0	1	0	0	0	1

# **Single-Game Highs**

Tackles - 1 at New Orleans (11/10/13)

Passes Defensed - 1 at New Orleans (11/10/13)





# SHAUN PHILLIPS

LINEBACKER • 6'3" • 255 lbs • COLLEGE: PURDUE ACQUIRED: UNRESTRICTED FREE AGENT - 2014 (DEN) NFL EXP. (NFL/TITANS): 11/1 • HOMETOWN: WILLINGBORO, N.J. GAMES PLAYED/GAMES STARTED: 152/120 (PLAYOFFS: 11/10)



**PRO BOWLS** 



PRO: The Titans signed Shaun Phillips as an unrestricted free agent to provide veteran leadership to the linebacker corps. The 6-foot-3-inch, 255-pounder has versatility having played both defensive end and outside linebacker during his career. The 11-year veteran is a dynamic pass rusher that has amassed 79.5 career sacks, the majority of which have come from the outside linebacker spot. Phillips played his first nine seasons with the San Diego Chargers before leading the Denver Broncos with 10 sacks in his first year with the club in 2013.

#### **CAREER HIGHLIGHTS:**

- Phillips has totaled at least seven sacks in eight of his first 10 seasons.
   Since he entered the league in 2004, his 79.5 career sacks rank ninth in the NFL.
- Phillips played in all 16 games for the Broncos in 2013 and led the team with 10 sacks in his first season.
- In 2010, Phillips earned his first career Pro Bowl selection after starting all 16 games for the Chargers and topping the double-digit mark in sacks (11.0) for the second time in his career. He was voted as the Chargers' Defensive Player of the Year for the league's top-ranked unit.
- Phillips led the NFL with a career-best seven forced fumbles in 2009 while leading San Diego to its fourth consecutive AFC West title.
- Entering 2014, Phillips has missed a total of just eight games in his first 10 campaigns and started all 16 regular-season contests in four of the last seven seasons.

## TITANS TIDBITS:

Phillips was a tight end in high school and actually accepted a scholarship
offer to attend Purdue University in part due to his desire to catch passes
from quarterback Drew Brees. Once on campus, Phillips moved over to
defense and finished as the school's all-time leader with 33.5 career sacks.

# **CAREER TRANSACTIONS:**

- The Willingboro, N.J., native was originally selected by the San Diego Chargers in the fourth round (98th overall) of the 2004 NFL Draft.
- Signed by the Denver Broncos as an unrestricted free agent on April 29, 2013.
- Signed by the Titans as an unrestricted free agent on March 28, 2014.

# **SEASON RECAPS:**

**2013 (16/12, 3/3 - Denver):** Played all 16 games with 12 starts and led the team with 10 sacks in his first season with the Broncos. Totaled 36 tackles to go with one interception, 13 quarterback hits, five pass breakups and two forced fumbles. Started all three postseason games, finishing with eight tackles and two sacks.

- Against Baltimore (9/5), recorded a game-high 2.5 sacks, including a strip-sack. His 2.5 sacks set a record by a player in his Broncos' debut in Denver's season-opening win.
- Against Philadelphia (9/29), sacked Michael Vick in Denver's Week 4 win.
- At Dallas (10/6), sacked Tony Romo twice in Denver's Week 5 win.
- At Indianapolis (10/20), sacked Andrew Luck and finished with two quarterback hits
- Against Washington (10/27), intercepted a pass from Kirk Cousins.
- At San Diego (11/10), sacked Philip Rivers for a 10-yard loss in his first game against his former team.
- Against Kansas City (11/17), tied for the club lead with 10 tackles, while adding 1.5 sacks, two tackles for a loss, two quarterback hits and two pass breakups
- Against San Diego (1/12), sacked Philip Rivers twice in the Divisional Round.

**2012 (16/16 - San Diego):** Started all 16 games for the fourth time in his career and led the team with 9.5 sacks for 62.5 yards in addition to 47 tackles, two passes defensed, two forced fumbles and three fumble recoveries.

- Against Kansas City (11/1), recovered a fumble in the end zone for the third defensive touchdown of his career.
- At Denver (11/18), sacked quarterback Peyton Manning in the end zone to mark his first career safety.
- At N.Y. Jets (12/23), posted 2.5 sacks to move past Gary Johnson into second place on the Chargers' all-time sack list.

**2011 (12/12 - San Diego):** Started all 12 games played and collected 37 tackles, 3.5 sacks for 27.5 yards, two interceptions and six passes defensed. Inactive in four games with a foot injury.

 Against Minnesota (9/11), recorded his fifth career interception on the Chargers' first defensive play of the season.

**2010 (16/16 - San Diego):** Started all 16 games for the third consecutive season and earned his first career Pro Bowl selection after totaling 68 tackles, 11 sacks for 71 yards, one interception, seven passes defensed and one fumble recovery. Voted as the Chargers' Defensive Player of the Year for the league's top-ranked unit.

 Against Arizona (10/3), named AFC Defensive Player of the Week after totaling a career-high four sacks and returning an interception 31 yards for a touchdown.

**2009** (16/16, 1/1 - San Diego): Started all 16 regular season games and tallied 71 tackles, seven sacks for 45 yards, four passes defensed and an NFL-high/career-best seven forced fumbles. Led the team with his seven sacks and tied for the team lead with 16 quarterback hits to earn Chargers co-Defensive Player of the Year honors.

- At Tennessee (12/25), notched his NFL-leading seventh forced fumble.
- Against N.Y. Jets (1/17), contributed six solo tackles in AFC Divisional Playoff Game.

**2008 (16/16, 2/2 - San Diego):** Started all 16 regular season games for the first time in his career and totaled a personal-best 88 tackles to go along with 7.5 sacks for yards, four passes defensed, one forced fumble and one fumble recovery. Opened both postseason contests and made six tackles.

• Named Chargers Defensive Player of the Month for December after totaling 15 tackles, 3.5 sacks for 15 yards, two passes defensed and one forced fumble in four games.

**2007 (15/15, 3/3 - San Diego):** Started all 15 regular season games played and recorded 87 tackles, 8.5 sacks for 56.5 yards, two interceptions, five passes defensed and three forced fumbles. Named to the *USA Today* All-Joe Team. Started all three playoff games and totaled 24 tackles, one pass defensed and one fumble recovery.

- Against Detroit (12/16), registered his first NFL touchdown with an 18-yard interception return for a score.
- At Indianapolis (1/13), made a late fourth-quarter pass breakup on third down in AFC Divisional Playoff Game to prevent a potential game-winning touchdown drive.

**2006 (14/14, 1/1 - San Diego):** Started all 14 games played and contributed 63 tackles, a career-high 11.5 sacks for 67.5 yards, eight passes defensed, four forced fumbles and two fumble recoveries. Named to the *USA Today* All-Joe Team in addition to being voted a second alternate for the Pro Bowl.

Inactive for two weeks with a calf injury.

- At Denver (11/19), recorded a game-clinching strip-sack of quarterback Jake Plummer on the last play of the game to preserve a 35-27 Chargers win.
- Against New England (1/14), totaled three tackles, including a strip-sack of quarterback Tom Brady in San Diego's AFC Divisional Playoff Game.

**2005** (15/3 - San Diego): Played 15 games with three starts and totaled 20 defensive tackles, seven sacks for 49 yards, two passes defensed, three forced fumbles and one fumble recovery. Added 15 special teams stops to tie for third on the team. Was inactive for one game against N.Y. Giants (9/25).

• At N.Y. Jets (11/6), recorded two sacks and another tackle for a loss.

**2004** (16/0, 1/0 - San Diego): Played as a reserve in all 16 regular season games and recorded 18 tackles, four sacks for 23 yards, one interception, three passes defensed and two fumble recoveries. Made nine tackles on special-teams units.

• Against N.Y. Jets (1/8), shared a nine-yard sack and added a special teams stop in an AFC Wild Card Game.

# **COLLEGE:**

- Finished his collegiate career as Purdue University's all-time leader in sacks (33.5) in addition to collecting 231 tackles, 60.5 tackles for a loss and nine forced fumbles.
- Named a second-team All-America selection and Big Ten Conference Defensive Player of the Year by *College Football News* and a unanimous first-team all-conference pick following his senior campaign.

- Tabbed as an honorable mention All-Big Ten selection in each of his first three seasons for the Boilermakers.
- Graduated with a degree in restaurant, hotel and institutional management from Purdue in May 2003.

- Was an all-state and all-city selection in football at Willingboro (N.J.) High School. Played in the New York-New Jersey Governor's Bowl as a senior.
- · Also lettered in basketball and track in high school.
- Has served as a fundraiser and spokesperson for the After-School All-Stars, a non-profit organization that designs after-school programs for inner-city youth.
- Works with Popchips and the global charity Free Wheelchair Mission, a faith-based foundation that helps provide wheelchairs for children in thirdworld countries.
- Participated in a Wall Street internship at the New York Stock Exchange in 2010 as well as the NFL's Business Management and Entrepreneurial Program at the Kellogg School of Management at Northwestern University in 2006.
- Born Shaun Jamal Phillips on May 13, 1981 in Philadelphia, Pa.

										S	HA	U	N	P	Н	IL	L	IP\$	' GA	ME	-B	<b>Y-</b> (	GA	M													
2004 San	Diego (	Charge	ers																1 2006 Sa	n Diego (	harn	ors															
Date	Opp		P/S	Tot S	olo A	sst	Sk	- Yds	QBP	TFL	Int-	Yds -	TD	PD I	FF I	FR - Y	/ds	TaS	Date	Opp			Tot 9	Solo As	st :	Sk -	Yds	QBP	TFL	Int-	Yds -	TD I	D F	F FI	R - Yd	s Sn	Т
Sept 12	@ Hou		р	2	2	0	1.0	0.0	NA	NA	0	0	0	0	0	0	0	NA	Sept 11	@ Oak	W	S	5	4		2.0	10.0	NA	NA	0	0	0				_	0
Sept 19	NYJ	L	p	0	0	0	0.0	0.0	NA	NA	0	0	0	0	0	0	0	NA	Sept 17	Ten	W	S	6	4	2 (	0.0	0.0	NA	NA	0	0	0	1	0	0	0	0
Sept 26	@Den	L	р	0	0	0	0.0	0.0	NA	NA	0	0	0	1	0	0	0	NA	Oct 1	@ Bal	L	S	7	6	1 1	1.0	3.0	NA	NA	0	0	0	0	1	1	0	0
Oct 3	Ten	W	p	2	1	1	1.0	12.0	NA	NA	0	0	0	0	0	0	0	NA	Oct 8	Pit	W	S	5	4	1 1	1.0	0.0	NA	NA	0	0	0	0	0	0	0	0
Oct 10	Jax	W	р	0	0	0	0.0	0.0	NA	NA	0	0	0	0	0	0	0	NA	Oct 15	@ SF	W	S	5	5	0 2	2.0	14.0	NA	NA	0	0	0	1	1	0	0	0
Oct 17	@Atl	L	p	0	0	0	0.0	0.0	NA	NA	0	0	0	0	0	0	0	NA	Oct 22	@ KC	L	S	0	0	0 (	0.0	0.0	NA	NA	0	0	0	0	0	0	0	0
Oct 24	@Car	W	p	4	3	1	1.0	8.0	NA	NA	0	0	0	0	0	0	0	NA	Oct 29	StL	W	IA															
Oct 31	Oak	W	p	3	2	1	0.0	0.0	NA	NA	0	0	0	0	0	1	0	NA	Nov 5	Cle	W	IA															
Nov 7	NO	W	p	1	1	0	0.0	0.0	NA	NA	0	0	0	0	0	0	0	NA	Nov 12	@ Cin	W	S	5	4	1 1	1.0	11.0	NA	NA	0	0	0	0	1	1	0	0
Nov 21	@ Oak	W	p	0	0	0	0.0	0.0	NA	NA	0	0	0	0	0	0	0	NA	Nov 19	@ Den	W	S	4	3	1 1	1.0	14.0	NA	NA	0	0	0	0	1	0	0	0
Nov 28	@KC	W	р	0	0	0	0.0	0.0	NA	NA	0	0	0	0	0	0	0	NA	Nov 26	Oak	W	S	7	5	2 1	1.5	7.5	NA	NA	0	0	0	1	0	0	0	0
Dec 5	Den	W	p	1	1	0	0.0	0.0	NA	NA	1	0	0	2	0	0	0	NA	Dec 3	@ Buf	W	S	6	4	2 1	1.0	2.0	NA	NA	0	0	0	0	0	0	0	0
Dec 12	TB	W	p	1	1	0	0.0	0.0	NA	NA	0	0	0	0	0	1	0	NA	Dec 10	Den	W	S	5	4	1 (	0.0	0.0	NA	NA	0	0	0	0	0	0	0	0
Dec 19	@ Cle	W	р	2	2	0	1.0	3.0	NA	NA	0	0	0	0	0	0	0	NA	Dec 17	KC	W	S	1	1	0 1	1.0	6.0	NA	NA	0	0	0	2	0	0	0	0
Dec 26	@Ind	L	p	1	0	1	0.0	0.0	NA	NA	0	0	0	0	0	0	0	NA	Dec 24	@ Sea	W	S	5		3 (	0.0	0.0	NA	NA	0	0	0	0	0	0	0	0
Jan 2	KC	W	р	11	11	0	0.0	0.0	NA	NA	0	0	0	0	0	0	0	NA	Dec 31	Ari	W	S	2			0.0	0.0	NA	NA	0	0	0	_	-	-	0	0
Totals		12-4	16/0	18	14	4	4.0	23.0	NA	NA	1	0	0	3	0	2	0	9	Totals		14-2	14/14	63	48 1	5 11	1.5	67.5	NA	NA	0	0	0	8	4	2	0	0
Playoffs																			Playoffs																		
Jan 8 Totals	NYJ	0-1	р <b>1/0</b>	1	0	1	0.5 <b>0.5</b>	4.5 <b>4.5</b>	NA NA	NA NA	1	0 <b>0</b>	0	0	0	0		NA NA	Jan 14 Totals	NE	L 0-1	S 1/1	3 3			1.0	4.0	NA NA	NA	0 <b>0</b>	0 <b>0</b>	0 <b>0</b>	_				0 0
2005 San Date	Diego (		ers P/S	Tot S	olo A	sst	Sk	- Yds	QBP	TFL	Int-	Yds -	TD	PD I	FF I	FR - Y	/ds	SnT		n Diego (	Charg		·	- Solo As:		1.0 Sk -	4.0 Yds	QBP	NA TFL	Int-					R - Yd	s Sn	т
	Dal	L	D	3	2	1	1.0	10.0	NA	NA	0	0	0	0	0	0		NA	Sept 9	Chi	W	S	3			1.0	6.0	NA.	NA	0	0	0					0
Sept 18	@ Den		D	2	2	0	0.0	0.0	NA	NA	0	0	0	0	0	0		NA	Sept 16	@ NE	Ľ	S	5		- '	0.0	0.0	NA	NA	0	0	0	•	-	•	•	0
	NYG	W	ΙÁ																Sept 23	@ GB	Ĺ	S	6	5	•	1.5	3.5	NA	NA	0	0	0			-	-	0
Oct 2	@ NE	W	р	0	0	0	0.0	0.0	NA	NA	0	0	0	1	1	0	0	NA	Sept 30	KC	Ĺ	S	5	3		1.0	12.0	NA	NA	0	0	0	0	1	0	-	0
Oct 10	Pit	L	D	1	1	0	0.0	0.0	NA	NA	0	0	0	0	0	0	0	NA	Oct 7	@ Den	W	S	6	•		0.0	0.0	NA	NA	0	0	0	0	0	•	•	0
Oct 16	@Oak	W	p	0	0	0	0.0	0.0	NA	NA	0	0	0	0	0	0	0	NA	Oct 14	Oak	W	S	11	-		2.0	14.0	NA	NA	0	0	0	0	-	-		0
Oct 23	@ Phi	L	p	0	0	0	0.0	0.0	NA	NA	0	0	0	0	0	0	0	NA	Oct 28	Hou	W	S	2	1		0.0	0.0	NA	NA	0	0	0	1	0	0	0	0
Oct 30	KC	W	Ś	2	1	1	0.0	0.0	NA	NA	0	0	0	0	0	1	0	NA	Nov 4	@ Min	Ĺ	IA	_	•			0.0			Ů	·	·		•	•		•
Nov 6	@NYJ	W	S	5	5	0	2.0	16.0	NA	NA	0	0	0	0	0	0	0	NA	Nov 11	Ind	W	S	5	4	1 (	0.0	0.0	NA	NA	1	18	0	1	0	0	0	0
Nov 20	Buf	W	S	3	3	0	1.0	6.0	NA	NA	0	0	0	0	1	0	0	NA	Nov 18	@ Jax	L	S	10	10		0.0	0.0	NA	NA	0	0	0	0	0	0		0
Nov 27	@ Was	W	р	1	1	0	1.0	0.0	NA	NA	0	0	0	0	0	0	0	NA	Nov 25	Bal	W	S	6	5	1 (	).5	5.0	NA	NA	0	0	0	0	0	0	0	0
Dec 4	Oak	W	p	0	0	0	0.0	0.0	NA	NA	0	0	0	1	0	0	0	NA	Dec 2	@ KC	W	S	10	6	4 1	1.5	9.0	NA	NA	0	0	0	1	1	0	0	0
Dec 11	Mia	L	p	1	1	0	0.0	0.0	NA	NA	0	0	0	0	0	0	0	NA	Dec 9	@ Ten	W	S	7	4	3 (	0.0	0.0	NA	NA	0	0	0	0	0	0	0	0
Dec 18	@Ind	W	p	1	1	0	0.0	0.0	NA	NA	0	0	0	0	0	0	0	NA	Dec 16	Det	W	S	0	0	0 0	0.0	0.0	NA	NA	1	18	1	1	0	0	0	0
Dec 24	@ KC	L	р	0	0	0	0.0	0.0	NA	NA	0	0	0	0	0	0	0	NA	Dec 24	Den	W	S	8	6	2 1	1.0	7.0	NA	NA	0	0	0	0	0	0	0	0
	Den	L	р	1	1	0	1.0	11.0	NA	NA	0	0	0	0	1	0	0	NA	Dec 30	@ Oak	W	S	3	1	2 (	0.0	0.0	NA	NA	0	0	0	0	0	0	0	0
Dec 31	DOIL				18	2	7.0	49.0	NA	NA	0	0	0	2	3	1	0	15	Totals Playoffs		11-5	15/15	87	62 2	5 8	3.5	56.5	NA	NA	2	36	1	5	3	0	0	0
Dec 31 Totals	DOII	12-4	15/3	20	10	-																															
	DOII	12-4	15/3	20	10	-													Jan 6	Ten	W	S	11	10	1 (	0.0	0.0	NA	NA	0	0	0	0	0	1	0	0
	DOII	12-4	15/3	20	10	-															W	S S	11 6			0.0	0.0 0/0	NA NA	NA NA	0	0	0	•	-	-		0
	Dell	12-4	15/3	20	10	-													Jan 6	Ten				3	3 (					-	0 0 0	•	1	0	0	0	

SHAUN PHILLIPS' G	AME-BY-GAME CONT.
2008 San Diego Chargers	2011 San Diego Chargers
Date   Opp   W/L   P/S   Tot Solo Asst   Sk - Yds   QBP   TFL   Int- Yds -TD   PD   FF   FR - Yds   SpT	Date   Opp   W/L   P/S   Tot Solo Asst   Sk - Yds   QBP   TFL   Int - Yds - TD   PD   FF   FR - Yds   SpT
Nov 16         @ Pit         L         S         8         4         4         0.5         4.0         NA         NA         0	Nov 20         © Chi         L         IA           Nov 27         Den         L         S         3         3         0         0.0         0.0         NA         NA         0         0         0         1         0
Jan 3 Ind W S 1 1 0 0.0 0.0 NA NA 0 0 0 0 0 0 0	2012 San Diego Chargers
Jan 11	Date         Opp         W/L         P/S         Tot Solo Asst         Sk         -Yds         QBP         TFL         Int-Yds -TD         PD         FF         FR-Yds         SpT           Sept 10         @ Oak         W         S         2         2         0         2.5         17.5         NA         NA         0
Dec 25 @ Ten W S	2013 Denver Broncos Date Opp W/L P/S Tot Solo Asst Sk - Yds QBP TFL Int - Yds -TD PD FF FR - Yds SpT
Totals	Sept 5   Bal

				•	SHA	UN	'HIL	.LII*\	5' NL	-L S	IAIL	SIII	CS						
REGU	LAR SEASON	1		TAC	KLES						INT	ERCE	PTIO	NS		FUN	IBLE:	S	
Year	Team	GP	GS	Tot	Solo	Asst	Sk	Yds	QBP	TFL	No	Yds	Lg	TD	PD	FF	FR	Yds	SpT
2004	San Diego	16	0	18	14	4	4.0	23.0	NA	NA	1	0	-	0	3	0	2	0	9
2005	San Diego	15	3	20	18	2	7.0	49.0	NA	NA	0	0	-	0	2	3	1	0	15
2006	San Diego	14	14	63	48	15	11.5	67.5	NA	NA	0	0	-	0	8	4	2	0	0
2007	San Diego	15	15	87	62	25	8.5	56.5	NA	NA	2	36	18t	1	5	3	0	0	0
2008	San Diego	16	16	79	55	24	7.5	38.5	NA	NA	0	0	-	0	4	1	1	0	0
2009	San Diego	16	16	71	56	15	7.0	45.0	NA	NA	0	0	-	0	4	7	0	0	0
2010	San Diego	16	16	68	51	17	11.0	71.0	NA	NA	1	31	31t	1	7	0	1	0	0
2011	San Diego	12	12	37	30	7	3.5	27.5	NA	NA	2	0	0	0	6	0	0	0	0
2012	San Diego	16	16	47	20	27	9.5	62.5	NA	NA	0	0	-	0	2	2	3	0	0
2013	Denver	16	12	36	29	7	10.0	77.5	NA	NA	1	3	3	0	5	2	0	0	0
NFL T	otals	152	120	526	383	143	79.5	518.0	NA	NA	7	70	31t	2	46	22	10	0	24

PLAYO	DFFS			TAC	KLES						INT	ERCE	PTIO	NS		FUN	<b>IBLE</b>	S	
Year	Team	GP	GS	Tot	Solo	Asst	Sk	Yds	QBP	TFL	No	Yds	Lg	TD	PD	FF	FR	Yds	SpT
2004	San Diego	1	0	1	0	1	0.5	4.5	NA	NA	0	0	-	0	0	0	0	0	1
2006	San Diego	1	1	3	2	1	1.0	4.0	NA	NA	0	0	-	0	0	0	0	0	0
2007	San Diego	3	3	24	16	8	0.0	0.0	NA	NA	0	0	-	0	1	0	1	0	0
2008	San Diego	2	2	6	3	3	0.0	0.0	NA	NA	0	0	-	0	0	0	0	0	0
2009	San Diego	1	1	6	6	0	0.0	0.0	NA	NA	0	0	-	0	0	0	0	0	0
2013	Denver	3	3	8	5	3	2.0	10.0	NA	NA	0	0	-	0	0	0	0	0	0
Playof	f Totals	11	10	48	32	16	3.5	18.5	NA	NA	0	0	-	0	1	0	1	0	1

# Single-Game Highs

Tackles - 11 vs. Oakland (10/14/07)

Sacks - 4.0 vs. Arizona (10/3/10)

Interceptions - 1 (Seven times, last vs. Washington 10/27/13)

Forced Fumbles - 2 at N.Y. Giants (11/8/09)

Fumble Recoveries - 1 (10 times, last at N.Y. Jets 12/23/12)

Passes Defensed - 2 (Seven times, last vs. Kansas City

11/17/13)

# **Playoff Single-Game Highs**

Tackles - 11 vs. Tennessee (1/6/08)

Sacks - 2 vs. San Diego (1/12/14)

Fumble Recoveries - 1 vs. Tennessee (1/6/08)

Passes Defensed - 1 at Indianapolis (1/13/08)

# **Additional Statistics**

Touchdowns - 3 (31-yard interception return vs. Arizona, 10/3/10; 18-yard interception return vs. Detroit 12/16/07; fumble recovery in end zone vs. Kansas City, 11/1/12)

Safety - 1 (at Denver, 11/18/12)



# ROPATI PITOITUA

DEFENSIVE END • 6'8" • 298 lbs • COLLEGE: WASHINGTON STATE ACQUIRED: UNRESTRICTED FREE AGENT (KC) - 2013
NFL EXP. (NFL/TITANS): 5/2 • HOMETOWN: LAKEWOOD, WASH.
GAMES PLAYED/GAMES STARTED: 53/23 (PLAYOFFS: 0/0)



PRO: Early during the 2013 offseason, the Titans signed Ropati Pitoitua (pronounced roe-POT-ee pee-TOE-uh-too-ah) as an unrestricted free agent to add experience and size to the defensive end rotation. He played in all 16 games with 13 starts in his first campaign in Tennessee. Pitoitua's 6-foot-8, 298-pound frame makes him an ideal run-stopping end in the team's base defense. The former Washington State Cougar joined the New York Jets in 2008 and appeared in 22 total games through the 2011 season. In 2012, he signed with the Kansas City Chiefs and played in 15 games with 10 starts in his only campaign with the club.

#### **CAREER HIGHLIGHTS:**

- In his first season in Tennessee, Pitoitua played in all 16 games for the first time in his career with a career-high 13 starts. He led the team's defensive linemen with 91 tackles and added four sacks, both career highs.
- In 2012, Pitoitua joined the Kansas City Chiefs and set then-career highs in virtually every category, including games (15), starts (10) and sacks (two).
- Pitoitua notched his first multi-sack game against San Diego on Sept. 30, 2012, dropping Philip Rivers on two occasions.
- In four seasons with the New York Jets (2008-11), saw action in 22 games with 22 tackles, three tackles for loss and one sack.

# **TITANS TIDBITS:**

Pitoitua was born in Samoa. He came to the United States in 1995.

## **CAREER TRANSACTIONS:**

- The Samoa native was originally signed by the New York Jets as a rookie free agent on May 2, 2008.
- Released by Jets on Sept. 2, 2008 and added to the Jets practice squad the following day.
- Released from the practice squad by the Jets on Dec. 17, 2008.
- Signed with Jets as a free agent on Dec. 30, 2008.
- Released by Jets on May 2, 2011.
- Signed with the Kansas City Chiefs on May 8, 2012.
- Signed by the Titans as an unrestricted free agent on March 25, 2013.

#### **SEASON RECAPS:**

2013 (16/13 - Tennessee): Played in all 16 games with 13 starts at defensive end in his first season with the Titans. Led the defensive line and ranked fifth on the squad with 91 tackles. Tied for third on the team with a career-high four sacks. Registered two quarterback pressures, two tackles for loss and four passes defensed. Tied for the team lead in tackles once (vs. SF). Led or tied for the team lead in sacks three times (vs. NYJ, vs. KC, at SEA). Led or tied for the team lead in quarterback pressures twice (at SEA, at DEN). Tied a career-high with two sacks against N.Y. Jets (9/29/13). Had the most tackles by a Titans defensive end since Jason Babin had 93 total stops in 2010.

- At Pittsburgh (9/8), started at defensive end in his Titans debut and tallied five tackles. Teamed with Moise Fokou to stuff Isaac Redman for no gain on a rush off left tackle in the first quarter.
- Against N.Y. Jets (9/29), posted six tackles and tied a career-high with two sacks. Dropped Geno Smith for an eight-yard sack in the first quarter.
   Flew threw the middle and sacked Smith for a 14-yard loss to the Jets' oneyard line midway through the third quarter.
- Against Kansas City (10/6), recorded six tackles, including a sack.
   Teamed with George Wilson to stuff Jamaal Charles for no gain on a short pass in the third quarter. Dropped Alex Smith for a four-yard sack late in the fourth quarter.
- At Seattle (10/13), tallied six tackles, including a sack and a quarterback

pressure. Combined with Lavar Edwards to stuff Marshawn Lynch for a two-yard loss on a rush off left guard in the second quarter. Sacked Russell Wilson for a four-yard loss in the final stanza.

- Against San Francisco (10/20), tied for the team lead and set career high with nine tackles.
- At St. Louis (11/3), tied a career high by posting nine tackles for second consecutive week.
- At Oakland (11/24), started at defensive end and posted eight tackles and a career-high two passes defensed. Batted down a pass intended for Rod Streater on the opening play from scrimmage. Knocked down another pass intended for Streater at the line of scrimmage in the second quarter.
- At Jacksonville (12/22), accumulated six tackles, including a stop for loss, and a pass defensed. Batted down a third-and-three pass intended for Ace Sanders in the second quarter. Stuffed Maurice Jones-Drew for a five-yard loss on a rush off left end in the third stanza. Halted a potential Jaguars' scoring drive by stonewalling Jones-Drew for a one-yard loss on fourth-and-one with less than six minutes remaining in the game.

**2012 (15/10 - Kansas City):** In his first season with the Chiefs, set career highs in games (15), starts (10), tackles (51), tackles for loss (five), sacks (two), forced fumbles (one) and quarterback pressures (four).

- Against San Diego (9/30), recorded six tackles, two tackles for loss, a career-high two sacks and two quarterback pressures. Dropped quarterback Philip Rivers for losses of six yards and four yards.
- At Cleveland (12/9), established a career high with nine total tackles, including a tackle for loss.

**2011 (14/0 - N.Y. Jets):** Played in 14 games, establishing career-highs with 19 tackles (11 solo), three tackles for loss and one sack.

- At Baltimore (10/2), recorded a season-high four tackles, including a tackle for loss.
- At New England (10/9), registered his first career sack.

**2010 (0/0 - N.Y. Jets):** Spent the entire season on injured reserve with an Achilles injury suffered in the preseason.

**2009 (8/0 - N.Y. Jets):** Played in eight games, registering three tackles (two solo). Was inactive for eight contests in the regular season and all three postseason games.

- At Houston (9/13), made his NFL debut.
- Against Carolina (11/29), recorded his first NFL tackle.

**2008 (0/0 - N.Y. Jets):** Spent the first 15 weeks on the practice squad before being placed on the practice squad injured list on Dec. 16.

# **COLLEGE:**

- Played in 36 games (25 starts) at Washington State, amassing 116 tackles (58 solo), 19.0 tackles for loss (-83.0 yards), 8.5 sacks (-59.0 yards), two forced fumbles, one fumble recovery and two passes defensed.
- As a senior (2007), started all 12 games, collecting 42 tackles (20 solo), five quarterback pressures and one pass defensed. Earned the Leon Bender Award as well as Defensive Lineman of the Year recognition.
- As a junior (2006), started nine games and recorded 37 tackles (16 solo), a career-best 7.5 tackles for loss (-24.0 yards), 2.5 sacks (-12.0 yards) and four quarterback pressures.
- As a sophomore (2005), played in seven games, registering 13 tackles (six solo), 1.0 sack (-5.0 yards) and one forced fumble.
- As a freshman (2004), saw action in eight games (four starts), registering 24 tackles (16 solo), 5.5 tackles for loss (-44.0 yards), a career-high 5.0

sacks (-42.0 yards), one forced fumble, one fumble recovery and one pass defensed. Named to  $\it The Sporting News Pac-10 All-Freshman Team.$ 

· Majored in humanities.

# **PERSONAL**:

- Played at Clover Park (Lakewood, Wash.) High School for the first time as a junior.
- Named the Seamount League Defensive Player of the Year award as a senior in 2002.
- Born Ropati Pitoitua on April 6, 1985 in American Samoa.

										RO	P	<b>A</b> 1		P	I	0	П	JA <sup>3</sup>	S G	AME	- E	3 <b>Y</b> -	G/	M	Ξ												
2009 Ne	w York J	ets																	2012 K	nsas City	Chie	fs															
Date	Opp	W/L	P/S	Tot S	Solo	Asst	Sk	- Yds	QBP	TFL	Int-	Yds	-TD	PD	FF	FR-	Yds	SpT	Date	Opp	W/L	P/S	Tot S	olo As	st	Sk	- Yds	QBP	TFL	Int-	Yds -	-TD	PD	FF	FR -	Yds S	SpT
Sept 13	@ Hou	W	D	0	0	0	0.0	0.0	0	0	0	0	0	0	0	0	0	0	Sept 9	Atl	L	D	1	1	0	0.0	0.0	0	0	0	0	0	0	0	0	0	0
Sept 20	NE	W	'					lr	active										Sept 16	@ Buf	L	D	3	1	2	0.0	0.0	0	0	0	0	0	0	0	0	0	0
Sept 27	Ten	W							active										Sept 23		W	D	1	1	0	0.0	0.0	1	0	0	0	0	0	0	0	0	0
Oct 4	@ NO	ï							active										Sept 30	SD	ï	Ś	6	6	0	2.0	10.0	2	2	0	0	0	0	0	0	0	0
Oct 12	@ Mia	ī							active										Oct 7	Bal	ī	•	Ů	·	•			active	-	•	•	٠	٠	•	•	•	ŭ
Oct 18	Buf	ī	n	0	0	0	0.0	0.0	0	0	0	0	0	0	0	0	0	0	Oct 14	@ TB	ī	S	2	1	1	0.0	0.0	0	1	0	0	0	0	0	0	0	0
Oct 25	@ Oak	w	D	0	0	0	0.0	0.0	0	0	0	0	0	0	0	0	0	0	Oct 28	Oak	ī	S	3	2	1	0.0	0.0	1	0	0	0	0	1	0	0	0	0
Nov 1	Mia	Ľ	D	0	0	0	0.0	0.0	0	٥	٥	0	٥	٥	0	0	0	0	Nov 1	@ SD	ī	n	1	2	2	0.0	0.0	0	0	0	٥	٥	0	٥	٥	0	0
Nov 15	Jax	Ĺ	p D	0	0	0	0.0	0.0	0	0	0	0	0	0	0	0	0	0	Nov 12	@ Pit	ī	S	5	1	4	0.0	0.0	0	0	0	0	0	0	٥	0	0	0
Nov 22	@ NE	Ĺ	Р	U	U	U	0.0		active	U	U	U	U	U	U	U	U	U	Nov 12	Cin	ī	S	2	2	0	0.0	0.0	٥	0	0	٥	٥	0	٥	٥	0	0
Nov 22	Car	W	n	4	4	0	0.0	0.0	naciive 0	0	0	0	0	0	0	0	0	0	Nov 25	Den	L	5	4	4	0	0.0	0.0	0	1	0	0	0	0	٥	0	0	0
Dec 3	@ Buf	W	þ	- 1	- 1	U	0.0		nactive	U	U	U	U	U	U	U	U	U	Dec 2	Car	W	р S	1	0	0	0.0	0.0	0	1	0	0	0	0	0	0	0	0
	@ TB	W																		@ Cle	VV	S	Q	7	2			0	0	0	0	0	0	0	0	0	0
Dec 13	-		_				0.0		active	^	0	^	٥	٥	٥	0		0	Dec 9	@ Oak	L	S	9	1	-	0.0	0.0	0	1	0	0	0	0	0	0	0	0
Dec 20	Atl	L	p	2	1	1	0.0	0.0	0	0	0	0	0	0	0	0	0	0	Dec 16		L	•	4	4	0	0.0	0.0	0	0	0	0	0	0	0	0	0	
Dec 27	@ Ind	W							active										Dec 23	Ind	L	S	4	4	0	0.0	0.0	0	0	0	0	0	0	1	0	0	0
Jan 3 Totals	Cin	W 9-7	р <b>8/0</b>	3	<u>0</u>	<u>0</u>	0.0	0.0	0	0	0	0	0	0	0	0	0	0	Dec 30 Totals	@ Den	L	15/10	51	32	2 19	0.0 <b>2.0</b>	0.0 <b>10.0</b>	0 4	0	0	0	0	0 1	0	0	0	0
2011 Ne	Vl- 1	oto																																			
			P/S	Tot 9	Solo	Δeet	Sk	- Yds	ORP	TFI	Int.	Vde	-TD	PD	FF	FR.	Vds.	SnT		nnessee			Tot S	nin As	et	Sk	• Vds	ORP	TFI	Int.	Yds .	.TD	PD	FF	FR.	Vds 9	nT.
Date	Орр	W/L		Tot S	Solo 1			- Yds	QBP	TFL	Int-	Yds ∩	-TD	<b>PD</b>		FR-	Yds		Date	Орр	W/L	P/S	Tot S	olo As				-,	TFL 0	Int-	Yds ∙	-TD	<b>PD</b>	<b>FF</b>	FR-	Yds S	_
Date Sept 11	<b>Opp</b> Dal	W/L W	р	1	1	0	0.0	0.0	<b>QBP</b> 0	<b>TFL</b> 0	<b>Int-</b>	0	- <b>TD</b>	<b>PD</b>	0	0	0	0	Date Sept 8	Opp @ Pit		<b>P/S</b>	Tot S	olo As	2	0.0	0.0	0	<b>TFL</b> 0	<b>Int</b> -	Yds	- <b>TD</b>	<b>PD</b>	0	0	0	0
Date Sept 11 Sept 18	Opp Dal Jax	W/L	p p	Tot 5	<b>Solo</b> 1 0		0.0	0.0	0	<b>TFL</b> 0 0	0 0	<b>Yds</b> 0 0	- <b>TD</b> 0 0	<b>PD</b> 0 0			0	0	Date Sept 8 Sept 15	Opp @ Pit @ Hou	W/L W L	P/S S p	Tot S	3		0.0	0.0	0	<b>TFL</b> 0 0	0 0	<b>Yds</b> 0 0	- <b>TD</b> 0 0	<b>PD</b> 0 0	<b>FF</b> 0 0	<b>FR</b> - 0	0	0
Date Sept 11 Sept 18 Sept 25	Opp Dal Jax @ Oak	W/L W W L	p p p	1	1 0 1	0	0.0 0.0 0.0	0.0 0.0 0.0	0 0	<b>TFL</b> 0 0 1	0 0 0	0 0	- <b>TD</b> 0 0 0	<b>PD</b> 0 0 0	0 0 0	0 0 0	0 0	0 0	Date Sept 8 Sept 15 Sept 22	Opp @ Pit @ Hou SD	W/L W L W	P/S S p S	Tot S 5 6 4	3 1 3	2 5 1	0.0 0.0 0.0	0.0 0.0 0.0	0 0	<b>TFL</b> 0 0 0	0 0 0	9 0 0 0 0 0 0 0 0 0 0 0 0 0 0 0 0 0 0 0	- <b>TD</b> 0 0 0	<b>PD</b> 0 0 0	0	0	0	0 0 0
Date Sept 11 Sept 18 Sept 25 Oct 2	Opp Dal Jax @ Oak @ Bal	W/L W W L L	p p p	1	1	0	0.0 0.0 0.0 0.0	0.0 0.0 0.0 0.0	0 0 0	<b>TFL</b> 0 0 1 1	0 0 0 0	0	-TD 0 0 0	<b>PD</b> 0 0 0 0	0 0 0	0 0 0	0 0 0	0 0 0 0	Date Sept 8 Sept 15 Sept 22 Sept 29	Opp  @ Pit @ Hou SD NYJ	W/L W L	P/S S p S S	Tot S 5 6 4 6	3 1 3 3	2 5 1 3	0.0 0.0 0.0 2.0	0.0 0.0 0.0 22.0	0	0 0 0 0	0 0 0 0	9 0 0 0 0 0 0 0 0 0 0 0 0 0 0 0 0 0 0 0	0 0 0 0	<b>PD</b> 0 0 0 0	0	0	0	0 0 0 0
Date Sept 11 Sept 18 Sept 25 Oct 2 Oct 9	Opp Dal Jax @ Oak @ Bal @ NE	W/L W U L L	p p p	1	1 0 1	0	0.0 0.0 0.0	0.0 0.0 0.0 0.0 6.0	0 0 0 0 0	<b>TFL</b> 0 0 1 1 0	0 0 0 0 0	0 0	-TD 0 0 0 0	PD 0 0 0 0 0 0 0 0	0 0 0	0 0 0	0 0	0 0	Date Sept 8 Sept 15 Sept 22 Sept 29 Oct 6	Opp  @ Pit @ Hou SD NYJ KC	W/L W L W	P/S S p S	Tot S 5 6 4 6 6	3 1 3 3 2	2 5 1 3 4	0.0 0.0 0.0 2.0 1.0	0.0 0.0 0.0 22.0 4.0	0 0	<b>TFL</b> 0 0 0 0 0	0 0 0 0 0	Yds 0 0 0 0 0 0 0 0 0 0 0 0 0 0 0 0 0 0 0	0 0 0 0	PD 0 0 0 0 0 0 0 0	0	0	0	0 0 0 0
Date Sept 11 Sept 18 Sept 25 Oct 2 Oct 9 Oct 17	Opp Dal Jax @ Oak @ Bal @ NE Mia	W/L W W L L L	p p p p	1	1 0 1	0 0 1 1	0.0 0.0 0.0 0.0 1.0	0.0 0.0 0.0 0.0 6.0	0 0 0	TFL 0 0 1 1 0	0 0 0 0 0	0 0	-TD 0 0 0 0	PD 0 0 0 0 0 0 0 0 0	0 0 0	0 0 0	0 0 0	0 0 0 0	Date Sept 8 Sept 15 Sept 22 Sept 29 Oct 6 Oct 13	Opp  @ Pit @ Hou SD NYJ KC @ Sea	W/L W L W	P/S S p S S	5 6 4 6 6	3 1 3 3 2 3	2 5 1 3	0.0 0.0 0.0 2.0 1.0	0.0 0.0 0.0 22.0 4.0 4.0	0 0 0 0 0	0 0 0 0 0	0 0 0 0 0	9 0 0 0 0 0 0 0 0 0 0 0 0 0 0 0 0 0 0 0	-TD 0 0 0 0 0 0 0	PD 0 0 0 0 0 0 0 0	0	0	0	0 0 0 0 0
Date Sept 11 Sept 18 Sept 25 Oct 2 Oct 9 Oct 17 Oct 23	Opp Dal Jax @ Oak @ Bal @ NE Mia SD	W/L W L L L W	p p p p	1	1 0 1	0	0.0 0.0 0.0 0.0 1.0	0.0 0.0 0.0 0.0 6.0 Ir	0 0 0 0 0 0 active	TFL 0 0 1 1 1 0 0 0 0 5 5	0 0 0 0 0	0 0	-TD 0 0 0 0 0 0 0	PD 0 0 0 0 0 0 0 0 0 0 0 0 0 0 0 0 0 0 0	0 0 0	0 0 0	0 0 0 0 0	0 0 0 0 0	Date Sept 8 Sept 15 Sept 22 Sept 29 Oct 6 Oct 13 Oct 20	Opp  @ Pit @ Hou SD NYJ KC @ Sea SF	W/L W W W L L	P/S S p S S	Tot S 5 6 4 6 6 9	3 1 3 3 2 3 2	2 5 1 3 4 3 7	0.0 0.0 0.0 2.0 1.0 1.0	0.0 0.0 0.0 22.0 4.0 4.0 0.0	0 0 0 0 0 0	TFL 0 0 0 0 0 0 0 0 0 0 0 0 0 0 0 0 0 0 0	0 0 0 0 0 0	Yds 0 0 0 0 0 0 0 0 0 0 0 0 0 0 0 0 0 0 0	-TD 0 0 0 0 0 0	PD 0 0 0 0 0 0 0 0 0 0 0 0 0 0 0 0 0 0 0	0	0	0	0 0 0 0 0 0
Date Sept 11 Sept 18 Sept 25 Oct 2 Oct 9 Oct 17 Oct 23 Nov 6	Opp Dal Jax @ Oak @ Bal @ NE Mia SD @ Buf	W/L W W L L L	p p p p	1	1 0 1	0 0 1 1	0.0 0.0 0.0 0.0 1.0	0.0 0.0 0.0 0.0 6.0 Ir 0.0	0 0 0 0 0 0 nactive 0	0 0 1 1 0 0 0 0 5	0 0 0 0 0	0 0	-TD 0 0 0 0 0 0 0 0	PD 0 0 0 0 0 0 0 0 0 0 0 0 0 0 0 0 0 0 0	0 0 0	0 0 0 0 0	0 0 0	0 0 0 0 0	Date Sept 8 Sept 15 Sept 22 Sept 29 Oct 6 Oct 13 Oct 20 Nov 3	Opp  @ Pit @ Hou SD NYJ KC @ Sea SF @ StL	W/L W L W	P/S S P S S S S S S S	5 6 4 6 6	3 1 3 3 2 3 2 3	2 5 1 3 4	0.0 0.0 0.0 2.0 1.0 1.0 0.0	0.0 0.0 0.0 22.0 4.0 4.0 0.0	0 0 0 0 0	TFL 0 0 0 0 0 0 0 0 0 0 0 0 0 0 0 0 0 0 0	0 0 0 0 0 0	Yds - 0 0 0 0 0 0 0 0 0 0 0 0 0 0 0 0 0 0	-TD 0 0 0 0 0 0	PD 0 0 0 0 0 0 0 0 0 0 0 0 0 0 0 0 0 0 0	0	0	0	0 0 0 0 0 0
Date Sept 11 Sept 18 Sept 25 Oct 2 Oct 9 Oct 17 Oct 23 Nov 6 Nov 13	Opp Dal Jax @ Oak @ Bal @ NE Mia SD @ Buf NE	W/L W L L L W	p p p p p	1 0 2 4 2 1 1 2	1 0 1 3 1	0 0 1 1 1 0 1	0.0 0.0 0.0 0.0 1.0 0.0 0.0 0.0	0.0 0.0 0.0 0.0 6.0 Ir 0.0 0.0	0 0 0 0 0 0 nactive 0	0 0 1 1 0 0 0.5 0 0	0 0 0 0 0	0 0	-TD 0 0 0 0 0 0 0 0 0 0	PD 0 0 0 0 0 0 0 0 0 0 0 0 0 0 0 0 0 0 0	0 0 0	0 0 0	0 0 0 0 0	0 0 0 0 0	Date Sept 8 Sept 15 Sept 22 Sept 29 Oct 6 Oct 13 Oct 20 Nov 3 Nov 10	Opp  @ Pit @ Hou SD NYJ KC @ Sea SF @ StL Jax	W/L W W W L L	P/S S P S S S S S P P	5 6 4 6 6	3 1 3 3 2 3 2 3 4	2 5 1 3 4 3 7 6	0.0 0.0 0.0 2.0 1.0 1.0 0.0 0.0	0.0 0.0 0.0 22.0 4.0 4.0 0.0 0.0	0 0 0 0 0 0 1 0 0	TFL 0 0 0 0 0 0 0 0 0 0 0 0 0 0 0 0 0 0 0	0 0 0 0 0 0 0	Yds - 0 0 0 0 0 0 0 0 0 0 0 0 0 0 0 0 0 0	-TD 0 0 0 0 0 0 0 0 0 0 0	PD 0 0 0 0 0 0 0 0 1 1 0 0 0 0 0 0 0 0 0	0	0	0	0 0 0 0 0 0 0
Date Sept 11 Sept 18 Sept 25 Oct 2 Oct 9 Oct 17 Oct 23 Nov 6 Nov 13 Nov 17	Opp Dal Jax @ Oak @ Bal @ NE Mia SD @ Buf NE @ Den	W/L W W L L W W W L	P P P P P	1 0 2 4 2 1 1 2 2	1 0 1 3 1 1 0 1 2	0 0 1 1 1 0 1 1 0	0.0 0.0 0.0 0.0 1.0 0.0 0.0 0.0 0.0	0.0 0.0 0.0 0.0 6.0 Ir 0.0 0.0	0 0 0 0 0 0 nactive 0	0 0 1 1 0 0 0.5 0	0 0 0 0 0 0	0 0	-TD 0 0 0 0 0 0 0 0 0 0 0 0 0 0 0 0 0 0 0	PD 0 0 0 0 0 0 0 0 0 0 0 0 0 0 0 0 0 0 0	0 0 0	0 0 0 0 0	0 0 0 0 0	0 0 0 0 0 0	Date Sept 8 Sept 15 Sept 22 Sept 29 Oct 6 Oct 13 Oct 20 Nov 3 Nov 10 Nov 14	Opp @ Pit @ Hou SD NYJ KC @ Sea SF @ StL Jax Ind	W/L W W L L L L L	P/S S P S S S S S S S S S S S S S S S S	5 6 4 6 6	3 1 3 3 2 3 2 3 4 6	2 5 1 3 4 3 7 6 1 0	0.0 0.0 0.0 2.0 1.0 1.0 0.0 0.0 0.0	0.0 0.0 0.0 22.0 4.0 4.0 0.0 0.0 0.0	0 0 0 0 0 1 0 0 0	TFL 0 0 0 0 0 0 0 0	0 0 0 0 0 0 0 0	Yds - 0 0 0 0 0 0 0 0 0 0 0 0 0 0 0 0 0 0	-TD 0 0 0 0 0 0 0 0 0 0 0 0 0 0 0 0 0 0 0	PD 0 0 0 0 0 0 0 1 0 0 0 0 0 0 0 0 0 0 0	0	0	0	0 0 0 0 0 0 0 0
Sept 11 Sept 18 Sept 25 Oct 2 Oct 9 Oct 17 Oct 23 Nov 6 Nov 13 Nov 17 Nov 27	Opp Dal Jax @ Oak @ Bal @ NE Mia SD @ Buf NE @ Den Buf	W/L W W L L W W W L L W	p p p p p	1 0 2 4 2 1 1 2	1 0 1 3 1 1 0 1 2 0	0 0 1 1 1 0 1	0.0 0.0 0.0 0.0 1.0 0.0 0.0 0.0 0.0	0.0 0.0 0.0 0.0 6.0 Ir 0.0 0.0 0.0	0 0 0 0 0 0 nactive 0 0	TFL 0 0 1 1 0 0 0.5 0 0 0.5	0 0 0 0 0 0	0 0	-TD 0 0 0 0 0 0 0 0 0 0 0 0 0 0 0 0 0 0 0	PD 0 0 0 0 0 0 0 0 0 0 0 0 0 0 0 0 0 0 0	0 0 0	0 0 0 0 0 0	0 0 0 0 0	0 0 0 0 0 0	Date Sept 8 Sept 15 Sept 22 Sept 29 Oct 6 Oct 13 Oct 20 Nov 3 Nov 10 Nov 14 Nov 24	Opp  @ Pit @ Hou SD NYJ KC @ Sea SF @ StL Jax Ind @ Oak	W/L W W W L L	P/S S P S S S S S S S S S S S S S S S S	5 6 4 6 6	3 1 3 3 2 3 2 3 4 6 2	2 5 1 3 4 3 7 6	0.0 0.0 0.0 2.0 1.0 1.0 0.0 0.0 0.0 0.0	0.0 0.0 0.0 22.0 4.0 4.0 0.0 0.0 0.0 0.0	0 0 0 0 0 0 1 0 0	TFL 0 0 0 0 0 0 0 0 0 0 0 0 0 0 0 0 0 0 0	0 0 0 0 0 0 0 0 0	9 Yds - 0 0 0 0 0 0 0 0 0 0 0 0 0 0 0 0 0 0	-TD 0 0 0 0 0 0 0 0 0 0 0 0 0 0 0 0 0 0 0	PD 0 0 0 0 0 0 0 1 0 2 2 0 0	0	0	0	0 0 0 0 0 0 0 0
Date Sept 11 Sept 18 Sept 25 Oct 2 Oct 9 Oct 17 Oct 23 Nov 6 Nov 13 Nov 17 Nov 27 Dec 4	Opp Dal Jax @ Oak @ Bal @ NE Mia SD @ Buf NE @ Den Buf @ Was	W/L W W L L W W W W W W W W W	P P P P P	1 0 2 4 2 1 1 2 2	1 0 1 3 1 1 0 1 2	0 0 1 1 1 1 0 1 1 0 2	0.0 0.0 0.0 0.0 1.0 0.0 0.0 0.0 0.0 0.0	0.0 0.0 0.0 0.0 6.0 Ir 0.0 0.0 0.0 0.0	0 0 0 0 0 0 nactive 0 0	TFL 0 0 1 1 0 0 0.5 0 0.5 0 0.5 0	0 0 0 0 0 0	0 0 0 0 0 0	-TD 0 0 0 0 0 0 0 0 0 0 0 0 0 0 0 0 0 0 0	PD 0 0 0 0 0 0 0 0 0 0 0 0 0 0 0 0 0 0 0	0 0 0 0 0 0	0 0 0 0 0 0 0	0 0 0 0 0	0 0 0 0 0 0	Date Sept 8 Sept 15 Sept 22 Sept 29 Oct 6 Oct 13 Oct 20 Nov 3 Nov 10 Nov 14 Nov 24 Dec 1	Opp  @ Pit @ Hou SD NYJ KC @ Sea SF @ StL Jax Ind @ Oak @ Ind	W/L W W L L L L L	P/S S P S S S S S S S S S S S S S S S S	5 6 4 6 6	3 1 3 3 2 3 2 3 4 6 2 3	2 5 1 3 4 3 7 6 1 0 6 1	0.0 0.0 0.0 2.0 1.0 1.0 0.0 0.0 0.0 0.0 0.0	0.0 0.0 0.0 22.0 4.0 4.0 0.0 0.0 0.0 0.0 0.0	0 0 0 0 0 1 0 0 0	TFL 0 0 0 0 0 0 0 0 0 0 0 0 0 0 1	0 0 0 0 0 0 0 0 0 0	9 Yds - 0 0 0 0 0 0 0 0 0 0 0 0 0 0 0 0 0 0	-TD 0 0 0 0 0 0 0 0 0 0 0 0 0 0 0 0 0 0 0	PD 0 0 0 0 0 0 0 0 1 0 2 0	0	0	0	0 0 0 0 0 0 0 0 0
Date Sept 11 Sept 18 Sept 25 Oct 2 Oct 9 Oct 17 Oct 23 Nov 6 Nov 13 Nov 17 Nov 27 Dec 4 Dec 11	Opp Dal Jax @ Oak @ Bal @ NE Mia SD @ Buf NE @ Den Buf @ Was KC	W/L W W L L W W W L L W W W V W W W W	P P P P P P	1 0 2 4 2 1 1 2 2 2 2 1	1 0 1 3 1 1 0 1 2 0 0	0 0 1 1 1 1 0 1 1 0 2 1 0	0.0 0.0 0.0 1.0 0.0 0.0 0.0 0.0 0.0 0.0	0.0 0.0 0.0 6.0 Ir 0.0 0.0 0.0 0.0 0.0	0 0 0 0 0 0 nactive 0 0 0	0 0 1 1 0 0 0.5 0 0 0.5 0	0 0 0 0 0 0	0 0 0 0 0 0 0 0	0 0 0 0 0 0 0	0 0 0 0 0 0 0	0 0 0 0 0 0 0 0	0 0 0 0 0 0 0 0	0 0 0 0 0 0	0 0 0 0 0 0	Date Sept 8 Sept 15 Sept 22 Sept 29 Oct 6 Oct 13 Oct 20 Nov 3 Nov 10 Nov 14 Nov 24 Dec 1 Dec 8	Opp  @ Pit @ Hou SD NYJ KC @ Sea SF @ StL Jax Ind @ Oak @ Ind @ Den	W/L W W L L L L L	P/S S P S S S S S P S S S P P	5 6 4 6 6 6 9 9 5 6 8 4 4	3 1 3 3 2 3 2 3 4 6 2 3 2	2 5 1 3 4 3 7 6 1 0 6 1 2	0.0 0.0 0.0 2.0 1.0 1.0 0.0 0.0 0.0 0.0 0.0	0.0 0.0 0.0 22.0 4.0 4.0 0.0 0.0 0.0 0.0 0.0	0 0 0 0 0 0 1 0 0 0 0 0	TFL 0 0 0 0 0 0 0 0 0 0 0 0 0 0 0 1 0	0 0 0 0 0 0 0 0 0 0 0	9 Yds - 0 0 0 0 0 0 0 0 0 0 0 0 0 0 0 0 0 0	-TD 0 0 0 0 0 0 0 0 0 0 0 0 0 0 0 0 0 0 0	PD 0 0 0 0 0 0 0 1 0 2 0 0 0	0	0	0 0 0 0 0 0 0 0	0 0 0 0 0 0 0 0 0 0
Date Sept 11 Sept 18 Sept 25 Oct 2 Oct 9 Oct 17 Oct 23 Nov 6 Nov 13 Nov 17 Nov 27 Dec 4	Opp Dal Jax @ Oak @ Bal @ NE Mia SD @ Buf NE @ Den Buf @ Was KC @ Phi	W/L W W L L W W W W W W W W W	P P P P P P P	1 0 2 4 2 1 1 2 2	1 0 1 3 1 1 0 1 2 0	0 0 1 1 1 1 0 1 1 0 2	0.0 0.0 0.0 0.0 1.0 0.0 0.0 0.0 0.0 0.0	0.0 0.0 0.0 0.0 6.0 Ir 0.0 0.0 0.0 0.0	0 0 0 0 0 0 nactive 0 0	0 0 1 1 0 0 0.5 0 0 0.5	0 0 0 0 0 0	0 0 0 0 0 0	-TD 0 0 0 0 0 0 0 0 0 0 0 0 0 0 0 0 0 0 0	PD 0 0 0 0 0 0 0 0 0 0 0 0 0 0 0 0 0 0 0	0 0 0 0 0 0	0 0 0 0 0 0 0	0 0 0 0 0 0	0 0 0 0 0 0	Date Sept 8 Sept 15 Sept 22 Sept 29 Oct 6 Oct 13 Oct 20 Nov 3 Nov 10 Nov 14 Nov 24 Dec 1 Dec 8 Dec 15	© Ppt @ Pit @ Hou SD NYJ KC @ Sea SF @ StL Jax Ind @ Oak @ Ind @ Den Ari	W/L W W L L L L L	P/S S P S S S S S S S S S S S S S S S S	5 6 4 6 6	3 1 3 3 2 3 2 3 4 6 2 3	2 5 1 3 4 3 7 6 1 0 6 1	0.0 0.0 0.0 2.0 1.0 1.0 0.0 0.0 0.0 0.0 0.0	0.0 0.0 0.0 22.0 4.0 4.0 0.0 0.0 0.0 0.0 0.0	0 0 0 0 0 1 0 0 0	TFL 0 0 0 0 0 0 0 0 0 0 0 0 0 1 0 0 0 0 0	0 0 0 0 0 0 0 0 0 0 0 0 0 0 0 0 0 0 0	Yds - 0 0 0 0 0 0 0 0 0 0 0 0 0 0 0 0 0 0	-TD 0 0 0 0 0 0 0 0 0 0 0 0 0 0 0 0 0 0 0	PD 0 0 0 0 0 0 0 0 0 0 0 0 0 0 0 0 0 0 0	0	0	0	0 0 0 0 0 0 0 0 0
Date Sept 11 Sept 18 Sept 25 Oct 2 Oct 9 Oct 17 Oct 23 Nov 6 Nov 13 Nov 17 Nov 27 Dec 4 Dec 11	Opp Dal Jax @ Oak @ Bal @ NE Mia SD @ Buf NE @ Den Buf @ Was KC @ Phi NYG	W/L W W L L W W W L L W W W V W W W W	P P P P P P P	1 0 2 4 2 1 1 2 2 2 2 1	1 0 1 3 1 1 0 1 2 0 0	0 0 1 1 1 1 0 1 1 0 2 1 0	0.0 0.0 0.0 1.0 0.0 0.0 0.0 0.0 0.0 0.0	0.0 0.0 0.0 6.0 Ir 0.0 0.0 0.0 0.0 0.0	0 0 0 0 0 0 nactive 0 0 0	0 0 1 1 0 0 0.5 0 0 0.5 0	0 0 0 0 0 0	0 0 0 0 0 0 0 0	0 0 0 0 0 0 0	0 0 0 0 0 0 0	0 0 0 0 0 0 0 0	0 0 0 0 0 0 0 0	0 0 0 0 0 0 0	0 0 0 0 0 0	Date Sept 8 Sept 15 Sept 22 Sept 29 Oct 6 Oct 13 Oct 20 Nov 3 Nov 10 Nov 14 Nov 24 Dec 1 Dec 8	© Ppt @ Pit @ Hou SD NYJ KC @ Sea SF @ StL Jax Ind @ Oak @ Ind @ Den Ari @ Jax	W/L W U W U U U W U U U W U U U W U U W U U W U U W U U W U W U W	P/S S P S S S P S S S S S S S S S S S S	5 6 4 6 6 6 9 9 5 6 8 4 4	3 1 3 3 2 3 2 3 4 6 2 3 2	2 5 1 3 4 3 7 6 1 0 6 1 2	0.0 0.0 0.0 2.0 1.0 1.0 0.0 0.0 0.0 0.0 0.0	0.0 0.0 0.0 22.0 4.0 4.0 0.0 0.0 0.0 0.0 0.0	0 0 0 0 0 0 1 0 0 0 0 0	TFL 0 0 0 0 0 0 0 0 0 0 0 0 0 0 0 1 0 0 0 1 1	Int- 0 0 0 0 0 0 0 0 0 0 0 0 0 0 0 0 0 0 0	Yds - 0 0 0 0 0 0 0 0 0 0 0 0 0 0 0 0 0 0	-TD 0 0 0 0 0 0 0 0 0 0 0 0 0 0 0 0 0 0 0	PD 0 0 0 0 0 0 0 0 0 2 0 0 0 1	0	0	0 0 0 0 0 0 0 0	0 0 0 0 0 0 0 0 0 0
Date Sept 11 Sept 18 Sept 25 Oct 2 Oct 9 Oct 17 Oct 23 Nov 6 Nov 13 Nov 17 Nov 27 Dec 4 Dec 11 Dec 18	Opp Dal Jax @ Oak @ Bal @ NE Mia SD @ Buf NE @ Den Buf @ Was KC @ Phi	W/L W W L L W W W L L W W W V W W W W	P P P P P P P	1 0 2 4 2 1 1 2 2 2 2 1	1 0 1 3 1 1 0 1 2 0 0	0 0 1 1 1 1 0 1 1 0 2 1 0	0.0 0.0 0.0 1.0 0.0 0.0 0.0 0.0 0.0 0.0	0.0 0.0 0.0 6.0 Ir 0.0 0.0 0.0 0.0 0.0	0 0 0 0 0 0 0 active 0 0 0	0 0 1 1 0 0 0.5 0 0 0.5 0	0 0 0 0 0 0	0 0 0 0 0 0 0 0	0 0 0 0 0 0 0	0 0 0 0 0 0 0	0 0 0 0 0 0 0 0	0 0 0 0 0 0 0 0	0 0 0 0 0 0 0	0 0 0 0 0 0	Date Sept 8 Sept 15 Sept 22 Sept 29 Oct 6 Oct 13 Oct 20 Nov 3 Nov 10 Nov 14 Nov 24 Dec 1 Dec 8 Dec 15	© Ppt @ Pit @ Hou SD NYJ KC @ Sea SF @ StL Jax Ind @ Oak @ Ind @ Den Ari	\( \begin{align*} \text{W/L} \\ \text{W} \\ \text{U} \\ \text{U} \\ \text{U} \\ \text{U} \\ \text{U} \\ \text{U} \\ \text{L} \\ \text{U} \\ \text{L} \\ \text{U} \\ \text{L} \\ \text{L} \\ \text{U} \\ \text{L} \	P/S S P S S S P S S S P S S S P S S	5 6 4 6 6 6 9 9 5 6 8 4 4	3 1 3 2 3 2 3 4 6 2 3 2 3 2	2 5 1 3 4 3 7 6 1 0 6 1 2 3	0.0 0.0 0.0 2.0 1.0 1.0 0.0 0.0 0.0 0.0 0.0 0.0	0.0 0.0 0.0 22.0 4.0 4.0 0.0 0.0 0.0 0.0 0.0 0.0	0 0 0 0 0 1 0 0 0 0 0 0	TFL 0 0 0 0 0 0 0 0 0 0 0 0 0 0 0 0 0 1 0 0 0 1 0	Int- 0 0 0 0 0 0 0 0 0 0 0 0 0 0 0 0 0 0 0	Yds - 0 0 0 0 0 0 0 0 0 0 0 0 0 0 0 0 0 0	-TD 0 0 0 0 0 0 0 0 0 0 0 0 0 0 0 0 0 0 0	PD 0 0 0 0 0 0 0 0 0 0 0 0 0 0 0 0 0 0 0	0	0 0 0 0 0 0 0 0 0 0 0	0 0 0 0 0 0 0 0 0 0	0 0 0 0 0 0 0 0 0 0
Date Sept 11 Sept 18 Sept 25 Oct 2 Oct 9 Oct 17 Oct 23 Nov 6 Nov 13 Nov 17 Nov 27 Dec 4 Dec 11 Dec 18 Dec 24	Opp Dal Jax @ Oak @ Bal @ NE Mia SD @ Buf NE @ Den Buf @ Was KC @ Phi NYG	W/L W W L L W W W L L L U W L L L U W W L L L L	P P P P P P P P	1 0 2 4 2 1 1 2 2 2 2 1 1 0	1 0 1 3 1 1 0 1 2 0 0 0	0 0 1 1 1 1 0 1 1 0 2 1 0 0	0.0 0.0 0.0 1.0 0.0 0.0 0.0 0.0 0.0 0.0	0.0 0.0 0.0 6.0 Ir 0.0 0.0 0.0 0.0 0.0 0.0 Ir	0 0 0 0 0 0 aactive 0 0 0 0	0 0 1 1 1 0 0 0.5 0 0 0.5 0 0	0 0 0 0 0 0 0	0 0 0 0 0 0 0 0 0 0	0 0 0 0 0 0 0	0 0 0 0 0 0 0	0 0 0 0 0 0 0 0 0	0 0 0 0 0 0 0 0 0	0 0 0 0 0 0 0 0	0 0 0 0 0 0 0 0	Date Sept 8 Sept 15 Sept 22 Sept 29 Oct 6 Oct 13 Oct 20 Nov 3 Nov 10 Nov 14 Nov 24 Dec 1 Dec 8 Dec 15 Dec 22	© Ppt @ Pit @ Hou SD NYJ KC @ Sea SF @ StL Jax Ind @ Oak @ Ind @ Den Ari @ Jax	W/L W W L L W U U W U U W U U W U U W W U W W	P/S S P S S S P S S S S S S S S S S S S	5 6 4 6 6 6 9 9 5 6 8 4 4	3 1 3 2 3 2 3 4 6 2 3 2 3 2 3 2 3 0	2 5 1 3 4 3 7 6 1 0 6 1 2 3 3	0.0 0.0 0.0 2.0 1.0 1.0 0.0 0.0 0.0 0.0 0.0 0.0 0.0	0.0 0.0 0.0 22.0 4.0 4.0 0.0 0.0 0.0 0.0 0.0 0.0 0.0	0 0 0 0 0 1 0 0 0 0 0 0	0 0 0 0 0 0 0 0 0 0 0 0 0 0 0	Int-   0	0 0 0 0 0 0 0 0 0 0 0 0	0 0 0 0 0 0 0 0 0	0 0 0 0 0 0 0 0 0 0 0 0 2 0 0 0	0 0 0 0 0 0 0 0 0 0 0 0 0 0 0 0 0 0 0 0	0 0 0 0 0 0 0 0 0 0 0	0 0 0 0 0 0 0 0 0 0	0 0 0 0 0 0 0 0 0 0 0 0

				F	ROP	ATI P	ITO	ITUA	'S N	FL S	TAT	ISTI	CS						
REGU	LAR SEASON			TAC	KLES						INT	ERCE	PTIO	NS		FUN	/IBLES	S	
Year	Team	GP	GS	Tot	Solo	Asst	Sk	Yds	QBP	TFL	No	Yds	Lg	TD	PD	FF	FR	Yds	SpT
2008	N.Y. Jets				F	ractice	Squa	ad											-
2009	N.Y. Jets	8	0	3	2	1	0.0	0.0	0	0	0	0	-	0	0	0	0	0	0
2010	N.Y. Jets				I	njured	Reser	ve											
2011	N.Y. Jets	14	0	19	11	8	1.0	6.0	0	3	0	0	-	0	0	0	0	0	0
2012	Kansas City	15	10	51	32	19	2.0	10.0	4	5	0	0	-	0	0	1	0	0	0
2013	Tennessee	16	13	91	42	49	4.0	30.0	2	2	0	0	0	0	4	0	0	0	0
NFL T	otals	53	23	164	87	77	7.0	46.0	6	10	0	0	0	0	4	1	0	0	0

# **Single-Game Highs**

Tackles - 9 (Three, last at St. Louis 11/3/13)

Sacks - 2 (Twice, last vs. N.Y. Jets 9/29/13)

Forced Fumbles - 1 vs. Indianapolis (12/23/12)

Passes Defensed - 2 at Oakland (11/24/13)



# BERNARD POLLARD

SAFETY • 6'1" • 226 lbs • COLLEGE: PURDUE ACQUIRED: FA - 2013 • NFL EXP. (NFL/TITANS): 9/2 HOMETOWN: FORT WAYNE, IND.

GAMES PLAYED/GAMES STARTED: 121/101 (PLAYOFFS: 7/6)





2013

**SUPER BOWLS** 



2012

PRO: Bernard Pollard was signed by the Titans as a free agent on March 26, 2013. The 6-foot-1-inch, 226-pound safety brings a unique physical presence and big-game experience to the Titans' secondary. Pollard came to Tennessee after winning a Super Bowl championship with Baltimore Ravens in the second of his two seasons with the club. Prior to joining the Ravens, the former Purdue product spent two seasons with the Houston Texans. He entered the NFL as a second-round pick of the Kansas City Chiefs and played three seasons there.

#### **CAREER HIGHLIGHTS:**

- In his first season with the Titans in 2013, Pollard, a team captain, started all 16 games at safety, led the team with 142 tackles and ranked second on the squad with three interceptions.
- In 2012, started 13 games at safety for the Ravens and led the team with 98 tackles, two sacks, an interception and six passes defensed on his way to capturing a Super Bowl title.
- In 2010, started 15 games at safety for the Texans and led the team with a career-high 112 tackles, 2.5 sacks, five passes defensed, four forced fumbles and a blocked field goal.
- In 2008, started all 16 games for the Chiefs and led the team with 98 tackles, an interception, four passes defensed, two forced fumbles and three fumble recoveries which tied for fourth in the NFL.

# **TITANS TIDBITS:**

- Pollard is the creator of Style Pro 31, a portable tray that fits in most sinks, and is designed to help alleviate the clutter while creating more space for accessories. He came up with the idea after hearing women talk about space issues around the bathroom sink. The gadget fits over the sink, allows objects to be placed directly on it, and allows use of the water. The product is patented and trademarked and can be purchased at stylepro31. com.
- Established the Pollard's Helping Hands Foundation, focusing on feeding the hungry of the urban core. In Dec. 2011, he hosted a pantry drive at Pimlico Elementary School in Baltimore that provided over 300 families in need with groceries they could use to sustain them through the post-holiday school break.

### **CAREER TRANSACTIONS:**

- The Fort Wayne, Ind., native was originally selected by the Kansas City Chiefs in the second round (54th overall) of the 2006 NFL Draft.
- Released by the Chiefs on Sept. 5, 2009.
- Signed by the Houston Texans as a free agent on Sept. 24, 2009.
- Signed by the Baltimore Ravens as an unrestricted free agent on Aug. 4, 2011.
- Released by the Ravens on March 13, 2013.
- Signed by the Titans as a free agent on March 26, 2013.

## **SEASON RECAPS:**

2013 (16/16 - Tennessee): Started all 16 games at safety in his first season with the Titans and led the team with 142 tackles. Ranked second on the team with three interceptions and third on the squad with 12 passes defensed. Amassed a half sack, two quarterback pressures and three tackles for loss. Blocked a field goal (vs. SD) and an extra point (at JAX). Led or tied for the team lead in tackles four times in 2013 (at SEA, at STL, vs. JAX, vs. ARI). Led or tied for the team lead in passes defensed twice in 2013 (at DEN, at JAX). Tied for the team lead in quarterback pressures twice in 2013 (vs. KC, at SEA). Was voted a team captain for the 2013 season by his teammates.

• At Houston (9/15), started at safety and finished second on the squad

with 12 tackles, while registering an interception. Intercepted a Matt Schaub pass that was deflected by Akeem Ayers and returned it 32 yards to help set up a Rob Bironas field goal just before the half. Teamed with Jason McCourty to stop Arian Foster for a two-yard loss on a rush off right tackle in overtime.

- Against Kansas City (10/6), started at safety and recorded seven tackles, an interception and a quarterback pressure. Stonewalled Jamaal Charles for no gain on a rush off right end late in the first quarter. Intercepted an Alex Smith pass intended for Jamaal Charles in the third quarter. Broke up a pass intended for Kevin Brock in the fourth quarter.
- At Seattle (10/13), started at safety and tallied a team-best 11 tackles, including a quarterback pressure. Teamed with Jason McCourty to stonewall Jermaine Kearse for a one-yard loss on a short pass in the second quarter.
- At St. Louis (11/3), started at safety and tied for the team lead with 14 tackles and a pass defensed. Forced the Rams to attempt a field goal, which was missed, by knocking down a third-and-10 pass intended for Jared Cook late in the second quarter. Stuffed Zac Stacy for no gain on a rush up the middle in the fourth quarter.
- Against Jacksonville (11/10), started at safety and led the team with 10 tackles.
- At Indianapolis (12/1), started at safety and amassed six tackles and an interception. Intercepted an Andrew Luck pass over the middle intended for T.Y. Hilton on third-and-eight in the opening quarter.
- At Denver (12/8), started at safety and totaled 12 tackles, including a stop for loss and three passes defensed. Broke up a pass intended for Knowshon Moreno in the first quarter. Deflected a pass intended for Eric Decker in the first quarter. Stuffed Montee Ball for a one-yard loss on a short pass in the second quarter. Broke up a pass intended for Wes Welker late in the second quarter.
- Against Arizona (12/15), started at safety and tied for the team lead 10 tackles, including a half sack. Stuffed Rashad Mendenhall for a one-yard loss on a rush off right tackle in the first quarter. Teamed with Jurrell Casey to sack Palmer for a nine-yard sack on the final play of the first half.
- At Jacksonville (12/22), started at safety and accumulated eight tackles and a team-high two passes defensed in his 100th career start. Halted a Jaguars' drive by breaking up a fourth-and-one pass intended for Clay Harbor late in the first quarter. Came off the edge and blocked a Josh Scobee extra point attempt in the second quarter.

**2012 (13/13, 4/4 - Baltimore):** Started 13 games at safety and led the team with 98 tackles, two sacks, an interception and six passes defensed, despite missing the final three games of the season (chest). Started all four postseason contests and totaled 17 tackles, four passes defensed and a forced fumble. Named to *USA Today's* All-Joe Team (players who are critical to their team, but don't receive Pro Bowl nods).

- At Philadelphia (9/16), recorded four solo tackles, a sack and an interception (before leaving the game in the second quarter with a chest injury) for a defense that forced four turnovers.
- Against Dallas (10/14), finished second on the team with a season-high 13 tackles in the 31-29 victory.
- At Cleveland (11/4), played in his 100th-career game and recorded seven tackles in the 25-15 victory.
- Against Oakland (11/11), tied for the team lead with 11 tackles and produced a seven-yard sack in the 55-20 victory.
- Against Indianapolis (1/6), started and recorded four solo tackles and tied for the team lead with two passes defensed for a defense that kept the Colts out of the end zone in the 24-9 victory in the Wild Card game.
- At New England (1/20), produced nine tackles, a pass defensed and a

forced fumble on a bone-jarring hit on Patriots running back Stevan Ridley (recovered by the Ravens, leading to a touchdown four plays later) for a defense that forced 3 turnovers and held the Patriots scoreless in the second half in the 28-13 victory in the AFC Championship Game.

 Against San Francisco in Super Bowl XLVII (2/3), netted two solo tackles for a defense that held the 49ers to 22 percent on third down (2-of-9) in the 34-31 victory.

**2011 (16/13, 2/2 - Baltimore):** Finished fourth on the team with 75 tackles, two sacks, an interception, a career-high 13 passes defensed, three forced fumbles and a fumble recovery for the NFL's third-ranked defense (288.9 ypg). The Baltimore defense was also second against the run (92.6 ypg) and the league's top red zone unit. Finished second with 17 tackles and a pass defensed for a team that forced seven turnovers in two playoff games.

- Against Pittsburgh (9/11), saw his first action as a Raven and recorded a solo tackle for a defense that forced a franchise-record seven turnovers (four fumble recoveries and three interceptions) in the 35-7 victory in the season opener.
- At Jacksonville (10/24), posted five solo tackles, a pass defensed and a career-high two forced fumbles for a defense that held the Jaguars to 205 total yards and 13 percent (2-of-16) on third down.
- Against Indianapolis (12/11), posted a solo tackle, an interception and a career-high-tying three passes defensed for a defense that allowed just 167 total yards and held the Colts to 14 percent (2-of-14) on third down in the 24-10 victory.
- At New England (1/22), tied for the team lead (Ray Lewis) with a postseason career-high 12 tackles and a pass defensed, which led to a Ravens' interception in the AFC Championship Game.

**2010 (15/15 - Houston):** Started 15 games at safety and led the team with a career-high 112 tackles, 2.5 sacks, five passes defensed, four forced fumbles and a blocked field goal.

- Against Dallas (9/26), set a career high with 15 tackles and had a pass defensed.
- At Oakland (10/3), had a team-leading 11 tackles.
- Against Baltimore (12/13), posted eight tackles, including 1.5 sacks, one of which forced a fumble.

**2009 (13/13 - Houston):** Started 13 games in his first season with the Texans and finished with 102 tackles, a career-high four interceptions, three fumble recoveries and scored two touchdowns (one interception return and one on a fumble return).

- At Indianapolis (11/8), posted 12 tackles and set a career high with two interceptions, to go along with three passes defensed.
- Against Seattle (12/13), netted six tackles as well as an interception, returning it 70 yards for his first-career interception return for a touchdown.
- At St. Louis (12/20), had a team-leading 11 tackles, including a career-high 11 solo, and a half sack.
- Against New England (1/3), recorded six tackles, intercepted a pass and had a fumble recovery in the end zone for a touchdown.

2008 (16/16 - Kansas City): Started all 16 games for the first time in his career and led the team with 98 tackles (84 solo), an interception, four passes defensed, two forced fumbles and three fumble recoveries which tied for fourth in the NFL.

- Against Oakland (9/14), produced six tackles, a forced fumble and netted a career-high two fumble recoveries.
- At San Diego (11/9), compiled 10 tackles and an interception in the Chiefs' end zone to save a touchdown.
- Against San Diego (12/14), recorded five tackles, a pass defensed and a fumble recovery.

**2007 (16/15 - Kansas City):** Saw action in all 16 games with 15 starts and led all defensive backs with 91 tackles. Also registered seven passes defensed, two interceptions, a sack, a forced fumble and a blocked punt.

- Against Cincinnati (10/14), produced five tackles and his first-career interception.
- Against Denver (11/11), blocked a punt out of the end zone for a safety.
- At Detroit (12/23), amassed eight tackles, a pass defensed and an interception.

**2006 (16/0, 1/0 - Kansas City):** Played as a reserve in all 16 games primarily on special teams and recorded 15 special teams stops, two blocked punts and a forced fumble on coverage units. Saw limited action at safety and produced two passes defensed on defense.

- At Arizona (10/8), blocked a punt.
- Against Jacksonville (12/31), earned AFC Special Teams Player of the Week honors after he blocked a punt and recovered the ball in the end zone for a touchdown in the season finale.
- At Indianapolis (1/6), recorded a special teams tackle in the AFC Wild Card Game.

#### **COLLEGE:**

- Played in 36 games with 35 starts at Purdue, recording 254 tackles (164 solo), eight tackles for loss, a sack for minus-three yards, four interceptions, two fumble recoveries and two forced fumbles. Set a school record with five blocked kicks.
- Started all 11 games as a junior in 2005 and recorded 92 tackles (64 solo), one and a half tackles for loss, three interceptions, three passes defensed and a fumble recovery.
- Earned second-team All-Big Ten honors after starting all 12 games in 2004 as a sophomore, leading the Boilermakers with a career-high 96 tackles (58 solo). Added three tackles for loss, a three-yard sack, an interception, five passes defensed and two forced fumbles. Also set a Purdue single-season record with four blocked kicks.
- Saw action in 13 games, with 12 starts as a true freshman in 2003 and earned second-team All-Big Ten honors from the Sporting News.
- Majored in sociology at Purdue.

- Married to Meghan and the couple have a son, Jaylen.
- Attended South Side (Ft. Wayne, Ind.) High School, where he was selected first-team All-Indiana as a senior after producing 111 tackles, two interceptions and 13 forced fumbles. Also caught 14 passes for 173 yards with two touchdowns.
- · Also participated in basketball and track.
- Follow Pollard on Twitter at @Crushboy31.
- Born Bernard Karmell Pollard on Dec. 23, 1984 in Fort Wayne, Ind.

BERNARD POLLARI	D'S GAME-BY-GAME
2006 Kansas City Chiefs	2010 Houston Texans
Date   Opp   W/L   P/S   Tot Solo Asst   Sk - Yds   QBP   TFL   Int- Yds -TD   PD   FF   FR - Yds   SpT	Date   Opp   W/L   P/S   Tot Solo Asst   Sk - Yds   QBP   TFL   Int- Yds - TD   PD   FF   FR - Yds   SpT
Playoffs           Jan 6         @ Ind         L         p         0         0         0         0.0         NA         NA         0         0         0         0         0         1	2011 Baltimore Ravens
Totals         0-1         1/0         0         0         0         0.0         0.0         NA         NA         0	Date   Opp   W/L   P/S   Tot Solo Asst   Sk - Yds   QBP   TFL   Int-Yds -TD   PD   FF   FR - Yds   SpT
Date Opp W/L P/S Tot Solo Asst Sk - Yds QBP TFL Int - Yds -TD PD FF FR - Yds SpT	2012 Baltimore Ravens
Sept 7         @ NE         L         S         7         6         1         0.0         0.0         NA         NA         0	Date   Opp   W/L   P/S   Tot Solo Asst   Sk - Yds   OBP   TFL   Int - Yds - TD   PD   FF   FR - Yds   SpT
2009 Houston Texans  Date Opp W/L P/S Tot Solo Asst Sk - Yds QBP TFL Int-Yds-TD PD FF FR-Yds SpT	Playoffs           Jan 6         Ind         W         S         4         4         0         0.0         NA         NA         0         0         2         0         0         0
Sept 12         NYJ         L         Not with team           Sept 20         @ Ten         W         Not with team           Sept 27         Jax         L         IA           Oct 4         Oak         W         S         6         4         2         0.0         0.0         NA         NA         0 </td <td>Jan 12 @ Den W S 2 1 1 1 0.0 0.0 NA NA 0 0 0 1 1 0 0 0 0 Jan 20 @ NE W S 9 4 5 0.0 0.0 NA NA 0 0 0 0 1 1 0 0 0 0 Feb 3 @ SF W S 2 2 0 0.0 0.0 NA NA 0 0 0 0 0 0 0 0 0 0 0 Totals 4-0 4/4 17 11 6 0.0 0.0 NA NA 0 0 0 0 4 1 0 0 0</td>	Jan 12 @ Den W S 2 1 1 1 0.0 0.0 NA NA 0 0 0 1 1 0 0 0 0 Jan 20 @ NE W S 9 4 5 0.0 0.0 NA NA 0 0 0 0 1 1 0 0 0 0 Feb 3 @ SF W S 2 2 0 0.0 0.0 NA NA 0 0 0 0 0 0 0 0 0 0 0 Totals 4-0 4/4 17 11 6 0.0 0.0 NA NA 0 0 0 0 4 1 0 0 0

#### **BERNARD POLLARD'S GAME-BY-GAME CONT.** 2013 Tennessee Titans W/L P/S Tot Solo Asst Sk - Yds QBP TFL Int - Yds -TD PD FF FR - Yds SpT Date Opp @ Pit W S 0 0 0 0 0 Sept 8 5 0.0 0.0 0 0 0 12 9 Sept 15 @ Hou L S 3 0.0 0.0 0 0 1 32 0 1 0 0 0 0 Sept 22 SD W S 11 6 5 0.0 0.0 0 0 0 0 0 0 0 0 0 Sept 29 NYJ W S 2 0.0 0 0 0 1 0 0 0 Oct 6 KC S 6 1 0.0 0.0 0 0 Oct 13 @ Sea S 11 5 0.0 0.0 0 Oct 20 SF S 5 2 3 0.0 0.0 0 0 0 0 0 0 Nov 3 @ StL W S 14 6 0.0 0.0 0 0 0 Nov 10 Jax S 10 5 0.0 0.0 0 0 0 0 0 Nov 14 Ind S 5 3 2 0.0 0.0 0 Nov 24 @ Oak W S 3 0.0 0 0 0.0 0 0 0 6 0.0 Dec 1 @ Ind S 5 1 0.0 0 0 0 0 0 0 1 Dec 8 @ Den L S 12 9 3 0.0 0.0 0 0 3 0 0 Dec 15 Ari S 10 7 3 0.5 4.5 0 1 0 0 0 0 0 0 0 0 @ Jax W S 8 5 3 0.0 0.0 0 0 0 0 0 2 0 0 Dec 22 Dec 29 Hou 3 0.0 0.0 7-9 16/16 142 93 49 0.5 3 3 36 0 12 0 0 Totals 4.5

BERNARD POLLARD'S NFL STATISTICS																			
REGULAR SEASON				TAC	KLES						INTERCEPTIONS					FUMBLES			
Year	Team	GP	GS	Tot	Solo	Asst	Sk	Yds	QBP	TFL	No	Yds	Lg	TD	PD	FF	FR	Yds	SpT
2006	Kansas City	16	0	0	0	0	0.0	0.0	NA	NA	0	0	-	0	2	0	0	0	15
2007	Kansas City	16	15	91	78	13	1.0	5.0	NA	NA	2	23	21	0	9	1	0	0	1
2008	Kansas City	16	16	98	84	14	0.0	0.0	NA	NA	1	0	0	0	5	2	3	0	0
2009	Houston	13	13	102	83	19	1.5	9.5	NA	NA	4	121	70t	1	7	0	3	0	0
2010	Houston	15	15	112	82	30	2.5	14.0	NA	NA	0	0	-	0	5	4	0	0	0
2011	Baltimore	16	13	75	55	20	2.0	14.0	NA	NA	1	0	0	0	13	3	1	0	0
2012	Baltimore	13	13	98	71	27	2.0	14.0	NA	NA	1	0	0	0	6	0	0	0	0
2013	Tennessee	16	16	142	93	49	0.5	4.5	2	3	3	36	32	0	12	0	0	0	0
NFL Totals		121	101	718	546	172	9.5	61.0	2	3	12	180	70t	1	59	10	7	0	16
PLAYO	OFFS			TAC	KLES						INT	ERCE	PTIO	NS		FUN	IBLE:	S	
Year	Team	GP	GS	Tot	Solo	Asst	Sk	Yds	QBP	TFL	No	Yds	Lg	TD	PD	FF	FR	Yds	SpT
2006	Kansas City	1	0	0	0	0	0.0	0.0	NA	NA	0	0	0	0	0	0	0	0	1
2011	Baltimore	2	2	17	10	7	0.0	0.0	NA	NA	0	0	0	0	1	0	0	0	0
2012	Baltimore	4	4	17	11	6	0.0	0.0	NA	NA	0	0	0	0	4	1	0	0	0_
Playoff Totals		7	6	34	21	13	0.0	0.0	NA	NA	0	0	0	0	5	1	0	0	1

# Single-Game Highs

Tackles - 15 vs. Dallas (9/26/10)

Interceptions - 2 at Indianapolis (11/8/09)

Interception Long - 70t vs. Seattle (12/13/09)

Sacks - 1.5 vs. Baltimore (12/13/10)

Forced Fumbles - 2 at Jacksonville (10/24/11)

Fumble Recovery - 2 vs. Oakland (9/14/08)

Passes Defensed - 3 (Three times, last at Denver 12/8/13)

# **Playoff Single-Game Highs**

Tackles - 12 at New England (1/22/12)

Forced Fumbles - 1 at New England (1/20/13)

Passes Defensed - 2 vs. Indianapolis (1/6/13)

# **Additional Statistics**

Touchdowns - 2 (70-yard interception return vs.

Seattle,12/13/09; blocked punt recovered in the end zone vs. Jacksonville, 12/31/06)

Blocked Punts - 2 (1 at Arizona, 10/8/06; 1 vs. Jacksonville, 12/31/06)

Blocked Field Goal - 2 ( 1 at Washington, 9/19/10; 1 vs. San Diego, 9/22/13)

Blocked Extra Point - 1 at Jacksonville (12/22/13)



# MICHAEL PRESTON

WIDE RECEIVER • 6'5" • 213 lbs • COLLEGE: HEIDELBERG ACQUIRED: FREE AGENT - 2011 • NFL EXP. (NFL/TITANS): 2/2 HOMETOWN: EUCLID, OHIO GAMES PLAYED/GAMES STARTED: 11/0 (PLAYOFFS: 0/0)



PRO: Michael Preston originally joined the Titans as an undrafted free agent prior to the 2011 season. The 6-foot-5-inch, 213-pounder made an early impression on the coaching staff at training camp and spent the entire 2011 campaign on the team's practice squad. He was elevated from the practice squad to the 53-man roster for the final four games of 2012. The Heidelberg product appeared in seven games in 2013 and collected five receptions, including his first two career touchdowns. Preston has unique combination of size and speed and uses his height to make plays on the ball in traffic.

#### **TITANS TIDBITS:**

• Preston was literally a late bloomer. The 6-foot-5-inch, 213-pound wideout measured at just 5-foot-4 as freshman at Euclid High School. Preston's coach at Euclid, Mike Rezzolla, calls it "the most incredible physical transformation of a player I've ever seen." As a high schooler, Preston figured he would eventually grow as his dad is 6-foot-3, his mom is 5-foot-11 and his brother is 6-foot-5.

#### **CAREER TRANSACTIONS:**

- The Euclid, Ohio, native was signed by the Titans as an undrafted free agent on July 28, 2011.
- Waived on Sept. 2, 2011 and re-signed to the Titans' practice squad on Sept. 4, 2011.
- Re-signed by the Titans as a free agent on Jan. 2, 2012.
- Waived on Aug. 31, 2012 and re-signed to the Titans' practice squad on Sept. 1, 2012.
- Signed from the practice squad to the 53-man roster on Dec. 7, 2012.
- Waived by the Titans on Oct. 16, 2013 and signed to the team's practice squad two days later.
- Signed from the practice squad to the 53-man roster on Dec. 7, 2013.

### **SEASON RECAPS:**

**2013** (7/0): Appeared in seven games as a reserve wide receiver and caught five passes for 37 yards with two touchdowns. Was inactive for three games. Played in four games early in the season before being released and signed to the practice squad in mid-October. Re-signed to the active roster on Dec. 7, 2013. Collected a career-high two touchdown receptions against Arizona (12/15/13).

- Against San Diego (9/22), played as a reserve at wide receiver and hauled in one reception for four yards.
- At Denver (12/8), returned to the field as a reserve at wide receiver and caught one pass for six yards.
- Against Arizona (12/15), saw action as a reserve at wide receiver and hauled in a career-high three receptions for 27 yards and the first two touchdown catches of his career. Cut the Cardinals' lead to 34-24 with a 10-yard touchdown grab with 3:12 remaining in the fourth quarter. Tied the game at 34-34 with an eight-yard touchdown grab with 10 seconds left to play in regulation.

**2012** (4/0): Appeared in four games as a reserve at wide receiver and caught five passes for 59 yards. Spent the first 13 weeks on the Titans' practice squad. Played in his first career NFL game at Indianapolis (12/9/12).

- At Indianapolis (12/9), made his NFL debut at wide receiver and hauled in an 11-yard reception during the Titans' scoring drive just before halftime.
- Against N.Y. Jets (12/17), saw action as a reserve at wide receiver and collected two receptions for 31 yards. Hauled in a 21-yard reception during the Titans' game-winning touchdown drive late in the third quarter.

- At Green Bay (12/23), played as a reserve at wide receiver and hauled in two receptions for 17 yards. Extended the Titans' touchdown drive with a 10-yard catch on third-and-eight in the fourth quarter.
- Against Jacksonville (12/30), saw action as a reserve at wide receiver and on special teams.

2011 (0/0): Spent the entire 2011 season on the Titans' practice squad.

**2011 Arena Football League (3/3 - Utah Blaze):** Signed with the Arena Football League's Utah Blaze on June 27, 2011. Played in three games and recorded 26 receptions for 319 yards and five touchdowns.

• Against the Cleveland Gladiators (7/22), less than a week before joining the Titans, led the Blaze in receiving with 10 receptions for 97 yards.

#### **COLLEGE:**

- In a four-year career at Heidelberg College, appeared in 39 games and totaled 167 receptions for 2,748 yards and 27 touchdowns. Also fielded nine punts for 38 yards.
- As a senior (2010), set career highs in every receiving category, totaling 76 receptions for 1,213 yards and 15 touchdowns in 10 games. Named first-team All-Ohio Athletic Conference, first-team OhioCollegeFootball. com, first-team AFCA All-American, third-team Associated Press Little All-American, and D3football.com All-Region and third-team All-American. Was a receipient of the Ed Sherman Award for conference's most valuable wide receiver.
- As a junior (2009), played in 10 games and caught 47 passes for 869 yards and eight touchdowns. Named first-team All-Ohio Athletic Conference and second-team OhioCollegeFootball.com.
- As a sophomore (2008), totaled 387 yards and four touchdowns on 26 receptions.
- As a freshman (2007), caught 18 passes for 279 yards.
- Was a double major in business and accounting at Heidelberg.

- Single, splits time between Nashville and Maple Heights, Ohio.
- Attended Euclid (Ohio) High School and as a senior was the top reserve wide receiver, collecting 12 receptions.
- Was involved in FCA, BSU, and volunteered with the Seneca County School of Opportunity.
- Born Michael Preston on June 1, 1989 in Cleveland, Ohio.

2012 Tennessee Titans RECEIVING								Oct 6		KC	L	IA							
Date		Орр.	W/L	P/S	No	Yds	Avg	Lg	TD	Oct 13	@	Sea	L	р	0	0	-	0	0
Dec. 9	@	Ind	L	р	1	11	11.0	11	0	Oct 20		SF			Waive	ed on Oct. 16	, 2013		
Dec 17		NYJ	W	p	2	31	15.5	21	0	Nov 3	@	StL							
Dec 23	@	GB	L	p	2	17	8.5	10	0	Nov 10		Jax							
Dec 30		Jax	W	p	0	0	-	0	0	Nov 14		Ind							
Totals			2-2	4/0	5	59	11.8	21	0	Nov 24	@	Oak							
										Dec 1	@	Ind							
2013 Ten	2013 Tennessee Titans RECEIVING				Dec 8	@	Den	L	р	1	6	6.0	6	0					
Date		Opp.	W/L	P/S	No	Yds	Avg	Lg	TD	Dec 15		Ari	L	р	3	27	9.0	10t	2
Sept 8	@	Pit	W	IA			_			Dec 22	@	Jax	W	р	0	0	-	0	0
Sept 15	@	Hou	L	р	0	0	-	0	0	Dec 29		Hou	W	IA					
Sept 22		SD	W	p	1	4	4.0	4	0	Totals			5-5	7/0	5	37	7.4	10t	2
Sept 29		NYJ	W	р	0	0	_	0	0	1									

MICHAEL PRESTON'S NFL STATISTICS														
REGU	LAR SEASON				REC	EIVING			RUSHING					
Year	Team	GP	GS	No	Yds	Avg	Lg	TD	Att	Yds	Avg	Lg	TD	
2011	Tennessee	0	0		Pi	ractice So	quad							
2012	Tennessee	4	0	5	59	11.8	21	0	0	0	-	0	0	
2013	Tennessee	7	0	5	37	7.4	10t	2	0	0	-	0	0	
NFL Totals		11	0	10	96	9.6	21	2	0	0	-	0	0	

Single-Game Highs
Receptions - 3 vs. Arizona (12/15/13)
Receiving Yards - 31 vs. N.Y. Jets (12/17/12)

Long Reception - 21 vs. N.Y. Jets (12/17/12) Touchdowns - 2 vs. Arizona (12/15/13)



# RICO RICHARDSON

WIDE RECEIVER • 6'1" • 185 lbs • COLLEGE: JACKSON STATE ACQUIRED: FREE AGENT - 2014 • NFL EXPERIENCE: 1/1 HOMETOWN: NATCHEZ, MISS.
GAMES PLAYED/GAMES STARTED: 0/0 (PLAYOFFS: 0/0)



PRO: Rico Richardson was originally signed as a rookie free agent by the Kansas City Chiefs following the 2013 NFL Draft. Prior to arriving in Tennessee, the 6-foot-1-inch, 185-pounder spent seven weeks on the Houston Texans' practice squad in 2013. The Jackson State product was signed by the Titans late in the 2014 offseason to provide depth at the wide receiver position.

# **TITANS TIDBITS:**

 Richardson ran an impressive time of 4.38 seconds in the 40-yard dash, recorded a 35½-inch vertical jump and 10-foot-1 broad jump at the Super Regionals in Dallas prior to the 2013 NFL Draft.

# **CAREER TRANSACTIONS:**

- The Natchez, Miss., native was originally signed by the Kansas City Chiefs as a rookie free agent on May 1, 2013.
- Waived by the Chiefs on Aug. 31, 2013.
- Signed by the Houston Texans to their practice squad on Nov. 13, 2013.
- Signed by the Texans to a future contract on Dec. 30, 2013.
- · Waived by the Texans on May 14, 2014.
- Signed by the Titans as a free agent on June 13, 2014.


#### **SEASON RECAPS:**

**2013 (0/0 - Houston):** Spent the final seven weeks on the Texans' practice squad after signing on Nov. 13, 2013.

# **COLLEGE:**

- Played in 43 games with 20 starts at Jackson State, recording 146 catches for 2,722 yards (18.6 avg.) and 26 touchdowns.
- As a senior (2012), started 12 games and caught 60 passes for 1,153 yards and 11 touchdowns.
- As a junior (2011), started 11 games for the Tigers and hauled in 37 passes for a team-high 896 yards and 11 touchdowns.
- As a sophomore (2010), played in 11 games and tied for third on the team with 34 receptions for 538 yards and four touchdowns. Averaged 15.8 yards per reception and had a long receiving play of 59 yards. Posted a team-high 10 punt returns for 43 yards.
- As a freshman (2009), ranked second in the SWAC in punt return avg. (9.2) and was also fourth on the team in receptions as a true freshman. Played in nine games and caught 15 passes for 135 yards.

- Attended Natchez (Miss.) High School and earned first-team all-region honors.
- Set the Natchez school record with 3,500 yards receiving.
- As a senior, recorded 46 receptions for 891 yards and seven touchdowns.
   Also rushed for 442 yards and six touchdowns on 42 carries.
- Participated in track and field and was the Class 5A state champion in the triple jump (46 feet, 11 inches).
- · Also played basketball in high school.
- Born Rico Richardson on July 1, 1991 in Natchez, Miss.



# BRIAN ROBISKIE

WIDE RECEIVER • 6'4" • 212 lbs • COLLEGE: OHIO STATE ACQUIRED: FREE AGENT - 2014 • NFL EXP. (NFL/TITANS): 6/1 HOMETOWN: CLEVELAND, OHIO

GAMES PLAYED/GAMES STARTED: 38/14 (PLAYOFFS: 0/0)



PRO: Brian Robiskie joined the Titans as a free agent on May 2, 2014 to provide depth and competition at wide receiver. The 6-foot-4-inch, 212-pounder has amassed 43 receptions for 485 yards and four touchdowns in his first five NFL seasons. The former second-round selection of the Cleveland Browns has also spent time with the Jacksonville Jaguars, Detroit Lions and Atlanta Falcons.

# **CAREER HIGHLIGHTS:**

• In 2010, Robiskie appeared in a career-best 14 games and collected a career-high 29 catches for 310 yards and three touchdowns.

#### TITANS TIDBITS:

- Robiskie's father, Terry, was drafted in the eighth round by the Oakland Raiders in 1977, and spent five seasons playing in the NFL with Oakland (1977-79) and Miami (1980-81) as a fullback. Terry served as an assistant coach with the Cleveland Browns, Oakland Raiders, Miami Dolphins and Washington Redskins, and now serves as the assistant head coach and wide receivers coach with the Atlanta Falcons.
- · Robiskie worked as a ball boy with the Cleveland Browns as a youth.

#### **CAREER TRANSACTIONS:**

- The Cleveland, Ohio, native was selected by the Cleveland Browns in the third round (36th overall) of the 2009 NFL Draft.
- Waived by the Browns on Nov. 1, 2011 and claimed off waivers by the Jacksonville Jaguars the following day.
- Waived by the Jaguars on Sept. 10, 2012.
- Signed by the Detroit Lions as a free agent on Oct. 24, 2012.
- Waived by the Lions on April 8, 2013.
- Re-signed by the Lions as a free agent on April 15, 2013.
- · Released by the Lions on June 24, 2013.
- Signed by the Atlanta Falcons as a free agent on Oct. 10, 2013 and released by the team on Nov. 26, 2013.
- · Signed by the Titans as a free agent on May 2, 2014.

# **SEASON RECAPS:**

**2013 (1/0 - Atlanta):** Appeared in one contest as a reserve with the Falcons. Was inactive for five consecutive games before being released on Nov. 26.

**2012 (6/0 - Detroit):** Appeared in six games as a reserve and posted four receptions for 44 yards and a touchdown. Signed by the Lions as a free agent on Oct. 24 and was inactive for the first three games and four games overall.

 Against Chicago (12/30), caught two passes for 30 yards, including a nine-yard touchdown.

**2011** (6/2 - Cleveland; 0/0 - Jacksonville): Played in six games for the Browns with two starts in the first eight weeks. Waived on Nov. 1 and claimed by the Jacksonville Jaguars. Was inactive for three games for the Jaguars with a hamstring injury and was placed on injured reserve on Dec. 2.

• Against Tennessee (10/2), registered three receptions for 25 yards. Two of his three receptions resulted in first downs.

2010 (14/11 - Cleveland): Started 11 of 14 games and collected 29 catches for 310 yards and three touchdowns.

- Against Carolina (11/28), totaled a career-high seven receptions for 50 yards
- At Cincinnati (12/19), notched 82 yards on five receptions, including a

46-yard score from Colt McCoy in the fourth quarter for his first career touchdown.

- Against Baltimore (12/26), recorded a 29-yard touchdown catch from Mohamed Massaquoi.
- Against Pittsburgh (1/2), tallied two receptions for 35 yards with a 20-yard touchdown catch to become the first Brown to have a touchdown reception in three straight games since Braylon Edwards in 2007.

**2009 (11/1 - Cleveland):** Appeared in 11 games as a rookie with one start and recorded seven receptions for 106 yards.

- Against Minnesota (9/13), made his NFL debut in season opener.
- Against San Diego (12/6), posted a season-high four receptions for 69 yards with a long reception of 43 yards.

#### **COLLEGE:**

- Was a senior team captain and four-year letterman from 2005-08 at Ohio State.
- Started 32 of 51 games and finished his career ranked eighth in school history with 127 career receptions and ninth with 1,866 receiving yards.
- Scored 24 touchdowns and became only the fourth player in school history with 20 or more career touchdown receptions.
- Was a two-time Academic All-American and was a finalist for the Draddy Trophy as a senior, given to college football's top scholar-athlete. Was a two-time winner of Ohio State's Paul Warfield Outstanding Receiver Award.
- As a senior, totaled 42 receptions for 535 yards (12.7 avg.) and eight touchdowns.
- Had 55 catches for 935 yards and 11 touchdowns as a junior. His 11 touchdowns ranked fourth on the school's single-season list.
- Earned a degree in business marketing at Ohio State.

- Single and splits time between Nashville and Cleveland, Ohio.
- Attended Chagrin Falls High School in Ohio and earned first-team All-Ohio honors as a senior. Set school career receiving records with 118 receptions for 1,885 yards and 34 touchdowns.
- Caught 47 passes as a senior for 754 yards and 12 touchdowns and also scored on a 95-yard punt return and an interception return and averaged 14.9 yards per punt run back.
- Led Chagrin Falls to a 9-3 overall record and the conference championship in 2004.
- Was a part of Ohio State's 2007 Big Ten runner-up and NCAA qualifying 4x100 relay in outdoor track.
- Born Brian Anthony Robiskie on Dec. 3, 1987 in Los Angeles, Calif.

						BRI/	AN R	OBIS	SKIE'	S GA	ME	-BY	-GA	ME					
2009 Cle	velan	d Browns	S		RE	CEIVING				2011 Cle	veland	l Browns	6		RE	CEIVING			
Date		Орр.	W/L	P/S	No	Yds	Avg	Lg	TD	Date		Орр.	W/L	P/S	No	Yds	Avg	Lg	TD
Sept 13		Min	L	р	0	0	-	-	0	Sept 11		Cin	L	S	0	0	-	0	0
Sept 20	@	Den	L	ΙÁ						Sept 18	@	Ind	W	р	0	0	-	0	0
Sept 27	@	Bal	L	IA						Sept 25		Mia	W	р	0	0	-	0	0
Oct 4		Cin	L	р	0	0	-	-	0	Oct 2		Ten	L	S	3	25	8.3	14	0
Oct 11	@	Buf	W	р	0	0	-	-	0	Oct 16	@	Oak	L	р	0	0	-	0	0
Oct 18	@	Pit	L	р	1	23	23.0	23	0	Oct 23		Sea	W	p	0	0	-	0	0
Oct 25		GB	L	S	0	0	-	-	0	Oct 30	@	SF	L	DNP					
Nov 1	@	Chi	L	р	0	0	-	-	0	Totals			3-4	6/2	3	25	8.3	14	0
Nov 16		Bal	L	p	0	0	-	-	0										
Nov 22	@	Det	L	IA						2012 Det	roit Li	ons		RE	CEIVING				
Nov 29	@	Cin	L	IA						Date		Орр.	W/L	P/S	No	Yds	Avg	Lg	TD
Dec 6		SD	L	р	4	69	17.3	43	0	Oct 28		Sea	W	р	0	0	-	0	0
Dec 10		Pit	W	р	0	0	-	-	0	Nov 4	@	Jax	W	IA					
Dec 20	@	KC	W	р	0	0	-	-	0	Nov 11	@	Min	L	IA					
Dec 27		Oak	W	р	2	14	7.0	11	0	Nov 18		GB	L	IA					
Jan 3		Jax	W	IA						Nov 22		Hou	L	р	0	0	-	0	0
Totals			5-11	11/1	7	106	15.1	43	0	Dec 2		Ind	L	IA					
										Dec 9	@	GB	L	р	0	0	-	0	0
2010 Cle	velan	d Browns			RE	CEIVING				Dec 16	@	Ari	L	р	1	9	9.0	9	0
Date		Орр.	W/L	P/S	No	Yds	Avg	Lg	TD	Dec 22		Atl	L	р	1	5	5.0	5	0
Sept 12	@	TB	L	р	1	6	6.0	6	0	Dec 30		Chi	L	р	2	30	15.0	21	1
Sept 19		KC	L	S	1	12	12.0	12	0	Totals			3-4	6/2	4	44	11.0	21	1
Sept 26	@	Bal	L	IA															
Oct 3		Cin	W	IA						2013 Atla	ınta Fa	alcons			RE	CEIVING			
Oct 10		Atl	L	S	1	5	5.0	5	0	Date		Орр.	W/L	P/S	No	Yds	Avg	Lg	TD
Oct 17	@	Pit	L	S	2	13	6.5	8	0	Oct 20		TB	W	р	0	0	-	-	0
Oct 24	@	NO	W	S	3	25	8.3	16	0	Oct 27	@	Ari	L	IA					
Nov 7		NE	W	р	1	20	20.0	20	0	Nov 3	@	Car	L	IA					
Nov 14		NYJ	L	S	0	0	-	-	0	Nov 10		Sea	L	IA					
Nov 21	@	Jax	L	S	0	0	-	-	0	Nov 17	@	TB	L	IA					
Nov 28		Car	W	S	7	50	7.1	15	0	Nov 21		NO	L	IA					
Dec 5	@	Mia	W	S	2	10	5.0	5	0	Totals			1-0	1/0	0	0	-	-	0
Dec 12	@	Buf	L	S	2	17	8.5	15	0										
Dec 19	@	Cin	L	S	5	82	16.4	46t	1										
Dec 26		Bal	L	р	2	35	17.5	29t	1										
Jan 2		Pit	L	S	2	35	17.5	20t	1										
Totals			5-11	14/11	29	310	10.7	46t	3										
										-									

				BRIA	N RO	BISKII	E'S NI	FL STAT	<b>TISTIC</b>	S				
					REC	EIVING				RUSH	IING			
Year	Team	GP	GS	No	Yds	Avg	Lg	TD	Att	Yds	Avg	Lg	TD	
2009	Cleveland	11	1	7	106	15.1	43	0	0	0	-	0	0	
2010	Cleveland	14	11	29	310	10.7	46t	3	0	0	-	0	0	
2011	Cleveland	6	2	3	25	8.3	14	0	0	0	-	0	0	
2012	Detroit	6	0	4	44	11.0	21	1	0	0	-	0	0	
2013	Atlanta	1	0	0	0	-	0	0	0	0	-	0	0	
NFL T	otals	38	14	43	485	11.3	46t	4	0	0	-	0	0	

### Single-Game Highs

Receptions - 7 vs. Carolina (11/28/10) Receiving yards - 82 at Cincinnati (12/19/10)

Long Reception - 46t at Cincinnati (12/19/10)

Touchdowns - 1 (Four times, last vs. Chicago 12/30/12)

### **Additional Statistics**

Special Teams Tackles - 2 (2009), 1 (2013) Misc. Tackles - 1 (2009), 2 (2010), 1 (2011)

Fumble Recovery - 1 (2011)



### MICHAEL ROOS

TACKLE • 6'7" • 313 lbs • COLLEGE: EASTERN WASHINGTON ACQUIRED: 2ND ROUND - 2005 • NFL EXP. (NFL/TITANS): 10/10 HOMETOWN: VANCOUVER, WASH.

GAMES PLAYED/GAMES STARTED: 143/143 (PLAYOFFS: 2/2)





2013

**PRO BOWLS** 



PRO: Michael Roos has become one of the NFL's top tackles. Roos' size (6-7, 313 pounds), athleticism and intelligence have made him one of the premier left tackles in the league. He also has been among the most durable of all current linemen, registering starts in all but one game in his first nine seasons—15 games at right tackle and 128 contests at left tackle. The only game he missed from 2005 through 2013 was as a result of an appendectomy in 2012. During that time period, his efforts helped the Titans allow the third-lowest number of sacks in the NFL (244) behind only the Indianapolis Colts and New Orleans Saints. Titans running backs accumulated eight individual 1,000-yard rushing seasons in Roos' first nine seasons. Roos has appeared in the Pro Bowl and has been named first-team Associated Press All-Pro (2008).

#### **CAREER HIGHLIGHTS:**

- During the 2012 season, Roos' streak of 119 consecutive starts was snapped after he had an emergency appendectomy. At the time, Roos' streak ranked second in the NFL among all offensive tackles, trailing only Detroit's Jeff Backus
- Roos was the only member of the 2005 NFL Draft class to start all 112 regular season games from 2005 through 2011. No other member of the class even started every game from 2005 through 2010.
- In 2009, was a member of an offensive line that blocked for the NFL's second-best rushing attack (162.0 yards per game) and opened holes for Chris Johnson who became just the sixth player in NFL history to rush for 2,000 yards. Also, part of an offensive front that allowed just 16 sacks, the second fewest in the NFL.
- In 2008, the Eastern Washington product was selected to his first career Pro Bowl and was named first-team Associated Press All-Pro after helping the offensive line allow an NFL-low 12 sacks.
- Roos began playing football as a high school senior and did not play on the offensive line until his sophomore year in college. He gained notoriety among NFL scouts with his impressive showing at the 2005 Senior Bowl, dominating Division I-A players at both left and right tackle spots. At the NFL Combine, he ran the 40-yard dash in 5.3 seconds, bench pressed 225 pounds 19 times and displayed a 29-inch vertical leap.

#### **TITANS TIDBITS:**

- Roos is good friends with members of the comedy troupe Broken Lizard, whose films include Super Troopers and Beerfest. Roos appeared in Broken Lizard's 2012 movie Babymakers as a security guard.
- Roos is a travel enthusiast and has spent time during each of the last several offseasons in Europe. He takes an annual golfing trip to Ireland for St. Patrick's Day. He spent a week touring Italy and another week in Adelboden, Switzerland, in 2011, and in 2012, Roos and his wife, Katherine, spent two weeks in Brussels, London and Amsterdam. Roos' 2013 travels took him to Scotland, and in 2014, he visited Croatia.
- In 2010, Roos pledged \$500,000 toward the Eastern Washington University's "Red Turf" project at Woodward Field in Cheney, Wash. The red artificial field was the first of its kind, not just in NCAA Division I football, but in the entire country. In the first year the turf was installed, Eastern Washington won the FCS Championship.
- In June 2010, Roos launched his annual Michael Roos Foundation Fish and Chip event at the Coeur d'Alene Resort in Idaho. The three-day event features a night cruise and live auction, bass fishing tournament and golf tournament. The event has been attended by several teammates and other notable guests, including Ahmard Hall, Mike Otto, Jake Scott, David Stewart, Randy Moss, Vince Young, Mark Rypien, Dennis Erickson, Kenny

Easley, Jake Locker, Matt Hasselbeck, Steve Hutchinson, Dick Butkus and members of the Broken Lizard comedy troupe. In 2012, Roos finished third in his tournament

- Roos became just the second Eastern Washington player in school history to have his jersey number permanently retired with a ceremony on Oct 24 2009
- Roos spent the first 10 years of his life in the former Soviet Republic of Estonia, where his family lived in poverty despite his mother, Mae Bates, teaching violin during the day and working nights at a hotel desk. In 1992, one year after the collapse of the Soviet Union, his mother immigrated with him, his brother and his sister to Vancouver, Wash., where they lived with an aunt. In July 2007, Roos, along with his wife, Katherine, traveled back to Estonia for the first time since leaving the country.
- He earned a scholarship to Eastern Washington after playing one season at tight end in high school. He redshirted as a tight end on the football team and also redshirted on the basketball team for one season before focusing exclusively on football. He spent a year playing on the defensive line before switching to offensive tackle, where he started at left tackle every game for the next three seasons, a total of 35 consecutive contests.
- His mother now teaches English as a second language at an Atlanta, Ga., elementary school.
- Roos is believed to be the first Estonian to play in the NFL.
- One of Roos' college coaches was former Titans offensive lineman Tom Ackerman. In scouting Roos, the team and particularly then-offensive line coach Mike Munchak was able to speak frankly with Ackerman and gain further insight regarding the rookie's personality and abilities.

#### **CAREER TRANSACTIONS:**

 A native of Estonia, Roos was selected by the Titans in the second round (41st overall) of the 2005 NFL Draft.

#### **SEASON RECAPS:**

**2013** (16/16): Started all 16 games at left tackle. Was voted a team captain for the 2013 season by his teammates.

- Against San Diego (9/22), helped block for an offense that amassed 452 total yards, including 170 on the ground.
- Against N.Y. Jets (9/29), blocked for the Titans' offense that amassed 322 total yards and four touchdowns.
- At St. Louis (11/3), blocked for Titans' ball carriers to gain 198 rushing yards on 35 carries (5.7 avg.).
- Against Jacksonville (11/10), was part of an offensive front that allowed just one sack on 42 pass attempts.
- Against Arizona (12/15), helped protect Ryan Fitzpatrick allowing him to throw for a career-high 402 yards.
- At Jacksonville (12/22), helped open holes for Titans ball carriers to accumulate 182 yards on the ground.

**2012 (15/15):** Started 15 games at left tackle. Had started 119 consecutive games at tackle for the Titans before suffering an emergency appendectomy and missing the game against Indianapolis (10/28/12).

- At San Diego (9/16), was a member of an offensive front that did not allow a sack on 30 pass attempts.
- Against Detroit (9/23), was a part of an offensive line that did not allow a sack on 42 pass attempts and created time for Jake Locker to amass 378 passing yards.
- At Houston (9/30), helped open holes for Titans rushers to gain 158 yards on the ground, including 141 rushing yards for Chris Johnson.
- At Buffalo (10/21), opened holes for Chris Johnson to amass 195 rushing

yards on just 18 carries.

- Against Indianapolis (10/28), was inactive for the first time after 119 consecutive starts following an emergency appendectomy earlier in the week
- At Miami (11/11), helped open holes for Titans' rushers to gain 177 rushing yards on 37 carries.
- Against N.Y. Jets (12/17), helped open holes for Titans' ball carriers to gain 167 yards on the ground.

**2011 (16/16):** Named to the *Sporting News* All-Pro team. Started all 16 games at left tackle and was a part of a unit that allowed just 24 sacks, which tied for the second-lowest total in the NFL. Made his 100th career start at Cleveland (10/2/11).

- Against Baltimore (9/18), was a member of an offensive front that did not allow a sack on 42 pass attempts.
- Against Denver (9/25), was a part of an offensive front that provided time for Matt Hasselbeck to amass 311 passing yards.
- At Cleveland (10/2), made his 100th consecutive start at tackle and was a member of an offensive line that did not allow a sack. Helped open holes for Chris Johnson to amass 101 rushing yards on 23 carries.
- At Carolina (11/13), was a member of an offensive line that opened holes for Titans' ball carriers to gain 172 yards on the ground.
- Against Tampa Bay (11/27), was a member of an offensive front that opened holes for Titans' ball carriers to gain 202 yards on the ground, including 190 rush yards by Chris Johnson.
- At Buffalo (12/4), helped block for Titans' rushers gain 187 yards on 31 carries (6.0 avg.).
- Against Jacksonville (12/24), started at left tackle and provided protection for Matt Hasselbeck to register 350 passing yards.

**2010 (16/16):** Started 16 games at left tackle and was a member of an offensive front that opened holes for Titans' ball carriers to gain 1,727 rushing yards in 2010.

- Against Oakland (9/12), was a member of an offensive front that opened holes for Titans' rushers to gain 205 yards on the ground.
- At N.Y. Giants (9/26), was a part of an offensive line that opened holes for Titans' rushers to gain 161 yards on the ground.
- At Jacksonville (10/18), was a part of an offensive front that did not allow a sack in 21 pass attempts. Member of a unit that opened holes for Titans' ball carriers to gain 153 rushing yards.
- Against Philadelphia (10/24), was a member of an offensive front that did not give up a sack in the second half, allowing Kerry Collins to rack up 214 passing yards after halftime in the victory.
- At San Diego (10/31), was a part of an offensive line that did not allow a sack on 36 pass attempts.
- Against Indianapolis (12/9), started at left tackle and was a part of an offensive front that did not allow a sack on 39 pass attempts and opened holes for Titans' ball carriers to gain 121 yards on the ground.
- At Indianapolis (1/2), was a member of an offensive front that allowed just one sack on 39 pass attempts, while Kerry Collins amassed 300 yards passing.

**2009 (16/16):** Started all 16 games for the fifth consecutive season and was named an AP second-team All-Pro. Member of an offensive line that blocked for the NFL's second-best rushing attack (162.0 yards per game) and opened holes for Chris Johnson who became just the sixth player in NFL history to rush for 2,000 yards. Part of an offensive front that allowed just 16 sacks, the second fewest in the NFL. Helped open holes for Titans' rushers to gain 305 rushing yards, the second most yards on the ground in franchise history, against Jacksonville (11/1/09).

- Against Houston (9/20), helped open holes for the Titans to gain 240 yards on the ground, including a then career-best 197 rushing yards from Chris Johnson.
- Against Jacksonville (11/1), blocked for Titans' rushers to gain 305 rushing yards, the second most yards on the ground in franchise history. Part of an offensive front that did not allow a sack on 18 pass attempts in the Titans' 30-13 victory. Helped Chris Johnson set the franchise record with 228 rushing yards.
- Against Arizona (11/29), was a part of an offensive front that helped the unit amass 532 total yards in the Titans' 20-17 come-from-behind victory.
- At Seattle (1/3), was a member of an offensive front that opened holes for Chris Johnson to gain 134 yards on the ground, allowing him to surpass 2,000 rushing yards for the season. Part of an offensive line that did not allow a sack on 28 pass attempts in the Titans' season-ending 17-13

victory.

**2008** (16/16, 1/1): Selected to his first career Pro Bowl and was named first-team Associated Press All-Pro after starting all 16 games at left tackle. Was also selected to All-Pro or All-NFL teams by the Dallas Morning News, Pro Football Weekly/Professional Football Writers of America, Sports Illustrated and Sporting News. Part of an offensive line that allowed an NFL-low 12 sacks in 2008. Member of an offensive line that opened holes for Titans' rushers to gain a franchise-record 332 rushing yards at Kansas City (10/19). Part of an offensive front that did not allow a sack for five consecutive games (9/21/08 – 10/27/08).

- At Cincinnati (9/14), helped pave the way for Titans' rushers to gain 177 yards on the ground in the 24-7 road victory. Saved a turnover by recovering a Kerry Collins' fumble at the Tennessee 38-yard line in the second quarter.
- At Baltimore (10/5), member of an offensive line that did not allow a sack on 32 pass attempts in the Titans' 13-10 comeback victory over the Ravens. Marked the third consecutive game the front did not allow a sack.
- At Kansas City (10/19), member of an offensive front that opened holes for Tennessee ball carriers to rush for a franchise-record 332 rushing yards in the Titans' commanding 34-10 road victory over the Chiefs. Part of an offensive line that did not allow a sack for the fourth straight game.
- Against Indianapolis (10/27), part of an offensive line that did not allow a sack despite 37 pass attempts in the Titans' 31-21 victory over the Colts on Monday Night Football.
- At Detroit (11/27), member of an offensive front that blocked for Titans' ball carriers to gain 292 yards on the ground in the Titans' commanding 47-10 victory over the Lions on Thanksgiving.
- Against Pittsburgh (12/21), part of an offensive front that helped amass 322 total yards, the most against Pittsburgh this season, in the Titans' 31-14 victory.
- In Divisional playoffs against Baltimore (1/10), helped the Titans offense amass 391 total yards.

2007 (16/16, 1/1): Started all 16 games at left tackle for the third consecutive season. Helped open holes for Titans' rushers to average 131.8 yards per game, ranking the rushing attack fifth in the NFL. Blocked for LenDale White who registered his first 1,000-yard rushing season (1,110) in his second NFL campaign. Part of an offensive front that finished 14th in the league with 30 sacks allowed.

- At Jacksonville (9/9), member of an offensive front that opened holes for Titans' rushers to gain 282 rushing yards, the second-highest total in franchise history.
- At Houston (10/21), member of an offensive line that opened holes for Titans' rushers to gain 155 rushing yards in the Titans' thrilling 38-36 victory over the Texans. Part of an offensive front that allowed just one sack on 42 pass attempts.
- At Indianapolis (12/30), part of an offensive line that opened holes and provided protection allowing the offense to gain 356 total yards in the Titans' 16-10 playoff-clinching victory.

2006 (16/16): Started all 16 games for second consecutive season. Made all 16 starts at left tackle and helped rushing offense rank third in the AFC and fifth in the NFL with 2,214 yards. Helped set franchise season record with 4.7-average yards per carry (seventh in NFL), and was member of line that finished tied for 10th in NFL with 29 sacks allowed. Protected quarterback Vince Young, who was named Associated Press Offensive Rookie of the Year.

- At Indianapolis (10/8), helped offense gain 214 rushing yards and held Colts without a sack.
- Against Indianapolis (12/3), blocked for offense that gained 382 yards, including season-high 219 on ground, and did not allow any sacks for second game of season versus Colts.
- At Buffalo (12/24), helped team rush for 215 yards.

**2005** (16/16): Started all 16 games in rookie season – 15 games at right tackle and one contest at left tackle (9/11 at Pittsburgh). Protected quarterback Steve McNair as team ranked ninth in NFL in passing and Chris Brown and Travis Henry combined for 1,186 rushing yards. Helped team finish tied for 10th in league in fewest sacks allowed (31).

• In season opener at Pittsburgh (9/11), started at left tackle against eventual Super Bowl Champions in NFL debut. Started in place of Brad

Hopkins.

• Following week against Baltimore (9/18), started at right tackle and helped offense gain 290 yards in victory. Started at right tackle for remainder of season.

#### **COLLEGE:**

- At Eastern Washington, started 35 consecutive games at left tackle after beginning his career as defensive lineman. Earned numerous accolades, including first-team All-American by The NFL Draft Report, American Football Coaches Association and The Sports Network, second-team AP All-American, Division I-AA Offensive Lineman of the Year by The NFL Draft Report, unanimous first-team All-Big Sky Conference and two-time Big Sky All-Academic selection.
- As senior, started all 13 games at left offensive tackle. Contributed 113 knockdown blocks and 17 blocks that resulted in touchdowns while allowing just two sacks all season.
- As junior, started every game at left tackle for second-consecutive season and earned honorable mention All-Big Sky Conference. Totaled 61 knockdown blocks with seven blocks resulting in touchdowns.
- As sophomore, started all 11 games at left tackle and earned honorable mention All-Big Sky honors.
- As redshirt freshman, played in eight games as defensive end and defensive tackle with two starts and totaled 17 tackles, 1.5 sacks, three tackles for loss, one forced fumble and one fumble recovery.
- Graduated in March 2005 with double major in finance and economics.

#### **PERSONAL:**

- Married to Katherine (July 2006), couple resides in Nashville and maintains close connections in Vancouver, Wash.
- Named second-team All-Greater St. Helens League as tight end at Mountain View (Vancouver, Wash.) High School after recording 18 receptions for 306 yards and three touchdowns as senior. Also collected 40 tackles and two sacks as defensive lineman.
- Earned All-League honors for Mountain View basketball team and also threw javelin for track & field team (long throw of 185 feet).
- Earned scholar-athlete honors three times in basketball, twice in track and once in football.
- List of favorites: (movies) "The Dark Knight," "Anchorman," "Borat," "Hitman" and "The 40-Year-Old Virgin"; (TV shows) "Family Guy," "The Office" and "Seinfeld"; (actor) Will Ferrell; (music artist) Brian McKnight; (video games) Madden NFL Football and Call of Duty; (school subject) finance; (food) City House pork belly ham pizza; and (book) "The Da Vinci Code."
- Born Mihkel Roos on Oct. 5, 1982 in Tallinn, Estonia.

### **MICHAEL ROOS' NFL STATISTICS**

REGU	LAR SEASON			
Year	Team	GP	GS	
2005	Tennessee	16	16	
2006	Tennessee	16	16	
2007	Tennessee	16	16	
2008	Tennessee	16	16	
2009	Tennessee	16	16	
2010	Tennessee	16	16	
2011	Tennessee	16	16	
2012	Tennessee	15	15	
2013	Tennessee	16	16	
NFL T	otals	143	143	

#### **PLAYOFFS**

Year	Team	GP	GS	
2007	Tennessee	1	1	
2008	Tennessee	1	1	
Playof	f Totals	2	2	

#### **Starts Breakdown:**

2005 - LT 1, RT 15; 2006 - LT 16; 2007 - LT 16 (Playoffs 1); 2008 - LT 16 (Playoffs 1); 2009 - LT 16; 2010 - LT 16; 2011 - LT 16; 2012 - LT 15; 2013 - LT 16

#### **Additional Career Statistics**

Receptions - 1 for 7 yards (2005)

Tackles - 2 (2006), 2 (2007), 3 (2009), 1 (2010), 4 (2011), 1 (2012), 1 (2013)

Fumble Recoveries - 1 (2008), 1 (2013)



## **BISHOP SANKEY**

RUNNING BACK • 5'10" • 209 lbs • COLLEGE: WASHINGTON ACQUIRED: 2ND ROUND - 2014 • NFL EXP. (NFL/TITANS): ROOKIE HOMETOWN: WADSWORTH, OHIO

GAMES PLAYED/GAMES STARTED: 0/0 (PLAYOFFS: 0/0)



PRO: The Titans selected Bishop Sankey as the first running back off the board with the 54th overall pick in the 2014 NFL Draft. The 5-foot-10-inch, 209-pounder displays good vision and instincts to go along with extraordinary change of direction and athleticism. The University of Washington product possesses an athletic frame and low center of gravity as a runner, and is a threat out of the backfield as a receiver.

#### **CAREER HIGHLIGHTS:**

- As a junior, Sankey was a first-team All-Pac-12 selection, setting a school record with a career-best 1,870 rushing yards and 20 rushing scores.
- As a sophomore (2012), Sankey's 1,439 yards on the ground ranked fourth on Washington's annual record chart. He found the end zone 16 times on the ground, the third-highest total by a Husky in a campaign.

#### **TITANS TIDBITS:**

- Sankey's grandfather, Albert, had been blind in his left eye for more than 30 years. When Bishop was younger, Albert used to make a trip at the end of each summer from his home in Montgomery, Ala., to stay with his family in northeast Ohio. Over the summer months, Albert would be a regular at his grandson's peewee football games. By the time Bishop was in middle school, all his grandfather could see on the field were shadows. Finally after a cornea transplant restored sight in his right eye, Albert was able to see Bishop play for the first time at Stanford during his junior campaign.
- Sankey's father, Christopher, is in the Air Force and has been deployed three times to the Middle East.
- Sankey was featured on the ESPN documentary *Draft Academy* which followed him through the draft process.

#### **CAREER TRANSACTIONS:**

• The Wadsworth, Ohio, native was selected by the Titans in the second round (54th overall) the 2014 NFL Draft.

#### COLLEGE:

- During his three-year career at Washington, Sankey appeared in 38 games, starting his last 25 contests. He carried the ball 644 times for 3,496 yards and 37 touchdowns, adding 567 yards and one score on 67 receptions. His 3,496 career rushing yards were the third-most in Huskies' history. In 2013, with a 200-yard game against Washington State in the Apple Cup, he finished the game and the regular season with 1,775 yards for the season, breaking Corey Dillon's 1996 record of 1,695 yards. On the same play on which he passed Dillon, a seven-yard touchdown run in the third quarter, he also broke Napoleon Kaufman's UW career rushing touchdowns record, with his 35th. He decided to forego his senior season and enter the NFL draft in January 2013.
- AS A JUNIOR (2013), selected a team captain and was named second-team All-America by the Associated Press, the Football Writers Association of America and the Walter Camp Football Foundation, as well as third-team by Athlon. Earned first-team All-Pac-12 and also named second-team Academic All-Pac-12. Was named one of three finalists for the Doak Walker Award.
- Ended the season ranked first in the Pac-12 and fourth in the nation in rushing yards with 1,870, a school record and 10th-most in Pac-12 history. Also ranked fourth in the nation in rushing yards per game (143.8) and carries (327) and sixth with 20 rushing touchdowns.
- Against Boise State (8/31), opened the season by rushing for 161 yards and two scores on 25 carries.
- At Illinois (9/14), set then career-highs with 35 carries and 208 rushing

- yards in the win, where he scored one rushing touchdown while catching three passes for 63 yards and a 31-yard score.
- Against Arizona (9/28), broke Corey Dillon's school record with 40 carries in the win. Rushed for 161 yards and a touchdown.
- Against Oregon (10/12), was the first player during season to rush for 100 yards against the Ducks, going for 167 and two scores on 28 carries. Rushed for touchdowns from 60 and 25 yards out.
- Against California (10/26), rushed for a new career-high in the win, going for 241 yards and two touchdowns on 27 carries. The 241 yards were eighth-most in Washington history and passed 1,000 yards in the Cal game, becoming just the fourth UW back ever to rush for 1,000 yards in more than one season.
- At Oregon State (11/23), rushed for 179 yards and a career-high three touchdowns on 23 carries at Oregon State, tying the school record for career rushing touchdowns (34, Napoleon Kaufman, 1991-94).
- Against Washington State (11/29), rushed for 200 yards and a touchdown on 35 carries in the Apple Cup win, his third 200-yard game of the season.
- **AS A SOPHOMORE (2012),** earned honorable mention All-Pac-12 and won the Earle T. Glant "Tough Husky" Award at the team's postseason banquet. Finished the year with 1,439 yards, the third-highest total in UW single-season history. Also had 16 rushing touchdowns, the second-most ever at Washington. His 289 carries were third-most in school history. His 110.7 rushing yards per game ranked eighth at UW while points scored (16 touchdowns) were good for ninth on the Husky season charts.
- At California (11/2), added more career-bests when he rushed for 189 yards and two touchdowns on 29 carries.
- Against Utah (11/10), set a new career-high with 34 carries good for 156 yards and two scores. Also had four catches.
- At Colorado (11/17), ran for 130 yards on 23 carries and caught four passes for 48 yards in the win.
- Against Boise State (12/22), named the MVP of the MAACO Bowl Las Vegas when he rushed for a school bowl-record 205 yards on 30 carries while also catching six passes for 74 yards.
- **AS A FRESHMAN (2011),** saw action in 12 of the Huskies' 13 games, playing both at tailback and on special teams. Carried the ball 28 times for 187 yards with a touchdown. Caught six passes for 14 yards and returned seven kickoffs for 134 yards.
- Against Colorado (10/15), rushed for 71 yards and a touchdown on eight carries.
- At Southern California (11/12), rushed for 22 yards on four carries and caught four passes for 13 yards.
- Majored in communications at Washington.

- Splits time between Nashville and Los Angeles, Calif.
- Attended Gonzaga Preparatory School (Spokane, Wa.), lettering in football for three years. Moved to the state of Washington after spending his freshman year in Ohio, where he piled up 1,800 rushing yards on his school's freshmen team.
- Was a two-time Seattle Times all-state selection at running back and finished his career as all-time leading rusher in Greater Spokane League history with 4,355 yards.
- As a senior in 2010, named the Inland Northwest Youth Awards Male Athlete of the Year, 4A first-team all-state by the Associated Press and Greater Spokane League MVP. Rushed for 2,518 yards as a senior, also a GSL record.
- As a junior, rushed for 2,011 yards and 17 touchdowns in nine games,

earning first-team All-GSL and honorable mention 4A all-state from the AP. | • Born Bishop Shaquille Sankey on Sept. 15, 1992 in Wadsworth, Ohio.

- · Lettered with the outdoor track team for three seasons, performing as a sprinter, a jumper and on the relay teams.
- Follow Sankey on Twitter and Instagram at @BishopSankey.
- List of favorites: (TV show) "Martin"; (movie) "Friday Night Lights"; (music artists) Tasha Cobbs, Kirk Franklin, Drake, J. Cole and Fred Hammond; (school subject) history; (actor) Will Smith; (book) self-improvement books and non-fiction; (childhood sports hero) Javon Ringer, who he followed closely from his childhood in Ohio; (childhood sports team) Cleveland Indians; (video game) any sports game; and (food) Italian, especially pasta.

				BISI	HOP:	SAN	KEY	'S C	OLL	EGE	STA	TIST	ics					
REGU	LAR SEASON				RUS	SHING				R	ECEIV	ING		K	ICKOF	F RET	URN	S
Year	Team	GP	GS	No	Yds	Avg	Lg	TD	No	Yds	Avg	Lg	TD	No	Yds	Avg	Lg	TD
2011	Washington	12	0	28	187	6.7	33	1	6	14	2.3	6	0	7	134	19.1	30	0
2012	Washington	13	12	289	1,439	5.0	61t	16	33	249	7.6	42	0	0	0	-	0	0
2013	Washington	13	13	327	1,870	5.7	60t	20	28	304	10.9	40	1	0	0	-	0	0
Colleg	e Totals	38	25	644	3,496	5.4	61t	37	67	567	8.5	42	1	7	134	19.1	30	0

#### Single-Game Highs

Rushing Attempts - 40 vs. Arizona (9/28/13) Rushing Yards - 241 vs. California (10/26/13) Long Rush - 61t vs. Stanford (9/27/12)

Rushing Touchdowns - 3 at Oregon State (11/23/13)

Receptions - 6 (Twice, last vs. Boise State 12/22/12)

Receiving Yards - 74 vs. Boise State (12/22/12)

Long Reception - 42 vs. Boise State (12/22/12) Receiving Touchdowns - 1 at Illinois (9/14/13)

#### **Additional Career Statistics**

Tackles - 1 (2013), 1 (2012)





## JASON SCHEPLER

TIGHT END • 6'2" • 262 lbs • COLLEGE: NORTHERN ILLINOIS ACQUIRED: FREE AGENT - 2014 • NFL EXPERIENCE: 1/1 HOMETOWN: SYCAMORE, ILL. GAMES PLAYED/GAMES STARTED: 0/0 (PLAYOFFS: 0/0)



PRO: Jason Schepler was originally signed as a rookie free agent by the San Francisco 49ers following the 2013 NFL Draft. The 6-foot-2-inch, 262-pounder spent training camp with the 49ers before being released on the final cutdown. The Northern Illinois product was signed by the Titans in the offseason to provide depth at the tight end and fullback spots.

#### **TITANS TIDBITS:**

- At Northern Illinois where he majored in electrical engineering, Schepler earned first place with his senior design group for the design and production of an interval timer.
- Schepler's sister, Justine, also attended Northern Illinois and was a member of the volleyball team.

#### **CAREER TRANSACTIONS:**

- The Sycamore, Ill., native was originally signed by the San Francisco 49ers as an undrafted free agent on May 14, 2013.
- Waived by the 49ers on June 3, 2013 and re-signed by the team on June 10, 2013.
- Waived by the 49ers on Aug. 31, 2013.
- Signed by the Titans to a future contract on Jan. 4, 2014.

#### COLLEGE:

- Played in 49 games with 26 starts for Northern Illinois, catching 14 passes for 177 yards and two touchdowns in his career.
- Selected second-team Academic All-American as a senior. Named team captain and caught three passes for 65 yards and a touchdown, helping the Huskies earn a berth in the Orange Bowl. He served as a key blocker for Northern Illinois, which ranked 12th in the NCAA in rushing in 2012 (238.2 yds. per game).
- In 2011, redshirted after injuring his knee during 2011 spring drills.
- In 2010, saw action in all 14 games as NIU's starting tight end. Totaled a career-best eight catches for 93 yards to average 11.6 yards per reception. Selected to the 2010 All-MAC third team by league coaches and was named the team's 2010 Tight End/Fullback of the Year.
- In 2009, played in 10 games and started four at tight end, including the first three games of the season. Slowed by an elbow injury and played with a brace over the final half of the year. Recorded his first collegiate touchdown on a four-yard pass in NIU's victory over Western Illinois. That was the lone catch on the season for the tight end, who is most often used as a blocker in the Huskies' multiple set offense.
- In 2008, saw action in 11 games as a member of special teams and as a backup tight end. Caught two passes for 15 yards. As an up-man on the kickoff unit, returned four kickoffs for 57 yards.
- Graduated with a degree in electrical engineering with a 3.8 GPA from Northern Illinois.

#### PERSONAL:

Was a three-year letterwinner at Sycamore (III.) High School.

- Named his team's defensive most valuable player as a senior and helped the Spartans to the IHSA playoffs. Named DeKalb Daily Chronicle's 2008 Male Athlete of the Year.
- Earned first team all-conference honors as a junior.
- Wrestled at Sycamore, going 42-6 on the mat in his final season. Earned all-conference honors four times as a heavyweight, where he earned allstate accolades as a junior and was a state qualifier as a senior. Holds the Sycamore record for falls in a career, and ranks third on the school's all-time wins list.
- · Also holds the Spartan record in the discus.
- As a senior, named a second-team Academic All-American by CoSIDA and first-team CoSIDA Academic All-District selection.
- An Academic 2010 All-MAC selection by league faculty representatives.
- Nominated for the Allstate AFCA Good Works Team and the Senior CLASS Award.
- Last name is pronounced SHEP-lur.
- Born Jason Howard Schepler on Feb. 6, 1990 in Sycamore, Ill.





## **ADAM SCHILTZ**

TIGHT END • 6'4" • 256 lbs • COLLEGE: EMPORIA STATE ACQUIRED: FREE AGENT - 2013 • NFL EXPERIENCE: 1/1 HOMETOWN: PONCA CITY, OKLA. GAMES PLAYED/GAMES STARTED: 0/0 (PLAYOFFS: 0/0)



PRO: Adam Schiltz was originally signed as a rookie free agent by the Houston Texans following a minicamp tryout with the team. The 6-foot-4-inch, 256-pounder spent training camp with the Texans before being released on the final cutdown. The Emporia State product spent the 2013 season on the Titans' practice squad and provides depth at both the tight end position and on special teams units.

#### **TITANS TIDBITS:**

 Schiltz entered Emporia State as a 225-pound freshman who had never played a down at tight end in his life. He was a high school quarterback before transitioning to tight end in college.

#### **CAREER TRANSACTIONS:**

- The Ponca City, Okla., native was originally signed by the Houston Texans as an undrafted free agent on June 6, 2013.
- · Waived by the Texans on Aug. 27, 2013.
- Signed by the Titans to their practice squad on Sept. 2, 2013.
- Signed by the Titans to a future contract on Dec. 31, 2013.

#### **SEASON RECAPS:**

**2013 (0/0 - Tennessee):** Spent training camp with the Houston Texans before being released prior to the regular season. Signed by the Titans to their practice squad on Sept. 2 and spent the entire season in that capacity.

#### **COLLEGE:**

- Played four seasons at Emporia State and tallied 105 career receptions for 1,290 yards and six receiving touchdowns. Started 31 of 44 games in which he played.
- As a senior (2012), started all 12 games and set career-highs in receptions, receiving yards and receiving touchdowns with 44 receptions for 560 yards (12.7 average) and four touchdowns.
- As a junior (2011), started all 11 games and ranked third on the team in catches and receiving yards with 33 for 425 yards along with one touchdown reception.
- As a sophomore (2010), totaled 10 receptions for 88 yards and one touchdown on the season. Started two games and played in 10 contests.

- As a freshman (2009), finished fourth on the team in both receptions and receiving yards with 18 for 217 yards. Started six games and played in all 11 contests.
- Graduated with a degree in health promotion from Emporia State.

- Married to Kelsey Schiltz.
- Attended Ponca City (Okla.) High School and was named an Oklahaoma Coaches Association All-Star.
- Played quarterback in high school and threw for 1,500 yards during his senior season.
- · Last name pronounced Shillts.
- Born Adam Michael Schiltz on June 27, 1990 in Ponca City, Okla.



### **BRIAN SCHWENKE**

CENTER • 6'3" • 318 lbs • COLLEGE: CALIFORNIA ACQUIRED: 4TH ROUND - 2013 • NFL EXP. (NFL/TITANS): 2/2 HOMETOWN: OCEANSIDE, CALIF. GAMES PLAYED/GAMES STARTED: 9/9 (PLAYOFFS: 0/0)



PRO: The Titans continued to rebuild their interior offensive line in the fourth round of the 2013 NFL Draft, selecting California center Brian Schwenke. A nimble athlete with a thick build, the 6-foot-3-inch, 318-pounder started nine games at center duing his rookie campaign. Schwenke began his impressive post-college showing at the 2013 Senior Bowl, when he fared well in practices and started for the winning South squad. At the 2013 NFL Combine, he ranked among the event's top offensive linemen in several categories, including the three-cone drill (tied for second place at 7.31 seconds), 40-yard dash (sixth at 4.99 seconds), broad jump (tied for 10th at 108 inches) and bench press (tied for eighth with 31 reps of 225 pounds).

#### **CAREER HIGHLIGHTS:**

- As a rookie in 2013, Schwenke started all nine contests in which he appeared at center for the Titans.
- As a senior at Cal, Schwenke played center for the first time. He started all 12 games for the Golden Bears and was named first-team All-Pac-12 by the league's coaches.

#### **TITANS TIDBITS:**

- Schwenke was an avid surfer during the time he spent living in Hawaii as a result of his father's job in the Navy.
- His father, Brian Sr., was a SERE (Survival, Evasion, Resistance and Escape) trainer in the Navy from 1990–2002.
- Schwenke spent time training prior to the 2013 NFL Draft with the Titans' eventual first-round pick, guard Chance Warmack.

#### **CAREER TRANSACTIONS:**

• A native of Oceanside, Calif., Schwenke was selected by the Titans in the fourth round (107th overall) of the 2013 NFL Draft.

#### **SEASON RECAPS:**

**2013** (9/9): Started nine games at center in his rookie campaign. Was inactive for seven games, including the first six contests. Appeared in his first career NFL game and registered the start at center against San Francisco (10/20/13).

- Against San Francisco (10/20), made his first career NFL start at center.
- At St. Louis (11/3), started at center and blocked for Titans' ball carriers to gain 198 rushing yards on 35 carries (5.7 avg.).
- Against Jacksonville (11/10), started at center before leaving the game early in the second quarter with an injury.
- At Oakland (11/24), started at center and was a part of an offensive front that protected Ryan Fitzpatrick, allowing him to throw for 320 yards and two touchdowns
- Against Arizona (12/15), started at center and helped protect Ryan Fitzpatrick allowing him to throw for a career-high 402 yards. Recovered a Ryan Fitzpatrick fumble and rumbled for four yards in the first quarter.
- At Jacksonville (12/22), started at center and helped open holes for Titans ball carriers to accumulate 182 yards on the ground.

#### COLLEGE:

- In four seasons with the California Golden Bears (2009-12), he played in 48 of 50 possible games. Started 36 of 37 possible contests over his final three campaigns. Started games at three different positions during his career, making 16 starts at left guard, 12 at center and eight at right guard.
- As a senior (2012), named first-team All-Pac-12 by the league's coaches and second-team All-Pac-12 by Phil Steele in his first season as the team's starting center. Added a pair of team honors by capturing the Brick Muller Award as Cal's Most Valuable Lineman and a Cort Majors Team Captain

Award. Became one of only five Cal players to start each of the team's 12 games. Moved to center for the first time at Cal during spring practice after spending most of the first three seasons of his collegiate career at guard.

- As a junior (2011), played in and started 12 of the team's 13 games at left guard, missing a contest against Washington State (11/5) due to illness that was the only missed start by the team's five starting offensive linemen all season. Totaled four pancakes, 28 knockdowns and 17 cut blocks.
- As a sophomore (2010), started all 12 games, with the first eight starts coming at left guard before he was moved to right guard for his final four starts.
- As a freshman (2009), played in 12 of 13 possible games off the bench primarily on special teams and as a reserve offensive lineman. He was one of only three true freshmen to play in 2009 along with kicker Vincenzo D'Amato and tailback Isi Sofele.
- Graduated in December 2012 with a degree in political science.

- Married to Mandi, and the couple splits time between Nashville and San Diego.
- Attended Oceanside (Calif.) High School, where he was regarded as the state of California's 60th-best overall prospect by Rivals, which also rated him the 44th-best offensive guard in the nation. Ranked as the nation's No. 9 offensive player by ESPN. Named first-team All-State, All-Area, All-County, All-San Diego Section and All-Valley League as a senior in 2008. Added All-Region accolades from both Prepstar and SuperPrep during his senior campaign for a team that finished with a 12-0-1 record and won a regular-season Valley League title, as well as a San Diego Section crown. Also played defense as a senior, contributing 17 tackles.
- As a junior in 2007, selected first-team All-Valley League, second-team All-County and second-team All-State, as his squad finished 12-1 overall and won the state title.
- On Twitter: @BrianSchwenke
- On Instagram: @bmschwenke
- One of his best friends is former University of Kentucky and current Detroit Lions guard Larry Warford.
- List of favorites: (movie) "Pulp Fiction"; (TV show) "Big Bang Theory"; (actor) Tom Hardy; (music artists) Radiohead and Led Zeppelin; (car) his Dodge SRT-10 with a Viper engine; (books) *Harry Potter* series by J. K. Rowling and *The Lord of the Rings* series by J.R.R. Tolkien; (favorite athlete as a child) Jerome Bettis; (video games) Halo and Call of Duty; (school subject) political science; and (food) Kalua pork fried rice.
- Born Brian Max Schwenke Jr. in Waukegan, Ill., on March 22, 1991.

## **BRIAN SCHWENKE'S NFL STATISTICS**

#### **REGULAR SEASON**

Year	Team	GP	GS	
2013	Tennessee	9	9	
NFL T	otals	9	9	

## Starts Breakdown: 2013 - C 9

<u>Additional Career Statistics</u> Fumble Recovery - 1 for 4 yards (2013)

Tackles - 2 (2013)



## **COTY SENSABAUGH**

CORNERBACK • 5'11" • 187 lbs • COLLEGE: CLEMSON ACQUIRED: 4TH ROUND - 2012 • NFL EXP. (NFL/TITANS): 3/3 HOMETOWN: KINGSPORT, TENN.

GAMES PLAYED/GAMES STARTED: 30/6 (PLAYOFFS: 0/0)



PRO: The Titans used their fourth-round pick in the 2012 NFL Draft on cornerback Coty Sensabaugh. The 5-foot-11-inch, 187-pounder contributed immediately as a rookie by appearing in all 16 games primarily on special teams and as a slot corner in the nickel package. He continued in the nickel role in his second season. Respected for his work ethic and intelligence, Sensabaugh also possesses tremendous athleticism. Considered a late bloomer by many after beginning his college career as a special teams player and reserve cornerback, he nevertheless became one of the Clemson's top performers by the end of his tenure in Death Valley.

#### **CAREER HIGHLIGHTS:**

- In 2013, Sensabaugh continued his role as the team's nickel defensive back. He registered 37 tackles and six passes defensed in 14 games.
- As a rookie in 2012, Sensabaugh played in all 16 games and notched 27 tackles and three passes defensed.

#### TITANS TIDBITS:

- Beginning in 2013, he has taken a day each offseason to run the Sensabaugh Camp Classic at Dobyns-Bennett High School in Kingsport, Tenn
- During the 2013 offseason, Sensabaugh launched a 10-week campaign to become The Leukemia & Lymphoma Society Man of the Year in Nashville. He personally titled his campaign "A Fight for Jamaar" in honor of his brother. When Sensabaugh was 11, his older brother, Jamaar, died from leukemia a week after being diagnosed. Unique events that highlighted Coty's personal campaign included a fashion show with his teammates, as well as a fellowship dinner in his hometown of Kingsport. Sensabaugh is determined to launch a non-profit organization in Jamaar's name to raise awareness and money to combat the disease, and he wants to continue to be an active spokesperson for the cause.
- He grew up on the same street in Kingsport, Tenn., as his second cousin, former NFL safety Gerald Sensabaugh.
- · Sensabaugh is a self-described "shoe fanatic."

#### **CAREER TRANSACTIONS:**

• The Kingsport, Tenn., native was selected by the Titans in the fourth round (115th overall) of the 2012 NFL Draft.

#### **SEASON RECAPS:**

**2013 (14/3):** Played in 14 games with three starts at nickel back and registered 37 tackles, including a stop for loss, six passes defensed and two fumble recoveries. Collected six special teams tackles on coverage units. Placed on injured reserve on Dec. 18, 2013. Tied for the team lead in passes defensed once in 2013 (vs. JAX).

- At Pittsburgh (9/8), tallied four tackles. Collected a special teams tackle on coverage units. Broke up a deep pass intended for Jerricho Cotchery in the fourth quarter.
- Against N.Y. Jets (9/29), posted three tackles and a pass defensed.
   Notched a special teams stop on coverage units. Batted down a pass intended for Kellen Winslow in the fourth quarter.
- Against Kansas City (10/6), recorded a tackle and a fumble recovery before leaving the game in the third quarter with an injury. Posted a special teams tackle on coverage units. Pounced on a Jamaal Charles fumble that was forced by Michael Griffin at the Chiefs' 48-yard line in the second quarter.
- At Seattle (10/13), tallied four tackles, including a stop for loss. Stuffed Golden Tate for a three-yard loss on a short pass in the third quarter.
- At St. Louis (11/3), collected three tackles and a fumble recovery.
   Stopped a Rams' drive by recovering a Benny Cunningham fumble at the

Titans' 10-yard line in the first stanza.

- Against Jacksonville (11/10), started at cornerback as the team opened the game in a nickel package and notched a pass defensed. Halted a Jaguars' drive by breaking up a third-and-six pass intended for Ace Sanders in the first quarter.
- Against Indianapolis (11/14), tied a then-career high with five tackles. Notched a solo special teams tackle on coverage units.
- Against Arizona (12/15), compiled a career-high seven tackles and a pass defensed. Forced the Cardinals to punt by breaking up a pass intended for Larry Fitzgerald on third-and-11 in the second quarter.

**2012** (16/3): Saw action in all 16 games with three starts as a rookie at cornerback and registered 27 tackles and three passes defensed. Collected four special teams tackles on coverage units. Played in his first career NFL game against New England (9/9/12). Made his first career start at cornerback against Chicago (11/4/12). Tied for the team lead in passes defensed once in 2012 (at MIA). Tied for the team lead in special teams tackles twice in 2012 (at MIN, vs. NYJ).

- Against New England (9/9), made his NFL debut as a reserve on special teams, while seeing limited action at cornerback.
- At Minnesota (10/7), tied for the team lead with a special teams tackle.
   Stonewalled Marcus Sherels for no gain on a punt return in the second quarter.
- At Chicago (11/4), made his first career NFL start as the nickel back and notched five tackles.
- At Miami (11/11), played as a reserve as the team's nickel back and recorded three solo tackles and two passes defensed. Broke up a pass intended for Jabar Gaffney in the third quarter. Halted a Dolphins' drive by deflecting a short pass intended for Davone Bess on third-and-five in the final stanza.
- At Indianapolis (12/9), saw action as a reserve at cornerback and tallied three solo tackles and a pass defensed. Knocked down a pass intended for Dwayne Allen late in the second quarter.
- At Green Bay (12/23), started at cornerback as the team opened the game in the nickel package and totaled four tackles.

#### **COLLEGE:**

- In four seasons at Clemson, Sensabaugh appeared in 52 games with 17 starts. He totaled 87 tackles, two tackles for loss, four interceptions, two quarterback pressures and 18 passes defensed. He had one interception in each of his four seasons. After sitting out the first game of his redshirt freshman season, Sensabaugh went on to play in 52 of Clemson's next 53 contests, including starts in all 14 games as a senior.
- As a senior (2011), named permanent team co-captain and started all 14 games. Concluded the campaign with 40 tackles, one tackle for loss, one interception, two quarterback pressures, and a team-high 13 passes defensed. Credited with 993 snaps, which set a school record for a defensive player.
- As a junior (2010), notched 28 tackles, a tackle for loss, an interception and two passes defensed in 13 games (three starts).
- As a sophomore (2009), played in 13 games and registered 14 tackles, one interception and two passes defensed. Saw action on defense in 10 total contests and participated exclusively on special teams in three games.
- As a redshirt freshman (2008), spent the season as a second-team cornerback. Did not play in the season-opener but played in each of the last 12 contests. Played on defense in nine contests in addition to regular duty on special teams. Totaled five tackles and one interception.
- · Redshirted in 2007.
- Graduated in May 2011 with a degree in communication studies.

#### **PERSONAL:**

- Single, splits time between Nashville and Kingsport, Tenn.
- Named team MVP as a senior at Dobyns-Bennett (Kingsport, Tenn.) High School after totaling four interceptions as a defensive back and 48 receptions for 915 yards and 14 touchdowns as a wide receiver. Helped his team advance to the state quarterfinals after earning a 12-1 record and conference title.
- Also played basketball for four years and was a starting guard for two years. He led the team as a junior with 17.3 points per game.
- Ran multiple events in track, including the 100-meter, 200, 100 relay and 200 relay.
- Follow Sensabaugh on Twitter at @cotysense.
- List of favorites: (movie) Friday; (TV show) "Martin"; (actor) Denzel Washington; (music artist) Jay-Z and Nas; (school subject) history; (car)

Benz S550; (food) "my mom and dad's cooking"; (sports heroes) Penny Hardaway; and (favorite sports team other than the Titans) Miami Heat.

• Born Coty Alexander Sensabaugh on Nov. 15, 1988 in Kingsport, Tenn.

									C	DT	Y:	SE	N	S	ΑE	BA	UC	ìH'	'S (	AN	ΙΞ	-B	<b>Y-</b> (	A£	M	E											
	nnessee																		2013 Ten																		
Date	Орр	W/L	P/S	Tot S	Solo A	sst	Sk		QBP	TFL	Int -	Yds -	TD P	D FI	F FR	- Yds	s SpT	.   [	Date	Орр	W/L	P/S	Tot S	olo A	sst	Sk	- Yds	QBP	TFL	Int - Y	/ds -	TD F	ו סי	FF F	R - Y	ds S	pΤ
Sept 9	NE	L	p	0	0	0	0.0	0.0	0	0	0	0	0	0 (	0 0	(	0 0		Sept 8	@ Pit	W	р	4	3	1	0.0	0.0	0	0	0	0	0	0	0	0	0	1
Sept 16	@ SD	L	p	2	1	1	0.0	0.0	0	0	0	0	0	0 (	0 0	(	0 0		Sept 15	@ Hou	L	S	2	0	2	0.0	0.0	0	0	0	0	0	0	0	0	0	2
Sept 23	Det	W	p	2	2	0	0.0	0.0	0	0	0	0	0	0	0 0	(	0 0		Sept 22	SD	W	р	4	3	1	0.0	0.0	0	0	0	0	0	0	0	0	0	0
Sept 30	@ Hou	L	р	0	0	0	0.0	0.0	0	0	0	0	0	0 (	0 0	(	0 0		Sept 29	NYJ	W	p	3	2	1	0.0	0.0	0	0	0	0	0	1	0	0	0	1
Oct 7	@ Min	L	p	0	0	0	0.0	0.0	0	0	0	0	0	0 (	0 0	(	) 1		Oct 6	KC	L	p	1	1	0	0.0	0.0	0	0	0	0	0	0	0	1	0	1
Oct 11	Pit	W	p	0	0	0	0.0	0.0	0	0	0	0	0	0 (	0 0	(	0 0	(	Oct 13	@ Sea	1	n	4	4	0	0.0	0.0	0	1	0	0	0	0	0	0	0	0
Oct 21	@ Buf	W	D	0	0	0	0.0	0.0	0	0	0	0	0	0 (	0 0	. (	0 0		Oct 20	SF	ī	n	1	1	0	0.0	0.0	0	0	0	0	0	1	0	0	0	0
Oct 28	Ind	L	D	0	0	0	0.0	0.0	0	0	0	0	0	0 (	0 0	. (	) 1	- 1	Nov 3	@ StL	W	n	3	3	٥	0.0	0.0	n	0	0	0	0	0	0	1	0	0
Nov 4	Chi	Ī	S	5	4	1	0.0	0.0	0	0	0	0	0	0 1	no		n 0		Nov 10	Jax	ï	ç	n	n	٥	0.0	0.0	٥	0	٥	٥	0	1	٥	'n	٥	0
Nov 11	@ Mia	w	n	3	3	'n	0.0	0.0	n	0	0	n	n	2	n n		) N		Nov 14	Ind	ī	n	5	5	٥	0.0	0.0	0	0	٥	٥	0	١	٥	0	٥	1
Nov 25	@ Jax	ï	P n	2	2	٥	0.0	0.0	٥	0	٥	٥	n	0	n n		0		Nov 24		W	۲	0	0	٥			0	0	0	0	0	0	0	0	0	0
Dec 2	Hou	-	p	1	4	٥	0.0	0.0	٥	0	٥	٥	٥	0 1	0 0 0 0		) (			@ Oak	VV	p	0	0	0	0.0	0.0	0	0	0	0	0	0	0	0	0	0
	@ Ind	-	þ	2	2	٥	0.0	0.0	0	0	0	0	٥	1 1	0 0		) (	- 1	Dec 1	@ Ind	L	þ		1	1	0.0	0.0	0	0	0	0	0	1	0	0	0	0
Dec 9		L M	þ	٥	٥	0	0.0	0.0	0	0	0	0	0	0	0 0		) (		Dec 8	@ Den	L	8	1	1	0	0.0	0.0	0	0	0	0	0	1	0	0	0	0
Dec 17	NYJ	W	р		2	0	0.0	0.0	0	0	0	0	0	0 !	0 0		J 1		Dec 15	Ari	L	р	/	5	2	0.0	0.0	. 0	0	_0		0	1	0	0	0	0
Dec 23	@ GB	L	8	4	2	2	0.0	0.0	0	0	U	U	U	0 1	U U	(	) (		Dec 22	@ Jax					Pl	aced	on injure	ed resei	rve on	Dec.	18, 20	J13					
Dec 30	Jax	W	S	3	3	0	0.0	0.0	0	0	0	0	0	0 (	U O	(	) 1	. [	Dec 29	Hou																	
Totals		6-10	16/3	27	23	4	0.0	0.0	0	0	0	0	0	3	0 0	(	0 4	1	Totals		5-9	14/3	37	29	8	0.0	0.0	0	1	0	0	0	6	0	2	0	6
																		- 1																			

				C	PYTC:	SEN	SAB	AUG	iH'S	NFL	.ST/	ATIS	TIC	5					
REGUI	LAR SEASON	I		TAC	KLES						INT	ERCE	PTIOI	NS		FUN	/BLE	S	
Year	Team	GP	GS	Tot	Solo	Asst	Sk	Yds	QBP	TFL	No	Yds	Lg	TD	PD	FF	FR	Yds	SpT
2012	Tennessee	3	27	23	4	0.0	0.0	0	0	0	0	0	0	3	0	0	0	4	
2013	Tennessee	3	37	29	8	0.0	0.0	0	1	0	0	0	0	6	0	2	0	6	
NFL To	otals	30	6	64	52	12	0.0	0.0	0	1	0	0	0	0	9	0	2	0	10

#### **Single-Game Highs**

Tackles - 7 vs. Arizona (12/15/13)
Pass Defensed - 2 at Miami (11/11/12)

Fumble Recovery - 1 (Twice, last at St. Louis 11/3/13)

Special Teams Tackles - 2 at Houston (9/15/13)



## **CHRIS SPENCER**

CENTER/GUARD • 6'3" • 308 lbs • COLLEGE: MISSISSIPPI ACQUIRED: UNRESTRICTED FREE AGENT (CHI) - 2013 NFL EXP. (NFL/TITANS): 10/2 • HOMETOWN: FLORA, MISS. GAMES PLAYED/GAMES STARTED: 121/90 (PLAYOFFS: 6/6)



PRO: Chris Spencer was signed by the Titans as an unrestricted free agent during the 2013 offseason to provide veteran competition in the interior of the offensive line. The 6-foot-3-inch, 308-pounder is a versatile player that has starting experience at center and both guard spots. In his first campaign with the Titans, the former first-round selection appeared in all 16 games and started one contest at center. In his first eight NFL seasons, Spencer appeared in 105 games with 89 starts while playing with the Chicago Bears (2011-2012) and Seattle Seahawks (2005-2010).

#### **CAREER HIGHLIGHTS:**

- In 2011, Spencer started 14 games at right guard and helped the Bears offense eclipse the 2,000-yard rushing mark (2,015), while averaging 4.4 yards per carry.
- In 2010, Spencer started all 16 games at center for the division champion Seahawks.
- In 2007, Spencer started all 16 games at center for the first time in his career and helped open holes for a Seahawks' rushing attack that amassed 1,619 yards on the ground.

#### **TITANS TIDBITS:**

- Spencer was part of the nationally ranked and undefeated Madison Central (Miss.) High School football team in 2000. The team had five future NFL players on the roster.
- Spencer has competition for the most athletic person in his family. His wife, Katherine, was an all-conference volleyball player at Coastal Carolina.

#### **CAREER TRANSACTIONS:**

- The Madison, Miss., native was originally selected by the Seattle Seahawks in the first round (26th overall) of the 2005 NFL Draft.
- Signed by the Chicago Bears as an unrestricted free agent on July 31, 2011.
- Signed by the Titans as an unrestricted free agent on April 5, 2013.

#### **SEASON RECAPS:**

**2013 (16/1 - Tennessee):** Appeared in all 16 games with one start at center in his first season with the Titans. Played primarily as a reserve on special teams.

- Against Jacksonville (11/10), entered the game at center early in the second quarter after Brian Schwenke left with an injury. Part of an offensive front that allowed just one sack on 42 pass attempts.
- Against Indianapolis (11/14), made his first start of the season at center.
- Against Houston (12/29), saw limited action as a reserve at left guard before Andy Levitre returned after dealing with an injury.

**2012** (10/5 – Chicago): Played in 10 games with five starts. Started three games at left guard and the final two contests at right guard. Dressed but did not play in four games. Was inactive for two games.

**2011 (15/14 – Chicago):** Started 14 of 15 games played at right guard. Helped Bears offense eclipse 2,000-yard rushing mark (2,015) for second time in 21 years, while averaging 4.4 yards per carry, highest team total since 1990. Did not play in Week 5 at Detroit (10/10) due to hand injury.

 Against Carolina (10/2), started at right guard when Matt Forte rushed for 205 yards, tied for second most in Bears single-game history.

**2010 (16/16, 2/2 – Seattle):** Started all 16 games at center for the second time in his career. Also started both postseason contests. Helped block for Matt Hasselbeck's 3,000-yard passing season.

**2009 (14/14 – Seattle):** Started all 14 games he played. Was inactive for the first two games because of injury. Started the next 11 contests at center before being moved to right guard for the final three games.

• At Arizona (11/15), while snapping the ball left handed after injuring his right thumb during practice, helped block for a rushing attack that posted 164 yards against the NFL's fourth-ranked run defense.

**2008 (11/11 – Seattle):** Started the first 11 games of the season at center. Was inactive for one game before being placed on injured reserve for the remainder of the campaign.

• Against St. Louis (9/21), helped team rush for 245 yards, the most since club record 320 yards against Houston (10/16/05).

**2007 (16/16, 2/2 – Seattle):** Started all 16 games at center for the first time in his career. Shifted to the center position following Robbie Tobeck's retirement in the offseason. Also started both postseason contests.

• At Atlanta (12/30), part of offensive line that helped team rush for 2007 season high 167 yards.

**2006 (16/13, 2/2 – Seattle):** Played in all 16 games, making 13 starts. Started five games at left guard before shifting to center. Started the final eight regular season games and both postseason contests at center.

- Against N.Y. Giants (9/24), made his first career start at left guard.
- Against Green Bay (11/27), helped Shaun Alexander to gain 201 yards on a franchise-record 40 carries on Monday Night Football.

**2005** (7/0, 0/0 – Seattle): As a rookie, played in seven games as a reserve. Was named to the PWA/PFWA All-Rookie Team. Helped block for 1,000-yard rushing season by Shaun Alexander.

#### **COLLEGE:**

- · Entered the draft after his junior season at Ole Miss.
- Started only one year at Ole Miss but performance earned regard as one of the elite blockers in college football.
- Started all 11 games at center for Rebels as a junior. Named All-SEC by Southeastern Football Saturdays. Earned honorable mention All-SEC honors from the Associated Press.
- Majored in Criminal Justice at Mississippi.

- Married to Katherine and has two sons, Jaxon and Maxwell, and a daughter, Madyson.
- Attended Madison Central High School and was considered one of the top linemen in the nation and top overall player from Mississippi as a senior.
- Earned Parade, SuperPrep, Prep Football Report, *USA Today* and Reebok's ESPN All-America first-team honors. Rated as second-best offensive lineman in nation by SuperPrep. Added Prepstar Super 30 All-Southeast Region and *Orlando Sentinel* All-Southern first-team accolades.
- Selected Player of Year in Mississippi by both Gatorade and Jeff Whitaker's Deep South Football publication.
- Helped Madison Central to Class 5A state championship in 1999 and a perfect 15-0 record.
- Won Class 5A Super Heavyweight power-lifting championship of Mississippi both junior and senior year. Holds all state prep lift records. Broke own state record senior year in powerlifting competition.
- List of favorites: (movie) "Life"; (TV show) "Game of Thrones"; (actor) Morgan Freeman; (music artist) Al Green; (school subject) Math; (food)

pizza; (sports hero) Jerry Rice; and (sports team as a child) San Francisco 49ers.

• Born Christopher Clark Spencer on March 28, 1982 in Madison, Miss.

## **CHRIS SPENCER'S NFL STATISTICS**

REGU	LAR SEASON			
Year	Team	GP	GS	
2005	Seattle	7	0	
2006	Seattle	16	13	
2007	Seattle	16	16	
2008	Seattle	11	11	
2009	Seattle	14	14	
2010	Seattle	16	16	
2011	Chicago	15	14	
2012	Chicago	10	5	
2013	Tennessee	16	1	
NFL T	otals	121	90	

#### **PLAYOFFS**

Year	Team	GP	GS	
2006	Seattle	2	2	
2007	Seattle	2	2	
2010	Seattle	2	2	
Playof	f Totals	6	6	

#### **Starts Breakdown:**

2006 - LG 5, C 8 (Playoffs C 2); 2007 - C 16 (Playoffs C 2); 2008 - C 11; 2009 - C 11, RG 3; 2010 - C 16 (Playoffs C 2); 2011 - RG 14; 2012 - LG 3, RG 2; 2013 - C 1





### **DAIMION STAFFORD**

SAFETY • 6'1" • 218 lbs • COLLEGE: NEBRASKA ACQUIRED: 7TH ROUND - 2013 • NFL EXP. (NFL/TITANS): 2/2 HOMETOWN: RIVERSIDE, CALIF.

GAMES PLAYED/GAMES STARTED: 16/0 (PLAYOFFS: 0/0)



PRO: The Titans selected hard-hitting, physical safety Daimion Stafford in the seventh round of the 2013 NFL Draft. Stafford played as a reserve safety in his rookie campaign and contributed immediately on special teams, appearing in all 16 contests. He developed a reputation as a sure tackler and playmaker during his two seasons at Chaffey (Rancho Cucamonga, Calif.) College and two seasons at the University of Nebraska.

#### **CAREER HIGHLIGHTS:**

- In 2013, Stafford was one of two Titans rookies, along with Chance Warmack, to play in all 16 games. Stafford ranked fourth on the team with 12 special teams tackles.
- As a senior at Nebraska, Stafford was named first-team All-Big Ten in a media poll after starting 14 games, leading the team with four interceptions and ranking second on the squad with 96 tackles.

#### **TITANS TIDBITS:**

- At Norco (Calif.) High School, his coach was Todd Gerhart, the father of Minnesota Vikings running back Toby Gerhart.
- Navigating through his youth was not always an easy process for Stafford and his two sisters. But thanks to the efforts of many, he persevered. Those that inspired and helped him included his mother, LaTanya Henderson; Norco High School guidance counselor Kristine McCollough; Norco football coach Todd Gerhart; and Daniel Kelley, the head of his "second family." Stafford spent time living with the Gerhart and Kelley families during high school.
- In his first game at Nebraska against Chattanooga, Stafford a made thunderous tackle and forced a fumble on the play. A replay of the hit on YouTube received over 60,000 views.

#### **CAREER TRANSACTIONS:**

• The Riverside, Calif., native was selected by the Titans in the seventh round (248th overall) of the 2013 NFL Draft.

#### **SEASON RECAPS:**

**2013 (16/0):** Appeared in all 16 games as a reserve in his rookie campaign and ranked fourth on the team with 12 special teams tackles and recovered an onside kick. Posted a tackle on defense. Led or tied for the team lead in special teams tackles twice in 2013 (vs. JAX, at IND).

- At Pittsburgh (9/8), made his NFL debut as a reserve on special teams coverage units and tallied a special teams tackle.
- At Houston (9/15), played as a reserve and compiled two special teams tackles on coverage units.
- Against Jacksonville (11/10), led the team with two special teams tackles on coverage units. Stuffed Ace Sanders for a two-yard loss on a punt return in the first quarter.
- At Oakland (11/24), posted a solo special teams tackle. Forced a Jacoby Ford fumble on a punt return but the loose ball was recovered by the Raiders.
- At Indianapolis (12/1), tied for the team lead with two special teams tackles.
- At Denver (12/8), saw limited action as a reserve safety and totaled a solo tackle on defense. Collected a special teams stop.
- Against Arizona (12/15), compiled a solo special teams stop. Pounced on Rob Bironas' onside kick with 44 seconds left in the fourth quarter.

#### COLLEGE:

• Stafford attended Nebraska after being one of the most highly soughtafter prospects in the junior-college ranks. He played in 21 total games at Chaffey College in Rancho Cucamonga, Calif., during the 2009 and 2010

seasons. Then, at Nebraska, he started 26 of 27 games and totaled 176 tackles, 1.5 sacks, a quarterback pressure, seven tackles for loss, four interceptions, 17 passes defensed, three forced fumbles and two fumble recoveries. His 176 tackles in his two seasons at Nebraska made up the fourth-best total in school history among two-year players.


- As a senior (2012), named first-team All-Big Ten from the media, BTN, ESPN and Phil Steele, while earning second-team honors from the league's coaches. Started 14 games and ranked second on the team with 96 tackles. He had a team-high four interceptions and added four tackles for loss, a sack, seven passes defensed, two forced fumbles and two fumble recoveries. Helped Nebraska lead the nation in opponent pass completion percentage, while ranking in the top 10 in pass efficiency defense and passing yards allowed.
- As a junior (2011), named honorable mention All-Big Ten by the media in his first season with the Cornhuskers. Totaled 80 tackles to rank third on the team and rank first among defensive backs. Added a team-high 10 pass breakups, along with three tackles for loss and a half sack.
- As a sophomore (2010), played in 11 games for Chaffey College and tied for the team lead with five interceptions. Ranked fourth on the squad with 62 tackles and added three tackles for loss, six total passes defensed. Led the team with 17 kickoff returns for 475 yards (27.9 avg.), including a 100-yard touchdown return (11/13 vs. Antelope Valley), and also returned nine punts for 136 yards (15.1 avg.).
- As a freshman (2009), played in 10 games and finished second on the team with 85 tackles during his first season with the Chaffey College Panthers. Led the defense with four interceptions and added 1.5 tackles for loss, 10 passes defensed, a forced fumble and a blocked kick. Also returned 12 punts for 201 yards (16.8 avg.) and a touchdown and returned five kickoffs for 133 yards (26.6 avg.).
- Majored in sociology.

- Single, splits time between Nashville and Norco, Calif., with two daughters, Genesis and Sophia.
- Attended Norco (Calif.) High School after transferring from Arlington (Riverside, Calif.) High School midway through his sophomore year.
- · Nicknamed Daymo.
- On Twitter: @daymo03
- On Instagram: @self3made
- List of favorites: (movie) "Menace II Society"; (TV show) "Criminal Minds"; (actor) Denzel Washington; (music artist) Don Trip; (school subject) sociology; (car) Audi; (video game) Madden NFL Football; (food) hamburgers; (athlete as a child) Brian Dawkins; and (pro sports teams as a child) Los Angeles Clippers and Philadelphia Eagles.
- Born Daimion Jerome Stafford on Feb. 18, 1991 in Riverside, Calif.

									D		МК	01	1	ST	AF	F	DR	D'S	GAN	ΛE	-B	<b>Y-</b> (	GA	W	ΙE											
	nnessee 1																	Nov 10	Jax	L	р	0	0	0	0.0	0.0	0	0	0	0	0	0	0	0	0	2
Date	Opp	W/L	P/S	Tot S	iolo A	\sst	Sk	- Yds	QBP	TFL	Int - \	rds -	TD P	D FF	FR-	Yds	SpT	Nov 14	Ind	L	р	0	0	0	0.0	0.0	0	0	0	0	0	0	0	0	0	1
Sept 8	@ Pit	W	р	0	0	0	0.0	0.0	0	0	0	0	0	0 0	0	0	1	Nov 24	@ Oak	W	р	0	0	0	0.0	0.0	0	0	0	0	0	0	0	0	0	1
Sept 15	@ Hou	L	р	0	0	0	0.0	0.0	0	0	0	0	0	0 0	0	0	2	Dec 1	@ Ind	L	p	0	0	0	0.0	0.0	0	0	0	0	0	0	0	0	0	2
Sept 22	SD	W	р	0	0	0	0.0	0.0	0	0	0	0	0	0 0	0	0	0	Dec 8	@ Den	L	p	1	1	0	0.0	0.0	0	0	0	0	0	0	0	0	0	1
Sept 29	NYJ	W	р	0	0	0	0.0	0.0	0	0	0	0	0	0 0	0	0	0	Dec 15	Ari	L	p	0	0	0	0.0	0.0	0	0	0	0	0	0	0	0	0	1
Oct 6	KC	L	р	0	0	0	0.0	0.0	0	0	0	0	0	0 0	0	0	0	Dec 22	@ Jax	W	p	0	0	0	0.0	0.0	0	0	0	0	0	0	0	0	0	0
Oct 13	@ Sea	L	р	0	0	0	0.0	0.0	0	0	0	0	0	0 0	0	0	1	Dec 29	Hou	W	p	0	0	0	0.0	0.0	0	0	0	0	0	0	0	0	0	0
Oct 20	SF	L	р	0	0	0	0.0	0.0	0	0	0	0	0	0 0	0	0	0	Totals		7-9	16/0	1	1	0	0.0	0.0	0	0	0	0	0	0	0	0	0	12
Nov 3	@ StL	W	p	0	0	0	0.0	0.0	0	0	0	0	0	0 0	0	0	0	l																		

				D/	AIMI	ON S	TAF	FOF	RD'S	NFL	. ST	ATIS	TIC	S					
REGU	LAR SEASON			TAC	KLES						INT	ERCE	PTIOI	NS		FUN	1BLE	S	
Year	Team	GP	GS	Tot	Solo	Asst	Sk	Yds	QBP	TFL	No	Yds	Lg	TD	PD	FF	FR	Yds	SpT
2013	Tennessee	16	0	1	1	0	0.0	0.0	0	0	0	0	Ö	0	0	0	0	0	12
NFL T	otals	16	0	1	1	0	0.0	0.0	0	0	0	0	0	0	0	0	0	0	12
	-Game Highs Il Teams Tackl I3)	es - 2	? (Thre	e time	es, last	at India	anapo	olis	Ons	ditiona side Re ecial Te	cove	y - 1 v	s. Ari	zona (	•	•	(11/2	24/13)	





## **CRAIG STEVENS**

TIGHT END • 6'3" • 263 lbs • COLLEGE: CALIFORNIA ACQUIRED: 3RD ROUND - 2008 • NFL EXP. (NFL/TITANS): 7/7 HOMETOWN: SAN PEDRO, CALIF. GAMES PLAYED/GAMES STARTED: 88/57 (PLAYOFFS: 1/0)



PRO: Craig Stevens is in his seventh season with the Titans and continues to assert himself as one of the NFL's best blocking tight ends. He was used as a reserve in that capacity in his first two seasons in addition to being a special teams contributor. In 2010, he moved into a full-time offensive role, playing 15 games with 13 starts. He continued in 2011 with 15 games and 11 starts and was rewarded early in the 2012 offseason with a new multi-year contract. The 6-foot-3-inch, 263-pounder set career-best marks in catches and receiving yards in 2012.

#### **CAREER HIGHLIGHTS:**

- In 2012, Stevens started 15 games at tight end and posted career-highs with 23 receptions and 275 receiving yards.
- Stevens produced a career-long 58-yard catch against the Denver Broncos on Sept. 25, 2011, which led to the Titans' game-winning touchdown.
- Stevens notched his first career touchdown at San Diego on Oct. 31, 2010, reaching the end zone on a one-yard pass from Vince Young.
- In 2009, he finished second on the team with 15 special teams tackles.
- Prior to entering the NFL, he recorded a 4.59-second 40-yard dash at the 2008 NFL Scouting Combine.

#### **TITANS TIDBITS:**

- Stevens enjoys designing and making furniture in his free time. He has a workshop in his garage and has made a variety of pieces, including end tables, shelving units, cabinets, chess sets and unique decorative fixtures.
- Stevens has picked up a new hobby in fly fishing. He has made several trips and even makes his own fly fishing nets.
- He has a younger brother, Eric, who signed as a rookie free agent with the St. Louis Rams in 2013 following a four-year career as a fullback at Cal. He has two other brothers, Jeff and Brett, who are firefighters with the L.A. City Fire Department.
- Stevens entered the NFL with one class remaining to obtain his degree in legal studies. He hopes to one day become involved in the law, following in the footsteps of his father, Mark, a deputy sheriff in L.A. County.
- Stevens switched his jersey number to 19 as a senior at Cal in honor
  of the late Mario Danelo, a close friend and kicker for the University of
  Southern California. Danelo, who wore No. 19 for the Trojans, died
  tragically in January 2007 in the friends' hometown of San Pedro, Calif.

#### **CAREER TRANSACTIONS:**

 The San Pedro, Calif., native was selected by the Titans in the third round (85th overall) of the 2008 NFL Draft.

#### **SEASON RECAPS:**

**2013 (15/14):** Played in 15 games with 14 starts at tight end and caught two passes for five yards. Was inactive for one contest. Registered two special teams tackles on coverage units.

- At Pittsburgh (9/8), started at tight end and helped open holes for Titans' rushers to gain 112 yards on the ground.
- Against San Diego (9/22), started at tight end and helped block for Titans' rushers to gain 170 yards on the ground.
- At St. Louis (11/3), started at tight end and helped block for Titans' ball carriers to gain 198 rushing yards.
- Against Jacksonville (11/10), started at tight end and hauled in one reception for six yards.
- At Oakland (11/24), started at tight end and caught one pass for a loss of a yard before leaving the game in the first quarter with an injury.
- At Jacksonville (12/22), started at tight end and helped open holes for

Titans ball carriers to accumulate 182 yards on the ground. Posted a special teams tackle.

• Against Houston (12/29), started at tight end and helped block for Titans' rushers to amass 151 yards.

**2012 (15/15):** Started 15 games at tight end and posted career-highs with 23 receptions and 275 receiving yards. Was inactive for the regular season finale with an injury. Led the team in receiving yards once in 2012 (at SD). Led the team in special teams tackles once in 2012 (vs. HST).

- Against Detroit (9/23), started at tight end and registered career-highs with five receptions and 63 receiving yards. Converted a third-and-seven with a 17-yard reception over the middle in the third quarter. Got the Titans' game-winning drive in overtime started with a 24-yard reception to the Titans' 44-yard line.
- At Houston (9/30), started at tight end and caught two passes for 24 yards, including a touchdown. Posted a special teams tackle on coverage units. Cut the Texans' lead to 14-7 with a 19-yard touchdown reception from Matt Hasselbeck with 7:52 remaining in the second quarter. Converted a fourth-and-three with a five-yard catch in the fourth quarter.
- At Buffalo (10/21), started at tight end and caught a 17-yard pass during the Titans' opening scoring drive on the first possession. Helped open holes for Chris Johnson to gain 195 yards on the ground.
- Against Indianapolis (10/28), started at tight end and recorded two receptions for 15 yards.
- At Chicago (11/4), started at tight end and caught two passes for 26 yards.
- Against N.Y. Jets (12/17), started at tight end and hauled in two receptions for 16 yards. Helped open holes for Titans' ball carriers to gain 167 yards on the ground.

**2011 (15/11):** Appeared in 15 games with 11 starts and totaled nine receptions for 166 yards and a touchdown. Led the team with an 18.4-yards per reception avg. Snared a career-long 58-yard reception against Denver (9/25/11). Tied for the team lead in special teams tackles once in 2011 (at ATL).

- Against Denver (9/25), hauled in a career-long 58-yard reception down to the Broncos' 25-yard line during the game-winning drive in the fourth quarter.
- At Cleveland (10/2), gave the Titans a 7-3 lead with a 12-yard touchdown catch with 3:25 remaining in the first quarter. Left the game in the second quarter with an injury and did not return. Collected a special teams tackle on coverage units.
- Against Cincinnati (11/6), hauled in a 25-yard pass over the middle during the Titans' first touchdown drive in the second quarter.
- Against Tampa Bay (11/27), helped open holes for Titans ball carriers to gain 202 yards on the ground.
- At Buffalo (12/4), helped block for Titans' rushers gain 187 yards on 31 carries (6.0 avg.).
- Against New Orleans (12/11), kickstarted the Titans' first scoring drive with a 31-yard grab. Posted a solo special teams tackle.

**2010 (15/13):** Appeared in 15 games with 13 starts at tight end and collected career highs with 11 receptions, 122 receiving yards and two touchdowns. Was inactive for one contest (11/21 against Washington).

At San Diego (10/31), tied a career high with two receptions for a career-best 29 receiving yards and his first career touchdown. Set up the Titans first touchdown with a career-long 28-yard reception in the second quarter. Two plays later, hauled in a one-yard touchdown pass in the back of the end zone with 8:08 remaining in the second quarter.

- Against Indianapolis (12/9), snared a career-high three receptions for 20 yards and a touchdown. Cut the Titans' deficit to a touchdown with a seven-yard scoring catch in the third quarter.
- Against Houston (12/19), helped clear the way for Titans' rushers to gain 147 yards on the ground.
- At Indianapolis (1/2), tracked down Antoine Bethea at the Titans' sevenyard line after a 101-yard return following Rob Bironas' missed 61-yard field goal.

**2009 (12/2):** In 12 games, finished second on the team with 15 special teams tackles. As a blocking tight end, contributed to Chris Johnson's 2,006-yard rushing season. He was inactive in four games and did not play in two contests.

- Against Houston (9/20), started and helped open holes for Titans' ball carriers to amass 240 yards on the ground.
- Against Buffalo (11/15), tied for the team lead with a career-high four special teams tackles.

**2008** (16/2, 1/0): As team's only rookie to play every game, earned two starts as second tight end. Recorded one reception for nine yards and also tied for fifth on the team with 10 special teams tackles.

- Against Jacksonville (9/7), made NFL debut as reserve tight end in season opener.
- Against Green Bay (11/2), made first NFL start at tight end.
- At Indianapolis (12/28), started at tight end and snared first career NFL reception on nine-yard pass.

#### COLLEGE:

- At Cal, was mainstay on Bears offense, appearing in 50 games (33 starts) in four seasons, one game shy of school record. His superior ability as a pass protector, run blocker and receiver helped him earn honorable mention All-Pac 10 honors after his sophomore and senior seasons and second-team All-Pac 10 following his junior year. Statistical totals included 51 receptions for 669 yards and seven touchdowns.
- As senior (2007), named honorable mention All-Pac 10 and was recipient of team's Frank J. Schlessinger Coaches award, given to player who demonstrates outstanding athletic ability, academic success and community service. Also earned Cort Majors award as offensive team captain. Started all 13 games and recorded 17 receptions for 204 yards (12.0 avg.) and three touchdowns.
- As junior (2006), named second-team All-Pac 10 after totaling 17 receptions for 239 yards and one touchdown in 13 games (seven starts).
   Received team's Cort Majors Captain award.

- As sophomore (2005), started every game and earned All-Pac 10 honorable mention recognition. Finished fifth on squad with 13 receptions for 165 yards and two touchdowns.
- As freshman (2004), played in every game and tallied one start, finishing season with four receptions for 61 yards and one touchdown. Earned Academic All-Pac 10 honorable mention.
- Redshirted in 2003 and earned Scout Team Player of the Year.
- Majored in legal studies.

' GAME-BY-GAME

#### **PERSONAL:**

- Married to Kathryn and has a son, Chase. The couple splits time between Nashville and San Pedro. Calif.
- Played tight end and linebacker at Palos Verdes Peninsula (Rancho Palos Verdes, Calif.) High School. As senior, named All-CIF, All-Area and team's Defensive Player of the Year after recording 127 tackles and four touchdown receptions.
- Cousin, Mike Tully, won silver medal in pole vault at 1984 Summer Olympics.
- List of favorites: (movie) "Legends of the Fall"; (TV shows) "Game of Thrones" and "True Blood"; (music) country, rock and roll, classic rock; (school subject) law classes; (books) mystery and science fiction novels; (video games) Guitar Hero, Call of Duty and Mario Kart; (sports teams other than Titans) Nashville Predators; and (food) cheeseburgers, steak and potatoes.
- Born Craig Chase Stevens, the son of Helene Mink and Mark Stevens, on Sept. 1, 1984 in San Pedro, Calif.

						CR	AIG S	TEV	EN
2008 Tenr	nesse	e Titans			RE	CEIVING			
Date		Орр.	W/L	P/S	No	Yds	Avg	Lg	TD
Sept 7		Jax	W	р	0	0	-	-	0
Sept 14	@	Cin	W	p	0	0	-	-	0
Sept 21		Hou	W	p	0	0	-	-	0
Sept 28		Min	W	p	0	0	-	-	0
Oct 5	@	Bal	W	p	0	0	-	-	0
Oct 19	@	KC	W	p	0	0	-	-	0
Oct 27		Ind	W	p	0	0	-	-	0
Nov 2		GB	W	S	0	0	-	-	0
Nov 9	@	Chi	W	р	0	0	-	-	0
Nov 16	@	Jax	W	p	0	0	-	-	0
Nov 23		NYJ	L	р	0	0	-	-	0
Nov 27	@	Det	W	р	0	0	-	-	0
Dec 7		Cle	W	р	0	0	-	-	0
Dec 14	@	Hou	L	p	0	0	-	-	0
Dec 21		Pit	W	p	0	0	-	-	0
Dec 28	@	Ind	L	S	1	9	9.0	9	0
Totals			13-3	16/2	1	9	9.0	9	0
Playoffs									
Jan 10		Bal	L	р	0	0	0.0	-	0
Totals			0-1	1/0	0	0	0.0	-	0

2009 Ten	nesse	e Titans			RE	CEIVING			
Date		Орр.	W/L	P/S	No	Yds	Avg	Lg	TD
Sept 10	@	Pit	L	р	0	0		-	0
Sept 20		Hou	L	Š	0	0	-	-	0
Sept 27	@	NYJ	L	S	0	0	-	-	0
Oct 4	@	Jax	L	р	0	0	-	-	0
Oct 11		Ind	L	р	0	0	-	-	0
Oct 18	@	NE	L	ΙÀ					
Nov 1		Jax	W	IA					
Nov 8	@	SF	W	р	0	0	-	-	0
Nov 15		Buf	W	p p	0	0	-	-	0
Nov 23	@	Hou	W	р	0	0	-	-	0
Nov 29		Ari	W	p p	0	0	-	-	0
Dec 6	@	Ind	L	p p	0	0	-	-	0
Dec 13		StL	W	p p	0	0	-	-	0
Dec 20		Mia	W	ΙÀ					
Dec 25		SD	L	IA					
Jan 3	@	Sea	W	р	0	0	-	-	0
Totals			8-8	12/2	0	0		-	0

Additional Statistics: 1 kickoff return for 14 yards vs. Houston (Sept. 20)

					C	RAIG	STE	VEN	s'	ME-E	BY-	GAI	ME	CON	ī.				
2010 Ten	ness	ee Titans			RE	CEIVING				2012 Ten	nesse	e Titans			RE	CEIVING			
Date		Opp.	W/L	P/S	No	Yds	Avg	Lq	TD	Date		Opp.	W/L	P/S	No	Yds	Avq	Lg	TD
Sept 12		Oak	W	S	2	18	9.0	9	0	Sept 9		NE	L	S	1	5	5.0	<b>5</b>	0
Sept 19		Pit	L	S	1	9	9.0	9	0	Sept 16	@	SD	L	S	1	46	46.0	46	0
Sept 26	@	NYG	W	S	0	0	-	0	0	Sept 23		Det	W	S	5	63	12.6	24	0
Oct 3		Den	L	р	1	16	16.0	16	0	Sept 30	@	Hou	L	S	2	24	12.0	19t	1
Oct 10	@	Dal	W	Š	1	11	11.0	11	0	Oct 7	@	Min	L	S	2	14	7.0	18	0
Oct 18	@	Jax	W	S	0	0	-	0	0	Oct 11		Pit	W	S	1	4	4.0	4	0
Oct 24		Phi	W	S	0	0	-	0	0	Oct 21	@	Buf	W	S	1	17	17.0	17	0
Oct 31	@	SD	L	S	2	29	14.5	28	1	Oct 28		Ind	L	S	2	15	7.5	12	0
Nov 14	@	Mia	L	р	0	0	-	0	0	Nov 4		Chi	L	S	2	26	13.0	14	0
Nov 21		Was	L	ΙÀ						Nov 11	@	Mia	W	S	1	7	7.0	7	0
Nov 28	@	Hou	L	S	0	0	-	0	0	Nov 25	@	Jax	L	S	1	12	12.0	12	0
Dec 5		Jax	L	S	1	19	19.0	19	0	Dec 2		Hou	L	S	0	0	-	0	0
Dec 9		Ind	L	S	3	20	6.7	7t	1	Dec 9	@	Ind	L	S	1	19	19.0	19	0
Dec 19		Hou	W	S	0	0	-	0	0	Dec 17		NYJ	W	S	2	16	8.0	11	0
Dec 26	@	KC	L	S	0	0	-	0	0	Dec 23	@	GB	L	S	1	7	7.0	7	0
Jan 2	@	Ind	L	S	0	0	-	0	0	Dec 30		Jax	W	IA					
Totals			6-10	15/13	11	122	11.1	28	2	Totals			6-10	15/15	23	275	12.0	46	1
										Additiona	al Stat	istics: 1	kickoff	return for 1	8 yards at H	ouston (Sep	t. 30)		
2011 Ten	ness	ee Titans			RE	CEIVING													
Date		Орр.	W/L	P/S	No	Yds	Avg	Lg	TD	2013 Ten	nesse				RE	CEIVING			
Sept 11	@	Jax	L	S	1	2	2.0	2	0	Date		Орр.	W/L	P/S	No	Yds	Avg	Lg	TD
Sept 18		Bal	W	S	1	1	1.0	1	0	Sept 8	@	Pit	W	S	0	0	-	0	0
Sept 25		Den	W	S	1	58	58.0	58	0	Sept 15	@	Hou	L	S	0	0	-	0	0
Oct 2	@	Cle	W	S	1	12	12.0	12t	1	Sept 22		SD	W	S	0	0	-	0	0
Oct 9	@	Pit	L	р	0	0	-	0	0	Sept 29		NYJ	W	S	0	0	-	0	0
Oct 23		Hou	L	р	1	11	11.0	11	0	Oct 6		KC	L	S	0	0	-	0	0
Oct 30		Ind	W	IA						Oct 13	@	Sea	L	S	0	0	-	0	0
		0:-	L	S	1	25	25.0	25	0	0-4 00		0.5		_	^	0		^	0
Nov 6		Cin	_				25.0	20	U	Oct 20		SF	L	S	0	0	-	0	U
Nov 13	@	Car	W	S	0	0	25.U -	0	0	Nov 3	@	StL	W	S	0	0	-	0	0
	@		_	S S			25.0 - -		•		@		_	S S	•	•	6.0	•	-
Nov 13	@	Car Atl TB	W L W	S S S	0 0 0	0 0 0	-	0 0	0	Nov 3		StL	W L L	S S S	•	0	-	0	0 0 0
Nov 13 Nov 20		Car Atl TB Buf	W L	\$ \$ \$ \$	0	0 0 0 0		0 0 0 0	0	Nov 3 Nov 10	@	StL Jax	W	\$ \$ \$ \$	0	0		0	0
Nov 13 Nov 20 Nov 27	@	Car Atl TB	W L W	\$ \$ \$ \$ \$	0 0 0	0 0 0 0 31	31.0	0 0	0 0 0	Nov 3 Nov 10 Nov 14	@	StL Jax Ind	W L L	S S S	0 1 0	0 6 0	-	0 6 0	0 0 0
Nov 13 Nov 20 Nov 27 Dec 4	@	Car Atl TB Buf	W L W	\$ \$ \$ \$	0 0 0	0 0 0 0		0 0 0 0	0 0 0 0	Nov 3 Nov 10 Nov 14 Nov 24	@	StL Jax Ind Oak	W L L	\$ \$ \$ \$	0 1 0	0 6 0	-	0 6 0	0 0 0
Nov 13 Nov 20 Nov 27 Dec 4 Dec 11	@	Car Atl TB Buf NO	W L W W	\$ \$ \$ \$ \$	0 0 0 0	0 0 0 0 31	31.0	0 0 0 0 31	0 0 0 0	Nov 3 Nov 10 Nov 14 Nov 24 Dec 1 Dec 8 Dec 15	@	StL Jax Ind Oak Ind Den Ari	W L L W L L	S S S S IA P S	0 1 0 1	0 6 0 -1	-	0 6 0 -1	0 0 0 0
Nov 13 Nov 20 Nov 27 Dec 4 Dec 11 Dec 18	@	Car Atl TB Buf NO Ind	W L W W L	S S S S P P	0 0 0 0 1 1 1	0 0 0 0 31 9 17	31.0 9.0	0 0 0 0 31 9 17	0 0 0 0 0	Nov 3 Nov 10 Nov 14 Nov 24 Dec 1 Dec 8	@	StL Jax Ind Oak Ind Den	W L L W L	S S S S A P S S	0 1 0 1	0 6 0 -1	-	0 6 0 -1	0 0 0 0
Nov 13 Nov 20 Nov 27 Dec 4 Dec 11 Dec 18 Dec 24	@ @ @	Car Atl TB Buf NO Ind Jax	W L W W L L	S S S S S P	0 0 0 0 1 1	0 0 0 0 31 9	31.0 9.0 17.0	0 0 0 0 31 9	0 0 0 0 0	Nov 3 Nov 10 Nov 14 Nov 24 Dec 1 Dec 8 Dec 15	@ @	StL Jax Ind Oak Ind Den Ari	W L L W L L	S S S S IA P S	0 1 0 1	0 6 0 -1	-	0 6 0 -1	0 0 0 0

				CRA	IG ST	EVEN:	s' NFI	L STAT	ISTICS	;				
REGU	LAR SEASON				RECI	EIVING				RUSH	IING			
Year	Team	GP	GS	No	Yds	Avg	Lg	TD	Att	Yds	Avg	Lg	TD	
2008	Tennessee	16	2	1	9	9.0	9	0	0	0	-	-	0	
2009	Tennessee	12	2	0	0	-	-	0	0	0	-	-	0	
2010	Tennessee	15	13	11	122	11.1	28	2	0	0	-	-	0	
2011	Tennessee	15	11	9	166	18.4	58	1	0	0	-	-	0	
2012	Tennessee	15	15	23	275	12.0	46	1	0	0	-	-	0	
2013	Tennessee	15	14	2	5	2.5	6	0	0	0	-	-	0	
NFL T	otals	88	57	46	577	12.5	58	4	0	0	-	0	0	
PLAY	OFFS				RECI	EIVING				RUSH	IING			
Year	Team	GP	GS	No	Yds	Avg	Lg	TD	Att	Yds	Avg	Lg	TD	
2008	Tennessee	1	0	0	0	-	-	0	0	0	-	-	0	
Playof	ff Totals	1	0	0	0	-	-	0	0	0	-	-	0	

<u>Single-Game Highs</u> Receptions - 5 vs. Detroit (9/23/12) Receiving Yards - 63 vs. Detroit (9/23/12) Longest Reception - 58 vs. Denver (9/25/11) Touchdowns - 1 (Four times, last at Houston 9/30/12)

#### **Additional Statistics**

Kickoff Returns - 1 for 16 yards (2008); 1 for 14 yards (2009), 1 for 18 yards (2012) Special Team Tackles - 10 (2008), 15 (2009), 2 (2010), 4

(2011), 4 (2012), 2 (2013)





## BYRON STINGILY

TACKLE • 6'5" • 318 lbs • COLLEGE: LOUISVILLE ACQUIRED: 6TH ROUND - 2011 • NFL EXP. (NFL/TITANS): 4/4 HOMETOWN: COUNTRY CLUB HILLS, III. GAMES PLAYED/GAMES STARTED: 10/4 (PLAYOFFS: 0/0)



PRO: Byron Stingily is a massive offensive tackle that displays quick feet and agility. The 6-foot-5-inch, 318-pounder is relatively new to playing the position having lined up at defensive end in high school. Stingily spent his first three NFL seasons developing his talents and is in position in 2014 to compete for a backup role at both tackle spots.

#### **CAREER HIGHLIGHTS:**

- In 2013, Stingily played in five games and for the second consecutive year started at right tackle in the final two games.
- In 2012, Stingily played in five games and notched his first two career starts at right tackle in the final two games.
- As a senior at Louisville in 2010, Stingily earned second team All-Big East honors after starting all 13 games at left tackle. He helped pave the way for the Cardinals to lead the conference in rushing and teammate Bilal Powell to finish 11th in the country in rushing.

#### **TITANS TIDBITS:**

- Stingily started doing pilates during the 2012 offseason to help improve his flexibility. He is a regular at the Willow Springs studio in Green Hills.
- Prior to the 2011 NFL Draft, Stingily trained with former Titans' Pro Bowler Brad Hopkins three days per week at D1 in Franklin, Tenn.
- Stingily's off-the-field interests include working on cars, particularly lowriders. He started the hobby as a youngster refurbishing with his uncle.

#### **CAREER TRANSACTIONS:**

• The Country Club Hills, Ill., native was selected by the Titans in the sixth round (175th overall) of the 2011 NFL Draft.

#### **SEASON RECAPS:**

2013 (5/2): Played in five games and started the final two contests at right tackle. Was inactive for 11 games, including the first seven games of the season.

- At St. Louis (11/3), appeared in his first game of the season as a reserve on special teams.
- At Jacksonville (12/22), made his first start of the season at right tackle and helped open holes for the offense to accumulate 182 yards on the ground.
- Against Houston (12/29), started at right tackle and helped block for Titans' rushers to amass 151 yards.

**2012** (5/2): Saw action in five games with two starts at right tackle in the final two games. Was inactive for six contests and did not play in five games. Made his first career NFL start at right tackle at Green Bay (12/23/12).

- Against Indianapolis (10/28), played as a reserve on special teams.
   Played one snap at right tackle after David Stewart left the game with an injury.
- At Green Bay (12/23), made his first career NFL start at right tackle.
- Against Jacksonville (12/30), notched his second consecutive start at right tackle.

**2011 (0/0):** Was inactive for 15 games and dressed but did not play against Tampa Bay (11/27).

#### **COLLEGE:**

 Started all 24 career games during his two-year stay at Louisville. Earned second team All-Big East honors after starting 13 games at left tackle as a senior. Before attending Louisville, played at Joliet Junior College during the 2006-2007 seasons.

- As a senior (2010), started in all 13 games at the left tackle and earned second-team All-Big East accolades. Was influential in helping Bilal Powell rank 11th in the nation in rushing. Graded out at 85 percent or higher in 13 games. Recorded over 50 pancakes blocks and helped the Cardinals lead the Big East Conference in rushing.
- As a junior (2009), coming off surgery that forced him to miss spring practice. Played in 11 games, making 11 starts at offensive tackle. Missed the season finale versus Rutgers due to injury.
- As a junior (2008), redshirted in his first season at Louisville.
- · Majored in justice administration at Louisville.
- As a sophomore (2007), played at Joliet Junior College and started 13 games at offensive tackle. Earned first team All-Conference accolades.
   Rated the No. 1 offensive linemen in the conference and the No. 8 player overall. Guided Joliet to an 11-2 record.
- As a freshman (2006), saw action at tackle in his first season at Joliet Junior College.

#### **PERSONAL:**

- Single and splits time between Nashville and Country Club Hills, Ill.
- Attended Romeoville High School and was a two-year starter at defensive end. Earned All-Conference and All-Area honors.
- · Also lettered in basketball in high school.
- Has four siblings: Cameron (19), Evan (13), Diamond (21) and Fatima (12).
- List of favorites: (TV show) "Martin"; (movie) "Friday"; (music artist) Jay-Z; (school subject) math; (actor) Chris Tucker; (car) 1959 Impala; (childhood sports hero) Nobody when he was young, but recently D'Brickashaw Ferguson; (sports team) Chicago Bulls and all other Chicago teams; and (food/restaurant) Red Lobster.
- Born Byron Andrew Stingily, Jr., on Sept. 9, 1988 in Chicago, III.

### **BYRON STINGILY'S NFL STATISTICS**

REGU	LAR SEASON			
Year	Team	GP	GS	
2011	Tennessee	0	0	
2012	Tennessee	5	2	
2013	Tennessee	5	2	
NFL T	otals	10	4	

#### Starts Breakdown:

2012 - RT 2; 2013 - RT 2



### TAYLOR THOMPSON

TIGHT END • 6'6" • 268 lbs • COLLEGE: SOUTHERN METHODIST ACQUIRED: 5TH ROUND - 2012 • NFL EXP. (NFL/TITANS): 3/3 HOMETOWN: PROSPER, TEXAS

GAMES PLAYED/GAMES STARTED: 32/7 (PLAYOFFS: 0/0)



PRO: The Titans raised eyebrows when they traded up in the fifth round of the 2012 NFL Draft to select Taylor Thompson. The 6-foot-6, 259-pound Thompson spent four years at Southern Methodist University as a defensive end and was considered a draft-worthy prospect at that position. However, the Titans were persuaded during pre-draft workouts and with his background at tight end that Thompson's NFL future would be on offense. Through his first two NFL seasons, Thompson played in every game as one of the club's top special teams performers as well as a key offensive reserve. He pairs ideal size with impressive athleticism, displayed in pre-draft workouts in the form of a 4.56-second 40-yard dash, a 37-inch vertical jump and reliable hands. To acquire the pick they used to draft Thompson (145th overall), the Titans traded their own fifth-round pick (155th overall) and their seventh-round selection (227th overall) to the Miami Dolphins.

#### **CAREER HIGHLIGHTS:**

- Against Jacksonville on Nov. 10, 2013, he scored his first NFL touchdown on a nine-yard pass from Ryan Fitzpatrick.
- As a rookie in 2012, Thompson saw action in all 16 games with four starts at tight end and collected six receptions for 46 yards. He also finished second on the team with 11 special teams tackles.
- As a defensive end at Southern Methodist University, Thompson started the final 43 games of his four-year career and tallied 139 tackles, 18 sacks, 22.5 tackles for loss, 12 quarterback pressures, six forced fumbles and a fumble recovery.

#### TITANS TIDBITS:

- Although Thompson spent four college seasons as a defensive end, he was not foreign to the offensive side of the ball. At Prosper (Texas) High School, he caught 58 passes for 960 yards as a senior wide receiver, in addition to playing defensive end and punter. Recruited by Vanderbilt as a tight end, he initially committed to the Commodores but then enrolled at Southern Methodist in order to stay closer to home. Under new head coach June Jones, however, SMU employed a spread offense that did not use a tight end, and Thompson decided to make his mark at defensive end. It was not until the final month of his senior season there that Jones encouraged him to think about making the switch back to tight end. He did, and in February 2012, Titans scouts became convinced of his potential at the Players All-Star Classic in Little Rock, Ark.
- The outdoor enthusiast enjoys golf, fishing and rock climbing. He also plays the guitar.
- Thompson's "bucket list" includes going to the moon.

#### **CAREER TRANSACTIONS:**

 The Prosper, Texas, native was selected by the Titans in the fifth round (145th overall) of the 2012 NFL Draft.

#### **SEASON RECAPS:**

**2013 (16/3):** Played in all 16 games with three starts at tight end and caught three passes for 13 yards with a touchdown. Collected 10 special teams tackles on coverage units. Registered his first career touchdown catch against Jacksonville (11/10/13).

- At Seattle (10/13), started at tight end as the team opened the game in a three tight end set.
- Against Jacksonville (11/10), caught a nine-yard touchdown pass. Notched a special teams tackle on coverage units. Cut the Jaguars' lead to 13-7 with a nine-yard touchdown reception on third-and-one with 41 seconds left in the first half, notching his first NFL touchdown.
- At Oakland (11/24), tied a career-best with two receptions for four yards.
- At Indianapolis (12/1), started at tight end. Recorded a special teams

tackle.

• At Denver (12/8), started at tight end and saw significant action on special teams. Notched a special teams tackle.

**2012 (16/4):** Saw action in all 16 games with four starts at tight end as a rookie and collected six receptions for 46 yards. Finished second on the team with 11 special teams tackles. Made his NFL debut and started his first career contest against New England (9/9/12). Collected his first career catch from Rusty Smith at Minnesota (12/7/12). Tied for the team lead in receptions once in 2012 (vs. JAX). Tied for the team lead in special teams tackles three times in 2012 (at HST, at BUF, at IND).

- Against New England (9/9), started at tight end in his first career NFL game as the team opened the game in a three tight end set.
- Against Detroit (9/23), played a limited role as a reserve on special teams and at tight end. Provided the key block that sprung Darius Reynaud for his 105-yard kickoff return for a touchdown in the fourth quarter.
- At Houston (9/30), started at tight end. Tied for the team lead with two special teams tackles on coverage units.
- At Minnesota (10/7), played as a reserve at tight end and snared his first career reception for seven yards.
- Against Pittsburgh (10/11), saw action as a reserve at tight end and caught one pass for five yards. Registered two special teams tackles on coverage units.
- At Chicago (11/4), played as a reserve at tight end and caught one pass for seven yards. Collected a solo special teams tackle on coverage units.
- Against Jacksonville (12/30), started at tight end and snared two receptions for 19 yards. Collected a special teams tackle on coverage units.

#### COLLEGE:

- During his four years with the Southern Methodist University Mustangs, Thompson competed in 49 games and finished his career with 43 straight starts at defensive end. He amassed 139 tackles, 22.5 tackles for loss, 18 sacks, 12 quarterback pressures, six forced fumbles, one fumble recovery and a blocked PAT. He was a three-time All-Conference USA selection. With 18 sacks, Thompson concluded his Mustang career tied for fourth in school history (Chad Patton), trailing only Luke Johnson (23.5), Justin Rogers (19.5) and Anthony Beverly (19).
- As a senior (2011), started all 13 games and totaled 44 tackles, eight sacks, 9.5 tackles for loss, two quarterback pressures and one fumble recovery. Additionally ranked second in the conference with six forced fumbles. Helped SMU rank second in Conference USA in total defense. Named first-team All-Conference USA.
- As a junior (2010), Started all 14 contests at defensive end and was named first-team All-Conference after posting 32 tackles, 5.5 tackles for loss, 4.5 sacks and three quarterback pressures.
- As a sophomore (2009), started all 13 games at defensive end and was named honorable mention All-Conference-USA by the league's coaches.
   Posted 40 tackles and led the squad with 5.5 sacks. Added six tackles for loss, six quarterback pressures and four passes defensed. Was a key contributor for SMU's first bowl team in 25 years (2009 Hawaii Bowl vs. Nevada).
- As a freshman (2008), played in nine games with three starts at defensive end. Totaled 23 tackles, 1.5 tackles for loss and one quarterback pressure.
- · Majored in philosophy.

- Single, splits time between Prosper, Texas, and Nashville.
- At Prosper (Texas) High School, was an All-State wide receiver and

defensive end, in addition to earning All-District honors as a punter. He was ranked the No. 37 tight end prospect in the nation by Scout.com, No. 38 by Rivals.com, No. 41 by ESPN.com and the No. 1 tight end in Texas by Dave Campbell.

- As a senior, caught 58 passes for 960 yards and a touchdown.
- Also competed on the basketball, baseball and track and field teams in high school
- List of favorites: (movie) "Super Troopers"; (TV show) "Workaholics"; (actor) Vince Vaughn; (music) classical music, particularly Chopin; (video game) Call of Duty; (school subject) psychology; (books) philosophy books; (car) 1970 Chevelle; (food) sushi; (favorite sports team other than the Titans) New York Yankees and Texas Rangers.
- His parents are Ron and Linda. He has a brother, Trevor, and a sister, Morgan.
- Born Taylor Nicholas Thompson on Oct. 19, 1989 in Plano, Texas.

	TAYLOR THOMPSON'S GAME-BY-GAME																		
2012 Teni	nesse	e Titans			RE	CEIVING				2013 Ten	nesse	e Titans			RE	CEIVING			
Date		Opp.	W/L	P/S	No	Yds	Avg	Lg	TD	Date		Opp.	W/L	P/S	No	Yds	Avg	Lg	TD
Sept 9		NE	L	S	0	0	-	0	0	Sept 8	@	Pit	W	р	0	0	-	0	0
Sept 16	@	SD	L	р	0	0	-	0	0	Sept 15	@	Hou	L	р	0	0	-	0	0
Sept 23		Det	W	p	0	0	-	0	0	Sept 22		SD	W	p	0	0	-	0	0
Sept 30	@	Hou	L	S	0	0	-	0	0	Sept 29		NYJ	W	р	0	0	-	0	0
Oct 7	@	Min	L	р	1	7	7.0	7	0	Oct 6		KC	L	p	0	0	-	0	0
Oct 11		Pit	W	p	1	5	5.0	5	0	Oct 13	@	Sea	L	S	0	0	-	0	0
Oct 21	@	Buf	W	р	0	0	-	0	0	Oct 20		SF	L	р	0	0	-	0	0
Oct 28		Ind	L	p	0	0	-	0	0	Nov 3	@	StL	W	p	0	0	-	0	0
Nov 4		Chi	L	р	1	7	7.0	7	0	Nov 10		Jax	L	p	1	9	9.0	9t	1
Nov 11	@	Mia	W	Š	0	0	-	0	0	Nov 14		Ind	L	p	0	0	-	0	0
Nov 25	@	Jax	L	р	0	0	-	0	0	Nov 24	@	Oak	W	p	2	4	2.0	4	0
Dec 2		Hou	L	р	0	0	-	0	0	Dec 1	@	Ind	L	Š	0	0	-	0	0
Dec 9	@	Ind	L	p	0	0	-	0	0	Dec 8	@	Den	L	S	0	0	-	0	0
Dec 17		NYJ	W	р	0	0	-	0	0	Dec 15		Ari	L	р	0	0	-	0	0
Dec 23	@	GB	L	р	1	8	8.0	8	0	Dec 22	@	Jax	W	p	0	0	-	0	0
Dec 30		Jax	W	Š	2	19	9.5	12	0	Dec 29		Hou	W	p	0	0	-	0	0
Totals			6-10	16/4	6	46	7.7	12	0	Totals			7-9	16/3	3	13	4.3	9t	1

			I	AYLO	R THO	MPSC	N'S I	NFL ST	ATISTI	CS				
REGU	LAR SEASON				REC	EIVING				RUSH	IING			
<u>Year</u>	Team	GP	GS	No	Yds	Avg	Lg	TD	Att	Yds	Avg	Lg	TD	
2012	Tennessee	16	4	6	46	7.7	12	0	0	0	-	Ō	0	
2013	Tennessee	16	3	3	13	4.3	9t	1	0	0	-	0	0	
NFL T	otals	32	7	9	59	6.6	12	1	0	0	-	0	0	

#### **Single-Game Highs**

Receptions - 2 (Twice, last at Oakland 11/24/13) Receiving Yards - 19 vs. Jacksonville (12/30/12) Long Reception - 12 vs. Jacksonville (12/30/12) Touchdowns - 1 vs. Jacksonville (11/10/13)

#### **Additional Statistics**

Special Teams Tackles - 11 (2012), 10 (2013)



## DELANIE WALKER

TIGHT END • 6'0" • 248 lbs • COLLEGE: CENTRAL MISSOURI ACQUIRED: UNRESTRICTED FREE AGENT (SF) - 2013 NFL EXP. (NFL/TITANS): 9/2 • HOMETOWN: POMONA, CALIF. GAMES PLAYED/GAMES STARTED: 114/51 (PLAYOFFS: 4/2)



PRO: The Titans targeted Delanie Walker early in the 2013 free agency period to bring physicality and versatility to the offense. The tight end spent the first seven years of his career with the San Francisco 49ers. His impact with the Titans was immediate, as he became the only tight end in franchise history other than Frank Wycheck to reach 60 receptions in a single season. The 6-foot, 248-pounder brings a unique element to the offense and poses match-up problems for defenses with his ability to line up in the backfield, on the line, in the slot and as a wideout. The Central Missouri State product utilizes his speed and athleticism not only on offense, but also on special teams, totaling 61 special teams tackles during his first eight seasons.

#### **CAREER HIGHLIGHTS:**

- In 2013, Walker's first season in Tennessee, he totaled 60 receptions for 571 yards and six touchdowns, setting career highs in all three categories. Also, he became the only tight end in franchise history other than Titans Ring of Honor member Frank Wycheck (1997–2001) to reach 60 receptions in a single season. Walker's six touchdown receptions tied for fourth place in franchise history among tight ends and were the most since Wycheck's six in 1996.
- In 2012, Walker played an integral role in the 49ers' second consecutive playoff season, as he teamed with Vernon Davis to form one of the NFL's top tight-end duos. He saw action in all 16 regular-season games with four starts and set a career high with 344 yards and three touchdowns (matched career high) on 21 receptions. His average of 16.4 yards per catch was the highest among all NFL tight ends with 20 or more catches.
- During the 2012 playoffs, Walker appeared in all three games and started in Super Bowl XLVII. In the Super Bowl, he recorded three receptions for 48 yards.
- In 2011, appeared in 15 games with seven starts and caught 19 passes for 198 yards with three touchdowns.
- In 2010, played in 14 games with eight starts and tallied a career-best 29 receptions for 331 yards.

#### **TITANS TIDBITS:**

- Walker has teamed with Mother's Against Drunk Driving (MADD) to help raise awareness about their campaign after losing his aunt and uncle in a horrific accident near New Orleans just hours after Super Bowl XLVII. The morning after San Francisco's loss to Baltimore at the Superdome, an alleged drunk driver killed Alice and Bryan Young. A few hours earlier, Walker had hugged Alice and Bryan at the team's postgame party. He wants to start a foundation to keep memories of them alive and also help support his eight cousins left behind.
- Over the years, Walker has owned quite a selection of cars, ranging from classics to newer models. His collection has included a 1964 Chevy Impala, 1972 Buick Skylark, 1989 Camaro IROC-Z28, 2008 Mercedes-Benz CL63 AMG and 2010 F250 truck. Walker's passion for cars can be traced back to his childhood, where he would spend countless hours refurbishing old autos with the help of his friend's father, who was a mechanic. "Growing up we didn't have much money, so we would buy cars from the junkyard and fix them up. We'd spend all day taking off parts and replacing them, just like new. The most important lesson I learned was 'the way you take it off is the way you put it back on." Walker admits that cars these days have become more advanced and that he is only comfortable working on models that are pre-1990. After his playing days are over, he envisions owning a car restoration shop.
- Having grown up in a tough neighborhood, Walker knows first-hand how

difficult it is to overcome obstacles in order to achieve one's goals. During his time in San Francisco, he visited delinquent youths across the Bay Area, making it a point to share his story and give positive reinforcement to those who can relate to him. "It's very important that people know about what I've been through. You can grow up in the worst neighborhood and still make it to the NFL. That's why I want kids, especially in the Bay Area, to understand that you can overcome those situations, because I did."

• For a 248-pound tight end, Walker makes a lot of tacklers miss. His speed on the field can be linked to his success on the track as a high school senior. Despite lettering only one year, he won the Division III 100m (10.6) and long jump (21-5) titles, while also serving as a member of the winning 4x100m relay team at the 2002 Miramonte League Meet. Delanie's younger brother, Anthony, competed in the 400m and 4x400m at the collegiate level, and has his hopes set on making the Olympic team one day.

#### **CAREER TRANSACTIONS:**

- The Pomona, Calif., native was selected by the 49ers in the sixth round (175th overall) of the 2006 NFL Draft.
- Signed by the Titans as an unrestricted free agent on March 14, 2013.

#### **SEASON RECAPS:**

**2013 (15/11 - Tennessee):** Played in 15 games with 11 starts in his first season with the Titans and led the team with a career-high six receiving touchdowns. Ranked second on the team with a career-high 60 receptions and third on the squad with 571 receiving yards. Became just the second franchise tight end (Frank Wycheck) to amass 60 receptions in a season. Led the team in receiving once in 2013 (vs. IND). Led the team in receiving yards once in 2013 (vs. IND). Set career-highs with 10 receptions and 91 receiving yards against Indianapolis (11/14/13). Went over the 2,000-yard career receiving mark at Jacksonville (12/22/13).

- At Pittsburgh (9/8), made his Titans debut and caught three passes for 40 yards. Extended the Titans' second scoring drive with a 25-yard reception on third-and-15 in the third quarter. Drew a 24-yard pass interference penalty deep in Steelers' territory in the fourth quarter.
- At Houston (9/15), gave the Titans a 17-16 lead with a 10-yard touchdown pass from Jake Locker with 6:37 left to play in the fourth quarter.
- Against San Diego (9/22), made his first start in a Titans uniform and caught five passes for 49 yards. Helped block for Titans' rushers to gain 170 yards on the ground. Kickstarted the Titans' initial touchdown drive with a 17-yard grab in the second quarter.
- Against N.Y. Jets (9/29), got the Titans on the scoreboard with a one-yard touchdown reception on third-and-goal with 11:57 left to play in the first quarter.
- Against San Francisco (10/20), caught three passes for 52 yards with a touchdown. Snared a 26-yard touchdown pass with 3:17 left to play in the fourth quarter.
- Against Jacksonville (11/10), snared four receptions for 62 yards with a touchdown. Extended the Titans' final touchdown drive with a 33-yard grab on third-and-10 late in the fourth quarter. Got open in the end zone for a 14-yard touchdown with 40 seconds remaining in the game.
- Against Indianapolis (11/14), led the team with career-highs in receptions (10) and receiving yards (91), while adding a touchdown catch. Extended the Titans' initial touchdown drive with a 12-yard grab on third-and-one in the opening stanza. Kept the Titans' second touchdown drive alive with a 14-yard catch on third-and-seven in the first quarter. Converted a third-and-nine with an 18-yard reception during the Titans' scoring drive early in the final stanza. Got open and hauled in a 19-yard touchdown pass with 1:54 left to play in the game.
- At Indianapolis (12/1), snared one reception for five yards before leaving

the game in the first quarter with an injury.

 Against Arizona (12/15), snared eight catches for 53 yards with a touchdown. Helped set up the Titans' first touchdown with a 22-yard reception to the Cardinals' 33-yard line in the first quarter. Made the score 17-13 with a one-yard touchdown catch on a play-action fake with 6:16 left to play in the third quarter.

**2012 (16/4, 3/1 - San Francisco):** Appeared in all 16 games with four starts and compiled 21 receptions. Set a single-season career-high with 344 receiving yards and tied a career best with three receiving touchdowns. Appeared in all three postseason contests with a start and posted five receptions for 85 yards. Tallied four special teams tackles in the postseason, tying for the team lead (Michael Wilhoite).

- Against Seattle (10/18), hauled in his first touchdown of the season and the sixth of his career on an 11-yard pass from Alex Smith.
- At New England (12/16), recorded two receptions for 34 yards and a touchdown from Colin Kaepernick. Walker also recovered the Patriots onside kick attempt late in the fourth quarter to seal the victory.
- At Seattle (12/23), caught an 18-yard touchdown pass from Colin Kaepernick in the fourth quarter, giving him three receiving touchdowns in 2012, tying a career high (3 2011). He finished the game with four receptions for 54 yards.
- Against Baltimore (2/3), led the team with three special teams tackles in Super Bowl XLVII.

**2011 (15/7, 1/1 - San Francisco):** Appeared in 15 games with seven starts and caught 19 passes for 198 yards with three touchdowns. Started the playoff contest and caught two passes for 36 yards, including a long reception of 29 yards.

- Against Seattle (9/11), led team with three special teams tackles.
- Against Dallas (9/18), hauled in a 29-yard touchdown pass to record his third career score and first since at Carolina (12/2/07).
- Against Tampa Bay (10/9), recorded his second touchdown of the season with a 26-yard touchdown catch on the 49ers opening drive, marking the first time in his career that he had multiple touchdowns in a season.
- At Detroit (10/16), caught a game-winning six-yard touchdown pass on fourth down with 1:51 left from Alex Smith for the 25-19 victory over the previously unbeaten Lions.
- Against N.Y. Giants (11/13), recovered the onside kick by David Akers in the second quarter. Tied his career high with six receptions for 69 yards.

**2010 (14/8 - San Francisco):** Saw action in 14 games with eight starts and tallied a career-best 29 receptions for 331 yards.

- Against Denver (10/31), registered a career-high 85 receiving yards on five receptions, including a 38-yard catch to the one-yard line to set up the 49ers first touchdown.
- Against St. Louis (11/14), hauled in four receptions for 80 yards, marking the first time in his career he registered 80 receiving yards in back-to-back games.

**2009 (16/8 - San Francisco):** Played in all 16 games with eight starts and caught 21 passes for 233 yards. Carried the ball three times for 34 yards. Ranked tied for third on the team with a career-high 20 special teams tackles.

 Against Jacksonville (11/29), registered a season-high four receptions for 52 yards, including two catches for more than 20 yards.

**2008 (15/2 - San Francisco):** Played in 15 games with two starts and hauled in 10 catches for 155 yards and a touchdown.

- Against New England (10/5), started his first game of season and caught one pass for eight yards.
- Against Philadelphia (10/12), filled in at fullback when Zak Keasey (bicep) left the game in the second quarter.
- Against Seattle (10/26), hauled in a career-long 53-yard catch from J.T.
   O'Sullivan in the first quarter to set up the 49ers first score of game. Left the game in second quarter with an elbow injury and did not return.
- At Dallas (11/23), returned five kickoffs for 112 yards after kick returner Allen Rossum left game with an ankle injury.

**2007 (16/10 - San Francisco):** Saw action 16 games with 10 starts and posted 21 receptions for 174 yards and one touchdown. Also recovered two onside kicks on special teams.

- At Pittsburgh (9/23), made first start of season and caught three passes for 19 yards, while returning three kickoffs for 63 yds.
- At Carolina (12/2), recorded his first career touchdown on a 21-yard pass from Trent Dilfer.
- Against Minnesota (12/9), established then career-highs with six catches for 66 yards.

**2006 (7/1 - San Francisco):** Appeared in seven games as a rookie and registered two catches for 30 yards. Returned one kickoff for 25 yards. Injured shoulder early in training camp and missed first month of season.

- Against Oakland (10/8), played first career game and recorded his first NFL touch when he returned a kickoff 25 yds.
- At New Orleans (12/3), made first career start in a two-tight end set and saw extended playing time due to a knee injury suffered by Eric Johnson.

#### COLLEGE

- Attended Central Missouri State, where he played 20 games and finished his college career tied with Anthony Simpson (1994-95) for eighth on school's career-record list with 113 receptions.
- Upon leaving UCM, his 1,347 receiving yards ranked 11th in school history, while his 965 yards on kickoff returns ranked seventh and 2,578 all-purpose yards ranked ninth.
- His two kickoff returns for touchdowns in 2004 tied a school seasonrecord first set by Walter Rhome in 1971, and his three kickoff returns for scores tied CMSU's all-time record also held by Rhome (1969-72).
- Spent his first two seasons (2002-03) at Mt. San Antonio (Calif.) Community College and appeared in 19 games.
- Caught 199 total passes for 2,659 yds. and 23 touchdowns in 39 contests during his collegiate career.
- Majored in video production, with a minor in criminal justice at Central Missouri.

- Attended Pomona (Calif.) High School, where he was a first-team All-Region selection by The Los Angeles Times, adding all-division and All-San Gabriel Valley honors as a senior.
- Twice chosen Miramonte League Offensive Player of the Year and was selected as the 2001 Pomona Red Devil of the Year.
- Has a son, Delanie Jr., who lives with his mom.
- Follow Walker on Twitter at @Delaniewalker82 and on Instagram at DelanieWalker82.
- Born Delanie Walker on Aug. 12, 1984 in Pomona, Calif.

Mathematical Part							<b>DEL</b>	NIE '	WAI	.KER	'S GA	M	E-B	Y-G	AME					
Def	2006 San	Fran	cisco 49	ers		RE	CEIVING				Nov 22	@	GB	ı	р	0	0	0.0	0	0
Sept 17					P/S			Avg	Lg	TD		•								-
Say 2		@									Dec 6	@	Sea	L	S	3	28	9.3	18	0
Continue																			-	
Section   Control   Cont		@									l	@								
Cat	w				0	٥	0.0	٥	٥		<u>@</u>								-	
												w	SIL							
No. 12   See   Det   W		@									Totals			0-0	10/0	21	233	11.1	33	Ů
No. 12   See   Det   W				W	p	0	0				2010 San	Franc	cisco 49	ers		RE	CEIVING			
No. 10   N		@				0	0	0.0	0	0	Date					No	Yds	Avg		TD
Dec   Dec   Property   Dec		_										@		L	S					
Dec   10   Gel				_		0	٥	0.0	٥	٥		_		L						
Dec   14		w												L						
Dec21		@				_	00	10.0	20	O	l	œ.		_		ı	U	0.0	U	U
Total   Tota		-		L										_						
Date   Opp   WIL   PIS   No   Y4s   Avg   Lg   TD   No   24   No   No   24   No   No   25   No   No   24   No   No   No   No   No   No   No   N	Dec 31	@	Den								Oct 24	@	Car	L	р	0	0	0.0	0	0
Supplicity   Sup	Totals			7-9	7/1	2	30	15.0	29	0	Oct 31		Den			5	85	17.0	38	0
Date   Opp. WIL   PIS   No   Yels   Arg   Lg   TD   Nov 29   8 Ås   W   S   0   0   0   0   0   0   0   0   0	2007.0-	E-c-	alace 40				CEIVING				1					-				
Sept 10		rran			D/C			Λνα	۱a	TD		@								
Sept 16																-				
Sept 22		@									l	<b>\omega</b>								
Oct 7	Sept 23				Ś		19					@								
Color   Colo				L								@								
Color   Colo		•		L		•	•						Ari							
Nov   1		@		L							Totals			6-10	14/8	29	331	11.4	38	0
Nov 12		@		Ĺ			-				2011 San	Franc	rieco 10	ore		DE	CEIVING			
Nov 18				Ĺ		•					l	rrain			P/S			Ava	lα	TD
Nov 26		-		L	Ś	0												_	_	
Dec   Dec   Min	Nov 25		Ari	W	S	1		5.0	5	0			Dal	L	р	2	38	19.0	29t	1
Dec 15		@													р			9.0		
Dec 23											l	@								0
Dec 30												@								1
Totals		@		VV I							l	w								
Nov 13		0	010	5-11							l	@								
Date   Opp   W/L   P/S   No   Yds   Avg   Lg   TD   No 24   @ Bal   L   S   0   0   0.0   0   0   0   0   0   0																				
Sept 7		Fran									Nov 20		Ari	W		0	0	0.0	0	0
Sept 14											l	@		_		-	•		-	
Sept 21		@									l				'	-	•		-	
Sept 28		w		VV I								@				-				0
Oct 12		@		Ĺ	۲						l	@				-				0
Oct 12		-		Ĺ		0										•	•	0.0	v	Ü
Oct 26	Oct 12		Phi	L	S						Totals					19	198	10.4	29t	3
Nov 10		@		L																
Nov 16		m		L \//		1	4	4.0	4	U	l					0	00	40.0	00	^
Nov 24		w				Ο	Λ	0.0	Λ	Ω			NYG	L						
Nov 31		@									101013				1/1	4	50	10.0	23	v
Dec 7	Nov 31		Buf						15		2012 San	Franc	cisco 49	ers		RE	CEIVING			
Dec 14					p						Date		Орр.	W/L	P/S			Avg	Lg	TD
Dec 28   Was   W   p   0   0   0.0   0   0   0   0   0   0					r	-						@	GB						0	
Totals 8-8 15/2 10 155 15.5 53 1 Sept 30 @ NYJ W S 2 31 15.5 25 0 Oct 7 Buf W p 0 0 0 0.0 0 0 0 Oct 14 NYG L p 0 0 0 0.0 0 0 Oct 14 NYG L p 0 0 0 0.0 0 0 Oct 15 Sept 20 Sea W p 0 0 0 0.0 0 0 0 Oct 14 StL W S 1 10 10.0 10.0 10 0 Oct 14 StL W S 1 10 10.0 10.0 10 Oct 14 StL W S 1 10 10.0 10.0 10 Oct 15 @ Hou L p 1 2 2.0 2 0 Oct 29 @ StL L p 1 7 7 7.0 7 Oct 15 @ Hou L S 1 13 13.0 13 0 Oct 29 @ Sea L p 4 54 13.5 23 1		@										6								
Cot 7   Buf   W   p   0   0   0   0   0   0   0   0   0			vvaS													-				
Date   Opp.   W/L   P/S   No   Yds   Avg   Lg   TD   TD   Oct 14   NYG   L   p   0   0   0.0   0   0   0   0   0   0	i Jiui S			0-0	1014	10	100	10.0	55	'		w								
Date         Opp.         W/L         P/S         No         Yds         Avg         Lg         TD           Sept 13         @ Ari         W         p         1         17         0.0         0         0         0         0         23         0         <	2009 San	Fran	cisco 49	ers		RE	CEIVING				l									
Sept 20         Sea         W         p         0         0         0.0         0 <th< td=""><td></td><td></td><td></td><td></td><td>P/S</td><td>No</td><td>Yds</td><td></td><td>-</td><td></td><td>Oct 18</td><td></td><td>Sea</td><td></td><td></td><td></td><td></td><td></td><td></td><td></td></th<>					P/S	No	Yds		-		Oct 18		Sea							
Sept 27         @ Min         L         p         0         0         0.0         0         0         Nov 19         Chi         W         p         1         9         9.0         9         0           Oct 4         StL         W         S         1         10         10.0         10         0         Nov 25         @ NO         W         p         3         81         27.0         45         0           Oct 11         Atl         L         S         1         39         39.0         39         0         Dec 2         @ StL         L         p         1         7         7.0         7         0           Oct 25         @ Hou         L         p         1         2         2.0         2         0         Dec 9         Mia         W         S         1         20         20.0         20         0           Nov 1         @ Ind         L         S         0         0         0.0         0         0         Dec 16         @ NE         W         p         2         34         17.0         34t         1           Nov 1         @ Ind         L         S         1         13		@									l	@			р					
Oct 4         StL         W         S         1         10         10.0         10         0         Nov 25         @ NO         W         p         3         81         27.0         45         0           Oct 11         Atl         L         S         1         39         39.0         39         0         Dec 2         @ StL         L         p         1         7         7.0         7         0           Oct 25         @ Hou         L         p         1         2         2.0         2         0         Dec 9         Mia         W         S         1         20         20.0         20         0           Nov 1         @ Ind         L         S         0         0         0.0         0         0         Dec 16         @ NE         W         p         2         34         17.0         34t         1           Nov 1         @ Ind         L         S         1         13         13.0         13         0         Dec 23         Rea         L         p         4         54         13.5         23         1		@													'	-				
Oct 11         Atl         L         S         1         39         39.0         39         0         Dec 2         @ StL         L         p         1         7         7.0         7         0           Oct 25         @ Hou         L         p         1         2         2.0         2         0         Dec 9         Mia         W         S         1         20         20.0         20         0           Nov 1         @ Ind         L         S         0         0         0.0         0         Dec 16         @ NE         W         p         2         34         17.0         34t         1           Nov 8         Ten         L         S         1         13         13.0         13         0         Dec 23         @ Sea         L         p         4         54         13.5         23         1		w									l	@								
Oct 25         @ Hou         L         p         1         2         2.0         2         0         Dec 9         Mia         W         S         1         20         20.0         20         0           Nov 1         @ Ind         L         S         0         0         0.0         0         Dec 16         @ NE         W         p         2         34         17.0         34t         1           Nov 8         Ten         L         S         1         13         13.0         13         0         Dec 23         @ Sea         L         p         4         54         13.5         23         1																				
Nov 1 @ Ind L S 0 0 0.0 0 0 Dec 16 @ NE W p 2 34 17.0 34t 1 Nov 8 Ten L S 1 13 13.0 13 0 Dec 23 @ Sea L p 4 54 13.5 23 1		@		Ĺ							l	٣								
Nov 8 Ten L S 1 13 13.0 13 0 Dec 23 @ Sea L p 4 54 13.5 23 1	Nov 1		Ind		Š	-	0	0.0	0	0	l	@								
Nov 12 Chi W p 0 0 0.0 0 0 <u>Dec 30 Ari W S 2 50 25.0 27 0</u>												@							23	
	Nov 12		Chi	W	p	0	0	0.0	0	0	Dec 30		Ari	W	S	2	50	25.0	27	0

					DE	LANII	E WA	LKE	R'S (	GAME	-B	Y-G/	MI	E CO	NT.				
Totals Playoffs			11-4-1	16/4	21	344	16.4	45	3	Nov 10 Nov 14		Jax Ind	L	S S	4 10	62 91	15.5 9.1	33 19t	1 1
Jan 12		GB	W	р	1	17	17.0	17	0	Nov 24	@	Oak	W	S	5	46	9.2	14	0
Jan 20	@	Atl	W	p	1	20	20.0	20	0	Dec 1	@	Ind	L	S	1	5	5.0	5	0
Feb 3		Bal	L	Š	3	48	16.0	28	0	Dec 8	@	Den	L	IA					
Totals			2-1	3/1	5	85	17.0	28	0	Dec 15		Ari	L	S	8	53	6.6	22	1
										Dec 22	@	Jax	W	S	4	35	8.8	11	0
2013 Ten	nesse	e Titans	3		RE	CEIVING				Dec 29		Hou	W	S	3	29	9.7	11	0
Date		Орр.	W/L	P/S	No	Yds	Avg	Lg	TD	Totals			7-9	15/11	60	571	9.5	33	6
Sept 8	@	Pit	W	р	3	40	13.3	25	0										
Sept 15	@	Hou	L	p p	1	10	10.0	10t	1										
Sept 22		SD	W	Š	5	49	9.8	17	0										
Sept 29		NYJ	W	р	3	14	4.7	7	1										
Oct 6		KC	L	Ś	4	43	10.8	15	0										
Oct 13	@	Sea	L	S	4	29	7.3	11	0										
Oct 20		SF	L	S	3	52	17.3	26t	1										
Nov 3	@	StL	W	р	2	13	6.5	8	0										
				·															

			PELA	NIE V	VAL	KER	'S N	IFL STA	<b>FISTIC</b>	S				
AR SEASON				RE	CEIVIN	lG				RUSH	IING			
Team	GP	GS	No	Yds	A۱	/g	Lg	TD	Att	Yds	Avg	Lg	TD	
San Francisco	7	1	2	30	15	.0	29	0	0	0	-	0	0	
San Francisco	16	10	21	174	8	.3	26	1	0	0	-	0	0	
San Francisco	15	2	10	155	15	.5	53	1	2	-13	-6.5	-3	0	
San Francisco	16	8	21	233	11	.1	39	0	3	34	11.3	16	0	
San Francisco	14	8	29	331	11	.4	38	0	3	18	6.0	10	0	
San Francisco	15	7	19	198	10	.4	29t	3	3	5	1.7	14	0	
San Francisco	16	4	21	344	16	.4	45	3	0	0	-	0	0	
Tennessee	15	11	60	571	9	.5	33	6	0	0	-	0	0	
tals	114	51	183	2,036	11	.1	53	14	11	44	4.0	16	0	
AR SEASON		KIC	KOFF	RETUR	NS		PUN	IT RETURN	IS					
Team	N	lo Yds	Avg	Lg	TD	No	FC	Yds Avg	Lg T	D				
San Francisco		1 25	25.0	25	0	0	0	0 -	-	0				
	Team San Francisco Tennessee tals  AR SEASON Team	Team         GP           San Francisco         7           San Francisco         16           San Francisco         15           San Francisco         16           San Francisco         14           San Francisco         15           San Francisco         16           Tennessee         15           tals         114           AR SEASON         N           Team         N           San Francisco	AR SEASON           Team         GP         GS           San Francisco         7         1           San Francisco         16         10           San Francisco         15         2           San Francisco         16         8           San Francisco         14         8           San Francisco         15         7           San Francisco         16         4           Tennessee         15         11           tals         114         51           AR SEASON         KIO           Team         No         Yds           San Francisco         1         25	AR SEASON           Team         GP         GS         No           San Francisco         7         1         2           San Francisco         16         10         21           San Francisco         15         2         10           San Francisco         16         8         21           San Francisco         14         8         29           San Francisco         15         7         19           San Francisco         16         4         21           Tennessee         15         11         60           tals         114         51         183           AR SEASON         KICKOFF           Team         No         Yds         Avg           San Francisco         1         25         25.0	AR SEASON         REG           Team         GP         GS         No         Yds           San Francisco         7         1         2         30           San Francisco         16         10         21         174           San Francisco         15         2         10         155           San Francisco         16         8         21         233           San Francisco         14         8         29         331           San Francisco         15         7         19         198           San Francisco         16         4         21         344           Teannessee         15         11         60         571           tals         114         51         183         2,036           AR SEASON         KICKOFF RETUR           Team         No         Yds         Avg         Lg           San Francisco         1         25         25.0         25	AR SEASON         RECEIVIN           Team         GP         GS         No         Yds         Av           San Francisco         7         1         2         30         15           San Francisco         16         10         21         174         8           San Francisco         15         2         10         155         15           San Francisco         16         8         21         233         11           San Francisco         14         8         29         331         11           San Francisco         15         7         19         198         10           San Francisco         16         4         21         344         16           Teannessee         15         11         60         571         9           tals         114         51         183         2,036         11           AR SEASON         KICKOFF RETURNS           Team         No         Yds         Avg         Lg         TD           San Francisco         1         25         25.0         25         0	AR SEASON         Team         GP GS No Yds Avg           San Francisco         7         1         2         30         15.0           San Francisco         16         10         21         174         8.3           San Francisco         15         2         10         155         15.5           San Francisco         16         8         21         233         11.1           San Francisco         14         8         29         331         11.4           San Francisco         15         7         19         198         10.4           San Francisco         16         4         21         344         16.4           Tennessee         15         11         60         571         9.5           tals         114         51         183         2,036         11.1           AR SEASON           Team         No         Yds         Avg         Lg         TD         No           San Francisco         1         25         25.0         25         0         0	RECEIVING           Team         GP         GS         No         Yds         Avg         Lg           San Francisco         7         1         2         30         15.0         29           San Francisco         16         10         21         174         8.3         26           San Francisco         15         2         10         155         15.5         53           San Francisco         16         8         21         233         11.1         39           San Francisco         14         8         29         331         11.4         38           San Francisco         15         7         19         198         10.4         29t           San Francisco         16         4         21         344         16.4         45           Teannessee         15         11         60         571         9.5         33           tals         114         51         183         2,036         11.1         53    AR SEASON  Team  No Yds Avg Lg TD No FC San Francisco  1 25 25.0 25 0 0 0 0	RECEIVING           Team         GP         GS         No         Yds         Avg         Lg         TD           San Francisco         7         1         2         30         15.0         29         0           San Francisco         16         10         21         174         8.3         26         1           San Francisco         15         2         10         155         15.5         53         1           San Francisco         16         8         21         233         11.1         39         0           San Francisco         14         8         29         331         11.4         38         0           San Francisco         15         7         19         198         10.4         29t         3           San Francisco         16         4         21         344         16.4         45         3           Tennessee         15         11         60         571         9.5         33         6           tals         114         51         183         2,036         11.1         53         14    AR SEASON  Received  Received  Received  Received  Received  Received  Received  Re	RECEIVING           Team         GP         GS         No         Yds         Avg         Lg         TD         Att           San Francisco         7         1         2         30         15.0         29         0         0           San Francisco         16         10         21         174         8.3         26         1         0           San Francisco         15         2         10         155         15.5         53         1         2           San Francisco         16         8         21         233         11.1         39         0         3           San Francisco         14         8         29         331         11.4         38         0         3           San Francisco         15         7         19         198         10.4         29t         3         3           San Francisco         16         4         21         344         16.4         45         3         0           Teanessee         15         11         60         571         9.5         33         6         0           AR SEASON         KICKOFF RETURNS         PUN	Team         GP         GS         No         Yds         Avg         Lg         TD         Att         Yds           San Francisco         7         1         2         30         15.0         29         0         0         0           San Francisco         16         10         21         174         8.3         26         1         0         0           San Francisco         15         2         10         155         15.5         53         1         2         -13           San Francisco         16         8         21         233         11.1         39         0         3         34           San Francisco         14         8         29         331         11.4         38         0         3         18           San Francisco         15         7         19         198         10.4         29t         3         3         5           San Francisco         16         4         21         344         16.4         45         3         0         0           Tennessee         15         11         60         571         9.5         33         6         0         0 <td>RECEIVING         RUSHING           Team         GP         GS         No         Yds         Avg         Lg         TD         Att         Yds         Avg           San Francisco         7         1         2         30         15.0         29         0         0         0         -           San Francisco         16         10         21         174         8.3         26         1         0         0         -           San Francisco         15         2         10         155         15.5         53         1         2         -13         -6.5           San Francisco         16         8         21         233         11.1         39         0         3         34         11.3           San Francisco         14         8         29         331         11.4         38         0         3         18         6.0           San Francisco         15         7         19         198         10.4         29t         3         3         5         1.7           San Francisco         16         4         21         344         16.4         45         3         0</td> <td>RECEIVING         RUSHING           Team         GP         GS         No         Yds         Avg         Lg         TD         Att         Yds         Avg         Lg           San Francisco         7         1         2         30         15.0         29         0         0         0         -         0           San Francisco         16         10         21         174         8.3         26         1         0         0         -         0           San Francisco         15         2         10         155         15.5         53         1         2         -13         -6.5         -3           San Francisco         16         8         21         233         11.1         39         0         3         34         11.3         16           San Francisco         14         8         29         331         11.4         38         0         3         18         6.0         10           San Francisco         15         7         19         198         10.4         29t         3         3         3         5         1.7         14           San Francisco</td> <td>  RECEIVING   RUSHING   RUSHING   San Francisco   7</td>	RECEIVING         RUSHING           Team         GP         GS         No         Yds         Avg         Lg         TD         Att         Yds         Avg           San Francisco         7         1         2         30         15.0         29         0         0         0         -           San Francisco         16         10         21         174         8.3         26         1         0         0         -           San Francisco         15         2         10         155         15.5         53         1         2         -13         -6.5           San Francisco         16         8         21         233         11.1         39         0         3         34         11.3           San Francisco         14         8         29         331         11.4         38         0         3         18         6.0           San Francisco         15         7         19         198         10.4         29t         3         3         5         1.7           San Francisco         16         4         21         344         16.4         45         3         0	RECEIVING         RUSHING           Team         GP         GS         No         Yds         Avg         Lg         TD         Att         Yds         Avg         Lg           San Francisco         7         1         2         30         15.0         29         0         0         0         -         0           San Francisco         16         10         21         174         8.3         26         1         0         0         -         0           San Francisco         15         2         10         155         15.5         53         1         2         -13         -6.5         -3           San Francisco         16         8         21         233         11.1         39         0         3         34         11.3         16           San Francisco         14         8         29         331         11.4         38         0         3         18         6.0         10           San Francisco         15         7         19         198         10.4         29t         3         3         3         5         1.7         14           San Francisco	RECEIVING   RUSHING   RUSHING   San Francisco   7

REGU	LAR SEASON		KIC	OFF F	RETUF	RNS		PU	NT RE	TURN	S	
Year	Team	No	Yds	Avg	Lg	TD	No	FC	Yds	Avg	Lg	TD
2006	San Francisco	1	25	25.0	25	0	0	0	0	-	-	0
2007	San Francisco	3	63	21.0	30	0	0	0	0	-	-	0
2008	San Francisco	13	257	19.8	35	0	0	0	0	-	-	0
2009	San Francisco	5	85	17.0	25	0	0	0	0	-	-	0
2010	San Francisco	5	70	14.0	20	0	0	0	0	-	-	0
2011	San Francisco	0	0	-	-	0	0	0	0	-	-	0
2012	San Francisco	4	28	7.0	18	0	0	0	0	-	-	0
2013	Tennessee	0	0	-	-	0	0	0	0	-	-	0
NFL To	otals	31	528	17.0	35	0	0	0	0	-	-	0

POST	SEASON				REC	EIVING				RUSH	IING			
Year	Team	GP	GS	No	Yds	Avg	Lg	TD	Att	Yds	Avg	Lg	TD	
2011	San Francisco	1	1	2	36	18.0	29	0	0	0	-	Ō	0	
2012	San Francisco	3	1	5	85	17.0	28	0	0	0	-	0	0	
NFL T	otals	4	2	7	121	17.3	29	0	0	0	-	0	0	

#### **Single-Game Highs**

Receptions - 10 vs. Indianapolis (11/14/13) Receiving Yards - 91 vs. Indianapolis (11/14/13) Long Reception - 53 vs. Seattle (10/26/08) Touchdowns - 1 (14 times, last vs. Arizona 12/15/13) Kickoff Returns - 5 at Dallas (11/23/08)

Mickoli Retuins - 5 at Dallas (11/25/06)

Kickoff Return Yards - 112 at Dallas (11/23/08)

Long Kickoff Return - 35 at Dallas (11/23/08)

#### **Playoff Single-Game Highs**

Receptions - 3 vs. San Francisco (2/3/13) Receiving Yards - 48 vs. San Francisco (2/3/13) Long Reception - 29 vs. N.Y. Giants (1/22/12)

#### **Additional Statistics**

Special Teams Tackles - 2 (2007), 15 (2008), 20 (2009), 13 (2010), 8 (2011), 3 (2012) Onside Kick Recoveries - 2 (2007), 1 (2011), 1 (2012)

Fumble Recovery - 1 (2013)



## CHANCE WARMACK

GUARD • 6'2" • 323 lbs • COLLEGE: ALABAMA ACQUIRED: 1ST ROUND - 2013 • NFL EXP. (NFL/TITANS): 2/2 HOMETOWN: ATLANTA, GA.

GAMES PLAYED/GAMES STARTED: 16/16 (PLAYOFFS: 0/0)



PRO: With the 10th overall selection in the 2013 NFL Draft, the Titans selected former Alabama guard Chance Warmack. The 6-foot-2-inch, 323-pound lineman possesses an impressive list of attributes and accomplishments, beginning with his positive, workmanlike attitude and his commitment to the game. Regarded as a colorful character in the locker room, on the field he reveals a nasty and aggressive demeanor. The three-time national champion as a member of the Crimson Tide built a reputation as smart and instinctive and a rare blend of power and athleticism at the guard position. He started his final three seasons at Alabama at left guard, but he immediately became a 16-game starter at right guard as a rookie with the Titans. Warmack became the first offensive lineman selected by the Titans/Oilers in the first round since tackle Brad Hopkins (13th overall) in 1993 and the first guard selected by the club in the first round since Bruce Matthews (ninth overall) in 1983.

#### **CAREER HIGHLIGHTS:**

- With starts in all 16 games at right guard in 2013, Warmack became the first Titans rookie since Michael Roos in 2005 to start every game as a rookie offensive lineman.
- During his time at Alabama, the Crimson Tide won three BCS National Championships, taking the title during his freshman (2009), junior (2011) and senior (2012) seasons.
- Warmack started the final 40 games of his college career at left guard, including all 14 contests as a senior in 2012.
- In the final game of his college career, Warmack turned in a dominating performance against the Notre Dame defense in a 42-14 win. The Crimson Tide offense accumulated 529 yards and did not allow a sack en route to the BCS National Championship victory.

#### TITANS TIDBITS:

- At Alabama, Warmack developed the custom of rolling up his jersey to just under the numbers as a way to stay cooler. Soon, the fad became known as "Warmacking," and fans began posting photos on social media of their exposed bellies. He highlights the best fan photos on social media with what he calls "Warmackin Wednesdays."
- Warmack spent time training prior to the 2013 NFL Draft with the Titans' eventual fourth-round pick, center Brian Schwenke.
- Warmack attended Westlake High School in Atlanta, Ga., where he was a teammate during his freshman and sophomore years with current Carolina Panthers quarterback Cam Newton.
- Warmack's brother, Dallas, is a rising senior offensive line prospect in Atlanta and has already committed to follow in Chance's footsteps at Alabama.

#### **CAREER TRANSACTIONS:**

 Raised in Atlanta, Ga., Warmack was selected by the Titans in the first round (10th overall) of the 2013 NFL Draft.

#### **SEASON RECAPS:**

2013 (16/16): Started all 16 games at right guard in his rookie campaign.

- At Pittsburgh (9/8), made his first career NFL start at right guard and helped open holes for Titans' rushers to gain 112 yards on the ground.
- Against San Diego (9/22), helped block for an offense that amassed 452 total yards, including 170 on the ground. Recovered a Jake Locker fumble in the fourth quarter allowing the Titans to kick a field goal two plays later.
- Against N.Y. Jets (9/29), blocked for the Titans' offense that amassed 322 total yards and four touchdowns.

- At St. Louis (11/3), blocked for Titans' ball carriers to gain 198 rushing yards on 35 carries (5.7 avg.).
- Against Jacksonville (11/10), was part of an offensive front that allowed just one sack on 42 pass attempts.
- Against Arizona (12/15), helped protect Ryan Fitzpatrick allowing him to throw for a career-high 402 yards.
- At Jacksonville (12/22), helped open holes for Titans ball carriers to accumulate 182 yards on the ground.

#### **COLLEGE:**

- In a four-year career at Alabama, appeared in 45 games, including starts in his final 40 contests—every game his sophomore, junior and senior seasons—at left offensive guard. Appeared in his first five college games as a reserve right guard. The three-time national champion was credited with 49 touchdown-resulting blocks while clearing lanes for individual ball carriers to record 25 100-yard performances during his time in the starting lineup. Also totaled 316 key blocks/knockdowns for the Tide.
- As a senior (2012), was a unanimous first-team All-American selection while helping Alabama to a national championship, starting all 14 contests along the way. Added All-SEC first-team accolades, and rated the best interior lineman eligible for the 2013 NFL Draft by The NFL Draft Report. Was penalized twice on 805 offensive plays, pacing a veteran-filled front wall with 37 pancakes, a total of 128 knockdowns/key blocks and 19 touchdown-resulting blocks. Graded 90 percent or better for blocking consistency in eight games, finishing with a season average of 89.94 percent, the highest grade for any offensive guard in college football in 2012. Blocked for 10 100-yard rushing performances, opening holes for a rushing offense that ranked 16th in the nation (227.5 yards per game), in addition to paving the way for the Tide to generate 445.5 yards per game in total offense.
- As a junior (2011), started all 13 games for the second consecutive season. Named honorable mention All-American by *Pro Football Weekly* and second-team All-SEC by the league coaches. Helped Alabama rank 16th nationally running the football with an average of 214.5 yards per game, while ranking 20th nationally in scoring offense (34.9 points per game) and 31st in total offense (429.6 yards per game). The Tide scored 34 rushing touchdowns on the year. Blocked for 11 100-yard rushers.
- As a sophomore (2011), took over the first-string left guard duties, starting all 13 games. Helped the Crimson Tide rank 22nd nationally in total offense (444.08 yards per game). Anchored an offensive line that provided time for the nation's No. 4 quarterback in passing efficiency. Blocked for five 100-yard rushers.
- As a freshman (2009), saw action in five games at guard as a true freshman.
- Graduated in December 2012 with a degree in communication studies.

- Single, splits time between Nashville and Atlanta.
- Attended Westlake (Atlanta, Ga.) High School, where he averaged seven pancake blocks per game as a senior in 2008. Rated by Rivals.com as the No. 20 offensive guard prospect in the country and the No. 29 player in the state of Georgia. Also rated by ESPNU as the No. 16 offensive guard and an All-American in Tom Lemming's Prep Football Report.
- On Twitter: @chancewarmack
- On Instagram: @warmackin
- List of favorites: (movie) "End of Watch"; (TV show) "South Park"; (actor) Kerry Washington; (music artists) Kanye West, Foo Fighters, deadmau5;

(school subjects) English, art and history; (car) Ford Expedition; (favorite athlete as a child) Larry Allen; (video game) Devil May Cry; (pro sports team as a child) Chicago Bulls; and (food) all kinds of food "except for potato salad."

• Born Chance S. Warmack in Detroit, Mich., on Sept. 14, 1991.

## **CHANCE WARMACK'S NFL STATISTICS**

#### **REGULAR SEASON**

Year	Team	GP	GS	
2013	Tennessee	16	16	
NFL T	otals	16	16	

#### **Starts Breakdown:**

2013 - RG 16

#### **Additional Career Statistics**

Fumble Recovery - 1 (2013)



## LEON WASHINGTON

RUNNING BACK • 5'8" • 192 lbs • COLLEGE: FLORIDA STATE ACQUIRED: FREE AGENT - 2013 • NFL EXP. (NFL/TITANS): 9/2 HOMETOWN: JACKSONVILLE, FLA. GAMES PLAYED/GAMES STARTED: 110/14 (PLAYOFFS: 5/2)



**PRO BOWLS** 





Signed by the Titans as a free agent on Nov. 27, 2012.

PRO: Leon Washington is a prolific return specialist that has been named to two Pro Bowls during his eight NFL seasons. The 5-foot-8-inch, 192-pounder has returned eight kickoffs for touchdowns in his career which is tied for the most in NFL history. He also adds a dynamic presence in the backfield, having compiled 2,214 rushing yards and 146 receptions in his first eight NFL campaigns. Prior to his arrival in Tennessee, the Florida State product spent time with the N.Y. Jets, Seattle Seahawks and New England Patriots.

#### **CAREER HIGHLIGHTS:**

- His eight kickoff returns for touchdowns are tied for the most in NFL history (Josh Cribbs).
- Became the first player in NFL history to return three kickoffs for touchdowns in two different seasons (2007, 2010).
- Earned NFC Special Teams Player of the Week honors after returning four kicks for 253 yards and two touchdowns against San Diego (9/26/10), including a career-long 101-yard touchdown and a 99-yard touchdown. Became the 10th player in NFL history to return two kickoffs for touchdowns in the same game and set a Seahawks franchise record with 253 kickoff return yards. His 63.3 yard average is fourth in NFL history (min. three attempts) in a single game.
- Set a career-high with 274 all-purpose yards against Kansas City (10/26/08), including a 60-yard touchdown run and an 18-yard touchdown reception, his first career game with rushing and receiving touchdowns.
- In 2008, tied for first in the league for most 40-plus yard touchdown runs (three) and plays of 40-plus yards (10; six returns, three rushes and one reception).
- Completed a 36-yard pass to Wallace Wright against Kansas City (12/30/07), marking the longest pass by a non-quarterback in N.Y Jets franchise history and became the first player since Antwaan Randle-El in 2003 to throw a pass, catch a pass, rush the ball, return a punt and return a kickoff in the same game.

#### TITANS TIDBITS:

- In 2013, he started the annual Leon Washington Foundation Champions Weekend in Jacksonville, Fla. (www.leonwashington33.org). The festivities include a casino night fundraiser, a football clinic and scholarship dinner. Proceeds benefit Blessings in a Backpack, a non-profit that provides elementary school children who are on the federal Free and Reduced Price Meal Program with a backpack of food to take home for 38 weekends during the school year.
- Washington entered his freshman year at Florida State as a defensive back but soon found his niche on the other side of the ball as a running back.

#### **CAREER TRANSACTIONS:**

- The Jacksonville, Fla., native was originally selected by the New York Jets in the fourth round (117th overall) of the 2006 NFL Draft.
- Re-signed by the Jets as a restricted free agent on April 15, 2010.
- Traded by the Jets to the Seattle Seahawks for a 2010 fifth-round draft pick.
- Released by the Seahawks on March 12, 2013.
- Signed by the New England Patriots as an unrestricted free agent on March 14, 2013.
- Released by the Patriots on Sept. 1, 2013 and re-signed by the team on Sept. 7, 2013.
- · Released by the Patriots on Nov. 23, 2013.

#### SEASON RECAPS:

2013 (2/0 - New England; 5/0 - Tennessee): Saw action in five games as a reserve with the Titans and returned 16 kickoffs for 481 yards with a long return of 95 yards. Returned six punts for 78 yards with a long return of 33 yards. Before arriving in Tennessee, played in two games as a reserve with the Patriots and rushed once for one yard and returned one kickoff for 19 yards.

- At Indianapolis (12/1), made his Titans debut as a return specialist. Brought out three kickoffs for 78 yards and returned two punts for 43 yards with a long of 33 yards. Fielded a 60-yard punt and returned it 33 yards to the Colts' 32-yard line in the third quarter.
- At Denver (12/8), returned five kickoffs for 209 yards with a long of 95 yards. Fair caught his only two punts. Set up the Titans' second touchdown with a 95-yard kickoff return to the Broncos' three-yard line in the first quarter.
- Against Arizona (12/15), served as the team's return specialist and brought out six kickoffs for 140 yards and two punts for 18 yards.

**2012** (16/0, 2/0 - Seattle): Played in 16 games, finishing with 23 carries for 83 yards and a touchdown, four catches for 31 yards, 41 punt returns for 356 yards (8.7 avg.) and 27 kick returns for 784 yards (career-high 29.0 avg.) and a touchdown. Played in two postseason games, returning four punts for 43 yards and three kickoffs for 83 yards. Named to the NFC Pro Bowl team.

- At Arizona (9/9), posted a season-high 52-yard punt return.
- At Miami (11/25), returned a kickoff 98 yards for a touchdown, tying him for first all-time with eight career kickoff returns for touchdowns (Josh Cribbs).

**2011 (16/1 - Seattle):** Played in all 16 games, starting one, amassing 53 rushes for 248 yards and a touchdown, 10 receptions for 48 yards, 41 punt returns for 464 yards (11.3 avg.) and 43 kickoff returns for 1,084 yards (25.2 avg.).

• At Arizona (1/1), rushed for a season-high 78 yards and a 48-yard touchdown.

**2010** (16/0, 2/1 - Seattle): Played in all 16 games, registering 27 carries for 100 yards and a touchdown, nine receptions for 79 yards, 22 punt returns for 249 yards (11.3 avg.) and a career-high 57 kick returns for 1,461 yards and three touchdowns. Played in both postseason games, with one start, recording nine kick returns for 22 yards, one punt return for 12 yards and added one catch for nine yards and one rush for 10 yards. Named to the Associated Press All-Pro for the third time in his career.

- Became the first player in NFL history to return three kickoffs for touchdowns in two different seasons (2007, 2010).
- Against San Diego (9/26), earned NFC Special Teams Player of the Week

honors after returning four kicks for 253 yards and two touchdowns, including a career-long 101-yard touchdown and a 99-yard touchdown. Became the 10th player in NFL history to return two kickoffs for touchdowns in the same game, setting a franchise record with 253 kickoff return yards and his 63.3 yard average is fourth in NFL history (min. three attempts).

- Against Carolina (12/5), recorded a career-long 84-yard punt return.
- At San Francisco (12/12), scored on a 92-yard kickoff return.
- At Chicago (1/16), returned five kickoffs for 143 yards in a Divisional playoff game, including a 62-yard return.

**2009 (7/0 - N.Y. Jets):** Played in seven games before being placed on injured reserve with a leg injury. Rushed 72 times for 331 yards, caught 15 passes for 131 yards, returned two punts for 16 yards and returned 16 kickoffs for 385 yards.

• Against Buffalo (10/18), posted season-highs in carries (15) and rushing vards (99).

2008 (16/1 - N.Y. Jets): Played in 16 games, starting one contest, and led the NFL with 2,332 all-purpose yards, with 48 kick returns for 1,231 yards and one touchdown, 29 punt returns for 303 yards (10.3 avg.), 76 rushes for 448 yards and six touchdowns and 47 receptions for 355 yards and two touchdowns. Named to the NFC Pro Bowl team and the *Associated Press* All-Pro team.

- Tied for first in the league for most 40-plus yard touchdown runs (three) and plays of 40 or more yards (10; six returns, three rushes and one reception).
- Registered three games with 200-plus all-purpose yards (218, 9/22 at San Diego; 274, 10/26 vs. Kansas City; and 212, 11/13 at New England).
- Against Kansas City (10/26), set a career-high with 274 all-purpose yards, including a 60-yard touchdown run and an 18-yard touchdown reception, his first career game with rushing and receiving touchdowns.
- At New England (11/13), scored twice on a seven-yard touchdown reception and a 92-yard kickoff return touchdown.
- At Tennessee (11/23), tallied two rushing touchdowns, including a careerlong 61-yard touchdown run, his third touchdown rush over 40 yards in 2008.

**2007 (16/4 - N.Y. Jets):** Played in 16 games with four starts, returning 20 punts for 183 yards (9.2 avg.), 47 kickoffs for 1,921 yards (27.5 avg., third in the NFL) and three touchdowns. Rushed for 353 yards and three touchdowns and caught 36 passes for 213 yards. Named to the *Associated Press* All-Pro team.

- Against Miami (9/23), scored his first career kickoff return touchdown, running back a kick 98 yards for a score vs. Miami
- At Buffalo (9/30), recorded a career-high eight receptions for 38 yards and added four rushes for 24 yards and a touchdown.
- At N.Y. Giants (10/7), returned a kickoff 98 yards for a touchdown.
- Against Washington (11/4), returned the opening kickoff 86 yards for a touchdown.
- At Miami (12/2), posted a season-high 68 rushing yards and two touchdowns.
- Against Kansas City (12/30), completed a 36-yard pass to Wallace Wright, marking the longest pass by a non quarterback in franchise history and became the first player since Antwaan Randle-El in 2003 to throw a pass, catch a pass, rush the ball, return a punt and return a kickoff in the same game.

**2006** (16/8, 1/1 - N.Y. Jets): Played in all 16 games as a rookie, starting eight contests. Led the team with 650 yards rushing and scored four rushing touchdowns, while catching 25 passes for 270 yards and returning 13 punts for 97 yards and six kickoffs for 79 yards.

- At Jacksonville (10/8), rushed for 101 yards on a career-high 23 carries, becoming the first Jets rookie to rush for over 100 yards since 1990.
- Against Miami (10/15), made his first NFL start, leading the team with 58 yards on 11 carries.
- Against Detroit (10/22), rushed for a career-high 129 yards and two touchdowns.
- At Miami (12/25), registered his first career 100-yard receiving game, catching four passes for a career-high 108 yards, including a career-long 64-yard reception that set up the game-winning field goal.
- At New England (1/7), started his first postseason game, rushing for 50 yards on 11 carries and tallying four receptions for 25 yards.

#### **COLLEGE:**

- Left Florida State 10th on the school's career rushing list, with 2,041 yards and was the only player in the Bobby Bowden era to score a touchdown five different ways (rushing, receiving, punt return, kickoff return, fumble return).
- Earned All-ACC second-team honors and was named the offensive MVP by the coaching staff.
- Led the ACC in rushing yards per game (95.1 avg.) and finished second in the ACC with 112.5 total offensive yards per game.
- Named Gator Bowl MVP in 2004, after rushing for 195 yards on 12 carries.
- · Majored in social sciences at Florida State.

- Married to Charity with three sons: Leon Dewitt Cain-Washington, Noel Simon Washington and Nolen Lee Washington.
- Named 2002 Mr. Florida after compiling 2,437 rushing yards and 28 touchdowns, three punt return touchdowns, one kickoff return touchdown and 88 tackles and three interceptions on defense.
- Named Player of the Year by the *Florida Times-Union* and the number three overall prospect in the state by the *Orlando Sentinel*.
- Follow Washington on Twitter at @Leon\_Washington.
- List of favorites: (movie) "300"; (TV show) "Martin"; (music artist) Lecrae; (video game) FIFA; (school subject) biology; (book) Charlotte's Web; and (car) Fisker Karma.
- Born Leon Dewitt Washington on Aug. 29, 1982 in Jacksonville, Fla.

	LEON WASHINGTON'S TITANS GAME-BY-GAME																														
2013 Te	2013 Tennessee Titans RUSHING RECEIVING									2013 Tennessee Titans						PUNT RETURNS					KICKOFF RETURNS				S						
Date		Орр	W/L	P/S	Att	Yds	Avg	Lg	TD	No	Yds	Avg	Lg	TD		Date		Орр	W/L	P/S	No	FC	Yds	Avg	Lg	TD	No	Yds	Avg	Lg	TD
Dec 1	@	Ind	L	р	0	0	-	0	0	0	0	-	0	0		Dec 1	@	Ind	L	р	2	2	43	21.5	33	0	3	78	26.0	32	0
Dec 8	@	Den	L	p	0	0	-	0	0	0	0	-	0	0		Dec 8	@	Den	L	p	0	2	0	-	0	0	5	209	41.8	95	0
Dec 15		Ari	L	p	0	0	-	0	0	0	0	-	0	0		Dec 15		Ari	L	p	2	0	18	9.0	9	0	6	140	23.3	33	0
Dec 22	@	Jax	W	p	0	0	-	0	0	0	0	-	0	0		Dec 22	@	Jax	W	p	1	2	-1	-1.0	-1	0	0	0	-	0	0
Dec 29		Hou	W	p	0	0	-	0	0	0	0	-	0	0		Dec 29		Hou	W	p	1	3	18	18.0	18	0	2	54	27.0	27	0
Totals			2-3	5/0	0	0	0.0	0	0	0	0	0.0	0	0		Totals		, .	2-3	5/0	6	9	78	13.0	33	0	16	481	30.1	95	0
															_					-,•		_						-			·

	LEON WASHINGTON'S NFL STATISTICS													
REGU	LAR SEASON				RUS	HING				RECE	IVING			
Year	Team	GP	GS	No	Yds	Avg	Lg	TD	Att	Yds	Avg	Lg	TD	
2006	N.Y. Jets	16	8	151	650	4.3	23	4	25	270	10.8	64	0	
2007	N.Y. Jets	16	4	71	353	5.0	49	3	36	213	5.9	18	0	
2008	N.Y. Jets	16	1	76	448	5.9	61t	6	47	355	7.6	40	2	
2009	N.Y. Jets	7	0	72	331	4.6	33	0	15	131	8.7	33	0	
2010	Seattle	16	0	27	103	3.7	21	1	9	79	8.8	28	0	
2011	Seattle	16	1	53	248	4.7	48t	1	10	48	4.8	9	0	
2012	Seattle	16	0	23	83	3.6	9	1	4	31	7.8	9	0	
2013	NE/TEN	7	0	1	1	1.0	1	0	0	0	0.0	0	0	
NFL T	otals	110	14	474	2,214	4.7	61t	16	146	1,127	7.7	64	2	
		Р	UNT R	ETURNS	<b>;</b>			KIC	KOFF R	ETURNS				
Year	Team	No	FC	Yds	Avg	Lg	TD	l No	Yds	Avq	Lg	TD		
2006	N.Y. Jets	13	6	97	7.5	38	0	6	79	13.2	23	0		
2007	N.Y. Jets	20	14	183	9.2	33	0	47	1,291	27.5	98t	3		
2008	N.Y. Jets	29	9	303	10.4	37	0	48	1,231	25.6	94	1		
2009	N.Y. Jets	2	1	16	8.0	12	0	16	385	24.1	43	0		
2010	Seattle	22	8	249	11.3	84	0	57	1,461	25.6	101t	3		
2011	Seattle	41	16	464	11.3	37	0	43	1,084	25.2	54	0		
2012	Seattle	41	17	356	8.7	52	0	27	784	29.0	98t	1		
2013	NE/TEN	6	9	78	13.0	33	0	17	500	29.4	95	0		
NFL T	otals	174	80	1,746	10.0	84	0	261	6,815	26.1	101t	8		
POSTS	SEASON				RUS	HING				RECE	IVING			
Year	Team	GP	GS	No	Yds	Avq	Lq	TD	Att	Yds	Avg	Lg	TD	
2006	N.Y. Jets	1	1	11	50	4.5	19	0	4	25	6.3	12	0	
2010	Seattle	2	1	1	9	9.0	9	0	1	10	10.0	10	0	
2012	Seattle	2	0	0	0	-	0	0	0	0	-	0	0	
NFL T	otals	5	2	12	59	4.9	19	0	5	35	7.0	12	0	
		P	IINT R	ETURNS	:			KIC	KOFF R	ETURNS				
Year	Team	No	FC	Yds	Avq	Lg	TD	ı No	Yds	Avq	Lg	TD		
2006	N.Y. Jets	1	0	7	7.0	<u></u> 7	0	0	0		0	0		
2010	Seattle	1	2	12	12.0	12	0	9	222	24.7	62	0		
		4	1	43	10.8	15	0	3	83	27.7	37	0		
2012 Seattle NFL Totals		6	3	62	10.3	15	0	12	305	25.4	62	0		

#### Single-Game Highs

Rushing Attempts - 23 at Jacksonville (10/8/06)

Rushing Yards - 129 vs. Detroit (10/22/06)

Long Rush - 61t at Tennessee (11/23/08)

Rushing Touchdowns - 2 (Three times, last at Tennessee (11/23/08)

Receptions - 8 at Buffalo (9/30/07)

Receiving Yards - 125 at Miami (12/25/06)

Long Reception - 64 at Miami (12/25/06)

Receiving Touchdowns - 1 (Twice, last at New England 11/13/08)

Punt Returns - 7 at St. Louis (11/20/11)

Punt Return Yards - 92 vs. Carolina (12/5/10)

Punt Return Long - 84 vs. Carolina (12/5/10)

Kickoff Returns - 7 (Twice, last at Tampa Bay 12/26/10)

Kickoff Return Yards - 253 vs. San Diego (9/26/10)

Kickoff Return Long - 101t vs. San Diego (9/26/10)

Kickoff Return Touchdown - 2 vs. San Diego (9/26/10)

#### **Additional Statistics**

Misc. Tackles - 2 (2006), 4 (2008), 2 (2011)

Passing - 1 for 1 for 36 yards (2007); 0 for 0 for 0 yards, 1 sack for 7 yards (2010)



## NATE WASHINGTON

WIDE RECEIVER • 6'1" • 183 lbs • COLLEGE: TIFFIN ACQUIRED: UFA - 2009 (PIT) • NFL EXP. (NFL/TITANS): 10/6 HOMETOWN: TOLEDO, OHIO

GAMES PLAYED/GAMES STARTED: 129/81 (PLAYOFFS: 7/0)





2013

**SUPER BOWLS** 



2005 2008

PRO: Nate Washington was signed by the Titans in the 2009 offseason to bolster the wide receiving corps and provide a deep threat for the aerial attack. From 2009 through 2013, no Titans player had more total receptions (267), receiving yards (3,944) and receiving touchdowns (26) than him. The 6-foot-1, 183-pounder enjoyed his greatest statistical success in 2011, when he posted career highs with 74 receptions for 1,023 yards and seven touchdowns. He is one of his generation's greatest success stories in the NFL. At the conclusion of 2013, the former undrafted free agent from Tiffin University ranked third among all active undrafted NFL players in career receiving yards, trailing only Wes Welker and Antonio Gates. He also has been remarkably durable, recording eight consecutive campaigns in which he played in all 16 games. At the conclusion of the 2013 campaign, his current streak of 128 consecutive games played ranked first in the NFL among wide receivers.

#### **CAREER HIGHLIGHTS:**

- In 2013, Washington recorded season totals of 58 catches (third on team) for 919 yards (second on team) and three touchdowns (fourth on team). His reception and yardage totals were the second-best of his career through nine seasons.
- · Washington was a member of two Super Bowl championship teams during his four-year stay in Pittsburgh. The Steelers hoisted the Lombardi Trophy in 2005 and 2008.
- · Had recorded at least one reception in 85 consecutive games, including 71 straight contests as a member of the Titans before not recording a catch at St. Louis on Nov. 3, 2013. The 71-game streak is the fourth-longest in franchise history.
- In 2012, Washington led the team with 746 receiving yards, while tying for the team lead with four receiving touchdowns. He also finished second on the squad with 46 catches.
- · Washington posted career numbers in 2011, when he led the team and ranked ninth in the AFC with a career-best 74 receptions. He also eclipsed the 1,000-yard receiving mark for the first time (1,023 yards) and set a career-high with seven receiving touchdowns. Washington was also clutch when it mattered most ranking second in the NFL and first in the AFC with 29 receptions on third down.
- In 2010, Washington tied for second on the Titans with 42 receptions for a then career-best 687 receiving yards, while also tying a career-high with six touchdown grabs. He also posted the first two 100-yard receiving games of his career.
- In 2009, Washington led the Titans with a then-career-high six receiving touchdowns and finished second on the team with a career-best 47 receptions and 569 receiving yards.
- In 2006, Washington led the AFC with a 17.8-yard per reception average and caught 35 passes for 624 yards with four touchdowns for the Steelers.

#### **TITANS TIDBITS:**

- By signing with the Steelers as an undrafted free agent in 2005, Washington became the first Tiffin University player in the modern era to play in the NFL.
- · Following his first Super Bowl victory in 2005, Washington received the key to city from his hometown, Toledo, Ohio and his college town of Tiffin, Ohio.
- Washington was a lifeguard at a community pool for three summers when he was in high school.
- Washington wasted no time meeting and greeting the Titans faithful as he took part in Titans Caravan XII in April 2009, visiting fans in Waynesboro,

Hohenwald, Lawrenceburg, Pulaski and Franklin. Washington's Caravan schedule also took him to Alabama with a huge group stop with Kerry Collins in Florence.

#### **CAREER TRANSACTIONS:**

- The Toledo, Ohio., native was originally signed by the Pittsburgh Steelers as an undrafted free agent in 2005.
- Signed by the Titans as an unrestricted free agent on March 2, 2009.

#### **SEASON RECAPS:**

2013 (16/15 - Tennessee): Played in all 16 games for the eighth consecutive season and ranked third on the team with 58 receptions and finished second on the squad with 919 receiving yards. Hauled in three receiving touchdowns. Posted three 100-yard receiving performances (vs. SD, vs. NYJ, at JAX). Led the team in receptions three times (at PIT, vs. SD, at JAX). Led the team in receiving yards five times (at PIT, vs. SD, vs. NYJ, at IND, at JAX). Set a career-high with 131 receiving yards against San Diego (9/22/13). Reached the 5,000-yard receiving mark for his career with a career-long 77-yard touchdown catch against N.Y. Jets (9/29/13). Had recorded at least one reception in 85 consecutive games, including 71 straight contests as a member of the Titans before not recording a catch at St. Louis (11/3/13).

- At Pittsburgh (9/8), led the team with four receptions and 46 receiving yards. Extended the Titans' second scoring drive with a 14-yard reception on third-and-13 in the third quarter.
- At Houston (9/15), grabbed three receptions for 50 yards. Kept the Titans' initial scoring drive alive with a 17-yard reception on third-and-six in the first quarter. Kickstarted the Titans' nine-play, 99-yard drive with a 31-yard reception down the sideline in the fourth guarter.
- Against San Diego (9/22), led the team with eight receptions for a career-high 131 yards. Hauled in a game-high 35-yard reception during the second quarter. Kept a Titans' fourth quarter scoring drive alive with a 17-yard catch on fourth-and-three.
- Against N.Y. Jets (9/29), hauled in four receptions for a team-best 105 yards and two touchdowns. Kept a Titans' scoring drive alive with an 18-yard catch on third-and-eight in the second quarter. Gave the Titans a 17-3 lead with a four-yard touchdown grab on third-and-goal in the second quarter. Extended the Titans' lead to 38-13 with a leaping career-long 77-yard catch-and-run reception with 7:06 remaining in the game.
- Against San Francisco (10/20), snared three receptions for 62 yards. Set up a field goal with a 42-yard reception in the third quarter.
- At St. Louis (11/3), was held without a reception, ending his streak of 85 consecutive NFL games with at least one catch. His 71-game streak with at least one reception as a member of the Titans was the fourth-longest streak in franchise history, trailing only Frank Wycheck, Ernest Givins and
- Against Indianapolis (11/14), had two receptions for 53 yards. Set up the Titans' final touchdown with a 42-yard reception late in the fourth quarter.
- At Indianapolis (12/1), led the team with 81 receiving yards on five receptions. Fueled the Titans' first touchdown drive with a 31-yard reception down the right sideline in the first quarter.
- Against Arizona (12/15), grabbed seven receptions for 92 yards. Converted a third-and-four during the Titans' first touchdown drive of the fourth quarter with a seven-yard catch. Hauled in a 33-yard pass over the middle in overtime.
- At Jacksonville (12/22), led the team with six receptions and 117 receiving yards with a touchdown. Helped set up the Titans' first field goal with receptions of 26 and 25 yards on consecutive plays on the first drive. Extended the Titans' scoring drive in the second quarter with a 19-yard

reception on third-and-seven. Kept the Titans' first touchdown drive alive with a 15-yard grab on third-and-three in the third stanza. Got open down the left sideline for a 30-yard game-winning touchdown catch early in the final quarter.

- Against Houston (12/29), hauled in two receptions for 39 yards. Hauled in a 32-yard reception late in the first quarter.
- 2012 (16/14 Tennessee): Played in all 16 games for the seventh consecutive season and led the team with 746 receiving yards, while tying for the team lead with four receiving touchdowns. Finished second on the squad with 46 catches. Led the team in receptions three times (at BUF, vs. IND, vs. NYJ). Led the team in receiving yards six times (vs. DET, at BUF, vs. IND, at JAX, vs. HST, vs. NYJ). Played in his 100th career regular season game against Detroit (9/23/12).
- Against New England (9/9), grabbed two receptions for 53 yards with a touchdown. Kept the first scoring drive alive with a leaping 24-yard grab down the left sideline in the opening stanza. Cut the Patriots lead to 21-10 with a 29-yard touchdown catch with 10:17 left to play in the third quarter.
- Against Detroit (9/23), started at wide receiver in his 100th career regular season game. Led the team with 112 receiving yards on three receptions and tied a career-high long with a 71-yard touchdown catch. Kickstarted the Titans' initial scoring drive with a 32-yard reception in the opening stanza. Gave the Titans a 34-27 lead with an acrobatic 71-yard touchdown catch where he grabbed the ball off the defenders back and raced to the end zone with 3:11 remaining in the fourth quarter.
- At Buffalo (10/21), started at wide receiver and led the team with six receptions and 43 receiving yards, including the game-winning touchdown. Helped kickstart the Titans' game-winning touchdown drive by hauling in a 19-yard reception on second-and-18 late in the fourth quarter. Gave the Titans a dramatic 35-34 lead with a 15-yard touchdown catch on fourth-and-nine with 1:03 remaining in the game.
- Against Indianapolis (10/28), started at wide receiver and led the team with five catches and 69 receiving yards. Kept the Titans' touchdown drive alive with five-yard catch on third-and-two in the second stanza. Hauled in a 29-yard reception in the third quarter.
- At Chicago (11/4), started at wide receiver and collected two receptions for 35 yards, including a touchdown. Hauled in a 30-yard touchdown pass with 11:25 left to play in the third quarter.
- Against Houston (12/2), started at wide receiver and led the team with 96 receiving yards on three receptions. Hauled in a 49-yard catch on third-and-three early in the fourth quarter. Snared a 28-yard reception on third-and-11 in the fourth quarter.
- Against N.Y. Jets (12/17), started at wide receiver and led the team with four receptions and 62 receiving yards. Hauled in a 30-yard reception over the middle during the Titans' initial drive.
- 2011 (16/15 Tennessee): Played in all 16 games with 15 starts. Led the team and ranked ninth in the AFC with a career-high 74 receptions. Led the team and finished ninth in the AFC with a career-best 1,023 receiving yards. Ranked second in the NFL and first in the AFC with 29 receptions on third down. Led the team with a career-high seven receiving touchdowns. Reached the 1,000-yard receiving plateau for the first time in his career, becoming the first Titans player to reach the receiving mark since Drew Bennett and Derrick Mason each exceeded 1,000 yards in 2004. Has posted a reception in 62 consecutive games, including 48 straight with the Titans. Posted two 100-yard receiving performances (at ATL, vs. NO). Led or tied for the team lead in receptions seven times (at JAX, vs. DEN, at CLE, at ATL, at BUF, vs. NO, at HST). Led the team in receiving yards five times (vs. DEN, at PIT, at ATL, vs. NO, at HST). Hauled in a career-best nine catches at Atlanta (11/20/11). Recorded a career-best 130 receiving yards against New Orleans (12/11/11).
- Against Baltimore (9/18), started at wide receiver and tied a then careerbest with seven receptions for 99 yards. Kickstarted a Titans' touchdown drive with a 42-yard bomb from Matt Hasselbeck on third-and-eight early in the third quarter. Extended a Titans' scoring drive with an eight-yard catch on third-and-six in the third quarter.
- Against Denver (9/25), started at wide receiver and led the team with a then career-best eight catches for 92 yards and a touchdown. Kept the Titans' initial scoring drive alive with a 16-yard reception on third-and-seven. On the next play, tied the score at 7-7 with a 14-yard touchdown grab with 11:37 left to play in the second guarter.
- Against Indianapolis (10/30), started at wide receiver and caught four passes for 34 yards and a touchdown. Took a lateral from Matt Hasselbeck and scored his first career rushing touchdown on a three-yard jaunt with 22 seconds remaining in the first half. Extended the Titans lead to 27-10 with

- a 14-yard touchdown catch in the fourth quarter.
- At Atlanta (11/20), played as a reserve at wide receiver and led the team with a career-best nine receptions, 115 receiving yards and two touchdowns. Cut the Falcons' lead to 23-10 with a 40-yard catch-and-run touchdown from Jake Locker on third-and-two late in the third quarter. Made it a one posssession game with a four-yard touchdown pass from Locker late in the fourth stanza.
- Against New Orleans (12/11), despite not practicing all week, started at wide receiver and led the team with six receptions and a career-high 130 receiving yards with a touchdown. Cut the Saints lead to 22-17 with a 40-yard touchdown catch over the middle from Jake Locker with 5:58 remaining in the fourth quarter. Grabbed a 40-yard pass down to the Saints' five-yard with less than a minute remaining in the game.
- At Indianapolis (12/18), started at wide receiver and and caught seven passes for 62 yards with a touchdown. Hauled in a seven-yard touchdown pass from Jake Locker with 3:43 left to play in the game.
- At Houston (1/1), started at wide receiver and tied for the team lead with four receptions for a team-best 92 receiving yards and a touchdown. Extended the Titans' first scoring drive with an eight-yard catch on third-and-three late in the first quarter. Got open down the right sideline and hauled in a 55-yard reception in the third quarter. Gave the Titans a 23-16 lead with a leaping 23-yard touchdown reception with 4:31 remaining in the game.

2010 (16/15 – Tennessee): Appeared in all 16 games with 15 starts at wide receiver. Tied for second on the team with 42 receptions and finished second on the squad with a career-high 687 receiving yards. Ranked 10th in the NFL with 16.4 avg. yards per reception. Led the team in receiving yards four times in 2010 (vs. OAK, vs. DEN, at SD, vs. WAS). Led or tied for the team lead in receptions three times in 2010 (at NYG, vs. DEN, vs. WAS). Registered a career-high 117 receiving yards at San Diego (10/31/10) and against Washington (11/21/10).

- Against Oakland (9/12), led the team with 88 receiving yards on three catches, including a touchdown. Gave the Titans an early 7-3 lead with a 56-yard touchdown catch with 4:39 remaining in the first quarter.
- Against Pittsburgh (9/19), caught four passes for 34 yards and a touchdown. Kickstarted the Titans' touchdown drive with a 20-yard reception in the fourth quarter. Got open in the right corner of the end zone for a two-yard touchdown pass with 58 seconds remaining in the fourth quarter.
- At Dallas (10/10), gave the Titans an early 7-0 lead with an acrobatic 24-yard touchdown reception over two defenders in the first quarter.
- At San Diego (10/31), notched his first career 100-yard receiving game with four catches for 117 receiving yards and a touchdown. In the fourth quarter, caught a 71-yard touchdown pass from Vince Young, setting a new career long.
- At Miami (11/14), caught three passes for 26 yards with a touchdown. Cut the Dolphins' lead to 20-17 with a 14-yard touchdown reception in the corner of the end zone with 1:13 remaining in the third stanza.
- Against Washington (11/21), led the team with five receptions for 117
  receiving yards. Extended a Titans' scoring drive by converting a pair
  of third downs with a 14-yard grab and a eight-yard catch in the second
  quarter. Adjusted his route and hauled in a 37-yard reception in the third
  quarter. Set up a Rob Bironas field goal by hauling in a 52-yard pass from
  Rusty Smith in the fourth quarter.
- Against Houston (12/19), grabbed two receptions for 20 yards and a touchdown. Gave the Titans an early 7-0 lead with three-yard touchdown reception in the first quarter.

**2009** (16/15 - Tennessee): In his first season with the Titans appeared in all 16 games with 15 starts and led the team with a career-high six receiving touchdowns. Finished second on the team with a career-best 47 receptions and 569 receiving yards. Set a career-high with seven receptions at Jacksonville (10/4/09). Led or tied for the team lead in receptions three times in 2009 (at NE, vs. SD, at SEA) and led the team in receiving yards twice (vs. SD, at SEA).

- Against Houston (9/20), collected four receptions for 36 yards and a touchdown. Collected his first touchdown reception with the Titans on an eight-yard pass from Kerry Collins in the corner of the end zone, giving the Titans a 21-7 lead with 12:00 remaining in the second quarter.
- At Jacksonville (10/4), tied for the team lead with a career-high seven receptions for 66 yards and a touchdown. Hauled in a 14-yard touchdown pass with 19 seconds remaining in the third quarter.
- Against Jacksonville (11/1), snared two receptions for 22 yards with a

touchdown in the Titans' 30-13 victory. Gave the Titans a 10-0 lead with a six-yard touchdown reception in the corner of the end zone with 9:19 remaining in the second quarter.

- Against Buffalo (11/15), snared two receptions for 33 yards and a touchdown in the Titans' 41-17 win. Gave the Titans a 14-7 lead with a 14-yard touchdown catch with 46 seconds remaining in the first stanza.
- At Seattle (1/3), led the team with six receptions and 83 receiving yards in the Titans' season-ending 17-13 victory. Hauled in a 29-yard reception along the right sideline down to the Seattle two-yard line in the fourth quarter.

**2008** (16/1, 3/0 - Pittsburgh): Appeared in all 16 games with one start and collected career-highs with 40 receptions and 631 receiving yards, while also scoring three touchdowns. Saw action as a reserve in all three postseason contests and notched seven catches for 62 yards.

- At Philadelphia (9/21), led the team with five receptions for 51 yards (10.2 avg.).
- At Jacksonville (10/5), established a career-high with six catches for 94 yards (15.7 avg.). Scored his first touchdown of the season on a 48-yard touchdown reception from Ben Roethlisberger in the second quarter.
- At Cincinnati (10/19), caught two passes for 57 yards (28.5 avg.) with a then-career-long 50-yard touchdown reception in the fourth quarter.
   Rushed one time for six yards, picking up a key first down on the Steelers opening scoring drive.
- Against N.Y. Giants (10/26), made his sixth career start at wide receiver and his only reception was a career-long 65-yard touchdown grab in the third quarter. Marked the third consecutive game he caught a touchdown, the longest such streak of his career.
- At Washington (11/3), caught two passes for 59 yards (29.5 avg.) with a long of 50 yards.
- Against Dallas (12/7), collected a team-high four catches for 58 yards (14.5 avg.). Caught three passes for 41 yards (13.7 avg.) on the gametying touchdown drive in the fourth quarter.
- At Baltimore (12/14), caught five passes for 76 yards (15.2 avg.). Made three catches for 49 yards (16.3 avg.) on the game-winning touchdown drive in the fourth quarter.
- Against San Diego (1/11), grabbed three passes for 30 yards (10.0 avg.) with a long of 18 yards.
- Against Arizona (2/1), played in his seventh consecutive postseason game in the Super Bowl XLIII and caught one pass for 11 yards.

**2007 (16/4, 1/0 - Pittsburgh):** Played in all 16 games, starting four of them, and notched 29 receptions for 450 yards (15.5 avg.) and a careerhigh five touchdowns. Tied a then career-high with four receptions for 56 yards (14.0 avg.) in Week 10 against Cleveland. Set a career-high with two touchdown receptions in Week 9 win over Baltimore, then matched that in Week 16 win over St. Louis. Had one reception for eight yards in the playoff loss to Jacksonville.

- Against Baltimore (11/5), finished with three catches for 51 yards (17.0 avg.) with two touchdowns. Grabbed a 30-yard touchdown reception early in the second quarter to put Pittsburgh ahead 21-0. Caught a seven-yard touchdown late in the second quarter for his first multi-touchdown game of his career.
- At St. Louis (12/20), notched two catches for 50 yards (25.0 avg.), including a long of 33 yards. Both of his receptions went for touchdowns and it marked his second multi-touchdown game of the season and of his career.
- At Baltimore (12/30), made his sixth career start at wide receiver and led the team with five catches for 68 yards (13.6 avg.), including a 24-yard long.

**2006** (16/2 - Pittsburgh): Played in all 16 games, making his first two career starts and finished with 35 catches for 624 yards (17.8 avg.) with four touchdowns. Also rushed three times for eight yards.

- Against Miami (9/7), registered his first career regular-season catch and touchdown when he pulled down a 27-yard pass from Charlie Batch to give the Steelers an early 7-0 lead. Finished the contest with two catches for 32 yards (16.0 avg.) and one rush for eight yards.
- Against Kansas City (10/15), caught three passes for 68 yards (22.7 avg.), including a 47-yard touchdown reception.
- At Atlanta (10/22), caught three passes for 76 yards and a game-high 25.3 average. Grabbed a 10-yard touchdown in the second quarter to give the Steelers a 24-21 lead. Collected a long catch of 49 yards.

• Against Tampa Bay (12/3), started his first career game in place of the injured Hines Ward and caught three passes for a then career-high 78 yards (26.0 avg.) and a game-long of 36.

2005 (1/0, 3/0 - Pittsburgh): Made the team as an undrafted free agent out of training camp. Was inactive for the season opener against Tennessee (9/11) and was then released by team on Sept. 13 and signed to Steelers' practice squad on Sept. 14. Signed to the active roster prior to the game against New England (9/25) and spent the remainder of the season on the 53-man roster. Appeared in one regular season contest against Jacksonville (10/16), was inactive for 13 games and did not play against New England (9/25). Made his first NFL catch, a 13-yard grab, for a crucial third-down conversion against Denver in the AFC Championship Game.

- Against Jacksonville (10/16), played in the first game of his career but did not catch a pass.
- At Indianapolis (1/15), played in first postseason game on special teams in the AFC Divisional playoff.
- At Denver (1/22), saw action at wide receiver and caught the first pass of his career for 13 yards and a crucial third-down conversion in the AFC Championship Game.
- Against Seattle (2/5), played on special teams and as a reserve wide receiver but did not catch a pass in Super Bowl XL.

#### **COLLEGE:**

- Holds eight individual Tiffin receiving records, including records for receptions in a game (13), yards in a game (299), receptions in a season (70), yards in a season (1,428), touchdowns in a season (16), receptions in a career (212), yards in a career (4,214), and touchdown receptions (47).
- As a senior, finished the season with 1,428 yards receiving on 69 receptions over 11 games. Averaged 129.8 yards receiving and 6.3 receptions per game.
- In 2004, was named a Don Hansen's Football Gazette Honorable Mention All-American, D2Football.com Second Team All-American, Dopke. com Second Team All-American, Independent Football Alliance Offensive Player of the Year and Independent Football Alliance First Team player.
- In his final collegiate season, recorded 299 yards receiving with three touchdowns in 50-39 loss to Gannon, 124 yards receiving with three touchdowns in 49-3 win over Butler, 115 yards receiving with three touchdowns in 59-21 win over Alma College, 197 yards receiving with two touchdowns in close loss to Nebraska Omaha and 176 yards receiving with three touchdowns in 56-14 win over Ohio Dominican.
- In 2003, was selected Dopke.com Division II Second Team All-American and Independent Football Alliance First Team player.
- As a sophomore, was named D2Football.com Honorable Mention All-Northeast Division player and Independent Football Alliance First Team honoree.
- Majored in Information Systems at Tiffin University.

- Has a daughter, Niyla Monae.
- Attended Scott High School in Toledo, Ohio and was first team All-City, first team All-District, and Honorable Mention All-State as a senior.
- List of favorites: (movie) "Harlem Nights"; (TV show) "Martin"; (actor/actress) Denzel Washington, Sanaa Lathan; (music artist) Jay-Z; (food) chicken; (vacation spot) Puerto Rico; (school subject) science; (car) Ferrari; (video game) Gears of War 2; (sports hero) Michael Jordan; and (book) "Autobiography of Malcolm X."
- Born Nate Washington on Aug. 28, 1983 in Toledo, Ohio.

						NATE	WAS	HIN	GTO	l'S G	AM	IE-B	Y-G	AM	Ε				
2005 Pitt	sburg	h Steeler	'S		RE	CEIVING				Nov 30	@	NE	W	р	3	41	13.7	16	0
Date	J	Орр.	W/L	P/S	No	Yds	Avg	Lg	TD	Dec 7	0	Dal	W	р	4	58	14.5	21	Ő
Sept 11		Ten	W	IA			-	_		Dec 14	@	Bal	W	р	5	76	15.2	24	0
Sept 18	@	Hou	W		Pract	ice Squad				Dec 21	@	Ten	L	р	3	38	12.7	20	0
Sept 25		NE	L	DNP						Dec 28		Cle	W	р	1	13	13.0	13	0
Oct 10	@	SD	W	IA	٥	0	0.0	0	0	Totals			12-4	16/1	40	631	15.8	65t	3
Oct 16 Totals		Jax	11-5	p 1/0	0 0	0 <b>0</b>	0.0 <b>0.0</b>	0 <b>0</b>	0	Playoffs Jan 11		SD	W	n	3	30	10.0	10	0
Playoffs			11-0	1/0	v	U	0.0	U	v	Jan 18		Bal	W	p p	3	21	10.0 7.0	18 8	0
Jan 8	@	Cin	W	IA						Feb 1	VS.	Ari	W	р	1	11	11.0	11	0
Jan 15	@	Ind	W	р	0	0	0.0	0	0	Totals		7	3-0	3/0	7	62	8.9	18	0
Jan 23	@	Den	W	p	1	13	13.0	13	0										
Feb 5	VS.	Sea	W	р	0	0	0.0	0	0	2009 Ten	nesse	e Titans				RECEIVING			
Totals			4-0	3/0	1	13	13.0	13	0	Date		Орр.	W/L	P/S	No	Yds	Avg	Lg	TD
* Was ina	active	tor tinal	11 game	es from Oo	t. 23 - Jan. 1					Sept 10	@	Pit	L	р	1	8	8.0	8	0
2006 Pitt	chura	ıh Staalar	'e		DE	CEIVING				Sept 20	@	Hou NYJ	L	S S	4	36 25	9.0 12.5	12 16	1 1
Date	Sburg	Opp.	W/L	P/S	No	Yds	Avg	Lg	TD	Sept 27 Oct 4	@	Jax	L	S	7	66	9.4	15	1
Sept 7		Mia	W	р	2	32	16.0	27t	1	Oct 11	•	Ind	Ĺ	S	3	37	12.3	23	0
Sept 18	@	Jax	L	p	3	32	10.7	16	0	Oct 18	@	NE	Ĺ	S	1	-22	-22.0	-22	0
Sept 24		Cin	L	p	1	8	8.0	8	0	Nov 1		Jax	W	S	2	22	11.0	16	1
Oct 8	@	SD	L	р	3	45	15.0	22	0	Nov 8	@	SF	W	S	3	30	10.0	18	0
Oct 15	_	KC	W	р	3	68	22.7	47t	1	Nov 15		Buf	W	S	2	33	16.5	19	1
Oct 22	@	Atl	L	p	3	76	25.3	49	1	Nov 23	@	Hou	W	S	1	14	14.0	14	0
Oct 29	@	Oak	L	p	1	49	49.0	49 47	0	Nov 29	_	Ari	W	S	3	68	22.7	35	0
Nov 5 Npv 12		Den NO	L W	p	3 2	24 28	8.0 14.0	17 22	0	Dec 6	@	Ind	L	S	4	44	11.0	17	0
Nov 12	@	Cle	W	p p	2	26 24	12.0	13	0	Dec 13		StL Mia	W	S S	3 1	54 32	18.0	32	0 1
Nov 19	@	Bal	Ľ	р	4	49	12.3	27	0	Dec 20 Dec 25		SD	VV L	S	4	32 39	32.0 9.8	32t 12	0
Dec 3	•	TB	W	p	3	78	26.0	36	0	Jan 3	@	Sea	W	S	6	83	13.8	29	0
Dec 7		Cle	W	S	2	67	33.5	49t	1	Totals	<u> </u>	oca	8-8	16/15	47	569	12.1	35	6
Dec 17	@	Car	W	р	1	14	14.0	14	0	101010			• • •	10/10		000		00	ŭ
Dec 24		Bal	L	p p	1	9	9.0	9	0	2010 Ten	nesse	e Titans				RECEIVING			
Dec 31	@	Cin	W	р	11	21	21.0	21	0	Date		Орр.	W/L	P/S	No	Yds	Avg	Lg	TD
Totals			8-8	16/1	35	624	17.8	49t	4	Sept 12		Oak	W	S	3	88	29.3	56t	1
000T D'44						0=0/010				Sept 19		Pit	L	S	4	34	8.5	20	1
2007 Pitt	sburg			P/S		CEIVING	Ave	ا م	TD	Sept 26	@	NYG	W	S	3	30	10.0	17	0
Date Sont 0	@	Opp. Cle	W/L W		<b>No</b> 0	<b>Yds</b> 0	<b>Avg</b> 0.0	<b>Lg</b> 0	<b>TD</b>	Oct 3		Den	L	S	4	42	10.5	19	0
Sept 9 Sept 16	w	Buf	W	p p	3	60	20.0	30	0	Oct 10 Oct 18	@	Dal Jax	W	S S	1 1	24 9	24.0 9.0	24t 9	1 0
Sept 23		SF	W	р	0	0	0.0	0	0	Oct 16	w	Phi	W	S	1	7	7.0	7	0
Sept 30	@	Arz	Ľ	p	2	18	9.0	9	0	Oct 31	@	SD	Ľ	S	4	117	29.3	71t	1
Oct 7	_	Sea	W	Ś	3	26	8.7	14	0	Nov 14	@	Mia	Ĺ	S	3	26	8.7	14t	1
Oct 21	@	Den	L	р	1	40	40.0	40	0	Nov 21		Was	L	S	5	117	23.4	52	0
Oct 28	@	Cin	W	р	0	0	0.0	0	0	Nov 28	@	Hou	L	S	1	10	10.0	10	0
Nov 5		Bal	W	р	3	51	17.0	30	2	Dec 5		Jax	L	S	3	40	13.3	21	0
Nov 11	_	Cle	W	p	4	56	14.0	17	0	Dec 9		Ind	L	p	3	48	16.0	21	0
Nov 18	@	NYJ	L	p	0	0	0.0	0	0	Dec 19	_	Hou	W	S	2	20	10.0	17	1
Nov 26 Dec 2		Mia Cin	W	S S	1 2	6 16	6.0 8.0	6 11	0	Dec 26	@	KC	L	S	3 1	37	12.3	13	0
Dec 2 Dec 9	@	NE	L VV	p	2	29	14.5	21	0	Jan 2 Totals	@	Ind	6-10	S 16/15	42	38 <b>687</b>	38.0 <b>16.4</b>	38 <b>71t</b>	0 6
Dec 16	۳	Jax	Ĺ	p	1	30	30.0	30	0	IUIAIS			0-10	10/13	44	001	10.4	711	U
Dec 20	@	Stl	W	p	2	50	25.0	33	2	2011 Ten	nesse	e Titans				RECEIVING			
Dec 30	@	Bal	L	Š	5	68	13.6	24	0	Date		Орр.	W/L	P/S	No	Yds	Avg	Lg	TD
Totals			10-6	16/4	29	450	15.5	40	5	Sept 11	@	Jax	L	S	6	67	11.2	30	0
Playoffs						_		-	•	Sept 18		Bal	W	S	7	99	14.1	42	0
Jan 5		Jax	L	p	11	8	8.0	8	0	Sept 25	_	Den	W	S	8	92	11.5	22	1
Totals			0-1	1/0	1	8	8.0	8	0	Oct 2	@	Cle	W	S	2	62	31.0	57 25	0
0000 D:44		h Steeler	's		DE.	CEIVING				Oct 9 Oct 23	@	Pit Hou	L L	S S	5 1	69 10	13.8 10.0	25 10	0
Allinx Diss	shura	・・・ ひにせけげ	s W/L	P/S	No	Yds	Avg	Lg	TD	Oct 23		Hou Ind	W	\$ \$	1 4	10 34	10.0 8.5	10 14t	0 1
	sburg		44/1		110	0	0.0	0	0	Nov 6		Cin	VV L	S	3	28	9.3	13	0
Date	sburg	Орр.			0	()	0.0				_					20	0.0	10	v
Date Sept 7	sburg @		W	р р	0	0	0.0	0	0	Nov 13	(a)	Car	W	S	3	40	13.3	15	0
Date		Opp. Hou	W	р			0.0 10.2	0 16	0	Nov 13 Nov 20	@ @	Car Atl	W L	S p	3 9	40 115	13.3 12.8	15 40t	0 2
Date Sept 7 Sept 14	@	Opp. Hou Cle	W W	p p	0	0								S p S		40 115 12			0 2 0
Sept 7 Sept 14 Sept 21 Sept 29 Oct 5	@ @	Opp. Hou Cle Phi Bal Jax	W W L W	р р р	0 5 2 6	0 51 23 94	10.2 11.5 15.7	16 12 48	0 0 1	Nov 20		Atl	L	р Ѕ Ѕ	9	115	12.8	40t	2
Sept 7 Sept 14 Sept 21 Sept 29 Oct 5 Oct 19	@ @	Opp. Hou Cle Phi Bal Jax Cin	W W L W W	р р р р	0 5 2 6 2	0 51 23 94 57	10.2 11.5 15.7 28.5	16 12 48 50t	0 0 1 1	Nov 20 Nov 27	@	Atl TB	L W	p S S	9	115 12	12.8 12.0 10.0 21.7	40t 12	2 0
Sept 7 Sept 14 Sept 21 Sept 29 Oct 5 Oct 19 Oct 26	0 0 0	Opp. Hou Cle Phi Bal Jax Cin NYG	W W L W W W	p p p p p	0 5 2 6 2	0 51 23 94 57 65	10.2 11.5 15.7 28.5 65.0	16 12 48 50t 65t	0 0 1 1	Nov 20 Nov 27 Dec 4 Dec 11 Dec 18	@	Atl TB Buf NO Ind	L W W L	p S S S	9 1 4	115 12 40 130 62	12.8 12.0 10.0 21.7 8.9	40t 12 12 40t 15	2 0 0 1 1
Sept 7 Sept 14 Sept 21 Sept 29 Oct 5 Oct 19 Oct 26 Nov 3	@ @	Opp. Hou Cle Phi Bal Jax Cin NYG Wash	W W L W W L	p p p p p p	0 5 2 6 2 1	0 51 23 94 57 65 59	10.2 11.5 15.7 28.5 65.0 29.5	16 12 48 50t 65t 50	0 0 1 1 1 0	Nov 20 Nov 27 Dec 4 Dec 11 Dec 18 Dec 24	@ @	Atl TB Buf NO Ind Jax	W W L L	P S S S S	9 1 4 6 7 4	115 12 40 130 62 71	12.8 12.0 10.0 21.7 8.9 17.8	40t 12 12 40t 15 26	2 0 0 1 1
Date Sept 7 Sept 14 Sept 21 Sept 29 Oct 5 Oct 19 Oct 26 Nov 3 Nov 9	0 0 0	Opp. Hou Cle Phi Bal Jax Cin NYG Wash Ind	W W L W W L	p p p p p	0 5 2 6 2 1 2 3	0 51 23 94 57 65 59 30	10.2 11.5 15.7 28.5 65.0 29.5 10.0	16 12 48 50t 65t 50 16	0 0 1 1 1 0 0	Nov 20 Nov 27 Dec 4 Dec 11 Dec 18 Dec 24 Jan 1	@	Atl TB Buf NO Ind	L W W L L W	P S S S S S S S	9 1 4 6 7 4 4	115 12 40 130 62 71 92	12.8 12.0 10.0 21.7 8.9 17.8 23.0	40t 12 12 40t 15 26 55	2 0 0 1 1 0
Sept 7 Sept 14 Sept 21 Sept 29 Oct 5 Oct 19 Oct 26 Nov 3	0 0 0	Opp. Hou Cle Phi Bal Jax Cin NYG Wash	W W L W W L	p p p p p p	0 5 2 6 2 1	0 51 23 94 57 65 59	10.2 11.5 15.7 28.5 65.0 29.5	16 12 48 50t 65t 50	0 0 1 1 1 0	Nov 20 Nov 27 Dec 4 Dec 11 Dec 18 Dec 24	@ @	Atl TB Buf NO Ind Jax	W W L L	P S S S S	9 1 4 6 7 4	115 12 40 130 62 71	12.8 12.0 10.0 21.7 8.9 17.8	40t 12 12 40t 15 26	2 0 0 1 1

2012 Ten	nesse	e Titans			RE	CEIVING				2013 Ten	nesse	e Titans			RE	RECEIVING					
Date		Орр.	W/L	P/S	No	Yds	Avg	Lg	TD	Date		Opp.	W/L	P/S	No	Yds	Avg	Lg	TD		
Sept 9		NE	L	р	2	53	26.5	29t	1	Sept 8	@	Pit	W	S	4	46	11.5	14	0		
Sept 16	@	SD	L	р	2	20	10.0	16	0	Sept 15	@	Hou	L	S	3	50	16.7	31	0		
Sept 23		Det	W	S	3	112	37.3	71t	1	Sept 22		SD	W	S	8	131	16.4	35	0		
Sept 30	@	Hou	L	S	3	43	14.3	25	0	Sept 29		NYJ	W	S	4	105	26.3	77t	2		
Oct 7	@	Min	L	S	4	46	11.5	17	0	Oct 6		KC	L	S	3	30	10.0	13	0		
Oct 11		Pit	W	S	3	57	19.0	25	0	Oct 13	@	Sea	L	р	1	15	15.0	15	0		
Oct 21	@	Buf	W	S	6	43	7.2	17	1	Oct 20		SF	L	S	3	62	20.7	42	0		
Oct 28		Ind	L	S	5	69	13.8	29	0	Nov 3	@	StL	W	S	0	0	-	0	0		
Nov 4		Chi	L	S	2	35	17.5	30t	1	Nov 10		Jax	L	S	3	29	9.7	15	0		
Nov 11	@	Mia	W	S	1	5	5.0	5	0	Nov 14		Ind	L	S	2	53	26.5	42	0		
Nov 25	@	Jax	L	S	4	54	13.5	21	0	Nov 24	@	Oak	W	S	5	45	9.0	16	0		
Dec 2		Hou	L	S	3	96	32.0	49	0	Dec 1	@	Ind	L	S	5	81	16.2	31	0		
Dec 9	@	Ind	L	S	1	15	15.0	15	0	Dec 8	@	Den	L	S	2	24	12.0	16	0		
Dec 17		NYJ	W	S	4	62	15.5	30	0	Dec 15		Ari	L	S	7	92	13.1	33	0		
Dec 23	@	GB	L	S	2	15	7.5	8	0	Dec 22	@	Jax	W	S	6	117	19.5	30t	1		
Dec 30		Jax	W	S	1	21	21.0	21	0	Dec 29		Hou	W	S	2	39	19.5	32	0		
Totals			6-10	16/14	46	746	16.2	71t	4	Totals			7-9	16/15	58	919	15.8	77t	3		

	NATE WASHINGTON'S NFL STATISTICS														
REGU	LAR SEASON				REC	EIVING									
Year	Team	GP	GS	No	Yds	Avg	Lg	TD	Att	Yds	Avg	Lg	TD		
2005	Pittsburgh	1	0	0	0	-	-	0	0	0	-	-	0		
2006	Pittsburgh	16	2	35	624	17.8	49t	4	3	8	2.7	8	0		
2007	Pittsburgh	16	4	29	450	15.5	40	5	1	0	0.0	0	0		
2008	Pittsburgh	16	1	40	631	15.8	65t	3	5	18	3.6	8	0		
2009	Tennessee	16	15	47	569	12.1	35	6	2	15	7.5	14	0		
2010	Tennessee	16	15	42	687	16.4	71t	6	1	-8	-8	-8	0		
2011	Tennessee	16	15	74	1,023	13.8	57	7	2	5	2.5	3t	1		
2012	Tennessee	16	14	46	746	16.2	71t	4	0	0	-	0	0		
2013	Tennessee	16	15	58	919	15.8	77t	3	0	0	-	0	0		
NFL T	otals	129	81	371	5,649	15.2	77t	38	14	38	2.7	14	1		
PLAY	OFFS				REC	EIVING				RUSH	IING				
Year	Team	GP	GS	No	Yds	Avg	Lg	TD	Att	Yds	Avg	Lg	TD		
2005	Pittsburgh	3	0	1	13	13.0	13	0	0	0	-	-	0		
2007	Pittsburgh	1	0	1	8	8.0	8	0	0	0	-	-	0		
2008	Pittsburgh	3	0	7	62	8.9	18	0	1	1	1.0	1	0		
Playof	f Totals	7	0	9	83	9.2	18	0	1	1	1.0	1	0		

#### Single-Game Highs

Receptions - 9 at Atlanta (11/20/11)

Receiving Yards - 131 vs. San Diego (9/22/13)

Long Reception - 77t vs. N.Y. Jets (9/29/13)

Touchdown Receptions - 2 (Four times, last vs. N.Y. Jets 9/29/13)

Rushing Attempts - 1 (14 times, last at Carolina 11/13/11)

Rushing Yards - 8 (Twice, last vs. Baltimore 9/29/08)

Long Rush - 14 vs. Houston (9/20/09)

Rushing Touchdown - 1 vs. Indianapolis (10/30/11)

#### Playoff Single-Game Highs

Receptions - 3 (Twice, last vs. Baltimore 1/18/09)

Receiving Yards - 30 vs. San Diego (1/11/09)

Long Reception - 18 vs. San Diego (1/11/09)

Rushing Attempts - 1 vs. Baltimore (1/18/09)

Rushing Yards - 1 vs. Baltimore (1/18/09)

#### **Additional Statistics**

Tackles - 3 (2007), 2 (2009), 3 (2010), 1 (2011), 2 (2012), 5

(2013)

Forced Fumbles - 1 (2007)

# 12



## CHARLIE WHITEHURST

QUARTERBACK • 6'5" • 226 lbs • COLLEGE: CLEMSON ACQUIRED: UNRESTRICTED FREE AGENT (SD) NFL EXP. (NFL/TITANS): 9/1 • HOMETOWN: DULUTH, GA. GAMES PLAYED/GAMES STARTED: 13/4 (PLAYOFFS: 0/0)



PRO: The Titans signed unrestricted free agent signal caller Charlie Whitehurst early in the 2014 offseason to provide experience at the backup quarterback spot. The 6-foot-5-inch, 226-pounder is well-versed in Coach Ken Whisenhunt's offensive system, having served as the San Diego Chargers backup quarterback under his direction during the 2013 campaign. The Clemson product arrives in Tennessee after six total seasons with the Chargers (2006-09, 2012-13) and two campaigns with the Seattle Seahawks (2010-11).

#### **CAREER HIGHLIGHTS:**

- In his first eight seasons in the NFL, Whitehurst appeared in 13 games with four starts and completed 84 of 155 passes for 805 yards with three touchdowns and four interceptions.
- Started the 2010 regular-season finale for Seattle and led Seahawks to NFC West-clinching 16-6 win by completing 22 of 36 passes for 192 yards and a touchdown.

#### **TITANS TIDBITS:**

 Whitehurst's dad, David, played quarterback for the Green Bay Packers from 1977-83 and the Kansas City Chiefs in 1984. When the Chargers played at Lambeau Field in 2007, the Packers were hosting the team's annual alumni weekend and the entire Whitehurst family made the trip to Northern Wisconsin to take part in the festivities and watch the Chargers play.

#### CAREER TRANSACTIONS:

- The Duluth, Ga., native was originally selected by the San Diego Chargers in the third round (81st overall) in the 2006 NFL Draft.
- Traded by the Chargers to the Seattle Seahawks in exchange for a 2011 third-round draft pick, and the two teams switched second-round picks in the 2010 NFL Draft.
- Signed by the Chargers as an unrestricted free agent on March 16, 2012.
- Signed by the Titans as an unrestricted free agent on March 14, 2014.

#### **SEASON RECAPS:**

2013 (2/0, 0/0 - San Diego): Saw action as a reserve in two games, but did not record any statistics.

2012 (0/0 - San Diego): Dressed but did not play as the backup quarterback in all 16 games.

**2011** (3/2 - Seattle): Played in three games with two starts and completed 27 of 56 passes for 298 yards with a touchdown and an interception.

• Against N.Y. Giants (10/9), took over for injured Tavaris Jackson in third quarter and completed 11 of 19 passes for 149 yards with a touchdown while leading the Seahawks to 36-25 win. Gave the Seahawks a late fourth-quarter 29-25 lead on 27-yard touchdown pass to Doug Baldwin with 2:37 remaining.

**2010 (6/2, 0/0 - Seattle):** Appeared in six games with two starts and completed 57 of 99 passes for 507 yards with two touchdowns and three interceptions. Rushed the ball 20 times for 43 yards with a touchdown.

- Against N.Y. Giants (11/7), made his first-career start and completed 12 of 23 passes for 113 yards with a touchdown and two interceptions.
- Against Atlanta (12/19), took over for injured Matt Hasselbeck and scored touchdown on one-yard run.
- Against St. Louis (1/2), started NBC Sunday Night Football game and led Seahawks to NFC West-clinching 16-6 win by completing 22 of 36 for 192

yards and a touchdown.

**2009 (0/0, 0/0 - San Diego):** Was inactive for all 16 games and Divisional playoffs.

2008 (0/0, 0/0 - San Diego): Was inactive for all 16 games and the playoffs.

2007 (0/0, 0/0 - San Diego): Was inactive for all 16 games and the playoffs.

**2006** (2/0 - San Diego): Appeared in two games as a reserve and carried the ball twice for 13 yards, including a 14-yard touchdown run.

 Against Tennessee (9/17), took over for Philip Rivers late in fourth quarter and scored first-career touchdown on 14-yard run.

#### **COLLEGE:**

- At Clemson, amassed 25 career wins for second-most in school history, including eight fourth-quarter comeback wins. His seven wins over top-25 teams tied school record and included three wins against Top-10 teams. Graduated with 46 school records, including career passing yards, completions, touchdowns and 300-yard games.
- Became the only quarterback in 103-game history of South Carolina-Clemson series to go 4-0 as starter.
- As a senior (2005), was a second-team All-ACC selection after completing 229 of 340 passes for 2,483 yards with 11 touchdowns. Completed 67.4 percent of his passes to set the Clemson record and rank fifth in the nation. Ranked second in the ACC in total offense per game (228.1), third in passing yards per game (225.7) and fourth in passing efficiency (133.5).
- As a junior (2004), connected on 177 of 349 passes for 2,067 yards with seven touchdowns. Led the team to five wins in the last six games, including a win over South Carolina when he completed 15-28 passes for 151 yards. Ranked sixth in the ACC in total offense per game (191.8).
- As a sophomore (2003), completed 288 of 465 passes for 3,561 yards with 21 touchdowns. Finished second in the ACC to Player of the Year Philip Rivers in passing yards per game (273.9) and fourth in pass efficiency (135.6). Set the single-season school record with five games of at least 300 passing yards. Led the Tigers to four-game winning streak to end the season and he completed 84 of 133 passes for 1,151 yards with eight touchdowns during the streak.
- As a redshirt frehman (2002), appeared in nine games with five starts and completed 123 of 214 passes for 1,554 yards with 10 touchdowns.
   Finished second in the ACC in pass efficiency (145.0) in ACC regularseason games. Did not play in each of the first three games.
- An honor roll student throughout his college career at Clemson, Whitehurst earned his degree in marketing in December 2004, a full year before his eligibility expired.

- Attended Chattahoochee High School (Alpharetta, Ga) and lettered in football and baseball.
- As a senior captain, passed for 888 yards and eight scores. Played just six games due to a separated shoulder and broken thumb.
- Chosen to Georgia's top 50 and the Southern top 100 by Atlanta Constitution.
- Passed for 1,708 yards and 13 touchdowns as a junior.
- Was a four-year letterman and starter in baseball as an outfielder and first
   becomes
  - Whitehurst's sister. Carrie, also went Clemson where she was a forward

• Born Charles David Whitehurst II on Aug. 6, 1982 in Green Bay, Wisc.

		СН	ARLI	E WH	ITEHU	IRST	r's N	IFL S	STAT	risti	CS					
REGULAR SEASON				PASSII	NG								RUS	SHING		
Year Team GP/GS	Att	Cmp	Pct	Yds	Yd/Att	TD	INT	Lg	Sk	Yds	Rat	Att	Yds	Avg	Lg	TD
2006 San Diego 2/0	0	0	0.0	0	0.0	0	0	0	0	0	0.0	2	13	6.5	14t	1
2007 San Diego 0/0	0	0	0.0	0	0.0	0	0	0	0	0	0.0	0	0	-	0	0
2008 San Diego 0/0	0	0	0.0	0	0.0	0	0	0	0	0	0.0	0	0	-	0	0
2009 San Diego 0/0	0	0	0.0	0	0.0	0	0	0	0	0	0.0	0	0	-	0	0
2010 Seattle 6/2	99	57	57.6	507	5.1	2	3	61	5	13	65.5	20	43	2.2	9	1
2011 Seattle 3/2	56	27	48.2	298	5.3	1	1	38	8	46	63.0	4	13	3.3	7	0
2012 San Diego 0/0	0	0	0.0	0	0.0	0	0	0	0	0	0.0	0	0	-	0	0
2013 San Diego 2/0	0	0	0.0	0	0.0	0	0	0	0	0	0.0	6	-5	-0.8	0	0_
NFL Totals 13/4	155	84	54.2	805	5.2	3	4	61	13	59	64.6	32	64	2.0	14t	2

Career record as starter: 1-3 (.250)

#### **Single-Game Highs**

Attempts - 36 vs. St. Louis (1/2/11)

Completions - 22 vs. St. Louis (1/2/11)

Passing Yards - 192 vs. St. Louis (1/2/11)

Touchdown Passes - 1 (Three times, last at N.Y. Giants

10/9/11)

Long Completion - 61 vs. St. Louis (1/2/11)

Rushes - 8 vs. St. Louis (1/2/11)

Rushing Yards - 30 vs. St. Louis (1/2/11)

Long Rush - 14t vs. Tennessee (9/17/06)

Rushing Touchdowns - 1 (Twice, last vs. Atlanta 12/19/10)





## JONATHAN WILLARD

LINEBACKER • 6'2" • 231 lbs • COLLEGE: CLEMSON ACQUIRED: FREE AGENT - 2013 • NFL EXPERIENCE: 1/1 HOMETOWN: LORIS, S.C.

GAMES PLAYED/GAMES STARTED: 0/0 (PLAYOFFS: 0/0)



PRO: Jonathan Willard was originally signed as a rookie free agent by the Titans follwing the 2013 NFL Draft. The 6-foot-2-inch, 231-pounder spent training camp with the Titans before being released on the final cutdown and being signed to the team's practice squad where he spent the duration of the season. The Clemson product provides depth at the linebacker spot and on special teams coverage units.

#### **TITANS TIDBITS:**

- While traveling to training camp in 2013, Willard helped rescue a family from a burning car on I-40. He was traveling from South Carolina to report to the Titans' training camp in Nashville when he encountered the family in distress. Willard and another man helped to pull a woman, three children and a dog from the burning car, which quickly became engulfed.
- Nicknamed "Tig" since he was two days old. He was given the name by his brother Joe and his grandmother Annie May. He was a happy baby and his brother thought he looked like Tigger the Tiger. The name Tigger was shorten over the years, but it was only right that Tig went to the University of Clemson, home of the Tigers.

#### **CAREER TRANSACTIONS:**

- The Loris, S.C., native was originally signed by the Titans as an undrafted free agent on May 10, 2013.
- Waived by the Titans on Aug. 31, 2013 and signed to the team's practice squad a day later.
- Signed by the Titans to a future's contract on Dec. 31, 2013.

#### SEASON RECAPS:

**2013 (0/0):** Spent the entire season on the team's practice squad.

#### COLLEGE:

- Played in 52 games with 25 starts in four seasons at Clemson. His career totals included 207 tackles, 17 tackles for loss, three sacks, six quarterback pressures, 10 pass breakups, one caused fumble and one fumble recovery.
- As a senior (2012), posted 95 tackles, 10.5 tackles for loss, three sacks, four quarterback pressures, six pass breakups and one fumble recovery in 12 starts. Led the team in tackles, and tackles for loss and had four doubledigit tackle totals.
- As a junior (2011), totaled 75 tackles, 2.5 tackles for loss and four passes defensed in 14 games with 11 starts.
- As a sophomore (2010), appeared in 12 contests with two starts. Was the

winner of the Vickery Hall Award for his work in the classroom. Recorded 27 tackles and a tackle for loss in addition to a team-high 13 special team tackles.

- As a redshirt freshman (2009), played in 14 games and had 10 tackles, including three tackles for loss.
- · Redshirted in 2008.
- Graduated with a degree in sociology from Clemson.

- Attended Loris (S.C.) High School and as a senior was rated the 10th-best prospect in South Carolina, the 24th-best outside linebacker in the nation by Rivals and the 22nd outside linebacker in the nation by ESPN.
- Only played half of his senior season due to a knee injury but was named All-Region and played in the North-South All-Star Game. Rushed for 702 yards on offense and totaled 89 tackles and 53 assists on defense.
- Was an accomplished All-American and All-State wrestler and was a fourtime state champion.
- Also ran the 100m and finished sixth in the state in the shotput for the track team.
- Born Jonathan Laterrance Willard on Jan. 10, 1990 in Loris, S.C.

# $\mathfrak{f}\mathfrak{f}$



## ISAIAH WILLIAMS

WIDE RECEIVER • 6'2" • 201 lbs • COLLEGE: MARYLAND ACQUIRED: FREE AGENT - 2014 • NFL EXPERIENCE: 1/1 HOMETOWN: MONTCLAIR, N.J.

GAMES PLAYED/GAMES STARTED: 0/0 (PLAYOFFS: 0/0)



PRO: Isaiah Williams was originally signed as a rookie free agent by the Baltimore Ravens following the 2009 NFL Draft. Prior to arriving in Tennessee, the 6-foot-2-inch, 201-pounder has spent time with the Pittsburgh Steelers, Arizona Cardinals, Seattle Seahawks and Oakland Raiders. The Maryland product was signed by the Titans in the offseason to provide depth at the wide receiver position.

#### **TITANS TIDBITS:**

 Williams comes from an athletic family. His father, Ira, played football at Rutgers and Isaiah's brother, Ira, Jr., played football at Wake Forest from 1998 to 2001. His twin sister, Tahirah, played basketball as a guard at Connecticut. She was a senior on the 2008–09 Connecticut Huskies women's basketball team that went undefeated and won the National Championship.

#### **CAREER TRANSACTIONS:**

- The Montclair, N.J., native was originally signed by the Baltimore Ravens as a rookie free agent on May 8, 2009.
- · Waived by the Ravens on July 28, 2009.
- Signed by the Pittsburgh Steelers as a free agent on May 11, 2010 and waived on Aug. 23, 2010.
- Signed by the Arizona Cardinals as a free agent on Aug. 30, 2010.
- Waived by the Cardinals on Sept. 3, 2010 and signed to the team's practice squad on Sept. 6, 2010.
- Re-signed by the Cardinals to a future contract on Jan. 4, 2011.
- Released by the Cardinals on Sept. 2, 2011 and re-signed by the team to the practice squad on Sept. 5, 2011.
- Released by the Cardinals from their practice squad on Nov. 15, 2011.
- Signed by the Seattle Seahawks to the practice squad on Nov. 22, 2011.
- Re-signed by the Cardinals to a future contract on Jan. 10, 2012.
- Released by the Cardinals, Aug. 31, 2012 and re-signed to the team's practice squad on Sept. 3, 2012.
- Released by the Cardinals from their practice squad on Oct. 16, 2012.
- Signed by the Oakland Raiders to a future contractt on Jan. 3, 2013.
- Released by the Raiders on Aug. 26, 2013.
- Signed by the Titans to a future contract on Jan. 8, 2014.

#### **SEASON RECAPS:**

**2012 (0/0 - Arizona):** Spent training camp with the Cardinals prior to being released and signing to their practice squad on Sept. 3. Spent the first six weeks on the Cardinals' practice squad before being placed on injured reserve

**2011 (0/0 - Arizona; 0/0 - Seattle):** Spent training camp with the Cardinals prior to being released and signing to their practice squad on Sept. 5. Spent the first nine weeks on the Cardinals' practice squad before being released. Signed to the Seahawks' practice squad on Nov. 22 and spent the remainder of the season in that capacity.

**2010 (0/0 - Arizona):** Spent the majority of training camp with the Pittsburgh Steelers before being released prior to the regular season. Signed by the Cardinals to their practice squad on Sept. 6 and spent the entire season in that capacity.

#### **COLLEGE:**

- Played four seasons at Maryland, seeing action in 43 games with 23 starts. Totaled 64 receptions for 902 yards and five touchdowns.
- As a senior, played in 13 games at wide receiver and recorded 10 catches for 124 yards and one touchdown.
- Played 13 games as a junior, starting six contests and posted 25 receptions for 395 yards and one touchdown.
- Started 11 of 13 games as a sophomore and registered three touchdowns with 28 catches for 379 yards.
- Played in four games as a true freshman and caught one reception for four yards.
- · Majored in communications at Maryland.

- Attended Bergen Catholic (Oradell, N.J.) High School and was a two-year letterwinner.
- Named second team All-State by the Associated Press and Newark Star Ledger and named first team all-group, All-North Jersey and all-county.
   Was also an All-East region pick by PrepStar and an All-Northeast selection by SuperPrep.
- As a senior, set single-season school records with 45 receptions for 897 yards and 12 touchdowns.
- As a junior, caught 11 passes for 229 yards and three touchdowns.
- Also a three-year letterwinner in track.
- Born Isaiah Williams on Jan. 30, 1987 in Montclair, N.J.





### **AVERY WILLIAMSON**

LINEBACKER • 6'1" • 246 lbs • COLLEGE: KENTUCKY ACQUIRED: 5TH ROUND - 2014 • NFL EXPERIENCE: ROOKIE HOMETOWN: MILAN, TENN.

GAMES PLAYED/GAMES STARTED: 0/0 (PLAYOFFS: 0/0)



PRO: The Titans used their fifth-round pick in the 2014 NFL Draft on Kentucky linebacker Avery Williamson The 6-foot-1-inch, 246-pound defender arrives in the NFL with a reputation as an aggressive, downhill, sure-tackling inside linebacker. He will have a chance to contribute immediately on special teams and will add depth in the linebacking corps. At the 2014 NFL Scouting Combine, he placed sixth among linebackers with a 4.66-second 40-yard dash and third among his position group with a 4.07-second short shuttle.

#### **CAREER HIGHLIGHTS:**

- As a senior at Kentucky, Williamson was a team captain and led the squad in tackles for the second consecutive season. His 102 tackles tied for fourth place in the SEC.
- As a junior, Williamson achieved career highs with 135 tackles and three sacks.

#### **TITANS TIDBITS:**

- Williamson grew up in the West Tennessee town of Milan, which is approximately a two-hour drive from Nashville. He lists Eddie George, Steve McNair and Jevon Kearse as his favorite Titans as a child.
- One of Williamson's "bucket list" items is to see the pyramids in Egypt.
- In 2013, he was chosen to represent the Kentucky football program on a one-week educational/service trip in Ethiopia.

#### **CAREER TRANSACTIONS:**

• The Milan, Tenn., native was selected by the Titans in the fifth round (151st overall) of the 2014 NFL Draft.

#### COLLEGE:

 In a four-year career at Kentucky, Williamson played in 49 games with 21 starts. He finished his career with 296 total tackles, including double-digit tackles in 12 career contests. After primarily serving on special teams in his first two years, he went over the 100-tackle mark as a junior (135) and senior (102).

AS A SENIOR (2013), he played in 12 games with 11 starts. He finished the season as Kentucky's leading tackler for the second consecutive year, posting 102 total tackles to tie for fourth in the SEC. Additionally, he posted four tackles for loss, one sack, three quarterback hurries and two fumble recoveries. Served as captain in all 12 games. Had double-digit tackles in four games. Named All-SEC first team by CollegeSportsMadness. com. Earned All-SEC second-team honors from Associated Press, SEC Coaches, ESPN.com, Phil Steele's College Football and Athlon Sports. Also named to the SEC Community Service Team.

- Against Louisville (9/14), posted 15 tackles.
- Against Alabama (10/12), notched 13 tackles.
- At Vanderbilt (11/16), had two tackles for loss.

AS A JUNIOR (2012), he registered 10 starts in 12 games. He finished first on the team, second in the SEC and placed seventh nationally with 135 total tackles. Earned second-team All-SEC honors from CollegeSportsMadness. com and third-team All-SEC by Phil Steele's College Football. Had eight double-figure tackle performances. Recorded a streak of four games with at least 13 tackles in each game, the first UK player to do so since Randy Holleran in 1990. Additional contributions during the season included 4.5 tackles for loss, three sacks, an interception, four passes defensed, two forced fumbles and a fumble recovery.

- · Against Western Kentucky (9/15), snagged an interception.
- Against Vanderbilt (11/3), registered a career-high 20 tackles.

**AS A SOPHOMORE (2011)**, he played in all 12 games and registered 49 tackles, a tackle for loss, an interception, a pass defensed and a forced fumble. Recorded at least two tackles in every game.

- Against Jacksonville State (10/22), had a then-career-best seven tackles in a win
- Against Florida (9/24), recorded his first career interception.
- At South Carolina (10/8), recorded his first career forced fumble.

**AS A FRESHMAN (2010)**, he played in all 13 games, helping give the Wildcats depth at middle linebacker. Totaled 10 tackles and one pass breakup.

• Graduated in 2014 with a degree in integrated strategic communications.

- Attended Milan (Tenn.) High School, where he was a first-team Class AAA All-State linebacker as tabbed by the Tennessee Sports Writers Association. Led Milan to consecutive state championship finals with identical 14-1 records as a junior and senior. Named Region Defensive Player of the Year as a junior and senior. Named one of the top 15 players in Tennessee by Rivals.com.
- As a senior, named West Tennessee Player of the Year by the Jackson Sun. Made 125 tackles with one interception during the regular season in his senior year, and he also rushed for 416 yards and seven touchdowns at fullback.
- As a junior, collected 119 tackles, including 21 for loss. He set a Tennessee state championship game record with 22 tackles in the title contest.
- Was named the Outstanding Senior of his graduating high school class, recognizing academics, character and athletics. He was also a member of the honor-student club and the Spanish Club.
- At Kentucky, he was active in the community, participating in the Big Blue U Move-In (2011, 2012), the God's Pantry project (2012, 2013), Read Across America (2012, 2013), Salvation Army bellringing (2012), the "Be the Match" bone marrow drive (2012) and several school visits.
- List of favorites: (movie) "Friday"; (TV show) "Chappelle's Show"; (music artist) Yo Gotti; (school subject) public speaking; (car) Lamborghini; (books) mysteries; (food) baked chicken; and (athlete as a child) Ray Lewis.
- Born Avery Milton Williamson on March 9, 1992 in Cleveland, Ohio.

#### **AVERY WILLIAMSON'S COLLEGE STATISTICS REGULAR SEASON TACKLES INTERCEPTIONS FUMBLES** Year Team GP GS Tot Solo Asst Sk Yds TFL No Yds Lg TD PD FF FR Yds Kentucky 0.0 0.0 Kentucky 0.0 1.5 Kentucky 3.0 4.5 Kentucky 1.0 4.0 **College Totals** 4.0 10.0

#### Single-Game Highs

Sacks - 2 vs. Samford (11/17/12)

Tackles - 20 vs. Vanderbilt (11/3/12)

Interceptions - 1 (Twice, last vs. Western Kentucky, 9/15/12)

# 21



## **GEORGE WILSON**

SAFETY • 6'0" • 210 lbs • COLLEGE: ARKANSAS ACQUIRED: FREE AGENT - 2013 • NFL EXP. (NFL/TITANS): 9/2 HOMETOWN: PADUCAH, KY.

GAMES PLAYED/GAMES STARTED: 108/58 (PLAYOFFS: 0/0)



PRO: George Wilson was signed by the Titans as a free agent on March 1, 2013. The 6-foot, 210-pound safety brings veteran leadership and experience to the Titans' secondary. Prior to joining the Titans, the former Arkansas product spent his first seven seasons as a member of the Buffalo Bills and was a team captain for each of his final five seasons with the club. Wilson entered the NFL as wide receiver before switching to safety at the start of the 2007 season.

#### **CAREER HIGHLIGHTS:**

- In 2013, his first season with the Titans, Wilson led the club with 19 special teams tackles in addition to the contributions he made in the secondary.
- Wilson was voted a team captain for five consecutive seasons (2008-12) with the Buffalo Bills.
- In 2011, Wilson started 13 games at safety and posted a career-high 104 tackles, four interceptions, two forced fumbles, a fumble recovery and a quarterback pressure.
- In 2009, Wilson saw action in all 16 games with 12 starts and posted 91 tackles, two sacks, four interceptions, two quarterback pressures, a forced fumble and six passes defensed.
- In 2007, made the full-time transition from wide receiver to safety and appeared in 12 games. He recorded 41 tackles, two defensive touchdowns, two interceptions, a fumble recovery and three passes defensed.

#### TITANS TIDBITS:

- Wilson was named Buffalo Bills Walter Payton Man of the Year in 2009 and 2011.
- Wilson entered the NFL as a rookie free agent wide receiver in 2004 and switched to safety in 2007.
- Wilson made his acting debut, appearing in Mary J. Blige's music video "Hood Love" as the lead male and Blige's love interest.
- Wilson hosts an annual charity bowling event and an annual football and cheer camp in his hometown of Paducah, Ky.

#### **CAREER TRANSACTIONS:**

- The Paducah, Ky., native was originally signed by the Detroit Lions as an undrafted free agent on April 30, 2004.
- Released by the Lions on Sept. 5, 2004 and signed to the team's practice squad on Sept. 14, 2004.
- Released from the Lions' practice squad on Oct. 12, 2004.
- Signed to the Buffalo Bills' practice squad on Oct. 18, 2004.
- Released from the Bills' practice squad on Dec. 8, 2004 and re-signed to the Buffalo practice squad on Dec. 19, 2004.
- Released from the Bills' practice squad on Dec. 22, 2004 and re-signed to the Buffalo practice squad on Dec. 29, 2004.
- Released from the Bills' practice squad on Dec. 31, 2004.
- Signed by the Bills as a free agent on Jan. 6, 2005.
- Released by the Bills on Sept. 2, 2006 and signed to the team's practice squad a day later.
- Signed by the Bills from their practice squad to the active roster on Dec. 29, 2006.
- Released by the Bills on Feb. 11, 2013.
- Signed by the Titans as a free agent on March 1, 2013.

#### **SEASON RECAPS:**

**2013 (16/3 - Tennessee):** Played in all 16 games with three starts at safety in his first season with the Titans. Led the team with 19 special teams tackles. Registered 33 tackles, two stops for loss, an interception and five passes defensed. Tied for the team lead in passes defensed twice (vs. SD,

at IND). Led or tied for the team lead in special teams tackles six times (at PIT, vs. SF, vs. IND, at OAK, vs. ARI, vs. HOU). Played in his 100th career regular season game at St. Louis (11/3/13).

- At Pittsburgh (9/8), led the team with five special teams tackles. Saw limited action as a reserve safety. Sealed the game by recovering the Steelers' onside kick late in the fourth quarter.
- Against San Diego (9/22), saw significant action as the dime back and notched four tackles and a pass defensed. Batted down a pass intended for Antonio Gates late in the second quarter.
- Against N.Y. Jets (9/29), started at safety as the team opened the game in a nickel package and posted two tackles.
- Against Kansas City (10/6), recorded five solo tackles. Teamed with Ropati Pitoitua to stuff Jamaal Charles for no gain on a short pass in the third quarter.
- At St. Louis (11/3), started at safety in his 100th career regular season game.
- At Oakland (11/24), led the team with four special teams tackles.
- At Indianapolis (12/1), started at safety and amassed five tackles, including a stop for loss and two passes defensed. Stuffed Donald Brown for a four-yard loss on a rush off left end in the first quarter. Broke up a pass intended for Coby Fleener in the opening stanza. Teamed with Karl Klug to stuff Donald Brown for no gain on a rush up the middle in the second quarter. Broke up a deep pass intended for LaVon Brazill in the final stanza.
- At Denver (12/8), saw significant action as the dime back and totaled five tackles. Stuffed Montee Ball for no gain on a rush up the middle early in the fourth quarter. Collected a special teams stop.
- At Jacksonville (12/22), accumulated three tackles, including a stop for loss and an interception. Stuffed Jordan Todman for a one-yard loss on a rush off left end in the fourth quarter. Sealed the victory with a leaping, one-handed interception on a pass intended for Marcedes Lewis late in the fourth quarter.

**2012 (16/16 - Buffalo):** Started all 16 games, tallying 98 tackles and five pass deflections. Selected as a team captain for the fifth straight year. Added six special teams tackles on coverage units.

- At Cleveland (9/23), led Bills defensive backs with six tackles and added one special teams tackle.
- Against New England (9/30), led Bills defensive backs with 10 tackles.
- Against Tennessee (10/21), led defensive backs with eight tackles and added a pass defensed.
- At Indianapolis (11/25), made his 50th career start and totaled three tackles and added one special teams tackle.
- At Miami (12/23), led the team with nine tackles and had a team-high two special teams tackles.

**2011 (13/13 - Buffalo):** Appeared in and started 13 games at safety and posted a career-high 104 tackles, four interceptions, two forced fumbles, a fumble recovery and a quarterback pressure. Elected team captain for fourth consective season. Was inactive for three games with a neck injury.

- At Kansas City (9/11), collected five tackles including a tackle for loss.
   Forced a Jamaal Charles fumble in the second quarter. The turnover was converted to a Bills field goal to give team 20-0 lead. It was his second career forced fumble.
- Against New England (9/25), totaled 10 tackles and posted an interception in the fourth quarter that led to Buffalo tying the game at 24.
- At Cincinnati (10/2), posted a game-high 12 tackles. Made his 30th career start and recorded his 10th career interception in the second quarter. The turnover led to a Fred Jackson touchdown run.

- Against Philadelphia (10/9), produced a team-high 11 tackles (nine in the first half) including one tackle for loss. Posted three passes defensed. Recorded the second of Buffalo's four interceptions of Michael Vick, posting an interception in his third consecutive game.
- Against Washington (10/30), recorded his fourth interception of the season and added nine tackles.
- Against Miami (12/18), totaled seven tackles and recorded a fumble recovery in the first quarter. Takeaway led to a CJ Spiller touchdown run.
   Recovered an onside kick in fourth quarter that led to a Bills field goal.
- At New England (1/1), totaled 10 tackles and a forced fumble. Converted a fake punt for a six-yard rush and first down. Play helped set-up team's first touchdown.
- **2010 (16/2 Buffalo):** Appeared in all 16 games with two starts and compiled 17 tackles and two interceptions. Tallied 18 special teams tackles on coverage units. Was voted team captain for the third consecutive season.
- Against Miami (9/12), earned the start at free safety. Made five defensive tackles and added one special teams tackle.
- At Baltimore (10/24), played in his 50th career game and tied for the team-lead with two special teams tackles. Also added a fumble recovery on special teams.
- At Cincinnati (11/21), halted potential Bengals' scoring drive with an interception in the end zone at 3:11 in the third quarter and returned it 56 yards. Added three tackles and two passes defensed.
- At Miami (12/19), recorded Buffalo's only interception and the offense converted turnover to the team's first touchdown.
- **2009 (16/12 Buffalo):** Appeared in all 16 games with 12 starts and posted 91 tackles, two sacks, four interceptions, two quarterback pressures, a forced fumble and six passes defensed. Notched 12 special teams tackles on coverage units.
- At Miami (10/4), made first start of the season and led the team with two sacks. Also posted his first forced fumble of his career on one of the sacks and totaled five defensive tackles. Also led the team with three special teams tackles.
- At N.Y. Jets (10/18), had a very active day in the secondary with an interception (first of the season), six tackles, a tackle for loss, a pass defensed and three special teams tackles.
- At Carolina (10/25), set a career-high and led Bills defensive backs with 10 tackles. Added an interception, a tackle for loss and a pass defensed.
- Against Houston (11/1), posted a career-high 15 tackles and added a quarterback hit.
- At Jacksonville (11/22), posted an interception and added four solo tackles and a pass defensed.
- At Kansas City (12/13), registered Buffalo's fourth interception of the game on the final play of the game. Added five tackles including one tackle for loss, a quarterback hit, and a pass defensed.
- 2008 (16/3 Buffalo): Played in all 16 games for first time in career and finished third on team with 15 special teams tackles. Collected 11 tackles, 1.5 sacks, a quarterback pressure and two fumble recoveries. Was voted as a special teams captain prior to the season.
- At New England (11/9), recorded a half-sack and a fumble recovery.
   Shared a sack of Matt Cassel with Marcus Stroud. The play marked his first career participation in a sack. Also recovered the fumble forced by Stroud on the same play, marking his second career fumble recovery.
- At Kansas City (11/23), had season-high four tackles, including one for a loss of five yards, a sack, and a fumble recovery, starting in place of an injured Donte Whitner.
- 2007 (12/9 Buffalo): Made the full-time transition from wide receiver to safety and played in 12 games, making a career-high nine starts. Recorded 41 tackles, two defensive touchdowns, two interceptions, a fumble recovery and three passes defensed. Was placed on injured reserve on Dec. 14, 2007
- Against Dallas (10/8), in first career start at free safety posted first career interception and returned the ball 25 yards for a touchdown. Became the first Bills player to return their first interception for a score since 2004 (Pat Williams).
- At N.Y. Jets (10/28), notched his second interception of the season and of his career off Kellen Clemens in the end zone as time expired.
- Against Cincinnati (11/4), posted a then career-high eight tackles.
- Against Miami (12/9), scored his second career touchdown on his first career fumble recovery, returning the loose ball 20 yards for a score.

**2006 (0/0 - Buffalo):** Spent the first 15 games of the season on the Bills' practice squad. Was promoted to the 53-man roster for the final game and was inactive at Baltimore (12/31).

- **2005** (3/0 Buffalo): Played in three of the first four games of the season and saw action primarily on special teams, finishing the year with two special teams tackles.
- Against Houston (9/11), saw action in his first NFL game and played primarily on special teams and recorded a tackle.
- Against Atlanta (9/25), saw action at wide receiver and on special teams.
- At New Orleans (10/2), posted one tackle on special teams.

**2004 (0/0 - Detroit; 0/0 - Buffalo):** Was waived by Detroit following his rookie training camp and subsequently spent a month on the Lions' practice squad. Was released by the Lions and signed to Buffalo's practice squad where he spent the remainder of his rookie campaign.

#### **COLLEGE:**

- Three-year starter who overcame injury problems earlier in his career to become the Arkansas' top possession-type receiver. In 44 games, hauled in 144 career receptions for 2,151 yards (14.9 avg.) and 16 touchdowns.
- Finished career with at least one reception in 38 of his final 40 games, including all of the 2003 season.
- At the time, was only the 16th player in school history to gain over 1,000 yards receiving in a career.
- In 2003, led team in receiving for second-straight year with 50 receptions for 900 yards (18.0 avg.) and six touchdowns. Had four 100-yard receiving games in 2003, including a career-high 172 yards on nine receptions and a touchdown in team's 71-63 overtime win over Kentucky.
- In 2002, led the team with 49 catches for 626 yards and a career-high seven touchdowns, starting 11 of 14 games.
- Graduated with a degree in business management from Arkansas.

- Has a son, George Wilson III.
- Was a two-time all-state receiver and was an honorable mention All-American as a senior at Tilghman (Paducah, Ky.) High School.
- Collected 81 catches for 1,723 yards and 24 touchdowns during his career.
- Played in the Kentucky-Tennessee All-Star Game and was a finalist for the Kentucky Male Athlete of the Year award.
- Was named All-State in basketball as well and also lettered in baseball and track.
- At Arkansas was a member of the 2001-02 and 2002-03 Lon Farrell Academic Honor Rolls and was involved in Fayetteville's community outreach project, spending his spare time speaking and reading at elementary schools.
- Born George Eugene Wilson, Jr. on March 14, 1981 in Paducah, Ky.

GEORGE WILSON'	S GAME-BY-GAME
2007 Buffalo Bills	Nov 14 Det p 0 0 0 0.0 0.0 0 0 0 0 0 0 0 0 -
Date Opp W/L P/S Tot Solo Asst Sk - Yds QBP TFL Int - Yds -TD PD FF FR - Yds SpT Sept 9 Den IA	Nov 21 @ Cin p 3 3 0 0.0 0.0 0 0 1 56 0 2 0 0 0 -
Sept 9 Den IA Sept 16 @ Pit p 0 0 0 0.0 0.0 0 NA 0 0 0 0 0 0 -	Nov 28 Pit p 2 1 1 0.0 0.0 0 0 0 0 0 0 0 0 0 -  Dec 5 @ Min p 1 1 0 0.0 0.0 0 0 0 0 0 0 0 0 0 -
Sept 23 @ NE p 0 0 0 0.0 0.0 NA 0 0 0 0 0 0 -	Dec 12 Cle p 0 0 0 0.0 0.0 0 0 0 0 0 0 0 0 0 -
Sept 30 NYJ p 0 0 0 0.0 0.0 0 NA 0 0 0 0 0 0 -	Dec 19 @ Mia p 0 0 0.0 0.0 0 0 1 9 0 1 0 0 0 -
Oct 8 Dal S 6 4 2 0.0 0.0 0 NA 1 25 1 1 0 0 0 - Oct 21 Bal S 4 4 0 0.0 0.0 0 NA 0 0 0 0 0 0 0 -	Dec 26 NE p 2 1 1 0.0 0.0 0 0 0 0 0 0 0 0 0 - Jan 2 @ NYJ p 0 0 0 0.0 0.0 0 0 0 0 0 0 0 0 0 -
Oct 28 @ NYJ S 6 5 1 0.0 0.0 0 NA 1 0 0 3 0 0 0 -	Totals 16/2 17 13 4 0.0 0.0 0 0 2 65 0 3 0 0 0 18
Nov 4 Cin S 8 6 2 0.0 0.0 0 NA 0 0 0 1 0 0 0 -  Nov 11 @ Mia S 6 5 1 0.0 0.0 0 NA 0 0 0 0 0 0 0 -	2044 D. # - L. D.   L.
Nov 11 @ Mia S 6 5 1 0.0 0.0 0 NA 0 0 0 0 0 0 0 - Nov 18 NE S 5 3 2 0.0 0.0 0 NA 0 0 0 0 0 0 0 -	2011 Buffalo Bills  Date Opp W/L P/S Tot Solo Asst Sk - Yds QBP TFL Int- Yds -TD PD FF FR- Yds SpT
Nov 25 @ Jax S 3 1 2 0.0 0.0 0 NA 0 0 0 0 0 0 -	Sept 11 @ KC S 5 5 0 0.0 0.0 0 1 0 0 0 1 0 0 -
Dec 2         @ Was         S         2         1         1         0.0         0.0         0         NA         0	Sept 18 Oak S 7 4 3 0.0 0.0 0 0 0 0 0 0 0 0 -
Dec 16 @ Cle Placed on injured reserve on Dec. 14, 2007	Sept 25 NE S 10 6 4 0.0 0.0 0 0 1 8 0 1 0 0 0 - Oct 2 @ Cin S 12 8 4 0.0 0.0 0 0 1 5 0 1 0 0 0 -
Dec 23 NYG	Oct 9 Phi S 11 11 0 0.0 0.0 1 1 1 1 0 3 0 0 0 -
Dec 30 @ Phi Totals 12/9 41 30 11 0.0 0.0 0 NA 2 25 1 5 0 1 20 2	Oct 16 @ NYG S 10 7 3 0.0 0.0 0 0 0 0 0 0 0 0 0 - Oct 30 Was S 9 8 1 0.0 0.0 0 0 1 12 0 1 0 0 0 -
10tals 1213 41 30 11 0.0 0.0 0 NA 2 23 1 3 0 1 20 2	Oct 30 Was S 9 8 1 0.0 0.0 0 0 1 12 0 1 0 0 0 - Nov 6 NYJ S 5 3 2 0.0 0.0 0 0 0 0 0 0 0 0 0 -
2008 Buffalo Bills	Nov 13 @ Dal S 8 6 2 0.0 0.0 0 0 0 0 0 0 0 0 -
Date         Opp         W/L         P/S         Tot Solo Asst         Sk         - Yds         QBP         TFL         Int-Yds-TD         PD         FF         FR-Yds         SpT           Sept 7         Sea         p         0	Nov 20 @ Mia IA Nov 27 @ NYJ IA
Sept 14 @ Jax р 0 0 0 0.0 0.0 0 NA 0 0 0 0 0 0 0 3	Dec 4 Ten IA
Sept 21 Oak p 0 0 0 0.0 0.0 NA 0 0 0 0 0 1	Dec 11 @ SD S 6 5 1 0.0 0.0 0 0 0 0 0 0 0 0 -
Sept 28         @ StL         p         0         0         0         0.0         0.0         0         NA         0	Dec 18 Mia S 7 4 3 0.0 0.0 0 0 0 0 0 0 0 1 0 - Dec 24 Den S 4 3 1 0.0 0.0 0 0 0 0 0 0 0 0 -
Oct 19 SD S 1 1 0 0.0 0.0 0 NA 0 0 0 0 0 0 1	Dec 24 Den S 4 3 1 0.0 0.0 0 0 0 0 0 0 0 0 0 - Jan 1 @ NE S 10 6 4 0.0 0.0 0 0 0 0 0 0 1 0 0 -
Oct 26 @ Mia p 0 0 0 0.0 0.0 0 NA 0 0 0 0 0 0 1	Totals 13/13 104 76 28 0.0 0.0 1 2 4 26 0 6 2 1 0 2
Nov 2 NYJ p 0 0 0 0.0 0.0 0 NA 0 0 0 0 0 0 0 0 Nov 9 @ NE S 2 0 2 0.0 0.0 0 NA 0 0 0 0 0 1 0 0	2042 Duffala Billa
Nov 17 Cle p 1 1 0 0.0 0.0 0 NA 0 0 0 0 0 0 0 0	2012 Buffalo Bills  Date Opp W/L P/S Tot Solo Asst Sk - Yds QBP TFL Int- Yds -TD PD FF FR - Yds SpT
Nov 23 @ KC S 4 4 0 1.0 5.0 1 NA 0 0 0 0 1 0 0	Sept 9 @ NYJ S 5 3 2 0.0 0.0 0 0 0 0 0 0 0 0 0 -
Nov 30 SF	Sept 16 KC S 5 3 2 0.0 0.0 0 0 0 0 1 0 0 0 -
Dec 7 Mia p 0 0 0 0.0 0.0 0 NA 0 0 0 0 0 0 0 0 Dec 14 @ NYJ p 0 0 0 0.0 0.0 0 NA 0 0 0 0 0 0 0 2	Sept 23         @ Cle         S         6         6         0         0.0         0.0         0
Dec 21 @ Den p 0 0 0 0.0 0.0 NA 0 0 0 0 0 2	Oct 7 @ SF S 6 6 0 0.0 0.0 0 0 0 0 0 0 0 0 0 0
Dec 28 NE p 0 0 0 0.0 0.0 0 NA 0 0 0 0 0 0 0 0 0 Totals 16/3 11 8 3 1.5 5.0 1 NA 0 0 0 0 0 2 0 15	Oct 14 @ Ari S 6 5 1 0.0 0.0 0 0 0 0 0 0 0 0 -
10tals 10/5 11 6 5 1.5 5.0 1 NA 0 0 0 0 2 0 15	Oct 21 Ten S 8 6 2 0.0 0.0 0 0 0 0 1 0 0 0 - Nov 4 @ Hou S 5 3 2 0.0 0.0 0 0 0 0 0 0 0 0 0 -
2009 Buffalo Bills	Nov 11 @ NE S 5 2 3 0.0 0.0 0 0 0 0 0 0 0 0 0 -
Date         Opp         W/L         P/S         Tot Solo Asst         Sk         - Yds         QBP         TFL         Int- Yds -TD         PD         FF         FR- Yds         SpT           Sept 14         @ NE         p         0	Nov 15 Mia S 6 4 2 0.0 0.0 0 0 0 0 0 0 0 0 0 - Nov 25 @ Ind S 3 2 1 0.0 0.0 0 0 0 0 0 0 0 0 0 -
Sept 20 TB p 0 0 0 0.0 0.0 0 0 0 0 0 0 0 0 0 0 0 0	Nov 25 @ Ind S 3 2 1 0.0 0.0 0 0 0 0 0 0 0 0 0 -  Dec 2 Jax S 5 3 2 0.0 0.0 0 0 0 0 1 0 0 0 -
Sept 27 NO p 1 0 1 0.0 0.0 0 0 0 0 0 0 0 0 -	Dec 9 StL S 3 2 1 0.0 0.0 0 0 0 0 2 0 0 0 -
Oct 4 @ Mia S 5 5 0 2.0 7.0 0 0 0 0 0 0 1 0 0 - Oct 11 Cle S 6 4 2 0.0 0.0 0 0 0 0 0 0 0 0 -	Dec 16 Sea S 10 8 2 0.0 0.0 0 0 0 0 0 0 0 0 -
Oct 18 @ NYJ p 6 4 2 0.0 0.0 0 1 1 0 0 1 0 0 0 -	Dec 23 @ Mia S 9 8 1 0.0 0.0 0 0 0 0 0 0 0 0 0 - Dec 30 NYJ S 6 3 3 0.0 0.0 0 0 0 0 0 0 0 0 0 -
Oct 25 @ Car S 10 7 3 0.0 0.0 0 1 1 -4 0 1 0 0 0 -	Totals 16/16 98 73 25 0.0 0.0 0 0 0 0 5 0 0 0 6
Nov 1 Hou S 15 7 8 0.0 0.0 1 0 0 0 0 0 0 0 - Nov 15 @ Ten S 8 6 2 0.0 0.0 0 0 0 0 0 1 0 0 0 -	2013 Tennessee Titans
Nov 22 @ Jax S 4 4 0 0.0 0.0 0 0 1 27 0 1 0 0 0 -	Date Opp W/L P/S Tot Solo Asst Sk - Yds QBP TFL Int-Yds-TD PD FF FR- Yds SpT
Nov 29 Mia S 6 4 2 0.0 0.0 0 0 0 0 0 0 0 -	Sept 8 @ Pit W p 0 0 0 0.0 0.0 0 0 0 0 0 0 0 5
Dec 3 NYJ S 10 8 2 0.0 0.0 0 0 0 0 0 0 0 0 0 - Dec 13 @ KC S 5 4 1 0.0 0.0 1 1 1 0 0 1 0 0 -	Sept 15         © Hou         L         p         3         3         0         0.0         0.0         0         0         0         1         0         0         0           Sept 22         SD         W         p         4         1         3         0.0         0.0         0 </th
Dec 20 NE S 7 4 3 0.0 0.0 0 0 0 0 0 0 0 0 0 0 0 0	Sept 22         SD         W         p         4         1         3         0.0         0.0         0 <t< td=""></t<>
Dec 27 @ Atl S 3 3 0 0.0 0.0 0 1 0 0 0 0 0 -	Oct 6 KC L p 5 5 0 0.0 0.0 0 0 0 0 0 0 0 0 0
Jan 3 Ind S 5 2 3 0.0 0.0 0 0 0 0 0 0 0 0 0 0 -  Totals 16/12 91 62 29 2.0 7.0 2 4 4 23 0 5 1 0 0 12	Oct 13
10/12 01 02 20 2:0 1:0 2 7 7 20 0 0 1 0 0 12	Oct 20 SF L p 2 2 0 0.0 0.0 0 0 0 0 0 0 0 0 0 2 Nov 3 @ StL W S 1 1 0 0.0 0.0 0 0 0 0 0 0 0 0 0 0
2010 Buffalo Bills	Nov 10 Jax L p 0 0 0 0.0 0.0 0 0 0 0 0 0 0 0 0
Date         Opp         W/L         P/S         Tot Solo Asst         Sk         - Yds         QBP         TFL         Int- Yds-TD         PD         FF         FR- Yds         SpT           Sept 12         Mia         S         5         4         1         0.0         0	Nov14 Ind L p 0 0 0 0.0 0.0 0 0 0 0 0 0 0 0 0 3 Nov24 @ Oak W p 1 1 0 0.0 0.0 0 0 0 0 0 0 0 0 4
Sept 19 @ GB p 0 0 0 0.0 0.0 0 0 0 0 0 0 0 0 0 0 0 0	Dec1 @Ind L S 5 4 1 0.0 0.0 0 1 0 0 0 2 0 0 0 0
Sept 26 @ NE p 0 0 0 0.0 0.0 0 0 0 0 0 0 0 0 -	Dec 8 @ Den L p 5 4 1 0.0 0.0 0 0 0 0 0 0 0 0 1
Oct 3 NYJ p 1 0 1 0.0 0.0 0 0 0 0 0 0 0 0 0 - Oct 10 Jax p 0 0 0 0.0 0.0 0 0 0 0 0 0 0 0 0 -	Dec 15 Ari L p 0 0 0 0.0 0.0 0 0 0 0 0 0 0 0 2
Oct 10 Jax	Dec 22 @ Jax W p 3 1 2 0.0 0.0 0 1 1 0 0 1 0 0 0 0 Dec 29 Hou W p 1 1 0 0.0 0.0 0 0 0 0 0 0 0 0 0 1
Oct 31 @ KC S 3 3 0 0.0 0.0 0 0 0 0 0 0 0 0 -	Totals 7-9 16/3 33 25 8 0.0 0.0 0 2 1 0 0 5 0 0 0 19
Nov 7 Chi p 0 0 0 0.0 0.0 0 0 0 0 0 0 0 0 0 -	

					<b>JEOI</b>	RGE	WIL	.SON	l'S N	FL S	STA	[IST	ICS						
REGU	LAR SEASON	1		TAC	KLES						INT	ERCE	PTIOI	NS		FUN	1BLE	S	
Year	Team	GP	GS	Tot	Solo	Asst	Sk	Yds	QBP	TFL	No	Yds	Lg	TD	PD	FF	FR	Yds	SpT
2004	DET/BUF	0	0				P	ractice	Squad	b									
2005	Buffalo	3	0	0	0	0	0.0	0.0	0	NA	0	0	-	0	0	0	0	0	2
2006	Buffalo	0	0	0	0	0	0.0	0.0	0	NA	0	0	-	0	0	0	0	0	0
2007	Buffalo	12	9	41	30	11	0.0	0.0	0	NA	2	25	25t	1	5	0	1	20	2
2008	Buffalo	16	3	11	8	3	1.5	9.0	1	NA	0	0	-	0	0	0	2	0	15
2009	Buffalo	16	12	91	62	29	2.0	7.0	2	4	4	23	27	0	5	1	0	0	12
2010	Buffalo	16	2	17	13	4	0.0	0.0	0	0	2	65	56	0	3	0	0	0	18
2011	Buffalo	13	13	104	76	28	0.0	0.0	1	2	4	26	12	0	6	2	1	0	2
2012	Buffalo	16	16	98	73	25	0.0	0.0	0	0	0	0	-	0	5	0	0	0	6
2013	Tennessee	16	3	33	25	8	0.0	0.0	0	2	1	0	0	0	5	0	0	0	19_
NFL T	otals	108	58	395	287	108	3.5	16.0	4	8	13	139	56	1	29	3	4	20	76

#### **Single-Game Highs**

Tackles - 15 vs. Houston (11/1/09)

Interceptions - 1 (13 times, last at Jacksonville 12/22/13)

Interception Long - 56 at Cincinnati (11/21/10)

Sacks - 2 at Miami (10/4/09)

Forced Fumbles - 1 (Three times, last at New England 1/1/12)

Fumble Recovery - 1 (Four times, last vs. Miami 12/18/11)

#### **Additional Statistics**

Touchdowns - 2 (25-yard interception return vs. Dallas,

10/8/07; 20-yard fumble return vs. Miami, 12/9/07)

Special Teams Fumble Recovery - 1 (2010)

Rushing - 1 for 6 yards on fake punt (2011)

Kickoff Returns - 1 return for 0 yards (2007)



## TYLER WILSON

QUARTERBACK • 6'2" • 215 lbs • COLLEGE: ARKANSAS ACQUIRED: FREE AGENT - 2013 • NFL EXP. (NFL/TITANS): 1/1 HOMETOWN: FORT SMITH, ARK.

GAMES PLAYED/GAMES STARTED: 0/0 (PLAYOFFS: 0/0)



PRO: The Titans signed Tyler Wilson off the Oakland Raiders' practice squad on Dec. 17, 2013 to develop and provide future depth at the quarterback position. The 6-foot-2-inch, 215-pounder was originally selected by the Raiders in the fourth round of the 2013 NFL Draft.

#### **CAREER TRANSACTIONS:**

- The Fort Smith, Ark., native was selected by the Oakland Raiders in the fourth round (112th overall) of the 2013 NFL Draft.
- Released by the Raiders on Sept. 1, 2013 and signed to the team's practice squad a day later.
- Signed by the Raiders to their active roster from the practice squad on Nov. 16, 2013.
- Released by the Raiders on Nov. 27, 2013 and added to the team's practice squad two days later.
- Signed by the Titans as a free agent off the Raiders' practice squad on Dec. 17, 2013.

#### **TITANS TIDBITS:**

 Wilson was a standout baseball player in high school. He captured Arkansas Gatorade Player of the Year honors as both a junior and senior. He posted a 32-9 career record with 386 strikeouts in 251.1 innings, including an 11-0 record with a 1.42 ERA as a senior. He batted .415 with four home runs and 30 RBI in his final prep season.

#### **SEASON RECAPS:**

**2013 (0/0 - Oakland; 0/0 - Tennessee):** Was inactive for two games with the Titans. Spent the first nine weeks on the Raiders' practice squad before being activated on Nov. 16. Dressed but did not play at Houston (11/17) and was inactive against Tennessee (11/24). Spent three more weeks on the Oakland practice squad before being signed to the Titans' active roster.

- · At Jacksonville (12/22), was inactive.
- · Against Houston (12/29), was inactive.

#### **COLLEGE:**

- Played four years at Arkansas, seeing action in 37 career games with 24 starts and setting the Arkansas career record with 7,765 passing yards.
- Completed 593 career passes, also snapping a program record and attempted 948 passes, the second-most in school history.
- Totaled 52 career touchdowns passes, becoming one of just four players in program history to top 50 career scoring strikes. Finished career ranked second in school annals with 7,721 yards of total offense.

- As a senior, started 11 games and completed 249 of 401 pass attempts for 3,387 yards and 21 touchdowns. Was a third-team preseason All-American selection and a finalist for the Johnny Unitas Golden Arm Award. Ranked second in the SEC with an average of 308.6 yards per game in total offense and threw for over 300 yards in five contests.
- As a junior, became first quarterback in Arkansas history to earn All-SEC first-team recognition. Was a semi-finalist for the Davey O'Brien Award and finalist for both the Manning Award and the Johnny Unitas Golden Arm Award. Established school single-season records by completing 277 of 428 passes for 3.638 yards and 24 touchdowns.
- Named Offensive MVP of the J. Curtis Sanford Cotton Bowl after throwing for 216 yards two touchdowns on 20 of 31 passing against Kansas State.
- Appeared in six games as a sophomore and completed 34 of 51 passes for 453 yards and four touchdowns. Entered game against Auburn due to an injury to starting quarterback Ryan Mallett and passed for 323 yards and four touchdowns.
- Saw action in five games as a redshirt freshman and played in two contests as a true freshman.
- · Majored in Recreation and Sports Management at Arkansas.

#### **PERSONAL:**

- Attended Greenwood (Ark.) High School and was named a four-star prospect and ranked No. 9 pro-style quarterback in the nation and No. 5 player in Arkansas by Rivals.com. Was rated by ESPN as the No. 8 quarterback recruit in the nation.
- Was a two-time all-state and all-conference selection. Completed 595 of 923 pass attempts for 8,226 yards and 94 touchdowns during prep career while leading his team to two state championships as a starter.
- As a senior, received the Landers Award, presented to the state's top player. Passed for 3,939 yards on 294 for 473 passing with 43 touchdowns.
- As a junior, completed 294 of 434 pass attempts for 4,222 yards and 50 touchdowns.
- Named to the Arkansas Athletic Department Honor Roll and selected to the SEC Academic Honor Roll.
- Born James Tyler Wilson on Aug. 16, 1989 in Fort Smith, Ark.


				TYL	ER W	ILSON	l'S I	IFL S	STAT	IST	ICS						
REGULAR SEA	ASON				PASSII	NG								RUS	SHING		
Year Team	GP/GS	Att	Cmp	Pct	Yds	Yd/Att	TD	INT	Lg	Sk	Yds	Rat	Att	Yds	Avg	Lg	TD
2013 OAK/TEN	0/0	0	0	0.0	0	0.0	0	0	Ō	0	0	0.0	0	0	Ō	Ō	0
NFL Totals	0/0	0	0	0.0	0	0.0	0	0	0	0	0	0.0	0	0	0	0	0
Career record a	as starte	r: 0-0	(.000)														

#### **Single-Game Highs**

Attempts Completions Passing Yards Touchdown Passes Long Completion -

Rushing Attempts -Rushing Yards -Rushing Touchdowns -Long Rush -





## KAMERION WIMBLEY

LINEBACKER/DEFENSIVE END • 6'4" • 258 lbs COLLEGE: FLORIDA STATE • ACQUIRED: FREE AGENT - 2012 NFL EXP. (NFL/TITANS): 9/3 • HOMETOWN: WICHITA, KAN. GAMES PLAYED/GAMES STARTED: 127/111 (PLAYOFFS: 0/0)



PRO: Nine-year pro Kamerion Wimbley is an excellent pass rusher that has played both outside linebacker and defensive end during his career. The 6-foot-4-inch, 258-pounder was signed as a free agent on March 20, 2012 to be a dynamic edge rusher. Wimbley has been durable, having missed just one game in his eight previous NFL seasons with the Cleveland Browns (2006-09), Oakland Raiders (2010-11) and Titans. Entering 2014, the former 2006 first-round pick has posted 51.5 career sacks.

#### **CAREER HIGHLIGHTS:**

- In his first season with the Titans in 2012, Wimbley started all 16 games and tied for second on the team with six sacks. He also finished second on the defense with nine quarterback pressures.
- Notched a career-best four sacks of Philip Rivers at San Diego (11/10/11).
- In his first season with the Raiders in 2010, led the team with nine sacks and was named AFC Defensive Player of the Week after a three-sack performance in the regular season finale.
- In 2006, played in all 16 games and set a Browns rookie franchise record with a career-best 11 sacks. Wimbley recorded a sack in nine different games and ranked sixth in the AFC and 11th in the NFL in sacks.

#### **TITANS TIDBITS:**

- In February 2013, Wimbley appeared on the *Rachael Ray* show in a cooking competition with tight end Martellus Bennett and defensive end Dwight Freeney. Wimbley won the contest, judged by former NFL player Tony Siragusa, with his andouille sausage and shrimp over grits.
- In March 2012, Wimbley competed in the American Ninja Warrior competition at Florida International University in Miami. His preliminary and regional final runs through the challenging obstacle course were shown on NBC and the G4 network.
- Wimbley counts Animal Planet as his favorite television network to watch.
   He is an animal lover and enjoys attending different dog shows in his free time.
- Wimbley owns two Wings & Things restaurants and two Twice as Nice barber shops in the Wichita area.

#### **CAREER TRANSACTIONS:**

- The Wichita, Kan., native was originally selected by the Cleveland Browns in the first round (13th overall) of the 2006 NFL Draft.
- Traded by the Browns to the Oakland Raiders on March 14, 2010 for the Browns' 2010 third-round pick.
- Designated by the Raiders as the team's exclusive franchise player on Feb. 24, 2011 before reaching a long-term deal on Aug. 1, 2011.
- Released by the Raiders on March 16, 2012.
- Signed by the Titans as a free agent on March 20, 2012.

#### **SEASON RECAPS:**

2013 (16/1 - Tennessee): Played in all 16 games with one start at defensive end and totaled 24 tackles, three sacks, three quarterback pressures, a stop for loss and two passes defensed. Posted a special teams stop. Tied for the team lead in sacks twice (at HOU, at JAX). Tied for the team lead in quarterback pressures three times (vs. KC, at SEA, at STL).

- At Houston (9/15), compiled two tackles, including a sack. Ended a Texans' drive by sacking Matt Schaub for an 11-yard loss on third-and-10 in the fourth guarter.
- Against Kansas City (10/6), recorded a pass defensed and a quarterback pressure. Came off the edge and batted a pass intended for Knile Davis on third-and-six in the fourth quarter.
- At Seattle (10/13), started at defensive end and tallied three tackles and

a quarterback pressure. Tied for the team lead with two special teams tackles.

- At Indianapolis (12/1), dropped Andrew Luck for a 10-yard sack in the second quarter.
- At Jacksonville (12/22), accumulated two tackles, including a sack, a stop for loss and a pass defensed. Dropped Chad Henne for a four-yard sack in the first quarter. Stuffed Jordan Todman for a one-yard loss on a rush up the middle in the fourth quarter.

2012 (16/16 - Tennessee): Started all 16 games at defensive end in his first season with the Titans and tied for second on the team with six sacks, while finishing second on the squad with nine quarterback pressures. Also posted 38 tackles, including two tackles for loss and a forced fumble. Led or tied for the team lead in sacks four times (vs. NE, at BUF, vs. CHI, at JAX). Led or tied for the team lead in quarterback pressures three times (at SD, at BUF, vs. CHI). Played in his 100th career regular season game at Minnesota (10/7/12).

- Against New England (9/9), started at defensive end and collected four tackles, including a sack, in his Titans debut. Halted a Patriots' drive by sacking Tom Brady for an eight-yard loss on third-and-four early in the second quarter.
- At Minnesota (10/7), started at defensive end in his 100th career regular season game and totaled a tackle for loss. Combined with Michael Griffin to stop Adrian Peterson for a one-yard loss on a rush off left tackle in the third quarter.
- At Buffalo (10/21), posted three tackles, including a sack, a tackle for loss and a quarterback pressure. Teamed with Derrick Morgan to stuff C.J. Spiller for a three-yard loss on a rush off right guard in the second stanza. Came off the edge and strip-sacked Ryan Fitzpatrick and the fumble was recovered by Derrick Morgan at the Buffalo 32-yard line early in the third quarter. Combined with Al Afalava to stop C.J. Spiller for no gain on a rush off left tackle in the fourth quarter.
- Against Indianapolis (10/28), tallied two tackles and a half sack. Combined with Derrick Morgan to drop Andrew Luck for a four-yard sack in the second quarter.
- At Chicago (11/4), dropped Jay Cutler for a nine-yard sack early in the second quarter.
- At Jacksonville (11/25), collected 1.5 sacks and a quarterback pressure. Came off the edge and sacked Chad Henne for a two-yard loss in the second quarter. Ended a Jaguars' drive by teaming with Zach Brown to sack Henne for a nine-yard loss on third-and-four in the third stanza.
- Against Jacksonville (12/30), recorded a sack. Combined with Derrick Morgan to sack Chad Henne for a seven-yard loss in the second quarter.
   Teamed with Sen'Derrick Marks to sack Chad Henne for an eight-yard loss in the fourth quarter.

**2011 (16/16 - Oakland):** Started all 16 games for the second straight season and posted 62 tackles, seven sacks for losses totaling 56 yards, three passes defensed and one interception.

- Against N.Y. Jets (9/25), posted three solo tackles and one pass defensed. Notched a sack for loss of nine yards.
- Against Denver (11/6), collected six solo tackles and recorded a sack for loss of 11 yards.
- At San Diego (11/10), established a career high with four sacks for losses totaling 27 yards. Posted a season-high seven solo tackles and was credited with a pass defensed.
- Against Chicago (11/27), picked off a pass at the 15-yard line and returned it 73 yards to help set up a Raiders field goal. Added four solo tackles and a sack for loss of seven yards.

**2010 (16/16 - Oakland):** Started all 16 games at outside linebacker and led the team with nine sacks for 59.5 yards in losses. Added 58 tackles, one forced fumble and one pass defensed. Named AFC Defensive Player of the Week after a three-sack performance in Week 17.

- At Tennessee (9/12), made his Raiders debut and recorded five tackles, including a sack for loss of 10 yards. Forced a fumble on the sack that was recovered by Raiders and led to a field goal.
- Against Seattle (10/31), posted four tackles and added 1.5 sacks for losses totaling 9.5 yards.
- At Kansas City (1/2), named AFC Defensive Player of the Week and totaled a career-high three sacks for losses totaling 21 yards. Added seven tackles.

**2009 (15/15 - Cleveland):** Started 15 games at outside linebacker and collected a career-high 68 tackles, while leading the team with 6.5 sacks. Ranked third on the team in tackles. Was inactive due to illness, missing first career game at Pittsburgh (10/18).

- At Baltimore (9/27), totaled five tackles and recorded a sack.
- Against Cincinnati (10/4), notched seven tackles and a sack.
- At Buffalo (10/11), set a career high with 11 tackles and posted a sack for the third straight game.
- At Cincinnati (11/29), posted four tackles, a forced fumble and one sack for a nine-yard loss.

2008 (16/16 - Cleveland): Started all 16 games for second straight season and totaled 66 tackles, four sacks, two passes defensed and one interception.

- At Cincinnati (9/28), totaled three solo tackles, one sack and one forced fumble that led to a touchdown.
- At Washington (10/19), ranked second on the team with 10 tackles and had one pass defensed.
- At Jacksonville (10/26), totaled six tackles. Helped limit Jaguar running backs to just 53 yards (2.7 avg.) on the ground.
- At Buffalo (11/17), totaled five tackles and recorded first career interception, picking off a first quarter pass on a deflection. Part of a defense that forced four turnovers.
- Against Houston (11/23), had four tackles, including one tackle for loss.
   Posted a sack for four-yard loss.
- At Philadelphia (12/15), posted three tackles and had one sack for loss of six yards.

2007 (16/16 - Cleveland): Started all 16 games and led team with five sacks and 20 quarterback hurries. Recorded 51 tackles, one pass defensed and four forced fumbles.

- At Oakland (9/23), had five solo tackles and recorded two sacks for losses totaling 16 yards, while also forcing a fumble.
- Against Baltimore (9/30), posted two tackles and was credited with three quarterback hurries.
- Against Miami (10/14), posted four solo tackles and a sack for a six-yard loss.
- At Baltimore (11/18), totaled one tackle and recorded a sack for nine-yard loss, forcing a fumble that led to a Browns field goal.
- At N.Y. Jets (12/9), had four tackles and posted a sack for a three-yard loss, forcing a fumble.

**2006** (16/15 - Cleveland): Played in all 16 games as a rookie, making 15 starts at outside linebacker and set a franchise record for rookies with 11 sacks for losses totaling 59.5 yards. Recorded a sack in nine different games and ranked sixth in the AFC and 11th in the NFL in sacks. His sack total ranked second among NFL rookies. Added 62 tackles, one forced fumble and three fumble recoveries.

- Against New Orleans (9/10), made his NFL debut and posted four tackles, including one tackle for loss.
- At Cincinnati (9/17), made first career start and totaled three tackles, including his first career sack for five-yard loss.
- At Oakland (10/1), totaled three tackles, including one for loss. Recorded two sacks for losses totaling 13 yards, marking first career multiple-sack game.
- Against N.Y. Jets (10/29), led the team with seven tackles and recorded a forced fumble that led to a Browns field goal.
- At San Diego (11/5), had two tackles and posted 1.5 sacks for losses totaling 12.5 yards.
- Against Tampa Bay (12/24), had eight tackles and posted two sacks for losses totaling six yards. Forced a fumble that was returned 40 yards for a

touchdown.

#### COLLEGE:

- Played 49 career games at Florida State and posted 108 tackles (67 solo), 12 sacks for 85 yards, 23.5 tackles for loss, 31 quarterback pressures, three fumble recoveries, one forced fumble and eight passes defensed
- As a senior in 2005, took over the right defensive end duties and was named All-Atlantic Coast Conference second team. Started the first nine games of the season at right defensive end and totaled 26 tackles (11 solo), 7.5 sacks for losses of 56 yards, 11 tackles for a loss, 17 quarterback hurries and four passes defensed. Missed two games due to a left knee sprain.
- As a junior, played in every game in 2004, starting two games at right defensive end and finishing with 27 tackles (13 solo), two sacks for 13 yards in losses, 5.5 tackles for loss and one pass defensed. Part of a defensive unit that allowed only 83.1 yards per game and 2.4 yards per carry on the ground during the season.
- As a sophomore in 2003, played in every game, including one start at right defensive end and recorded a career-high 38 tackles (30 solo) with 2.5 sacks for losses totaling 16 yards, seven tackles for loss, seven quarterback hurries, two passes defensed, one forced fumble and one fumble recovery.
- One of eight true freshmen to letter for the Seminoles in 2002, playing in every game as a reserve defensive end. Recorded 17 tackles (13 solo), two recovered fumbles and one pass defensed.
- · Majored in social work at Florida State.

- · Married to Monicha with two daughters, Meghan and Maliah.
- Attended Northwest (Wichita, Kan.) High School and graduated a semester early and enrolled at Florida State in the spring of 2002.
- Competed as a linebacker, quarterback, receiver and punter in high school.
- Earned Parade Magazine All-American honors during senior season. Also garnered SuperPrep All-American honors and was ranked the No. 5 prospect in Kansas. Ranked No. 4 defensive end by Rivals.com.
- Had his high school jersey number retired.
- Born Kamerion Wimbley on Oct. 13, 1983 in Wichita, Kan.

KAMERION WIMBLE	Y'S GAME-BY-GAME
2006 Cleveland Browns	2010 Oakland Raiders
Date   Opp   W/L   P/S   Tot Solo Asst   Sk - Yds   QBP   TFL   Int- Yds - TD   PD   FF   FR - Yds   SpT	Date   Opp   W/L   P/S   Tot Solo Asst   Sk - Yds   QBP   TFL   Int - Yds - TD   PD   FF   FR - Yds   SpT
Date   Opp   W/L   P/S   Tot Solo Asst   Sk - Yds   QBP   TFL   Int - Yds - TD   PD   FF   FR - Yds   SpT	Date   Opp   W/L   P/S   Tot Solo Asst   Sk - Yds   QBP   TFL   Int- Yds - TD   PD   FF   FR - Yds   SpT
2008 Cleveland Browns	2012 Tennessee Titans
Date   Opp   W/L   P/S   Tot Solo Asst   Sk - Yds   QBP   TFL   Int- Yds -TD   PD   FF   FR - Yds   SpT	Date   Opp   W/L   P/S   Tot Solo Asst   Sk - Yds   OBP   TFL   Int - Yds - TD   PD   FF   FR - Yds   SpT
2009 Cleveland Browns Date Opp W/L P/S Tot Solo Asst Sk - Yds QBP TFL Int-Yds -TD PD FF FR-Yds SpT	2013 Tennessee Titans Date Opp W/L P/S Tot Solo Asst Sk - Yds QBP TFL Int - Yds -TD PD FF FR - Yds SpT
Sept 13 Min L S 3 3 3 0 0.0 0.0 NA 0 0 0 0 0 0 0 0 0 0 0 0 Sept 20 @ Den L S 5 4 1 0.0 0.0 NA 0 0 0 0 0 0 0 0 0 0 0 0 0 0 Sept 27 @ Bal L S 6 6 6 0 1.0 9.0 NA 0 0 0 0 0 0 0 0 0 0 0 0 0 0 0 0 0 0	Sept 8         @ Pit         W         p         2         0         2         0.0         0.0         0

				KA	MER	ION	WI	MBL	EY'S	NF	L ST	ATIS	TIC	S					
REGU	LAR SEASON	ı		TAC	KLES						INT	ERCE	PTIOI	NS		FUN	IBLE:	S	
Year	Team	GP	GS	Tot	Solo	Asst	Sk	Yds	QBP	TFL	No	Yds	Lg	TD	PD	FF	FR	Yds	SpT
2006	Cleveland	16	15	79	53	26	11.0	59.5	NA	8	0	0	-	0	0	1	3	0	0
2007	Cleveland	16	16	70	46	24	5.0	34.0	NA	2	0	0	-	0	1	4	0	0	0
2008	Cleveland	16	16	86	61	25	4.0	18.0	NA	2	1	2	2	0	2	1	0	0	0
2009	Cleveland	15	15	74	52	22	6.5	54.0	NA	2	0	0	-	0	1	1	0	0	0
2010	Oakland	16	16	58	46	12	9.0	59.5	NA	3	0	0	-	0	1	1	0	0	0
2011	Oakland	16	16	63	52	11	7.0	54.0	NA	8	1	73	73	0	3	0	0	0	0
2012	Tennessee	16	16	38	18	20	6.0	42.0	9	2	0	0	0	0	0	1	0	0	0
2013	Tennessee	16	1	24	12	12	3.0	25.0	3	1	0	0	0	0	2	0	0	0	2_
NFL T	otals	127	111	492	340	152	51.5	346.0	12	28	2	75	73	0	10	9	3	0	2

#### **Single-Game Highs**


Tackles - 12 at Buffalo (10/11/09) Sacks - 4.0 at San Diego (11/10/11)

Interceptions - 1 (Twice, last vs. Chicago 11/27/11)

Forced Fumbles - 1 (Nine times, last at Buffalo 10/21/12)

Fumble Recoveries - 1 (Three times, last at Baltimore 12/17/06) Passes Defensed - 1 (Eight times, last vs. Chicago 11/27/11) Special Teams Tackles - 2 at Seattle (10/13/13)





### AL WOODS

DEFENSIVE LINEMAN • 6'4" • 307 lbs • COLLEGE: LOUISIANA STATE ACQUIRED: UNRESTRICTED FREE AGENT - 2014 (PIT) NFL EXP. (NFL/TITANS): 5/1 • HOMETOWN: ELTON, LA. GAMES PLAYED/GAMES STARTED: 39/2 (PLAYOFFS: 0/0)



PRO: The Titans targeted unrestricted free agent defensive end Al Woods early in the 2014 offseason to help fulfill the team's commitment to get larger on the defensive front. The 6-foot-4-inch, 307-pounder has the ability to play all three spots on the defensive line, which adds to his value. Woods entered the NFL as a fourth-round selection by the New Orleans Saints. He has also spent time with the Tampa Bay Buccaneers, Seattle Seahawks and most recently the Pittsburgh Steelers, where he appeared in 28 games from 2012-2013.

#### **CAREER HIGHLIGHTS:**

 In 2013, Woods saw action in all 16 games for the first time in his career and notched 20 tackles, two sacks and a pass defensed with the Steelers.

#### **TITANS TIDBITS:**

 Woods likes to fish and hunt deer and owns a farm with about 300 head of cattle and 90 horses in Elton, La.

#### **CAREER TRANSACTIONS:**

- The Jennings, La., native was originally selected by the New Orleans Saints in the fourth round (123rd overall) of the 2010 NFL Draft.
- Released by the Saints on Sept. 4, 2010.
- Signed by the Pittsburgh Steelers to their practice squad on Sept. 8, 2010.
- Signed by the Tampa Bay Buccaneers to their active roster from the Steelers' practice squad on Nov. 3, 2010.
- Released by the Buccaneers on Sept. 3, 2011.
- Claimed by the Seattle Seahawks off waivers on Sept. 4, 2011.
- Released by the Seahawks on Nov. 8, 2011.
- Claimed by the Steelers off waivers on Nov. 9, 2011.
- Signed by the Titans as an unrestricted free agent on March 13, 2014.

#### **SEASON RECAPS:**

**2013 (16/2 - Pittsburgh):** Saw action on the defensive line and on special teams in all 16 games, making two starts. Posted 20 tackles, two sacks and a pass defensed.

- At Cleveland (11/24), recorded the first two sacks of his career. Dropped Brandon Weeden for no loss late in the second quarter. Also sacked Weeden for a six-yard loss late in the fourth quarter.
- At Baltimore (11/28), made his first career start.
- Against Cincinnati (12/15), totaled a career-high five tackles.

**2012 (12/0 - Pittsburgh):** Saw action on the defensive line and on special teams in each of the first 12 games and collected two tackles. Was inactive for the final four contests.

 Against Philadelphia (10/7), recorded his first tackle of the season and first as a Steeler.

2011 (2/0 - Seattle; 0/0, 0/0 - Pittsburgh): Saw action in two games with the Seattle Seahawks and recorded two tackles. Was inactive for six games with Seattle. Was released by the Seahawks on Nov. 8, 2011. Signed to the Pittsburgh Steelers' active roster on Nov. 9, 2011 and was inactive for the remainder of the season and for the team's lone postseason contest.

**2010 (9/0 - Tampa Bay):** Saw action in nine games and totaled 17 tackles and a half sack. Spent the first seven weeks of the season on the Pittsburgh Steelers' practice squad after being released by the New Orleans Saints on Sept. 4, 2010.

#### COLLEGE:

- Appeared in 41 games with 15 starts at Louisiana State and posted 73 tackles, 3.5 sacks and eight tackles for loss.
- As a senior (2009), started all 13 games recording 33 tackles and one sack. Also blocked a field goal that was returned for a touchdown.
- As a junior (2008), played in 10 contests with two starts totaling 11 tackles.
- Was a key contributor as a sophomore on LSU's National Championship squad, appearing in 12 games with one start and recording 22 tackles and two sacks.
- As a freshman (2006), appeared in six games, including the Sugar Bowl, and was credited with seven tackles and a sack.
- Majored in general studies with concentrations in African-American studies, communications studies and sports studies at Louisiana State.

- Attended Elton High School (Elton, La.) and received first-team All-State and All-District honors during his final two seasons.
- Posted 100 tackles as a senior and junior. Also played on the offensive line as a senior.
- Born Al Joseph Woods on March 25, 1987 in Jennings, La.

					A	IL W	<b>00</b> [	)S'	NFL S	STAT	IST	ICS							
REGU	LAR SEASON			TAC	KLES						INT	ERCE	PTIOI	NS		FUN	/BLE	S	
Year	Team	GP	GS	Tot	Solo	Asst	Sk	Yds	QBP	TFL	No	Yds	Lg	TD	PD	FF	FR	Yds	SpT
2010	Tampa Bay	9	0	17	12	5	0.5	2.5	NA	NA	0	0	Ō	0	0	0	0	0	0
2011	SEA/PIT	2	0	2	1	1	0.0	0.0	NA	NA	0	0	0	0	0	0	0	0	0
2012	Pittsburgh	12	0	2	1	1	0.0	0.0	NA	NA	0	0	0	0	0	0	0	0	0
2013	Pittsburgh	16	2	20	15	5	2.0	6.0	NA	NA	0	0	0	0	1	0	0	0	0
NFL T	otals	39	2	41	29	12	2.5	8.5	NA	NA	0	0	0	0	1	0	0	0	0

REGU	LAR SEASON	1		TAC	KLES						INT	ERCE	PTIO	NS		FUN	/IBLE	S		
Year	Team	GP	GS	Tot	Solo	Asst	Sk	Yds	QBP	TFL	No	Yds	Lg	TD	PD	FF	FR	Yds	SpT	_
2011	Pittsburgh	0	0	0	0	0	0.0	0.0	NA	NA	0	0	0	0	0	0	0	0	0	
NFI T	ntals	0	0	0	0	0	0.0	0.0	NΔ	NΔ	0	0	0	0	0	0	0	0	0	

<u>Single-Game Highs</u> Tackles - 5 vs. Cincinnati (12/15/13)

Sacks - 2 at Cleveland (11/24/13) Passes Defensed - 1 vs. Cleveland (12/29/13)





## **WESLEY WOODYARD**

LINEBACKER • 6'0" • 233 lbs • COLLEGE: KENTUCKY ACQUIRED: UNRESTRICTED FREE AGENT (DEN) - 2014 NFL EXP. (NFL/TITANS): 7/1 • HOMETOWN: LaGRANGE, GA. GAMES PLAYED/GAMES STARTED: 87/40 (PLAYOFFS: 6/1)



PRO: The Titans signed Wesley Woodyard during the 2014 unrestricted free agency period, adding veteran leadership to the linebacking corps. Following his career at the University of Kentucky, the 6-foot, 233-pounder went undrafted and signed a free agent contract with the Denver Broncos. Woodyard spent six seasons in Denver and appeared 87 career regular season games, totaling 396 tackles, eight sacks, five interceptions, six forced fumbles and one fumble recovery. He was also a five-time team captain during his tenure with the Broncos.

#### **CAREER HIGHLIGHTS:**

- Represented the only player in the NFL in 2012 and just the 12th player in the last 30 years to record at least 100 tackles, five sacks and three interceptions in a single season. Posted career highs in starts (14), tackles (114), sacks (5.5), interceptions (3), passes defensed (6) and fumble recoveries (1).
- In 2011, started seven games for the Broncos and finished second on the club with 87 tackles to go along with two passes defensed and two forced fumbles.
- In 2008, was the only Bronco to rank among the top eight on the team in both defensive tackles (54 8th) and special-teams stops (11 T1st) while seeing time in all 16 games with six starts as a rookie.

#### **TITANS TIDBITS:**

- Woodyard joined Hall of Fame running back Floyd Little as the only players in Broncos franchise history to serve as a captain in each of their first five years with the club. In 2004, Woodyard also became the first-ever Kentucky freshman to serve as a team captain.
- Woodyard is the co-founder of The 16Ways Foundation which recognizes an emotional need for at-risk youth. The Foundation works on a national level to develop and implement workshops, seminars, camps, and other activities. These events are designed to build self-esteem, promote responsibility for one's own actions and overcoming obstacles, and demonstrate the importance of academics, knowledge of career options, professional development, community involvement, and mental and physical fitness among youth of all socio-economic backgrounds. The Foundation's primary focus is to work with at-risk youth between the ages of 8 and 18 and a secondary focus on adults in employment transition.
- Woodyard was a three-time nominee for the Walter Payton NFL Man of the Year while with the Broncos in 2010-11 and 2013.

#### **CAREER TRANSACTIONS:**

- The LaGrange, Ga., native was originally signed by the Denver Broncos as a rookie free agent on April 28, 2008.
- Signed by the Titans as an unrestricted free agent on March 14, 2014.

#### **SEASON RECAPS:**

**2013 (14/10, 3/0 – Denver):** Was elected a defensive season captain, played 14 games with 10 starts. Earned his third career Broncos' Walter Payton NFL Man of the Year award. Ranked second on the team with 83 tackles and added 1.5 sacks, one interception, three tackles for a loss, eight quarterback hits, four pass breakups and one forced fumble. Played all three playoff contests, finishing with seven tackles.

- Against Baltimore (9/5), finished second on the club with 10 tackles, including half a sack, one tackle for a loss, two quarterback hits and one pass breakup.
- At N.Y. Giants (9/15), finished second with seven tackles and added a pass breakup and a quarterback hit.
- Against Oakland (9/23), tied for the team lead with eight tackles and

added half a sack and a pair of quarterback hits.

- Against Philadelphia (9/29), recorded half a sack and finished third on the team with eight tackles.
- At New England (11/24), set a career high with 15 tackles and forced one fumble
- At Kansas City (12/1), intercepted Alex Smith's pass in the end zone.

**2012** (15/14, 1/1 – Denver): Appeared in 15 regular season games, starting a career-high 14 contests, and led the club with 114 tackles (70 solo), to go along with 5.5 sacks (47.5 yds.), three interceptions (40 yds.), six passes defensed, one forced fumble and one fumble recovery. Added three special teams stops. Became the only player in the NFL in 2012—and just the 12th player in the last 30 years—to record at least 100 tackles, five sacks and three interceptions in a single season. Named to *USA Today's* All-Joe Team and earned the Darrent Williams Good Guy Award from the Denver chapter of the Pro Football Writers of America.

- Against New Orleans (10/28), earned the AFC Defensive Player of the Week Award honors after setting or matching career highs in nearly every defensive category and becoming the first Bronco to post one sack, one interception and one forced fumble in the same game.
- At Cincinnati (11/4), finished with a career-high 14 tackles to lead all players.
- Against Cleveland (12/23), set a career high with 1.5 sacks.
- Against Baltimore (1/12), tied for second on the team with seven tackles in Denver's AFC Divisional Playoff Game.

**2011 (15/7, 2/0 – Denver):** Played in 15 games, starting a then career-high seven contests. Ranked second on the team with 87 tackles to go along with two passes defensed and two forced fumbles. Led the club with 10 special teams tackles for the second consecutive season and the third time in his four years with the team. Added one forced fumble on the kickoff coverage unit. Saw action in both of Denver's postseason games and collected one special teams stop.

- Against Cincinnati (9/18), matched a career-high with 13 tackles (10 solo) and added a pass defensed.
- Against Chicago (12/11), forced a Marion Barber fumble in Denver territory in overtime to prevent a game-winning score and set up Denver's offense for the go-ahead field goal.

**2010 (11/3 – Denver):** Was named a team captain for the third consecutive year. Played 11 games with three starts and totaled 23 tackles, including one sack for 10 yards, in addition to a team-leading 15 special teams stops. Tied for fifth in the NFL with 1.36 special teams tackles per game.

• Against San Diego (1/2), recorded his first career sack for 10 yards in the regular-season finale.

**2009 (16/0 – Denver):** Was named a team captain. Played as a reserve in all 16 games and posted 35 tackles, one interception, two pass breakups and one forced fumble. Tied for fourth on the team with nine special teams tackles.

- At Cincinnati (9/13), made his first career interception.
- Against Pittsburgh (11/9), placed second on the club with seven tackles.
- At Kansas City (12/6), had three special teams tackles.

2008 (16/6 – Denver): Entered the NFL with the Broncos as a college free agent on April 28. Played all 16 games with six starts as a rookie and ranked eighth on the team with 54 tackles while adding one pass breakup and one forced fumble. Tied for the team lead with 11 special-teams

tackles, including eight stops on kickoff coverage that tied for the club best. Was the only Broncos player to rank among the top eight on the team in both defensive tackles and special-teams stops. Tied for fourth in the league in unassisted tackles (36) according to press box totals during a stretch from Weeks 10-14 when he logged the first five starts of his NFL career. Also saw time at safety late in the year.

• At N.Y. Jets (11/30), registered a season-best 13 stops.

#### **COLLEGE:**

- Married to Veronica and the couple has a son, Greyson.
- Earned first-team All-Southeastern Conference honors during each of his final two seasons at the University of Kentucky, where he played 47 career games with 42 starts and led the Wildcats in tackles during each of his last three years.
- Concluded his collegiate career ranked eighth in Wildcats history with 395 tackles (259 solo) while adding 6.5 sacks (48 yds.), two interceptions, 12 pass breakups, seven forced fumbles and seven fumble recoveries.
- As a senior, led the SEC in tackles per game (10.6) and tied for 14th in the nation with 139 total stops.
- Posted 122 tackles as a junior that represented the second-highest total in the SEC and ranked 14th in the nation.
- Garnered honorable mention All-SEC accolades as a sophomore with 100 tackles (75 solo).
- Began his collegiate career as a strong safety before switching to linebacker midway through his freshman season. Earned freshman allconference honors and became the first-ever Kentucky freshman to serve

as a team captain.

· Earned a bachelor's degree in social work from Kentucky.

- Was named the Georgia Class AAA Defensive Player of the Year by the *Atlanta Journal-Constitution* after posting 125 tackles as a senior at LaGrange (Ga.) High School. Helped his team post a 51-3 combined record during his prep career and win two state championships.
- Named the Broncos' nominee for the Walter Payton NFL Man of the Year in 2010-11 and earned the Darrent Williams Good Guy Award from the Denver chapter of the Pro Football Writers of America in 2012.
- Born Wesley Woodyard, Jr. on July 21, 1986, in LaGrange, Ga.

WESLEY WOODYARD'S GAME-BY-GAME  2008 Denver Broncos  L 2010 Denver Broncos														VO	0	DY	AR	D'S	GAI	M	=	Y-	GA	M	E											
008 Dei	nver Bro	ncos																2010 Der	ver Bro	ncos																
)ate	QqQ	W/L	P/S	Tot S	olo Ass	t S	Sk - Yo	ds C	QBP	TFL	Int-	Yds -	TD I	D FF	FR	- Yds S	SpT	Date	Орр		P/S	Tot S	olo As	et 9	Sk -	Yds C	RP	TFL	Int -	Yds -	TD	PD	FF I	FR - \	Yds !	SnT
ept 8	@ Oak	W	n	0				.0	NA	NA	0	0	0	0 0	1 0	) ()	0	Sept 12	@ Jax	L	D	0			.0	0.0	NA	NA	0	0	0	0	0	0	0	()
ept 14	SD	W	n	0	•			.0	NA	NA	0	0	0	0 0	. 0	) ()	0			W	ΙA	U	U	0 0	.0	0.0	INA	INA	U	U	U	U	U	U	U	
	NO	W	p n	0	•			.0	NA	NA	0	٥	0	0 0	-	) 0	0					^	^			0.0	NIA	NIA	0	0	^	٥	^	0	0	
ept 21			۲	-	-						-	0	0	0 0			-	Sept 26	Ind	L	S	0	0	0 0	.0	0.0	NA	NA	0	0	0	0	0	0	0	(
ept 28	@ KC	L	р	0	•			.0	NA	NA	0	0	0	0 (	0	0	0	Oct 3	@ Ten	W	IA															
ct 5	TB	W	р	0	-			.0	NA	NA	0	0	0	0 0	0	0	0	Oct 10	@ Bal	L	S	0	0	0 0	.0	0.0	NA	NA	0	0	0	0	0	0	0	
ct 12	Jax	L	p	0	0	0 0	).0 0	.0	NA	NA	0	0	0	0 0	0	0	0	Oct 17	NYJ	L	IA															
ct 20	@ NE	L	р	0	0	0 0	0.0	.0	NA	NA	0	0	0	0 0	0	0 (	0	Oct 24	Oak	L	IA															
lov 2	Mia	L	p	0	0	0 0	0.0	.0	NA	NA	0	0	0	0 0	0	0 (	0	Oct 31	@ SF	L	IA															
lov 6	@ Cle	W	S	10	9	1 0	0.0	.0	NA	NA	0	0	0	0 0	0	0	0	Nov 14	KC	W	S	0	0	0 0	.0	0.0	NA	NA	0	٥	٥	0	Λ	Λ	0	
lov 16	@ Atl	W	S	11	-			.0	NA	NA	0	0	n	0 0	1 0	) ()	0	Nov 22	@ SD	1	D	6	4		.0	0.0	NA	NA	0	٥	٥	٥	٥	0	0	
lov 23	Oak	Ë	S		7			.0	NA	NA	0	n	n	0 0		) 0	0	Nov 28		-	-	0							-	0	٥	٥	0	0	0	
			S	-							-	0	0	0 0		) 0	-		StL	L	р	0			.0	0.0	NA	NA	0	0	0	0	0	0	•	
lov 30	@ NYJ			13				.0	NA	NA	0	0	0	0 1			0	Dec 5	@ KC	L	р	1			.0	0.0	NA	NA	0	0	0	0	0	0	0	
ec 7	KC	W	S	8	•			.0	NA	NA	0	0	0	1 (	0	0	0	Dec 12	@ Ari	L	р	1	1	0 0	.0	0.0	NA	NA	0	0	0	0	0	0	0	
ec 14	@ Car	L	S	2	_	0 0		.0	NA	NA	0	0	0	0 0	0		0	Dec 19	@ Oak	L	р	1	1	0 0	.0	0.0	NA	NA	0	0	0	0	0	0	0	
ec 21	Buf	L	p	2	2	0 0	0.0	.0	NA	NA	0	0	0	0 0	0	0	0	Dec 26	Hou	W	S	9	8	1 0	.0	0.0	NA	NA	0	0	0	0	0	0	0	
ec 28	@ SD	L	р	0	0	0 0	0.0	.0	NA	NA	0	0	0	0 0	0	0	0	Jan 2	SD	L	S	5	5	0 1	.0	10.0	NA	NA	0	0	0	0	0	0	0	
otals		8-8	16/6	54	47	7 0	0.0	.0	NA	NA	0	0	0	1 1	0	0	0	Totals		4-12	11/3	23	20	3 1	۰ 0.	10.0	NA	NA	0	0	0	0	0	0	0	
ate	Opp @ Cin	W/L W	P/S n		olo Ass		Sk - Yo		_		Int-					- Yds S		Date	Opp	W/L	P/S	Tot S	olo As		Sk -	Yds C	(BP	TFL	Int-	Yds -	TD					•
ept 13	@ CIII	VV	p																0 1																	
ept 20		14/		2	1			.0	NA	NA	1	0	0	1 (		0	0	Sept 12		L	S	6	5		.0	0.0	NA	NA	0	0	0	0	0	0	0	
	Cle	W	p	1	1	0 0	0.0	.0	NA	NA	0	0	0	0 0	0	0	0	Sept 18	Cin	L W	S	13	10	3 0	.0	0.0	NA	NA	0	0	0	1	0	0	0	
Sept 27	Oak	W	p p	1 2	1	0 0	).0 0 ).0 0	.0	NA NA	NA NA	0	0 0 0	0 0		0	0 0	0		Cin @ Ten	W L	S S	-	10	3 0					•	0 0 0	•	0 1 0	0 0 0	•	•	
			٢	1	1	0 0	).0 0 ).0 0	.0	NA	NA	-	0 0 0	0	0 0	0	0	0	Sept 18	Cin		S	13	10	3 0	.0	0.0	NA	NA	0	0 0 0	•	0 1 0 0	0 0 0	•	0	
oct 4	Oak	W	p	1 2	1 0 2	0 0	).0 0 ).0 0 ).0 0	.0	NA NA	NA NA	0	0 0 0 0	0	0 0	0	0 0	0	Sept 18 Sept 25	Cin @ Ten		S S	13 9	10	3 0 3 0 2 0	.0	0.0	NA NA	NA NA	0	0 0 0 0	•	0 1 0 0 0	0 0 0 0	•	0	
ct 4 oct 11	Oak Dal	W	p p	1 2 3	1 0 2	0 0 0 0 0 0	0.0 0 0.0 0 0.0 0	.0 .0 .0	NA NA NA	NA NA NA	0	0 0 0 0 0	0	0 0	0	0 0 0	0 0	Sept 18 Sept 25 Oct 2	Cin @ Ten @ GB		S S S	13 9	10 6 4	3 0 3 0 2 0 1 0	.0	0.0 0.0 0.0	NA NA NA	NA NA NA	0 0	0 0 0 0 0	•	0 1 0 0 0	0 0 0 0 0	•	0 0	
oct 4 lot 11 lot 19	Oak Dal NE	W W W	p p p	1 2 3	1 0 2	0 0 0 0 0 0 0 0	0.0 0 0.0 0 0.0 0 0.0 0	.0 .0 .0	NA NA NA NA	NA NA NA	0 0	0 0 0 0 0 0	0	0 0	0	0 0 0 0 0	0 0 0 0	Sept 18 Sept 25 Oct 2 Oct 9 Oct 23	Cin @ Ten @ GB SD @ Mia	L L W	S S P S	13 9 6 7 4	10 6 4 6 3	3 0 3 0 2 0 1 0 1 0	.0 .0 .0 .0	0.0 0.0 0.0 0.0 0.0	NA NA NA NA	NA NA NA NA	0 0 0 0	0 0 0 0 0	•	0 1 0 0 0 0	0 0 0 0 0	•	0 0 0 0	
ct 4 ct 11 ct 19 ov 1	Oak Dal NE @ SD @ Bal	W W W	p p p	1 2 3 5 1	1 0 2 3 1	0 0 0 0 0 0 0 0 0 0	0.0 0 0.0 0 0.0 0 0.0 0 0.0 0	.0 .0 .0 .0	NA NA NA NA NA	NA NA NA NA NA	0 0 0 0	0 0 0 0 0 0	0	0 0 0 0 0 0 0 1 1 0	0	0 0 0 0 0 0 0 0 0 0 0	0 0 0 0 0	Sept 18 Sept 25 Oct 2 Oct 9 Oct 23 Oct 30	Cin @ Ten @ GB SD @ Mia Det	L L W L	S S P S	13 9 6 7 4 8	10 6 4 6 3 5	3 0 3 0 2 0 1 0 1 0 3 0	.0 .0 .0 .0	0.0 0.0 0.0 0.0 0.0 0.0	NA NA NA NA NA	NA NA NA NA NA	0 0 0 0 0	0 0 0 0 0	0 0 0 0 0	1 0 0 0 0	0 0 0 0 0	•	0 0 0 0 0	
ot 4 let 11 let 19 lov 1 lov 9	Oak Dal NE @ SD @ Bal Pit	W W W L L	p p p p p	1 2 3 5 1 2 7	1 0 2 3 1 1 6	0 0 0 0 0 0 0 0 0 0 0 0	0.0 0 0.0 0 0.0 0 0.0 0 0.0 0 0.0 0	.0 .0 .0 .0 .0	NA NA NA NA NA NA	NA NA NA NA NA NA	0 0 0 0 0	0 0 0 0 0 0 0	0	0 0	0	0 0 0 0 0 0 0 0 0 0 0 0 0	0 0 0 0 0 0	Sept 18 Sept 25 Oct 2 Oct 9 Oct 23 Oct 30 Nov 6	Cin @ Ten @ GB SD @ Mia Det @ Oak	L L W L	S S S P S S	13 9 6 7 4	10 6 4 6 3	3 0 3 0 2 0 1 0 1 0 3 0	.0 .0 .0 .0	0.0 0.0 0.0 0.0 0.0	NA NA NA NA	NA NA NA NA	0 0 0 0	0 0 0 0 0 0	•	1 0 0 0	0 0 0 0 0 0	•	0 0 0 0	
ct 4 ct 11 ct 19 ov 1 ov 9 ov 15	Oak Dal NE @ SD @ Bal Pit @ Was	W W W L L	P P P P P	1 2 3 5 1 2 7 3	1 0 2 3 1 1 6 3	0 0 0 0 0 0 0 0 0 0 0 0	0.0 0 0.0 0 0.0 0 0.0 0 0.0 0 0.0 0 0.0 0	.0 .0 .0 .0 .0	NA NA NA NA NA NA	NA NA NA NA NA NA NA	0 0 0 0 0 0	0 0 0 0 0 0 0 0	0 0 0 0 0 0	0 0 0 0 0 0 0 0 0 0 0 0 0 0 0 0 0 0 0	0		0 0 0 0 0 0	Sept 18 Sept 25 Oct 2 Oct 9 Oct 23 Oct 30 Nov 6 Nov 13	Cin @ Ten @ GB SD @ Mia Det @ Oak @ KC	L L W L W	S S S P S P IA	13 9 6 7 4 8	10 6 4 6 3 5 2	3 0 3 0 2 0 1 0 1 0 3 0 1 0	.0 .0 .0 .0 .0	0.0 0.0 0.0 0.0 0.0 0.0 0.0	NA NA NA NA NA NA	NA NA NA NA NA NA	0 0 0 0 0	0 0 0 0 0 0	0 0 0 0 0	1 0 0 0 0	0 0 0 0 0	•	0 0 0 0 0 0	
ct 4 ct 11 ct 19 ov 1 ov 9 ov 15 ov 22	Oak Dal NE @ SD @ Bal Pit @ Was SD	W W W L L	P P P P P P	1 2 3 5 1 2 7	1 0 2 3 1 1 6 3 0	0 0 0 0 0 0 0 0 0 0 0 0 0 0	0.0 0 0.0 0 0.0 0 0.0 0 0.0 0 0.0 0 0.0 0	.0 .0 .0 .0 .0 .0	NA NA NA NA NA NA NA	NA NA NA NA NA NA NA NA	0 0 0 0 0 0	0 0 0 0 0 0 0 0	0	0 0 0 0 0 0 0 0 0 0 0 0 0 0 0 0 0 0 0	0		0 0 0 0 0 0 0	Sept 18 Sept 25 Oct 2 Oct 9 Oct 23 Oct 30 Nov 6 Nov 13 Nov 17	Cin @ Ten @ GB SD @ Mia Det @ Oak @ KC NYJ	L L W L W W	S S P S P IA P	13 9 6 7 4 8	10 6 4 6 3 5 2	3 0 3 0 2 0 1 0 1 0 3 0 1 0	.0 .0 .0 .0 .0 .0	0.0 0.0 0.0 0.0 0.0 0.0 0.0 0.0	NA NA NA NA NA NA	NA NA NA NA NA NA NA	0 0 0 0 0	0 0 0 0 0 0 0 0	0 0 0 0 0	1 0 0 0 0	0 0 0 0 0	•	0 0 0 0 0 0	
ct 4 ct 11 ct 19 ov 1 ov 9 ov 15 ov 22 ov 26	Oak Dal NE @ SD @ Bal Pit @ Was SD NYG	W W W L L L	P P P P P P	1 2 3 5 1 2 7 3	1 0 2 3 1 1 6 3 0	0 0 0 0 0 0 0 0 0 0 0 0 0 0 0 0	0.0 0 0.0 0 0.0 0 0.0 0 0.0 0 0.0 0 0.0 0 0.0 0	.0 .0 .0 .0 .0 .0 .0	NA NA NA NA NA NA NA NA	NA NA NA NA NA NA NA NA	0 0 0 0 0 0 0	0 0 0 0 0 0 0 0 0 0	0 0 0 0 0 0 0	0 0 0 0 0 0 0 0 0 0 0 0 0 0 0 0 0 0 0	0		0 0 0 0 0 0 0	Sept 18 Sept 25 Oct 2 Oct 9 Oct 23 Oct 30 Nov 6 Nov 13 Nov 17 Nov 27	Cin @ Ten @ GB SD @ Mia Det @ Oak @ KC NYJ @ SD	L L W L W W W	S S P S P IA P P	13 9 6 7 4 8	10 6 4 6 3 5 2	3 0 3 0 2 0 1 0 1 0 3 0 1 0 2 0 4 0	1.0 1.0 1.0 1.0 1.0 1.0 1.0	0.0 0.0 0.0 0.0 0.0 0.0 0.0 0.0	NA NA NA NA NA NA	NA NA NA NA NA NA NA	0 0 0 0 0	0 0 0 0 0 0 0	0 0 0 0 0	1 0 0 0 0	0 0 0 0 0	•	0 0 0 0 0 0	
oct 4 lect 11 lect 19 lov 1 lov 9 lov 15 lov 22 lov 26 lec 6	Oak Dal NE @ SD @ Bal Pit @ Was SD NYG @ KC	W W W L L L W	P P P P P P P	1 2 3 5 1 2 7 3 0 1	1 0 2 3 1 1 6 3 0	0 0 0 0 0 0 0 0 0 0 0 0 0 0 0 0	0.0 0 0.0 0 0.0 0 0.0 0 0.0 0 0.0 0 0.0 0 0.0 0 0.0 0	.0 .0 .0 .0 .0 .0 .0	NA NA NA NA NA NA NA NA NA	NA NA NA NA NA NA NA NA NA	0 0 0 0 0 0 0	0 0 0 0 0 0 0 0 0 0 0 0 0 0 0 0 0 0 0 0	0 0 0 0 0 0	0 0 0 0 0 0 0 0 0 0 0 0 0 0 0 0 0 0 0	0		0 0 0 0 0 0 0 0	Sept 18 Sept 25 Oct 2 Oct 9 Oct 23 Oct 30 Nov 6 Nov 13 Nov 17 Nov 27 Dec 4	Cin @ Ten @ GB SD @ Mia Det @ Oak @ KC NYJ @ SD @ Min	L L W L W W W	S S P S P IA P	13 9 6 7 4 8 3	10 6 4 6 3 5 2	3 0 3 0 2 0 1 0 1 0 3 0 1 0 2 0 4 0 2 0	1.0 1.0 1.0 1.0 1.0 1.0 1.0	0.0 0.0 0.0 0.0 0.0 0.0 0.0 0.0 0.0	NA NA NA NA NA NA NA	NA NA NA NA NA NA NA	0 0 0 0 0	0 0 0 0 0 0 0	0 0 0 0 0	1 0 0 0 0	0 0 0 0 0	•	0 0 0 0 0 0 0	
oct 4 lect 11 lect 19 lov 1 lov 9 lov 15 lov 22 lov 26 lec 6	Oak Dal NE @ SD @ Bal Pit @ Was SD NYG @ KC @ Ind	W W W L L L	P P P P P P	1 2 3 5 1 2 7 3 0 1 1 3	1 0 2 3 1 1 6 3 0 1	0 0 0 0 0 0 0 0 0 0 0 0 0 0 0 0	0.0 0 0.0 0 0.0 0 0.0 0 0.0 0 0.0 0 0.0 0 0.0 0 0.0 0	.0 .0 .0 .0 .0 .0 .0	NA NA NA NA NA NA NA NA NA	NA NA NA NA NA NA NA NA	0 0 0 0 0 0 0 0	0 0 0 0 0 0 0 0 0	0 0 0 0 0 0 0	0 0 0 0 0 0 0 0 0 0 0 0 0 0 0 0 0 0 0	0		0 0 0 0 0 0 0	Sept 18 Sept 25 Oct 2 Oct 9 Oct 23 Oct 30 Nov 6 Nov 13 Nov 17 Nov 27	Cin @ Ten @ GB SD @ Mia Det @ Oak @ KC NYJ @ SD	L L W L W W W	S S P S P IA P P	13 9 6 7 4 8	10 6 4 6 3 5 2	3 0 3 0 2 0 1 0 1 0 3 0 1 0 2 0 4 0 2 0	1.0 1.0 1.0 1.0 1.0 1.0 1.0	0.0 0.0 0.0 0.0 0.0 0.0 0.0 0.0	NA NA NA NA NA NA	NA NA NA NA NA NA NA	0 0 0 0 0	0 0 0 0 0 0 0	0 0 0 0 0	1 0 0 0 0	0 0 0 0 0	•	0 0 0 0 0 0	
oct 4 lct 11 lct 19 lov 1 lov 9 lov 15 lov 22 lov 26 lec 6 lec 13	Oak Dal NE @ SD @ Bal Pit @ Was SD NYG @ KC	W W W L L L W W L	P P P P P P P	1 2 3 5 1 2 7 3 0 1	1 0 2 3 1 1 6 3 0		0.0 0 0.0 0 0.0 0 0.0 0 0.0 0 0.0 0 0.0 0 0.0 0 0.0 0	.0 .0 .0 .0 .0 .0 .0	NA NA NA NA NA NA NA NA NA	NA NA NA NA NA NA NA NA NA	0 0 0 0 0 0 0	0 0 0 0 0 0 0 0 0	0 0 0 0 0 0 0	0 0 0 0 0 0 0 0 0 0 0 0 0 0 0 0 0 0 0			0 0 0 0 0 0 0 0	Sept 18 Sept 25 Oct 2 Oct 9 Oct 23 Oct 30 Nov 6 Nov 13 Nov 17 Nov 27 Dec 4	Cin @ Ten @ GB SD @ Mia Det @ Oak @ KC NYJ @ SD @ Min	L L W L W W W	S S S P S S P IA P P P	13 9 6 7 4 8 3	10 6 4 6 3 5 2 5 3 2 2	3 0 3 0 2 0 1 0 1 0 3 0 1 0 2 0 4 0 2 0	1.0 1.0 1.0 1.0 1.0 1.0 1.0	0.0 0.0 0.0 0.0 0.0 0.0 0.0 0.0 0.0	NA NA NA NA NA NA NA	NA NA NA NA NA NA NA	0 0 0 0 0 0 0 0 0 0 0	0 0 0 0 0 0 0 0 0 0 0 0 0	0 0 0 0 0	1 0 0 0 0	0 0 0 0 0	•	0 0 0 0 0 0 0	
loct 4 loct 11 loct 19 lov 1 lov 9 lov 15 lov 22 lov 26 lec 6 lec 13 lec 20	Oak Dal NE @ SD @ Bal Pit @ Was SD NYG @ KC @ Ind	W W W L L L W	P P P P P P P P	1 2 3 5 1 2 7 3 0 1 1 3	1 0 2 3 1 1 6 3 0 1 1 1 1	00 00 00 00 00 00 00 00 00 00 00 00 00	0.0 0 0.0 0 0.	.0 .0 .0 .0 .0 .0 .0 .0	NA NA NA NA NA NA NA NA NA	NA NA NA NA NA NA NA NA NA NA	0 0 0 0 0 0 0 0	0 0 0 0 0 0 0 0 0	0 0 0 0 0 0 0	0 0 0 0 0 0 0 0 0 0 0 0 0 0 0 0 0 0 0			0 0 0 0 0 0 0 0 0	Sept 18 Sept 25 Oct 2 Oct 9 Oct 23 Oct 30 Nov 6 Nov 13 Nov 17 Nov 27 Dec 4 Dec 11	Cin @ Ten @ GB SD @ Mia Det @ Oak @ KC NYJ @ SD @ Min Chi	L L W L W W W	S S S P S S P IA P P P	13 9 6 7 4 8 3 7 7 4 2	10 6 4 6 3 5 2 5 3 2 2	3 0 3 0 2 0 1 0 1 0 1 0 2 0 4 0 2 0 0 0 3 0	1.0 1.0 1.0 1.0 1.0 1.0 1.0 1.0	0.0 0.0 0.0 0.0 0.0 0.0 0.0 0.0 0.0 0.0	NA NA NA NA NA NA NA NA	NA NA NA NA NA NA NA NA	0 0 0 0 0 0 0 0 0	0 0 0 0 0 0 0 0 0 0 0 0 0	0 0 0 0 0	1 0 0 0 0	0 0 0 0 0	•	0 0 0 0 0 0 0 0	
Oct 4 Oct 11 Oct 19 Iov 19 Iov 15 Iov 22 Iov 26 Occ 6 Occ 13 Occ 20 Occ 27	Oak Dal NE @ SD @ Bal Pit @ Was SD NYG @ KC @ Ind Oak	W W W L L L W W L	P P P P P P P P P	1 2 3 5 1 2 7 3 0 1 1 3 2	1 0 2 3 1 1 6 3 0 1 1 1 1 2	0 0 0 0 0 0 0 0 0 0 0 0 0 0 0 0 0 0 0	0.0 0 0.0 0 0.	0.0 0.0 0.0 0.0 0.0 0.0 0.0 0.0	NA NA NA NA NA NA NA NA NA	NA NA NA NA NA NA NA NA NA NA	0 0 0 0 0 0 0 0 0	0 0 0 0 0 0 0 0 0	0 0 0 0 0 0 0 0 0 0 0	0 0 0 0 0 0 0 0 0 0 0 0 0 0 0 0 0 0 0			0 0 0 0 0 0 0 0 0	Sept 18 Sept 25 Oct 2 Oct 9 Oct 23 Oct 30 Nov 6 Nov 13 Nov 17 Nov 27 Dec 4 Dec 11 Dec 18 Dec 24	Cin @ Ten @ GB SD @ Mia Det @ Oak @ KC NYJ @ SD @ Min Chi NE @ Buf	L L W L W W W	S S S P S S P IA P P P S	13 9 6 7 4 8 3 7 7 4 2 8	10 6 4 6 3 5 2 5 2 5 2 2 5 2	3 0 3 0 2 0 1 0 1 0 3 0 1 0 2 0 4 0 2 0 0 0 0 3 0	0.0 0.0 0.0 0.0 0.0 0.0 0.0	0.0 0.0 0.0 0.0 0.0 0.0 0.0 0.0 0.0 0.0	NA NA NA NA NA NA NA NA	NA NA NA NA NA NA NA NA NA	0 0 0 0 0 0 0		0 0 0 0 0 0 0 0	1 0 0 0 0	0 0 0 0 0 0 0 0 0	0 0 0 0 0 0 0 0	0 0 0 0 0 0 0 0	
Sept 27 Det 4 Det 11 Det 19 Iov 19 Iov 15 Iov 22 Iov 26 Dec 6 Dec 13 Dec 20 Dec 27 an 3 Totals	Oak Dal NE @ SD @ Bal Pit @ Was SD NYG @ KC @ Ind Oak @ Phi	W W W L L L W W L L	P P P P P P P P P P P P P P P P P P P	1 2 3 5 1 2 7 3 0 1 1 3 2 0 2	1 0 2 3 1 1 1 6 3 0 1 1 1 1 2	00 00 00 00 00 00 00 00 00 00 00 00 00	0.0 0 0.0 0 0.	.0 .0 .0 .0 .0 .0 .0 .0 .0 .0	NA NA NA NA NA NA NA NA NA NA	NA NA NA NA NA NA NA NA NA NA	0 0 0 0 0 0 0 0 0	0 0 0 0 0 0 0 0 0 0	0 0 0 0 0 0 0 0 0 0 0	0 0 0 0 0 0 0 0 0 0 0 0 0 0 0 0 0 0 0			0 0 0 0 0 0 0 0 0 0	Sept 18 Sept 25 Oct 2 Oct 9 Oct 23 Oct 30 Nov 6 Nov 13 Nov 17 Nov 27 Dec 4 Dec 11 Dec 18 Dec 24 Jan 1	Cin @ Ten @ GB SD @ Mia Det @ Oak @ KC NYJ @ SD @ Min Chi NE		SSSPSSPAPPPSP	13 9 6 7 4 8 3 7 7 4 2 8 3 0	10 6 4 6 3 5 2 5 3 2 2 5 2 0	3 0 3 0 2 0 1 0 1 0 3 0 1 0 2 0 4 0 2 0 0 0 0 0 0 0	.00 .00 .00 .00 .00 .00 .00 .00	0.0 0.0 0.0 0.0 0.0 0.0 0.0 0.0 0.0 0.0	NA NA NA NA NA NA NA NA NA	NA NA NA NA NA NA NA NA NA NA NA	0 0 0 0 0 0 0 0	0 0 0 0 0 0 0 0 0	0 0 0 0 0 0 0 0 0	1 0 0 0 0 0 0 0 0 0 0	0 0 0 0 0 0 0 0 0 0	0 0 0 0 0 0 0 0	0 0 0 0 0 0 0 0	
oct 4 Oct 11 Oct 19 Iov 1 Iov 9 Iov 25 Iov 26 Ioc 6 Ioc 13 Ioc 20 Ioc 27 Ioc 37	Oak Dal NE @ SD @ Bal Pit @ Was SD NYG @ KC @ Ind Oak @ Phi	W W W L L L W W L L	P P P P P P P P P P P P P P P P P P P	1 2 3 5 1 2 7 3 0 1 1 3 2 0 2	1 0 2 3 1 1 6 3 0 1 1 1 1 2	00 00 00 00 00 00 00 00 00 00 00 00 00	0.0 0 0.0 0 0.	0.0 0.0 0.0 0.0 0.0 0.0 0.0 0.0 0.0 0.0	NA NA NA NA NA NA NA NA NA NA NA	NA NA NA NA NA NA NA NA NA NA NA	0 0 0 0 0 0 0 0 0 0 0	0 0 0 0 0 0 0 0 0 0	0 0 0 0 0 0 0 0 0 0 0 0	0 CC 0 C			0 0 0 0 0 0 0 0 0 0	Sept 18 Sept 25 Oct 2 Oct 9 Oct 23 Oct 30 Nov 6 Nov 13 Nov 17 Nov 27 Dec 4 Dec 11 Dec 18 Dec 24 Jan 1 Totals	Cin @ Ten @ GB SD @ Mia Det @ Oak @ KC NYJ @ SD @ Min Chi NE @ Buf		SSS PSS PA PPPSP	13 9 6 7 4 8 3 7 7 4 2 8 3	10 6 4 6 3 5 2 5 3 2 2 5 2	3 0 3 0 2 0 1 0 1 0 3 0 1 0 2 0 4 0 2 0 0 0 0 0 0 0	0.0 0.0 0.0 0.0 0.0 0.0 0.0 0.0 0.0	0.0 0.0 0.0 0.0 0.0 0.0 0.0 0.0 0.0 0.0	NA NA NA NA NA NA NA NA NA NA	NA NA NA NA NA NA NA NA NA NA	0 0 0 0 0 0 0 0		0 0 0 0 0 0 0 0 0	1 0 0 0 0 0 0 0 0	0 0 0 0 0 0 0 0 0	0 0 0 0 0 0 0 0 0	0 0 0 0 0 0 0 0 0	
oct 4 Oct 11 Oct 19 Iov 1 Iov 9 Iov 25 Iov 26 Ioc 6 Ioc 13 Ioc 20 Ioc 27 Ioc 37	Oak Dal NE @ SD @ Bal Pit @ Was SD NYG @ KC @ Ind Oak @ Phi	W W W L L L W W L L	P P P P P P P P P P P P P P P P P P P	1 2 3 5 1 2 7 3 0 1 1 3 2 0 2	1 0 2 3 1 1 6 3 0 1 1 1 1 2	00 00 00 00 00 00 00 00 00 00 00 00 00	0.0 0 0.0 0 0.	0.0 0.0 0.0 0.0 0.0 0.0 0.0 0.0 0.0 0.0	NA NA NA NA NA NA NA NA NA NA NA	NA NA NA NA NA NA NA NA NA NA NA	0 0 0 0 0 0 0 0 0 0 0	0 0 0 0 0 0 0 0 0 0	0 0 0 0 0 0 0 0 0 0 0 0	0 CC 0 C			0 0 0 0 0 0 0 0 0 0	Sept 18 Sept 25 Oct 2 Oct 9 Oct 23 Oct 30 Nov 6 Nov 13 Nov 17 Nov 27 Dec 4 Dec 11 Dec 18 Dec 24 Jan 1 Totals Playoffs	Cin @ Ten @ GB SD @ Mia Det @ Oak @ KC NYJ @ SD @ Min Chi NE @ Buf KC	L L W W W W W W L L L	S S S P S S P IA P P P P P S S P P P P P P P P P P P P	13 9 6 7 4 8 3 7 7 4 2 8 3 0 87	10 6 4 6 3 5 2 5 3 2 2 5 2 6 0	3 0 0 0 2 0 0 1 1 0 0 0 0 0 0 0 0 0 0 0 0	0.0 0.0 0.0 0.0 0.0 0.0 0.0 0.0	0.0 0.0 0.0 0.0 0.0 0.0 0.0 0.0	NA NA NA NA NA NA NA NA NA NA NA	NA NA NA NA NA NA NA NA NA NA NA NA	0 0 0 0 0 0 0 0	0	0 0 0 0 0 0 0 0 0 0 0 0 0	1 0 0 0 0 0 0 0 0 0 0 0 0 0 0 0 0 0 0 0	0 0 0 0 0 0 0 0 0 0 0 0 0 0 0 0	0 0 0 0 0 0 0 0 0 0	0 0 0 0 0 0 0 0 0 0 0	
Oct 4 Oct 11 Oct 19 Iov 1 Iov 9 Iov 25 Iov 26 Occ 6 Occ 13 Occ 20 Occ 27 an 3	Oak Dal NE @ SD @ Bal Pit @ Was SD NYG @ KC @ Ind Oak @ Phi	W W W L L L W W L L	P P P P P P P P P P P P P P P P P P P	1 2 3 5 1 2 7 3 0 1 1 3 2 0 2	1 0 2 3 1 1 6 3 0 1 1 1 1 2	00 00 00 00 00 00 00 00 00 00 00 00 00	0.0 0 0.0 0 0.	0.0 0.0 0.0 0.0 0.0 0.0 0.0 0.0 0.0 0.0	NA NA NA NA NA NA NA NA NA NA NA	NA NA NA NA NA NA NA NA NA NA NA	0 0 0 0 0 0 0 0 0 0 0	0 0 0 0 0 0 0 0 0 0	0 0 0 0 0 0 0 0 0 0 0 0	0 CC 0 C			0 0 0 0 0 0 0 0 0 0	Sept 18 Sept 25 Oct 2 Oct 2 Oct 23 Oct 30 Nov 6 Nov 13 Nov 17 Nov 27 Dec 4 Dec 11 Dec 18 Dec 24 Jan 1 Totals Playoffs Jan 8	Cin @ Ten @ GB SD @ Mia Det @ Oak @ KC NYJ @ SD @ Min Chi NE @ Buf KC	L L W W W W W W L L L	S S S P S S S P IA P P P P S S P P T 15/7	13 9 6 7 4 8 3 7 7 4 2 8 3 0 87	100 66 4 66 3 5 5 2 2 5 5 2 2 0 60 60 2	3 0 0 0 0 0 3 0 0 0 0 0 0 0 0 0 0 0 0 0	0.0 0.0 0.0 0.0 0.0 0.0 0.0 0.0	0.0 0.0 0.0 0.0 0.0 0.0 0.0 0.0	NA NA NA NA NA NA NA NA NA NA NA NA	NA NA NA NA NA NA NA NA NA NA NA NA	0 0 0 0 0 0 0 0 0 0 0 0 0	0	0 0 0 0 0 0 0 0 0 0 0 0 0 0 0 0 0 0 0	1 0 0 0 0 0 0 0 0 0 0 0 0 0 0 0 0 0 0 0	0 0 0 0 0 0 0 0 0 0 0 0 0 0 0 0 0 0 0	0 0 0 0 0 0 0 0 0 0 0 0 0 0 0 0 0 0 0	0 0 0 0 0 0 0 0 0 0 0 0 0 0 0 0 0 0 0	
oct 4 Oct 11 Oct 19 Iov 1 Iov 9 Iov 25 Iov 26 Ioc 6 Ioc 13 Ioc 20 Ioc 27 Ioc 37	Oak Dal NE @ SD @ Bal Pit @ Was SD NYG @ KC @ Ind Oak @ Phi	W W W L L L W W L L	P P P P P P P P P P P P P P P P P P P	1 2 3 5 1 2 7 3 0 1 1 3 2 0 2	1 0 2 3 1 1 6 3 0 1 1 1 1 2	00 00 00 00 00 00 00 00 00 00 00 00 00	0.0 0 0.0 0 0.	0.0 0.0 0.0 0.0 0.0 0.0 0.0 0.0 0.0 0.0	NA NA NA NA NA NA NA NA NA NA NA	NA NA NA NA NA NA NA NA NA NA NA	0 0 0 0 0 0 0 0 0 0 0	0 0 0 0 0 0 0 0 0 0	0 0 0 0 0 0 0 0 0 0 0 0	0 CC 0 C			0 0 0 0 0 0 0 0 0 0	Sept 18 Sept 25 Oct 2 Oct 9 Oct 23 Oct 30 Nov 6 Nov 13 Nov 17 Nov 27 Dec 4 Dec 11 Dec 18 Dec 24 Jan 1 Totals Playoffs	Cin @ Ten @ GB SD @ Mia Det @ Oak @ KC NYJ @ SD @ Min Chi NE @ Buf KC	L L W W W W W W L L L	S S S P S S S P IA P P P P S S P P T 15/7	13 9 6 7 4 8 3 7 7 4 2 8 3 0 87	10 6 4 6 3 5 2 5 2 5 2 0 0 0	3 0 0 0 0 0 0 0 0 0 0 0 0 0 0 0 0 0 0 0	0.0 0.0 0.0 0.0 0.0 0.0 0.0 0.0	0.0 0.0 0.0 0.0 0.0 0.0 0.0 0.0	NA NA NA NA NA NA NA NA NA NA NA	NA NA NA NA NA NA NA NA NA NA NA NA	0 0 0 0 0 0 0 0	0	0 0 0 0 0 0 0 0 0 0 0 0 0	1 0 0 0 0 0 0 0 0 0 0 0 0 0 0 0 0 0 0 0	0 0 0 0 0 0 0 0 0 0 0 0 0 0 0 0	0 0 0 0 0 0 0 0 0 0	0 0 0 0 0 0 0 0 0 0 0	

| _  | _   | _  | _   |  
   
   
   
   |  | _   | 1077   |  |  
   | 7  |  |   | •   | 7   
  | 7.   |  | -10   |  | VIII -  
   |  | 7.0   |  | 7  |  
   |     |      |  |
|--|---|--|---
--
--
--
--
--|--|---|--|--
--	--	--	---
---	--	---	--
---	--	--	--
--			
   
   
   
   |  | 1   | WE   | SL   | 13   
   | Ά  | W  | )(  | )L  | ŊΥ  
  | A  | R  | D'S   | GAI  | ME-   
   | B  | <b>'-</b> G   | A  | M  | E (  
   | CO  | MI   | Ь  |
| ver Bror                                   | ncos  |  |   |  
   
   
   
   |  |   |  |  |  
   |  |  |   |   |   
  |  |  |   | Dec 8  | Ten   
   | W  | р   | 2  | 1  | 1  
   | 0.0 | 0.0  | N  |
| Opp  | W/L   | P/S  | Tot S   | olo A  
   
   
   
   | sst  | Sk  | - Yds  | QBP  | TFL  
   | Int-   | Yds ·  | -TD   | PD  | FF  
  | FR-  | Yds  | SpT   | Dec 12   | SD  
   | L  | р   | 3  | 3  | 0  
   | 0.0 | 0.0  | N  |
| Pit  | W   | S  | 12  | 12   
   
   
   
   | 0  | 1.0   | 5.0  | NA   | NA   
   | 0  | 0  | 0   | 0   | 0   
  | 0  | 0  | 0   | Dec 22   | @ Hou   
   | W  | p   | 1  | 1  | 0  
   | 0.0 | 0.0  | N  |
| @ Atl                                      | L   | S  | 6   | 5  
   
   
   
   | 1  | 0.0   | 0.0  | NA   | NA   
   | 0  | 0  | 0   | 0   | 0   
  | 0  | 0  | 0   | Dec 29   | @Oak  
   | W  | p   | 1  | 1  | 0  
   | 0.0 | 0.0  | N  |
| Hou  | L   | p  | 1   | 1  
   
   
   
   | 0  | 0.0   | 0.0  | NA   | NA   
   | 1  | 7  | 0   | 1   | 0   
  | 0  | 0  | 0   | Totals   |   
   | 13-3   | 14/10   | 83   | 47   | 36   
   | 1.5 | 11.0 | N.   |
| Oak  | W   | S  | 6   | 1  
   
   
   
   | 5  | 0.5   | 1.0  | NA   | NA   
   | 0  | 0  | 0   | 0   | 0   
  | 0  | 0  | 0   | Playoffs   |   
   |  |   |  |  |  
   |     |      |  |
| @ NE                                       | L   | S  | 11  | 5  
   
   
   
   | 6  | 0.5   | 10.0   | NA   | NA   
   | 0  | 0  | 0   | 0   | 0   
  | 0  | 0  | 0   | Jan 12   | SD  
   | W  | р   | 2  | 1  | 1  
   | 0.0 | 0.0  | N  |
| @ SD                                       | W   | S  | 9   | 6  
   
   
   
   | 3  | 0.0   | 0.0  | NA   | NA   
   | 0  | 0  | 0   | 0   | 0   
  | 0  | 0  | 0   | Jan 19   | NE  
   | W  | p   | 2  | 2  | 0  
   | 0.0 | 0.0  | N  |
| NO   | W   | S  | 13  | 9  
   
   
   
   | 4  | 1.0   | 12.0   | NA   | NA   
   | 1  | 8  | 0   | 2   | 1   
  | 0  | 0  | 0   | Feb 2  | Sea   
   | L  | p .   | 3  | 1  | 2  
   | 0.0 | 0.0  | N  |
| @ Cin                                      | W   | S  | 14  | 4  
   
   
   
   | 10   | 0.0   | 0.0  | NA   | NA   
   | 0  | 0  | 0   | 0   | 0   
  | 0  | 0  | 0   | Totals   |   
   | 2-1  | 3/0   | 7  | 4  | 3  
   | 0.0 | 0.0  | N.   |
| @ Car                                      | W   | S  | 5   | 3  
   
   
   
   | 2  | 0.0   | 0.0  | NA   | NA   
   | 0  | 0  | 0   | 0   | 0   
  | 0  | 0  | 0   |  |   
   |  |   |  |  |  
   |     |      |  |
| SD   | W   | S  | 8   | 5  
   
   
   
   | 3  | 0.0   | 0.0  | NA   | NA   
   | 1  | 25   | 0   | 1   | 0   
  | 1  | 0  | 0   |  |   
   |  |   |  |  |  
   |     |      |  |
| @ KC                                       | W   | S  | 9   | 8  
   
   
   
   | 1  | 1.0   | 9.0  | NA   | NA   
   | 0  | 0  | 0   | 1   | 0   
  | 0  | 0  | 0   |  |   
   |  |   |  |  |  
   |     |      |  |
| TB   | W   | S  | 3   | 0  
   
   
   
   | 3  | 0.0   | 0.0  | NA   | NA   
   | 0  | 0  | 0   | 0   | 0   
  | 0  | 0  | 0   |  |   
   |  |   |  |  |  
   |     |      |  |
| @ Oak                                      | W   | IA   |   |  
   
   
   
   |  |   |  |  |  
   |  |  |   |   |   
  |  |  |   |  |   
   |  |   |  |  |  
   |     |      |  |
| Bal  | W   | S  | 5   | 4  
   
   
   
   | 1  | 0.0   | 0.0  | NA   | NA   
   | 0  | 0  | 0   | 0   | 0   
  | 0  | 0  | 0   |  |   
   |  |   |  |  |  
   |     |      |  |
| Cle  | W   | S  | 8   | 4  
   
   
   
   | 4  | 1.5   | 10.5   | NA   | NA   
   | 0  | 0  | 0   | 0   | 0   
  | 0  | 0  | 0   |  |   
   |  |   |  |  |  
   |     |      |  |
| KC   | W   | S  | 4   | 3  
   
   
   
   | 1  | 0.0   | 0.0  | NA   | NA   
   | 0  | 0  | 0   | 0   | 0   
  | 0  | 0  | 0   |  |   
   |  |   |  |  |  
   |     |      |  |
|  | 13-3  | 15/14  | 114   | 70   
   
   
   
   | 44   | 5.5   | 47.5   | NA   | NA   
   | 3  | 40   | 0   | 6   | 1   
  | 1  | 0  | 0   |  |   
   |  |   |  |  |  
   |     |      |  |
|  |   |  |   |  
   
   
   
   |  |   |  |  |  
   |  |  |   |   |   
  |  |  |   |  |   
   |  |   |  |  |  
   |     |      |  |
| Bal  | L   | S  | 7   | 7  
   
   
   
   | 0  | 0.0   | 0.0  | NA   | NA   
   | 0  | 0  | 0   | 0   | 0   
  | 0  | 0  | 0   |  |   
   |  |   |  |  |  
   |     |      |  |
|  | 0-1   | 1/1  | 7   | 7  
   
   
   
   | 0  | 0.0   | 0.0  | NA   | NA   
   | 0  | 0  | 0   | 0   | 0   
  | 0  | 0  | 0   |  |   
   |  |   |  |  |  
   |     |      |  |
| _  |   |  |   |  
   
   
   
   |  |   |  |  |  
   |  |  |   |   |   
  |  |  |   |  |   
   |  |   |  |  |  
   |     |      |  |
|  |   | D/C  | Tot C   | ala /  
   
   
   
   | 004  | CI,   | Vdo  | OPD  | TEI  
   | ln4  | Vda  | TD  | חם  |   
  | ED   | Vda  | CnT   |  |   
   |  |   |  |  |  
   |     |      |  |
|  |   |  |   |  
   
   
   
   |  |   |  |  |  
   |  |  |   | 1   |   
  |  |  |   |  |   
   |  |   |  |  |  
   |     |      |  |
|  |   |  |   |  
   
   
   
   |  |   |  |  |  
   | -  | -  | •   | 1   | •   
  | -  |  |   |  |   
   |  |   |  |  |  
   |     |      |  |
|  |   |  |   |  
   
   
   
   |  |   |  |  |  
   | -  |  |   | 1   |   
  |  |  |   |  |   
   |  |   |  |  |  
   |     |      |  |
|  |   |  |   |  
   
   
   
   |  |   |  |  |  
   | -  | -  | -   | 0   |   
  | -  | -  | -   |  |   
   |  |   |  |  |  
   |     |      |  |
|  | W   |  |   | 2  
   
   
   
   | 0  |   |  |  |  
   | -  | 0  | -   | 0   | -   
  | -  |  |   |  |   
   |  |   |  |  |  
   |     |      |  |
|  | 141   |  |   |  
   
   
   
   | ()   | 0.0   | 0.0  | NA   | NA   
   | 0  | 0  | 0   | 0   | 0   
  | 0  | 0  | 0   |  |   
   |  |   |  |  |  
   |     |      |  |
| @ Dal                                      | W   | S  | 2   | 2  
   
   
   
   | 0  | • • •   |  |  |  
   |  |  |   |   |   
  |  |  |   |  |   
   |  |   |  |  |  
   |     |      |  |
| @ Dal<br>Jax                               | W   | IA   | 2   | 2  
   
   
   
   | Ü  |   |  |  |  
   |  |  |   |   |   
  |  |  |   |  |   
   |  |   |  |  |  
   |     |      |  |
| @ Dal<br>Jax<br>@ Ind                      | W   | IA<br>IA   | _   | _  
   
   
   
   |  |   | 0.0  |  |  
   | •  |  | •   | •   | •   
  | •  | •  |   |  |   
   |  |   |  |  |  
   |     |      |  |
| @ Dal<br>Jax<br>@ Ind<br>Was               | W<br>L<br>W   | IA<br>IA<br>S  | 5   | 4  
   
   
   
   | 1  | 0.0   | 0.0  | NA   | NA   
   | 0  | 0  | 0   | 0   | 0   
  | 0  | 0  | 0   |  |   
   |  |   |  |  |  
   |     |      |  |
| @ Dal<br>Jax<br>@ Ind<br>Was<br>@ SD       | W<br>L<br>W   | IA<br>IA<br>S  | 5   | 4 5  
   
   
   
   | 1 6  | 0.0   | 0.0  | NA   | NA   
   | 0  | 0  | 0   | 0   | 0   
  | 0  | 0  | 0   |  |   
   |  |   |  |  |  
   |     |      |  |
| @ Dal<br>Jax<br>@ Ind<br>Was<br>@ SD<br>KC | W<br>L<br>W<br>W  | IA<br>IA<br>S<br>S   | 5<br>11<br>5  | 4<br>5<br>1  
   
   
   
   | 1<br>6<br>4  | 0.0<br>0.0<br>0.0   | 0.0  | NA<br>NA   | NA<br>NA   
   | 0  | 0  | 0   | 0 0 1   | 0   
  | 0  | 0  | 0   |  |   
   |  |   |  |  |  
   |     |      |  |
| @ Dal<br>Jax<br>@ Ind<br>Was<br>@ SD       | W<br>L<br>W   | IA<br>IA<br>S  | 5   | 4 5  
   
   
   
   | 1 6  | 0.0   | 0.0  | NA   | NA   
   | 0  | 0  | 0   | 0<br>0<br>1<br>0  | 0   
  | -  | 0  | 0   |  | | | | | | | | | | | | | | | | | | | | | | | | |
   |  |   |  |  |  
   |     |      |  |
|  | Opp Pit @ Atl Hou Oak @ NE @ SD NO @ Cin @ Car E G Oak Bal Cle KC Bal | Pit W @ Atl L Hou L Oak W @ NE L @ SD W NO W @ Cin W @ Car W SD W @ KC W TB W @ Oak W Ball W Cle W KC W  13-3 Bal L  ver Broncos Opp W/L Bal W Oak W | Opp         W/L         P/IS           Pit         W         S           @ Atl         L         S           Hou         L         S           W         S         S           @ NE         L         S           @ SD         W         S           @ Cin         W         S           © Car         W         S           © Car         W         S           © Car         W         S           © Car         W         S           © Oak         W         IA           Bal         W         S           Cle         W         S           M         S           Opp         W/L         P/S           Bal         W         S           Oak         W         S | Opp         W/L         P/S         Tot S           Pit         W         S         12           @ Atl         L         S         6           Hou         L         P         1           Oak         W         S         6           @ NE         L         S         11           @ SD         W         S         9           NO         W         S         13           @ Cin         W         S         5           SD         W         S         9           TB         W         S         9           TB         W         S         3           @ Oak         W         IA         B           KC         W         S         4           T3-3         15/14         114         114           Bal         L         S         7           Oct         W         N         8           Wer Broncos         P/S         Tot S           Bal         W         S         10           W         S         7         0ak           W         S         8 <tr< td=""><td>Opp         W/L         P/S         Tot Solo A           Pit         W         S         12         12           @ Atl         L         S         6         5           Hou         L         S         6         5           W         S         6         1         1         1           @ NE         L         S         11         5         9         6           NO         W         S         13         9         6         NO         14         4</td><td>Opp         W/L         P/S         Tot Solo Asst           Pit         W         S         12         12         0           @ Atl         L         S         6         5         1           Hou         L         S         6         5         1           Gak         W         S         6         1         0           @ NE         L         S         11         5         6           @ SD         W         S         9         6         3           NO         W         S         13         9         4           @ Cin         W         S         14         4         10           @ Car         W         S         9         8         1           SD         W         S         9         8         1           TB         W         S         9         8         1           TB         W         S         3         0         3           @ Oak         W         I         4         4           KC         W         S         5         4         1           KC         W</td><td>  Note   Property   Pr</td><td>  Note   Broncos   Note   Price   Note   Price   Note   No</td><td>  Note   Property   Note   Property   Note   Property   Note   No</td><td>  Note   Broncos   Note   Property   Note   Property   Note   Not</td><td>  Note   Broncos   Note   Property   Note   Prop</td><td>  Note   Broncos   Note   Not</td><td>  Note   Brounds   Note   Province   Note   Note</td><td>  Note   Brown   Note   /td><td>  Note   Brown   Note   /td><td>  Note   Brown   Note   /td><td>  Note   Brown   Note   Price   Price   Note   /td><td>  Note   Broncos   Note   Provided   Provide</td><td>  Dec 8   Dec 2   Dec</td><td>  Note   Broncos   Note   Property   Note   Solo   Asst   Sk   - Yds   QBP   TFL   Int - Yds - TD   PD   FF   FR - Yds   SpT   Dec 12   SD   Dec 22   @ Hou   Dec 29   @ Qak   Hou   L   P   1   1   0   0.0   0.0   0.0   0.0   0.0   0.0   0.0   0.0   0.0   Dec 29   @ Qak   Hou   L   P   1   1   0   0.0   0.0   0.0   0.0   0.0   0.0   0.0   0.0   0.0   0.0   Dec 29   @ Qak   Totals   Playoffs   Dec 20   Dec</td><td>  Note   Broncos   Note   Price   Price   Note   Price   Note   Price   Note   Price   Note   Price   Note   Price   Note   /td><td>  Note   Brond   Note   Note</td><td>  Note   Brond   Note   /td><td>  Note   Broncos   Note</td><td>  No</td><td>                                     </td><td>  Opt   W/L   P/S   Tot   Solo   Ass   Sk - Yds   QBP   TFL   Int - Yds - TD   PD   FF   FR - Yds   SpT   Dec   2   SD   L   p   3   3   0   0.0</td></tr<> | Opp         W/L         P/S         Tot Solo A           Pit         W         S         12         12           @ Atl         L         S         6         5           Hou         L         S         6         5           W         S         6         1         1         1           @ NE         L         S         11         5         9         6           NO         W         S         13         9         6         NO         14         4 | Opp         W/L         P/S         Tot Solo Asst           Pit         W         S         12         12         0           @ Atl         L         S         6         5         1           Hou         L         S         6         5         1           Gak         W         S         6         1         0           @ NE         L         S         11         5         6           @ SD         W         S         9         6         3           NO         W         S         13         9         4           @ Cin         W         S         14         4         10           @ Car         W         S         9         8         1           SD         W         S         9         8         1           TB         W         S         9         8         1           TB         W         S         3         0         3           @ Oak         W         I         4         4           KC         W         S         5         4         1           KC         W | Note   Property   Pr | Note   Broncos   Note   Price   Note   Price   Note   No | Note   Property   Note   Property   Note   Property   Note   No | Note   Broncos   Note   Property   Note   Property   Note   Not | Note   Broncos   Note   Property   Note   Prop | Note   Broncos   Note   Not | Note   Brounds   Note   Province   Note   Note | Note   Brown   Note   Note | Note   Brown   Note   Note | Note   Brown   Note   Note | Note   Brown   Note   Price   Price   Note   Note | Note   Broncos   Note   Provided   Provide | Dec 8   Dec 2   Dec | Note   Broncos   Note   Property   Note   Solo   Asst   Sk   - Yds   QBP   TFL   Int - Yds - TD   PD   FF   FR - Yds   SpT   Dec 12   SD   Dec 22   @ Hou   Dec 29   @ Qak   Hou   L   P   1   1   0   0.0   0.0   0.0   0.0   0.0   0.0   0.0   0.0   0.0   Dec 29   @ Qak   Hou   L   P   1   1   0   0.0   0.0   0.0   0.0   0.0   0.0   0.0   0.0   0.0   0.0   Dec 29   @ Qak   Totals   Playoffs   Dec 20   Dec | Note   Broncos   Note   Price   Price   Note   Price   Note   Price   Note   Price   Note   Price   Note   Price   Note   Note | Note   Brond   Note   Note | Note   Brond   Note   Note | Note   Broncos   Note | No  |      | Opt   W/L   P/S   Tot   Solo   Ass   Sk - Yds   QBP   TFL   Int - Yds - TD   PD   FF   FR - Yds   SpT   Dec   2   SD   L   p   3   3   0   0.0 |

Dec 8	Ten	W	р	2	1	1	0.0	0.0	NA	NA	0	0	0	0	0	0	0	0
Dec 12	SD	L	р	3	3	0	0.0	0.0	NA	NA	0	0	0	0	0	0	0	0
Dec 22	@ Hou	W	p	1	1	0	0.0	0.0	NA	NA	0	0	0	0	0	0	0	0
Dec 29	@Oak	W	р	1	1	0	0.0	0.0	NA	NA	0	0	0	0	0	0	0	0
Totals		13-3	14/10	83	47	36	1.5	11.0	NA	NA	1	0	0	4	1	0	0	0
Playoffs																		
Jan 12	SD	W	р	2	1	1	0.0	0.0	NA	NA	0	0	0	0	0	0	0	0
Jan 19	NE	W	p	2	2	0	0.0	0.0	NA	NA	0	0	0	0	0	0	0	0
Feb 2	Sea	L	р	3	1	2	0.0	0.0	NA	NA	0	0	0	0	0	0	0	0
Totals		2-1	3/0	7	4	3	0.0	0.0	NA	NA	0	0	0	0	0	0	0	0

				W	SLE	EY W	001	DYAF	RD'S	NF	LST	ATIS	TIC	S					
REGU	LAR SEASO	N		TAC	KLES						INT	ERCE	PTIOI	NS		FUN	/IBLES	S	
Year	Team	GP	GS	Tot	Solo	Asst	Sk	Yds	QBP	TFL	No	Yds	Lg	TD	PD	FF	FR	Yds	SpT
2008	Denver	16	6	54	47	7	0.0	0.0	NA	NA	0	0	-	0	1	1	0	0	11
2009	Denver	16	0	35	25	10	0.0	0.0	NA	NA	1	0	0	0	2	1	0	0	9
2010	Denver	11	3	23	20	3	1.0	10.0	NA	NA	0	0	-	0	0	0	0	0	15
2011	Denver	15	7	87	60	27	0.0	0.0	NA	NA	0	0	-	0	2	2	0	0	10
2012	Denver	15	14	114	70	44	5.5	47.5	NA	NA	3	40	25	0	6	1	1	12	3
2013	Denver	14	10	83	47	36	1.5	11	NA	NA	1	0	0	0	4	1	0	0	1
NFL To	otals	87	40	396	269	127	8.0	68.5	NA	NA	5	40	25	0	15	6	1	0	49
PLAYO	OFFS			TAC	KLES						INT	ERCE	PTIOI	NS		FUN	/BLES	S	
Year	Team	GP	GS	Tot	Solo	Asst	Sk	Yds	QBP	TFL	No	Yds	Lg	TD	PD	FF	FR	Yds	SpT
2011	Denver	2	0	0	0	0	0.0	0.0	NA	NA	0	0	-	0	0	0	0	0	1
2012	Denver	1	1	7	7	0	0.0	0.0	NA	NA	0	0	-	0	0	0	0	0	0
2013	Denver	3	0	7	4	3	0.0	0.0	NA	NA	0	0	-	0	0	0	0	0	0
NFL To	otals	6	1	14	11	3	0.0	0.0	NA	NA	0	0	-	0	0	0	0	0	1

Special Teams Tackles - 1 at New England (12/14/12)

**Playoff Single-Game Highs** 

**Additional Statistics** 

Tackles - 7 vs. Baltimore (1/12/13)

Interceptions - 1 (Five times, last at Kansas City 12/1/13) Forced Fumble - 1 (Six times, last at New England 11/24/13)

**Single-Game Highs** 

Tackles - 15 at New England (11/24/13)

Fumble Recovery - 1 vs. San Diego (11/18/12)

Sacks - 1.5 vs. Cleveland (12/23/12)





### KHALID WOOTEN

DEFENSIVE BACK • 5'11" • 212 lbs • COLLEGE: NEVADA ACQUIRED: 6TH ROUND - 2013 • NFL EXP. (NFL/TITANS): 1/1 HOMETOWN: RIALTO, CALIF.

GAMES PLAYED/GAMES STARTED: 0/0 (PLAYOFFS: 0/0)



PRO: The Titans used their sixth-round pick in the 2013 NFL Draft on Nevada defensive back Khalid Wooten. The 5-foot-11-inch, 212-pounder excelled in man-to-man, press coverage at Nevada and collected 10 interceptions in his four-year stay. Respected for his work ethic and intelligence, Wooten also possesses tremendous athleticism. He will have a chance to contribute immediately on special teams and will add depth in the secondary. He spent the majority of his rookie season on the practice squad.

#### **CAREER HIGHLIGHTS:**

- As a senior at Nevada, Wooten tallied 53 tackles, two interceptions, a sack, two tackles for loss, a team-high 15 passes defensed and a forced fumble.
- As a junior, Wooten finished second on the team with four interceptions and fourth on the squad with 73 tackles.

#### **TITANS TIDBITS:**

- Wooten credits his father for helping him be the man he is today. Michael Wooten, a correctional officer in Rialto, Calif., raised Khalid as a single father.
- Wooten is fairly new to the cornerback position. A quarterback and safety in high school, he made the transition to corner his first season at Nevada and has never looked back.

#### **CAREER TRANSACTIONS:**

- The Rialto, Calif., native was selected by the Titans in the sixth round (202nd overall) of the 2013 NFL Draft.
- Released by the Titans on Aug. 31, 2013 and signed to the team's practice squad the next day.
- Signed by the Titans to the active roster from the practice squad on Dec. 18, 2013.

#### **SEASON RECAPS:**

**2013 (0/0):** Was inactive for the final two regular season contests. Spent the first 15 weeks of the season on the team's practice squad.

- At Jacksonville (12/22), was inactive.
- Against Houston (12/29), was inactive.

#### COLLEGE:

- In four seasons at Nevada, Wooten appeared in 51 games with 25 starts and collected 158 tackles, 10 interceptions, 29 passes defensed, five forced fumbles, a sack and four tackles for loss.
- As a senior (2012), started 12 games and registered 53 tackles, two interceptions, a sack, two tackles for loss, a team-high 15 passes defensed and a forced fumble. Named to Preseason All-Mountain West Third Team by College Football Madness and named to Preseason All-Mountain West Second Team by Phil Steele.
- As a junior (2011), started all 13 games and was second on the team with four interceptions. Finished fourth on the team with 73 tackles and also forced two fumbles and a tackle for loss. Recorded 251 yards on 11 kick returns
- As a sophomore (2010), played all 14 games as a key member of the secondary and a strong performer on special teams. Was credited with 16 tackles, two interceptions and three passes defensed. Also forced a fumble against Idaho.
- As a redshirt freshman (2009), played 12 games with no starts and recorded 15 tackles, including a tackle for loss, two passes defensed and two interceptions on the year.
- · As a freshman (2008), was redshirted in his first season.

Graduated with a degree in community health sciences from Nevada.

- · Single, splits time between Nashville and Rialto, Calif.
- Attended Carter (Rialto, Calif.) High School where he played safety and quarterback and was a four-year letterman.
- As a senior, rushed for more than 700 yards and seven touchdowns and threw for nearly 1,200 yards.
- Was Citrus Belt League MVP in 2007 and a two-time first-team All-League selection in 2006 and 2007. Was second-team All-League as a sophomore and Honorable Mention as a freshman.
- Guided team to city championship in 2006 and 2007.
- Also lettered in track and volleyball.
- Enjoys playing pool and bowling in his free time.
- List of favorites: (movie) "Bad Boys II"; (TV show) "Guy Code"; (actor) Denzel Washington; (music artists) Drake; (school subject) math; (car) Dodge Charger; (food) Fettuccine Alfredo; (sports hero) Deion Sanders; (video game) Call of Duty; (book) Harry Potter and (sports teams as a child) Los Angeles Lakers and Philadelphia Eagles.
- Follow Wooten on Twitter at @khalid\_wooten2.
- Born Khalid Bilal Wooten on Feb. 19, 1990 in San Bernardino, Calif.

KHALID WOOTEN'S NFL STATISTICS																		
REGULAR SEASON TACKLES INTERCEPTIONS FUMBLES																		
Team	GP	GS	Tot	Solo	Asst	Sk	Yds	QBP	TFL	No	Yds	Lg	TD	PD	FF	FR	Yds	SpT
Tennessee	0	0	0	0	0	0.0	0.0	0	0	0	0	Ō	0	0	0	0	0	0
als	0	0	0	0	0	0.0	0.0	0	0	0	0	0	0	0	0	0	0	0
	Team Tennessee	TeamGPTennessee0	Team         GP         GS           Tennessee         0         0	AR SEASON         TAC           Feam         GP         GS         Tot           Tennessee         0         0         0	AR SEASON TACKLES Feam GP GS Tot Solo Fennessee 0 0 0 0 0	AR SEASON         TACKLES           Feam         GP         GS         Tot         Solo         Asst           Tennessee         0         0         0         0         0	AR SEASON         TACKLES           Feam         GP         GS         Tot         Solo         Asst         Sk           Tennessee         0         0         0         0         0         0         0	AR SEASON         TACKLES           Feam         GP         GS         Tot         Solo         Asst         Sk         Yds           Tennessee         0         0         0         0         0         0.0         0.0	AR SEASON         TACKLES           Team         GP         GS         Tot         Solo         Asst         Sk         Yds         QBP           Tennessee         0         0         0         0         0.0         0.0         0         0	AR SEASON         TACKLES           Feam         GP         GS         Tot         Solo         Asst         Sk         Yds         QBP         TFL           Tennessee         0         0         0         0         0.0         0.0         0         0	AR SEASON         TACKLES         INT           Team         GP GS         Tot Solo Asst Sk Yds QBP TFL No           Tennessee         0         0         0         0         0.0         0.0         0         0         0	AR SEASON         TACKLES         INTERCE           Team         GP GS         Tot Solo Asst Sk Yds QBP TFL         No Yds           Tennessee         0         0         0         0.0         0.0         0         0         0         0         0	AR SEASON         TACKLES         INTERCEPTION           Team         GP GS         Tot Solo Asst Sk Yds QBP TFL         No Yds Lg           Tennessee         0	AR SEASON         TACKLES         INTERCEPTIONS           Team         GP GS         Tot Solo Asst Sk Yds QBP TFL         No Yds Lg TD           Tennessee         0 0 0 0 0 0.0 0.0 0.0 0 0 0 0 0 0 0	AR SEASON         TACKLES         INTERCEPTIONS           Team         GP GS         Tot Solo Asst Sk Yds QBP TFL No Yds Lg TD PD           Tennessee         0 0 0 0 0 0.0 0.0 0 0 0 0 0 0 0 0 0	AR SEASON         TACKLES         INTERCEPTIONS         FUN           Team         GP GS         Tot Solo Asst Sk Yds QBP TFL         No Yds Lg TD PD FF           Tennessee         0 <t< td=""><td>AR SEASON         TACKLES         INTERCEPTIONS         FUMBLES           Feam         GP GS         Tot Solo Asst Sk Yds QBP TFL         No Yds Lg TD PD FF FR           Tennessee         0 0 0 0 0 0.0 0.0 0.0 0 0 0 0 0 0 0 0 0</td><td>AR SEASON         TACKLES         INTERCEPTIONS         FUMBLES           Feam         GP GS         Tot Solo Asst Sk Yds QBP TFL         No Yds Lg TD PD FF FR Yds           Tennessee         0 0 0 0 0 0 0 0 0 0 0 0 0 0 0 0 0 0 0</td></t<>	AR SEASON         TACKLES         INTERCEPTIONS         FUMBLES           Feam         GP GS         Tot Solo Asst Sk Yds QBP TFL         No Yds Lg TD PD FF FR           Tennessee         0 0 0 0 0 0.0 0.0 0.0 0 0 0 0 0 0 0 0 0	AR SEASON         TACKLES         INTERCEPTIONS         FUMBLES           Feam         GP GS         Tot Solo Asst Sk Yds QBP TFL         No Yds Lg TD PD FF FR Yds           Tennessee         0 0 0 0 0 0 0 0 0 0 0 0 0 0 0 0 0 0 0





## **BLIDI WREH-WILSON**

CORNERBACK • 6'1" • 198 lbs • COLLEGE: CONNECTICUT ACQUIRED: 3RD ROUND - 2013 • NFL EXP. (NFL/TITANS): 2/2 HOMETOWN: EDINBORO, PA.

GAMES PLAYED/GAMES STARTED: 13/0 (PLAYOFFS: 0/0)



PRO: A big, athletic cornerback with the ability to excel in press coverage, Blidi Wreh-Wilson (pronounced blee-dee ray WIL-son) was selected by the Titans from the University of Connecticut in the third round of the 2013 NFL Draft. As a rookie, played in 13 games on special teams and as a reserve cornerback. In his second campaign, he has an opportunity to compete for a starting role. The 6-foot-1-inch, 198-pounder offers an impressive combination of size, athleticism, intelligence and footwork. He was also a leader at UConn, earning a role as team captain as a senior and winning the team's Most Valuable Player Award.

#### **CAREER HIGHLIGHTS:**

- As a rookie in 2013, Wreh-Wilson played in 13 games in a reserve role and contributed nine tackles, one tackle for loss, one pass defensed and one forced fumble. On special teams, he added five tackles and one forced fumble
- As a senior at Connecticut, Wreh-Wilson started 11 games and was named the team's Most Valuable Player after contributing 47 tackles and an interception.
- Wreh-Wilson posted collegiate career highs in starts (13), tackles (57) and interceptions (four) as a redshirt sophomore in 2010. He returned two of his interceptions for touchdowns.

#### **TITANS TIDBITS:**

- Wreh-Wilson did not play football until his senior year of high school. His focus was on soccer and basketball until he was convinced by friends and General McLane's head football coach to give football a try.
- Wreh-Wilson's parents are natives of Liberia. His father, D. Elliott Wreh-Wilson, came to the United States in 1980 to attend college. After he graduated from Boston College, he went back and got Blidi's mother, Lucinda, and his brother, Elliott Jr., and brought them to the U.S. in 1984. Blidi was born five years later, followed by his sister, Tsuwli Lucinda.
- The name Blidi is literally translated as "trouble," but he explains why his father, a philosophy professor at Edinboro University, named him that: "In Liberia there was a war, and that was the trouble. But when I came along, he named me that with the belief I could bring peace."
- During his redshirt freshman season at Connecticut, Wreh-Wilson was forced to cope with a shocking tragedy: his teammate and close friend, cornerback Jasper "Jazz" Howard, was stabbed to death. Howard's locker was next to Wreh-Wilson's and remained untouched for the remainder of the 2009 season. Wreh-Wilson replaced his friend in the starting lineup, and the season ended for the Huskies with four consecutive victories, including a Papajohns.com Bowl win.

#### **CAREER TRANSACTIONS:**

• The Edinboro, Pa., native was selected by the Titans in the third round (70th overall) of the 2013 NFL Draft.

#### **SEASON RECAPS:**

**2013 (13/0):** Played in 13 games as a reserve and collected nine tackles, including a stop for loss, a pass defensed and a forced fumble. Registered five special teams tackles and a forced fumble on coverage units. Was inactive for three games. Tied for the team lead in special teams tackles once (at DEN).

- At Pittsburgh (9/8), saw action as a reserve on special teams coverage units in his NFL debut.
- Against N.Y. Jets (9/29), posted his first special teams tackle.
- At Oakland (11/24), saw action as a reserve cornerback on the final two plays of the game and notched a tackle and a forced fumble. Sealed the victory by forcing a Rod Streater fumble on the final lateral play that was

recovered by Jurrell Casey at the Raiders' 42-yard line. Posted a special teams tackle on coverage units.

- At Denver (12/8), tied for the team lead with two special teams tackles.
- Against Arizona (12/15), played as a reserve as the dime back and set a career-high with three tackles, including a stop for loss. Tackled Andre Ellington for a one-yard loss on a rush off right tackle in the second quarter.
- At Jacksonville (12/22), played as a reserve as the nickel back and accumulated two solo tackles.
- Against Houston (12/29), played as a reserve as the nickel back and tallied three tackles and a pass defensed. Broke up a deep pass intended for Andre Johnson along the left sideline in the third quarter.

#### **COLLEGE:**

- In four seasons at the University of Connecticut, Wreh-Wilson played in 46 games with 39 starts. He posted 181 total tackles, a half sack, three tackles for loss, eight interceptions, 27 passes defensed and a fumble recovery. He returned two of his interceptions for touchdowns.
- As a senior (2012), played in and started 11 games. Totaled 47 tackles, an interception and nine passes defensed. Honored as the team's Most Valuable Player and named second-team All-Big East.
- As a junior (2011), played in eight contests with seven starts and contributed 37 tackles, a half sack, two tackles for loss and two interceptions. Missed five games after suffering a knee injury in the Buffalo game (Sept. 24) and returned for the final three contests.
- As a sophomore (2010), started all 13 games (career high) for the Huskies at cornerback and had four interceptions, including two he returned for touchdowns. Added 57 tackles, a tackles for loss, five passes defensed and a 24-yard fumble return.
- As a redshirt freshman (2009), played in all 13 games with nine starts, including starts in the final seven games of the season. Posted 40 tackles, one interception and six passes defensed.
- Redshirted in 2008.
- Graduated in December 2012 with a double major in economics and agricultural resource economics.

- Single, splits time between Nashville and Edinboro, Pa.
- Attended General McLane (Edinboro, Pa.) High School, where he was an honorable mention All-State pick as a senior—his only season playing high school football. Also named All-District and All-Region in 2007. Named to the *Meadville Tribune's* Dream Team.
- As a senior running back for his high school team, averaged 11.2 yards on 37 carries (413 yards) with six touchdowns and added 18 receptions for 307 yards (17.1 avg.) and four touchdowns. As a cornerback, he registered 32 tackles with three interceptions and seven pass deflections. He also returned 14 kickoffs for 365 yards (26.1 avg.) with two scores and averaged 10.0 yards per punt return. He kicked three PATs and kicked off 15 times for 571 yards, with two of his kickoffs resulting in touchbacks.
- Also participated on the soccer, basketball and track teams in high school.
- On Twitter: @BlidiWrehWil5on
- On Instagram: @BlidiWrehWil5on
- List of favorites: (movie) "Bad Boys II"; (TV show) "SportsCenter"; (actress) Eva Mendes; (music artist) Kanye West; (school subject) physical education; (car) four-door Jeep Wrangler Unlimited; (video game) Halo 4; (food) sushi and Japanese food; (athlete as a child) Emmitt Smith; and (pro sports team as a child) Pittsburgh Steelers.
- Born Blidi Bertrand Wreh-Wilson on Dec. 5, 1989 in Malden, Mass.

									BL	.ID	$\mathbf{I}$	W	R	Ξŀ	-	W	IL	SO	N'S	GAI	M	E- B	Y-	G/	41	ЛE											
2013 Te	013 Tennessee Titans ate Opp W/L P/S Tot Solo Asst Sk - Yds QBP TFL Int - Yds -TD PD FF FR - Yds SpT   Nov 10 Jax L p 0 0 0 0.0 0.0 0 0 0 0 0 0 0 0 0 1																																				
Date	Opp	W/L	P/S	Tot S	olo A	Asst	Sk	- Yds	QBP	TFL	Int-	Yds ·	-TD	PD	FF	FR - `	/ds :	SpT	Nov 14	Ind	L	р	0	0	0	0.0	0.0	0	0	0	0	0	0	0	0	0	1
Sept 8	@ Pit	W	р	0	0	0	0.0	0.0	0	0	0	0	0	0	0	0	0	0	Nov 24	@ Oak	W	p	1	1	0	0.0	0.0	0	0	0	0	0	0	1	0	0	1
Sept 15	@ Hou	L	p	0	0	0	0.0	0.0	0	0	0	0	0	0	0	0	0	0	Dec 1	@ Ind	L	p	0	0	0	0.0	0.0	0	0	0	0	0	0	0	0	0	0
Sept 22	SD	W	IA																Dec 8	@ Den	L	p	0	0	0	0.0	0.0	0	0	0	0	0	0	0	0	0	2
Sept 29	NYJ	W	p	0	0	0	0.0	0.0	0	0	0	0	0	0	0	0	0	1	Dec 15	Ari	L	p	3	2	1	0.0	0.0	0	1	0	0	0	0	0	0	0	0
Oct 6	KC	L	IA																Dec 22	@ Jax	W	p	2	2	0	0.0	0.0	0	0	0	0	0	0	0	0	0	0
Oct 13	@ Sea	L	IA																Dec 29	Hou	W	p	3	1	2	0.0	0.0	0	0	0	0	0	1	0	0	0	0
Oct 20	SF	L	p	0	0	0	0.0	0.0	0	0	0	0	0	0	0	0	0	0	Totals		7-9	13/0	9	6	3	0.0	0.0	0	1	0	0	0	1	1	0	0	5
Nov 3	@ StL	W	p	0	0	0	0.0	0.0	0	0	0	0	0	0	0	0	0	0																			

				BL	IDI V	WRE	H-W	/ILS	ON'S	NF	L ST	ATIS	TIC	S					
REGU	REGULAR SEASON TACKLES INTERCEPTIONS FUMBLES																		
Year	Team	GP	GS	Tot	Solo	Asst	Sk	Yds	QBP	TFL	No	Yds	Lg	TD	PD	FF	FR	Yds	SpT
2013	Tennessee	13	0	9	6	3	0.0	0.0	0	1	0	0	Ō	0	1	1	0	0	5
NFL T	otals	13	0	9	6	3	0.0	0.0	0	1	0	0	0	0	1	1	0	0	5
Tackle	e-Game Highs es - 3 (Twice, la d Fumble - 1 at	ast vs.				3)				ses De					,	,	3)		

# 13



## KENDALL WRIGHT

WIDE RECEIVER • 5'10" • 191 lbs • COLLEGE: BAYLOR ACQUIRED: 1ST ROUND - 2012 • NFL EXP. (NFL/TITANS): 3/3 HOMETOWN: PITTSBURG, TEXAS

GAMES PLAYED/GAMES STARTED: 31/17 (PLAYOFFS: 0/0)



PRO: The Titans used the 20th overall pick in the 2012 NFL Draft to select Baylor wide receiver Kendall Wright. Since then, Wright became the first player in franchise history to lead the team in receptions in each of his first two NFL seasons, and his 158 catches in that span were the most in team annals for a player's first two campaigns. The 5-foot-10-inch, 191-pounder made an immediate impact in 2012 by tying for the NFL lead among rookies with 64 receptions. In 2013, his 94 catches ranked fifth in franchise history for a single season, and his 1,079 receiving yards were the most by a Titans player since 2004 (Drew Bennett and Derrick Mason). Wright was used principally as a slot receiver in college, but he has grown to become a weapon that can be used all over the field. He is a primary weapon whose sudden burst and consistent, strong hands figure to make him a key component in the Titans' offensive scheme for years to come.

#### **CAREER HIGHLIGHTS:**

- In 2013, Wright led the team with 94 catches and 1,079 receiving yards. He ranked fifth in the AFC and seventh in the NFL in receptions, and his reception total also ranked fifth in franchise history for a single season. Wright's 1,079 receiving yards were the most by a Titans player since 2004, when Drew Bennett (1,247) and Derrick Mason (1,168) each finished with more than 1,100.
- As a rookie in 2012, Wright saw action in 15 games and tied for first among all NFL rookies with a team-best 64 receptions. He also tied for the team lead with four receiving touchdowns and ranked second on the squad with 626 receiving yards.
- Wright concluded his Baylor career as the most decorated and accomplished receiver in school history. He set virtually every significant receiving record for the program, totaling 302 receptions for 4,004 yards and 30 touchdowns. He never missed a game in his four years with the Bears and recorded at least one reception in every contest.
- As a senior in 2011, Wright set Baylor single-season records in receptions (108), receiving yards (1,663), receiving touchdowns (14), 100-yard games (nine), all-purpose yards (1,772) and consecutive games with a reception (tied own record with 13). He landed on numerous All-American lists and was a Biletnikoff Award semi-finalist.

#### TITANS TIDBITS:

- During the 2013 offseason, Wright went back to Baylor to train for his second NFL campaign. He worked out with Dallas Cowboys receiver Terrance Williams and lost close to 15 pounds.
- As a freshman at Baylor, Wright played on the basketball team. He appeared in 13 games as a reserve guard and scored 10 points.
- Wright was a three-sport star at Pittsburg (Texas) High School, where he earned All-State honors in football, basketball and track. He captured the state 3A titles in the long jump (24-0 3/4) and triple jump (48-5 1/4).
- In his spare time, Wright enjoys playing basketball, bass fishing, video games and watching comedy movies.

#### **CAREER TRANSACTIONS:**

• The Mount Pleasant, Texas, native was selected by the Titans in the first round (20th overall) of the 2012 NFL Draft.

#### **SEASON RECAPS:**

2013 (16/12): Played in all 16 games with 12 starts at wide receiver and led the team, ranked fifth in the AFC and seventh in the NFL with 94 receptions. His 94 receptions rank fifth in franchise history for a single season. Led the team and ranked ninth in the AFC with 1,079 receiving yards. His 1,079 receiving yards are the most by a Titans player since 2004. Finished tied for fifth in the NFL and tied for third in the AFC with

30 third-down receptions. Amassed two receiving touchdowns. Led or tied for the team lead in receptions 11 times (at HOU, vs. NYJ, vs. KC, at SEA, vs. SF, at STL, vs. JAX, at OAK, at IND, vs. ARI, vs. HOU). Led the team in receiving yards eight times (at HOU, vs. KC, at SEA, vs. SF, at STL, vs. JAX, vs. ARI, vs. HOU). Notched career-highs with 12 receptions and 150 receiving yards against Arizona (12/15/13). Posted two 100-yard receiving performances (at OAK, vs. ARI). Collected his 100th career reception against San Francisco (10/20/13) in his 22nd career game, tying Bill Groman (1960-61) and Webster Slaughter (1992-93) for the second-fewest games in franchise history to amass 100 receptions.

- At Houston (9/15), saw action as a reserve at wide receiver and led the team with seven receptions and 54 receiving yards with a touchdown. Tied the game at 7-7 with a six-yard touchdown reception on third-and-goal with 5:10 left to play in the first quarter. Extended the Titans' nine-play, 99-yard drive with a 14-yard grab on third-and-two in the fourth quarter.
- Against San Diego (9/22), caught six passes for 71 yards.
- Against N.Y. Jets (9/29), tied for the team lead with five receptions for 56 yards. Snared a 25-yard reception on third-and-13 in the third quarter.
- Against Kansas City (10/6), led the team with six receptions and 74 receiving yards. Set up the Titans' field goal in the third quarter with a onehanded 15-yard catch followed by a 24-yard reception down to the Chiefs' 12-yard line.
- At Seattle (10/13), led the team with five receptions and 69 receiving yards. Set up the Titans' first field goal of the day with a 32-yard catch in the first quarter. Extended the Titans' final scoring drive with a 12-yard reception on third-and-five in the fourth quarter.
- Against San Francisco (10/20), led the team with nine receptions and 98 receiving yards. Helped set up the Titans' first touchdown with a 20-yard reception in the fourth quarter. Extended the Titans' second touchdown drive with a 33-yard catch on third-and-eight in the fourth quarter.
- At St. Louis (11/3), tied for the team lead with three receptions for a teambest 69 receiving yards. Hauled in a career-high 45-yard reception on slant in the fourth quarter.
- Against Jacksonville (11/10), led the team with seven receptions and 78 receiving yards. Extended the Titans' initial touchdown drive with a 15-yard reception on third-and-two late in the second quarter. Set up the Titans' second touchdown with a 26-yard grab down to the Jaguars' nine-yard line in the fourth stanza.
- Against Indianapolis (11/14), tied a career-high with nine catches for 80 yards. Extended the Titans' initial touchdown drive with a 17-yard reception on third-and-nine in the opening stanza.
- At Oakland (11/24), posted his first career 100-yard receiving day with six receptions for 103 yards including the game-winning touchdown catch. Kickstarted the Titans' touchdown drive in the third quarter with a 23-yard reception over the middle on the opening play of the second half. Got the Titans' game-winning drive started with a 21-yard reception to the Tennessee 45-yard line in the fourth quarter. Hauled in the game-winning 10-yard touchdown on a third-and-10 pass from Ryan Fitzpatrick with 10 seconds remaining in the game.
- At Indianapolis (12/1), tied for the team lead with six receptions for 77 yards. Gave the Titans an opportunity to tie the game late with a 35-yard reception to the Colts' 44-yard line.
- Against Arizona (12/15), hauled in team-highs and career-bests with 12 receptions and 150 receiving yards. Extended the Titans' first touchdown drive with a 12-yard catch on third-and-11 in the first stanza. Kept the Titans' second touchdown drive alive with a pair of third-down conversions: a 20-yard grab on third-and-eight and a 14-yard reception on third-and-13. Set up the game-tying touchdown with receptions of 26 and 20 yards on back-to-back plays late in the fourth quarter.

team-best 50 receiving yards, including a 34-yard reception.

2012 (15/5): Played in 15 games with five starts at wide receiver. Led the team and tied for first among all NFL rookies with 64 receptions. Tied for the team lead with four receiving touchdowns and ranked second on the squad with 626 receiving yards. Finished eighth in the AFC with 22 third down receptions. Was inactive for one contest with an injury. Led or tied for the team lead in receptions six times in 2012 (vs. DET, at HST, at MIN, vs. PIT, vs. HST, vs. JAX). Led the team in receiving yards three times in 2012 (at HST, at MIN, vs. PIT). Played in his first career NFL game against New England (9/9/12). Made his first career NFL start and hauled in his first career NFL touchdown reception at San Diego (9/16/12).

- · Against New England (9/9), made his NFL debut as a reserve at wide receiver and hauled in five receptions for 37 yards. Extended the Titans' first scoring drive with a 17-yard catch on third-and-seven in the first quarter.
- At San Diego (9/16), made his first career start at wide receiver and caught two passes for 24 yards, including his first career NFL touchdown reception. Snared his first career NFL touchdown, a 15-yard reception from Jake Locker, with 2:20 remaining in the third quarter.
- · Against Detroit (9/23), started at wide receiver and led the team with seven receptions for 41 yards.
- At Houston (9/30), started at wide receiver and led the team with four receptions and 46 receiving yards, including a touchdown. Extended the Titans' final touchdown drive with a 10-yard catch on third-and-three late in the fourth quarter. Hauled in an 11-yard touchdown pass from Matt Hasselbeck with 57 seconds left to play in the game.
- At Minnesota (10/7), started at wide receiver and led the team with nine receptions and 66 receiving yards. Converted a pair of third downs on the Titans' scoring drive with a 10-yard catch on third-and-three and another 10-yard grab on third-and-10.
- Against Pittsburgh (10/11), started at wide receiver and led the team with six receptions and 71 receiving yards. Got the Titans in field goal range with a 15-yard reception on third-and-10 with 11 seconds left to play before halftime. Helped set up the Titans' game-tying touchdown with a 35-yard catch to the Steelers' 15-yard line in the fourth quarter.
- · Against Indianapolis (10/28), saw action as a reserve at wide receiver and grabbed four passes for 47 yards with a touchdown. Kept the Titans' touchdown drive alive with seven-yard catch on third-and-five in the second stanza. Gave the Titans a 10-3 advantage with an acrobatic 23-yard touchdown catch on third-and-11 with 1:00 remaining in the first half.
- At Miami (11/11), saw action as a reserve at wide receiver and caught a touchdown. Gave the Titans an early 7-0 lead with a nine-yard touchdown catch on third-and-goal with 6:49 remaining in the first quarter.
- Against Houston (12/2), played in a reserve role at wide receiver and led the team with six receptions for a then career-best 78 yards. Set up the Titans' touchdown with a 38-yard grab down the right sideline in the third quarter.

#### COLLEGE:

- In four seasons at Baylor, Wright appeared in 50 games with 42 starts en route to becoming the most prolific receiver in school history. His career statistics included 302 receptions for 4,004 yards and 30 touchdowns, setting school records in all three categories. He added 75 rushing attempts for 425 yards and two touchdowns, and he passed for an additional 114 yards and two touchdowns. The owner or co-owner of 16 school records was a four-year starter and a three-time All-Big 12 honoree. He caught at least one pass in all 50 games during his career, setting a Bears consecutive-game receiving record, and had a team-record 19 contests with 100 or more receiving yards. His 4,479 career all-purpose yards likewise set a Baylor record. Between his junior and senior seasons, he had a streak of seven games with at least one touchdown grab.
- As a senior (2011), played in all 13 games with 12 starts as a slot receiver, totaling 108 receptions for 1,663 yards and 14 touchdowns. Earned firstteam All-American honors from Athlon, CBSSports.com, Phil Steele and Pro Football Weekly, and named second-team All-American by AP. Sl.com, Yahoo!/Rivals.com and FoxSportsNet.com. The Biletnikoff Award semi-finalist was named first-team All-Big 12 by league's coaches, AP, Dallas Morning News, ESPN.com, CBSSports.com, Yahoo!/Rivals.com, Fort Worth Star-Telegram, Kansas City Star, San Antonio Express-News, Waco Tribune-Herald and Phil Steele. Ranked third nationally and led the Big 12 in receiving yards, while placing seventh nationally and second in the conference with 8.3 receptions-per-game. Set school single-season records in receptions (108), receiving yards (1,663), receiving touchdowns

- Against Houston (12/29), hauled in a team-high five receptions for a (14), 100-yard games (nine), all-purpose yards (1,772) and consecutive games with a reception (tied own record with 13). His two 200-yard games marked a new career record for the Bears. Rushed 10 times for 72 yards, had five punt returns for 37 yards, and completed two-of-three passes for 55 yards and one touchdown.
  - As a junior (2010), played in all 13 games with 11 starts at the inside receiver position. Led the Bears with 78 catches for 952 yards and seven touchdowns. Set a then-school record for receptions in season (broke his own record as a senior). Finished third in school single-season history in receiving yardage and tied for eighth in touchdowns. Also rushed eight times for 53 yards, had two punt returns for five yards, and completed two-of-two passes for 59 yards and one touchdown. Totaled five 100-yard receiving games. Named second-team All-Big 12 by league's coaches, Phil Steele, Dallas Morning News and San Antonio Express-News, and received honorable mention honros from AP.
  - As a sophomore (2009), played in all 12 games with 11 starts at inside receiver and led team in receptions (66), receiving yards (740) and receiving touchdowns (four). Ranked third in school history in singleseason receptions. Earned second-team All-Big 12 honors from Waco Tribune-Herald and honorable mention from AP. Also recorded 28 rushing attempts for 132 yards and one score. Added four passing attempts (zero completions, two interceptions) and returned one kick for eight yards.
  - · As a freshman (2008), played in all 12 games with eight starts at inside receiver. Totaled 50 receptions for 649 yards and five touchdowns, leading the squad in all three categories. Set BU freshman records for receptions and receiving yards. Added 168 yards and one score on 29 carries.

- Single, and splits time between Nashville and Pittsburg, Texas.
- · Attended Pittsburg (Texas) High School, where he excelled as a quarterback and cornerback. Received second-team All-District 16-3A honors at both positions as a junior and senior. Earned second-team Class 3A All-State honors from the Texas Sports Writers Association and honorable mention by the Associated Press after registering five interceptions and a pair of touchdowns as a cornerback. As a senior quarterback, he rushed for 1,069 yards and 15 touchdowns while passing for 1,170 yards and nine touchdowns.
- · As an All-State basketball performer, Wright averaged 24.5 points, six rebounds, five assists and five steals per game en route to receiving 2007 East Texas Player of the Year honors from the Tyler Morning Telegram.
- Wright captured the 2007 Texas Class 3A state long jump title (24-0 3/4) as well as the state triple jump crown (48-5 1/4). He received the 2008 Class 3A gold medal in the triple jump with a state meet-record leap of 50-8 3/4 and placed fifth in the Class 3A ranks in the 100 meters. He has a top speed of 10.3 seconds in the 100.
- Served as a youth basketball coach while still in high school.
- List of favorites: (movies) comedies; (TV show) "The Game"; (actor) Mike Epps; (music artist) Lil' Wayne; (school subject) science; (car) Range Rover; (food) steak; (sports hero) Michael Jordan; and (video game) Madden NFL Football.
- Born Kendall Thomas Wright on Nov. 12, 1989 in Mount Pleasant, Texas.

						KENI	DALL	WR	IGH1	r'S GA	M	E-B	Y-G/	AME					
2012 Ten	nesse	e Titans			RE	CEIVING				2013 Ten	nesse	e Titans			RE	CEIVING			
Date		Орр.	W/L	P/S	No	Yds	Avg	Lg	TD	Date		Орр.	W/L	P/S	No	Yds	Avg	Lg	TD
Sept 9		NE	L	р	5	37	7.4	17	0	Sept 8	@	Pit	W	р	2	11	5.5	7	0
Sept 16	@	SD	L	Š	2	24	12.0	15t	1	Sept 15	@	Hou	L	р	7	54	7.7	14	1
Sept 23		Det	W	S	7	41	5.9	17	0	Sept 22		SD	W	р	6	71	11.8	19	0
Sept 30	@	Hou	L	S	4	46	11.5	20	1	Sept 29		NYJ	W	S	5	56	11.2	25	0
Oct 7	@	Min	L	S	9	66	7.3	10	0	Oct 6		KC	L	S	6	74	12.3	24	0
Oct 11		Pit	W	S	6	71	11.8	35	0	Oct 13	@	Sea	L	р	5	69	13.8	32	0
Oct 21	@	Buf	W	р	3	19	6.3	11	0	Oct 20		SF	L	S	9	98	10.9	21	0
Oct 28		Ind	L	р	4	47	11.8	23t	1	Nov 3	@	StL	W	S	3	69	23.0	45	0
Nov 4		Chi	L	p	2	30	15.0	18	0	Nov 10		Jax	L	S	7	78	11.1	26	0
Nov 11	@	Mia	W	р	1	9	9.0	9t	1	Nov 14		Ind	L	S	9	80	8.9	17	0
Nov 25	@	Jax	L	р	5	48	9.6	23	0	Nov 24	@	Oak	W	S	6	103	17.2	31	1
Dec 2		Hou	L	p	6	78	13.0	38	0	Dec 1	@	Ind	L	S	6	77	12.8	35	0
Dec 9	@	Ind	L	р	5	39	7.8	14	0	Dec 8	@	Den	L	S	2	17	8.5	13	0
Dec 17		NYJ	W	p	3	31	10.3	14	0	Dec 15		Ari	L	S	12	150	12.5	26	0
Dec 23	@	GB	L	ΙA						Dec 22	@	Jax	W	S	4	22	5.5	14	0
Dec 30		Jax	W	р	2	40	20.0	36	0	Dec 29		Hou	W	S	5	50	10.0	34	0
Totals			6-10	15/5	64	626	9.8	38	4	Totals			7-9	16/12	94	1,079	11.5	45	2
										•									

	KENDALL WRIGHT'S NFL STATISTICS													
REGU	LAR SEASON				RECI	EIVING				RUSH	ING			
Year	Team	GP	GS	No	Yds	Avg	Lg	TD	Att	Yds	Avg	Lg	TD	
2012	Tennessee	15	5	64	626	9.8	38	4	1	4	4.0	4	0	
2013	Tennessee	16	12	94	1,079	11.5	45	2	0	0	-	0	0	
NFL T	otals	31	17	158	1,705	10.8	45	6	1	4	4.0	4	0	

#### **Single-Game Highs**

Receptions - 12 vs. Arizona 12/15/13) Receiving Yards - 150 vs. Arizona 12/15/13) Long Reception - 45 at St. Louis (11/3/13)

Touchdowns - 1 (Six times, last at Oakland 11/24/13)

Rushes - 1 at Jacksonville (11/25/12) Rushing Yards - 4 at Jacksonville (11/25/12) Long Rush - 4 at Jacksonville (11/25/12)



## **ROOKIE FREE AGENTS**



### #26 RI'SHARD ANDERSON Cornerback • 5-11 • 194 • Syracuse

Signed by the Titans as an undrafted free agent on May 12, 2014...as a senior (2013), posted 30 tackles, four stops for a loss, and one interception... started all 13 games at cornerback...against Minnesota in the Texas Bowl, had three tackles and a pass breakup...as a junior (2012), started all 13 games at cornerback...posted 43 total tackles, with one for a loss, and an interception...helped Syracuse overcome West Virginia in the New Era Pinstripe Bowl, where he posted two tackles...as a sophomore (2011), played in 11 games, starting six, posted 22 total tackles, one for a loss...against Rutgers returned a fumble recovery 66 yards for a



touchdown...as a redshirt freshman (2010), missed the season due to a preseason shoulder injury...as a freshman (2009), played in seven games, posting six tackles...graduated in Spring 2014 with a degree in hospitality and food service management...high school/personal: attended American Heritage High School where he was rated the 40th-best cornerback prospect by ESPNU...missed most of 2008 with a foot injury...born Ri'Shard Toni Anderson on April 3, 1991 in Miramar, Fla.



## #35 ANTONIO ANDREWS Running Back • 5-10 • 225 • Western Kentucky

Signed by the Titans as an undrafted free agent on May 12, 2014...appeared in 42 games for Western Kentucky, starting 25 contests, including starts in his last 24 appearances...gained 3,674 yards with 29 touchdowns on 618 carries (5.9 avg.)...scored 198 points on 33 total touchdowns...amassed 6,799 all-purpose yards, an average of 161.9 yards per game...as a senior (2013), started all 12 contests and rushed for 1,730 yards to break his own school record by two yards...rushed for a career-high 16 touchdowns on 267 carries (6.5 avg.)...named Sun Belt Conference Most Valuable Player and Offensive Player of the Year by The NFL Draft Report...a



finalist for the Paul Hornung Award and Lee Roy Selmon Spirit Award... semi-finalist for the Doak Walker Award...as a junior (2012), posted 1,728 yards on 304 carries, ranking third in the nation for rushing...added 37 catches for 432 yards, 234 yards on 19 punt returns and 767 yards on 28 kickoff returns...led the nation with 3,161 all-purpose yards, the secondhighest total in a season by an NCAA Football Bowl Subdivision player.... as a sophomore (2011), appeared in eight games as a reserve tailback, seeing most of his action on special teams...used as a quarterback in the "wildcat" formation, but did not attempt any passes...his 590 all-purpose yards consisted of 42 yards on 15 carries, 16 yards on two catches, 27 yards on four punt returns and 505 yards on 18 kickoff returns (28.0 avg.)... as a redshirt freshman (2010), played in eight contests...gained 174 yards on the ground, 37 yards receiving...spent the bulk of his freshman season on special teams, averaging 21.6 yards as a kickoff returner and 4.8 yards on punt returns...majored in exercise science...high school/personal: attended Fort Campbell (Ky.) High School...two-time All-District and All-Class 2A selection...named the state of Kentucky's "Mr. Football" as a dual-threat quarterback during his senior season...also chosen as the Kentucky Gatorade Player of the Year after he led his team to their second consecutive state title in 2009...compiled a 29-0 record as a starter during his last two prep seasons (team's only loss in 2008 came with Andrews sidelined)...the two-time All-State and three-time Academic All-State selection was named MVP in both the 2008 and 2009 state championship games...registered 1,597 yards rushing and threw for 1,667 yards during his final campaign... lettered four times each in football, basketball and baseball, adding two more letters in track...born Aug. 17, 1992.



### #4 TRAVIS COONS Kicker • 6-1 • 194 • Washington

Signed by the Titans as an undrafted free agent on May 16, 2014...spent two seasons with Washington and made 24 total field goals on 30 attempts (80.0 pct.)...he also averaged 40.1 yards on 116 punts... prior to arriving at Washington, spent two years at Mt. San Antonio Community College...as a senior (2013), appeared in all 13 games and handled all field goals, PATs and punts for the Huskies...made 15 of his 16 field goal attempts 62 of his 63 extra point attempts...also punted 62 times for an average of 40.4 yards per punt...credited with eight touchbacks on 57 kickoffs...named second-team All-Pac-12 as a punter and honorable mention All-



Pac-12 as a placekicker...won the Sports Radio KJR Most Valuable Player award for special teams at the team's postseason awards banquet and also won the Academic Achievement Award...made a career-long 48-yard field goal, as well as another from 39, in the Apple Cup win over Washington State...as a junior (2012), played in all 13 games in his first season with the Huskies and made nine of his 14 field goal attempts and all 39 of his extra point attempts...averaged 39.8 yards on 54 punts...at Mt. San Antonio College (Walnut, Calif.), helped the Mounties to a 10-2 overall record, the Southern California championship and a trip to the California state title game...graduated in June 2014 with a degree in American Ethnic Studies... high school/personal: attended Alta Loma (Calif.) High School...in preparation for the NFL worked out with former NFL kicker Michael Husted and special teams coach Gary Zauner...born Travis Charles Coons on Feb. 6, 1992 in Alta Loma, California.

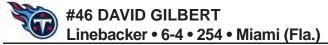


### #41 JAMES GAYLE Linebacker • 6-4 • 259 • Virginia Tech

Signed by the Titans as an undrafted free agent on May 12, 2014...begins the 2014 season on injured reserve after being injured during offseason workouts...started 39 of 59 games at Virginia Tech, including 13 at strongside defensive end and 26 on the weakside...credited with 138 tackles, as he caused two fumbles and deflected two passes... registered 22.0 sacks for minus 117 yards, ranking 22nd on the Atlantic Coast Conference careerrecord chart...totaled 40.5 stops for losses of 161 yards...produced 93 quarterback pressures...as a senior (2013), started all 13 games at a new position of strongside defensive end and delivered 44



tackles...ranked second on the team with six sacks for minus 24 yards... led the team for the second straight year with 34 quarterback pressures and registered 10.5 stops for losses totaling 35 yards...named All-American Super Sleeper and a second-team All-Atlantic Coast Conference choice by The NFL Draft Report...named to All-ACC second team and the media accorded him honorable mention...as a junior (2012), started 11 of the 13 games he played in, lining up as a 271-pound weakside defensive end, recording 43 tackles with a pass deflection, leading the team with 27 quarterback pressures...posted five sacks for minus 31 yards and 11.0 stops for losses of 49 yards earned first-team All-ACC honors from The NFL Draft Report and was named second-team by the league's coaches...as a sophomore (2011), started 13 games and finished with 38 tackles, leading the team with seven sacks for minus 44 yards and ranking second with 20 quarterback pressures and 12.5 stops for losses of 54 yards...as a redshirt freshman (2010), appeared in all 14 games, twice starting at weakside end...recorded 13 tackles with 12 quarterback pressures, four sacks for minus 18 yards and 6.5 stops for losses of 23 yards...also caused one fumble...majored in sociology with a concentration in crime and deviance... high school/personal: attended Bethel (Hampton, Va.) High School... earned second-team All-Peninsula District honors as a defensive end, after he recorded 96 tackles and 12 sacks his senior season...a three-star recruit by Rivals.com, he was rated the 25th-best strong-side defensive end in the nation and the 22nd-best player in the state of Virginia by that recruiting service...born James Rashaan Gayle on Feb. 15, 1991 in Los Angeles, Calif.



Signed by the Titans as an undrafted free agent on May 19, 2014...played in 12 games at Miami (Fla.) after spending four years at Wisconsin...in 55 total games (17 starts), he registered 89 total tackles, nine sacks, 16 tackles for loss, four forced fumbles, three fumble recoveries and one pass defensed... received a medical redshirt after suffering an injury in 2011...as a redshirt senior (2013), transferred to Miami at start of camp in August...played in 12 games along defensive line, recording 10 tackles, 1.5 tackles for loss, 0.5 sacks and two fumble recoveries...as a redshirt junior (2012), played in 14 games for Wisconsin with 13 starts...posted 42



total tackles, 9.5 tackles for loss, four sacks and three forced fumbles... consensus honorable mention All-Big Ten selection...recorded two tackles against Stanford in Rose Bowl on Jan. 1...as a junior (2011), started first four games of season before suffering season-ending foot injury...posted 10 tackes, 3.5 for a loss, three sacks, and one forced fumble...as a sophomore (2010), played in all 13 games, posting 21 tackles, 1.5 for a loss, and 1.5 sacks...as a freshman (2009), played in 12 of 13 games, accruing six tackles and a forced fumble...graduated from Wisconsin in August 2013 with a major in political science...high school/personal: attended Northeast (Oakland Park, Fla.) High School...ranked as the No. 12 defensive end in the nation and 44th-best player in the state of Florida by Rivals. com...team captain as senior with 73 tackles, 15 sacks, five tackles for loss and 16 quarterback hurries...posted 130 tackles, 22 tackles for loss and 24 quarterback sacks in his high school career...born David Richard Gilbert on Oct. 31, 1991 in Savanna la Mar, Jamaica.



Signed by the Titans as an undrafted free agent on May 19, 2014...appeared in 49 games with eight starts and made 39 receptions for 504 yards and three touchdowns in addition to a 22-yard touchdown run...as a senior (2013), made five starts while appearing in 11 games, missing only the contest at No. 1 Alabama...finished the year with 12 catches for 141 yards and one touchdown plus a 22-yard touchdown run...as a junior (2012), saw action in all 12 games with one start and made 14 catches for 193 yards and two touchdowns...as a sophomore (2011), played in all 13 games and made two starts...as a freshman (2010), appeared



in all 13 games for the Razorbacks, seeing action at wide receiver and on special teams...caught four passes for 85 yards...high school/personal: played both wide receiver and defensive back at Greater Atlanta Christian School...ranked as the No. 76 athlete in the nation by Rivals.com and the No. 61 recruit in the state of Georgia...during his high school career had 133 receptions for nearly 2,400 yards and 18 touchdowns...as a high school senior had 51 catches for 710 yards and seven touchdowns and earned honorable mention class 2A All-State honors...born McKinley Julian Horton on Dec. 12, 1991 in Norcross, Ga.



Signed by the Titans as an undrafted free agent on May 12, 2014...played in 52 games with 50 starts at Oklahoma—18 starts at left guard and 32 at center...was on the field for a total of 3,410 offensive snaps...as a senior (2013), started all 13 games at center, recording 97 knockdowns in 942 plays...helped the Sooners rank 18th in the nation in rushing (2,911 yards), as he delivered 10 touchdown-resulting blocks...named the Capital One Academic All-Amercian of the Year and won the Wuerffel Trophy and Selmon Spirit Award...won team's Don Key Award...won Pat Tillman Award at the East-West Shrine Game...



unanimous All-Conference choice...earned first-team All-American honors from the American Football Coaches Association, CBS Sports and Walter Camp, in addition to receiving second-team accolades from Associated Press and third-team honors from The NFL Draft Report...Rimington Trophy finalist...later named the 2014 Big 12 Sportsperson of the Year for sportsmanship, community service and academic achievement...as a junior (2012), started 12 games at center...led the team with 82 knockdowns on 929 snaps...earned All-Big 12 Conference first-team honors from the league's coaches, Associated Press, The NFL Draft Report, Dallas Morning News, San Antonio Express-News, Waco Tribune-Herald and ESPN.com...named Big 12 Offensive Lineman of the Year...as a sophomore (2011), started the team's first three games at left guard before sliding over to center for seven contests...returned to left guard for the final three games of the season...earned third-team AP All-American honors and firstteam AP All-Conference honors...as a redshirt freshman (2010), started at left guard in the final 12 games of the season while playing in all 14 contests...earned honorable mention All-Big 12 by AP...named first-team Academic All-Big 12...redshirted in 2009...graduated in May 2013 with a 4.0 GPA in multidisciplinary studies with a focus in medical sciences...began graduate school...high school/personal: attended Bishop McGuinness (Oklahoma City, Okla.) High School, lettering four times in football and starting at tight end and defensive end in each of his final three seasons...helped his high school football team capture two state championships...accounted for 29 receptions for 542 yards and nine touchdowns in 2008, and also recorded 68 tackles and two interceptions, including six sacks...four-year starter and three-time state champion in basketball...participated in a study abroad program in Ireland in 2013...traveled to Haiti on a humanitarian trip in 2012...last name pronounced EYE-kerd...born Gabriel Jacob Ikard on Sept. 26, 1990 in Oklahoma City, Okla.



## #45 WAYMON JAMES Running Back • 5-8 • 203 • Texas Christian

Signed by the Titans as an undrafted free agent on May 19, 2014...as a senior (2013), started in seven of the nine contests in which he appeared... closed his career as TCU's all-time leader in yards per carry (6.42)...finished third on the team with 242 rushing yards and four rushing touchdowns... his eight receptions on the season placed second for TCU tailbacks...had at least one reception in six of his nine games...as a junior (2012), was TCU's leading rusher until his season came to a close due to injury in the fourth quarter of a week two contest at Kansas...had already accumulated 168 yards rushing on a 9.9 per carry mark and a touchdown for the season at the time of the injury...



as a sophomore (2011), appeared in all 13 games with one start...posted 875 yards as TCU's top rusher, averaging 7.2 yards per carry, and registered seven touchdowns...had three 100-yard rushing performances...as a redshirt freshman (2010), played in 11 games...placed third on the team in carries (87), rushing yards (513) and average yards per game (46.6)... was fifth on the squad with five rushing touchdowns...ranked fourth for TCU in all-purpose yards per game (46.6) and fifth in scoring with 36 points... rushed for 24 yards on four carries in the 21-19 Rose Bowl win over No. 5 Wisconsin...high school/personal: attended Sherman High School and was a four-star recruit by Rivals.com and rated by Rivals as the 10th-best back in the nation...ran for 1,939 yards and 26 touchdowns as a senior while averaging 11.3 yards per carry...born Waymon Jerraid James on Jan. 24, 1991 in Sherman, Texas.



## #64 JUSTIN McCRAY Guard • 6-3 • 321 • Central Florida

Signed by the Titans as an undrafted free agent on May 12, 2014...in four seasons with Central Florida, played in 45 games with 32 starts...as a senior (2013), started all 13 games, 11 at right guard and two at right tackle...named a team captain...was a nominee for the Wuerffel Trophy...named a first-team Athletic Conference All-American...selected as UCF's Outstanding Offensive Lineman and won the team's Iron Man Award...as a junior (2012), started seven games at right tackle and seven at right guard...as a sophomore (2011) appeared in 11 games with five starts at right guard...as a freshman (2010) voted onto the Conference USA All-



Freshman Team after appearing in seven games as a reserve offensive lineman...graduated in May 2014 with a degree in interpersonal/organizational communication and a minor in business...one of three brothers to play offensive line at UCF, along with his twin, Jordan, and his older brother, Cliff...the McCray brothers appeared on the field together for the first time in 2010...high school/personal: played at Miami (Fla.) Southridge High School...team went undefeated in the 2009 regular season, winning the district championship, before losing in the state playoffs...named to the Miami Herald All-Dade County team as a senior for making 63 pancake blocks and not allowing a sack...district champion in wrestling as both a sophomore and a junior...member of the National Honor Society...his twin brother, Jordan, was signed by the Green Bay Packers as a rookie free agent in 2014... born Justin Dominique McCray on May 31, 1992 in Miami, Fla.



## #79 VIONDY MERISMA Tackle • 6-2 • 294 • American International

Signed by the Titans as an undrafted free agent on May 19, 2014...appeared in 26 games at American International...as a senior (2013), started in all 11 games on the offensive line...named a first team Northeast-10 All-Conference selection and Division II All-American...as a junior (2012), appeared in six games on the offensive line...as a sophomore (2011), was limited to six games on the offensive line due to injury, missing each of the team's first four games...as a freshman (2010), appeared in three of the team's 10 games on the offensive line...majored in economics/finance...high school/personal: 2009 graduate of Waltham (Mass.) High School...was named the league's Lineman of the



Year and was a league all-star as a senior after starting all 10 games at right tackle...selected to play in the Shriners All-Star Game...as a junior appeared in three games as a tight end...also earned all-league honors as a member of the basketball team...born Viondy Claude Merisma on June 20, 1991 in Waltham, Mass.



## #73 WILL POEHLS Tackle • 6-8 • 334 • Montana

Signed by the Titans as an undrafted free agent on May 16, 2014...a two-year starter who played in 45 career games, he started in 27 contests...as a senior (2013), started in all 13 games for the 10-3 Grizzlies at right guard...second team All-Big Sky Conference selection...as a junior (2012), started in all 11 games at right guard...as a sophomore (2011), played in all 14 games and started in two (at Tennessee and versus Cal Poly)...as a freshman (2010), played as a reserve...majored in sociology... high school/personal: at Chandler (Ariz.) High School, earned three letters in both football and wrestling and was a team captain in both sports... was a 5A first-team All-State and All-Region se-



lection as a senior and All-Region as a junior...had a record of 16-2 as a heavyweight wrestler his junior season...last name pronounced "Pales"... born William Robert Poehls on Nov. 27, 1991 in Chandler, Ariz.

## #16 JAZ REYNOLDS Wide Receiver • 6-2 • 201 • Oklahoma

Signed by the Titans as an undrafted free agent on May 12, 2014...in four seasons at Oklahoma, played in 31 games and totaled 68 receptions for 1,187 yards and six touchdowns...finished his career in the Top 10 all-time for yards per catch at Oklahoma...as a senior (2013), played in 12 of 13 games, missing the Texas Tech contest (10/26)...posted 14 receptions for 216 yards, averaging 15.4 yards per reception and registering one touchdown...as a junior (2012), did not play...as a sophomore (2011), played in 10 of the 13 games, starting six contests, while posting 41 receptions for 715 total yards with an average of 17.4 yards per reception and a to-



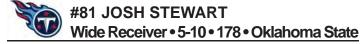
tal of five touchdowns...as a redshirt freshman (2010), redshirted...as a freshman (2009), played in nine games, posting 13 receptions for 256 total yards, averaging 19.7 yards per reception...high school/personal: attended Eisenhower High School in Houston, Texas...PrepStar All-Midlands Region team...sat out most of his senior year due to an ankle injury...had 31 receptions for 620 yards with five touchdowns his junior year...had 20 receptions for 500 yards as a sophomore...born Jazmon Reynolds on Feb. 26, 1991 in Houston, Texas.



Signed by the Titans as an undrafted free agent on May 12, 2014...played in 52 career games at Louisville with 51 starts...notched 197 tackles, four interceptions, 14 tackles for loss, five forced fumbles, three fumble recoveries and 22 passes defensed... as a senior (2013), started all 13 games at safety... posted 45 tackles, two tackles for loss, three interceptions, one sack, and five passes defensed... first-team AAC All-Conference...had four solo stops and one interception in road win over No. 23 Cincinnati...as a junior (2012), started all 13 games at safety with 73 tackles, two tackles for loss, one forced fumble, one fumble recovery and seven pass



breakups... tallied seven tackles and a pass breakup in the Sugar Bowl win over Florida...as a sophomore (2011), started all 13 games at safety and registered 84 tackles, four tackles for loss, three forced fumbles, one fumble recovery, one interception and nine pass breakups...had stretch of three consecutive games with 10 or more tackles (West Virginia, Pittsburgh, Connecticut)...as a redshirt freshman (2010), made first career start against Eastern Kentucky in second game of season and never left the starting lineup again...led the team with 88 tackles, six tackles for loss, one sack, one forced fumble, one fumble recovery, and one pass breakup...redshirted in 2009...graduated with a degree in sports administration in December 2012...high school/personal: played at Riverdale (Ga.) High School as both wide receiver and safety...caught 30 passes for 650 yards and five touchdowns...also recorded 44 tackles and a forced fumble on defense... was named team captain as a senior...earned first-team All-County honors at safety...was a first-team All-Region selection...earned second-team All-Conference honors at wide receiver...caught 25 passes for 700 yards and three touchdowns during his junior campaign...born Hakeem Jewayne Smith on Nov. 9, 1989 in Jonesboro, Ga.



Signed by the Titans as an undrafted free agent on May 12, 2014...begins the 2014 season on injured reserve after being injured during offseason work-outs...declared for the NFL Draft following his junior season in 2013-14...was the Big 12's leading receiver in both catches and yards in 2012...finished his career sixth all-time at Oklahoma State with 2,204 receiving yards and fourth all-time with 180 career receptions...ranked ninth all-time at OSU with 438 punt return yards...as a junior (2013), posted 60 receptions for 703 yards, 95.67 all-purpose yards per game, 58.9 receiving yards per game, 368 to-tal punt return yards with a punt return average of 16.7 yards...as a sophomore (2012), ended the



season with 101 receptions to rank 10th nationally in catches per game (7.8), with 1,210 total receiving yards, 93.1 receiving yards per game, 107.9 all-purpose yards per game...as a freshman (2011), caught 18 passes and averaged 15.3 yards per catch...high school/personal: attended Denton Guyer High School...as a senior, caught 56 passes for 971 yards with 10 scores while he had 85 tackles and seven interceptions on defense...played on a state finalist team...honorable mention all-stater...SuperPrep all-region selection and rated as the No. 60 recruit in Texas...born Joshua Montel Stewart on Oct. 22, 1992 in New Orleans, La.




Signed by the Titans as an undrafted free agent on May 12, 2014...spent two years at Trinity Valley Community College (2010-11) and two years at Texas A&M (2012-13)...as a senior (2013) started and played in each of the Aggies' 13 games finishing with 51 receptions for 818 total yards with a 16.0 yard average per catch and five receiving touchdowns...averaged 62.9 yards per game...as a junior (2012) caught eight passes for 85 yards with a long of 17 yards while seeing action in 12 of 13 games...saw action in the final 12 games of the season...grabbed a season-high three catches for 30 yards against Missouri...at Trinity Valley Com-



munity College (2010-11), caught 44 passes for 864 yards and 10 touch-downs while helping the Cardinals to an 8-3 record and the second round of the playoffs in 2011... Citizens Bank Bowl Player of the Game in 2011... started five games as a freshman while helping Trinity Valley CC advance to the second round of the playoffs in 2010...rated the No. 33 JUCO player nationally and the No. 6 wide receiver by SuperPrep...high school/personal: attended Hillsboro High School...born Derel Tedmound Walker on June 29, 1991 in Hillsboro, Texas.

## #18 ERIC WARD Wide Receiver • 5-11 • 203 • Texas Tech

Signed by the Titans as an undrafted free agent on May 12, 2014...begins the 2014 season on injured reserve after being injured during offseason workouts...played in 48 games for Texas Tech...as a senior (2013), played in all 13 games (12 starts) with 83 receptions, 947 yards and eight touchdowns while averaging 11.4 yards/catch and 72.8 yards/game...led the team in receiving touchdowns... second on the team in receptions, receiving yards and receiving yards/game...made 36 career starts - ranked most among active players...had at least seven receptions in eight games...as a junior (2012), played in 12 games (12 starts) with 82 receptions, a team-leading 1,053 receiving yards and



12 receiving touchdowns...averaged 87.8 receiving yards/game...averaged 12.8 yards/reception...five 100-yard receiving performances this season (7 career)...as a sophomore (2011), played in 12 games (11 starts) leading the team with 84 receptions, 800 receiving yards, 11 receiving touchdowns and averaging 66.7 yards receiving per game...averaged 9.5 yards per catch...as a redshirt freshman (2010), Played in 11 games (one start) making six receptions for 63 yards receiving (10.5 avg.) and also made two tackles (both solo) on the season...high school/personal: four-star (Rivals.com, Scout.com) wide receiver from Rider High School in Wichita Falls, Texas... grabbed 53 catches for 1,063 yards and 15 touchdowns during junior season...born Eric Ward on July 24, 1990 in Witchita Falls, Texas.

## #40 WINSTON WRIGHT Cornerback• 5-10 • 190 • South Dakota State

Signed by the Titans as an undrafted free agent on May 19, 2014...prior to his time at South Dakota State, redshirted at Missouri...as a senior (2013), started in all 14 games at cornerback...posted 52 tackles, two stops for a loss, one sack, four forced fumbles, four interceptions, two passes blocked, one blocked kick and a touchdown...named 2013 Sport Network third team All-American...selected to the 2013 Allstate Good Works team...as a junior (2012), started all 13 games at cornerback...led team with four fumble recoveries and finished fifth on squad with 59 tackles...logged at least one tackle in all 13 games...as a sophomore (2011), played



in 11 games, posting 57 tackles, three stops for a loss, one forced fumble, one fumble recovery, three interceptions, seven pass breakups and one touchdown...as a redshirt freshman (2010), saw action in all 11 games as a member of the secondary and on special teams...as a freshman (2009), redshirted at Missouri during 2009 season...was honored as Scout Defense Player of the Week prior to Kansas State game...majored in entreprenuerial studies at South Dakota State...high school/personal: attended Blue Springs South High School...played in Missouri vs. Kansas All-Star Game after senior season...rushed for 1,000 yards and 14 touchdowns, adding 17 receptions for 253 yards during senior season...has served as a motivational speaker...born Winston Mark Wright on March 16, 1991 in Lee's Summit, Mo.



**2013 REVIEW** 

Tennessee Titans 2014 Media Guide 2013 Review

### 2013–2014 TITANS TRANSACTIONS

<u>2013</u>			STAFFORD
January 14	Signed WR MICHAEL CALVIN, G KASEY STUDDARD	June 5	Signed third-round choice LB ZAVIAR GOODEN
,	and WR ROBERTO WALLACE to future contracts	June 6	Terminated vested veteran C/G EUGENE AMANO
January 17	Fired linebackers coach FRANK BUSH, special teams	June 13	Signed second-round choice WR JUSTIN HUNTER
· · · · · · · · · · · · · · · · · · ·	coach ALAN LOWRY, running backs coach JIM SKIPPER	June 19	Signed free agent T BARRY RICHARDSON
	and tight ends coach JOHN ZERNHELT; hired SHAWN	June 20	Signed third-round choice BLIDI WREH-WILSON
	JEFFERSON as wide receivers coach, GEORGE	July 24	Waived RB ALVESTER ALEXANDER and QB NATHAN
	HENSHAW as tight ends coach and SYLVESTER CROOM	ouly 2 !	ENDERLE; signed free agent RB JACKIE BATTLE and TE
	as running backs coach; moved DAVE RAGONE from wide		DeMARCO COSBY
	receivers coach to quarterbacks coach, NATE KACZOR	July 25	Declared S ROBERT JOHNSON and TE DELANIE
	from assistant offensive line coach to special teams coach	ouly 25	WALKER physically unable to perform
	and CHET PARLAVECCHIO from special teams assistant	July 26	Declared WR KEVIN WALTER physically unable to perform
	to linebackers coach; signed QB NATHAN ENDERLE to a	July 30	Signed first-round choice G CHANCE WARMACK
	future contract	-	Waived WR TRAVIS HARVEY; signed free agent WR
February 7	Hired GREGG WILLIAMS as senior assistant/defense	July 31	JUSTIN HILTON
	coach; moved ARTHUR SMITH from offensive assistant/	August 6	
	quality control to offensive line/tight end assistant	August 6	Waived injured CB MATTHEW PIERCE; signed free agent LB KADARRON ANDERSON
February 13	Waived LB KEVIN MALAST	A 0	
February 18	Hired STEVE HOFFMAN as assistant special teams coach	August 8	Waived CB MATTHEW PIERCE from reserve/injured with
March 1	Signed free agent S GEORGE WILSON		an injury settlement
March 12	Placed <b>G STEVE HUTCHINSON</b> on the reserve/retired	August 11	Waived LB THADDEUS GIBSON; waived S ROBERT
	list; terminated vested veteran S JORDAN BABINEAUX;		JOHNSON failed physical; signed free agent LB GARY
	waived G MITCH PETRUS		GUYTON and S COREY LYNCH
March 14	Signed unrestricted free agents LB MOISE FOKOU, RB	August 19	Moved TE DELANIE WALKER from Physically Unable to
Maron 14	SHONN GREENE, DT SAMMIE HILL, G ANDY LEVITRE	_	Perform to active roster
	and TE DELANIE WALKER	August 26	Terminated vested veteran T BARRY RICHARDSON;
March 15	Re-signed unrestricted free agent RB DARIUS REYNAUD		waived LB KADARRON ANDERSON, C ELOY
March 18	Terminated vested veteran QB MATT HASSELBECK; re-		ATKINSON, CB GEORGE BAKER, K MAIKON BONANI,
Walcii 10	signed unrestricted free agent FB QUINN JOHNSON		WR DIONDRE BOREL, WR JUSTIN HILTON, G OSCAR
March 20	Signed unrestricted free agent G/C ROB TURNER		JOHNSON, WR ROBERTO WALLACE, TE MARTELL
March 26	Signed free agents QB RYAN FITZPATRICK and S		WEBB and S TRACY WILSON; waived injured LB GREG
IVIAI CII 20	BERNARD POLLARD		JONES; waived TE DeMARCO COSBY with an injury settlement
March 20		A	
March 28	Signed unrestricted free agent DE ROPATI PITOITUA	August 27	Walter on receive/physically unable to perform list
April 4	Signed free agent WR KEVIN WALTER	A	WALTER on reserve/physically unable to perform list
April 5	Signed unrestricted free agent C/G CHRIS SPENCER	August 30	Terminated vested veterans LB GARY GUYTON, RB JALEN PARMELE and G KASEY STUDDARD; waived
April 19	Waived RB DARREN EVANS		S AL AFALAVA, T DANIEL BALDRIDGE, DT ZACH
April 22	Re-signed restricted free agent C/G FERNANDO VELASCO		CLAYTON, DT DaJOHN HARRIS, DE NIGEL NICHOLAS
April 25	Drafted <b>G CHANCE WARMACK</b> (first round, 10th overall)		and WR DONTEL WATKINS; waived injured TE BRANDON
April 26	Traded a 2013 second round selection (40th overall), a		BARDEN
	2013 seventh round selection (216th overall) and a 2014	August 31	Placed WR MARC MARIANI on injured reserve; terminated
	third round selection to San Francisco for the 49ers' 2013	June	vested veterans S COREY LYNCH, LB TIM SHAW and C/G
	second round selection (34th overall); drafted WR JUSTIN		FERNANDO VELASCO; waived DT STEFAN CHARLES,
	HUNTER (second round, 34th overall), CB BLIDI WREH-		TE JACK DOYLE, FB COLLIN MOONEY, WR RASHAD
	WILSON (third round, 70th overall) and LB ZAVIAR GOODEN (third round, 97th overall)		ROSS, QB RUSTY SMITH, LB SCOTT SOLOMON, LB
A	Drafted C BRIAN SCHWENKE (fourth round, 107th		JONATHAN WILLARD and CB KHALID WOOTEN; waived
April 27	overall), <b>DE LAVAR EDWARDS</b> (fifth round, 142nd overall),		LB GREG JONES from reserve/injured with an injury
	CB KHALID WOOTEN (sixth round, 202nd overall) and S		settlement
	DAIMION STAFFORD (seventh round, 248th overall)	September 1	Signed DT STEFAN CHARLES, FB COLLIN MOONEY,
May 1	•		WR RASHAD ROSS, LB JONATHAN WILLARD and CB
IVIAY I	Terminated vested veteran WR LAVELLE HAWKINS; waived WR MICHAEL CALVIN and S SUAESI TUIMAUNEI		KHALID WOOTEN to the practice squad
May 9	Waived RB JAMIE HARPER; signed unrestricted free agent	September 2	Signed T AL NETTER, TE ADAM SCHILTZ and QB RUSTY
May 8	RB JALEN PARMELE		SMITH to the practice squad
Mov 10	Signed the following undrafted free agents: C ELOY	September 7	Placed FB QUINN JOHNSON on injured reserve; signed
May 10	ATKINSON, CB GEORGE BAKER, K MAIKON BONANI,		FB COLLIN MOONEY from the practice squad to the active
	DT STEFAN CHARLES, TE JOHN DOYLE, WR TRAVIS		roster
	HARVEY, RB STEFPHON JEFFERSON, G OSCAR	September 1	0 Terminated vested veterans FB QUINN JOHNSON and
	JOHNSON, DE NIGEL NICHOLAS, CB MATTHEW		S MARKELLE MARTIN from injured reserve with injury
	PIERCE, WR RASHAD ROSS, T MATT SEWELL, WR		settlements; signed T JEFF ADAMS to the practice squad
	DONTEL WATKINS, LB JONATHAN WILLARD, LB TOM	October 5	Terminated vested veterans DE KEYUNTA DAWSON;
	WORT		signed QB RUSTY SMITH from the practice squad to the
May 11	Waived LB TOM WORT failed physical		active roster
May 13	Signed unrestricted free agent DT ANTONIO JOHNSON	October 8	Released T AL NETTER from the practice squad; signed
May 14	Waived T MATT SEWELL left squad		LB BRANDON COPELAND and RB KENDALL GASKINS
-	•		to the practice squad; waived TE BRANDON BARDEN
May 15	Waived RB STEFPHON JEFFERSON; signed free agent RB ALVESTER ALEXANDER and LB GREG JONES		from reserve/injured
May 20		October 16	Waived WR MICHAEL PRESTON; signed free agent LB
May 30	Signed fourth-round choice C BRIAN SCHWENKE, fifth- round choice DE LAVAR EDWARDS, sixth-round choice CB		ZAC DILES
	KHALID WOOTEN and seventh-round choice S DAIMION	October 18	Released RB KENDALL GASKINS from the practice
	TABLED HOOTER and Seventin round enouge & DAIWHON		squad; signed WR MICHAEL PRESTON to the practice

Tennessee Titans 2014 Media Guide 2013 Review

2013-2014 TI		

	2013–2014 IIIAN	IS TRANS	ACTIONS
	squad	<u> </u>	McNULTY as quarterbacks coach and KEVIN PATULLO as
October 21	Terminated vested veteran RB DARIUS REYNAUD		assistant wide receivers coach
October 28	Signed free agent S COREY LYNCH	January 23	Hired BOB BOSTAD as offensive line coach and GIFF
October 30	Placed <b>G/C ROB TURNER</b> on injured reserve; signed	,	SMITH as defensive line coach
00.000.00	free agent G/T PAT McQUISTAN; released WR RASHAD	January 28	Hired MIKE SULLIVAN as assistant offensive line coach
	ROSS from the practice squad; practice squad DT STEFAN	January 30	Hired NICK EASON as assistant defensive line coach
	CHARLES signed to the Buffalo Bills active roster; signed	February 4	Hired CANNON MATTHEWS as quality control coordinato
	G OSCAR JOHNSON and DT CHIGBO ANUNOBY to the		- defense
	practice squad	March 12	Re-signed unrestricted free agent DE ROPATI PITOITUA
November 5	Released LB BRANDON COPELAND from the practice		terminated vested veteran T DAVID STEWART with a failed
	squad; signed <b>WR DEVON WYLIE</b> to the practice squad		physical
November 12	Placed QB JAKE LOCKER on injured reserve; waived	March 13	Signed unrestricted free agents RB DEXTER McCLUSTER
	C/T PAT McQUISTAN; signed free agent C/G KEVIN MATTHEWS; signed WR DEVON WYLIE from the		and DE AL WOODS
	practice squad to the active roster; signed LB BRANDON	March 14	Signed unrestricted free agents QB CHARLIE
	COPELAND to the practice squad		WHITEHURST and LB WESLEY WOODYARD; terminated vested veteran QB RYAN FITZPATRICK
November 18	Placed CB TOMMIE CAMPBELL on injured reserve; signed	March 15	Signed unrestricted free agent T MICHAEL OHER
	free agent QB JOHN SKELTON	March 19	Terminated vested veteran K ROB BIRONAS
November 22	Claimed <b>DB MICAH PELLERIN</b> off waivers from the Dallas	March 26	Re-signed unrestricted free agent DT ANTONIO JOHNSON
	Cowboys; waived S COREY LYNCH	Walch 20	and WR MARC MARIANI
November 26	Waived C/G KEVIN MATTHEWS and WR DEVON WYLIE;	March 27	Re-signed unrestricted free agent RB LEON WASHINGTON
	placed <b>DT CHIGBO ANUNOBY</b> on practice squad/injured;	March 28	Signed unrestricted free agent LB SHAUN PHILLIPS
	placed <b>S MICHAEL GRIFFIN</b> on the reserve/suspended list	April 3	Signed unrestricted free agent G/C ERIC OLSEN
	by the league for repeated violations of player safety rules	April 7	Terminated vested veteran RB CHRIS JOHNSON; waived
November 27	Signed free agents RB LEON WASHINGTON and S		DE ADEWALE OJOMO; signed unrestricted free agent C/O
	SHANN SCHILLINGER; signed DT FRANK KEARSE and C/G TYLER HORN to the practice squad; released G		CHRIS SPENCER
	OSCAR JOHNSON from the practice squad	May 2	Signed free agent WR BRIAN ROBISKIE
November 28	Signed free agent C/G KEVIN MATTHEWS	May 8	Drafted T TAYLOR LEWAN (first round, 11th overall)
December 3	Placed <b>FB COLLIN MOONEY</b> on injured reserve; waived	May 9	Traded a 2014 second round selection (42nd overall) to
December o	LB ZAC DILES and S SHANN SCHILLINGER; signed		Philadelphia for the Eagles' 2014 second round selection
	free agent FB QUINN JOHNSON; activated S MICHAEL		(54th overall) and the Eagles' 2014 fourth round selection
	GRIFFIN from the reserve/suspended list		(122nd overall); drafted RB BISHOP SANKEY (second
December 4	Signed free agent TE VISANTHE SHIANCOE	May 40	round, 54th overall)
December 7	Waived C/G KEVIN MATTHEWS; signed WR MICHAEL	May 10	Drafted DL DaQUAN JONES (fourth round, 112nd overall) DB MARQUESTON HUFF (fourth round, 122nd overall)
	<b>PRESTON</b> from the practice squad to the active roster		LB AVERY WILLIAMSON (fifth round, 151st overall)
December 10	Waived TE VISANTHE SHIANCOE; signed free agent C/G		Traded a 2014 sixth round selection (186th overall) and a
	KEVIN MATTHEWS		2014 seventh round selection (228th overall) to Washington
	Signed <b>DE ADEWALE OJOMO</b> to the practice squad		for the Redskins' 2014 sixth round selection (178th overall)
December 17	Waived <b>QB JOHN SKELTON</b> ; signed <b>QB TYLER WILSON</b> from the Oakland Raiders' practice squad		drafted QB ZACH METTENBERGER (seventh round
Docombor 19	Placed CB COTY SENSABAUGH on injured reserve; signed		178th overall)
December 16	CB KHALID WOOTEN from the practice squad to the active	May 12	Signed the following undrafted free agents: CB RI'SHARI
	roster; practice squad DT FRANK KEARSE signed to the		ANDERSON, RB ANTONIO ANDREWS, LB JAMES GAYLE, C GABE IKARD, G JUSTIN McCRAY, LB JAMAI
	Dallas Cowboys active roster; signed CB GEORGE BAKER		MERRELL, WR JAZ REYNOLDS, S HAKEEM SMITH, WE
	and DT KURT TAUFA'ASAU to the practice squad		JOSH STEWART, WR DEREL WALKER, WR ERIC WARI
December 31	Signed T JEFF ADAMS, DT CHIGBO ANUNOBY, CB		and TE DAVID WRIGHT
	GEORGE BAKER, LB BRANDON COPELAND, C TYLER	May 16	Signed undrafted free agents K TRAVIS COONS and T
	HORN, DE ADEWALE OJOMO, TE ADAM SCHILTZ and		WILL POEHLS; signed fourth-round choices DL DaQUAN
	LB JONATHAN WILLARD to future contracts		JONES and DB MARQUESTON HUFF
		May 20	Terminated vested veteran FB QUINN JOHNSON; waived
<u> 2014</u>			CB GEORGE BAKER and LB JAMAL MERRELL; waived
January 4	Organization and head coach MIKE MUNCHAK agree		injured WR ERIC WARD; signed free agents LB DAVID GILBERT, WR JULIAN HORTON, RB WAYMON JAMES
	to part ways; signed K MAIKON BONANI, DE MARCUS		G/T VIONDY MERISMA and CB WINSTON WRIGHT
	<b>DIXON</b> and <b>TE JASON SCHEPLER</b> to future contracts	May 21	Signed fifth-round choice LB AVERY WILLIAMSON and
January 8	Signed WR LAMONT BRYANT, LB DAVID HINDS and WR	may 21	sixth-round choice QB ZACH METTENBERGER
	ISAIAH WILLIAMS to future contracts	June 4	Waived injured WR JOSH STEWART; signed free agent DE
January 13	Named <b>KEN WHISENHUNT</b> the 17th head coach in franchise history		MARC ANTHONY
lanuary 15	Released tight ends coach <b>GEORGE HENSHAW</b> ,	June 13	Waived injured LB JAMES GAYLE; signed free agent WF
January 15	offensive coordinator <b>DOWELL LOGGAINS</b> , offensive		RICO RICHARDSON
	line coach BRUCE MATTHEWS, linebackers coach CHET	June 17	Waived WR LAMONT BRYANT; signed free agent WI
	PARLAVECCHIO and quarterbacks coach DAVE RAGONE		DEREK HAGAN
	from their contracts	June 18	Signed second-round choice RB BISHOP SANKEY
January 17	Hired JASON MICHAEL as offensive coordinator	June 19	Waived TE DAVID WRIGHT; signed free agent TE DORIN
January 18	Hired LOU SPANOS as linebackers coach		DICKERSON
January 20	Hired RAY HORTON as defensive coordinator and LOUIE		
	CIOFFI as secondary coach		

January 22 Hired MIKE MULARKEY as tight end coach, JOHN

Agenes Ageneria Sala Sala Sala P Sala Sala Sala Sala S	TENNESSEE TITANS 2013 PARTICIPATION CHART																				
Adderson, Landerson, L	Dlavor																				10
Ammong Congley  X X X X X X X X X X X X X X X X X X X														-							
Balley Daniels	Anunoby, Chigbo																				
Blaster Grand-ord	Ayers, Akeem									_											
Selector, Engroving and Ref. Ref. Ref. 20 20 0 0 0 0 0 0 0 0 0 0 0 0 0 0 0 0	•																	1			
Ballet, Jacksle     P																					
Binsmare, Robe   P   P   P   P   P   P   P   P   P																					
Bill Morey    Will	Bironas, Rob	Р		Р	Р	P	P	Р	Р	P	Р	Р	Р	P	Р	Р	Р				
Biston, Zach   Wale	Brinkley, Beau	Р	Р	Р	Р	Р	Р	Р	Р	Р	•	Р	Р	P	Р	Р	Р	16	0	0	0
Campbell, Hormone P P P P P P P P P P P P P P P P P P P	Britt, Kenny																				
Calego, Lumber   DT   DT   DT   DT   DT   DT   DT   D																					
Charles, Spieller PS X X X X X																				-	
Companies of Part   Companies   Companie										1											
Dises Zeac	Copeland, Brandon				X													0	0	0	0
Eswarts, Lewer M. 19. 14. 14. 14. 14. 15. 17. 19. 10. 19. 19. 19. 19. 19. 19. 19. 19. 19. 19	Dawson, Keyunta	IA	IA			1			Х	Х		Х	Х		Х	Х	Х		0	0	2
Fitzpartnick (Nym)  MDR MLB	Diles, Zac							-													
Februs, Modes  M. M. B.										1		-	-				-				
Gescheine,					-																
Gooden, Carbonn, Carb																		•			
Greenes, Shonon  P	,																				
Hill Survey    DT	Greene, Shonn	Р	IA	IA	IA	IA	IA	Р	Р	Р	Р	Р	Р	Р	Р	Р	Р	11	0	0	5
Hom. Typer	Griffin, Michael																	1			
Hunter_Uslaft	Hill, Sammie																				
Johnson, Antonio  P P DT																					
Johnson, Chris   RB   RB   RB   RB   RB   RB   RB   R																					
Johnson, Option	Johnson, Chris	-	-			1			-				-			-				-	-
Johnson, Quinn  RR X X X X X X X X X X X X X X X X X X																					
Kearne, Frank  X	Johnson, Quinn													Р	Р						
Ming-Karri	Kearse, Frank					1															
Lestine Annly	Kern, Brett	-								1 -											
	•					1 '	-		-												
Marsin, Markelle IR X X X X X X X X X X X X X X X X X X																					
Martin, Markele   IR									-	1											
Matthews, Kevin   X   X   X   X   X   X   X   X   X	Martin, Markelle																				
McCartry, Calin P P P P P P P MB MLB MLB MLB MLB MLB P P P P WLB P 16 5 0 0 0 McGuistan, Past X X X X X X X X X X X X X X X X X X X	Martin, Mike	Р	Р	Р	Р	Р	DT	Р	Р	Р	Р	IA	IA	Р	IA	Р	Р	13	1	0	3
McCourfy, Jason	Matthews, Kevin																				
McQuista, Pat X X X X X X X X X X X X X X X X X X X	McCarthy, Colin											-	-								
Mooney, Collin																					
Morgan, Demrick   DE   DE   DE   DE   DE   DE   DE   D						1															
Netfer Al																					
Otto, Mike	Netter, Al									X										0	0
Pelletin, Micah	Ojomo, Adewale																			-	
Pilotius Ropett   DE						1 '								1						•	
Pollard, Bernard   SS   SS   SS   SS   SS   SS   SS																					
Preston, Michael   IA										1 -											
Roos, Rashad	Preston, Michael					1															
Ross, Rashad	Reynaud, Darius	Р	Р	Р	Р	Р	Р	Р	X	X	X	Χ	X	X	X	X	X	7	0	0	0
Schillinger, Shann  X X X X X X X X X X X X X X X X X X																					
Schwienke, Brian  PS P						1															
Schwenke, Brian  IA C C C IA C C C C																					
Sensabaugh, Coty																					
Shiancoe, Visanthe	Sensabaugh, Coty					1															
Smith, Rusty	Shiancoe, Visanthe		Х															1			0
Spencer, Chris   P	Skelton, John			X																	
Stafford, Daimion																					
Stevens, Craig   TE   TE   TE   TE   TE   TE   TE   T									-												
Stewart, David RT																					
Stingily, Byron  IA  IA  IA  IA  IA  IA  IA  IA  IA  I						1															
Taufa Ásau, Kurt X X X X X X X X X X X X X X X X X X X	Stingily, Byron					1															
Turner, Rob C C C C C C C IA IR	Taufa'Asau, Kurt			X		1	Χ					X		X	X				0	0	
Verner, Alterraun         CB	Thompson, Taylor									-											
Walker, Delanie         P         P         TE         P         TE																					
Walter, Kevin         PUP         <																					
Warmack, Chance         RG																					
Washington, Leon         X																					
Washington, Nate         WR         WR         WR         WR         WR         P         WR         PS	Washington, Leon																				
Willard, Jonathan         PS	Washington, Nate																				
Wilson, George         P         P         P         DB         P         P         P         FS         P	Willard, Jonathan	PS	PS	PS	PS	PS		PS	PS	PS	PS	PS	PS	PS	PS	PS	PS	0	0		0
Wilson, Tyler         X         <	Williams, Damian									· ·											
Wimbley, Kamerion         P         P         P         P         DE         P	Wilson, George																				
Wooten, Khalid         PS																					
Wreh-Wilson, Blidi         P         P         IA         IA         P		-						-		1 -						-	-				
Wright, Kendall P P P WR WR P WR 16 12 0 0																					
	Wright, Kendall					1															
	Wylie, Devon																				

Starters indicated by position (QB, RB, MLB, etc.); P = played but did not start; DNP = active but did not play; IA = inactive for game; PS = practice squad; PS-I = practice squad injured reserve; X = not on roster; IR = injured reserve; SUS = reserve/suspended; NFI = non-football injury; PUP = physically unable to perform

### 2013 TENNESSEE TITANS REGULAR SEASON STATISTICS

Won 7, L	ost 9				
Date	W-L	Score	ОТ	Opponent	Attendance
09/08	W	16-9		at Pittsburgh	61,585*
09/15	L	24-30	OT	at Houston	71,718*
09/22	W	20-17		San Diego	69,143*
09/29	W	38-13		New York Jets	69,143*
10/06	L	17-26		Kansas City	69,143*
10/13	L	13-20		at Seattle	68,127*
10/20	L	17-31		San Francisco	69,143*
11/03	W	28-21		at St. Louis	54,617*
11/10	L	27-29		Jacksonville	69,143*
11/14	L	27-30		Indianapolis	69,143*
11/24	W	23-19		at Oakland	46,001*
12/01	L	14-22		at Indianapolis	65,502*
12/08	L	28-51		at Denver	76,554*
12/15	L	34-37	OT	Arizona	69,143*
12/22	W	20-16		at Jacksonville	60,559*
12/29	W	16-10		Houston	69.143*

*Sel	

Statistic	Tenn.	Opp.
Total First Downs	311	329
Rushing	103	108
Passing	172	191
Penalty	36	30
3rd Down: Made/Att	94/227	69/201
3rd Down Pct.	41.4	34.3
4th Down: Made/Att	11/17	7/11
4th Down Pct.	64.7	63.6
Possession Avg.	30:00	30:00
Total Net Yards	5390	5407
Avg. Per Game	336.9	337.9
Total Plays	1032	1027
Avg. Per Play	5.2	5.3
Net Yards Rushing	1894	1795
Avg. Per Game	118.4	112.2
Total Rushes	462	446
Net Yards Passing	3496	3612
Avg. Per Game	218.5	225.8
Sacked/Yards Lost	37/214	36/227
Gross Yards	3710	3839
Att./Completions	533/328	545/344
Completion Pct.	61.5	63.1
Had Intercepted	16	13
Punts/Average	79/42.9	76/45.0
Net Punting Avg.	79/39.7	76/40.0
Penalties/Yards	101/900	95/779
Fumbles/Ball Lost	27/9	24/12
Touchdowns	41	40
Rushing	16	21
Passing	22	15
Returns	3	4

Score By Periods	Q1	Q2	Q3	Q4	OT	PTS
Team	71	77	65	149	0	362
Opponents	76	83	88	125	9	381

Scoring	TD	Rush	Rec	Ret	K-PAT	FG	s	PTS
Bironas	0	0	0	0	41/41	25/29	0	116
C. Johnson	10	6	4	0			0	60
Walker	6	0	6	0			0	36
Greene	4	4	0	0			0	24
Hunter	4	0	4	0			0	24
Fitzpatrick	3	3	0	0			0	18
N. Washington	3	0	3	0			0	18
Locker	2	2	0	0			0	12
Preston	2	0	2	0			0	12
Wright	2	0	2	0			0	12
Battle	1	1	0	0			0	6
Klug	1	0	0	1b			0	6
McCourty	1	0	0	1c			0	6
Thompson	1	0	1	0			0	6
Verner	1	0	0	1a			0	6
Team	41	16	22	3	41/41	25/29	0	362
Opponents	40	21	15	4	37/38	32/39	3	381

a - 23-yd interception return at Houston, 9/15; b - fumble recovery in end zone, 9/29; c -77-yd fumble return

#### 2-Pt Conv: TM 0-0, OPP 1-1

Sacks: Casey 10.5, Morgan 6, Brown 4, Pitoitua 4, A. Johnson 3, Wimbley 3, Klug 2,

Ayers 1, Fokou 1, Mi. Martin 1, Pollard 0.5, **TM 36, OPP 37** 

C. Johnson   279   1077   3.9   30t 6   Greene   77   295   3.8   29   4	Rus	hing	No.	Yds	Avg	Long	TD			
Fitzpatrick	C. Jo	ohnson		1077						
Locker										
Battle										
Kem         2         0         0.0         0         0           Reynaud         1         0         0         0         0           Team         462         1894         4.1         39         16           Opponents         446         1795         4.0         60         21           Receiving         No.         Yds         Avg         Long         TD           Williams         94         1079         9.5         33         6           N. Washington         58         919         15.8         771         3           C. Johnson         42         345         8.2         66t         4           Hunter         18         354         19.7         57         4           Williams         15         178         11.9         32         0           Hunter         18         354         19.7         57         4           Williams         15         178         11.9         32         0           Freston         5         37         7.4         10t         2           Britt         4         36         9.0         24         0										
Reynaud										
Team										
Receiving   No.   Yds   Avg   Long   TD										
Receiving   No.   Yds   Avg   Long   TD   Wilght   94   1079   11.5   45   2   45   2   45   45   2   45   45										
Wight         94         1079         11.5         45         2           Walker         60         571         9.5         33         6           N. Washington         58         919         15.8         771         3           C. Johnson         42         345         8.2         661         4           Hunter         18         354         19.7         57         4           Williams         15         178         11.9         32         0           Britt         11         96         8.7         15         0           Greene         6         39         6.5         28         0           Mooney         6         32         5.3         22         0           Preston         5         37         7.4         101         2           Battle         4         36         9.0         24         0           Thompson         3         13         4.3         9t         1           Stevens         2         5         2.5         6         0           Shiancoe         2         2         1.0         3         0           R	Opp	onents	440	1793	4.0	00	21			
Wight         94         1079         11.5         45         2           Walker         60         571         9.5         33         6           N. Washington         58         919         15.8         771         3           C. Johnson         42         345         8.2         661         4           Hunter         18         354         19.7         57         4           Williams         15         178         11.9         32         0           Britt         11         96         8.7         15         0           Greene         6         39         6.5         28         0           Mooney         6         32         5.3         22         0           Preston         5         37         7.4         101         2           Battle         4         36         9.0         24         0           Thompson         3         13         4.3         9t         1           Stevens         2         5         2.5         6         0         0           Stevens         2         5         2.5         6         0         0<	Rec	eiving	No.	Yds	Avg	Long	TD			
Walker   60   571   9.5   33   6   N. Washington   58   919   15.8   77t   3   N. Washington   42   345   8.2   66t   4   Hunter   18   354   19.7   57   4   Williams   15   178   11.9   32   0   N. Washington   6   39   6.5   28   0   N. Washington   6   32   5.3   22   0   N. Washington   6   30   24   0   N. Washington   6   0   N. Washington   7   N. Washington   7			94				2			
C. Johnson	Wall	ker	60	571	9.5	33	6			
Hunter   18	N. W	Vashington	58	919	15.8	77t	3			
Williams	C. Je	ohnson	42	345		66t				
Brit										
Greene	1									
Mooney										
Preston										
Battle		•								
Thompson   3	1									
Stevens	1									
Shiancoe										
Reynaud	1									
Filizpatrick										
Team         328         3710         11.3         77t         22           Opponents         344         3839         11.2         55         15           Interceptions         No.         Yds         Avg         Long         TD           Verner         5         68         13.6         34         1           Pollard         3         36         12.0         32         0           Ayers         1         5         5.0         5         0           Brown         1         3         3.0         3         0           McCarthy         1         1         1.0         1         0           Griffin         1         0         0.0         0         0           Gwilson         1         0         0.0         0         0           Team         13         113         8.7         34         1         0         0         0           Evern         78         3386         42.9         39.7         2         32         63         1           Punting         No.         Yds         Avg         No         Tb         In         Lg         B										
No.   Yds   Avg   Long   TD										
Verner         5         68         13.6         34         1           Pollard         3         36         12.0         32         0           Ayers         1         5         5.0         5         0           Brown         1         3         3.0         3         0           McCarthy         1         1         1.0         1         0           Griffin         1         0         0.0         0         0           G. Wilson         1         0         0.0         0         0           Team         13         113         8.7         34         1           Opponents         16         132         8.3         35         1           Punting         No.         Yds         Avg         Net         TB         In         Lg         B           Kern         78         3386         43.4         39.7         2         32         63         1           Opponents         76         3422         45.0         40.0         7         28         61         0           Punt Returns         Ret         FC         Yds         Avg         Long <td></td> <td></td> <td>344</td> <td></td> <td></td> <td>55</td> <td>15</td> <td></td> <td></td> <td></td>			344			55	15			
Verner         5         68         13.6         34         1           Pollard         3         36         12.0         32         0           Ayers         1         5         5.0         5         0           Brown         1         3         3.0         3         0           McCarthy         1         1         1.0         1         0           Griffin         1         0         0.0         0         0           G. Wilson         1         0         0.0         0         0           Team         13         113         8.7         34         1           Opponents         16         132         8.3         35         1           Punting         No.         Yds         Avg         Net         TB         In         Lg         B           Kern         78         3386         43.4         39.7         2         32         63         1           Opponents         76         3422         45.0         40.0         7         28         61         0           Punt Returns         Ret         FC         Yds         Avg         Long <th></th>										
Pollard		_								
Ayers   1										
Brown										
McCarthy         1         1         1.0         1         0           Griffin         1         0         0.0         0         0           G. Wilson         1         0         0.0         0         0           Team         13         113         8.7         34         1           Opponents         16         132         8.3         35         1           Punting         No.         Yds         Avg         Net         TB         In         Lg         B           Kern         78         3386         43.4         39.7         2         32         63         1           Team         79         3386         42.9         39.7         2         32         63         1           Opponents         76         3422         45.0         40.0         7         28         61         0           Punt Returns         Ret         FC         Yds         Avg         Long         TD           Reynaud         18         8         135         7.5         35         0           Wylie         2         0         4         2.0         4         0 <t< td=""><td>-</td><td></td><td></td><td></td><td></td><td></td><td></td><td></td><td></td><td></td></t<>	-									
Griffin         1         0         0.0         0         0           G. Wilson         1         0         0.0         0         0           Team         13         113         8.7         34         1           Opponents         16         132         8.3         35         1           Punting         No.         Yds         Avg         Net         TB         In         Lg         B           Kern         78         3386         42.9         39.7         2         32         63         1           Team         79         3386         42.9         39.7         2         32         63         1           Opponents         76         3422         45.0         40.0         7         28         61         0           Punt Returns         Ret         FC         Yds         Avg         Long         TD           Reynaud         18         8         135         7.5         35         0           Uviliams         4         3         12         3.0         8         0           Wylie         2         0         4         2.0         4         0<										
G. Wilson										
Team										
Opponents         16         132         8.3         35         1           Punting         No.         Yds         Avg         Net         TB         In         Lg         B           Kern         78         3386         43.4         39.7         2         32         63         1           Team         79         3386         42.9         39.7         2         32         63         1           Opponents         76         3422         45.0         40.0         7         28         61         0           Punt Returns         Ret         FC         Yds         Avg         Long         TD           Reynaud         18         8         135         7.5         35         0           L. Washington         6         9         78         13.0         33         0           Wylie         2         0         4         2.0         4         0         4           Verner         1         0         11         11.0         11         0         11         0         11         0         11         0         0         0         0         0         0         0	1 1									
Punting         No.         Yds         Avg         Net         TB         In         Lg         B           Kern         78         3386         43.4         39.7         2         32         63         1           Team         79         3386         42.9         39.7         2         32         63         1           Opponents         76         3422         45.0         40.0         7         28         61         0           Punt Returns         Ret         FC         Yds         Avg         Long         TD           Reynaud         18         8         135         7.5         35         0           L. Washington         6         9         78         13.0         33         0           Williams         4         3         12         3.0         8         0           Wylie         2         0         4         2.0         4         0           Verner         1         0         11         11.0         11         0           Team         31         20         240         7.7         35         0           Opponents         35 <t< td=""><td>1</td><td></td><td></td><td></td><td></td><td></td><td></td><td></td><td></td><td></td></t<>	1									
Kern         78         3386         43.4         39.7         2         32         63         1           Team         79         3386         42.9         39.7         2         32         63         1           Opponents         76         3422         45.0         40.0         7         28         61         0           Punt Returns         Ret         FC         Yds         Avg         Long         TD           Reynaud         18         8         135         7.5         35         0           L. Washington         6         9         78         13.0         33         0           Wylie         2         0         4         2.0         4         0           Verner         1         0         11         11.0         11         0           Team         31         20         240         7.7         35         0           Opponents         35         25         210         6.0         24         0           Kickoff Returns         No.         Yds         Avg         Long         TD           L. Washington TM         16         481         30.1										
Team Opponents         79         3386 76         42.9 39.7 2 32 63 1         1 0 0 0           Punt Returns         Ret         FC         Yds         Avg Long TD         TD           Reynaud         18         8 135 7.5 35 0         0         0           L. Washington         6 9 78 13.0 33 0         0         0           Williams         4 3 12 3.0 8 0         0           Wylie         2 0 4 2.0 4 0         0           Verner         1 0 11 11.0 11 0           Team         31 20 240 7.7 35 0           Opponents         35 25 210 6.0 24 0           Kickoff Returns         No.         Yds Avg Long TD           L. Washington LG         17 500 29.4 95 0           L. Washington TM         16 481 30.1 95 0           Reynaud         15 355 23.7 40 0           Williams         5 123 24.6 37 0           Wylie         5 94 18.8 23 0           Bailey         1 0 0.0 0 0           Battle         1 26 26.0 26 0           Verner         1 17 17.0 17 0           Team         44 1096 24.9 95 0           Opponents         45 1099 24.4 46 0										
Opponents         76         3422         45.0         40.0         7         28         61         0           Punt Returns         Ret         FC         Yds         Avg         Long         TD           Reynaud         18         8         135         7.5         35         0           L. Washington         6         9         78         13.0         33         0           Williams         4         3         12         3.0         8         0           Wylie         2         0         4         2.0         4         0           Verner         1         0         11         11.0         11         0           Team         31         20         240         7.7         35         0           Opponents         35         25         210         6.0         24         0           Kickoff Returns         No.         Yds         Avg         Long         TD           L. Washington LG         17         500         29.4         95         0           L. Washington TM         16         481         30.1         95         0           Reynaud         15<	1									
Punt Returns         Ret         FC         Yds         Avg         Long         TD           Reynaud         18         8         135         7.5         35         0           L. Washington         6         9         78         13.0         33         0           Williams         4         3         12         3.0         8         0           Wylie         2         0         4         2.0         4         0           Verner         1         0         11         11.0         11         0           Team         31         20         240         7.7         35         0           Opponents         35         25         210         6.0         24         0           Kickoff Returns         No.         Yds         Avg         Long         TD           L. Washington LG         17         500         29.4         95         0           L. Washington TM         16         481         30.1         95         0           Reynaud         15         355         23.7         40         0           Williams         5         123         24.6         37 </td <td>1</td> <td></td> <td></td> <td></td> <td></td> <td></td> <td></td> <td></td> <td></td> <td></td>	1									
Reynaud         18         8         135         7.5         35         0           L. Washington         6         9         78         13.0         33         0           Williams         4         3         12         3.0         8         0           Wylie         2         0         4         2.0         4         0           Verner         1         0         11         11.0         11         0           Team         31         20         240         7.7         35         0           Opponents         35         25         210         6.0         24         0           Kickoff Returns         No.         Yds         Avg         Long         TD           L. Washington LG         17         500         29.4         95         0           L. Washington TM         16         481         30.1         95         0           Reynaud         15         355         23.7         40         0           Williams         5         123         24.6         37         0           Wylie         5         94         18.8         23         0	Opp	onents	76	3422	45.0	40.0	1	28	61	U
Reynaud         18         8         135         7.5         35         0           L. Washington         6         9         78         13.0         33         0           Williams         4         3         12         3.0         8         0           Wylie         2         0         4         2.0         4         0           Verner         1         0         11         11.0         11         0           Team         31         20         240         7.7         35         0           Opponents         35         25         210         6.0         24         0           Kickoff Returns         No.         Yds         Avg         Long         TD           L. Washington LG         17         500         29.4         95         0           L. Washington TM         16         481         30.1         95         0           Reynaud         15         355         23.7         40         0           Williams         5         123         24.6         37         0           Wylie         5         94         18.8         23         0	Pun	t Returns	Ret	FC	Yds	Ava	Long	TD		
Williams         4         3         12         3.0         8         0           Wylie         2         0         4         2.0         4         0           Verner         1         0         11         11.0         11         0           Team         31         20         240         7.7         35         0           Opponents         35         25         210         6.0         24         0           Kickoff Returns         No.         Yds         Avg         Long         TD           L. Washington LG         17         500         29.4         95         0           L. Washington LG         17         500         29.4         95         0           L. Washington LG         15         355         23.7         40         0           Williams         5         123         24.6         37         0           Wylie         5         94         18.8         23         0           Bailey         1         0         0         0         0           Battle         1         26         26.0         26         0           Verner         <			18	8	135			0		
Wylie         2         0         4         2.0         4         0           Verner         1         0         11         11.0         11         0           Team         31         20         240         7.7         35         0           Opponents         35         25         210         6.0         24         0           Kickoff Returns         No.         Yds         Avg         Long         TD           L. Washington LG         17         500         29.4         95         0           L. Washington TM         16         481         30.1         95         0           Reynaud         15         355         23.7         40         0           Williams         5         123         24.6         37         0           Wylie         5         94         18.8         23         0           Bailey         1         0         0.0         0         0           Battle         1         26         26.0         26         0           Verner         1         17         17.0         17         0           Team         44         1096<	L. W	/ashington	6	9	78	13.0	33	0		
Verner         1         0         11         11.0         11         0           Team         31         20         240         7.7         35         0           Opponents         35         25         210         6.0         24         0           Kickoff Returns         No.         Yds         Avg         Long         TD           L. Washington LG         17         500         29.4         95         0           L. Washington TM         16         481         30.1         95         0           Reynaud         15         355         23.7         40         0           Williams         5         123         24.6         37         0           Wylie         5         94         18.8         23         0           Bailey         1         0         0.0         0         0           Battle         1         26         26.0         26         0           Verner         1         17         17.0         17         0           Team         44         1096         24.9         95         0           Opponents         45         1099	Willi	ams		3	12	3.0	8	0		
Team Opponents         31 20 240 7.7 35 0           Opponents         35 25 210 6.0 24 0           Kickoff Returns         No.         Yds Avg Long TD           L. Washington LG         17 500 29.4 95 0           L. Washington TM         16 481 30.1 95 0           Reynaud         15 355 23.7 40 0           Williams         5 123 24.6 37 0           Wylie         5 94 18.8 23 0           Bailey         1 0 0.0 0 0           Battle         1 26 26.0 26 0           Verner         1 17 17.0 17 0           Team         44 1096 24.9 95 0           Opponents         1-19 20-29 30-39 40-49 50+           Bironas         0/0 10/10 8/9 5/7 2/3           Opponents         2/2 6/6 6/8 15/18 3/5										
Opponents         35         25         210         6.0         24         0           Kickoff Returns         No.         Yds         Avg         Long         TD           L. Washington LG         17         500         29.4         95         0           L. Washington TM         16         481         30.1         95         0           Reynaud         15         355         23.7         40         0           Williams         5         123         24.6         37         0           Wylie         5         94         18.8         23         0           Balley         1         0         0.0         0         0           Battle         1         26         26.0         26         0           Verner         1         17         17.0         17         0           Team         44         1096         24.9         95         0           Opponents         45         1099         24.4         46         0           Field Goals         1-19         20-29         30-39         40-49         50+           Bironas         0/0         10/10         8/9 <td>1</td> <td></td> <td></td> <td></td> <td></td> <td></td> <td></td> <td></td> <td></td> <td></td>	1									
Kickoff Returns         No.         Yds         Avg         Long         TD           L. Washington LG         17         500         29.4         95         0           L. Washington TM         16         481         30.1         95         0           Reynaud         15         355         23.7         40         0           Williams         5         123         24.6         37         0           Wylie         5         94         18.8         23         0           Bailey         1         0         0         0         0           Battle         1         26         26.0         26         0           Verner         1         17         17.0         17         0           Team         44         1096         24.9         95         0           Opponents         45         1099         24.4         46         0           Field Goals         1-19         20-29         30-39         40-49         50+           Bironas         0/0         10/10         8/9         5/7         2/3           Opponents         2/2         6/6         6/8         15/1										
L. Washington LG 17 500 29.4 95 0 L. Washington TM 16 481 30.1 95 0 Reynaud 15 355 23.7 40 0 Williams 5 123 24.6 37 0 Wylie 5 94 18.8 23 0 Bailey 1 0 0.0 0 0 Battle 1 26 26.0 26 0 Verner 1 17 17.0 17 0 Team 44 1096 24.9 95 0 Opponents 45 1099 24.4 46 0  Field Goals 1-19 20-29 30-39 40-49 50+ Bironas 0/0 10/10 8/9 5/7 2/3 Team 0/0 10/10 8/9 5/7 2/3 Opponents 2/2 6/6 6/8 15/18 3/5	Opp	onents	33	25	210	6.0	24	U		
L. Washington LG 17 500 29.4 95 0 L. Washington TM 16 481 30.1 95 0 Reynaud 15 355 23.7 40 0 Williams 5 123 24.6 37 0 Wylie 5 94 18.8 23 0 Bailey 1 0 0.0 0 0 Battle 1 26 26.0 26 0 Verner 1 17 17.0 17 0 Team 44 1096 24.9 95 0 Opponents 45 1099 24.4 46 0  Field Goals 1-19 20-29 30-39 40-49 50+ Bironas 0/0 10/10 8/9 5/7 2/3 Team 0/0 10/10 8/9 5/7 2/3 Opponents 2/2 6/6 6/8 15/18 3/5	Kick	off Returns	No.	Yds	Ava	Lona	TD			
L. Washington TM 16 481 30.1 95 0 Reynaud 15 355 23.7 40 0 Williams 5 123 24.6 37 0 Wylie 5 94 18.8 23 0 Bailey 1 0 0.0 0 0 Battle 1 26 26.0 26 0 Verner 1 17 17.0 17 0 Team 44 1096 24.9 95 0 Opponents 45 1099 24.4 46 0  Field Goals 1-19 20-29 30-39 40-49 50+ Bironas 0/0 10/10 8/9 5/7 2/3 Team 0/0 10/10 8/9 5/7 2/3 Opponents 2/2 6/6 6/8 15/18 3/5										
Reynaud     15     355     23.7     40     0       Williams     5     123     24.6     37     0       Wylie     5     94     18.8     23     0       Balley     1     0     0.0     0     0       Battle     1     26     26.0     26     0       Verner     1     17     17.0     17     0       Team     44     1096     24.9     95     0       Opponents     45     1099     24.4     46     0       Field Goals     1-19     20-29     30-39     40-49     50+       Bironas     0/0     10/10     8/9     5/7     2/3       Opponents     2/2     6/6     6/8     15/18     3/5							0			
Wylie         5         94         18.8         23         0           Bailey         1         0         0.0         0         0           Battle         1         26         26.0         26         0           Verner         1         17         17.0         17         0           Team         44         1096         24.9         95         0           Opponents         45         1099         24.4         46         0           Field Goals         1-19         20-29         30-39         40-49         50+           Bironas         0/0         10/10         8/9         5/7         2/3           Team         0/0         10/10         8/9         5/7         2/3           Opponents         2/2         6/6         6/8         15/18         3/5			15	355	23.7	40	0			
Bailey       1       0       0.0       0       0         Battle       1       26       26.0       26       0         Verner       1       17       17.0       17       0         Team       44       1096       24.9       95       0         Opponents       45       1099       24.4       46       0         Field Goals       1-19       20-29       30-39       40-49       50+         Bironas       0/0       10/10       8/9       5/7       2/3         Team       0/0       10/10       8/9       5/7       2/3         Opponents       2/2       6/6       6/8       15/18       3/5	Willi	ams	5	123	24.6	37	0			
Battle 1 26 26.0 26 0 Verner 1 17 17.0 17 0 Team 44 1096 24.9 95 0 Opponents 45 1099 24.4 46 0  Field Goals 1-19 20-29 30-39 40-49 50+ Bironas 0/0 10/10 8/9 5/7 2/3 Team 0/0 10/10 8/9 5/7 2/3 Opponents 2/2 6/6 6/8 15/18 3/5	Wyli	e		94	18.8	23	0			
Verner         1         17         17.0         17         0           Team         44         1096         24.9         95         0           Opponents         45         1099         24.4         46         0           Field Goals         1-19         20-29         30-39         40-49         50+           Bironas         0/0         10/10         8/9         5/7         2/3           Team         0/0         10/10         8/9         5/7         2/3           Opponents         2/2         6/6         6/8         15/18         3/5		- ,								
Team         44         1096         24.9         95         0           Opponents         45         1099         24.4         46         0           Field Goals         1-19         20-29         30-39         40-49         50+           Bironas         0/0         10/10         8/9         5/7         2/3           Team         0/0         10/10         8/9         5/7         2/3           Opponents         2/2         6/6         6/8         15/18         3/5										
Opponents         45         1099         24.4         46         0           Field Goals         1-19         20-29         30-39         40-49         50+           Bironas         0/0         10/10         8/9         5/7         2/3           Team         0/0         10/10         8/9         5/7         2/3           Opponents         2/2         6/6         6/8         15/18         3/5										
Field Goals         1-19         20-29         30-39         40-49         50+           Bironas         0/0         10/10         8/9         5/7         2/3           Team         0/0         10/10         8/9         5/7         2/3           Opponents         2/2         6/6         6/8         15/18         3/5										
Bironas       0/0       10/10       8/9       5/7       2/3         Team       0/0       10/10       8/9       5/7       2/3         Opponents       2/2       6/6       6/8       15/18       3/5	Opp	onents	45	1099	24.4	46	U			
Bironas       0/0       10/10       8/9       5/7       2/3         Team       0/0       10/10       8/9       5/7       2/3         Opponents       2/2       6/6       6/8       15/18       3/5	Field	d Goals	1-19	20-20	30-39	40-49	50±			
Team 0/0 10/10 8/9 5/7 2/3 Opponents 2/2 6/6 6/8 15/18 3/5										
Opponents 2/2 6/6 6/8 15/18 3/5										
··										
	- Ohb									

Bironas: (26G,44G,27G) (48N,47G) (20G,43N,37G) (26G) (22G,32N) (38G,25G) (31G) () (39G,37G) (25G,38G) (33G,22G,23G) () () (45G,50N,24G) (45G,52G) (42G,55G,37G)

OPP: () (50N,50N,46N) (44G,38B) (45G,47G) (29G,24G, 33G,48G) (31G,29G) (44G) (44N) (32G,44G) (48G,30G, 50G) (52G,48G,24G,32N,48N,42G) (47G,48G,45G,37G,49G) (25G,64G,19G) (25G,47G,41G) (36G) (19G)

FUM/Lost: Fitzpatrick 9/2, C. Johnson 3/2, Locker 3/1, Kern 2/0, Williams 2/1, Wright 2/0, Wylie(TM) 2/1, Bailey 1/1, Reynaud(TM) 1/1, Walker 1/0, L. Washington(LG) 1/0, L. Washington(TM) 1/0

Passing	Att	Cmp	Yds	Cmp%	Yds/Att	TD	TD%	Int	Int%	Long	Sack/Lost	Rating
Fitzpatrick	350	217	2454	62.0	7.01	14	4.0	12	3.4	77t	21/109	82.0
Locker	183	111	1256	60.7	6.86	8	4.4	4	2.2	66t	16/105	86.7
Team	533	328	3710	61.5	6.96	22	4.1	16	3.0	77t	37/214	83.6
Opponents	545	344	3839	63.1	7.04	15	2.8	13	2.4	55	36/227	83.3

### 2013 TENNESSEE TITANS REGULAR SEASON DEFENSIVE STATISTICS

		TACKLE	S	SAC	KS			INTE	RCEPTIC	NS			FUME	BLES	
PLAYER	Tot	Solo	Asst	Sk	Yds	QBP	TFL	No	Yds	Lg	TD	PD	FF	FR	Yds
Pollard, Bernard	142	93	49	0.5	5	2	3	3	36	32	0	12	0	0	0
Brown, Zach	117	80	37	4.0	26	4	4	1	3	3	0	5	1	1	0
Griffin, Michael	106	71	35	0.0	0	0	1	1	0	0	0	5	2	1	0
Fokou, Moise	98	67	31	1.0	0	1	1	0	0	0	0	0	2	1	0
Pitoitua, Ropati	91	42	49	4.0	30	2	2	0	0	0	0	4	0	0	0
Casey, Jurrell	90	49	41	10.5	61	10	3	0	0	0	0	3	1	1	0
McCourty, Jason	77	68	9	0.0	0	0	2	0	0	0	0	16	1	1	77
Verner, Alterraun	73	61	12	0.0	0	0	0	5	68	34	1	26	0	2	9
Ayers, Akeem	56	44	12	1.0	5	4	3	1	5	5	0	8	1	0	0
Morgan, Derrick	54	31	23	6.0	37	8	3	0	0	0	0	1	1	1	0
McCarthy, Colin	51	35	16	0.0	0	1	2	1	1	1	0	1	1	0	0
Hill, Sammie	40	26	14	0.0	0	1	0	0	0	0	0	7	0	1	0
Sensabaugh, Coty	37	29	8	0.0	0	0	1	0	0	0	0	6	0	2	0
Johnson, Antonio	35	19	16	3.0	13	3	2	0	0	0	0	1	0	0	0
Wilson, George	33	25	8	0.0	0	0	2	1	0	0	0	5	0	0	0
Klug, Karl	26	14	12	2.0	23	4	0	0	0	0	0	2	2	1	0
Wimbley, Kamerion	24	12	12	3.0	25	3	1	0	0	0	0	2	0	0	0
Martin, Mike	22	9	13	1.0	3	2	2	0	0	0	0	1	0	0	0
Edwards, Lavar	10	6	4	0.0	0	1	1	0	0	0	0	1	0	0	0
Wreh-Wilson, Blidi	9	6	3	0.0	0	0	1	0	0	0	0	1	1	0	0
Gooden, Zaviar	7	4	3	0.0	0	0	0	0	0	0	0	0	0	0	0
Campbell, Tommie	4	3	1	0.0	0	0	0	0	0	0	0	0	0	0	0
Stafford, Daimion	1	1	0	0.0	0	0	0	0	0	0	0	0	0	0	0
Dawson, Keyunta	0	0	0	0.0	0	0	0	0	0	0	0	0	0	0	0
Bailey, Patrick	0	0	0	0.0	0	0	0	0	0	0	0	0	0	0	0
TEAM TOTALS:	1.203	795	408	36.0	227	46	34	13	113	34	1	107	13	12	86

### **TITANS SPECIAL TEAMS STATISTICS**

	TACKLES		FUMI	BLES	В			
PLAYER	Tot	Solo	Asst	FF	FR	PAT	FG	PUNT
Wilson, George	19	11	8	0	0	0	0	0
McCarthy, Colin	17	10	7	0	0	0	0	0
Bailey, Patrick	13	8	5	0	0	0	0	0
Stafford, Daimion	12	8	4	1	0	0	0	0
Campbell, Tommie	11	7	4	0	0	0	0	0
Thompson, Taylor	10	6	4	0	0	0	0	0
Battle, Jackie	10	5	5	0	0	0	0	0
Gooden, Zaviar	7	4	3	0	0	0	0	0
Sensabaugh, Coty	6	5	1	0	0	0	0	0
Brinkley, Beau	6	3	3	0	0	0	0	0
Wreh-Wilson, Blidi	5	2	3	1	0	0	0	0
Bironas, Rob	5	2	3	0	0	0	0	0
Mooney, Collin	4	3	1	0	0	0	0	0
Lynch, Corey	3	1	2	0	0	0	0	0
Griffin, Michael	3	0	3	0	0	0	0	0
Reynaud, Darius	2	1	1	0	0	0	0	0
Stevens, Craig	2	1	1	0	0	0	0	0
Brown, Zach	1	1	0	0	0	0	0	0
Pellerin, Micah	1	1	0	0	0	0	0	0
Wimbley, Kamerion	1	0	1	0	0	0	0	0
Verner, Alterraun	1	0	1	0	0	0	0	0
Williams, Damian	0	0	0	0	1	0	0	0
Wylie, Devon	0	0	0	0	1	0	0	0
Washington, Leon	0	0	0	0	1	0	0	0
Pollard, Bernard	0	0	0	0	0	1	1	0
TEAM TOTALS:	139	79	60	2	3	1	1	0

### **MISCELLANEOUS STATISTICS**

		TACKLI	ES	<b>FUMBLES</b>		
PLAYER	Tot	Solo	Asst	FF	FR	
Washington, Nate	5	5	0	0	0	
Schwenke, Brian	2	2	0	0	1	
Stewart, David	2	2	0	0	0	
Walker, Delanie	2	2	0	0	1	
Wright, Kendall	2	2	0	0	1	
Battle, Jackie	1	1	0	0	0	
Britt, Kenny	1	1	0	0	0	
Otto, Mike	1	1	0	0	0	
Roos, Michael	1	1	0	0	1	
Johnson, Chris	1	1	0	0	2	
Levitre, Andy	1	1	0	0	0	
Fitzpatrick, Ryan	0	0	0	0	4	
Kern, Brett	0	0	0	0	2	
Locker, Jake	0	0	0	0	1	
Warmack, Chance	0	0	0	0	1_	
TEAM TOTALS:	19	19	0	0	14	

<u>Legend</u>: Int ..... Interceptions

Tot . . . . Total Tackles Yds . . . . Interception Return Yards

 Solo
 Unassisted Tackles
 TD
 Interceptions Return Touchdowns

 Asst
 Assisted Tackles
 PD
 Passes Defensed

 Sk
 Quarterback Sacks
 FF
 Forced Fumble

 $\begin{array}{llll} \textbf{Yds} & \dots & \text{Yards Lost on Sack} & \textbf{FR} & \dots & \text{Fumble Recoveries} \\ \textbf{QBP} & \dots & \text{Quarterback Pressure} & \textbf{Yds} & \dots & \text{Yards on Fumble Returns} \\ \textbf{TFL} & \dots & \text{Tackle for Loss} & & & & & & & & & & & & \\ \end{array}$ 

### **2013 TENNESSEE TITANS PRESEASON STATISTICS**

Wo	n 1	I. L	os	t	3

Date	W-L	Score OT	Opponent	<u>Attendance</u>
08/08	L	21-22	Washington	69,143*
08/17	L	19-27	at Cincinnati	43,462
08/24	W	27-16	Atlanta	69,143*
08/29	L	23-24	at Minnesota	62,603*

<sup>\*</sup> Sellout

Statistic	Tenn.	Opp.	
Total First Downs	86	84	
Rushing	35	26	
Passing	46	50	
Penalty	5	8	
3rd Down: Made/Att	27/58	24/52	
3rd Down Pct.	46.6	46.2	
4th Down: Made/Att	5/5	1/1	
4th Down Pct.	100.0	100.0	
Possession Avg.	31:33	28:27	
Total Net Yards	1459	1438	
Avg. Per Game	364.8	359.5	
Total Plays	260	253	
Avg. Per Play	5.6	5.7	
Net Yards Rushing	587	576	
Avg. Per Game	146.8	144.0	
Total Rushes	132	113	
Net Yards Passing	872	862	
Avg. Per Game	218.0	215.5	
Sacked/Yards Lost	8/40	11/65	
Gross Yards	912	927	
Att./Completions	120/80	129/80	
Completion Pct.	66.7	62.0	
Had Intercepted	2	2	
Punts/Average	13/42.6	15/44.7	
Net Punting Avg.	13/37.9	15/40.5	
Penalties/Yards	19/165	25/193	
Fumbles/Ball Lost	4/3	5/3	
Touchdowns	10	10	
Rushing	2	4	
Passing	8	5	
Returns	0	1	

Score By Periods	Q1	Q2	Q3	Q4	ОТ	PTS
Team	20	27	19	24	0	90
Opponents	20	31	17	21	0	89

PTS
21
12
12
9
6
6
6
6
6
6
90
89

2-Pt Conv: TM 0-1, OPP 1-1

Sacks: Casey 2.5, Morgan 2, Anderson 1, Clayton 1, Dawson 1, Edwards 1, Mi. Martin 1, Fokou 0.5, Klug 0.5, Wimbley 0.5, TM 11, OPP 8 FUM/Lost: Doyle 1/1, Fitzpatrick 1/0, Locker 1/1, Schwenke 1/1

Rushing	No.	Yds	Avg	Long	<u>TD</u>
C. Johnson	20	155	7.8	58t	1
Battle	38	145	3.8	14	0
Greene	16	78	4.9	19t	1
Reynaud	19	77	4.1	18	0
Parmele	25	66	2.6	13	0
Locker	7	35	5.0	13	0
Fitzpatrick	3	29	9.7	19	0
Smith	4	2	0.5	5	0
Team	132	587	4.4	58t	2
Opponents	113	576	5.1	43	4
Receiving	No.	Yds	Avg	Long	
Preston	10	172	17.2	56	2
Washington	10	131	13.1		1
Williams	9	136	15.1	27	0
Hunter	7	62	8.9	17t	2
Doyle	6	56	9.3	17	1
Parmele	6	53	8.8	13	0
Britt	5	58	11.6	18	0
Wright	4	44	11.0	18	0
Battle	4	41	10.3	19	0
Thompson	3	27	9.0	16	0
Barden	3	16	5.3	6	1
Mooney	3	13	4.3	9	0
C. Johnson	3	11	3.7	8	0
Ross	2	64	32.0	50	0
Greene	2	12	6.0	13	0
Q. Johnson	2	11	5.5	9t	1
Stevens	1	5	5.0	5	0
Team	80	912	11.4	56	8
Opponents	80	927	11.6	42	5

<u>Interceptions</u>	No.	<u>Yds</u>	Avg	Long	<u>TD</u>
Stafford	1	9	9.0	9	0
Willard	1	4	4.0	4	0
Team	2	13	6.5	9	0
Opponents	2	1	0.5	1	0

Punting	No.	Yds	Avg	Net	TB	In	Lg	<u> </u>
Kern	13	554	42.6	37.9	0	4	57	0
Team	13	554	42.6	37.9	0	4	57	0
Opponents	15	671	44.7	40.5	1	4	61	0

Punt Returns	Ret	FC	Yds	Avg	Long	טו
Wooten	3	2	20	6.7	13	0
Mariani	2	0	8	4.0	8	0
Reynaud	2	1	16	8.0	15	0
Team	7	3	44	6.3	15	0
Opponents	7	3	61	8.7	27	0

Kickoff Returns	No.	<u>Yds</u>	Avg	Long	<u>TD</u>	
Reynaud	4	96	24.0	39	0	
Wooten	3	74	24.7	28	0	
Battle	1	11	11.0	11	0	
Mariani	1	32	32.0	32	0	
Team	9	213	23.7	39	0	
Opponents	7	275	39.3	109t	1	

Field Goals	1-19	20-29	30-39	40-49	50+
Bironas	0/0	3/3	1/3	1/1	1/1
Bonani	0/0	1/1	0/0	0/1	0/0
Team	0/0	4/4	1/3	1/2	1/1
Opponents	0/0	3/3	3/3	0/2	0/0

Bironas: () (44G,38N,37N) (39G,53G) (28G,29G,24G) Bonani: () (47N,26G) () ()

TM: () (44Ġ,38N,37N,47N,26G) (39G,53G) (28G,29G, 24G) OPP: () (38G,26G) (27G,31G,46N,32G) (42N,25G)

<u>Passing</u>	Att	Cmp	Yds	Cmp%	Yds/A	tt TD	TD%	Int	Int%	Long	Sack/Lo	st Rating
Locker	49	33	338	67.3	6.90	1	2.0	0	0.0	34	5/29	93.8
Smith	39	24	278	61.5	7.13	2	5.1	1	2.6	50	3/11	89.5
Fitzpatrick	32	23	296	71.9	9.25	5	15.6	1	3.1	56	0/0	127.1
Team	120	80	912	66.7	7.60	8	6.7	2	1.7	56	8/40	104.6
Opponents	129	80	927	62.0	7.19	5	3.9	2	1.6	42	11/65	90.2

### **2013 TENNESSEE TITANS PRESEASON DEFENSIVE STATISTICS**

		TACKLE	S	SA	CKS		INTERCEPTIONS				FUMBLES			
PLAYER	Tot	Solo	Asst	Sk	Yds	TFL	No	Yds	Lg	TD	PD	FF	FR	Yds
Campbell, Tommie	12	10	2	0.0	0.0	0	0	0	-	0	0	0	0	0
Fokou, Moise	11	6	5	0.5	1.5	0	0	0	-	0	0	0	0	0
McCourty, Jason	10	6	4	0.0	0.0	0	0	0	-	0	0	0	0	0
Sensabaugh, Coty	10	9	1	0.0	0.0	0	0	0	-	0	2	0	0	0
Griffin, Michael	10	8	2	0.0	0.0	0	0	0	-	0	0	0	0	0
Klug, Karl	9	4	5	0.5	1.5	1	0	0	-	0	0	0	0	0
Morgan, Derrick	8	5	3	2.0	11.0	3	0	0	-	0	0	0	0	0
Solomon, Scott	8	7	1	0.0	0.0	1	0	0	-	0	1	0	0	0
Wilson, George	8	6	2	0.0	0.0	0	0	0	-	0	1	0	0	0
Shaw, Tim	7	5	2	0.0	0.0	0	0	0	-	0	1	0	0	0
Wreh-Wilson, Blidi	7	6	1	0.0	0.0	0	0	0	-	0	1	0	0	0
Afalava, Al	7	6	1	0.0	0.0	0	0	0	-	0	1	0	0	0
Casey, Jurrell	7	5	2	2.5	20.5	1	0	0	-	0	0	1	1	0
Edwards, Lavar	7	6	1	1.0	6.0	3	0	0	-	0	0	0	0	0
Clayton, Zach	7	6	1	1.0	6.0	1	0	0	-	0	0	1	0	0
Bailey, Patrick	6	3	3	0.0	0.0	0	0	0	-	0	0	0	0	0
McCarthy, Colin	6	5	1	0.0	0.0	0	0	0	-	0	0	0	0	0
Anderson, Kadarron	6	4	2	1.0	7.0	1	0	0	-	0	0	0	0	0
Pollard, Bernard	6	4	2	0.0	0.0	0	0	0	-	0	0	0	0	0
Charles, Stefan	6	5	1	0.0	0.0	0	0	0	-	0	0	0	0	0
Johnson, Antonio	6	4	2	0.0	0.0	0	0	0	-	0	0	0	0	0
Lynch, Corey	5	3	2	0.0	0.0	0	0	0	-	0	0	0	0	0
Willard, Jonathan	5	3	2	0.0	0.0	0	1	4	4	0	1	0	0	0
Brown, Zach	4	2	2	0.0	0.0	0	0	0	-	0	1	0	0	0
Dawson, Keyunta	4	2	2	1.0	1.0	1	0	0	-	0	0	0	0	0
Wilson, Tracy	3	2	1	0.0	0.0	0	0	0	-	0	0	0	0	0
Pitoitua, Ropati	2	1	1	0.0	0.0	0	0	0	-	0	0	0	0	0
Wimbley, Kamerion	2	1	1	0.5	2.5	2	0	0	-	0	0	0	0	0
Martin, Mike	2	2	0	1.0	8.0	1	0	0	-	0	0	0	0	0
Nicholas, Nigel	2	2	0	0.0	0.0	0	0	0	-	0	0	0	1	0
Guyton, Gary	1	0	1	0.0	0.0	0	0	0	-	0	0	0	0	0
Ayers, Akeem	1	1	0	0.0	0.0	0	0	0	-	0	0	0	0	0
Baker, George	1	1	0	0.0	0.0	0	0	0	-	0	0	0	0	0
Harris, DaJohn	1	1	0	0.0	0.0	0	0	0	-	0	0	0	0	0
Wooten, Khalid	1	1	0	0.0	0.0	0	0	0	-	0	1	0	0	0
Gibson, Thaddeus	1	1	0	0.0	0.0	0	0	0	-	0	0	0	0	0
Jones, Greg	1	0	1	0.0	0.0	0	0	0	-	0	0	0	0	0
Martin, Markelle	1	1	0	0.0	0.0	0	0	0	-	0	0	0	0	0
Stafford, Daimion	1	1	0	0.0	0.0	0	1	9	9	0	0	0	1	0
TEAM	1	1	0	0.0	0.0	0	0	0	-	0	0	0	0	0
Turner, Robert	1	0	1	0.0	0.0	0	0	0	-	0	0	0	0	0
Hill, Sammie	0	0	0	0.0	0.0	0	0	0	-	0	1	0	0	0
TEAM TOTALS:	217	157	60	11.0	65.0	15	2	13	9	0	14	2	3	0

### **TITANS PRESEASON SPECIAL TEAMS STATISTICS**

		TACKLE	s	FUM	BLES	В	LOCKS	
PLAYER	Tot	Solo	Asst	FF	FR	PAT	FG	PUNT
Bailey, Patrick	3	2	1	0	0	0	0	0
Willard, Jonathan	2	2	0	0	0	0	0	0
Anderson, Kadarron	1	1	0	0	0	0	0	0
Baker, George	1	1	0	0	0	0	0	0
Bonani, Maikon	1	1	0	0	0	0	0	0
Brinkley, Beau	1	1	0	0	0	0	0	0
Doyle, Jack	1	1	0	0	0	0	0	0
Stafford, Daimion	1	0	1	0	0	0	0	0
Wilson, Tracy	1	1	0	0	0	0	0	0
Wilson, Tracy	1	1	0	0	0	0	0	0
Wreh-Wilson, Blidi	1	1	0	0	0	0	0	0
TEAM TOTALS:	13	11	2	0	0	0	0	0

### **MISCELLANEOUS STATISTICS**

		TACKLI	ES	FUM	<b>BLES</b>
PLAYER	Tot	Solo	Asst	FF	FR
Fitzpatrick, Ryan	0	0	0	0	1
Hunter, Justin	1	1	0	0	0
Parmele, Jalen	1	1	0	0	0
Preston, Michael	1	1	0	0	0
Williams, Damian	1	1	0	0	1
TEAM TOTALS:	4	4	0	0	2

Legend:
Tot. . . Total Tackles
Solo . . Unassisted Tackles
Asst. . Assisted Tackles
Sk . . Quarterback Sacks
Yds . . Yards Lost on Sack
QBP . . Quarterback Pressure
TFL . . Tackle for Loss

Int . . . . Interceptions
Yds . . . . Interception Return Yards

TD . . . . Interceptions Return Touchdowns

PD .... Passes Defensed

FF .... Forced Fumble

FR .... Fumble Recoveries

Yds ... Yards on Fumble Returns

## 2013 TITANS GAME-BY-GAME OFFENSIVE STATISTICS

											V L O	17411					
	9/8 at PIT	9/15 at HOU	9/22 SD	6/29 NYJ	10/6 KC	10/13 at SEA	10/20 SF	11/3 at StL	11/10 JAX	11/14 IND	11/24 at OAK	12/1 at IND	12/8 at DEN	12/15 ARI	12/22 at JAX	12/29 HOU	2013 Totals
Points	16	24	20	38	17	13	17	28	27	27	23	14	28	34	20	16	362
1st Qtr	0	7	0	10	0	3	0	7	0	14	3	0	14	10	3	0	71
2nd Qtr	7	3	10	14	0	7	0	0	7	3	3	7	7	0	3	6	77
3rd Qtr	3	0	0	0	10	0	0	7	3	0	7	7	7	7	7	7	65
4th Qtr	6	14	10	14	7	3	17	14	17	10	10	0	0	17	7	3	149
Overtime	0	0	0	0	0	0	0	0	0	0	0	0	0	0	0	0	0
TDs (Ru-P-Ret)	1-0-0	0-2-1	1-1-0	0-4-1	1-1-0	0-0-1	0-2-0	4-0-0	1-2-0	2-1-0	0-2-0	1-1-0	3-1-0	0-4-0	1-1-0	1-0-0	16-22-3
PATS (M/A)	1-1 0-0	3-3 0-0	2-2 0-0	5-5 0-0	2-2 0-0	1-1 0-0	2-2 0-0	4-4 0-0	3-3 0-0	3-3 0-0	2-2 0-0	2-2 0-0	4-4 0-0	4-4 0-0	2-2 0-0	1-1 0-0	41-41 0-0
2PT Convs (M/A) FGs (M/A)	3-3	1-2	2-3	1-1	1-2	2-2	1-1	0-0	2-2	2-2	3-3	0-0	0-0	2-3	2-2	3-3	25-29
Safeties	0	0	0	0	0	0	0	0	0	0	0	0	0	0	0	0	0
First Downs	17	14	23	17	19	13	15	22	19	20	22	24	15	32	22	17	311
Rushing	10	6	9	4	4	3	2	11	4	7	4	10	8	3	10	8	103
Passing	6	6	14	11	12	8	12	8	13	10	16	11	6	23	10	6	172
Penalty	1	2	0	2	3	2	1	3	2	3	2	3	1	6	2	3	36
3rd Down Conv (M/A)	6-15	4-16	6-14	10-18	4-14	4-12	5-14	7-12	10-18	6-11	10-18	6-15	2-9	7-14	3-13	4-14	94-227
3rd Down Conv Pct	40.00%	25.00%	42.86%	55.56%	28.57%	33.33%	35.71%	58.33%	55.56%	54.55%	55.56%	40.00%	22.22%	50.00%	23.08%	28.57%	41.41%
4th Down Conv (M/A)	1-1	0-1	1-2	0-0	2-3	1-2	0-0	0-0	0-0	0-0	0-0	1-1	2-3	0-0	3-4	0-0	11-17
4th Down Conv Pct	100.00%	0.00%	50.00%	0.00%	66.67%	50.00%	0.00%	0.00%	0.00%	0.00%	0.00%	100.00%	66.67%	0.00%	75.00%	0.00%	64.71%
Red Zone Conv (M/A)	1-4	2-2	1-3	3-4	1-4	0-1	1-2	4-4	3-6	2-3	1-4	2-2	2-2	3-4	1-2	1-2	28-49
Red Zone Conv Pct	25.00%	100.00%	33.33%	75.00%	25.00%	0.00%	50.00%	100.00%	50.00%	66.67%	25.00%	100.00%	100.00%	75.00%	50.00%	50.00%	57.14%
Goal to Go Conv (M/A)	1-1	2-2	1-2	2-2	1-3	0-0	0-1	2-2	1-1	0-0	1-1	2-2	2-2	3-3	1-2	0-0	19-24
Goal to Go Conv Pct	100.00%	100.00%	50.00%	100.00%	33.33%	0.00%	0.00%	100.00%	100.00%	0.00%	100.00%	100.00%	100.00%	100.00%	50.00%	0.00%	79.17%
Total Net Yards	229	248	452	322	339	223	368	363	362	340	426	347	254	460	346	311	5390
Total Off. Plays	63	67	68	65	66	52	57	61	70	54	73	74	48	80	73	61	1032
Avg. Gain Per Play	3.6	3.7	6.6	5.0	5.1	4.3	6.5	6.0	5.2	6.3	5.8	4.7	5.3	5.8	4.7	5.1	5.2
Net Yards Rushing	112	119	170	78	105	66	70	198	83	122	114	162	96	66	182	151	1894
Total Rushing Plays	42	33	29	31	22	20	13	35	27	24	29	36	22	19	44	36	462
Avg. Gain Per Rush	2.7	3.6	5.9	2.5	4.8	3.3	5.4	5.7	3.1	5.1	3.9	4.5	4.4	3.5	4.1	4.2	4.1
Net Yards Passing Times Sacked	117 1	129 4	282 2	244	234 3	157	298 3	165	279	218 2	312 2	185	158	394	164 3	160 1	3496 37
Yards Lost on Sacks	8	19	17	13	13	3 14	28	4 20	1 9	4	8	1 16	2 14	3 8	17	6	214
Gross Yards Passing	125	148	299	257	247	171	326	185	288	222	320	201	172	402	181	166	3710
Pass Attempts	20	30	37	32	41	29	41	22	42	28	42	37	24	58	26	24	533
Pass Completions	11	17	23	21	21	17	25	13	26	22	30	21	13	36	17	15	328
Completion Pct	55.00%	56.67%	62.16%	65.63%	51.22%	58.62%	60.98%	59.09%	61.90%	78.57%	71.43%	56.76%	54.17%	62.07%	65.38%	62.50%	61.54%
Avg. Gain Per Pass	5.6	3.8	7.2	7.2	5.3	4.9	6.8	6.3	6.5	7.3	7.1	4.9	6.1	6.5	5.7	6.4	6.1
Interceptions	0	0	0	0	2	2	1	2	1	0	0	3	1	2	1	1	16
Fumbles / Fum. Lost	1-0	1-0	2-0	0-0	2-1	3-0	1-1	1-0	5-3	1-1	3-0	1-1	1-1	3-1	0-0	2-0	27-9
Penalties	6	9	11	4	6	7	10	3	6	4	10	6	8	3	1	7	101
PenaltyYards	60	70	116	30	35	44	100	30	45	34	100	74	66	16	4	76	900
Punts	5	8	3	7	6	4	6	5	5	3	5	6	4	3	3	6	79
Gross Punting Avg.	41.6	47.8	46.7	41.9	45.3	35.0	43.8	45.6	43.8	39.0	32.6	37.0	50.3	48.3	46.7	42.2	42.9
Touchbacks	0	0	0	0	0	0	0	1	0	0	0	0	0	0	1	0	2
Inside20	4	1	2	4	2	1	3	1	1	0	1	4	0	2	0	6	32
Punts Blocked	0	0	0	0	0	0	0	0	0	0	1	0	0	0	0	0	1
Net Punting Average	41.4	46.6	44.3	40.9	38.8	31.3	43.8	35.0	42.6	34.0	24.2	32.2	43.5	48.3	38.7	42.2	39.2
Punt Returns	5	4	2	2	4	0	2	2	2	1	1	2	0	2	1	1	31
Punt Return Yards	58	18	6	36	18	0	-1 0.5	8	15	4	0	43	0	18	-1 1.0	18	240
Punt Return Avg.	11.6 1	4.5 0	3	18.0 2	4.5	0.0	-0.5 2	4.0	7.5 2	4.0 0	0.0	21.5	0.0	9.0	-1.0 2	18.0 3	7.7
Fair Catches Kickoff Returns	1	0	4	0	2	4	4	3	4	3	2	3	5	7	0	2	20 44
Kickoff Return Yards	-1	0	114	0	48	121	73	85	81	63	31	78	209	140	0	54	1096
Kickoff Return Avg.	-1 -1	0	28.5	0.0	24.0	30.3	18.3	28.3	20.3	21.0	15.5	26.0	41.8	20.0	0.0	27.0	24.9
Time of Possession	34:01	31:14	31:38	30:38	28:43	26:38	24:14	27:09	30:36	27:37	35:48	33:55	20:40	33:44	35:39	32:15	30:00
Turnover Ratio	+2	+2	+1	+4	-1	0	-2	0	-2	-1	+2	-3	-2	-3	0	+3	0

## 2013 TITANS GAME-BY-GAME DEFENSIVE STATISTICS

		2				SEA		_	L.		AK	۵	Z		¥	_	<u> </u>
	F	at HOU	SD	ξ	X C	at	SF	at StL	11/10 JAX	11/14 IND	at OAK	at IND	at DEN	ARI	at JAX	12/29 HOU	Totals
	9/8 at	9/15	9/22	9/29	10/6	10/13	10/20	11/3 8	11/10	11/14	11/24	12/1	12/8	12/15	12/22	12/29	2013
Points	9	30	17	13	26	20	31	21	29	30	19	22	51	37	16	10	381
1st Qtr	2	7	7	0	7	0	3	0	10	0	3	6	10	7	7	7	76
2nd Qtr	0	0	3	6	6	7	14	7	3	6	6	6	10	3	6	0	83
3rd Qtr	0	7	7	0	0	3	7	7	7	17	3	3	14	10	3	0	88
4th Qtr	7	10	0	7	13	10	7	7	9	7	7	7	17	14	0	3	125
Overtime	0	6	0	0	0	0	0	0	0	0	0	0	0	3	0	0	9
TDs (Ru-P-Ret)	0-1-0	1-3-0	1-1-0	0-1-0	1-0-1	2-0-0	3-0-1	2-1-0	2-0-1	3-0-0	0-1-0	1-0-0	2-4-0	2-1-1	0-2-0	1-0-0	21-15-4
PATs (M/A)	1-1	2-2	2-2	1-1	2-2	2-2	4-4	3-3	3-3	3-3	1-1	1-1	6-6	4-4	1-2	1-1	37-38
2PT Convs (M/A)	0-0	1-1	0-0	0-0	0-0	0-0	0-0	0-0	0-0	0-0	0-0	0-0	0-0	0-0	0-0	0-0	1-1
FGs (M/A)	0-0	0-3	1-2	2-2	4-4	2-2	1-1	0-1	2-2	3-3	4-6	5-5	3-3	3-3	1-1	1-1	32-39
Safeties	1	1	0	0	0	0	0	0	1	0	0	0	0	0	0	0	3
First Downs	14	25	19	16	20	24	19	21	13	24	19	18	39	24	15	19	329
Rushing	0	9	5	5	7	11	9	7 13	4 8	10 12	4	7 8	9	11	4	6	108 191
Passing Penalty	13 1	15 1	10 4	11 0	10 3	10 3	2	1	1	2	14 1	3	25 5	12 1	11 0	11 2	30
3rd Down Conv (M/A)	4-13	6-17	3-9	4-13	1-12	5-13	8-16	5-13	3-12	6-13	3-10	3-14	5-13	6-12	3-11	4-10	69-201
3rd Down Conv Pct	30.77%	35.29%	33.33%	30.77%	8.33%	38.46%	50.00%	38.46%	25.00%	46.15%	30.00%	21.43%	38.46%	50.00%	27.27%	40.00%	34.33%
4th Down Conv (M/A)	1-1	0-0	0-0	0-1	0-0	1-1	0-0	0-1	0-0	0-0	0-0	1-1	3-3	0-0	1-3	0-0	7-11
4th Down Conv Pct	100.00%	0.00%	0.00%	0.00%	0.00%	100.00%	0.00%	0.00%	0.00%	0.00%	0.00%	100.00%	100.00%	0.00%	33.33%	0.00%	63.64%
Red Zone Conv (M/A)	1-2	4-4	2-3	0-0	1-4	2-5	2-2	3-3	2-3	3-4	0-2	1-2	5-7	3-4	2-3	1-2	32-50
Red Zone Conv Pct	50.00%	100.00%	66.67%	0.00%	25.00%	40.00%	100.00%	100.00%	66.67%	75.00%	0.00%	50.00%	71.43%	75.00%	66.67%	50.00%	64.00%
Goal to Go Conv (M/A)	1-1	3-3	2-3	0-0	1-2	2-4	2-2	1-1	2-2	0-0	0-0	1-1	5-7	3-3	1-1	1-2	25-32
Goal to Go Conv Pct	100.00%	100.00%	66.67%	0.00%	50.00%	50.00%	100.00%	100.00%	100.00%	0.00%	0.00%	100.00%	71.43%	100.00%	100.00%	50.00%	78.13%
Total Net Yards	195	452	277	330	353	404	349	363	214	366	353	264	551	360	289	288	5407
Total Off. Plays	53	78	53	62	67	66	64	69	56	69	55	62	91	68	57	57	1027
Avg. Gain Per Play	3.7	5.8	5.2	5.3	5.3	6.1	5.5	5.3	3.8	5.3	6.4	4.3	6.1	5.3	5.1	5.1	5.3
Net Yards Rushing	32	172	102	91	120	151	153	160	54	137	93	104	154	145	63	65	1795
Total Rushing Plays	15	28	27	23	26	33	41	32	30	32	23	25	32	36	21	22	446
Avg. Gain Per Rush	2.1	6.1	3.8	4.0	4.6	4.6	3.7	5.0	1.8	4.3	4.0	4.2	4.8	4.0	3.0	3	4
Net Yards Passing	163	280	175	239	233	253	196	203	160	229	260	160	397	215	226	223	3612
Times Sacked	5	2	2	5	2	2	2	2	3	1	0	5	0	2	2	1	36
Yards Lost on Sacks	28	18	9	50	12	4	3	7	20	3	0	40	0	16	11	6	227
Gross Yards Passing	191	298	184	289	245	257	199	210	180	232	260	200	397	231	237	229	3839
Pass Attempts Pass Completions	33 21	48 26	24 20	34 23	39 20	31 23	21 13	35 20	23 14	36 23	32 19	32 17	59 39	30 20	34 24	34 22	545 344
Completion Pct	63.64%	54.17%	83.33%	67.65%	51.28%	74.19%	61.90%	57.14%	60.87%	63.89%	59.38%	53.13%	66.10%	66.67%	70.59%	64.71%	63.12%
Avg. Gain Per Pass	4.3	5.6	6.7	6.1	5.7	7.7	8.5	5.5	6.2	6.2	8.1	4.3	6.7	6.7	6.3	6.4	6.2
Interceptions	1	2	0	2	1	0	0	0	2	0	1	1	0	0	1	2	13
Fumbles / Fum. Lost	2-1	0-0	1-1	2-2	1-1	5-2	0-0	2-2	3-0	0-0	2-1	3-0	0-0	1-0	0-0	2-2	24-12
Penalties	4	5	5	10	9	6	5	6	4	5	4	7	7	9	4	5	95
PenaltyYards	47	40	45	66	61	65	42	44	19	51	50	50	60	69	15	55	779
Punts	7	7	5	5	6	3	6	5	7	3	2	5	2	4	4	5	76
Gross Punting Avg.	44.1	48.3	42.4	49.0	37.5	48.7	46.7	48.4	43.4	37.0	47.5	45.4	32.5	53.0	45.5	45.8	45
Touchbacks	0	1	0	0	0	2	1	0	1	1	0	0	0	1	0	0	7
Inside20	1	5	3	1	0	1	3	1	3	1	0	1	2	1	2	3	28
Punts Blocked	0	0	0	0	0	0	0	0	0	0	0	0	0	0	0	0	0
Net Punting Average	35.9	42.9	41.2	41.8	34.5	35.3	43.5	46.8	38.4	29.0	47.5	36.8	32.5	43.5	45.8	42.2	40
Punt Returns	1	5	1	2	5	2	2	3	2	2	2	3	4	0	1	0	35
Punt Return Yards	1	9	7	7	39	15	0	33	6	15	18	29	27	0	4	0	210
Punt Return Avg.	1	1.8	7.0	3.5	7.8	7.5	0.0	11.0	3.0	7.5	9.0	9.7	6.8	0.0	4.0	0	6
Fair Catches	3	1	0	3	1	1	3	1	2	0	1	3	0	1	1	4	25
Kickoff Returns	4	4	1	3	1	3	1	1	4	4	5	2	5	3	1	3	45
Kickoff Return Yards	78	104	21	46	36	95	21	25	120	76	108	45	126	72	43	83	1099
Kickoff Return Avg.	19.5	26.0	21.0	15.3	36.0	31.7	21.0	25.0	30.0	19.0	21.6	22.5	25.2	24.0	43.0	27.7	24.4

### **2013 TITANS GAME-BY-GAME STARTERS**

#### **OFFENSE**

Date		Орр	WR	LT	LG	С	RG	RT	TE	WR/TE	TE/FB/WR	QB	RB
09/08/13	@	Pit	N. Wash- ington	M. Roos	A. Levitre	R. Turner	C. Warmack	D. Stewart	C. Stevens	K. Britt	C. Mooney (FB)	J. Locker	C. Johnson
09/15/13	@	Hou	N. Wash- ington	M. Roos	A. Levitre	R. Turner	C. Warmack	D. Stewart	C. Stevens	K. Britt	C. Mooney (FB)	J. Locker	C. Johnson
09/22/13		SD	N. Wash- ington	M. Roos	A. Levitre	R. Turner	C. Warmack	D. Stewart	C. Stevens	K. Britt	D. Walker (TE)	J. Locker	C. Johnson
09/29/13		NYJ	N. Wash- ington	M. Roos	A. Levitre	R. Turner	C. Warmack	D. Stewart	C. Stevens	K. Wright	C. Mooney (FB)	J. Locker	C. Johnson
10/06/13		KC	N. Wash- ington	M. Roos	A. Levitre	R. Turner	C. Warmack	D. Stewart	C. Stevens	K. Wright	D. Walker (TE)	R. Fitzpatrick	C. Johnson
10/13/13	@	Sea	D. Williams	M. Roos	A. Levitre	R. Turner	C. Warmack	D. Stewart	C. Stevens	T. Thompson (TE)	D. Walker (TE)	R. Fitzpatrick	C. Johnson
10/20/13		SF	N. Wash- ington	M. Roos	A. Levitre	B. Schwenke	C. Warmack	D. Stewart	C. Stevens	K. Wright	D. Walker (TE)	J. Locker	C. Johnson
11/03/13	@	StL	N. Wash- ington	M. Roos	A. Levitre	B. Schwenke	C. Warmack	M. Otto	C. Stevens	K. Wright	C. Mooney (FB)	J. Locker	C. Johnson
11/10/13		Jax	N. Wash- ington	M. Roos	A. Levitre	B. Schwenke	C. Warmack	M. Otto	C. Stevens	K. Wright	D. Walker (TE)	J. Locker	C. Johnson
11/14/13		Ind	N. Wash- ington	M. Roos	A. Levitre	C. Spencer	C. Warmack	D. Stewart	C. Stevens	K. Wright	D. Walker (TE)	R. Fitzpatrick	C. Johnson
11/24/13	@	Oak	N. Wash- ington	M. Roos	A. Levitre	B. Schwenke	C. Warmack	D. Stewart	C. Stevens	K. Wright	D. Walker (TE)	R. Fitzpatrick	C. Johnson
12/01/13	@	Ind	N. Wash- ington	M. Roos	A. Levitre	B. Schwenke	C. Warmack	D. Stewart	T. Thompson	K. Wright	D. Walker (TE)	R. Fitzpatrick	C. Johnson
12/08/13	@	Den	N. Wash- ington	M. Roos	A. Levitre	B. Schwenke	C. Warmack	D. Stewart	T. Thompson	K. Wright	V. Shiancoe (TE)	R. Fitzpatrick	C. Johnson
12/15/13		Ari	N. Wash- ington	M. Roos	A. Levitre	B. Schwenke	C. Warmack	D. Stewart	C. Stevens	K. Wright	D. Walker (TE)	R. Fitzpatrick	C. Johnson
12/22/13	@	Jax	N. Wash- ington	M. Roos	A. Levitre	B. Schwenke	C. Warmack	B. Stingily	C. Stevens	K. Wright	D. Walker (TE)	R. Fitzpatrick	C. Johnson
12/29/13		Hou	N. Wash- ington	M. Roos	A. Levitre	B. Schwenke	C. Warmack	B. Stingily	C. Stevens	K. Wright	D. Walker (TE)	R. Fitzpatrick	C. Johnson

#### **DEFENSE**

Date		Орр	DE	DT	DT	DE	SLB/CB/S	MLB	WLB/CB/ DB	LCB	RCB	SS	FS
09/08/13	@	Pit	D. Morgan	S. Hill	J. Casey	R. Pitoitua	A. Ayers	M. Fokou	Z. Brown	J. McCourty	A. Verner	B. Pollard	M. Griffin
09/15/13	@	Hou	D. Morgan	K. Klug	J. Casey	C. Sensa- baugh (DB)	A. Ayers	M. Fokou	Z. Brown	J. McCourty	A. Verner	B. Pollard	M. Griffin
09/22/13		SD	D. Morgan	A. Johnson	J. Casey	R. Pitoitua	A. Ayers	M. Fokou	Z. Brown	J. McCourty	A. Verner	B. Pollard	M. Griffin
09/29/13		NYJ	D. Morgan	A. Johnson	J. Casey	R. Pitoitua	G. Wilson	M. Fokou	Z. Brown	J. McCourty	A. Verner	B. Pollard	M. Griffin
10/06/13		KC	D. Morgan	A. Johnson	J. Casey	R. Pitoitua	A. Ayers	M. Fokou	Z. Brown	J. McCourty	A. Verner	B. Pollard	M. Griffin
10/13/13	@	Sea	K. Wimbley	A. Johnson	Mi. Martin	R. Pitoitua	A. Ayers	M. Fokou	Z. Brown	J. McCourty	A. Verner	B. Pollard	M. Griffin
10/20/13		SF	L. Edwards	A. Johnson	J. Casey	R. Pitoitua	A. Ayers	C. McCarthy	Z. Brown	J. McCourty	A. Verner	B. Pollard	M. Griffin
11/03/13	@	StL	D. Morgan	S. Hill	J. Casey	R. Pitoitua	A. Ayers	C. McCarthy	Z. Brown	J. McCourty	A. Verner	B. Pollard	G. Wilson
11/10/13		Jax	D. Morgan	S. Hill	J. Casey	K. Klug	A. Ayers	C. McCarthy	C. Sensa- baugh (DB)	J. McCourty	A. Verner	B. Pollard	M. Griffin
11/14/13		Ind	D. Morgan	S. Hill	J. Casey	R. Pitoitua	A. Ayers	C. McCarthy	Z. Brown	J. McCourty	A. Verner	B. Pollard	M. Griffin
11/24/13	@	Oak	D. Morgan	S. Hill	J. Casey	R. Pitoitua	A. Ayers	M. Fokou	Z. Brown	J. McCourty	A. Verner	B. Pollard	M. Griffin
12/01/13	@	Ind	D. Morgan	S. Hill	J. Casey	R. Pitoitua	A. Ayers	M. Fokou	Z. Brown	J. McCourty	A. Verner	B. Pollard	G. Wilson
12/08/13	@	Den	D. Morgan	S. Hill	J. Casey	K. Klug	C. Sensa- baugh (DB)	M. Fokou	Z. Gooden	J. McCourty	A. Verner	B. Pollard	M. Griffin
12/15/13		Ari	D. Morgan	S. Hill	J. Casey	R. Pitoitua	A. Ayers	M. Fokou	Z. Brown	J. McCourty	A. Verner	B. Pollard	M. Griffin
12/22/13	@	Jax	D. Morgan	S. Hill	J. Casey	R. Pitoitua	A. Ayers	M. Fokou	C. McCarthy	J. McCourty	A. Verner	B. Pollard	M. Griffin
12/29/13		Hou	D. Morgan	S. Hill	A. Johnson	R. Pitoitua	A. Ayers	M. Fokou	Z. Brown	J. McCourty	A. Verner	B. Pollard	M. Griffin

### 2013 TITANS GAME-BY-GAME INDIVIDUAL PASSING STATISTICS

			2013	IIIANS	JAIVI	C-DI.	GAIV		יחואות	JAL	PASS	IING	SIAII	3110	<u>ა</u>		
RYAN FITZE	PATRIC	ĸ															
Date	AIIIIO	Орр	W-L	GP / GS	Att	Cmp	Pct	Yds	Yd/Att	TD	TD%	Int	Int%	Lg	Sk	Yds	Rat
09/08/13	@	Pit	W	DNP	0	0	_	0	-	0	-	0	-	0	0	0	_
09/15/13	@	Hou	L	DNP	0	0	-	0	-	0	-	0	-	0	0	0	-
09/22/13		SD	W	DNP	0	0	-	0	-	0	-	0	-	0	0	0	-
09/29/13		NYJ	W	р	8	3	37.5	108	13.5	1	12.5	0	0.0	77t	0	0	125.0
10/06/13		KC	L	S	41	21	51.2	247	6.0	1	2.4	2	4.9	49t	3	13	57.7
10/13/13	@	Sea	L	S	29	17	58.6	171	5.9	0	0.0	2	6.9	32	3	14	46.8
10/20/13		SF	L	DNP	0	0	-	0	-	0	-	0	-	0	0	0	-
11/03/13	@	StL	W	DNP	0	0	-	0	-	0	-	0	-	0	0	0	-
11/10/13		Jax	L	р	33	22	66.7	264	8.0	2	6.1	0	0.0	40	1	9	111.2
11/14/13		Ind	L	S	28	22	78.6	222	7.9	1	3.6	0	0.0	42	2	4	111.6
11/24/13	@	Oak	W	S	42	30	71.4	320	7.6	2	4.8	0	0.0	54t	2	8	109.2
12/01/13	@	Ind	L	S	37	21	56.8	201	5.4	1	2.7	3	8.1	35	1	16	47.2
12/08/13	@	Den	L	S	24	13	54.2	172	7.2	1	4.2	1	4.2	57	2	14	73.6
12/15/13		Ari	L	S	58	36	62.1	402	6.9	4	6.9	2	3.4	33	3	8	91.3
12/22/13	@	Jax	W	S	26	17	65.4	181	7.0	1	3.8	1	3.8	30t	3	17	82.4
12/29/13		Hou	W	S	24	15	62.5	166	6.9	0	0.0	1	4.2	34	1	6	65.6
2013 Totals	:		7-9	11 / 9	350	217	62.0	2454	7.0	14	4.0	12	3.4	77t	21	109	82.0
JAKE LOCK	/ED																
Date	VEK.	Орр	W-L	GP / GS	Att	Cmp	Pct	Yds	Yd/Att	TD	TD%	Int	Int%	Lg	Sk	Yds	Rat
09/08/13	@	Pit	W	S S	20	11	55.0	125	6.3	0	0.0	0	0.0	25	1	8	74.0
09/15/13	@	Hou	L	S	30	17	56.7	148	4.9	2	6.7	0	0.0	31	4	19	92.1
09/22/13		SD	W	S	37	23	62.2	299	8.1	1	2.7	0	0.0	35	2	17	96.6
09/29/13		NYJ	W	S	24	18	75.0	149	6.2	3	12.5	0	0.0	25	2	13	130.0
10/06/13		KC	L	IA	0	0	-	0	-	0	-	0	-	0	0	0	-
10/13/13	@	Sea	L	IA	0	0	-	0	-	0	-	0	-	0	0	0	-
10/20/13	_	SF	L	S	41	25	61.0	326	8.0	2	4.9	1	2.4	66t	3	28	92.1
11/03/13	@	StL	W	S	22	13	59.1	185	8.4	0	0.0	2	9.1	45	4	20	48.5
11/10/13		Jax	L	S	9	4	44.4	24	2.7	0	0.0	1	11.1	15	0	0	12.0
11/14/13		Ind		IR					Placed o	n Iniure	ed Reserv	ve Nov					
11/24/13	@	Oak		IR						,	red Rese		,				
12/01/13	@	Ind		IR						,	red Rese						
12/08/13	@	Den		IR						,	red Rese						
12/15/13		Ari		IR						,	red Rese						
12/13/13	@	Jax		IR							red Rese						
12/22/13	<u> </u>	Hou		IR							red Rese						
12/23/13		Tiou		IIV						IIIJU	ineu Rest	51 VC					

2013 Totals:

4-5 7 / 7

111

60.7

1256

6.9

8

4.4

2.2

66t

16

105

86.7

183

### 2013 TITANS GAME-BY-GAME INDIVIDUAL RUSHING STATISTICS

										.vii <u> </u>											
JACKIE BAT	TLE										RYAN FITZE	PATRIC	K								
Date		Орр	GP	_/_	GS	Att	Yds	Avg	Lg	TD	Date		Opp			GS	Att	Yds	Avg	Lg	TD
09/08/13	@	Pit		р		8	21	2.6	8	1	09/08/13	@	Pit		ONP		0	0	-	0	0
09/15/13	@	Hou		р		6	13	2.2	9	0	09/15/13	@	Hou		ONP		0	0	-	0	0
09/22/13		SD		р		4	12	3.0	6	0	09/22/13		SD		ONP		0	0	-	0	0
09/29/13		NYJ		р		11	42	3.8	20	0	09/29/13		NYJ		р		2	-2	-1.0	-1	0
10/06/13	-	KC		р		6	38	6.3	37	0	10/06/13		KC		S		6	50	8.3	26	1
10/13/13	@	Sea		р		0	0	-	0	0	10/13/13	@	Sea		S		6	33	5.5	11	0
10/20/13	-	SF		р		0	0	-	0	0	10/20/13		SF		ONP		0	0	-	0	0
11/03/13	@	StL		р		0	0	-	0	0	11/03/13	@	StL	I	ONP		0	0	-	0	0
11/10/13		Jax		р		0	0	-	0	0	11/10/13		Jax		р		3	13	4.3	8	1
11/14/13		Ind		р		0	0	-	0	0	11/14/13		Ind		S		4	26	6.5	15	0
11/24/13	@	Oak		р		0	0	-	0	0	11/24/13	@	Oak		S		5	26	5.2	10	0
12/01/13	@	Ind		р		0	0	-	0	0	12/01/13	@	Ind		S		8	54	6.8	16	1
12/08/13	@	Den		р		0	0	-	0	0	12/08/13	@	Den		S		1	4	4.0	4	0
12/15/13		Ari		р		0	0	-	0	0	12/15/13		Ari		S		3	22	7.3	17	0
12/22/13	@	Jax		р		0	0	-	0	0	12/22/13	@	Jax		S		3	1	0.3	3	0
12/29/13		Hou	- 10	<u>р</u>		1	16	16.0	16	0	12/29/13		Hou	44	S		2	-2	-1.0	-1	0
2013 Totals:			16	1	0	36	142	3.9	37	1	2013 Totals	:		11	/	9	43	225	5.2	26	3
CHONN CDE	-N-										CHRIS JOH	NCON									
SHONN GRE	ENE	0	CD.	,	00	A 44	Vala	A	1	TD		NSON	0	C D	,	00	A 44	Vala	A	1	TD
<b>Date</b> 09/08/13		Opp Pit	GP		GS	Att 4	<u>Yds</u> 18	<b>Avg</b> 4.5	<b>Lg</b> 5	<b>TD</b> 0	<b>Date</b> 09/08/13		Opp Pit	GP	/ S	GS	25	<b>Yds</b> 70	2.8	Lg	<b>TD</b> 0
09/08/13	@			р								@								11	
	@	Hou		IA		0	0	-	0	0	09/15/13	@	Hou		S		25	96	3.8	16	0
09/22/13		SD		IA		0	0	-	0	0	09/22/13		SD		S		19	90	4.7	23	0
09/29/13		NYJ		IA		0	0	-	0	0	09/29/13		NYJ KC		S		15	21	1.4	8	0
10/06/13 10/13/13	@	KC		IA IA		0	0	-	0	0	10/06/13	@			S		10 12	17 33	1.7 2.8	6 8	0
10/13/13	w	Sea SF				1	2	2.0	2	0	10/13/13	w	Sea SF		S		9	39	4.3	9	0
11/03/13	@	StL		p		9	38	4.2	15	1	11/03/13	@	StL		S		23	150	6.5	24	2
11/10/13	w	Jax		р		9	22	2.4	6	0	11/10/13	w	Jax		S		12	30	2.5	6	0
11/14/13		Ind		p		3	10	3.3	5	0	11/10/13		Ind		S		17	86	5.1	30t	2
11/24/13	@	Oak		р		4	15	3.8	6	0	11/24/13	@	Oak		S		20	73	3.7	12	0
12/01/13	@	Ind		p p		10	39	3.9	8	0	12/01/13	@	Ind		S		18	69	3.8	9	0
12/01/13	@	Den		р		9	46	5.1	28t	2	12/01/13	@	Den		S		12	46	3.8	18	1
12/15/13	<b>©</b>	Ari		р		3	4	1.3	6	0	12/15/13	<b>w</b>	Ari		S		13	40	3.1	15	0
12/13/13	@	Jax		р		19	91	4.8	29	1	12/13/13	@	Jax		S		22	90	4.1	12	0
12/22/13	<u>w</u>	Hou		р		6	10	1.7	4	0	12/22/13	<b>w</b>	Hou		S		27	127	4.7	23	1
2013 Totals:		1100	11	<u> </u>	0	77	295	3.8	29	4	2013 Totals		Tiou	16	1	16	279	1077	3.9	30t	6
2010 101010.			•••	•	•	•••		0.0		•	zoro rotalo	•			,	. •			0.0	001	•
JAKE LOCKE	-D										COLLIN MC	ONEV									
Date	=K	Onn	GP	1	GS	Att	Yds	Avg	۱a	TD	Date	ONET	Onn	GP	1	GS	Att	Yds	Δνα	La	TD
09/08/13	@	Opp Pit	GF		- 65	5	3	0.6	<b>Lg</b> 5	0	09/08/13	@	Opp Pit	GF	s	GS	0	0	Avg -	<b>Lg</b> 0	0
09/06/13						2											0		-		
09/15/13	@	Hou SD		S		5	10 68	5.0 13.6	10 39	0	09/15/13	@	Hou SD		S p		0	0	-	0	0
09/22/13		NYJ		S		3	17	5.7	11	0	09/22/13		NYJ		S		0	0	-	0	0
10/06/13		KC		IA		0	0	5.7	0	0			KC				0	0	-	0	0
10/06/13	@	Sea		IA		0	0	-	0	0	10/06/13	@	Sea		p p		0	0	-	0	0
	w	SF		S								w	SF								
10/20/13 11/03/13	@	StL		S		3	29 10	9.7	16 6	0	10/20/13	@	StL		p S		0	0	-	0	0
	w					3				0		w									
11/10/13 11/14/13		Jax Ind		S			18 d on Inju	6.0	10		11/10/13		Jax Ind		р		0	0	-	0	0
	@					riacec	•			10V. 12		@			р				-		
11/24/13	@	Oak		IR IR				ed Res			11/24/13	@	Oak		р		0	0	-	0	0
12/01/13	@	Ind					•	ed Res			12/01/13	@	Ind		р		0	0 d on Iniu		0	0
12/08/13	@	Den		IR				ed Res			12/08/13	@	Den		IR		Place	ed on Inju			ec. 3
12/15/13	<b>@</b>	Ari		IR			•	ed Res			12/15/13	<u></u>	Ari		IR			•	ed Rese		
12/22/13	@	Jax		IR				ed Res			12/22/13	@	Jax		IR				ed Rese		
12/29/13		Hou	-	IR		24		ed Res		_	12/29/13		Hou	40	IR ,	4	_		ed Rese		_
2013 Totals:			7	1	7	24	155	6.5	39	2	2013 Totals	•		12	1	4	0	0	-	0	0

Other rushers: Brett Kern (1 for 0 yards vs. SD, 9/22, 1 for 0 yards at Sea, 10/13), Darius Reynaud (1 for 0 yards at Sea, 10/13)

JACKIE BAT	ı LE (I	,									KENNY BRI	111	_								_
Date		Opp	GP	_/_	GS	No	Yds	Avg	Lg	TD	Date		Opp	GP		GS	No	Yds	Avg	Lg	Т
09/08/13	@	Pit		р		0	0	-	0	0	09/08/13	@	Pit		S		1	15	15.0	15	
09/15/13	@	Hou		р		0	0	-	0	0	09/15/13	@	Hou		S		4	28	7.0	9	
09/22/13		SD		р		0	0	-	0	0	09/22/13		SD		S		0	0	-	0	
09/29/13		NYJ		р		0	0	-	0	0	09/29/13		NYJ		IA		0	0	-	0	
10/06/13		KC		р		1	24	24.0	24	0	10/06/13		KC		р		1	9	9.0	9	
10/13/13	@	Sea		р		0	0	-	0	0	10/13/13	@	Sea		р		1	7	7.0	7	
10/20/13		SF		р		1	6	6.0	6	0	10/20/13		SF		р		1	8	8.0	8	
11/03/13	@	StL		р		0	0	-	0	0	11/03/13	@	StL		р		0	0	-	0	
11/10/13		Jax		р		0	0	-	0	0	11/10/13		Jax		р		0	0	-	0	
11/14/13		Ind		р		0	0	-	0	0	11/14/13		Ind		р		0	0	-	0	
11/24/13	@	Oak		р		0	0	-	0	0	11/24/13	@	Oak		р		0	0	-	0	
12/01/13	@	Ind		р		0	0	-	0	0	12/01/13	@	Ind		р		0	0	-	0	
12/08/13	@	Den		р		0	0	-	0	0	12/08/13	@	Den		IA		0	0	-	0	
12/15/13		Ari		р		0	0	-	0	0	12/15/13		Ari		р		3	29	9.7	13	
12/22/13	@	Jax		р		1	4	4.0	4	0	12/22/13	@	Jax		IA		0	0	-	0	
12/29/13		Hou		р		1	2	2.0	2	0	12/29/13		Hou		IA		0	0	-	0	
2013 Totals:			16	1	0	4	36	9.0	24	0	2013 Totals	s:		12	1	3	11	96	8.7	15	
Date		Opp	GP	_/_	GS	No	Yds	Avg	Lg	TD	Date		Opp	GP		GS	No	Yds	Avg	Lg	
09/08/13	@	D.:							_	•											
00,00,.0	<u>@</u>	Pit		р		0	0	-	0	0	09/08/13	@	Pit		IA		0	0	-	0	
	@	Hou		p IA		0	0	-	0	0	09/08/13	@	Pit Hou		IA p		0	0	-	0	
09/15/13 09/22/13		Hou SD		IA IA				- - -					Hou SD								
09/15/13 09/22/13 09/29/13		Hou SD NYJ		IA		0	0	-	0	0	09/15/13		Hou		р		0	0	-	0	
09/15/13 09/22/13		Hou SD		IA IA		0	0	-	0	0	09/15/13 09/22/13		Hou SD		p p		0	0 34	34.0	0 34t	
09/15/13 09/22/13 09/29/13		Hou SD NYJ KC Sea		IA IA IA		0 0 0	0 0 0		0 0 0	0 0	09/15/13 09/22/13 09/29/13		Hou SD NYJ KC Sea		p p p		0 1 1	0 34 16	- 34.0 16.0	0 34t 16t	
09/15/13 09/22/13 09/29/13 10/06/13 10/13/13 10/20/13	@	Hou SD NYJ KC		IA IA IA		0 0 0 0	0 0 0 0		0 0 0 0	0 0 0 0	09/15/13 09/22/13 09/29/13 10/06/13	@	Hou SD NYJ KC		p p p		0 1 1 0	0 34 16 0	- 34.0 16.0	0 34t 16t 0	
09/15/13 09/22/13 09/29/13 10/06/13 10/13/13 10/20/13	@	Hou SD NYJ KC Sea		IA IA IA IA		0 0 0 0	0 0 0 0		0 0 0 0	0 0 0 0 0	09/15/13 09/22/13 09/29/13 10/06/13 10/13/13	@	Hou SD NYJ KC Sea		p p p p		0 1 1 0	0 34 16 0 8	34.0 16.0 - 8.0	0 34t 16t 0 8	
09/15/13 09/22/13 09/29/13 10/06/13 10/13/13 10/20/13 11/03/13 11/10/13	@	Hou SD NYJ KC Sea SF		IA IA IA IA P		0 0 0 0 0	0 0 0 0 0	-	0 0 0 0 0 0	0 0 0 0 0 0	09/15/13 09/22/13 09/29/13 10/06/13 10/13/13 10/20/13	@	Hou SD NYJ KC Sea SF		p p p p		0 1 1 0 1	0 34 16 0 8	34.0 16.0 - 8.0	0 34t 16t 0 8	
09/15/13 09/22/13 09/29/13 10/06/13 10/13/13 10/20/13 11/03/13 11/10/13	@	Hou SD NYJ KC Sea SF StL		IA IA IA IA P		0 0 0 0 0 0 0 1 3	0 0 0 0 0 0 0 0 28 10	- - - - - 28.0	0 0 0 0 0 0 0	0 0 0 0 0 0	09/15/13 09/22/13 09/29/13 10/06/13 10/13/13 10/20/13 11/03/13 11/10/13 11/14/13	@	Hou SD NYJ KC Sea SF StL		p p p p p p		0 1 1 0 1 0 2 2	0 34 16 0 8 0 13	34.0 16.0 - 8.0 - 6.5 25.5	0 34t 16t 0 8 0	
09/15/13 09/22/13 09/29/13 10/06/13 10/13/13 10/20/13 11/03/13 11/10/13 11/14/13 11/24/13	@	Hou SD NYJ KC Sea SF StL Jax		IA IA IA IA P P		0 0 0 0 0 0 0 1 3	0 0 0 0 0 0 0 0 28 10 0	- - - - - 28.0 3.3	0 0 0 0 0 0 0 0	0 0 0 0 0 0	09/15/13 09/22/13 09/29/13 10/06/13 10/13/13 10/20/13 11/03/13 11/10/13 11/14/13 11/24/13	@	Hou SD NYJ KC Sea SF StL Jax		p p p p p		0 1 1 0 1 0 2 2 0 6	0 34 16 0 8 0 13 51	- 34.0 16.0 - 8.0 - 6.5 25.5	0 34t 16t 0 8 0 8 40 0 54t	
09/15/13 09/22/13 09/29/13 10/06/13 10/13/13 10/20/13 11/10/13 11/14/13 11/24/13 12/01/13	@ @ @	Hou SD NYJ KC Sea SF StL Jax Ind		IA IA IA IA P P P		0 0 0 0 0 0 0 1 3 0 0	0 0 0 0 0 0 0 0 28 10 0	- - - - 28.0 3.3	0 0 0 0 0 0 0 28 7	0 0 0 0 0 0	09/15/13 09/22/13 09/29/13 10/06/13 10/13/13 10/20/13 11/03/13 11/10/13 11/14/13 11/24/13 12/01/13	@	Hou SD NYJ KC Sea SF StL Jax Ind Oak		p p p p p p		0 1 1 0 1 0 2 2	0 34 16 0 8 0 13 51	34.0 16.0 - 8.0 - 6.5 25.5 - 18.2 9.0	0 34t 16t 0 8 0 8 40	
09/15/13 09/22/13 09/29/13 10/06/13 10/13/13	@ @ @	Hou SD NYJ KC Sea SF StL Jax Ind Oak		IA IA IA IA P P P P		0 0 0 0 0 0 0 1 3	0 0 0 0 0 0 0 0 28 10 0	- - - - - 28.0 3.3	0 0 0 0 0 0 0 28 7 0	0 0 0 0 0 0 0	09/15/13 09/22/13 09/29/13 10/06/13 10/13/13 10/20/13 11/03/13 11/10/13 11/14/13 11/24/13	@ @ @	Hou SD NYJ KC Sea SF StL Jax Ind Oak		p p p p p p p p p p p p p p p		0 1 1 0 1 0 2 2 0 6	0 34 16 0 8 0 13 51 0	34.0 16.0 - 8.0 - 6.5 25.5 - 18.2	0 34t 16t 0 8 0 8 40 0 54t	
09/15/13 09/22/13 09/29/13 10/06/13 10/13/13 10/20/13 11/10/13 11/14/13 11/24/13 12/01/13		Hou SD NYJ KC Sea SF StL Jax Ind Oak		IA IA IA IA P P P P P		0 0 0 0 0 0 0 1 3 0 0	0 0 0 0 0 0 0 0 28 10 0	- - - - - 28.0 3.3 - -	0 0 0 0 0 0 0 28 7 0 0	0 0 0 0 0 0 0 0	09/15/13 09/22/13 09/29/13 10/06/13 10/13/13 10/20/13 11/03/13 11/10/13 11/14/13 11/24/13 12/01/13	@ @ @	Hou SD NYJ KC Sea SF StL Jax Ind Oak		p p p p p p p p p p p p		0 1 1 0 1 0 2 2 0 6	0 34 16 0 8 0 13 51 0 109 9	34.0 16.0 - 8.0 - 6.5 25.5 - 18.2 9.0	0 34t 16t 0 8 0 8 40 0 54t 9	
09/15/13 09/22/13 09/29/13 10/06/13 10/13/13 10/20/13 11/10/13 11/14/13 11/24/13 12/01/13 12/08/13		Hou SD NYJ KC Sea SF StL Jax Ind Oak Ind Den		IA IA IA IA P P P P P		0 0 0 0 0 0 0 1 3 0 0	0 0 0 0 0 0 0 28 10 0 0	- - - - - 28.0 3.3 - -	0 0 0 0 0 0 0 28 7 0 0	0 0 0 0 0 0 0 0 0	09/15/13 09/22/13 09/29/13 10/06/13 10/13/13 10/20/13 11/03/13 11/10/13 11/14/13 11/24/13 12/01/13 12/08/13	@ @ @	Hou SD NYJ KC Sea SF StL Jax Ind Oak Ind Den		p p p p p p p p p p p p p p p		0 1 1 0 1 0 2 2 0 6 1 4	0 34 16 0 8 0 13 51 0 109 9	34.0 16.0 - 8.0 - 6.5 25.5 - 18.2 9.0 28.5	0 34t 16t 0 8 0 8 40 0 54t 9	
09/15/13 09/22/13 09/29/13 10/06/13 10/13/13 10/20/13 11/03/13 11/10/13 11/14/13 11/24/13 12/08/13 12/15/13 12/22/13		Hou SD NYJ KC Sea SF StL Jax Ind Oak Ind Den Ari		IA IA IA P P P P P P		0 0 0 0 0 0 0 1 3 0 0	0 0 0 0 0 0 0 0 28 10 0 0	- - - - 28.0 3.3 - - -	0 0 0 0 0 0 0 28 7 0 0 1	0 0 0 0 0 0 0 0 0	09/15/13 09/22/13 09/29/13 10/06/13 10/13/13 10/20/13 11/03/13 11/10/13 11/14/13 11/24/13 12/01/13 12/08/13 12/15/13	@	Hou SD NYJ KC Sea SF StL Jax Ind Oak Ind Den Ari		p p p p p p p p p p p p l A		0 1 1 0 1 0 2 2 0 6 1 4	0 34 16 0 8 0 13 51 0 109 9 114	34.0 16.0 - 8.0 - 6.5 25.5 - 18.2 9.0 28.5	0 34t 16t 0 8 0 8 40 0 54t 9 57	
09/15/13 09/22/13 09/29/13 10/06/13 10/13/13 10/20/13 11/03/13 11/10/13 11/14/13 11/24/13 12/01/13 12/08/13 12/15/13 12/22/13 12/29/13		Hou SD NYJ KC Sea SF StL Jax Ind Oak Ind Den Ari Jax	11	IA IA IA P P P P P P P P	0	0 0 0 0 0 0 0 1 3 0 0 1 0	0 0 0 0 0 0 0 28 10 0 0 1	- - - - 28.0 3.3 - - 1.0 -	0 0 0 0 0 0 0 28 7 0 0 1 0	0 0 0 0 0 0 0 0 0 0	09/15/13 09/22/13 09/29/13 10/06/13 10/13/13 10/20/13 11/03/13 11/10/13 11/14/13 11/24/13 12/01/13 12/08/13 12/15/13	@	Hou SD NYJ KC Sea SF StL Jax Ind Oak Ind Den Ari Jax	14	p p p p p p p p p p p IA	0	0 1 1 0 1 0 2 2 0 6 1 4 0	0 34 16 0 8 0 13 51 0 109 9 114 0	34.0 16.0 - 8.0 - 6.5 25.5 - 18.2 9.0 28.5	0 34t 16t 0 8 0 8 40 0 54t 9 57 0	
09/15/13 09/22/13 09/29/13 10/06/13 10/13/13 10/20/13 11/03/13 11/10/13 11/14/13 11/24/13 12/01/13 12/08/13 12/15/13 12/22/13 12/29/13		Hou SD NYJ KC Sea SF StL Jax Ind Oak Ind Den Ari Jax	11	IA IA IA IA P P P P P P P P P	0	0 0 0 0 0 0 0 1 3 0 0 0 1 0	0 0 0 0 0 0 0 28 10 0 0 1 0 0	- - - - 28.0 3.3 - - 1.0 -	0 0 0 0 0 0 0 28 7 0 0 1 0 0	0 0 0 0 0 0 0 0 0 0 0	09/15/13 09/22/13 09/29/13 10/06/13 10/13/13 10/20/13 11/03/13 11/10/13 11/14/13 11/24/13 12/01/13 12/08/13 12/15/13 12/22/13 12/29/13	@	Hou SD NYJ KC Sea SF StL Jax Ind Oak Ind Den Ari Jax	14	p p p p p p p p p p p IA	0	0 1 1 0 1 0 2 2 0 6 1 4 0 0	0 34 16 0 8 0 13 51 0 109 9 114 0 0	- 34.0 16.0 - 8.0 - 6.5 25.5 - 18.2 9.0 28.5 -	0 34t 16t 0 8 0 8 40 0 54t 9 57 0 0	
09/15/13 09/22/13 09/29/13 10/06/13 10/13/13 10/20/13 11/03/13 11/10/13 11/14/13 11/24/13 12/01/13 12/15/13 12/22/13 12/29/13 2013 Totals:	0 0 0 0 0 0 0 0 0 0 0 0 0 0 0 0 0 0 0 0	Hou SD NYJ KC Sea SF StL Jax Ind Oak Ind Den Ari Jax Hou	11	IA IA IA IA P P P P P P P P P	0	0 0 0 0 0 0 0 1 3 0 0 0 1 0	0 0 0 0 0 0 0 28 10 0 0 1 0 0	- - - - 28.0 3.3 - - 1.0 -	0 0 0 0 0 0 0 28 7 0 0 1 0 0	0 0 0 0 0 0 0 0 0 0 0	09/15/13 09/22/13 09/29/13 10/06/13 10/13/13 10/20/13 11/03/13 11/10/13 11/14/13 11/24/13 12/01/13 12/08/13 12/15/13 12/22/13 12/29/13 2013 Totals	@ @ @ @ @ @	Hou SD NYJ KC Sea SF StL Jax Ind Oak Ind Den Ari Jax Hou	14	p p p p p p p p p p p IA	0	0 1 1 0 1 0 2 2 0 6 1 4 0 0	0 34 16 0 8 0 13 51 0 109 9 114 0 0	- 34.0 16.0 - 8.0 - 6.5 25.5 - 18.2 9.0 28.5 -	0 34t 16t 0 8 0 8 40 0 54t 9 57 0 0	
09/15/13 09/22/13 09/29/13 10/06/13 10/13/13 11/03/13 11/10/13 11/14/13 11/24/13 12/01/13 12/22/13 12/29/13 2013 Totals:	0 0 0 0 0 0 0 0 0 0 0 0 0 0 0 0 0 0 0 0	Hou SD NYJ KC Sea SF StL Jax Ind Oak Ind Den Ari Jax Hou		IA IA IA IA P P P P P P P P P P P		0 0 0 0 0 0 1 3 0 0 1 0 0 1 0	0 0 0 0 0 0 0 28 10 0 0 1 0 0 0 3 9	- - - - 28.0 3.3 - - 1.0 - - 0.0	0 0 0 0 0 0 0 28 7 0 0 1 0 0 0 0	0 0 0 0 0 0 0 0 0 0 0	09/15/13 09/22/13 09/29/13 10/06/13 10/13/13 10/20/13 11/03/13 11/10/13 11/14/13 11/24/13 12/01/13 12/08/13 12/15/13 12/22/13 12/29/13 2013 Totals	@ @ @ @ @ @	Hou SD NYJ KC Sea SF StL Jax Ind Oak Ind Den Ari Jax Hou		p p p p p p p p p p p p p p p p t A p p /		0 1 1 0 1 0 2 2 0 6 1 4 0 0 0	0 34 16 0 8 0 13 51 0 109 9 114 0 0 0	34.0 16.0 - 8.0 - 6.5 25.5 - 18.2 9.0 28.5 - -	0 34t 16t 0 8 0 8 40 0 54t 9 57 0 0	
09/15/13 09/22/13 09/29/13 10/06/13 10/13/13 10/20/13 11/03/13 11/10/13 11/14/13 11/24/13 12/01/13 12/05/13 12/15/13 12/22/13 12/29/13 2013 Totals: CHRIS JOHN Date	@ @ @ @ @ SON	Hou SD NYJ KC Sea SF StL Jax Ind Oak Ind Den Ari Jax Hou  (RB) Opp	11 GP	IA IA IA IA P P P P P P P I	0 GS	0 0 0 0 0 0 1 3 0 0 0 1 0 0 1 0	0 0 0 0 0 0 0 28 10 0 0 1 0 0 0 39	- - - 28.0 3.3 - - 1.0 - - 6.5	0 0 0 0 0 0 0 28 7 0 0 1 0 0 0 0 28 28	0 0 0 0 0 0 0 0 0 0 0 0 0	09/15/13 09/22/13 09/29/13 10/06/13 10/13/13 10/20/13 11/03/13 11/10/13 11/14/13 11/24/13 12/01/13 12/08/13 12/15/13 12/22/13 12/29/13 2013 Totals	@ @ @ @ @ ::	Hou SD NYJ KC Sea SF StL Jax Ind Oak Ind Den Ari Jax Hou (FB)	14 GP	p p p p p p p p p IA p p /	0 GS	0 1 1 0 1 0 2 2 0 6 1 4 0 0 0	0 34 16 0 8 0 13 51 0 109 9 114 0 0 0 354	- 34.0 16.0 - 8.0 - 6.5 25.5 - 18.2 9.0 28.5 - -	0 34t 16t 0 8 0 8 40 0 54t 9 57 0 0 5 7	
09/15/13 09/22/13 09/22/13 10/06/13 10/06/13 10/13/13 11/03/13 11/10/13 11/14/13 11/24/13 12/01/13 12/01/13 12/22/13 12/22/13 12/29/13 2013 Totals: CHRIS JOHN Date 09/08/13	@ @ @ @ @ @ @ BSON	Hou SD NYJ KC Sea SF StL Jax Ind Oak Ind Den Ari Jax Hou  (RB) Opp		IA IA IA IA P P P P P P P P T S		0 0 0 0 0 0 1 3 0 0 0 1 0 0 1 0 0 0 0	0 0 0 0 0 0 0 28 10 0 0 1 0 0 0 0 39	28.0 3.3 1.0 6.5	0 0 0 0 0 0 0 28 7 0 0 1 0 0 0 0 28 7	0 0 0 0 0 0 0 0 0 0 0 0 0 0 0 0 0 0 0	09/15/13 09/22/13 09/29/13 10/06/13 10/13/13 10/20/13 11/10/13 11/14/13 11/24/13 12/01/13 12/08/13 12/15/13 12/22/13 12/29/13 2013 Totals COLLIN MCDate 09/08/13	@ @ @ @ @ @ @ @ @ @ @ @ @ @ @ @ @ @ @	Hou SD NYJ KC Sea SF StL Jax Ind Oak Ind Den Ari Jax Hou  (FB) Opp		p p p p p p p p p p p p lA p f /		0 1 1 0 1 0 2 2 0 6 1 4 0 0 0 1 8	0 34 16 0 8 0 13 51 0 109 9 114 0 0 0 354	34.0 16.0 - 8.0 - 6.5 25.5 - 18.2 9.0 28.5 - - -	0 34t 16t 0 8 0 8 40 0 54t 9 57 0 0 5 7	
09/15/13 09/22/13 09/29/13 10/06/13 10/13/13 10/20/13 11/10/13 11/14/13 11/24/13 12/01/13 12/01/13 12/15/13 12/22/13 12/22/13 12/29/13 2013 Totals: CHRIS JOHN Date 09/08/13 09/15/13	@ @ @ @ @ SON	Hou SD NYJ KC Sea SF StL Jax Ind Oak Ind Den Ari Jax Hou  (RB) Opp		IA IA IA IA P P P P P P P P P T S S		0 0 0 0 0 0 1 3 0 0 1 0 0 1 0 0 0 0	0 0 0 0 0 0 0 28 10 0 0 1 0 0 0 39		0 0 0 0 0 0 0 28 7 0 0 1 0 0 0 0 28 7	0 0 0 0 0 0 0 0 0 0 0 0 0 0 0 0 0 0 0	09/15/13 09/22/13 09/29/13 10/06/13 10/13/13 10/20/13 11/03/13 11/10/13 11/14/13 11/24/13 12/01/13 12/08/13 12/22/13 12/29/13 2013 Totals COLLIN MCDate 09/08/13 09/15/13	@ @ @ @ @ ::	Hou SD NYJ KC Sea SF StL Jax Ind Oak Ind Den Ari Jax Hou  (FB) Opp		p p p p p p p p p p p p p p t A p p t S S		0 1 1 0 1 0 2 2 0 6 1 4 0 0 0 1 8 8 8 8 9 9 9 9 1 8 9 9 9 9 1 8 9 9 9 9	0 34 16 0 8 0 13 51 0 109 9 114 0 0 354	34.0 16.0 - 8.0 - 6.5 25.5 - 18.2 9.0 28.5 - - - - -	0 34t 16t 0 8 0 8 40 0 54t 9 57 0 0 5 7	
09/15/13 09/22/13 09/29/13 10/06/13 10/13/13 11/03/13 11/10/13 11/14/13 11/24/13 12/01/13 12/01/13 12/22/13 12/22/13 12/29/13 2013 Totals: CHRIS JOHN Date 09/08/13	@ @ @ @ @ @ @ BSON	Hou SD NYJ KC Sea SF StL Jax Ind Oak Ind Den Ari Jax Hou  (RB) Opp		IA IA IA IA P P P P P P P P T S		0 0 0 0 0 0 1 3 0 0 0 1 0 0 1 0 0 0 0	0 0 0 0 0 0 0 28 10 0 0 1 0 0 0 0 39	28.0 3.3 1.0 6.5	0 0 0 0 0 0 0 28 7 0 0 1 0 0 0 0 28 7	0 0 0 0 0 0 0 0 0 0 0 0 0 0 0 0 0 0 0	09/15/13 09/22/13 09/29/13 10/06/13 10/13/13 10/20/13 11/10/13 11/14/13 11/24/13 12/01/13 12/08/13 12/15/13 12/22/13 12/29/13 2013 Totals COLLIN MCDate 09/08/13	@ @ @ @ @ @ @ @ @ @ @ @ @ @ @ @ @ @ @	Hou SD NYJ KC Sea SF StL Jax Ind Oak Ind Den Ari Jax Hou  (FB) Opp		p p p p p p p p p p p p lA p f /		0 1 1 0 1 0 2 2 0 6 1 4 0 0 0 1 8	0 34 16 0 8 0 13 51 0 109 9 114 0 0 0 354	34.0 16.0 - 8.0 - 6.5 25.5 - 18.2 9.0 28.5 - - -	0 34t 16t 0 8 0 8 40 0 54t 9 57 0 0 5 7	

CHRIS JOHN	SON	(RB)									COLLIN MOC	NEY	(FB)								
Date		Орр	GP	1	GS	No	Yds	Avg	Lg	TD	Date		Орр	GP	1	GS	No	Yds	Avg	Lg	TD
09/08/13	@	Pit		S		0	0	-	0	0	09/08/13	@	Pit		S		0	0	-	0	0
09/15/13	@	Hou		S		1	1	1.0	1	0	09/15/13	@	Hou		S		1	5	5.0	5	0
09/22/13		SD		S		1	1	1.0	1	0	09/22/13		SD		р		0	0	-	0	0
09/29/13		NYJ		S		2	10	5.0	8	0	09/29/13		NYJ		S		1	3	3.0	3	0
10/06/13		KC		S		4	63	15.8	49t	1	10/06/13		KC		р		0	0	-	0	0
10/13/13	@	Sea		S		3	21	7.0	14	0	10/13/13	@	Sea		р		0	0	-	0	0
10/20/13		SF		S		4	71	17.8	66t	1	10/20/13		SF		р		0	0	-	0	0
11/03/13	@	StL		S		3	20	6.7	10	0	11/03/13	@	StL		S		1	22	22.0	22	0
11/10/13		Jax		S		5	43	8.6	18	0	11/10/13		Jax		р		0	0	-	0	0
11/14/13		Ind		S		1	-2	-2.0	-2	0	11/14/13		Ind		р		0	0	-	0	0
11/24/13	@	Oak		S		3	8	2.7	3	0	11/24/13	@	Oak		р		2	6	3.0	4	0
12/01/13	@	Ind		S		6	32	5.3	11	1	12/01/13	@	Ind		р		1	-4	-4.0	-4	0
12/08/13	@	Den		S		2	9	4.5	23	0	12/08/13	@	Den		IR		Place	d on Inju	red Res	serve D	ec. 3
12/15/13		Ari		S		3	51	17.0	25t	1	12/15/13		Ari		IR			Injur	ed Rese	rve	
12/22/13	@	Jax		S		1	3	3.0	3	0	12/22/13	@	Jax		IR			Injur	ed Rese	rve	
12/29/13		Hou		S		3	14	4.7	11	0	12/29/13		Hou		IR			Injur	ed Rese	rve	
2013 Totals:			16	1	16	42	345	8.2	66t	4	2013 Totals:			12	/	4	6	32	5.3	22	0

MICHAEL PR	ESTO	N									CRAIG STE	VENS	(TE)								
Date		Орр	GP	_/	GS	No	Yds	Avg	Lg	TD	Date		Opp	GP	/	GS	No	Yds	Avg	Lg	TD
09/08/13	@	Pit		IA		0	0	-	0	0	09/08/13	@	Pit		S		0	0	-	0	0
09/15/13	@	Hou		р		0	0	-	0	0	09/15/13	@	Hou		S		0	0	-	0	0
09/22/13		SD		р		1	4	4.0	4	0	09/22/13		SD		S		0	0	-	0	0
09/29/13		NYJ		р		0	0	-	0	0	09/29/13		NYJ		S		0	0	-	0	0
10/06/13		KC		IA		0	0	-	0	0	10/06/13		KC		S		0	0	-	0	0
10/13/13	@	Sea		р		0	0	-	0	0	10/13/13	@	Sea		S		0	0	-	0	0
10/20/13		SF						ctice Sc			10/20/13		SF		S		0	0	-	0	0
11/03/13	@	StL					Prac	ctice So	quad		11/03/13	@	StL		S		0	0	-	0	0
11/10/13		Jax						ctice So			11/10/13		Jax		S		1	6	6.0	6	0
11/14/13		Ind					Prac	ctice So	quad		11/14/13		Ind		S		0	0	-	0	0
11/24/13	@	Oak						ctice Sc			11/24/13	@	Oak		S		1	-1	-1.0	-1	0
12/01/13	@	Ind					Prac	ctice Sc	quad		12/01/13	@	Ind		IA		0	0	-	0	0
12/08/13	@	Den		р		1	6	6.0	6	0	12/08/13	@	Den		р		0	0	-	0	0
12/15/13		Ari		р		3	27	9	10t	2	12/15/13		Ari		S		0	0	-	0	0
12/22/13	@	Jax		р		0	0	-	0	0	12/22/13	@	Jax		S		0	0	-	0	0
12/29/13		Hou		IA		0	0	-	0	0	12/29/13		Hou		S		0	0	-	0	0
2013 Totals:			7	/	0	5	37	7.4	10t	2	2013 Totals	:		15	/	14	2	5	2.5	6	0
TAYLOR THO	MPS	ON (TE)									DELANIE W	ALKE	R (TE)								
Date		Орр	GP	_/_	GS	No	Yds	Avg	Lg	TD	Date		Opp	GP	/	GS	No	Yds	Avg	Lg	TD
09/08/13	@	Pit		р		0	0	-	0	0	09/08/13	@	Pit		р		3	40	13.3	25	0
09/15/13	@	Hou		р		0	0	-	0	0	09/15/13	@	Hou		р		1	10	10.0	10t	1
09/22/13		SD		р		0	0	-	0	0	09/22/13		SD		S		5	49	9.8	17	0
09/29/13		NYJ		р		0	0	-	0	0	09/29/13		NYJ		р		3	14	4.7	7	1
10/06/13		KC		р		0	0	-	0	0	10/06/13		KC		S		4	43	10.8	15	0
10/13/13	@	Sea		S		0	0	-	0	0	10/13/13	@	Sea		S		4	29	7.3	11	0
10/20/13		SF		р		0	0	-	0	0	10/20/13		SF		S		3	52	17.3	26t	1
11/03/13	@	StL		р		0	0	-	0	0	11/03/13	@	StL		р		2	13	6.5	8	0
11/10/13		Jax		р		1	9	9.0	9t	1	11/10/13		Jax		S		4	62	15.5	33	1
11/14/13		Ind		р		0	0	-	0	0	11/14/13		Ind		S		10	91	9.1	19t	1
11/24/13	@	Oak		р		2	4	2.0	4	0	11/24/13	@	Oak		S		5	46	9.2	14	0
12/01/13	@	Ind		S		0	0	-	0	0	12/01/13	@	Ind		S		1	5	5.0	5	0
12/08/13	@	Den		S		0	0	-	0	0	12/08/13	@	Den		IA		0	0	-	0	0
12/15/13		Ari		р		0	0	-	0	0	12/15/13		Ari		S		8	53	6.6	22	1
12/22/13	@	Jax		р		0	0	-	0	0	12/22/13	@	Jax		S		4	35	8.8	11	0
12/29/13		Hou		<u>p</u>		0	0	-	0	0	12/29/13		Hou		S		3	29	9.7	11	0
2013 Totals:			16	1	3	3	13	4.3	9t	1	2013 Totals	:		15	1	11	60	571	9.5	33	6
NATE WASHI	NGTO	ON									DAMIAN WI	ILLIAM	S								
Date		Орр	GP	1	GS	No	Yds	Avg	Lg	TD	Date		Opp	GP	1	GS	No	Yds	Avg	Lg	TD
09/08/13	@	Pit		S		4	46	11.5	14	0	09/08/13	@	Pit		р		1	13	13.0	13	0
09/15/13	@	Hou		S		3	50	16.7	31	0	09/15/13	@	Hou		IA		0	0	-	0	0
09/22/13		SD		S		8	131	16.4	35	0	09/22/13		SD		р		1	9	9.0	9	0
09/29/13		NYJ		S		4	105	26.3	77t	2	09/29/13		NYJ		р		5	53	10.6	25	0
10/06/13		KC		S		3	30	10.0	13	0	10/06/13		KC		р		1	4	4.0	4	0
10/13/13	@	Sea		р		1	15	15.0	15	0	10/13/13	@	Sea		S		2	22	11.0	17	0
10/20/13		SF		S		3	62	20.7	42	0	10/20/13		SF		р		3	25	8.3	11	0
11/03/13	@	StL		S		0	0	-	0	0	11/03/13	@	StL		р		1	20	20.0	20	0
11/10/13		Jax		S		3	29	9.7	15	0	11/10/13		Jax		р		0	0	-	0	0
11/14/13		Ind		S		2	53	26.5	42	0	11/14/13		Ind		IA		0	0	-	0	0
11/24/13	@	Oak		S		5	45	9.0	16	0	11/24/13	@	Oak		IA		0	0	-	0	0
12/01/13	@	Ind		S		5	81	16.2	31	0	12/01/13	@	Ind		IA		0	0	-	0	0
12/08/13	@	Den		S		2	24	12.0	16	0	12/08/13	@	Den		IA		0	0	-	0	0
12/15/13		Ari		S		7	92	13.1	33	0	12/15/13		Ari		IA		0	0	-	0	0
12/22/13	@	Jax		S		6	117	19.5	30t	1	12/22/13	@	Jax		р		0	0	-	0	0
12/29/13		Hou		S		2	39	19.5	32	0	12/29/13		Hou		р		1	32	32.0	32	0
2013 Totals:			16	/	15	58	919	15.8	77t	3	2013 Totals	:		10	/	1	15	178	11.9	32	0

### 2013 TITANS GAME-BY-GAME INDIVIDUAL RECEIVING STATISTICS

KENDALL WI	RIGH	Т								
Date		Орр	GP	1	GS	No	Yds	Avg	Lg	TD
09/08/13	@	Pit		р		2	11	5.5	7	0
09/15/13	@	Hou		р		7	54	7.7	14	1
09/22/13		SD		р		6	71	11.8	19	0
09/29/13		NYJ		S		5	56	11.2	25	0
10/06/13		KC		S		6	74	12.3	24	0
10/13/13	@	Sea		р		5	69	13.8	32	0
10/20/13		SF		S		9	98	10.9	21	0
11/03/13	@	StL		S		3	69	23.0	45	0
11/10/13		Jax		S		7	78	11.1	26	0
11/14/13		Ind		S		9	80	8.9	17	0
11/24/13	@	Oak		S		6	103	17.2	31	1
12/01/13	@	Ind		S		6	77	12.8	35	0
12/08/13	@	Den		S		2	17	8.5	13	0
12/15/13		Ari		S		12	150	12.5	26	0
12/22/13	@	Jax		S		4	22	5.5	14	0
12/29/13		Hou		S		5	50	10.0	34	0
2013 Totals:			16	7	12	94	1079	11.5	45	2

Other receivers: Ryan Fitzpatrick (1 for 0 yards vs. Kansas City, 10/6), Darius Reynaud (1 for 4 yards vs. SF, 10/20), Visanthe Schiancoe (2 for 2 yards at Den, 12/08)

			2013	T	IATI	NS GA	ME-BY	-GAM	E INDI	VIDUA	AL PUN	TING	STATIS	STICS		
BRETT KEI	RN															
Date		Opp	GP	1	GS	No.	Yds	Avg	Ret	Yds	R Avg	TB	In	Lg	Blk	Net
09/08/13	@	Pit		р		5	208	41.6	1	1	1.0	0	4	55	0	41.4
09/15/13	@	Hou		р		8	382	47.8	5	9	1.8	0	1	54	0	46.6
09/22/13		SD		р		3	140	46.7	1	7	7.0	0	2	63	0	44.3
09/29/13		NYJ		р		7	293	41.9	2	7	3.5	0	4	54	0	40.9
10/06/13		KC		р		6	272	45.3	5	39	7.8	0	2	56	0	38.8
10/13/13	@	Sea		р		4	140	35.0	2	15	7.5	0	1	46	0	31.3
10/20/13		SF		р		6	263	43.8	2	0	0.0	0	3	55	0	43.8
11/03/13	@	StL		р		5	228	45.6	3	33	11.0	1	1	55	0	35.0
11/10/13		Jax		р		5	219	43.8	2	6	3.0	0	1	53	0	42.6
11/14/13		Ind		р		3	117	39.0	2	15	7.5	0	0	48	0	34.0
11/24/13	@	Oak		р		4	163	40.8	2	18	9.0	0	1	49	1	29.0
12/01/13	@	Ind		р		6	222	37.0	3	29	9.7	0	4	35	0	32.2
12/08/13	@	Den		р		4	201	50.3	4	27	6.8	0	0	62	0	43.5
12/15/13		Ari		р		3	145	48.3	0	0	-	0	2	51	0	48.3
12/22/13	@	Jax		р		3	140	46.7	1	4	4.0	1	0	50	0	38.7
12/29/13		Hou		р		6	253	42.2	0	0	-	0	6	56	0	42.2
2013 Totals	s:		16	1	0	78	3,386	43.4	35	210	6.0	2	32	63	1	39.7

Other punters: (none)

		2	013	TI	ΓΑΝ	S GAI	ME-BY	-GAME	E INDIV	/IDUA	L RET	URN S	TATIS	TICS		
DARIUS REYN	NAUD							Punt R	Returns				Kid	ckoff Retu	rns	
Date		Орр	GP	1	GS	No	FC	Yds	Avq	Lg	TD	No	Yds	Avg	Lg	TD
09/08/13	@	Pit		р		5	1	58	11.6	27	0	1	-1	-1.0	<u>5</u> -1	0
09/15/13	@	Hou		•		4	0	18	4.5	8	0	0	0	-	0	0
09/13/13	w w	SD		p p		2	1	6	3.0	5	0	4	114	28.5	32	0
09/29/13		NYJ		р		2	2	36	18.0	35	0	0	0	-	0	0
10/06/13		KC		-		3	1	18	6.0	13	0	2	48	24.0	26	0
10/00/13	@	Sea		p p		0	1	0	-	0	0	4	121	30.3	40	0
10/13/13	w w	SF		•		2	2	-1	-0.5	0	0	4	73	18.3	39	0
2013 Totals:		- 31	7	р /	0	18	8	135	7.5	35	0	15	355	23.7	40	0
2013 10tais.			•	,	U	10	U	133	7.5	33	U	13	333	23.7	40	U
LEON WASHIN	NGTO	N						Punt R	Returns				Kid	ckoff Retu	rns	
Date		Орр	GP	1	GS	No	FC	Yds	Avg	Lg	TD	No	Yds	Avg	Lg	TD
12/01/13	@	Ind		р		2	2	43	21.5	33	0	3	78	26.0	32	0
12/08/13	@	Den		р		0	2	0	-	0	0	5	209	41.8	95	0
12/15/13		Ari		p		2	0	18	9.0	9	0	6	140	23.3	33	0
12/22/13	@	Jax		р		1	2	-1	-1.0	-1	0	0	0	-	0	0
12/29/13		Hou		p		1	3	18	18.0	18	0	2	54	27.0	27	0
2013 Totals:			7	1	0	6	9	78	13.0	33	0	17	500	29.4	95	0
2010 1010101			•	•		ı Ü	•	10	1010	00	•		000	2011	00	
DAMIAN WILL	LIAMS							Punt R	Returns				Kid	ckoff Retu	rns	
Date		Орр	GP	1	GS	No	FC	Yds	Avg	Lg	TD	No	Yds	Avg	Lg	TD
09/08/13	@	Pit		р		0	0	0	-	0	0	0	0	-	0	0
09/15/13	@	Hou		ΙA		0	0	0	-	0	0	0	0	-	0	0
09/22/13		SD		р		0	0	0	-	0	0	0	0	-	0	0
09/29/13		NYJ		р		0	0	0	-	0	0	0	0	-	0	0
10/06/13		KC		р		1	0	0	-	0	0	0	0	-	0	0
10/13/13	@	Sea		S		0	0	0	-	0	0	0	0	-	0	0
10/20/13		SF		р		0	0	0	-	0	0	0	0	-	0	0
11/03/13	@	StL		р		2	1	8	4.0	8	0	2	59	29.5	37	0
11/10/13		Jax		p		1	2	4	4.0	4	0	3	64	21.3	30	0
11/14/13		Ind		ΙA		0	0	0	-	0	0	0	0	-	0	0
11/24/13	@	Oak		ΙA		0	0	0	-	0	0	0	0	-	0	0
12/01/13	@	Ind		ΙA		0	0	0	-	0	0	0	0	-	0	0
12/08/13	@	Den		IΑ		0	0	0	-	0	0	0	0	-	0	0
12/15/13		Ari		IΑ		0	0	0	-	0	0	0	0	-	0	0
12/22/13	@	Jax		р		0	0	0	-	0	0	0	0	-	0	0
12/29/13		Hou		р		0	0	0	-	0	0	0	0	-	0	0
2013 Totals:			10	1	1	4	3	12	3.0	8	0	5	123	24.6	37	0
	_					' I						' I				
DEVON WYLIE	E								Returns					ckoff Retu		
Date		Орр	GP	1	GS	No	FC	Yds	Avg	Lg	TD	No	Yds	Avg	Lg	TD

Other punt returners: Alterraun Verner (1 for 11 yards vs. Jacksonville, 11/10)

р

Ind

Oak

11/14/13

11/24/13

2013 Totals:

Other kickoff returners: Jackie Battle (1 for 26 yards at St. Louis, 11/3), Alterraun Verner (1 for 17 yards vs. Jacksonville, 11/10), Patrick Bailey (1 for 0 yards vs. Arizona, 12/15)

4.0

0.0

2.0

21.0

15.5

18.8

AKEEM AYE	RS							TAC	KLES					INTERO	EPTIC	NS		FUI	MBLES	S	
Date		Орр	GP	1	GS	Tot	Solo	Asst	Sk	Yds	QBP	TFL	No	Yds	Lg	TD	PD	FF	FR	Yds	SpT
09/08/13	@	Pit		S		0	0	0	0	0	0	0	0	0	0	0	0	0	0	0	0
09/15/13	@	Hou		S		3	2	1	0	0	1	0	0	0	0	0	1	0	0	0	0
09/22/13		SD		S		1	1	0	1	5	0	0	0	0	0	0	1	0	0	0	0
09/29/13		NYJ		р		5	3	2	0	0	1	0	0	0	0	0	0	0	0	0	0
10/06/13		KC		S		5	3	2	0	0	0	0	0	0	0	0	0	0	0	0	0
10/13/13	@	Sea		S		3	2	1	0	0	0	0	0	0	0	0	0	0	0	0	0
10/20/13		SF		S		9	8	1	0	0	1	0	0	0	0	0	0	0	0	0	0
11/03/13	@	StL		S		5	4	1	0	0	0	0	0	0	0	0	1	0	0	0	0
11/06/13		Jax		S		3	3	0	0	0	0	0	0	0	0	0	1	0	0	0	0
11/14/13		Ind		S		8	6	2	0	0	0	1	0	0	0	0	0	0	0	0	0
11/24/13	@	Oak		S		7	6	1	0	0	1	1	0	0	0	0	1	0	0	0	0
12/1/13	@	Ind		S		1	1	0	0	0	0	0	0	0	0	0	2	0	0	0	0
12/8/13	@	Den		р		0	0	0	0	0	0	0	0	0	0	0	0	0	0	0	0
12/15/13		Ari		S		2	2	0	0	0	0	0	0	0	0	0	0	0	0	0	0
12/22/13	@	Jax		S		2	1	1	0	0	0	0	0	0	0	0	0	0	0	0	0
12/29/13		Hou		S		2	2	0	0.0	0.0	0	1	1	5	5	0	1	1	0	0	0
2013 Totals:			16	1	14	56	44	12	1.0	5.0	4.0	3	1	5	5	0	8	1	0	0	0

PATRICK BA	ILEY	,						TAC	KLES					INTER	EPTIC	ONS		FUI	MBLES	·	
Date		Орр	GP	1	GS	Tot	Solo	Asst	Sk	Yds	QBP	TFL	No	Yds	Lg	TD	PD	FF	FR	Yds	SpT
09/08/13	@	Pit		р		0	0	0	0.0	0.0	0	0	0	0	0	0	0	0	0	0	2
09/15/13	@	Hou		р		0	0	0	0.0	0.0	0	0	0	0	0	0	0	0	0	0	0
09/22/13		SD		р		0	0	0	0.0	0.0	0	0	0	0	0	0	0	0	0	0	0
09/29/13		NYJ		IA		0	0	0	0.0	0.0	0	0	0	0	0	0	0	0	0	0	0
10/06/13		KC		р		0	0	0	0.0	0.0	0	0	0	0	0	0	0	0	0	0	0
10/13/13	@	Sea		IA		0	0	0	0.0	0.0	0	0	0	0	0	0	0	0	0	0	0
10/20/13		SF		IA		0	0	0	0.0	0.0	0	0	0	0	0	0	0	0	0	0	0
11/03/13	@	StL		р		0	0	0	0.0	0.0	0	0	0	0	0	0	0	0	0	0	0
11/10/13		Jax		р		0	0	0	0.0	0.0	0	0	0	0	0	0	0	0	0	0	1
11/14/13		Ind		р		0	0	0	0.0	0.0	0	0	0	0	0	0	0	0	0	0	3
11/24/13	@	Oak		р		0	0	0	0.0	0.0	0	0	0	0	0	0	0	0	0	0	0
12/01/13	@	Ind		р		0	0	0	0.0	0.0	0	0	0	0	0	0	0	0	0	0	1
12/08/13	@	Den		р		0	0	0	0.0	0.0	0	0	0	0	0	0	0	0	0	0	2
12/15/13		Ari		р		0	0	0	0.0	0.0	0	0	0	0	0	0	0	0	0	0	1
12/22/13	@	Jax		р		0	0	0	0.0	0.0	0	0	0	0	0	0	0	0	0	0	2
12/29/13		Hou		р		0	0	0	0.0	0.0	0	0	0	0	0	0	0	0	0	0	1
2013 Totals:			13	/	0	0	0	0	0.0	0.0	0.0	0	0	0	0	0	0	0	0	0	13

ZACH BROW	N.							TAC	KLES					INTERO	EPTIC	NS		FUI	MBLES		
Date		Орр	GP	1	GS	Tot	Solo	Asst	Sk	Yds	QBP	TFL	No	Yds	Lg	TD	PD	FF	FR	Yds	SpT
09/08/13	@	Pit		S		10	6	4	2.0	9.0	0	0	0	0	0	0	1	0	0	0	0
09/15/13	@	Hou		S		13	11	2	0.0	0.0	1	0	0	0	0	0	0	0	0	0	0
09/22/13		SD		S		1	1	0	0.0	0.0	0	0	0	0	0	0	0	0	0	0	0
09/29/13		NYJ		S		8	6	2	1.0	11.0	2	0	0	0	0	0	0	1	0	0	0
10/06/13		KC		S		4	1	3	0.0	0.0	1	0	0	0	0	0	0	0	0	0	0
10/13/13	@	Sea		S		8	5	3	0.0	0.0	0	0	0	0	0	0	0	0	0	0	1
10/20/13		SF		S		6	5	1	0.0	0.0	0	0	0	0	0	0	0	0	0	0	0
11/03/13	@	StL		S		9	3	6	0.0	0.0	0	0	0	0	0	0	0	0	0	0	0
11/10/13		Jax		р		8	6	2	0.0	0.0	0	1	0	0	0	0	0	0	0	0	0
11/14/13		Ind		S		7	2	5	0.0	0.0	0	0	0	0	0	0	0	0	0	0	0
11/24/13	@	Oak		S		11	8	3	0.0	0.0	0	1	1	3	3	0	2	0	0	0	0
12/01/13	@	Ind		S		9	8	1	1.0	6.0	0	0	0	0	0	0	1	0	0	0	0
12/08/13	@	Den		р		8	6	2	0.0	0.0	0	1	0	0	0	0	0	0	0	0	0
12/15/13		Ari		S		2	2	0	0.0	0.0	0	0	0	0	0	0	0	0	0	0	0
12/22/13	@	Jax		р		4	4	0	0.0	0.0	0	0	0	0	0	0	0	0	0	0	0
12/29/13		Hou		S		9	6	3	0.0	0.0	0	1	0	0	0	0	1	0	1	0	0
2013 Totals:			16	1	13	117	80	37	4.0	26.0	4	4	1	3	3	0	5	1	1	0	1

Tennessee Titans 2014 Media Guide 2013 Review 2013 Review

#### 2013 TITANS GAME-BY-GAME INDIVIDUAL DEFENSIVE STATISTICS TOMMIE CAMPBELL TACKLES ... INTERCEPTIONS . . . FUMBLES . . . GP GS Solo Sk QBP **TFL** PD SpT Date Opp / Tot Asst Yds No Yds TD FF FR Yds Lg Pit 0.0 09/08/13 (a) р 0.0 09/15/13 Hou 0.0 0.0 р 09/22/13 SD 0.0 0.0 р NYJ 09/29/13 0.0 0.0 р 10/06/13 KC р 0.0 0.0 @ Sea 0.0 0.0 10/13/13 р 10/20/13 SF 0.0 0.0 р 0.0 11/03/13 StL 0.0 р 0.0 11/10/13 Jax IΑ 0.0 IA 0.0 0.0 11/14/13 Ind Placed on Injured Reserve Nov. 18, 2013 Oak IR 11/24/13 **a** IR 12/01/13 @ Ind Injured Reserve IR 12/08/13 @ Den Injured Reserve 12/15/13 Ari IR Injured Reserve (a) IR 12/22/13 Jax Injured Reserve IR Injured Reserve 12/29/13 Hou 2013 Totals: / 0.0 0.0 **JURRELL CASEY** TACKLES ... INTERCEPTIONS ... FUMBLES... Date Opp GP GS Tot Solo Asst Sk Yds QBP **TFL** No Yds TD PD FF FR Yds SpT Lg S 09/08/13 @ Pit 14.0 09/15/13 Hou S 0.0 0.0 SD S 0.0 0.0 09/22/13 S NYJ 09/29/13 1.0 1.0 S 10/06/13 KC 0.0 0.0 10/13/13 @ Sea 0.0 0.0 р 10/20/13 SF S 1.0 2.0 S 11/03/13 StL 2.0 7.0 11/10/13 Jax S 1.0 8.0 S 11/14/13 Ind 0.0 0.0 S 0.0 11/24/13 **@** Oak 0.0 n 12/01/13 @ Ind S 2.0 17.0 12/08/13 Den S 0.0 0.0 @ S 12/15/13 Ari 1.5 11.5 12/22/13 @ Jax S 0.0 0.0 IΑ 12/29/13 Hou 0.0 0.0 2013 Totals: 9.0 49.0

KEYUNTA D	AWS	ON						TAC	CKLES					INTER	CEPTIC	ONS		FUI	MBLES	3	
Date		Орр	GP	1	GS	Tot	Solo	Asst	Sk	Yds	QBP	TFL	No	Yds	Lg	TD	PD	FF	FR	Yds	SpT
09/08/13	@	Pit		IA		0	0	0	0.0	0.0	0	0	0	0	0	0	0	0	0	0	0
09/15/13	@	Hou		IA		0	0	0	0.0	0.0	0	0	0	0	0	0	0	0	0	0	0
09/22/13		SD		р		0	0	0	0.0	0.0	0	0	0	0	0	0	0	0	0	0	0
09/29/13		NYJ		р		0	0	0	0.0	0.0	0	0	0	0	0	0	0	0	0	0	0
2013 Totals:			2	1	0	0	0	0	0.0	0.0	0	0	0	0	0	0	0	0	0	0	0

ZAC DILES						TAC	CKLES					INTER	EPTIC	ONS		FUI	MBLES	<b>3</b>			
Date		Орр	GP	1	GS	Tot	Solo	Asst	Sk	Yds	QBP	TFL	No	Yds	Lg	TD	PD	FF	FR	Yds	SpT
10/20/13		SF		р		0	0	0	0.0	0.0	0	0	0	0	0	0	0	0	0	0	0
11/03/13	@	StL		IA		0	0	0	0.0	0.0	0	0	0	0	0	0	0	0	0	0	0
11/10/13		Jax		IA		0	0	0	0.0	0.0	0	0	0	0	0	0	0	0	0	0	0
11/14/13		Ind		р		0	0	0	0.0	0.0	0	0	0	0	0	0	0	0	0	0	0
11/24/13	@	Oak		IA		0	0	0	0.0	0.0	0	0	0	0	0	0	0	0	0	0	0
12/01/13	@	Ind		IA		0	0	0	0.0	0.0	0	0	0	0	0	0	0	0	0	0	0
2013 Totals:			2	1	0	0	0	0	0.0	0.0	0	0	0	0	0	0	0	0	0	0	0

LAVAR EDW	/ARD	S						TAC	CKLES					INTERC	EPTIC	NS		FUI	MBLES	·	
Date		Орр	GP	1	GS	Tot	Solo	Asst	Sk	Yds	QBP	TFL	No	Yds	Lg	TD	PD	FF	FR	Yds	SpT
09/08/13	@	Pit		ΙA		0	0	0	0.0	0.0	0	0	0	0	0	0	0	0	0	0	0
09/15/13	@	Hou		IA		0	0	0	0.0	0.0	0	0	0	0	0	0	0	0	0	0	0
09/22/13		SD		IA		0	0	0	0.0	0.0	0	0	0	0	0	0	0	0	0	0	0
09/29/13		NYJ		IA		0	0	0	0.0	0.0	0	0	0	0	0	0	0	0	0	0	0
10/06/13		KC		р		3	2	1	0.0	0.0	0	0	0	0	0	0	1	0	0	0	0
10/13/13	@	Sea		р		2	1	1	0.0	0.0	1	0	0	0	0	0	0	0	0	0	0
10/20/13		SF		S		1	0	1	0.0	0.0	0	0	0	0	0	0	0	0	0	0	0
11/03/13	@	StL		IA		0	0	0	0.0	0.0	0	0	0	0	0	0	0	0	0	0	0
11/10/13		Jax		IA		0	0	0	0.0	0.0	0	0	0	0	0	0	0	0	0	0	0
11/14/13		Ind		IA		0	0	0	0.0	0.0	0	0	0	0	0	0	0	0	0	0	0
11/24/13	@	Oak		р		1	0	1	0.0	0.0	0	0	0	0	0	0	0	0	0	0	0
12/01/13	@	Ind		р		1	1	0	0.0	0.0	0	0	0	0	0	0	0	0	0	0	0
12/08/13	@	Den		IA		0	0	0	0.0	0.0	0	0	0	0	0	0	0	0	0	0	0
12/15/13		Ari		р		0	0	0	0.0	0.0	0	0	0	0	0	0	0	0	0	0	0
12/22/13	@	Jax		IA		0	0	0	0.0	0.0	0	0	0	0	0	0	0	0	0	0	0
12/29/13		Hou		р		2	2	0	0.0	0.0	0	1	0	0	0	0	0	0	0	0	0
2013 Totals:			7	1	1	10	6	4	0.0	0.0	1	1	0	0	0	0	1	0	0	0	0

MOISE FOKO	U							TAC	CKLES					INTERO	EPTIC	NS		FUI	MBLES	<b>3</b>	
Date		Opp	GP	1	GS	Tot	Solo	Asst	Sk	Yds	QBP	TFL	No	Yds	Lg	TD	PD	FF	FR	Yds	SpT
09/08/13	@	Pit		S		5	3	2	0.0	0.0	0	0	0	0	0	0	0	0	1	0	0
09/15/13	@	Hou		S		5	2	3	0.0	0.0	0	0	0	0	0	0	0	0	0	0	0
09/22/13		SD		S		9	8	1	0.0	0.0	0	0	0	0	0	0	0	0	0	0	0
09/29/13		NYJ		S		11	7	4	0.0	0.0	1	0	0	0	0	0	0	0	0	0	0
10/06/13		KC		S		9	6	3	0.0	0.0	0	1	0	0	0	0	0	0	0	0	0
10/13/13	@	Sea		S		7	4	3	1.0	0.0	0	0	0	0	0	0	0	2	0	0	0
10/20/13		SF		IA		0	0	0	0.0	0.0	0	0	0	0	0	0	0	0	0	0	0
11/03/13	@	StL		IA		0	0	0	0.0	0.0	0	0	0	0	0	0	0	0	0	0	0
11/10/13		Jax		IA		0	0	0	0.0	0.0	0	0	0	0	0	0	0	0	0	0	0
11/14/13		Ind		IA		0	0	0	0.0	0.0	0	0	0	0	0	0	0	0	0	0	0
11/24/13	@	Oak		S		3	3	0	0.0	0.0	0	0	0	0	0	0	0	0	0	0	0
12/01/13	@	Ind		S		8	5	3	0.0	0.0	0	0	0	0	0	0	0	0	0	0	0
12/08/13	@	Den		S		14	9	5	0.0	0.0	0	0	0	0	0	0	0	0	0	0	0
12/15/13		Ari		S		9	7	2	0.0	0.0	0	0	0	0	0	0	0	0	0	0	0
12/22/13	@	Jax		S		9	5	4	0.0	0.0	0	0	0	0	0	0	0	0	0	0	0
12/29/13		Hou		S		9	8	1	0.0	0.0	0	0	0	0	0	0	0	0	0	0	0
2013 Totals:			12	1	12	98	67	31	1.0	0.0	1	1	0	0	0	0	0	2	1	0	0

ZAVIAR GOO	DEN	ı						TAC	KLES					INTERO	EPTIC	NS		FUI	MBLES	<b>3</b>	
Date		Орр	GP	1	GS	Tot	Solo	Asst	Sk	Yds	QBP	TFL	No	Yds	Lg	TD	PD	FF	FR	Yds	SpT
09/08/13	@	Pit		IA		0	0	0	0.0	0.0	0	0	0	0	0	0	0	0	0	0	0
09/15/13	@	Hou		IA		0	0	0	0.0	0.0	0	0	0	0	0	0	0	0	0	0	0
09/22/13		SD		IA		0	0	0	0.0	0.0	0	0	0	0	0	0	0	0	0	0	0
09/29/13		NYJ		р		0	0	0	0.0	0.0	0	0	0	0	0	0	0	0	0	0	0
10/06/13		KC		р		0	0	0	0.0	0.0	0	0	0	0	0	0	0	0	0	0	1
10/13/13	@	Sea		IA		0	0	0	0.0	0.0	0	0	0	0	0	0	0	0	0	0	0
10/20/13		SF		IA		0	0	0	0.0	0.0	0	0	0	0	0	0	0	0	0	0	0
11/03/13	@	StL		р		0	0	0	0.0	0.0	0	0	0	0	0	0	0	0	0	0	2
11/10/13		Jax		р		0	0	0	0.0	0.0	0	0	0	0	0	0	0	0	0	0	0
11/14/13		Ind		IA		0	0	0	0.0	0.0	0	0	0	0	0	0	0	0	0	0	0
11/24/13	@	Oak		р		0	0	0	0.0	0.0	0	0	0	0	0	0	0	0	0	0	1
12/01/13	@	Ind		р		0	0	0	0.0	0.0	0	0	0	0	0	0	0	0	0	0	0
12/08/13	@	Den		S		1	1	0	0.0	0.0	0	0	0	0	0	0	0	0	0	0	2
12/15/13		Ari		р		6	3	3	0.0	0.0	0	0	0	0	0	0	0	0	0	0	1
12/22/13	@	Jax		IA		0	0	0	0.0	0.0	0	0	0	0	0	0	0	0	0	0	0
12/29/13		Hou		р		0	0	0	0.0	0.0	0	0	0	0	0	0	0	0	0	0	0
2013 Totals:			9	1	1	7	4	3	0.0	0.0	0	0	0	0	0	0	0	0	0	0	7

MICHAEL G	RIFFI	N						TAC	KLES					INTERC	EPTIC	NS		FUI	<b>VIBLES</b>		
Date		Орр	GP	1	GS	Tot	Solo	Asst	Sk	Yds	QBP	TFL	No	Yds	Lg	TD	PD	FF	FR	Yds	SpT
09/08/13	@	Pit		S		3	2	1	0.0	0.0	0	0	0	0	0	0	0	0	0	0	0
09/15/13	@	Hou		S		5	3	2	0.0	0.0	0	0	0	0	0	0	1	0	0	0	0
09/22/13		SD		S		12	8	4	0.0	0.0	0	0	0	0	0	0	0	0	0	0	1
09/29/13		NYJ		S		5	3	2	0.0	0.0	0	1	0	0	0	0	0	0	0	0	0
10/06/13		KC		S		7	6	1	0.0	0.0	0	0	0	0	0	0	1	1	0	0	1
10/13/13	@	Sea		S		9	6	3	0.0	0.0	0	0	0	0	0	0	0	1	1	0	0
10/20/13		SF		S		8	7	1	0.0	0.0	0	0	0	0	0	0	0	0	0	0	0
11/03/13	@	StL		IA		0	0	0	0.0	0.0	0	0	0	0	0	0	0	0	0	0	0
11/10/13		Jax		S		7	5	2	0.0	0.0	0	0	0	0	0	0	0	0	0	0	0
11/14/13		Ind		S		8	7	1	0.0	0.0	0	0	0	0	0	0	0	0	0	0	0
11/24/13	@	Oak		S		8	7	1	0.0	0.0	0	0	0	0	0	0	0	0	0	0	0
12/01/13	@	Ind		SUS		0	0	0	0.0	0.0	0	0	0	0	0	0	0	0	0	0	0
12/08/13	@	Den		S		11	6	5	0.0	0.0	0	0	0	0	0	0	0	0	0	0	0
12/15/13		Ari		S		8	6	2	0.0	0.0	0	0	0	0	0	0	1	0	0	0	1
12/22/13	@	Jax		S		8	4	4	0.0	0.0	0	0	0	0	0	0	1	0	0	0	0
12/29/13		Hou		S		7	1	6	0.0	0.0	0	0	1	0	0	0	1	0	0	0	0
2013 Totals:			14	/	14	106	71	35	0.0	0.0	0	1	1	0	0	0	5	2	1	0	3

SAMMIE HII	LL							TAC	KLES					INTERC	EPTIC	NS		FUI	MBLES		
Date		Орр	GP	1	GS	Tot	Solo	Asst	Sk	Yds	QBP	TFL	No	Yds	Lg	TD	PD	FF	FR	Yds	SpT
09/08/13	@	Pit		S		2	1	1	0.0	0.0	1	0	0	0	0	0	1	0	0	0	0
09/15/13	@	Hou		р		1	1	0	0.0	0.0	0	0	0	0	0	0	0	0	0	0	0
09/22/13		SD		IA		0	0	0	0.0	0.0	0	0	0	0	0	0	0	0	0	0	0
09/29/13		NYJ		IA		0	0	0	0.0	0.0	0	0	0	0	0	0	0	0	0	0	0
10/06/13		KC		IA		0	0	0	0.0	0.0	0	0	0	0	0	0	0	0	0	0	0
10/13/13	@	Sea		р		0	0	0	0.0	0.0	0	0	0	0	0	0	0	0	0	0	0
10/20/13		SF		р		4	1	3	0.0	0.0	0	0	0	0	0	0	0	0	0	0	0
11/03/13	@	StL		S		6	4	2	0.0	0.0	0	0	0	0	0	0	0	0	0	0	0
11/10/13		Jax		S		2	2	0	0.0	0.0	0	0	0	0	0	0	1	0	0	0	0
11/14/13		Ind		S		2	1	1	0.0	0.0	0	0	0	0	0	0	1	0	0	0	0
11/24/13	@	Oak		S		6	5	1	0.0	0.0	0	0	0	0	0	0	1	0	0	0	0
12/01/13	@	Ind		S		4	3	1	0.0	0.0	0	0	0	0	0	0	1	0	0	0	0
12/08/13	@	Den		S		4	2	2	0.0	0.0	0	0	0	0	0	0	0	0	0	0	0
12/15/13		Ari		S		4	3	1	0.0	0.0	0	0	0	0	0	0	1	0	0	0	0
12/22/13	@	Jax		S		2	1	1	0.0	0.0	0	0	0	0	0	0	0	0	0	0	0
12/29/13		Hou		S		3	2	1	0.0	0.0	0	0	0	0	0	0	1	0	1	0	0
2013 Totals	:		13		10	40	26	14	0.0	0.0	1	0	0	0	0	0	7	0	1	0	0

ANTONIO JO	HNS	ON						TAC	KLES					INTERC	EPTIC	NS		FUI	MBLES	<b>3</b>	
Date		Орр	GP	1	GS	Tot	Solo	Asst	Sk	Yds	QBP	TFL	No	Yds	Lg	TD	PD	FF	FR	Yds	SpT
09/08/13	@	Pit		р		1	1	0	0.0	0.0	0	1	0	0	0	0	0	0	0	0	0
09/15/13	@	Hou		р		2	2	0	0.0	0.0	0	1	0	0	0	0	0	0	0	0	0
09/22/13		SD		S		3	2	1	1.0	4.0	1	0	0	0	0	0	0	0	0	0	0
09/29/13		NYJ		S		4	1	3	0.0	0.0	1	0	0	0	0	0	0	0	0	0	0
10/06/13		KC		S		2	1	1	1.0	8.0	0	0	0	0	0	0	0	0	0	0	0
10/13/13	@	Sea		S		4	2	2	0.0	0.0	0	0	0	0	0	0	0	0	0	0	0
10/20/13		SF		S		6	5	1	1.0	1.0	0	0	0	0	0	0	0	0	0	0	0
11/03/13	@	StL		р		0	0	0	0.0	0.0	0	0	0	0	0	0	0	0	0	0	0
11/10/13		Jax		р		1	1	0	0.0	0.0	1	0	0	0	0	0	0	0	0	0	0
11/14/13		Ind		р		0	0	0	0.0	0.0	0	0	0	0	0	0	0	0	0	0	0
11/24/13	@	Oak		р		1	0	1	0.0	0.0	0	0	0	0	0	0	0	0	0	0	0
12/01/13	@	Ind		р		2	0	2	0.0	0.0	0	0	0	0	0	0	0	0	0	0	0
12/08/13	@	Den		р		4	2	2	0.0	0.0	0	0	0	0	0	0	0	0	0	0	0
12/15/13		Ari		р		0	0	0	0.0	0.0	0	0	0	0	0	0	0	0	0	0	0
12/22/13	@	Jax		р		2	1	1	0.0	0.0	0	0	0	0	0	0	0	0	0	0	0
12/29/13		Hou		S		3	1	2	0.0	0.0	0	0	0	0	0	0	1	0	0	0	0
2013 Totals:			16	1	6	35	19	16	3.0	13.0	3	2	0	0	0	0	1	0	0	0	0

KARL KLUG								TAC	KLES					INTERC	EPTIC	NS		FUI	MBLES	·	
Date		Орр	GP	1	GS	Tot	Solo	Asst	Sk	Yds	QBP	TFL	No	Yds	Lg	TD	PD	FF	FR	Yds	SpT
09/08/13	@	Pit		р		2	0	2	0.0	0.0	0	0	0	0	0	0	0	0	0	0	0
09/15/13	@	Hou		S		1	1	0	0.0	0.0	0	0	0	0	0	0	0	0	0	0	0
09/22/13		SD		р		3	2	1	0.0	0.0	0	0	0	0	0	0	0	0	0	0	0
09/29/13		NYJ		р		3	1	2	1.0	16.0	0	0	0	0	0	0	0	1	1	0	0
10/06/13		KC		р		2	1	1	0.0	0.0	1	0	0	0	0	0	0	0	0	0	0
10/13/13	@	Sea		р		1	1	0	0.0	0.0	0	0	0	0	0	0	0	0	0	0	0
10/20/13		SF		р		1	0	1	0.0	0.0	0	0	0	0	0	0	0	0	0	0	0
11/03/13	@	StL		р		1	1	0	0.0	0.0	0	0	0	0	0	0	0	0	0	0	0
11/10/13		Jax		S		0	0	0	0.0	0.0	0	0	0	0	0	0	0	0	0	0	0
11/14/13		Ind		р		1	1	0	0.0	0.0	0	0	0	0	0	0	0	0	0	0	0
11/24/13	@	Oak		р		0	0	0	0.0	0.0	1	0	0	0	0	0	0	0	0	0	0
12/01/13	@	Ind		р		3	2	1	1.0	7.0	1	0	0	0	0	0	1	1	0	0	0
12/08/13	@	Den		S		5	1	4	0.0	0.0	0	0	0	0	0	0	0	0	0	0	0
12/15/13		Ari		р		0	0	0	0.0	0.0	0	0	0	0	0	0	1	0	0	0	0
12/22/13	@	Jax		р		1	1	0	0.0	0.0	0	0	0	0	0	0	0	0	0	0	0
12/29/13		Hou		р		2	2	0	0.0	0.0	1	0	0	0	0	0	0	0	0	0	0
2013 Totals:			16	1	3	26	14	12	2.0	23.0	4	0	0	0	0	0	2	2	1	0	0

COREY LYNG	СН							TAC	KLES					INTER	CEPTIC	ONS		FUI	MBLES	3	
Date		Орр	GP	1	GS	Tot	Solo	Asst	Sk	Yds	QBP	TFL	No	Yds	Lg	TD	PD	FF	FR	Yds	SpT
11/03/13	@	StL		р		0	0	0	0.0	0.0	0	0	0	0	0	0	0	0	0	0	1
11/10/13		Jax		р		0	0	0	0.0	0.0	0	0	0	0	0	0	0	0	0	0	1
11/14/13		Ind		р		0	0	0	0.0	0.0	0	0	0	0	0	0	0	0	0	0	1
2013 Totals:			3	1	0	0	0	0	0.0	0.0	0	0	0	0	0	0	0	0	0	0	3

MIKE MARTI	N							TAC	KLES					INTERO	EPTIC	ONS		FUI	MBLES	S	
Date		Орр	GP	1	GS	Tot	Solo	Asst	Sk	Yds	QBP	TFL	No	Yds	Lg	TD	PD	FF	FR	Yds	SpT
09/08/13	@	Pit		р		2	0	2	0.0	0.0	0	0	0	0	0	0	0	0	0	0	0
09/15/13	@	Hou		р		0	0	0	0.0	0.0	1	0	0	0	0	0	0	0	0	0	0
09/22/13		SD		р		0	0	0	0.0	0.0	0	0	0	0	0	0	0	0	0	0	0
09/29/13		NYJ		р		2	2	0	0.0	0.0	0	1	0	0	0	0	0	0	0	0	0
10/06/13		KC		р		1	0	1	0.0	0.0	0	0	0	0	0	0	0	0	0	0	0
10/13/13	@	Sea		S		5	2	3	0.0	0.0	0	1	0	0	0	0	0	0	0	0	0
10/20/13		SF		р		2	1	1	0.0	0.0	0	0	0	0	0	0	0	0	0	0	0
11/03/13	@	StL		р		2	1	1	0.0	0.0	1	0	0	0	0	0	0	0	0	0	0
11/10/13		Jax		р		2	2	0	1.0	3.0	0	0	0	0	0	0	1	0	0	0	0
11/14/13		Ind		р		2	1	1	0.0	0.0	0	0	0	0	0	0	0	0	0	0	0
11/24/13	@	Oak		IA		0	0	0	0.0	0.0	0	0	0	0	0	0	0	0	0	0	0
12/01/13	@	Ind		IA		0	0	0	0.0	0.0	0	0	0	0	0	0	0	0	0	0	0
12/08/13	@	Den		р		2	0	2	0.0	0.0	0	0	0	0	0	0	0	0	0	0	0
12/15/13		Ari		IA		0	0	0	0.0	0.0	0	0	0	0	0	0	0	0	0	0	0
12/22/13	@	Jax		р		1	0	1	0.0	0.0	0	0	0	0	0	0	0	0	0	0	0
12/29/13		Hou		р		1	0	1	0.0	0.0	0	0	0	0	0	0	0	0	0	0	0
2013 Totals:			13	1	1	22	9	13	1.0	3.0	2	2	0	0	0	0	1	0	0	0	0

COLIN McC	ARTH	ΙY						TAC	KLES					INTERC	EPTIC	ONS		FUI	MBLES	·	
Date		Opp	GP	1	GS	Tot	Solo	Asst	Sk	Yds	QBP	TFL	No	Yds	Lg	TD	PD	FF	FR	Yds	SpT
09/08/13	@	Pit		р		0	0	0	0.0	0.0	0	0	0	0	0	0	0	0	0	0	0
09/15/13	@	Hou		р		0	0	0	0.0	0.0	0	0	0	0	0	0	0	0	0	0	2
09/22/13		SD		р		1	1	0	0.0	0.0	0	0	0	0	0	0	0	0	0	0	1
09/29/13		NYJ		р		0	0	0	0.0	0.0	0	0	0	0	0	0	0	0	0	0	4
10/06/13		KC		р		1	1	0	0.0	0.0	0	0	0	0	0	0	0	0	0	0	1
10/13/13	@	Sea		р		2	1	1	0.0	0.0	0	0	0	0	0	0	0	0	0	0	2
10/20/13		SF		S		9	5	4	0.0	0.0	0	1	0	0	0	0	0	0	0	0	0
11/03/13	@	StL		S		14	10	4	0.0	0.0	0	0	0	0	0	0	0	0	0	0	0
11/10/13		Jax		S		7	2	5	0.0	0.0	1	1	1	1	1	0	1	1	0	0	0
11/14/13		Ind		S		10	9	1	0.0	0.0	0	0	0	0	0	0	0	0	0	0	0
11/24/13	@	Oak		р		0	0	0	0.0	0.0	0	0	0	0	0	0	0	0	0	0	2
12/01/13	@	Ind		р		0	0	0	0.0	0.0	0	0	0	0	0	0	0	0	0	0	2
12/08/13	@	Den		р		4	4	0	0.0	0.0	0	0	0	0	0	0	0	0	0	0	2
12/15/13		Ari		р		0	0	0	0.0	0.0	0	0	0	0	0	0	0	0	0	0	1
12/22/13	@	Jax		S		3	2	1	0.0	0.0	0	0	0	0	0	0	0	0	0	0	0
12/29/13		Hou		р		0	0	0	0.0	0.0	0	0	0	0	0	0	0	0	0	0	0
2013 Totals	:		16	1	5	51	35	16	0.0	0.0	1	2	1	1	1	0	1	1	0	0	17

JASON McC	COUR	TY						TAC	KLES	·				INTERC	EPTIC	NS		FUI	MBLES	·	
Date		Орр	GP	1	GS	Tot	Solo	Asst	Sk	Yds	QBP	TFL	No	Yds	Lg	TD	PD	FF	FR	Yds	SpT
09/08/13	@	Pit		S		4	4	0	0.0	0.0	0	1	0	0	0	0	3	0	0	0	0
09/15/13	@	Hou		S		7	5	2	0.0	0.0	0	0	0	0	0	0	1	0	0	0	0
09/22/13		SD		S		3	3	0	0.0	0.0	0	0	0	0	0	0	0	0	0	0	0
09/29/13		NYJ		S		5	5	0	0.0	0.0	0	0	0	0	0	0	0	0	0	0	0
10/06/13		KC		S		5	3	2	0.0	0.0	0	0	0	0	0	0	0	0	0	0	0
10/13/13	@	Sea		S		8	7	1	0.0	0.0	0	0	0	0	0	0	0	1	1	77	0
10/20/13		SF		S		6	5	1	0.0	0.0	0	0	0	0	0	0	2	0	0	0	0
11/03/13	@	StL		S		2	2	0	0.0	0.0	0	0	0	0	0	0	2	0	0	0	0
11/10/13		Jax		S		1	1	0	0.0	0.0	0	0	0	0	0	0	0	0	0	0	0
11/14/13		Ind		S		3	3	0	0.0	0.0	0	0	0	0	0	0	1	0	0	0	0
11/24/13	@	Oak		S		5	4	1	0.0	0.0	0	1	0	0	0	0	2	0	0	0	0
12/01/13	@	Ind		S		4	4	0	0.0	0.0	0	0	0	0	0	0	2	0	0	0	0
12/08/13	@	Den		S		6	6	0	0.0	0.0	0	0	0	0	0	0	0	0	0	0	0
12/15/13		Ari		S		8	6	2	0.0	0.0	0	0	0	0	0	0	1	0	0	0	0
12/22/13	@	Jax		S		4	4	0	0.0	0.0	0	0	0	0	0	0	0	0	0	0	0
12/29/13		Hou		S		6	6	0	0.0	0.0	0	0	0	0	0	0	2	0	0	0	0
2013 Totals	:		16	1	16	77	68	9	0.0	0.0	0	2	0	0	0	0	16	1	1	77	0

DERRICK MO	DRG	AN						TAC	KLES					INTERC	EPTIC	NS		FUI	MBLES	·	
Date		Орр	GP	1	GS	Tot	Solo	Asst	Sk	Yds	QBP	TFL	No	Yds	Lg	TD	PD	FF	FR	Yds	SpT
09/08/13	@	Pit		S		4	3	1	1.0	5.0	2	0	0	0	0	0	0	0	0	0	0
09/15/13	@	Hou		S		4	3	1	1.0	7.0	1	1	0	0	0	0	0	0	0	0	0
09/22/13		SD		S		4	1	3	0.0	0.0	1	0	0	0	0	0	0	0	0	0	0
09/29/13		NYJ		S		4	3	1	0.0	0.0	2	1	0	0	0	0	0	0	0	0	0
10/06/13		KC		S		2	1	1	0.0	0.0	0	0	0	0	0	0	0	0	0	0	0
10/13/13	@	Sea		р		0	0	0	0.0	0.0	0	0	0	0	0	0	1	0	0	0	0
10/20/13		SF		IA		0	0	0	0.0	0.0	0	0	0	0	0	0	0	0	0	0	0
11/03/13	@	StL		S		2	1	1	0.0	0.0	0	0	0	0	0	0	0	0	1	0	0
11/10/13		Jax		S		8	6	2	1.0	9.0	1	1	0	0	0	0	0	0	0	0	0
11/14/13		Ind		S		5	3	2	1.0	3.0	1	0	0	0	0	0	0	0	0	0	0
11/24/13	@	Oak		S		2	1	1	0.0	0.0	0	0	0	0	0	0	0	0	0	0	0
12/01/13	@	Ind		S		3	0	3	0.0	0.0	0	0	0	0	0	0	0	1	0	0	0
12/08/13	@	Den		S		2	0	2	0.0	0.0	0	0	0	0	0	0	0	0	0	0	0
12/15/13		Ari		S		1	1	0	0.0	0.0	0	0	0	0	0	0	0	0	0	0	0
12/22/13	@	Jax		S		9	5	4	1.0	7.0	0	0	0	0	0	0	0	0	0	0	0
12/29/13		Hou		S		4	3	1	1.0	6.0	0	0	0	0	0	0	0	0	0	0	0
2013 Totals:			15	1	14	54	31	23	4.0	24.0	8	3	0	0	0	0	1	1	1	0	0

ROPATI PITO	OITU	A						TAC	KLES					INTERC	EPTIC	ONS		FUI	MBLES	·	
Date		Орр	GP	/	GS	Tot	Solo	Asst	Sk	Yds	QBP	TFL	No	Yds	Lg	TD	PD	FF	FR	Yds	SpT
09/08/13	@	Pit		S		5	3	2	0.0	0.0	0	0	0	0	0	0	0	0	0	0	0
09/15/13	@	Hou		р		6	1	5	0.0	0.0	0	0	0	0	0	0	0	0	0	0	0
09/22/13		SD		S		4	3	1	0.0	0.0	0	0	0	0	0	0	0	0	0	0	0
09/29/13		NYJ		S		6	3	3	2.0	22.0	0	0	0	0	0	0	0	0	0	0	0
10/06/13		KC		S		6	2	4	1.0	4.0	0	0	0	0	0	0	0	0	0	0	0
10/13/13	@	Sea		S		6	3	3	1.0	4.0	1	0	0	0	0	0	0	0	0	0	0
10/20/13		SF		S		9	2	7	0.0	0.0	0	0	0	0	0	0	0	0	0	0	0
11/03/13	@	StL		S		9	3	6	0.0	0.0	0	0	0	0	0	0	0	0	0	0	0
11/10/13		Jax		р		5	4	1	0.0	0.0	0	0	0	0	0	0	1	0	0	0	0
11/14/13		Ind		S		6	6	0	0.0	0.0	0	0	0	0	0	0	0	0	0	0	0
11/24/13	@	Oak		S		8	2	6	0.0	0.0	0	0	0	0	0	0	2	0	0	0	0
12/01/13	@	Ind		S		4	3	1	0.0	0.0	0	1	0	0	0	0	0	0	0	0	0
12/08/13	@	Den		р		4	2	2	0.0	0.0	1	0	0	0	0	0	0	0	0	0	0
12/15/13		Ari		S		5	2	3	0.0	0.0	0	0	0	0	0	0	0	0	0	0	0
12/22/13	@	Jax		S		6	3	3	0.0	0.0	0	1	0	0	0	0	1	0	0	0	0
12/29/13		Hou		S		2	0	2	0.0	0.0	0	0	0	0	0	0	0	0	0	0	0
2013 Totals:		-	16	1	13	91	42	49	4.0	30.0	2	2	0	0	0	0	4	0	0	0	0

BERNARD P	OLL	ARD						TAC	KLES					INTERO	EPTIC	NS	_	FUI	MBLES	<b>.</b>	1
Date		Орр	GP	1	GS	Tot	Solo	Asst	Sk	Yds	QBP	TFL	No	Yds	Lg	TD	PD	FF	FR	Yds	SpT
09/08/13	@	Pit		S		6	5	1	0.0	0.0	0	0	0	0	0	0	0	0	0	0	0
09/15/13	@	Hou		S		12	9	3	0.0	0.0	0	0	1	32	32	0	1	0	0	0	0
09/22/13		SD		S		11	6	5	0.0	0.0	0	1	0	0	0	0	0	0	0	0	0
09/29/13		NYJ		S		9	7	2	0.0	0.0	0	0	0	0	0	0	1	0	0	0	0
10/06/13		KC		S		7	6	1	0.0	0.0	1	0	1	4	4	0	2	0	0	0	0
10/13/13	@	Sea		S		11	6	5	0.0	0.0	1	0	0	0	0	0	0	0	0	0	0
10/20/13		SF		S		5	2	3	0.0	0.0	0	0	0	0	0	0	0	0	0	0	0
11/03/13	@	StL		S		14	8	6	0.0	0.0	0	0	0	0	0	0	1	0	0	0	0
11/10/13		Jax		S		10	5	5	0.0	0.0	0	0	0	0	0	0	0	0	0	0	0
11/14/13		Ind		S		5	3	2	0.0	0.0	0	0	0	0	0	0	0	0	0	0	0
11/24/13	@	Oak		S		8	5	3	0.0	0.0	0	0	0	0	0	0	0	0	0	0	0
12/01/13	@	Ind		S		6	5	1	0.0	0.0	0	0	1	0	0	0	1	0	0	0	0
12/08/13	@	Den		S		12	9	3	0.0	0.0	0	1	0	0	0	0	3	0	0	0	0
12/15/13		Ari		S		10	7	3	0.5	4.5	0	1	0	0	0	0	0	0	0	0	0
12/22/13	@	Jax		S		8	5	3	0.0	0.0	0	0	0	0	0	0	2	0	0	0	0
12/29/13		Hou		S		8	5	3	0.0	0.0	0	0	0	0	0	0	1	0	0	0	0
2013 Totals:			16	/	16	142	93	49	0.5	4.5	2	3	3	36	32	0	12	0	0	0	0

COTY SENS	ABA	UGH						TAC	KLES					INTERC	EPTIC	ONS		FUI	MBLES	·	
Date		Орр	GP	/	GS	Tot	Solo	Asst	Sk	Yds	QBP	TFL	No	Yds	Lg	TD	PD	FF	FR	Yds	SpT
09/08/13	@	Pit		р		4	3	1	0.0	0.0	0	0	0	0	0	0	0	0	0	0	1
09/15/13	@	Hou		S		2	0	2	0.0	0.0	0	0	0	0	0	0	0	0	0	0	2
09/22/13		SD		р		4	3	1	0.0	0.0	0	0	0	0	0	0	0	0	0	0	0
09/29/13		NYJ		р		3	2	1	0.0	0.0	0	0	0	0	0	0	1	0	0	0	1
10/06/13		KC		р		1	1	0	0.0	0.0	0	0	0	0	0	0	0	0	1	0	1
10/13/13	@	Sea		р		4	4	0	0.0	0.0	0	1	0	0	0	0	0	0	0	0	0
10/20/13		SF		р		1	1	0	0.0	0.0	0	0	0	0	0	0	1	0	0	0	0
11/03/13	@	StL		р		3	3	0	0.0	0.0	0	0	0	0	0	0	0	0	1	0	0
11/10/13		Jax		S		0	0	0	0.0	0.0	0	0	0	0	0	0	1	0	0	0	0
11/14/13		Ind		р		5	5	0	0.0	0.0	0	0	0	0	0	0	0	0	0	0	1
11/24/13	@	Oak		р		0	0	0	0.0	0.0	0	0	0	0	0	0	0	0	0	0	0
12/01/13	@	Ind		р		2	1	1	0.0	0.0	0	0	0	0	0	0	1	0	0	0	0
12/08/13	@	Den		S		1	1	0	0.0	0.0	0	0	0	0	0	0	1	0	0	0	0
12/15/13		Ari		р		7	5	2	0.0	0.0	0	0	0	0	0	0	1	0	0	0	0
12/22/13	@	Jax		IR							Placed	on Inju	ured Re	eserve l	Dec. 1	8, 2013	3				
12/29/13		Hou		IR								lr	njured	Reserv	е						
2013 Totals:			14	/	3	37	29	8	0.0	0.0	0	1	0	0	0	0	6	0	2	0	6

DAIMION ST	AFF	ORD						TAC	KLES					INTERO	EPTIC	ONS		FUI	MBLES		
Date		Орр	GP	1	GS	Tot	Solo	Asst	Sk	Yds	QBP	TFL	No	Yds	Lg	TD	PD	FF	FR	Yds	SpT
09/08/13	@	Pit		р		0	0	0	0.0	0.0	0	0	0	0	0	0	0	0	0	0	1
09/15/13	@	Hou		р		0	0	0	0.0	0.0	0	0	0	0	0	0	0	0	0	0	2
09/22/13		SD		р		0	0	0	0.0	0.0	0	0	0	0	0	0	0	0	0	0	0
09/29/13		NYJ		р		0	0	0	0.0	0.0	0	0	0	0	0	0	0	0	0	0	0
10/06/13		KC		р		0	0	0	0.0	0.0	0	0	0	0	0	0	0	0	0	0	0
10/13/13	@	Sea		р		0	0	0	0.0	0.0	0	0	0	0	0	0	0	0	0	0	1
10/20/13		SF		р		0	0	0	0.0	0.0	0	0	0	0	0	0	0	0	0	0	0
11/03/13	@	StL		р		0	0	0	0.0	0.0	0	0	0	0	0	0	0	0	0	0	0
11/10/13		Jax		р		0	0	0	0.0	0.0	0	0	0	0	0	0	0	0	0	0	2
11/14/13		Ind		р		0	0	0	0.0	0.0	0	0	0	0	0	0	0	0	0	0	1
11/24/13	@	Oak		р		0	0	0	0.0	0.0	0	0	0	0	0	0	0	0	0	0	1
12/01/13	@	Ind		р		0	0	0	0.0	0.0	0	0	0	0	0	0	0	0	0	0	2
12/08/13	@	Den		р		1	1	0	0.0	0.0	0	0	0	0	0	0	0	0	0	0	1
12/15/13		Ari		р		0	0	0	0.0	0.0	0	0	0	0	0	0	0	0	0	0	1
12/22/13	@	Jax		р		0	0	0	0.0	0.0	0	0	0	0	0	0	0	0	0	0	0
12/29/13		Hou		р		0	0	0	0.0	0.0	0	0	0	0	0	0	0	0	0	0	0
2013 Totals:			16	1	0	1	1	0	0.0	0.0	0	0	0	0	0	0	0	0	0	0	12

ALTERRAU	N VEF	RNER						TAC	KLES	·				INTER	CEPTIC	NS		FU	MBLES	·	
Date		Орр	GP	1	GS	Tot	Solo	Asst	Sk	Yds	QBP	TFL	No	Yds	Lg	TD	PD	FF	FR	Yds	SpT
09/08/13	@	Pit		S		4	4	0	0.0	0.0	0	0	1	0	0	0	2	0	0	0	0
09/15/13	@	Hou		S		8	6	2	0.0	0.0	0	0	1	23	23t	1	3	0	0	0	0
09/22/13		SD		S		7	5	2	0.0	0.0	0	0	0	0	0	0	1	0	1	0	0
09/29/13		NYJ		S		2	2	0	0.0	0.0	0	0	2	39	34	0	2	0	1	9	0
10/06/13		KC		S		5	3	2	0.0	0.0	0	0	0	0	0	0	3	0	0	0	1
10/13/13	@	Sea		S		6	6	0	0.0	0.0	0	0	0	0	0	0	2	0	0	0	0
10/20/13		SF		S		3	3	0	0.0	0.0	0	0	0	0	0	0	0	0	0	0	0
11/03/13	@	StL		S		6	4	2	0.0	0.0	0	0	0	0	0	0	1	0	0	0	0
11/10/13		Jax		S		3	3	0	0.0	0.0	0	0	1	6	6	0	1	0	0	0	0
11/14/13		Ind		S		5	4	1	0.0	0.0	0	0	0	0	0	0	3	0	0	0	0
11/24/13	@	Oak		S		5	4	1	0.0	0.0	0	0	0	0	0	0	1	0	0	0	0
12/01/13	@	Ind		S		3	3	0	0.0	0.0	0	0	0	0	0	0	1	0	0	0	0
12/08/13	@	Den		S		8	7	1	0.0	0.0	0	0	0	0	0	0	3	0	0	0	0
12/15/13		Ari		S		2	2	0	0.0	0.0	0	0	0	0	0	0	2	0	0	0	0
12/22/13	@	Jax		S		5	4	1	0.0	0.0	0	0	0	0	0	0	0	0	0	0	0
12/29/13		Hou		S		1	1	0	0.0	0.0	0	0	0	0	0	0	1	0	0	0	0
2013 Totals			16	1	16	73	61	12	0.0	0.0	0	0	5	68	34	1	26	0	2	9	1

GEORGE WI	GEORGE WILSON							TAC	KLES					INTERC	EPTIC	NS		FUI	MBLES	·	
Date		Орр	GP	1	GS	Tot	Solo	Asst	Sk	Yds	QBP	TFL	No	Yds	Lg	TD	PD	FF	FR	Yds	SpT
09/08/13	@	Pit		р		0	0	0	0.0	0.0	0	0	0	0	0	0	0	0	0	0	5
09/15/13	@	Hou		р		3	3	0	0.0	0.0	0	0	0	0	0	0	1	0	0	0	0
09/22/13		SD		р		4	1	3	0.0	0.0	0	0	0	0	0	0	1	0	0	0	0
09/29/13		NYJ		S		2	1	1	0.0	0.0	0	0	0	0	0	0	0	0	0	0	0
10/06/13		KC		р		5	5	0	0.0	0.0	0	0	0	0	0	0	0	0	0	0	0
10/13/13	@	Sea		р		1	1	0	0.0	0.0	0	0	0	0	0	0	0	0	0	0	1
10/20/13		SF		р		2	2	0	0.0	0.0	0	0	0	0	0	0	0	0	0	0	2
11/03/13	@	StL		S		1	1	0	0.0	0.0	0	0	0	0	0	0	0	0	0	0	0
11/10/13		Jax		р		0	0	0	0.0	0.0	0	0	0	0	0	0	0	0	0	0	0
11/14/13		Ind		р		0	0	0	0.0	0.0	0	0	0	0	0	0	0	0	0	0	3
11/24/13	@	Oak		р		1	1	0	0.0	0.0	0	0	0	0	0	0	0	0	0	0	4
12/01/13	@	Ind		S		5	4	1	0.0	0.0	0	1	0	0	0	0	2	0	0	0	0
12/08/13	@	Den		р		5	4	1	0.0	0.0	0	0	0	0	0	0	0	0	0	0	1
12/15/13		Ari		р		0	0	0	0.0	0.0	0	0	0	0	0	0	0	0	0	0	2
12/22/13	@	Jax		р		3	1	2	0.0	0.0	0	1	1	0	0	0	1	0	0	0	0
12/29/13		Hou		р		1	1	0	0.0	0.0	0	0	0	0	0	0	0	0	0	0	1
2013 Totals:			16	1	3	33	25	8	0.0	0.0	0	2	1	0	0	0	5	0	0	0	19

2013 Review Tennessee Titans 2014 Media Guide

		20	013 T	ITA	NS	GAN	ΛE-B	Y-G/	<b>AME</b>	IND	IVID	UAL	.DE	FENS	SIVE	STA	ATIS	TICS			
KAMERION	I WIME	BLEY						TAC	KLES					INTERO	EPTIC	ONS	_	FUI	MBLES	S	
Date		Орр	GP	1	GS	Tot	Solo	Asst	Sk	Yds	QBP	TFL	No	Yds	Lg	TD	PD	FF	FR	Yds	SpT
09/08/13	@	Pit		р		2	0	2	0.0	0.0	0	0	0	0	0	0	0	0	0	0	0
09/15/13	@	Hou		р		2	1	1	1.0	11.0	0	0	0	0	0	0	0	0	0	0	0
09/22/13		SD		р		0	0	0	0.0	0.0	0	0	0	0	0	0	0	0	0	0	0
09/29/13		NYJ		р		3	1	2	0.0	0.0	0	0	0	0	0	0	0	0	0	0	0
10/06/13		KC		р		0	0	0	0.0	0.0	1	0	0	0	0	0	1	0	0	0	0
10/13/13	@	Sea		S		3	2	1	0.0	0.0	1	0	0	0	0	0	0	0	0	0	2
10/20/13		SF		р		2	2	0	0.0	0.0	0	0	0	0	0	0	0	0	0	0	0
11/03/13	@	StL		р		1	1	0	0.0	0.0	1	0	0	0	0	0	0	0	0	0	0
11/10/13		Jax		р		1	0	1	0.0	0.0	0	0	0	0	0	0	0	0	0	0	0
11/14/13		Ind		р		0	0	0	0.0	0.0	0	0	0	0	0	0	0	0	0	0	0
11/24/13	@	Oak		р		1	0	1	0.0	0.0	0	0	0	0	0	0	0	0	0	0	0
12/01/13	@	Ind		р		1	1	0	1.0	10.0	0	0	0	0	0	0	0	0	0	0	0
12/08/13	@	Den		р		3	0	3	0.0	0.0	0	0	0	0	0	0	0	0	0	0	0
12/15/13		Ari		р		1	1	0	0.0	0.0	0	0	0	0	0	0	0	0	0	0	0
12/22/13	@	Jax		р		2	2	0	1.0	4.0	0	1	0	0	0	0	1	0	0	0	0
12/29/13		Hou		р		2	1	1	0.0	0.0	0	0	0	0	0	0	0	0	0	0	0
2013 Totals	3:		16	1	1	24	12	12	3.0	25.0	3	1	0	0	0	0	2	0	0	0	2
KHALID W	OOTEI	N						TAC	CKLES	·				INTERO	EPTIC	ONS		FUI	MBLES	<b>3</b>	
Date		Орр	GP	1	GS	Tot	Solo	Asst	Sk	Yds	QBP	TFL	No	Yds	Lg	TD	PD	FF	FR	Yds	SpT
09/08/13	@	Pit										F	ractic	e Squa	d						
09/15/13	@	Hou										F	Practic	e Squa	b						
09/22/13		SD										F	Practic	e Squa	d						
09/29/13		NYJ										F	Practic	e Squa	b						
10/06/13		KC										F	Practic	e Squa	d						
10/13/13	@	Sea										F	Practic	e Squa	b						
10/20/13		SF					Practice Squad														

Date		Орр	GP	/	GS	Tot	Solo	Asst	Sk	Yds	QBP	TFL	No	Yds	Lg	TD	PD	FF	FR	Yds	SpT
09/08/13	@	Pit										F	Practice	e Squad	t						
09/15/13	@	Hou										F	Practice	e Squad	t						
09/22/13		SD										F	Practice	e Squad	t						
09/29/13		NYJ										F	Practice	e Squad	t						
10/06/13		KC										F	Practice	e Squad	t						
10/13/13	@	Sea										F	Practice	e Squad	t						
10/20/13		SF										F	Practice	e Squad	t						
11/03/13	@	StL										F	Practice	e Squad	t						
11/10/13		Jax										F	Practice	e Squad	t						
11/14/13		Ind										F	Practice	e Squad	t						
11/24/13	@	Oak										F	Practice	e Squad	t						
12/01/13	@	Ind										F	Practice	e Squad	t						
12/08/13	@	Den										F	Practice	e Squad	t						
12/15/13		Ari										F	ractice	e Squad	t						
12/22/13	@	Jax		IA		0	0	0	0.0	0.0	0	0	0	0	0	0	0	0	0	0	0
12/29/13		Hou		IA		0	0	0	0.0	0.0	0	0	0	0	0	0	0	0	0	0	0
2013 Totals:			0	1	0	0	0	0	0.0	0.0	0	0	0	0	0	0	0	0	0	0	0

BLIDI WREH	BLIDI WREH-WILSON							TAC	KLES					INTERO	EPTIC	NS		FUI	MBLES	<b>.</b>	
Date		Орр	GP	1	GS	Tot	Solo	Asst	Sk	Yds	QBP	TFL	No	Yds	Lg	TD	PD	FF	FR	Yds	SpT
09/08/13	@	Pit		р		0	0	0	0.0	0.0	0	0	0	0	0	0	0	0	0	0	0
09/15/13	@	Hou		р		0	0	0	0.0	0.0	0	0	0	0	0	0	0	0	0	0	0
09/22/13		SD		IA		0	0	0	0.0	0.0	0	0	0	0	0	0	0	0	0	0	0
09/29/13		NYJ		р		0	0	0	0.0	0.0	0	0	0	0	0	0	0	0	0	0	1
10/06/13		KC		IA		0	0	0	0.0	0.0	0	0	0	0	0	0	0	0	0	0	0
10/13/13	@	Sea		IA		0	0	0	0.0	0.0	0	0	0	0	0	0	0	0	0	0	0
10/20/13		SF		р		0	0	0	0.0	0.0	0	0	0	0	0	0	0	0	0	0	0
11/03/13	@	StL		р		0	0	0	0.0	0.0	0	0	0	0	0	0	0	0	0	0	0
11/10/13		Jax		р		0	0	0	0.0	0.0	0	0	0	0	0	0	0	0	0	0	0
11/14/13		Ind		р		0	0	0	0.0	0.0	0	0	0	0	0	0	0	0	0	0	1
11/24/13	@	Oak		р		1	1	0	0.0	0.0	0	0	0	0	0	0	0	1	0	0	1
12/01/13	@	Ind		р		0	0	0	0.0	0.0	0	0	0	0	0	0	0	0	0	0	0
12/08/13	@	Den		р		0	0	0	0.0	0.0	0	0	0	0	0	0	0	0	0	0	2
12/15/13		Ari		р		3	2	1	0.0	0.0	0	1	0	0	0	0	0	0	0	0	0
12/22/13	@	Jax		р		2	2	0	0.0	0.0	0	0	0	0	0	0	0	0	0	0	0
12/29/13		Hou		р		3	1	2	0.0	0.0	0	0	0	0	0	0	1	0	0	0	0
2013 Totals:			13	/	0	9	6	3	0.0	0.0	0	1	0	0	0	0	1	1	0	0	5

### 2013 TITANS GAME-BY-GAME FIELD GOALS & SCORING BY QUARTER

				TITANS									O	PPOI	NENTS	
Date		Орр	1ST	2ND	3RD	4TH	ОТ	TOTAL	FIELD GOALS	1ST	2ND	3RD	4TH	от	TOTAL	FIELD GOALS
09/08/13	@	Pit	0	7	3	6	0	16	R. Bironas (26G, 44G, 27G)	2	0	0	7	0	9	None
09/15/13	@	Hou	7	3	0	14	0	24	R. Bironas (48WR, 47G)	7	0	7	10	6	30	R. Bullock (50WR, 50WR, 46LU)
09/22/13		SD	0	10	0	10	0	20	R. Bironas (20G, 43WR, 37G)	7	3	7	0	0	17	N. Novak (44G, 38B)
09/29/13		NYJ	10	14	0	14	0	38	R. Bironas (26G)	0	6	0	7	0	13	N. Folk (45G, 47G)
10/06/13		KC	0	0	10	7	0	17	R. Bironas (22G, 32WR)	7	6	0	13	0	26	R. Succop (29G, 24G, 33G, 48G)
10/13/13	@	Sea	3	7	0	3	0	13	R. Bironas (38G, 25G)	0	7	3	10	0	20	S. Hauschka (31G, 29G)
10/20/13		SF	0	0	0	17	0	17	R. Bironas (31G)	3	14	7	7	0	31	P. Dawson (44G)
11/03/13	@	StL	7	0	7	14	0	28	None	0	7	7	7	0	21	G. Zuerlein (44WR)
11/10/13		Jax	0	7	3	17	0	27	R. Bironas (39G, 37G)	10	3	7	9	0	29	J. Scobee (32G, 44G)
11/14/13		Ind	14	3	0	10	0	27	R. Bironas (25G, 38G)	0	6	17	7	0	30	A. Vinatieri (48G, 30G, 50G)
11/24/13	@	Oak	3	3	7	10	0	23	R. Bironas (33G, 22G, 23G)	3	6	3	7	0	19	S. Janikowski (52G, 48G, 24G, 32WL, 48WL, 42G)
12/01/13	@	Ind	0	7	7	0	0	14	None	6	6	3	7	0	22	A. Vinatieri (47G, 48G, 45G, 37G, 49G)
12/08/13	@	Den	14	7	7	0	0	28	None	10	10	14	17	0	51	M. Prater (25G, 64G, 19G)
12/15/13		Ari	10	0	7	17	0	34	R. Bironas (45G, 50SH, 24G)	7	3	10	14	3	37	J. Feely (25G, 47G, 41G)
12/22/13	@	Jax	3	3	7	7	0	20	R. Bironas (45G, 52G)	7	6	3	0	0	16	J. Scobee (36G)
12/29/13		Hou	0	6	7	3	0	16	R. Bironas (42G, 55G, 37G)	7	0	0	3	0	10	R. Bullock (19G)
2013 Totals:			71	77	65	149	0	362		76	83	88	125	9	381	

### **2013 TITANS GAME-BY-GAME SUMMARIES**

GAME 1 – Titans 16, Steelers 9 Sunday, Sept. 8, 2013 • 1:00 EDT • Heinz Field

The Titans opened the 2013 regular season on a positive, handing the Pittsburgh Steelers a 16-9 loss in front of 61,586 on the road at Heinz Field. Although Pittsburgh jumped to a 2-0 lead three seconds into the game after Darius Reynaud kneeled for a safety on the opening kickoff, the Titans rattled off 16 unanswered points en route to their first opening day victory since 2010. Offensively, quarterback Jake Locker was efficient in his first career start against Pittsburgh, completing 11 of 20 passes for 125 yards. Chris Johnson ran for 70 clock-chewing yards on 25 carries and Jackie Battle bulled his way to a three-yard touchdown in the second quarter as Tennessee turned to its running game throughout the day. Kicker Rob Bironas additionally notched three field goals in the win, including a 44-yarder with 6:01 remaining in the fourth quarter. Tennessee's revamped, new-look defense shined, limiting the Steelers to 31 rushing yards and sacking Steelers quarterback Ben Roethlisberger five times. The home team managed just 194 total yards and lost a series of players to injury, including Pro Bowl center Maurkice Pouncey who left in the first quarter with a right knee injury.

**Tennessee** . . . . . . 0 7 3 6 16 **Pittsburgh** . . . . . . 2 0 0 7 9

TEAM	SCORING PLAY	QTR-REMAIN
Steelers	D. Reynaud tackled in end zone for a Safety	1-14:57
Titans	J. Battle 3 yd. run (R. Bironas kick)	2-0:44
Titans	R. Bironas 26 yd. Field Goal	3-4:29
Titans	R. Bironas 44 yd. Field Goal	4-6:01
Titans	R. Bironas 27 yd. Field Goal	4-3:53
Steelers	J. Cotchery 4 yd. pass from B. Roethlisberger (S. Suisham kicl	k) 4-1:23

Missed FG: None

TITANS

Attendance: 61,585 Time of Game: 2:56 Weather: Cloudy, 73° F, wind from N 9 mph

Vde

	Titans	Steelers
First downs	17	14
3rd-down conversion-att	6-15	4-13
4th-down conversion-att	1-1	1-1
Total yards	229	194
Rushing yards	112	31
Passing yards	117	163
Passes-compInt.	20-11-0	33-21-1
Sacked-yards	1/8	5/28
Punts-avg.	5-41.6	7-44.1
Punt return yards	5-58	1-1
Kickoff return yards	1-1	4-78
Fumbles-lost	1-0	2-1
Penalties-yards	6-60	4-47
Field goals made-att	3-3	0-0
Time of possession	34:01	25:59

### RUSHING

Vde

Ia TD

	IIIANO	Λι.	ı uə	Ly	יוו	SILLLLING		i us	Ly	ייו
(	C. Johnson	25	70	11	0	L. Stephens-Howling	g 6	19	5	0
	J. Battle	8	21	8	1	I. Redman	7	8	8	0
5	S. Greene	4	18	5	0	A. Brown	1	4	4	0
,	J. Locker	5	3	5	0					
1	TOTALS	42	112	11	1	TOTALS	15	32	8	0

PASSING												
TITANS	Att	Com	Yd	TD-I	STEELERS	Att	Com	Yd	TD-I			
J. Locker	20	11	125	0-0	B. Roethlisberger	33	21	191	1-1			
TOTALS	20	11	125	0-0	TOTALS	33	21	191	1-1			

RECEIVING												
TITANS	Rec	Yds	Lg	TD	STEELERS	Rec	Yds	Lg	TD			
N. Washington	4	46	14	0	E. Sanders	7	57	20	0			
D. Walker	3	40	25	0	A. Brown	5	71	22	0			
K. Wright	2	11	7	0	J. Cotchery	4	34	11	1			
K. Britt	1	15	15	0	L. Stephens-Hov	vling 2	11	7	0			
D. Williams	1	13	13	0	I. Redman	2	7	7	0			
					D. Johnson	1	11	11	0			
TOTALS	11	125	25	0	TOTALS	21	191	22	1			

#### INDIVIDUAL DEFENSE

(Titans - Coaching Stats; Opponents - Press Box Stats)

TITANS – Leading Tacklers: Z. Brown, 10-6-4. Sacks: Z. Brown, 2, J. Casey, 2, D. Morgan, 1. Int: A. Verner, 1. FF: J. Casey, 1. FR: M. Fokou, 1.

STEELERS – Leading Tacklers: R. Clark 13-7-6. Sacks: L. Woodley, 1. Int: None. FF: None. FR: None.

GAME 2 – Texans 30, Titans 24 (OT) Sunday, Sept. 15, 2013 • 12:00 CDT • Reliant Stadium

Matt Schaub found DeAndre Hopkins in the end zone for a three-yard touchdown pass to lift the Texans past the Titans 30-24 in overtime. Trailing 24-16 with 4:59 left in regulation, Houston drove 87 yards in eight plays, tying the game with an Arian Foster touchdown run and two-point conversion. Offensively, Tennessee sputtered through the second half, going three-and-out on six of eight possessions while additionally giving up a safety after Chris Johnson was tackled in the end zone. The lone offensive bright spot came in the fourth quarter when the Titans put together an impressive nine-play, 99-yard drive, giving them a 17-16 lead. Jake Locker ultimately finished 17-of-30 with 148 yards and two touchdowns. Chris Johnson received the bulk of the Titans' carries, rushing for 96 yards in 25 attempts. For the Texans, Matt Schaub completed 26 of 48 passes for 298 yards, three touchdowns, and a pair of interceptions, one of which was returned by Alterraun Verner for a touchdown. Rookie DeAndre Hopkins led all receivers with 117 yards and the game-winning score while Ben Tate gained 93 yards on nine carries to lead Houston's rushing attack.

TEAM	SCORING PLAY	QTR-REMAIN
Texans	G. Graham 1 yd. pass from M. Schaub (R. Bullock kick)	1-12:30
Titans	K. Wright 6 yd. pass from J. Locker (R. Bironas kick)	1-5:10
Titans	R. Bironas 47 yd. Field Goal	2-0:00
Texans	O. Daniels 12 yd. pass from M. Schaub (R. Bullock kick)	3-7:46
Texans	C. Johnson tackled in end zone by J. Mays for a Safety	4-13:26
Titans	D. Walker 10 yd. pass from J. Locker (R. Bironas kick)	4-6:37
Titans	A. Verner 23 yd. interception return (R. Bironas kick)	4-4:59
Texans	A. Foster 1 yd. run (A. Foster run)	4-1:53
Texans	D. Hopkins 3 yd. pass from M. Schaub	5-10:32

Missed FG: R. Bullock (50WR, 50WR, 46LU), R. Bironas (48WR)

Attendance: 71,718 Time of Game: 3:42

Att Yds

6 13

96

148

31

Weather: Indoors

**TITANS** 

J. Battle

TOTALS

C. Johnson

	Titans	Texans
First downs	14	25
3rd-down conversion-att	4-16	6-17
4th-down conversion-att	0-1	0-0
Total yards	248	452
Rushing yards	119	172
Passing yards	129	280
Passes-compInt.	30-17-0	48-26-2
Sacked-yards	4/19	2/18
Punts-avg.	8-47.8	7-48.3
Punt return yards	4-18	5-9
Kickoff return yards	0-0	4-104
Fumbles-lost	1-0	0-0
Penalties-yards	9-70	5-40
Field goals made-att	1-2	0-3
Time of possession	31:14	33:14

RUSH	IING
TD	TEYANS

0

B. Tate

A Foster

Att Yds

19

26 298 32

93

79 16

TD

0

3

J. Locker	2	10	10	0					
TOTALS	33	119	16	0	TOTALS	28	172	60	1
				PAS	SING				
TITANS	Att	Com	Yd	TD-I	TEXANS	Att	Com	Yd	TD-I
J. Locker	30	17	148	2-0	M. Schaub	48	26	298	3-2
TOTALS	30	17	148	2-0	TOTALS	48	26	298	3-2
				DECE	IVING				
				KECE	IVING				
TITANS	Rec	Yds	Lg	TD	TEXANS	Rec	Yds	Lg	TD
TITANS K. Wright	Rec 7	Yds 54	<b>Lg</b>			Rec 8	<b>Yds</b> 76	<b>Lg</b> 21	<b>TD</b>
	<b>Rec</b> 7 4			TD	TEXANS				
K. Wright	7	54	14	<b>TD</b>	TEXANS A. Johnson	8	76	21	
K. Wright K. Britt	7 4	54 28	14 9	<b>TD</b> 1 0	TEXANS A. Johnson D. Hopkins	8 7	76 117	21 28	
K. Wright K. Britt N. Washington	7 4 3	54 28 50	14 9 31	<b>TD</b> 1 0 0	TEXANS A. Johnson D. Hopkins G. Graham	8 7 3	76 117 30	21 28 18	0 1 1
K. Wright K. Britt N. Washington D. Walker	7 4 3	54 28 50 10	14 9 31 10	1 0 0 1	TEXANS A. Johnson D. Hopkins G. Graham B. Tate	8 7 3 3	76 117 30 8	21 28 18 4	0 1 1 0

#### INDIVIDUAL DEFENSE

TOTALS

2

(Titans - Coaching Stats; Opponents - Press Box Stats)

TITANS – Leading Tacklers: Z. Brown, 13. Sacks: D. Morgan, 1, K. Wimbley, 1 Int: B. Pollard, 1, A. Verner, 1. FF: None. FR: None.

**TEXANS** – Leading Tacklers: B. Cushing,11-11-0. Sacks: J. Watt, 2, B. Cushing 1.5, A. Smith 0.5. Int: None. FF: None. FR: None.

### **2013 TITANS GAME-BY-GAME SUMMARIES**

GAME 3 – Titans 20, Chargers 17 Sunday, Sept. 22, 2013 • 12:00 CDT • LP Field

Jake Locker found rookie Justin Hunter with 15 seconds remaining as the Titans pulled off a come-from-behind victory in front of a soldout crowd at LP Field in the team's home opener. Trailing 17-13 with 2:05 left in the fourth quarter, Locker led an impressive 10-play drive for 94 yards, culminating in the game-winning score. He finished the game 23 of 37 with 299 yards passing and 68 yards rushing, including a seven-yard touchdown run up the middle late in the second quarter. With the win, Tennessee ended a nine-game losing streak against the Chargers dating back to 1992 when the team played in Houston. Nate Washington paced the offense with his best performance of the year, reeling in eight catches for 131 yards. Chris Johnson also rushed for 90 yards on 19 carries as the team ran for a season-best 170 yards. Defensively, Bernard Pollard blocked a 38-yard field goal attempt to end the first half, giving Tennessee momentum heading into the locker room. Despite completing 20 of 24 passes for 184 yards for the Chargers, Philip Rivers was unable to lead his team to a win on the road.

 San Diego
 7
 3
 7
 0
 17

 Tennessee
 ...
 0
 10
 0
 10
 20

TEAM	SCORING PLAY	QTR-REMAIN
Chargers	A. Gates 7 yd. pass from P. Rivers (N. Novak kick)	1-9:34
Titans	R. Bironas 20 yd. Field Goal	2-13:00
Chargers	N. Novak 44 yd. Field Goal	2-4:47
Titans	J. Locker 7 yd. run (R. Bironas kick)	2-1:08
Chargers	R. Brown 1 yd. run (N. Novak kick)	3-2:42
Titans	R. Bironas 37 yd. Field Goal	4-6:07
Titans	J. Hunter 34 yd. pass from J. Locker (R. Bironas kick)	4-0:15

Missed FG: N. Novak (38B), R. Bironas (43WR) Attendance: 69,143 Time of Game: 3:09 Weather: Sunny, 72° F, wind ENE 7 mph

	Chargers	Titans
First downs	19	23
3rd-down conversion-att	3-9	6-14
4th-down conversion-att	0-0	1-2
Total yards	277	452
Rushing yards	102	170
Passing yards	175	282
Passes-compInt.	24-20-0	37-23-0
Sacked-yards	2/9	2/17
Punts-avg.	5-42.4	3-46.7
Punt return yards	1-7	2-6
Kickoff return yards	1-21	4-114
Fumbles-lost	1-1	2-0
Penalties-yards	5-45	11-116
Field goals made-att	1-2	2-3
Time of possession	28:22	31:38

RUSHING									
CHARGERS	Att	Yds	Lg	TD	TITANS	Att	Yds	Lg	TD
R. Mathews	16	58	8	0	C. Johnson	19	90	23	0
D. Woodhead	5	31	11	0	J. Locker	5	68	39	1
R. Brown	5	6	2	1	J. Battle	4	12	6	0
L. McClain	1	7	7	0	B. Kern	1	0	0	0
TOTALS	27	102	11	- 1	TOTALS	20	170	30	- 1

PASSING									
CHARGERS	Att	Com	Yd	TD-I	TITANS	Att	Com	Yd	TD-I
P. Rivers	24	20	184	1-0	J. Locker	37	23	299	1-0
TOTALS	24	20	184	1-0	TOTALS	37	23	299	1-0

RECEIVING									
CHARGERS	Rec	Yds	Lg	TD	TITANS	Rec	Yds	Lg	TD
D. Woodhead	7	55	13	0	N. Washington	8	131	35	0
A. Gates	5	55	17	1	K. Wright	6	71	19	0
L. Green	2	48	34	0	D. Walker	5	49	17	0
E. Royal	2	34	15	0	J. Hunter	1	34	34	1
V. Brown	2	11	7	0	D. Williams	1	9	9	0
K. Allen	1	-4	3	0	M. Preston	1	4	4	0
L. McClain	1	-6	7	0	C. Johnson	1	1	1	0
P. Rivers	0	-9	-9	0					
TOTALS	24	184	34	1	TOTALS	23	299	35	1

## INDIVIDUAL DEFENSE (Titans - Coaching Stats; Opponents - Press Box Stats)

TITANS – Leading Tacklers: M. Griffin, 12-8-4. Sacks: A. Johnson, 1, A. Ayers, 1. Int: None. FF: None. FR: A. Verner, 1.

CHARGERS – Leading Tacklers: E. Weddle, 9-6-3. Sacks: R. Walker, 1, L. English, 1. Int: None. FF: A. Gachkar, 1. FR: None.

GAME 4 – Titans 38, Jets 13 Sunday, Sept. 29, 2013 • 3:05 CDT • LP Field

The Titans beat the Jets 38-13 as Jake Locker threw for 149 yards and a career-best three touchdowns before being carted off the field with a right hip injury in the third quarter. For the second straight week, rookie Justin Hunter caught an acrobatic touchdown pass, this time a 16-yard grab in the deep left corner of the endzone with two seconds remaining in the first half. Nate Washington had his second consecutive 100-yard receiving game as he finished with 105 yards and two touchdowns en route to surpassing 5,000 total receiving yards for his career. For the Jets, the offense struggled all afternoon as Geno Smith turned the ball over four times leading to 28 points for the Titans. Tennessee's defensive effort was led by Alterraun Verner, who intercepted two passes and recovered a fumble. Karl Klug also recoverd a fumble for a touchdown in the end zone after sacking Geno Smith and stripping him of the ball with 11:51 remaining in the fourth quarter. This marked Tennessee's fourth straight game without committing a turnover.

 New York Jets
 0
 6
 0
 7
 13

 Tennessee
 10
 14
 0
 14
 38

TEAM	SCORING PLAY	QTR-REMAIN
Titans	D. Walker 1 yd. pass from J. Locker (R. Bironas kick)	1-11:57
Titans	R. Bironas 26 yd. Field Goal	1-4:20
Jets	N. Folk 45 yd. Field Goal	2-14:55
Titans	N. Washington 4 yd. pass from J. Locker (R. Bironas kick)	2-6:46
Jets	N. Folk 47 yd. Field Goal	2-2:26
Titans	J. Hunter 16 yd. pass from J. Locker (R. Bironas kick)	2-0:02
Titans	K. Klug fumble recovery in end zone (R. Bironas kick)	4-11:45
Jets	J. Cumberland 34 yd. pass from G. Smith (N. Folk kick)	4-8:49
Titans	N. Washington 77 yd. pass from R. Fitzpatrick (R. Bironas kic	k) 4-7:06

Missed FG: None

Attendance: 69,143 Time of Game: 3:06

Weather: Cloudy, Passing Showers, 74° F, wind SW 4mph

	New York Jets	Titans
First downs	16	17
3rd-down conversion-att	4-13	10-18
4th-down conversion-att	0-1	0-0
Total yards	330	322
Rushing yards	91	78
Passing yards	239	244
Passes-compInt.	34-23-2	32-21-0
Sacked-yards	5/50	2/13
Punts-avg.	5-49.0	7-41.9
Punt return yards	2-7	2-36
Kickoff return yards	3-46	0-0
Fumbles-lost	2-2	0-0
Penalties-yards	10-66	4-30
Field goals made-att	2-2	1-1
Time of possession	29:22	30:38

RUSHING									
JETS	Att	Yds	Lg	TD	TITANS	Att	Yds	Lg	TD
B. Powell	14	66	12	0	J. Battle	11	42	20	0
T. Bohanon	4	17	8	0	C. Johnson	15	21	8	0
G. Smith	3	7	16	0	J. Locker	3	17	11	0
A. Green	2	1	3	0	R. Fitzpatrick	2	-2	-1	0
TOTALS	23	91	16	0	TOTALS	31	78	20	0

PASSING									
JETS	Att	Com	Yd	TD-I	TITANS	Att	Com	Yd	TD-I
G. Smith	34	23	289	1-2	J. Locker	24	18	149	3-0
					R. Fitzpatrick	8	3	108	1-0
TOTALS	34	23	289	1-2	TOTALS	32	21	257	4-0

RECEIVING										
JETS	Rec	Yds	Lg	TD	TITANS	Rec	Yds	Lg	TD	
K. Winslow	6	73	25	0	K. Wright	5	56	25	0	
J. Kerley	4	65	23	0	D. Williams	5	53	25	0	
B. Powell	3	42	36	0	N. Washington	4	105	77	2	
E. Gates	3	24	11	0	D. Walker	3	14	7	1	
T. Bohanon	3	17	7	0	C. Johnson	2	10	8	0	
J. Cumberland	1	34	34	1	J. Hunter	1	16	16	1	
S. Holmes	1	25	25	0	C. Mooney	1	3	3	0	
B. Obomanu	1	8	8	0						
A. Green	1	1	1	0						
TOTALS	23	289	36	1	TOTALS	21	257	77	4	

#### INDIVIDUAL DEFENSE

(Titans - Coaching Stats; Opponents - Press Box Stats)

TITANS – Leading Tacklers: M. Fokou, 11-7-4. Sacks: R. Pitoitua, 2, K. Klug, 1, J. Casey, 1, Z. Brown 1, . Int: A. Verner, 2. FF: Z. Brown, 1, K. Klug, 1. FR: K. Klug, 1, A. Verner, 1. JETS – Leading Tacklers: D. Davis, 9-8-1. Sacks: C. Pace, 1, A. Barnes, 1. Int: None. FF: None. FR: None.

2013 Review Tennessee Titans 2014 Media Guide

### 2013 TITANS GAME-BY-GAME SUMMARIES

GAME 5 - Chiefs 26, Titans 17 Sunday, Oct. 6 2013 • 12:00 CDT • LP Field

Ryan Fitzpatrick made his first start of the year in a 26-17 loss to the unbeaten Chiefs as Jake Locker watched from the sideline nursing a sprained hip. Kansas City jumped out to an early 7-0 lead after Marcus Cooper recovered a loose ball for a touchdown on Tennessee's botched punt return attempt. From the onset, the Titans looked out of rhythm as Fizpatrick misfired on his first five passes, forcing five consecutive three-and-outs to open the game. Although Tennessee rattled off 17 straight points in the second half, including a 49-yard catch-and-run touchdown by Chris Johnson and a Fitzpatrick nine-yard touchdown run, the team was unable to cap the comeback after Jamaal Charles scored the go-ahead one-yard touchdown with 6:23 remaining in the fourth quarter. Ryan Succop converted on four field goals for the Chiefs while Jamaal Charles paced the team's ground attack with 108 yards and a touchdown. Kansas City's defense limited Johnson to a season-low 17 yards rushing while forcing Tennessee's first three turnovers of the year, including two interceptions in the final 6:14.

Kansas City . . . . . . . . 7 Tennessee . . . . . . . . 0 0 10

TEAM	SCORING PLAY	QTR-REMAIN
Chiefs	M. Cooper fumble recovery in end zone (R. Succop kick)	1-11:40
Chiefs	R. Succop 29 yd. Field Goal	2-14:55
Chiefs	R. Succop 24 yd. Field Goal	2-0:09
Titans	C. Johnson 49 yd. pass from R. Fitzpatrick (R. Bironas kick)	3-12:09
Titans	R. Bironas 22 yd. Field Goal	3-6:37
Titans	R. Fitzpatrick 9 yd. run (R. Bironas kick)	4-14:52
Chiefs	J. Charles 1 yd. run (R. Succop kick)	4-6:23
Chiefs	R. Succop 33 yd. Field Goal	4-4:10
Chiefs	R. Succop 48 yd. Field Goal	4-2:12

Missed FG: R. Bironas (32WR)

Attendance: 69,143 Time of Game: 3:25

Weather: Mix of Rain and Clouds, 74° F, wind WSW 10 mph

	Chiefs	Titans
First downs	20	19
3rd-down conversion-att	1-12	4-14
4th-down conversion-att	0-0	2-3
Total yards	353	339
Rushing yards	120	105
Passing yards	233	234
Passes-compInt.	39-20-1	41-21-2
Sacked-yards	2/12	3/13
Punts-avg.	6-37.5	6-45.3
Punt return yards	5-39	4-18
Kickoff return yards	1-36	2-48
Fumbles-lost	1-1	2-1
Penalties-yards	9-61	6-35
Field goals made-att	4-4	1-2
Time of possession	31:17	28:43

RUSHING									
CHIEFS	Att	Yds	Lg	TD	TITANS	Att	Yds	Lg	TD
J. Charles	22	108	19	1	R. Fitzpatrick	6	50	26	1
A. Smith	3	10	6	0	J. Battle	6	38	37	0
K. Davis	1	2	2	0	C. Johnson	10	17	6	0
TOTALS	26	120	19	1	TOTALS	22	105	37	1

PASSING									
CHIEFS	Att	Com	Yd	TD-I	TITANS	Att	Com	Yd	TD-I
A. Smith	39	20	245	0-1	R. Fitzpatrick	41	21	247	1-2
TOTALS	39	20	245	0-1	TOTALS	41	21	247	1-2

RECEIVING									
CHIEFS	Rec	Yds	Lg	TD	TITANS	Rec	Yds	Lg	TD
J. Charles	5	37	11	0	K. Wright	6	74	24	0
S. McGrath	4	54	25	0	C. Johnson	4	63	49	1
D. Bowe	4	35	17	0	D. Walker	4	43	15	0
D. Avery	3	91	44	0	N. Washington	3	30	13	0
A. Sherman	2	13	8	0	J. Battle	1	24	24	0
C. Hall	1	9	9	0	K. Britt	1	9	9	0
J. Hemingway	1	6	6	0	D. Williams	1	4	4	0
					R. Fitzpatrick	1	0	0	0
TOTALS	20	245	44	0	TOTALS	21	247	49	1

#### **INDIVIDUAL DEFENSE**

(Titans - Coaching Stats; Opponents - Press Box Stats)

TITANS - Leading Tacklers: M. Fokou, 9-6-3. Sacks: R. Pitoitua, 1, A. Johnson, 1. Int: B. Pollard, 1. FF: M. Griffin, 1. FR: C. Sensabaugh, 1.

CHIEFS - Leading Tacklers: B. Flowers, 8-6-2. Sacks: D. Poe, 1, J. Houston, 1, T. Hali, 1. Int: Q. Demps, 1, M. Cooper, 1. FF: T. Hali, 1. FR: None.

#### GAME 6 - Seahawks 20, Titans 13 Sunday, Oct. 13 2013 • 1:05 PDT • CenturyLink Field

The Titans were unable to halt Seattle's fourth quarter rally as the team dropped its second straight contest, falling to .500 on the season. Once again, the offense struggled, managing just 66 yards rushing and 223 total yards. Tennessee's lone touchdown came off a 77-yard Jason McCourty fumble recovery after Seattle's muffed field goal attempt as time expired in the first half. For the second straight week, Ryan Fitzpatrick threw two interceptions, including a costly one in the fourth quarter that led to a Seahawks touchdown with 7:37 remaining. Despite sloppy play, marked by five fumbles and two turnovers, Seattle did enough to win its 11th straight at home. Marshawn Lynch anchored the Seahawks' offense as he rushed for 77 yards and two touchdowns on 21 carries, in addition to picking up a game-high 78 receiving yards. Russell Wilson connected with eight different receivers, converting 23 of 31 attempts for 257 yards, while scrambling for 61 yards.

**Tennessee** . . . . . . . . . 3 0 3 13 **Seattle**.....0 7 3 10 20

TEAM	SCORING PLAY	QTR-REMAIN
Titans	R. Bironas 38 yd. Field Goal	1-5:16
Seahawks	M. Lynch 1 yd. run (S. Hauschka kick)	2-2:41
Titans	J. McCourty 77 yd. fumble return (R. Bironas kick)	2-0:00
Seahawks	S. Hauschka 31 yd. Field Goal	3-4:27
Seahawks	S. Hauschka 29 yd. Field Goal	4-11:23
Seahawks	M. Lynch 3 yd. run (S. Hauschka kick)	4-7:33
Titans	R. Bironas 25 yd. Field Goal	4-2:18

Missed FG: None

Attendance: 68,127 Time of Game: 2:50

Weather: Sunny, 51° F, wind N 4 mph

	Titans	Seahawks
First downs	13	24
3rd-down conversion-att	4-12	5-13
4th-down conversion-att	1-2	1-1
Total yards	223	404
Rushing yards	66	151
Passing yards	157	253
Passes-compInt.	29-17-2	31-23-0
Sacked-yards	3/14	2/4
Punts-avg.	4-35.0	3-48.7
Punt return yards	0-0	2-15
Kickoff return yards	4-121	3-95
Fumbles-lost	3-0	5-2
Penalties-yards	7-44	6-65
Field goals made-att	2-2	2-2
Time of possession	26:38	33:22

				KUS	HING				
TITANS	Att	Yds	Lg	TD	SEAHAWKS	Att	Yds	Lg	TD
C. Johnson	12	33	8	0	M. Lynch	21	77	13	2
R. Fitzpatrick	6	33	11	0	R. Wilson	10	61	23	0
B. Kern	1	0	0	0	R. Turbin	1	13	13	0
D. Reynaud	1	0	0	0	C. Maragos	1	0	0	0
TOTALS	20	66	11	0	TOTALS	33	151	23	2

DITCHING

PASSING									
TITANS	Att	Com	Yd	TD-I	SEAHAWKS	Att	Com	Yd	TD-I
R. Fitzpatrick	29	17	171	0-2	R. Wilson	31	23	257	0-0
TOTALS	29	17	171	0-2	TOTALS	31	23	257	0-0

RECEIVING									
TITANS	Rec	Yds	Lg	TD	SEAHAWKS	Rec	Yds	Lg	TD
K. Wright	5	69	32	0	G. Tate	5	33	12	0
D. Walker	4	29	11	0	M. Lynch	4	78	55	0
C. Johnson	3	21	14	0	D. Baldwin	4	48	28	0
D. Williams	2	22	17	0	J. Kearse	3	17	11	0
N. Washington	1	15	15	0	S. Rice	2	35	24	0
J. Hunter	1	8	8	0	R. Turbin	2	23	19	0
K. Britt	1	7	7	0	L. Willson	2	17	14	0
					D. Coleman	1	6	6	0
TOTALS	17	171	32	0	TOTALS	23	257	55	0

#### INDIVIDUAL DEFENSE

(Titans - Coaching Stats; Opponents - Press Box Stats)

TITANS - Leading Tacklers: B. Pollard, 12-7-5. Sacks: M. Fokou, 1, R. Pitoitua, 1. Int: None. FF: M. Fokou, 2, J. McCourty, 1, M. Griffin, 1. FR: J. McCourty, 1, M. Griffin, 1. SEAHAWKS - Leading Tacklers: K. Wright, 7-3-4. Sacks: M. Bennett, 1, Team, 1, C. Clemons, 0.5, J. Hill, 0.5 Int: E. Thomas, 1, R. Sherman, 1. FF: None. FR: None.

### **2013 TITANS GAME-BY-GAME SUMMARIES**

GAME 7 - 49ers 31, Titans 17 Sunday, Oct. 20, 2013 • 3:05 CDT • LP Field

The 49ers jumped to a 3-0 lead behind Phil Dawson's 44-yard field goal in the first quarter and never looked back, rattling off 24 unanswered points en route to handing the Titans their third consecutive loss. Jake Locker returned to the lineup and connected on 25 of 41 passes, throwing two touchdowns and an interception, while scrambling for an additional 29 yards in his first outing since sustaining a sprained right hip and right knee injury in Week 4 against the Jets. After Chris Johnson cut San Francisco's lead to 14 with a 66-yard touchdown reception with 7:07 remaining in the fourth quarter, Darius Reynaud dropped a punt on the ensuing possession, resulting in a 49ers touchdown. Colin Kaepernick paced San Francisco's offense as he completed 13 of 21 passes for 199 yards while rushing for a 20-yard touchdown in the second quarter. Despite outgaining the 49ers in total yards, the Titans were flagged 10 times for 100 yards as they fell below .500 for the first time this season.

 San Francisco
 3
 14
 7
 7
 31

 Tennessee
 0
 0
 17
 17

TEAM	SCORING PLAY	QTR-REMAIN
49ers	P. Dawson 44 yd. Field Goal	1-5:19
49ers	C. Kaepernick 20 yd. run (P. Dawson kick)	2-6:42
49ers	F. Gore 1 yd. run (P. Dawson kick)	2-2:07
49ers	F. Gore 1 yd. run (P. Dawson kick)	3-7:20
Titans	R. Bironas 31 yd. Field Goal	4-12:23
Titans	C. Johnson 66 yd. pass from J. Locker (R. Bironas kick)	4-7:07
49ers	K. Osgood fumble recovery in end zone (P. Dawson kick)	4-6:16
Titans	D. Walker 26 yd. pass from J. Locker (R. Bironas kick)	4-3:17

Missed FG: None

Attendance: 69,143 Time of Game: 3:17 Weather: Sunny, 68° F, wind N 3 mph

	49ers	Titans
First downs	19	15
3rd-down conversion-att	8-16	5-14
4th-down conversion-att	0-0	0-0
Total yards	349	368
Rushing yards	153	70
Passing yards	196	298
Passes-compInt.	21-13-0	41-25-1
Sacked-yards	2/3	3/28
Punts-avg.	6-46.7	6-43.8
Punt return yards	2-0	21
Kickoff return yards	1-21	4-73
Fumbles-lost	0-0	1-1
Penalties-yards	5-42	10-100
Field goals made-att	1-1	1-1
Time of possession	35:46	24:14

RUSHING											
49ERS	Att	Yds	Lg	TD	TITANS	Att	Yds	Lg	TD		
F. Gore	24	70	7	2	C. Johnson	9	39	9	0		
C. Kaepernick	11	68	20	1	J. Locker	3	29	16	0		
A. Dixon	1	8	8	0	S. Greene	1	2	2	0		
K. Hunter	4	6	5	0							
B. Miller	1	1	1	0							
TOTALS	41	153	20	3	TOTALS	13	70	16	0		

PASSING											
49ERS	Att	Com	Yd	TD-I	TITANS	Att	Com	Yd	TD-l		
C. Kaepernick	21	13	199	0-0	J. Locker	41	25	326	2-1		
TOTALS	21	13	199	0-0	TOTALS	41	25	326	2-1		

				PECE	IVING				
49ERS	Rec	Yds	Lg	TD	TITANS	Rec	Yds	Lg	TD
A. Boldin	5	74	25	0	K. Wright	9	98	21	0
V. Davis	4	62	24	0	C. Johnson	4	71	66	1
F. Gore	2	34	29	0	N. Washington	3	62	42	0
V. McDonald	1	20	20	0	D. Walker	3	52	26	1
B. Miller	1	9	9	0	D. Williams	3	25	11	0
					K. Britt	1	8	8	0
					J. Battle	1	6	6	0
					D. Reynaud	1	4	4	0
TOTALS	13	199	29	0	TOTALS	25	326	66	2

#### INDIVIDUAL DEFENSE

(Titans - Coaching Stats; Opponents - Press Box Stats)

TITANS – Leading Tacklers: R. Pitoitua, 9-2-7, C. McCarthy, 9-5-4, A. Ayers, 9-8-1. Sacks: J. Casey, 1, A. Johnson, 1. Int: None. FF: None. FR: None. 49ERS – Leading Tacklers: P. Willis, 9-8-1. Sacks: J. Smith, 2, A. Brooks, 1. Int: T. Brock, 1. FF: None FR: K. Osgood, 1.

GAME 8 - Titans 28, Rams 21 Sunday, Nov. 3, 2013 • 12:00 CST • Edward Jones Dome

Tennessee snapped a three-game losing streak behind Chris Johnson's best offensive output of the season as the Titans beat the Rams and former head coach Jeff Fisher, 28-21. Johnson gashed St. Louis' defense for two scores and 170 total yards behind 23 carries and three receptions, marking his first 100-yard performance since Week 7 of last year. After Jurrell Casey sacked and stripped Rams quarterback Kellen Clemens, setting up a Derrick Morgan fumble recovery at St. Louis' 19-yard line, Chris Johnson ran for the go-ahead touchdown on the next play with 2:54 remaining. Shonn Greene and Jake Locker also added a rushing touchdown apiece, helping the Titans to 198 total yards on the ground. For the Rams, rookie running back Zac Stacy produced two rushing touchdowns and 127 yards on 27 attempts. He also added 51 receiving yards on a team-high six catches.

 Tennessee
 ...
 7
 0
 7
 14
 28

 St. Louis
 ...
 0
 7
 7
 7
 21

TEAM	SCORING PLAY	QTR-REMAIN
Titans	S. Greene 5 yd. run (R. Bironas kick)	1-11:53
Rams	Z. Stacy 3 yd. run (G. Zuerlein kick)	2-9:37
Rams	Z. Stacy 9 yd. run (G. Zuerlein kick)	3-9:09
Titans	C. Johnson 14 yd. run (R. Bironas kick)	3-4:58
Titans	J. Locker 5 yd. run (R. Bironas kick)	4-9:42
Rams	J. Cook 10 yd. pass from K. Clemens (G. Zuerlein kick)	4-6:15
Titans	C. Johnson 19 yd. run (R. Bironas kick)	4-2:54

Missed FG: G. Zuerlein (44WR)

Weather: Indoors

	Titans	Rams
First downs	22	21
3rd-down conversion-att	7-12	5-13
4th-down conversion-att	0-0	0-1
Total yards	363	363
Rushing yards	198	160
Passing yards	165	203
Passes-compInt.	22-13-2	35-20-0
Sacked-yards	4/20	2/7
Punts-avg.	5-45.6	5-48.4
Punt return yards	2-8	3-33
Kickoff return yards	3-85	1-25
Fumbles-lost	1-0	2-2
Penalties-yards	3-30	6-44
Field goals made-att	0-0	0-1
Time of possession	27:09	32:51

RUSHING										
TITANS	Att	Yds	Lg	TD	RAMS	Att	Yds	Lg	TD	
C. Johnson	23	150	24	2	Z. Stacy	27	127	32	2	
S. Greene	9	38	15	1	K. Clemens	1	16	16	0	
J. Locker	3	10	6	1	B. Cunningham	3	11	6	0	
					T. Austin	1	6	6	0	
TOTALS	35	198	24	4	TOTALS	32	160	32	2	

				PAS	SING				
TITANS	Att (	Com	Yd	TD-I	RAMS	Att	Com	Yd	TD-I
J. Locker	22	13	185	0-2	K. Clemens	35	20	210	1-0
TOTALS	22	13	185	0-2	TOTALS	35	20	210	1-0

RECEIVING												
TITANS	Rec	Yds	Lg	TD	RAMS	Rec	Yds	Lg	TD			
K. Wright	3	69	45	0	Z. Stacy	6	51	13	0			
C. Johnson	3	20	10	0	C. Givens	4	55	25	0			
J. Hunter	2	13	8	0	J. Cook	3	36	17	1			
D. Walker	2	13	8	0	L. Kendricks	3	13	11	0			
S. Greene	1	28	28	0	B. Quick	2	30	20	0			
C. Mooney	1	22	22	0	A. Pettis	1	13	13	0			
D. Williams	1	20	20	0	S. Bailey	1	12	12	0			
TOTALS	13	185	45	0	TOTALS	20	210	25	1			

#### INDIVIDUAL DEFENSE

(Titans - Coaching Stats; Opponents - Press Box Stats)

TITANS – Leading Tacklers: C. McCarthy, 14-10-4, B. Pollard, 14-8-6. Sacks: J. Casey, 2. Int: None. FF: J. Casey, 1. FR: C. Sensabaugh, 1, D. Morgan, 1. RAMS – Leading Tacklers: J. Laurinaitis, 9-9-0. Sacks: K. Langford, 2, J. Laurinaitis, 1, W. Hayes, 1. Int: R. McLeod, 1, C. Finnegan, 1. FF: None FR: None

### **2013 TITANS GAME-BY-GAME SUMMARIES**

GAME 9 - Jaguars 29, Titans 27 Sunday, Nov. 10, 2013 • 12:00 CST • LP Field

Despite a 17-point fourth quarter rally, the Titans could not overcome a season-high four turnovers as the team suffered its fifth loss of the season against the previously winless Jaguars. Jacksonville set the tone early, converting Chris Johnson's opening-drive fumble at the Titans' 19-yard line into a six-yard Maurice Jones-Drew rushing touchdown three plays later with 13:29 remaining in the first quarter. In a game the Jaguars never trailed, Tennessee managed just 83 rushing yards as Johnson was held to 30 yards on 12 carries. Ryan Fitzpatrick saw action for the fourth time this season after Jake Locker left the game in the second quarter with a foot injury. Fitzpatrick converted 22 of 33 passes for 264 yards in relief while accounting for all three of Tennessee's touchdowns. After Fitzpatrick cut Jacksonville's lead to 22-20 with a 72-yard touchdown drive late in the fourth quarter, Will Blackmon thwarted all hopes of a comeback on the Titans' next offensive series. On third-and-nine, the cornerback strip-sacked Fitzpatrick and recovered the fumble for a 21-yard touchdown return, giving Jacksonville a two-possession advantage.

 Jacksonville
 10
 3
 7
 9
 29

 Tennessee
 0
 7
 3
 17
 27

TEAM	SCORING PLAY	QTR-REMAIN
Jaguars	M. Jones-Drew 6 yd. run (J. Scobee kick)	1-13:29
Jaguars	J. Scobee 32 yd. Field Goal	1-6:31
Jaguars	J. Scobee 44 yd. Field Goal	2-10:47
Titans	T. Thompson 9 yd. pass from R. Fitzpatrick (R. Bironas kick)	2-0:41
Jaguars	J. Todman 5 yd. run (J. Scobee kick)	3-10:17
Titans	R. Bironas 39 yd. Field Goal	3-5:15
Titans	R. Bironas 37 yd. Field Goal	4-12:50
Jaguars	Penalty on C. Warmack enforced in end zone for a Safety	4-7:44
Titans	R. Fitzpatrick 4 yd. run (R. Bironas kick)	4-4:15
Jaguars	W. Blackmon 21 yd. fumble return (J. Scobee kick)	4-2:32
Titans	D. Walker 14 yd. pass from R. Fitzpatrick (R. Bironas kick)	4-0:40

Missed FG: None

Attendance: 69,143 Time of Game: 3:10 Weather: Sunny, 62° F, wind NE 6 mph

	Jaguars	Titans
First downs	13	19
3rd-down conversion-att	3-12	10-18
4th-down conversion-att	0-0	0-0
Total yards	214	362
Rushing yards	54	83
Passing yards	160	279
Passes-compInt.	23-14-2	42-26-1
Sacked-yards	3/20	1/9
Punts-avg.	7-43.4	5-43.8
Punt return yards	2-6	2-15
Kickoff return yards	4-120	4-81
Fumbles-lost	3-0	5-3
Penalties-yards	4-19	6-45
Field goals made-att	2-2	2-2
Time of possession	29:24	30:36

	RUSHING											
JAGUARS	Att	Yds	Lg	TD	TITANS	Att	Yds	Lg	TD			
M. Jones-Drew	21	41	12	1	C. Johnson	12	30	6	0			
J. Todman	3	11	5	1	S. Greene	9	22	6	0			
D. Robinson	4	3	2	0	J. Locker	3	18	10	0			
C. Henne	2	-1	0	0	R. Fitzpatrick	3	13	8	1			
TOTALS	30	54	12	2	TOTALS	27	83	10	1			

DUCHING

PASSING										
JAGUARS	Att	Com	Yd	TD-I	TITANS	Att	Com	Yd	TD-I	
C. Henne	23	14	180	0-2	R. Fitzpatrick	33	22	264	2-0	
					J. Locker	9	4	24	0-1	
TOTALS	23	14	180	0-2	TOTAL S	42	26	288	2-1	

RECEIVING												
JAGUARS	Rec	Yds	Lg	TD	TITANS	Rec	Yds	Lg	TD			
M. Jones-Drew	4	33	17	0	K. Wright	7	78	26	0			
M. Lewis	3	39	27	0	C. Johnson	5	43	18	0			
C. Shorts	2	42	22	0	D. Walker	4	62	33	1			
M. Brown	2	40	23	0	N. Washington	3	29	15	0			
C. Harbor	1	13	13	0	S. Greene	3	10	7	0			
S. Burton	1	11	11	0	J. Hunter	2	51	40	0			
J. Todman	1	2	2	0	T. Thompson	1	9	9	1			
					C. Stevens	1	6	6	0			
TOTALS	14	180	27	0	TOTALS	26	288	40	2			

#### INDIVIDUAL DEFENSE

(Titans - Coaching Stats; Opponents - Press Box Stats)

TITANS – Leading Tacklers: B. Pollard, 10-5-5. Sacks: J. Casey, 1, D. Morgan, 1, Mi. Martin, 1. Int: A. Verner, 1, C. McCarthy, 1. FF: C. McCarthy, 1. FR: None.

JAGUARS – Leading Tacklers: G. Hayes, 11-9-2. Sacks: W. Blackmon, 1. Int: D. Gratz, 1. FF: G. Hayes, 1, P. Posluszny, 1, W. Blackmon, 1. FR: P. Posluszny, 1, R. Allen, 1, W. Blackmon, 1.

GAME 10 - Colts 30, Titans 27 Thursday, Nov. 14, 2013 • 7:25 CST • LP Field

The Titans could not protect a 17-6 halftime lead as the Colts scored 20 unanswered points en route to defeating the home team, 30-27, on national television. Chris Johnson scored both of his rushing touchdowns on back-to-back drives to open the game, handing the Titans an early 14-0 lead. After rushing for 80 first half yards, Johnson was held to just six yards on four carries in the second half as the Titans' ground attack sputtered to a halt. Ryan Fitzpatrick made his third start of the season in place of Jake Locker, who was placed on injured reserve earlier in the week. Fitzpatrick connected on 22 of 28 passes, including an endzone strike to Delanie Walker late in the fourth quarter to cut the Colts' lead to three with 1:54 remaining. Despite Fitzpatrick's best outing of the year, the Titans could not overcome a costly special teams turnover midway through the third quarter. Kickoff returner Devon Wylie fumbled on the team's 21-yard line in his first appearance of the season, resulting in an Indianapolis recovery. The Colts scored two plays later on an 11-yard Andrew Luck scramble, securing their first lead of the game, and one they would not relinquish. Coby Fleener paced Indy's offense with a game-high 107 yards on eight receptions while running back Donald Brown rushed for two touchdowns and 80 vards on 14 carries.

Indianapolis 0	6	17	7	30
Tennessee 14	3	0	10	27

TEAM	SCORING PLAY	QTR-REMAIN
Titans	C. Johnson 30 yd. run (R. Bironas kick)	1-11:36
Titans	C. Johnson 7 yd. run (R. Bironas kick)	1-4:06
Colts	A. Vinatieri 48 yd. Field Goal	2-11:26
Titans	R. Bironas 25 yd. Field Goal	2-2:32
Colts	A. Vinatieri 30 yd. Field Goal	2-0:00
Colts	D. Brown 6 yd. run (A. Vinatieri kick)	3-8:33
Colts	A. Luck 11 yd. run (A. Vinatieri kick)	3-7:36
Colts	A. Vinatieri 50 yd. Field Goal	3-1:27
Titans	R. Bironas 38 yd. Field Goal	4-11:39
Colts	D. Brown 11 yd. run (A. Vinatieri kick)	4-3:01
Titans	D. Walker 19 yd. pass from R. Fitzpatrick (R. Bironas kick)	4-1:54

Missed FG: None

Attendance: 69,143 Time of Game: 3:01 Weather: 44°F, Clear, Wind SSW 3 mph

	Colts	Titans
First downs	24	20
3rd-down conversion-att	6-13	6-11
4th-down conversion-att	0-0	0-0
Total yards	366	340
Rushing yards	137	122
Passing yards	229	218
Passes-compInt.	36-23-0	28-22-0
Sacked-yards	1/3	2/4
Punts-avg.	3-37.0	3-39.0
Punt return yards	2-15	1-4
Kickoff return yards	4-76	3-63
Fumbles-lost	0-0	1-1
Penalties-yards	5-51	4-34
Field goals made-att	3-3	2-2
Time of possession	32:23	27:37

RUSHING													
COLTS	Att	Yds	Lg	TD	TITANS	Att	Yds	Lg	TD				
D. Brown	14	80	17	2	C. Johnson	17	86	30	2				
A. Luck	9	31	13	1	R. Fitzpatrick	4	26	15	0				
T. Richardson	8	22	7	0	S. Greene	3	10	5	0				
S. Havili	1	4	4	0									
TOTALS	32	137	17	3	TOTALS	24	122	30	2				
				PAS	SING								
	_												

COLTS	Att	Com	Yd	TD-I	TITANS	Att	Com	Yd	TD-I				
A. Luck	36	23	232	0-0	R. Fitzpatrick	28	22	222	1-0				
TOTALS	36	23	232	0-0	TOTALS	28	22	222	1-0				
RECEIVING													
COLTS	Rec	Yds	Lg	TD	TITANS	Rec	Yds	Lg	TD				
C. Fleener	8	107	39	0	D. Walker	10	91	19	1				
T. Hilton	5	44	17	0	K. Wright	9	80	17	0				
T. Richardson	5	31	14	0	N. Washington	2	53	42	0				
D. Brown	1	14	14	0	C. Johnson	1	-2	-2	0				
W. Saunders	1	11	11	0									
D. Heyward-Bey	1	10	10	0									
S. Havili	1	9	9	0									
G. Whalen	1	6	6	0									

#### INDIVIDUAL DEFENSE

232

39

36

(Titans - Coaching Stats; Opponents - Press Box Stats)

**TOTALS** 

22 222 42

TITANS – Leading Tacklers: C. McCarthy, 10-9-1. Sacks: D. Morgan, 1. Int: None. FF: None. FR: None.

COLTS – Leading Tacklers: P. Angerer, 9-8-1. Sacks: E. Walden, 1, C. Redding, 1. Int: None. FF: None. FR: D. Herron, 1.

**TOTALS** 

### **2013 TITANS GAME-BY-GAME SUMMARIES**

GAME 11 - Titans 23, Raiders, 19 Sunday, Nov. 24, 2013 • 1:05 PST • O.Co Coliseum

After a disappointing loss to the division-leading Colts the previous Thursday, Tennesseee edged Oakland on the road, earning its first win at O.Co Coliseum since Dec. 22, 2001 and just the second victory at the venue in franchise history. Despite trailing 19-16 midway through the fourth quarter, the Titans engineered their second come-from-behind victory of the season, thanks to a clock-chewing 80-yard touchdown drive on the team's final offensive series. Ryan Fitzpatrick found Kendall Wright for the game-winner on a 10-yard endzone reception, giving Tennessee a 23-19 advantage with 10 seconds remaining. During the 14-play drive, Fitzpatrick completed eight of 10 passes, including two critical strikes to Justin Hunter on third down. Overall, the veteran quarterback connected on 30 of 42 attempts for 320 yards and two touchdowns. Hunter and Wright each posted 100-yard performances, accounting for 212 receiving yards and both of Tennessee's touchdowns. With the win, the Titans kept their playoff hopes alive as they improved to 5-6 on the season.

 Tennessee
 3
 3
 7
 10
 23

 Oakland
 3
 6
 3
 7
 19

TEAM	SCORING PLAY	QTR-REMAIN
Raiders	S. Janikowski 52 yd. Field Goal	1-10:55
Titans	R. Bironas 33 yd. Field Goal	1-3:38
Titans	R. Bironas 22 yd. Field Goal	2-11:55
Raiders	S. Janikowski 48 yd. Field Goal	2-6:25
Raiders	S. Janikowski 24 yd. Field Goal	2-0:48
Titans	J. Hunter 54 yd. pass from R. Fitzpatrick (R. Bironas kick)	3-12:52
Raiders	S. Janikowski 42 yd. Field Goal	3-1:41
Titans	R. Bironas 23 yd. Field Goal	4-8:52
Raiders	M. Reece 27 yd. pass from M. McGloin (S. Janikowski kick)	4-6:10
Titans	K. Wright 10 yd. pass from R. Fitzpatrick (R. Bironas kick)	4-0:10

Missed FG: S. Janikowski (32WL, 48WL) Attendance: 46,001 Time of Game: 3:10 Weather: Sunny, 58° F, wind West 5 mph

N. Washington

C. Johnson

C. Mooney

C. Stevens

TOTALS

T. Thompson

	Titono	Daidera
	Titans	Raiders
First downs	22	19
3rd-down conversion-att	10-18	3-10
4th-down conversion-att	0-0	0-0
Total yards	426	353
Rushing yards	114	93
Passing yards	312	260
Passes-compInt.	42-30-0	32-19-1
Sacked-yards	2/8	0/0
Punts-avg.	5-32.6	2-47.5
Punt return yards	1-0	2-18
Kickoff return yards	2-31	5-108
Fumbles-lost	3-0	2-1
Penalties-yards	10-100	4-50
Field goals made-att	3-3	4-6
Time of possession	35:48	24:12

	RUSHING											
TITANS	Att	Yds	Lg	TD	RAIDERS	Att	Yds	Lg	TD			
C. Johnson	20	73	12	0	R. Jennings	16	73	15	0			
R. Fitzpatrick	5	26	10	0	M. Reece	5	14	5	0			
S. Greene	4	15	6	0	M. McGloin	2	6	7	0			
TOTALS	29	114	12	0	TOTALS	23	93	15	0			
					SING							
TITANS	Att	Com	Yd	TD-I	RAIDERS	Att	Com	Yd	TD-I			
R. Fitzpatrick	42	30	320	2-0	M. McGloin	32	19	260	1-1			
TOTALS	42	30	320	2-0	TOTALS	32	19	260	1-1			
				RECE	IVING							
TITANS	Rec	Yds	Lg	TD	RAIDERS	Rec	Yds	Lg	TD			
J. Hunter	6	109	54	1	R. Streater	5	93	23	0			
K. Wright	6	103	31	1	R. Jennings	4	49	21	0			
D. Walker	5	46	14	0	M. Reece	4	44	27	1			

#### INDIVIDUAL DEFENSE

0

0

0

0

A. Holmes

J. Olawale

M. Rivera

J. Mastrud

**TOTALS** 

2 32 16

2 27 25

10 10 0

260 27

5 0

45

8

320

2

2 4

16

4 0

(Titans - Coaching Stats; Opponents - Press Box Stats)

TITANS – Leading Tacklers: Z. Brown, 11-8-3. Sacks: None. Int: Z. Brown, 1. FF: B. Wreh-Wilson, 1. FR: J. Casey, 1.

RAIDERS – Leading Tacklers: Ke. Burnett, 11-4-7. Sacks: N. Roach, 1.5, Ke. Burnett, 0.5. Int: None. FF: N. Roach, 1. FR: None.

GAME 12 - Colts 22, Titans 14 Sunday, Dec. 1, 2013 • 1:00 EST • Lucas Oil Stadium

The Titans failed to pick up their first division win of the season, falling to the Colts in a game marred by costly turnovers and missed opportunities. Despite sacking Andrew Luck five times and holding the Colts to field goals throughout the first three-and-a-half quarters, the Titans' defense relented in the final minutes, giving up a 92-yard touchdown drive with 1:56 left in the fourth quarter which pushed Indianapolis' lead to 22-14. Ryan Fitzpatrick had an opportunity to tie the game on the next series but instead threw a game-ending interception, effectively sealing the Titans' fate. One outing removed from his best performance of the season, Fitzpatrick threw three interceptions in the loss, including a costly one that set up a 37-yard Adam Vinatieri field goal as time expired in the first half. Although the Titans outgained Indianapolis 347-264 in total yards and dominated the time of possession, they were unable to capitalize on Andrew Luck's first quarter interception and turned the ball over three times in Indy territory.

 Tennessee
 0
 7
 7
 0
 14

 Indianapolis
 6
 6
 3
 7
 22

TEAM	SCORING PLAY	QTR-REMAIN
Colts	A. Vinatieri 47 yd. Field Goal	1-6:09
Colts	A. Vinatieri 48 yd. Field Goal	1-2:33
Titans	R. Fitzpatrick 1 yd. run (R. Bironas kick)	2-13:13
Colts	A. Vinatieri 45 yd. Field Goal	2-10:26
Colts	A. Vinatieri 37 yd. Field Goal	2-0:00
Titans	C. Johnson 1 yd. pass from R. Fitzpatrick (R. Bironas kick)	3-7:29
Colts	A. Vinatieri 49 yd. Field Goal	3-2:33
Colts	D. Brown 4 yd. run (A. Vinatieri kick)	4-1:56

Missed FG: None

Attendance: 65,502 Time of Game: 3:09

Weather: Indoors

	Titans	Colts
First downs	24	18
3rd-down conversion-att	6-15	3-14
4th-down conversion-att	1-1	1-1
Total yards	347	264
Rushing yards	162	104
Passing yards	185	160
Passes-compInt.	37-21-3	32-17-1
Sacked-yards	1/16	5/40
Punts-avg.	6-37.0	5-45.4
Punt return yards	2-43	3-29
Kickoff return yards	3-78	2-45
Fumbles-lost	1-1	3-0
Penalties-yards	6-74	7-50
Field goals made-att	0-0	5-5
Time of possession	33:55	26:05

Ų												
	RUSHING											
	TITANS	Att	Yds	Lg	TD	COLTS	Att	Yds	Lg	TD		
	C. Johnson	18	69	9	0	D. Brown	14	54	14	1		
	R. Fitzpatrick	8	54	16	1	A. Luck	5	42	24	0		
	S. Greene	10	39	8	0	T. Richardson	5	19	11	0		
						D. Heyward-Bey	1	-11	-11	0		
	TOTALS	36	162	16	1	TOTALS	25	104	24	1		
	PASSING											
Į	TITANS	Att	Com	Yd	TD-I	COLTS	Att	Com	Yd	TD-I		
	R. Fitzpatrick	37	21	201	1-3	A. Luck	32	17	200	0-1		
	TOTALS	37	21	201	1-3	TOTALS	32	17	200	0-1		

TITANS	Rec	Yds	Lg	TD	COLTS	Rec	Yds	Lg	TD
K. Wright	6	77	35	0	T. Hilton	5	46	20	0
C. Johnson	6	32	11	1	C. Fleener	3	50	21	0
N. Washington	5	81	31	0	L. Brazill	3	42	17	0
J. Hunter	1	9	9	0	S. Havili	3	29	19	0
D. Walker	1	5	5	0	D. Brown	2	10	7	0
S. Greene	1	1	1	0	D. Heyward-Bey	1	23	23	0
C. Mooney	1	-4	-4	0					
TOTALS	21	201	35	1	TOTALS	17	200	23	0

RECEIVING

#### INDIVIDUAL DEFENSE

(Titans - Coaching Stats; Opponents - Press Box Stats)

TITANS – Leading Tacklers: Z. Brown, 9-8-1. Sacks: J. Casey, 2, Z. Brown, 1, K. Klug, 1, K. Wimbley, 1. Int: B. Pollard, 1. FF: K. Klug, D. Morgan, 1. FR: None. COLTS – Leading Tacklers: J. Freeman, 9-5-4. Sacks: R. Mathis, 1. Int: C. Vaughn, 2,

J. Freeman, 1. **FF**: R. Mathis, 1. **FR**: J. Freeman, 1.

0

0

1

#### 2013 TITANS GAME-BY-GAME SUMMARIES

GAME 13 - Broncos 51, Titans 28 Sunday, Dec. 8, 2013 • 2:05 MST • Sports Authority Field at Mile High

After Justin Hunter's 41-yard touchdown grab made it a one possession game heading into the fourth quarter, Denver rattled off 17 unanswered points, running away with a 51-28 victory on its home field. Tennessee's offense struck early as Shonn Greene and Chris Johnson both scored on back-to-back first quarter possessions, giving the Titans an early 14-7 advantage. Tennessee led by as many as 11 points in the first half, but Matt Prater's NFL record-breaking 64-yard field goal pulled the Broncos to within one point as time expired in the second quarter. The Titans' defense struggled after halftime, allowing Denver to score on each of its five possessions, including four touchdowns and a field goal. During that span, Peyton Manning amassed178 passing yards and two touchdowns. He finished with a game-high 397 yards and four touchdowns while completing 39 of 59 attempts as Denver racked up 551 yards of total offense. For the Titans, Greene and Johnson accounted for three rushing touchdowns while Justin Hunter put together his second 100-yard performance of the season.

 Tennessee
 14
 7
 7
 0
 28

 Denver
 10
 10
 14
 17
 51

TEAM	SCORING PLAY	QTR-REMAIN
Titans	S. Greene 1 yd. run (R. Bironas kick)	1-12:37
Broncos	W. Welker 1 yd. pass from P. Manning (M. Prater kick)	1-7:28
Titans	C. Johnson 3 yd. run (R. Bironas kick)	1-7:01
Broncos	M. Prater 25 yd. Field Goal	1-0:25
Titans	S. Greene 28 yd. run (R. Bironas kick)	2-6:58
Broncos	J. Thomas 8 yd. pass from P. Manning (M. Prater kick)	2-1:50
Broncos	M. Prater 64 yd. Field Goal	2-0:00
Broncos	D. Thomas 4 yd. pass from P. Manning (M. Prater kick)	3-11:52
Broncos	K. Moreno 1 yd. run (M. Prater kick)	3-7:34
Titans	J. Hunter 41 yd. pass from R. Fitzpatrick (R. Bironas kick)	3-4:50
Broncos	M. Prater 19 yd. Field Goal	4-13:15
Broncos	E. Decker 20 yd. pass from P. Manning (M. Prater kick)	4-9:12
Broncos	M. Ball 5 yd. run (M. Prater kick)	4-3:07

Missed FG: None

Attendance: 76,554 Time of Game: 3:17

Weather: Mostly Sunny and Cold 18° F, wind NE 5 mph

	Titans	Broncos
First downs	15	39
3rd-down conversion-att	2-9	5-13
4th-down conversion-att	2-3	3-3
Total yards	254	551
Rushing yards	96	154
Passing yards	158	397
Passes-compInt.	24-13-1	59-39-0
Sacked-yards	2/14	0/0
Punts-avg.	4-50.3	2-32.5
Punt return yards	0-0	4-27
Kickoff return yards	5-209	5-126
Fumbles-lost	1-1	0-0
Penalties-yards	8-66	7-60
Field goals made-att	0-0	3-3
Time of possession	20:40	39:20

				RUS	HING				
TITANS	Att	Yds	Lg	TD	BRONCOS	Att	Yds	Lg	TD
C. Johnson	12	46	18	1	K. Moreno	14	78	25	1
S. Greene	9	46	28	2	M. Ball	15	77	15	1
R. Fitzpatrick	1	4	4	0	P. Manning	3	-1	0	0
TOTALS	22	96	28	3	TOTALS	32	154	25	2

				PAS	SING				
TITANS	Att	Com	Yd	TD-I	BRONCOS	Att	Com	Yd	TD-I
R. Fitzpatrick	24	13	172	1-1	P. Manning	59	39	397	4-0
TOTALS	24	13	172	1-1	TOTALS	59	39	397	4-0

				RECE	IVING				
TITANS	Rec	Yds	Lg	TD	BRONCOS	Rec	Yds	Lg	TD
J. Hunter	4	114	57	1	E. Decker	8	117	24	1
N. Washington	2	24	16	0	D. Thomas	7	88	38	1
K. Wright	2	17	13	0	K. Moreno	6	31	13	0
C. Johnson	2	9	23	0	W. Welker	5	61	30	1
V. Shiancoe	2	2	3	0	J. Thomas	5	35	12	1
M. Preston	1	6	6	0	J. Tamme	4	47	15	0
					M. Ball	3	10	11	0
					J. Dreessen	1	8	8	0
TOTALS	13	172	57	1	TOTALS	39	397	38	4

#### INDIVIDUAL DEFENSE

(Titans - Coaching Stats; Opponents - Press Box Stats)

TITANS – Leading Tacklers: M. Fokou, 14-9-5. Sacks: None. Int: None. FF: None. FR: None

BRONCOS – Leading Tacklers: D. Trevathan, 6-4-2. Sacks: V. Miller, 1, M. Jackson, 1. Int: T. Knighton, 1. FF: V. Miller, 1. FR: M. Adams, 1.

GAME 14 - Cardinals 37, Titans 34 (OT) Sunday, Dec. 15, 2013 • 3:25 CST • LP Field

Despite storming back from a 17-point fourth quarter deficit, the Titans' rally fell short in overtime as Jay Feely connected on the game-winning 41-yard field goal to push Arizona past Tennessee, 37-34. Trailing 34-17 with 3:12 remaining, Michael Preston kickstarted the Titans' comeback with his first touchdown of the game, a 10-yard strike from Ryan Fitzpatrick. After Rob Bironas' 24-yard field goal made it a one possession game with 52 seconds remaining, Daimion Stafford successfully recovered an onside kick attempt, giving the Titans the ball at their own 46-yard line. Five plays later, Fitzpatrick sent the game to overtime after finding Preston in the endzone for the second time that quarter. The tying eight-yard touchdown with 10 seconds left in regulation marked Fitzpatrick's fourth on the day as he finished 36 of 58 with 402 yards and two interceptions. Kendall Wright turned in his best performance of the season, setting career highs in receptions and yards. He also caught two key passes on the Titans' final drive in regulation to set up Preston's game-tying touchdown.

 Arizona
 ...
 ...
 7
 3
 10
 14
 3
 37

 Tennessee
 ...
 ...
 10
 0
 7
 17
 0
 34

TEAM	SCORING PLAY	QTR-REMAIN
Titans	R. Bironas 45 yd. Field Goal	1-9:34
Cardinals	R. Mendenhall 1 yd. run (J. Feely kick)	1-4:30
Titans	C. Johnson 25 yd. pass from R. Fitzpatrick (R. Bironas kick)	1-0:00
Cardinals	J. Feely 25 yd. Field Goal	2-7:21
Cardinals	J. Feely 47 yd. Field Goal	3-13:32
Titans	D. Walker 1 yd. pass from R. Fitzpatrick (R. Bironas kick)	3-6:16
Cardinals	J. Ballard 6 yd. pass from C. Palmer (J. Feely kick)	3-2:14
Cardinals	R. Mendenhall 1 yd. run (J. Feely kick)	4-6:50
Cardinals	A. Cason 20 yd. interception return (J. Feely kick)	4-6:13
Titans	M. Preston 10 yd. pass from R. Fitzpatrick (R. Bironas kick)	4-3:12
Titans	R. Bironas 24 yd. Field Goal	4-0:47
Titans	M. Preston 8 yd. pass from R. Fitzpatrick (R. Bironas kick)	4-0:10
Cardinals	J. Feely 41 yd. Field Goal	5-10:18

Missed FG: R. Bironas (50SH)

Attendance: 69,143 Time of Game: 3:14 Weather: Cloudy, 37°F, win NNE 4 mph

	Cardinals	Titans
First downs	24	32
3rd-down conversion-att	6-12	7-14
4th-down conversion-att	0-0	0-0
Total yards	360	460
Rushing yards	145	66
Passing yards	215	394
Passes-compInt.	30-20-0	58-36-2
Sacked-yards	2/16	3/8
Punts-avg.	4-53.0	3-48.3
Punt return yards	0-0	2-18
Kickoff return yards	3-72	7-140
Fumbles-lost	1-0	3-1
Penalties-yards	9-69	3-16
Field goals made-att	3-3	2-3
Time of possession	30:58	33:44

				RUS	HING				
CARDINALS	Att	Yds	Lg	TD	TITANS	Att	Yds	Lg	TD
A. Ellington	10	71	22	0	C. Johnson	13	40	15	0
R. Mendenhall	21	69	15	2	R. Fitzpatrick	3	22	17	0
S. Taylor	3	6	3	0	S. Greene	3	4	6	0
C. Palmer	2	-1	0	0					
TOTALS	36	145	22	2	TOTALS	19	66	17	0
				PAS	SING				

				PAS	SING				
CARDINALS	Att	Com	Yd	TD-I	TITANS	Att	Com	Yd	TD-I
C. Palmer	30	20	231	1-0	R. Fitzpatrick	58	36	402	4-2
TOTALS	30	20	231	1-0	TOTALS	58	36	402	4-2
				RECE	IVING				
CARDINALS	Rec	Yds	Lg	TD	TITANS	Rec	Yds	Lg	TD
L. Fitzgerald	6	49	18	0	K. Wright	12	150	26	0
A. Ellington	4	87	38	0	D. Walker	8	53	22	1
J. Ballard	3	13	7	1	N. Washington	7	92	33	0
M. Floyd	2	33	20	0	C. Johnson	3	51	25	1
A. Roberts	2	15	12	0	K. Britt	3	29	13	0
B. Golden	1	16	16	0	M. Preston	3	27	10	2
R. Mendenhall	1	9	9	0					

#### INDIVIDUAL DEFENSE

**TOTALS** 

36 402

(Titans - Coaching Stats; Opponents - Press Box Stats)

9

20 231

9

38

TITANS – Leading Tacklers: B. Pollard, 10-7-3, J. Casey, 10-6-4. Sacks: J. Casey, 1.5, B. Pollard, 0.5. Int: None. FF: None. FR: None.

CARDINALS – Leading Tacklers: D. Washington, 9-8-1. Sacks: M. Shaughnessy, 1, M. Benard, 1, K. Dansby, 0.5, J. Abraham, 0.5. Int: A. Cason, 2. FF: M. Benard, 1. FR: None.

J. Dray

TOTALS

### 2013 TITANS GAME-BY-GAME SUMMARIES

GAME 15 - Titans, 20 Jaguars 16 Sunday, Dec. 22, 2013• 1:00 EST • EverBank Field

The Titans picked up their first division win of the season as they snapped a three-game skid, defeating the Jaguars 20-16 on the road. After falling into a 10-point hole midway through the third quarter, Tennessee scored on consecutive offensive possessions, erasing the two-possession deficit. Shonn Greene fueled the rally with a one-yard touchdown run, followed by Nate Washington's go-ahead grab, a 30-yard strike from Ryan Fitzpatrick with 14:25 remaining in the game. Tennessee's defense also came up big in the fourth quarter as Ropati Pitoitua stuffed Maurice Jones-Drew for a one-yard loss on a crucial fourth-and-one in Tennessee territory, and George Wilson intercepted Chad Henne on Jackonsville's final drive. Overall, Tennessee's running back tandem of Greene and Chris Johnson combined for 113 second half yards, including 58 on the team's first touchdown drive. Nate Washington added a game-high six receptions for 117 yards, churning out his third 100-yard outing of the season.

 Tennessee
 ...
 3
 7
 7
 20

 Jacksonville
 ...
 7
 6
 3
 0
 16

TEAM	SCORING PLAY	QTR-REMAIN
Titans	R. Bironas 45 yd. Field Goal	1-9:05
Jaguars	M. Lewis 4 yd. pass from C. Henne (J. Scobee kick)	1-4:45
Titans	R. Bironas 52 yd. Field Goal	2-1:55
Jaguars	M. Brown 7 yd. pass from C. Henne (kick blocked)	2-0:43
Jaguars	J. Scobee 36 yd. Field Goal	3-9:22
Titans	S. Greene 1 yd. run (R. Bironas kick)	3-4:01
Titans	N. Washington 30 yd. pass from R. Fitzpatrick (R. Bironas kick	) 4-14:25

Missed FG: None

Attendance: 60,559 Time of Game: 2:51

Weather: 79°F, Wind SW 13 mph

	Titans	Jaguars
First downs	22	15
3rd-down conversion-att	3-13	3-11
4th-down conversion-att	3-4	1-3
Total yards	346	289
Rushing yards	182	63
Passing yards	164	226
Passes-compInt.	26-17-1	34-24-1
Sacked-yards	3/17	2/11
Punts-avg.	3-46.7	4-45.5
Punt return yards	11	1-4
Kickoff return yards	0-0	1-43
Fumbles-lost	0-0	0-0
Penalties-yards	1-4	4-15
Field goals made-att	2-2	1-1
Time of possession	35:39	24:21

	DIIGHING												
RUSHING													
TITANS	Att	Yds	Lg	TD	JAGUARS	Att	Yds	Lg	TD				
S. Greene	19	91	29	1	M. Jones-Drew	13	45	11	0				
C. Johnson	22	90	12	0	D. Robinson	1	11	11	0				
R. Fitzpatrick	3	1	3	0	J. Todman	6	6	5	0				
					C. Henne	1	1	1	0				
TOTALS	44	182	29	1	TOTALS	21	63	11	0				
				PAS	SING								
TITANO	A 44	Cam	٧d	TDI	IACHARS	A 44	Com	٧٧	TDI				

1 400110											
TITANS	Att	Com	Yd	TD-I	JAGUARS	Att	Com	Yd	TD-I		
R. Fitzpatrick	26	17	181	1-1	C. Henne	34	24	237	2-1		
TOTALS	26	17	181	1-1	TOTALS	34	24	237	2-1		

RECEIVING													
TITANS	Rec	Yds	Lg	TD	JAGUARS	Rec	Yds	Lg	TD				
N. Washington	6	117	30	1	M. Brown	5	71	24	1				
D. Walker	4	35	11	0	M. Lewis	4	50	30	1				
K. Wright	4	22	14	0	K. Taylor	4	45	17	0				
J. Battle	1	4	4	0	M. Jones-Drew	4	24	10	0				
C. Johnson	1	3	3	0	A.Sanders	4	20	8	0				
S. Greene	1	0	0	0	L. Thomas	1	13	13	0				
					B. Meester	1	9	9	0				
					J. Todman	1	5	5	0				
TOTALS	17	181	30	1	TOTALS	24	237	30	2				

#### INDIVIDUAL DEFENSE

(Titans - Coaching Stats; Opponents - Press Box Stats)

TITANS – Leading Tacklers: D. Morgan, 9-5-4, M. Fokou, 9-5-4. Sacks: D. Morgan, 1, K. Wimbley, 1. Int: G. Wilson, 1. FF: None. FR: None.

JAGUARS – Leading Tacklers: P. Posluszny, 13-10-3. Sacks: A. Branch, 1, J. Babin, 1, P. Posluszny, 0.5, A. Jones, 0.5 Int: A. Ball, 1. FF: None. FR: None.

GAME 16 - Titans 16, Texans 10 Sunday, Dec. 29, 2013 • 12:00 CST • LP Field

The Titans avenged a Sept. 15 overtime loss by topping the Texans 16-10 in the team's regular season finale. Chris Johnson scored Tennessee's lone touchdown, while Rob Bironas connected on all three field goal attempts, including a 55-yarder as time expired before the half. Houston jumped to an early 7-0 lead, driving 63 yards on nine plays on the opening possession, culminating in a three-yard touchdown run by Jonathan Grimes. Tennessee responded by rattling off 16 consecutive points, including Johnson's go-ahead 11-yard touchdown run with 5:39 remaining in the third quarter. Akeem Ayers set up the scoring drive with his first interception of the season, giving the Titans the ball back at Houston's 35-yard line. Tennessee would extend its lead in the fourth quarter with Bironas' third field goal of the afternoon, giving the home team a nine-point advantage, its largest of the day. Although the Texans would make it a one-possession game with just under three minutes to play, Michael Griffin intercepted Matt Schaub on Houston's final offensive series, securing the Titans' seventh victory of the year. Chris Johnson paced Tennessee's ground attack with 127 yards on 27 attempts, his second 100-yard outing of the season. Defensively, the Titans held Houston to 288 total yards while forcing four turnovers.

 Houston
 7
 0
 0
 3
 10

 Tennessee
 0
 6
 7
 3
 16

TEAM	SCORING PLAY	QTR-REMAIN
Texans	J. Grimes 3 yd. run (R. Bullock kick)	1-9:37
Titans	R. Bironas 42 yd. Field Goal	2-9:45
Titans	R. Bironas 55 yd. Field Goal	2-0:00
Titans	C. Johnson 11 yd. run (R. Bironas kick)	3-5:39
Titans	R. Bironas 37 yd. Field Goal	4-10:44
Texans	R. Bullock 19 yd. Field Goal	4-2:53

Missed FG: None

Attendance: 69,143 Time of Game: 2:42 Weather: 53°F, Sunny, Wind W 4 mph

	Texans	Titans
First downs	19	17
3rd-down conversion-att	4-10	4-14
4th-down conversion-att	0-0	0-0
Total yards	288	311
Rushing yards	65	151
Passing yards	223	160
Passes-compInt.	34-22-2	24-15-1
Sacked-yards	1/6	1/6
Punts-avg.	5-45.8	6-42.2
Punt return yards	0-0	1-18
Kickoff return yards	3-83	2-54
Fumbles-lost	2-2	2-0
Penalties-yards	5-55	7-76
Field goals made-att	1-1	3-3
Time of possession	27:45	32:15

RUSHING											
TEXANS	Att	Yds	Lg	TD	TITANS	Att	Yds	Lg	TD		
J. Grimes	16	50	12	1	C. Johnson	27	127	23	1		
R. Graham	4	8	4	0	J. Battle	1	16	16	0		
M. Schaub	2	7	7	0	S. Greene	6	10	4	0		
					R. Fitzpatrick	2	-2	-1	0		
TOTALS	22	65	12	1	TOTALS	36	151	23	1		

DUGUNA

PASSING													
TEXANS	Att	Com	Yd	TD-I	TITANS	Att	Att Com Yd						
M. Schaub	34	22	229	0-2	R. Fitzpatrick	24	15	166	0-1				
TOTALS	34	22	229	0-2	TOTALS	24	15	166	0-1				
RECEIVING													
TEMANO													
TEXANS	Rec	Yds	Lg	TD	TITANS	Rec	Yds	Lg	TD				
J. Grimes	<b>Rec</b> 6	76	<u>Lg</u> 31		K. Wright	<b>Rec</b> 5	<b>Yds</b> 50	<u>Lg</u> 34	<u>TD</u> 0				
J. Grimes	6	76	31	0	K. Wright	5	50	34	0				
J. Grimes A. Johnson	6	76 49	31 13	0	K. Wright D. Walker	5 3	50 29	34 11	0				
J. Grimes A. Johnson D. Hopkins	6 6 4	76 49 35	31 13 19	0 0 0	K. Wright D. Walker C. Johnson	5 3 3	50 29 14	34 11 11	0 0 0				

#### INDIVIDUAL DEFENSE

**TOTALS** 

15 166

34

0

0

0

229

22

(Titans - Coaching Stats; Opponents - Press Box Stats)

TITANS – Leading Tacklers: M. Fokou, 9-8-1, Z. Brown, 9-6-3. Sacks: D. Morgan, 1. Int: A. Ayers, 1, M. Griffin, 1. FF: A. Ayers, 1. FR: Z. Brown 1, S. Hill, 1.

TEXANS – Leading Tacklers: D. Swearinger, 10-7-3. Sacks: J. Watt, 1. Int: B. McCain, 1. FF: D. Swearinger, 1, J. Watt, 1. FR: None.

K Martin

**TOTALS** 



# **RECORDS**

Tennessee Titans 2014 Media Guide Records

#### **ALL-PRO AND PRO BOWL LEADERS**

#### Most Associated Press All-Pro Seasons

Bruce Matthews, 7 Tony Banfield, 3 Charlie Hennigan, 3 Al Jamison, 3 Bob Talamini, 3 George Webster, 3 Robert Brazile, 2 Miller Farr, 2 Don Floyd, 2 Leon Gray, 2 Mike Munchak, 2

#### **Most Pro Bowl Seasons**

(AFL All-Star Game 1962-70; AFC-NFC Pro Bowl 1971-present)

Bruce Matthews, 14 Mike Munchak, 9 Elvin Bethea, 8 Robert Brazile, 7 Warren Moon, 6 Bob Talamini, 6 Earl Campbell, 5 Ray Childress, 5 Charlie Hennigan, 5 Ken Houston, 5 Blaine Bishop, 4 Curley Culp, 4 Eddie George, 4 Tony Banfield, 3 George Blanda, 3 Miller Farr, 3 Fred Glick, 3 Ed Husmann, 3 Haywood Jeffires, 3 Chris Johnson, 3 Jevon Kearse, 3 Steve McNair. 3 Jim Norton, 3 Bob Schmidt, 3 George Webster, 3 Frank Wycheck, 3

#### Most Consecutive Pro Bowl Seasons

(AFL All-Star Game 1962-70; AFC-NFC Pro Bowl 1971-present)

Bruce Matthews, 14 Robert Brazile, 7 Mike Munchak, 7 Warren Moon, 6 Bob Talamini, 6 Charlie Hennigan, 5 Earl Campbell, 4 Ray Childress, 4 Curley Culp, 4 Eddie George, 4 Tony Banfield, 3 Blaine Bishop, 3 George Blanda, 3 Miller Farr, 3 Fred Glick, 3 Ed Husmann, 3 Haywood Jeffires, 3 Chris Johnson, 3 Jevon Kearse, 3 Bob Schmidt, 3 George Webster, 3 Frank Wycheck, 3

### **ALL-TIME LEAGUE SEASON LEADERS**

#### **Rushing Yards**

2009: Chris Johnson, 358-2,006

1980: Earl Campbell, 373-1,934 1979: Earl Campbell, 368-1,697 1978: Earl Campbell\*, 302-1,450 1961: Billy Cannon, 200-948

#### Passing Touchdowns

1990: Warren Moon, 33 1961: George Blanda, 36

#### Passer Rating

2003: Steve McNair, 100.4

#### Receptions

1991: Haywood Jeffires, 100 1964: Charlie Hennigan, 101

#### **Receiving Yards**

1975: Ken Burrough, 1,063 1964: Charlie Hennigan, 1,546 1961: Charlie Hennigan, 1,746

#### **Touchdowns**

1979: Earl Campbell, 19 (19r) 1961: Bill Groman, 18 (1r, 17p)

#### **Interceptions**

1979: Mike Reinfeldt, 12 1967: Miller Farr, 10 1965: W.K. Hicks, 9 1963: Fred Glick, 12

#### **Punting**

1998: Craig Hentrich, 47.2 1993: Greg Montgomery, 45.6 1992: Greg Montgomery, 46.9

#### **Punt Returns**

2006: Pacman Jones, 12.9 1977: Billy Johnson, 15.4 1975: Billy Johnson, 15.3 1964: Bobby Jancik, 18.3

#### Kickoff Returns

1967: Zeke Moore\*, 28.9 1963: Bobby Jancik, 29.3 1962: Bobby Jancik\*, 30.3 1960: Ken Hall, 31.3

\* Rookie

Tennessee Titans 2014 Media Guide Records

# **ALL-TIME TEAM LEADERS BY CATEGORY**

CAR	EER RU	SHING	3 YARD	S			SEASON RUSHING YARDS							
Player	Years	Att	Yds	Avg	Lg	TD	Player		Year	Att	Yds	Avg	Lg	TD
Eddie George	1996-03	2,733	10,009	3.7	76	64	1. Chris Joh	nson	2009	358	2,006	5.6	91t	14
<ol><li>Earl Campbell</li></ol>	1978-84	1,979	8,574	4.3	81t	73	<ol><li>Earl Cam</li></ol>	pbell	1980	373	1,934	5.2	55t	13
<ol><li>Chris Johnson</li></ol>	2008-13	1,742	7,965	4.6	94t	50	<ol><li>Earl Cam</li></ol>	•	1979	368	1,697	4.6	61t	19
4. Lorenzo White	1988-94	1,000	4,079	4.1	44	29	4. Eddie Ge	•	2000	403	1,509	3.7	35t	14
5. Hoyle Granger	1966-70,72	773	3,514	4.5	69t	18	5. Earl Cam		1978	302	1,450	4.8	81t	13
6. Steve McNair (QB)		614	3,439	5.6	71t	36	6. Eddie Ge		1997	357	1,399	3.9	30	6
7. Mike Rozier	1985-90	910	3,426	3.8	41	27	7. Earl Cam	•	1981	361	1,376	3.8	43	10
<ol> <li>Charles Tolar</li> <li>Ronnie Coleman</li> </ol>	1960-66 1974-81	907 700	3,277 2,769	3.6 4.0	40 46t	21 16	<ol> <li>Eddie Ge</li> <li>Chris Joh</li> </ol>	0	<i>1996</i> 2010	335 316	<i>1,368</i> 1,364	<i>4.1</i> 4.3	<i>76</i> 76t	8 11
10. Chris Brown	2003-07	643	2,769	4.0	52	16	10. Eddie Ge		1999	320	1,304	4.3	40	9
11. LenDale White	2005-07	628	2,737	3.7	80t	24	11. Earl Cam	•	1983	322	1,304	4.0	42	12
12. Allen Pinkett	1986-91	561	2,349	4.1	60	21	12. Eddie Ge		1998	348	1,294	3.7	37t	5
13. Gary Brown	1991-95	477	2,115	4.4	39t	12	13. Chris Joh	•	2012	276	1,243	4.5	94t	6
14. Fred Willis	1972-76	603	2,114	3.5	44	11	14. Chris Joh		2008	251	1,228	4.9	66t	9
15. Billy Cannon	1960-63	512	2,111	4.1	64	14	15. Lorenzo V		1992	265	1,226	4.6	44	7
16. Rodney Thomas	1995-00	495	1,847	3.7	74t	12	16. Travis He		2006	270	1,211	4.5	70t	7
17. Rob Carpenter	1977-81	433	1,788	4.1	77	12	17. Hoyle Gra	•	1967	236	1,194	5.1	67	6
18. Larry Moriarty	1983-86	415	1,624	3.9	80	13	18. Eddie Ge	-	2002	343	1,165	3.4	35	12
19. Travis Henry	2005-06	358	1,546	4.3	70t	7	19. LenDale \	•	2007	303	1,110	3.7	28	7
20. Warren Moon	1984-93	439	1,541	3.5	35	21	20. Chris Joh	nson	2013	279	1,077	3.9	30t	6
CAREER PASSING YARDS														
CAREER PASSING YARDS  Player Years Att Cmp Pct Yds Y/A TD Int Lg Sk Lst Rate														te
Warren Moon	1984-93	4,546	2,632	5	7.9	33,68	5 7.41	196	166		315	2,403	80.	.4
<ol><li>Steve McNair</li></ol>	1995-05	3,871	2,305	5	9.5	27,14	1 7.01	156	103	83t	229	1,398	83.	.3
<ol><li>George Blanda</li></ol>	1960-66	2,784	1,347	4	8.4	19,14	9 6.88	165	189	95	-	-	62.	.5
<ol><li>Dan Pastorini</li></ol>	1971-79	2,768	1,426	5	1.5	16,86	4 6.09	96	139		222	1,977	61.	
<ol><li>Vince Young</li></ol>	2006-10	1,190	689	5	7.9	8,09		42	42		75	415	75.	
<ol><li>Kerry Collins</li></ol>	2006-10	1,081	613		6.7	6,80		33	29		36	253	74.	
<ol><li>Ken Stabler</li></ol>	1980-81	742	458		1.7	5,19		27	46		56	518	69.	
8. Pete Beathard	1967-69	822	379		6.1	5,12		26	51		-	-	51.	
9. Matt Hasselbeck	2011-12	739	457		1.8	4,93		25	19		33	256	82.	
10. Chris Chandler	1995-96	676	409		0.5	4,55		33	21		46	326	83.	
11. Cody Carlson	1988-94	659 <b>563</b>	370		6.1	4,46		21	28		54	374 <b>293</b>	70.	
12. Jake Locker 13. Don Trull	<b>2011-13</b> 1964-69	556	<b>322</b> 249		<b>7.2</b> 4.8	<b>3,97</b> 3,53		<b>22</b> 29	<b>15</b> 21		46	293	<b>81</b> . 67.	
14. Billy Volek	2001-05	517	312		0.3	3,50		26	13		45	306	86.	
15. Jacky Lee	1960-67	409	210		1.3	3,29		25	30		-	-	68.	
16. Gifford Nielsen	1978-83	498	273		4.8	3,25		20	22		47	354	70.	
17. Neil O'Donnell	1999-03	367	215		8.6	2,66		16	11		18	144	83.	
18. Oliver Luck	1983-86	413	233		6.4	2,54		13	21		33	261	64.	
19. Ryan Fitzpatrick	2013	350	217		2.0	2,45		14	12		21	109	82.	
20. Charley Johnson	1970-71	375	190		0.7	2,24		10	19		23	185	57.	
			5	SEAS	SON	PAS	SING YA	RDS						
Player	Year	Att	Cmp		Pct	Yd		TD	Int	Lg	Sk	Lst	Rat	te
Warren Moon	1991	655	404		1.7	4,69		23	21		23	174	81.	
<ol><li>Warren Moon</li></ol>	1990	584	362	6	2.0	4,68	9 8.03	33	13		36	252	96.	.8
<ol><li>Warren Moon</li></ol>	1989	464	280	6	0.3	3,63		23	14	55	35	267	88.	
<ol> <li>Matt Hasselbeck</li> </ol>	2011	518	319		1.6	3,57		18	14		19	153	82.	
<ol><li>Warren Moon</li></ol>	1986	488	256		2.5	3,48		13	26		41	332	62.	
6. Warren Moon	1993	520	303		8.3	3,48	5 6.70	21	21		34	218	75.	
7. Steve McNair	2002	492	301		1.2	3,38		22	15		21	121	84.	
Steve McNair	2001	431	264		1.3	3,35		21	12		37	251	90.	
9. Warren Moon	1984	450	259		7.6	3,33		12	14		47	371	76.	
10. George Blanda	1961	362	187		1.7	3,33		36	22		-	-	91.	
11. George Blanda	1964	505	262		1.9	3,28		17	27		-	470	61.	
12. Steve McNair	1998	492	289		8.7	3,22		15	10		33	176	80.	
13. Steve McNair	2003	400	250		2.5	3,21		24	7		19	108	100.	
14. Ken Stabler	1980	457 476	293		4.1	3,20		13	28		27	264	68.	
15. Steve McNair	2005 1963	476 423	292 224		1.3 3.0	3,16 3,00		16 24	11 25		20	134	82. 70.	
16. George Blanda 17. Steve McNair	2000	423 396	248		2.6	2,84		24 15	∠5 13		24	- 141	70. 83.	
18. George Blanda	1962	396 418	197		7.1	2,04 2,81		27	42		-	141	ია. 51.	
19. Warren Moon	1987	368	184		0.0	2,80		21	18		25	198	74.	
20. Warren Moon	1985	377	200		3.1	2,70		15	19		46	366	68.	
						,								

Tennessee Titans 2014 Media Guide Records

### **ALL-TIME TEAM LEADERS BY CATEGORY**

CA	REER I	RECEF	PTION	S		SEASON RECEPTIONS								
Player	Years	No	Yds	Avg	Lg	TD	Player	Year	No	Yds	Avg	Lg	TD	
Ernest Givins	1986-94	542	7,935	14.6	83t	46	Charlie Hennigan	1964	101	1,546	15.3	53	8	
2. Haywood Jeffires	1987-95	515	6,119	11.9	87t	47	2. Haywood Jeffires	1991	100	1,181	11.8	44	7	
3. Frank Wycheck (TE)	1995-03	482	4,958	10.3	42	27	Derrick Mason	2004	96	1,168	12.2	37t	7	
4. Drew Hill	1985-91	480	7,477	15.6	81t	47	4. Derrick Mason	2003	95	1,303	13.7	50t	8	
<ol><li>Derrick Mason</li></ol>	1997-04	453	6,114	13.5	71t	37	5. Kendall Wright	2013	94	1,079	11.5	45	2	
<ol><li>Charlie Hennigan</li></ol>	1960-66	410	6,823	16.6	80t	51	6. Drew Hill	1991	90	1,109	12.3	61t	4	
<ol><li>Ken Burrough</li></ol>	1971-81	408	6,907	16.9	85t	47	Haywood Jeffires	1992	90	913	10.1	47	9	
<ol><li>Curtis Duncan</li></ol>	1987-93	322	3,935	12.2	72	20	8. Tim Smith	1983	83	1,176	14.2	47t	6	
<ol><li>Drew Bennett</li></ol>	2001-06	273	4,033	14.8	55	25	Curtis Duncan	1992	82	954	11.6	72	1	
10. Chris Johnson (RB)	2008-13	272	2,003	7.4	69t	8	Charlie Hennigan	1961	82	1,746	21.3	80	12	
11. Nate Washington	2009-13	267	3,944	14.8	77t	26	11. Drew Bennett	2004	80	1,247	15.6	48t	11	
12. Eddie George (RB)	1996-03	259	2,144	8.3	54	10	Butch Woolfolk	1985	80	814	10.2	80t	4	
13. Bo Scaife (TE)	2005-10	251	2,383	9.5	44	12	13. Derrick Mason	2002	79	1,012	12.8	40	5	
14. Tim Smith	1980-86	206	3,107	15.1	75t	12	14. Webster Slaughter	1993	77	904	11.7	41	5	
15. Alvin Reed	1967-72	199	2,818	14.2	60	11	15. Drew Hill	1990	74	1,019	13.8	57	5	
16. Webster Slaughter	1992-94	184	2,236	12.2	57	11	Haywood Jeffires	1990	74	1,048	14.2	87t	8	
17. Lorenzo White (RB)	1988-94	184	1,674	9.1	69t	6	Nate Washington	2011	74	1,023	13.8	57	7	
18. Charles Frazier	1962-68	179	3,060	17.1	80	22	18. Derrick Mason	2001	73	1,128	15.5	71t	9	
19. Erron Kinney (TE)	2000-05	178	1,750	9.8	31	10	19. Ernest Givins	1990	72	979	13.6	80t	9	
20. Chris Sanders	1995-01	177	3,285	18.6	83t	17	Bill Groman	1960	72	1,473	20.5	-	12	
							Drew Hill	1988	72	1,141	15.8	57t	10	
CARE	ER RE	CEIVIN	IG YA	RDS			SEASON RECEIVING YARDS							
Player	Years	No	Yds	Avg	Lg	TD	Player	Year	No	Yds	Avg	Lg	TD	
<ol> <li>Ernest Givins</li> </ol>	1986-94	542	7,935	14.6	83t	46	Charlie Hennigan	1961	82	1,746	21.3	80	12	
2. Drew Hill	1985-91	480	7,477	15.6	81t	47	Charlie Hennigan	1964	101	1,546	15.3	53	8	
<ol><li>Ken Burrough</li></ol>	1971-81	408	6,906	16.9	85t	47	Bill Groman	1960	72	1,473	20.5	-	12	
<ol> <li>Charlie Hennigan</li> </ol>	1960-66	410	6,823	16.6	*83	51	Derrick Mason	2003	95	1,303	13.7	50t	8	
<ol><li>Haywood Jeffires</li></ol>	1987-95	515	6,119	11.9	87t	47	<ol><li>Drew Bennett</li></ol>	2004	80	1,247	15.6	48t	11	
<ol><li>Derrick Mason</li></ol>	1997-04	453	6,114	13.5	71t	37	Haywood Jeffires	1991	100	1,181	11.8	44	7	
7. Frank Wycheck	1995-03	482	4,958	10.3	42	27	7. Tim Smith	1983	83	1,176	14.2	47t	6	
8. Drew Bennett	2001-06	273	4,033	14.8	55t	25	Bill Groman	1961	50	1,175	23.5	80	17	
9. Nate Washington	2009-13	267	3,944	14.8	77t	26	9. Drew Hill	1985	64	1,169	18.3	57t	9	
10. Curtis Duncan	1987-93	322	3,935	12.2	72	20	10. Derrick Mason	2004	96	1,168	12.2	37t	7	
11. Chris Sanders	1995-01	177	3,285	18.6	83t	17	11. Drew Hill	1988	72	1,141	15.8	57t	10	
12. Tim Smith	1980-86	206	3,107	15.1	75t	12	Tim Smith	1984	69	1,141	16.5	75t	4	
13. Charley Frazier	1962-68	179	3,060	17.1	80	22	13. Charley Frazier	1966	57	1,129	19.8	79	12	
14. Bill Groman	1960-62	143	2,976	20.8	*80	32	14. Derrick Mason	2001	73	1,128	15.5	71t	9	
15. Alvin Reed	1967-72	199	2,818	14.2	60	11	15. Drew Hill	1986	65	1,112	17.1	81t	5	
16. Kenny Britt	2009-13	157	2,450	15.6	80t	19	16. Drew Hill	1991	90	1,109	12.3	61t	4	
17. Bo Scaife	2005-10	251	2,383	9.5	44	12	17. Kendall Wright	2013	94	1,079	11.5	45	2	
18. Kevin Dyson	1998-02	176	2,310	13.1	68t	18	18. Ken Burrough	1975	53	1,063	20.1	77t	8	
19. Webster Slaughter	1992-94	184	2,236	12.2	57	11	19. Ernest Givins	1986	61	1,062	17.4	60	3	
20 Mike Renfro	1078-83	160	2 122	136	5.8t	11	20 Charlia Hannigan	1063	61	1 051	17 2	83	10	

### **CAREER SCORING**

11

20. Charlie Hennigan

1963

61

1,051

83

17.2

10

				0/11					
Player	Years	TD	Rush	Rec	Ret	XPM	FGM	2PT	Points
Al Del Greco	1991-00	0	0	0	0	322	246	0	1,060
<ol><li>Rob Bironas</li></ol>	2005-13	0	0	0	0	315	239	0	1,032
<ol><li>George Blanda</li></ol>	1960-66	4	4	0	0	301	91	0	598
<ol><li>Tony Zendejas</li></ol>	1985-90	0	0	0	0	197	117	0	548
<ol><li>Eddie George</li></ol>	1996-03	74	64	10	0	0	0	3	450
<ol><li>Earl Campbell</li></ol>	1978-84	73	73	0	0	0	0	0	438
<ol><li>Toni Fritsch</li></ol>	1977-81	0	0	0	0	149	81	0	392
<ol><li>Chris Johnson</li></ol>	2008-13	58	50	8	0	0	0	1	350
<ol><li>Skip Butler</li></ol>	1972-77	0	0	0	0	122	70	0	332
10. Charlie Hennigan	1960-66	51	0	51	0	0	0	0	306
<ol><li>Ken Burrough</li></ol>	1971-81	48	1	47	0	0	0	0	288
Ernest Givins	1986-94	48	1	46	1	0	0	0	288
Haywood Jeffires	1987-95	47	0	47	0	0	0	3	288
14. Drew Hill	1985-91	47	0	47	0	0	0	0	282
15. Derrick Mason	1997-04	40	0	37	3	0	0	1	242
<ol><li>Steve McNair</li></ol>	1995-05	36	36	0	0	0	0	3	222
17. Lorenzo White	1988-94	36	29	6	1	0	0	0	216
18. Billy Cannon	1960-63	35	14	20	1	0	0	1	212
19. Gary Anderson	2003-04	0	0	0	0	79	44	0	211
20. Joe Nedney	2001-03	0	0	0	0	70	46	0	208

13.6

58t

2,183

160

1978-83

20. Mike Renfro

## **ALL-TIME TEAM LEADERS BY CATEGORY**

				SEA	SON S	SCORI	NG		
Player	Year	TD	Rush	Rec	Ret	XPM	FGM	2PT	Points
1. Al Del Greco	1998	0	0	0	0	28	36	0	136
<ol><li>Rob Bironas</li></ol>	2007	0	0	0	0	28	35	0	133
<ol><li>Al Del Greco</li></ol>	1996	0	0	0	0	35	32	0	131
<ol><li>Rob Bironas</li></ol>	2008	0	0	0	0	40	29	0	127
<ol><li>Al Del Greco</li></ol>	1993	0	0	0	0	39	29	0	126
<ol><li>Gary Anderson</li></ol>	2003	0	0	0	0	42	27	0	123
<ol><li>Rob Bironas</li></ol>	2011	0	0	0	0	34	29	0	121
<ol><li>Rob Bironas</li></ol>	2009	0	0	0	0	37	27	0	118
Al Del Greco	2000	0	0	0	0	37	27	0	118
10. Rob Bironas	2013	0	0	0	0	41	25	0	116
<ol> <li>George Blanda</li> </ol>	1960	4	4	0	0	46	15	0	115
Tony Zendejas	1989	0	0	0	0	40	25	0	115
13. Earl Campbell	1979	19	19	0	0	0	0	0	114
Al Del Greco	1995	0	0	0	0	33	27	0	114
Tony Zendejas	1988	0	0	0	0	48	22	0	114
16. Al Del Greco	1997	0	0	0	0	32	27	0	113
17. George Blanda	1961	0	0	0	0	64	16	0	112
18. Joe Nedney	2002	0	0	0	0	36	25	0	111
19. Rob Bironas	2012	0	0	0	0	35	25	0	110
Rob Bironas	2010	0	0	0	0	38	24	0	110

CAREER	KICKOF	FRE	TURN	S (YAI	RDS)		SEASON	KICK	OFF R	ETURN	NS (A)	/G.)	
Player	Years	No	Yds	Avg	Lg	TD	Player	Year	No	Yds	Avg	Ĺg	TD
1. Bobby Jancik	1962-67	158	4,185	26.5	61	0	Ken Hall	1960	19	594	31.3	104t	1
<ol><li>Derrick Mason</li></ol>	1997-04	156	3,496	22.4	101t	1	<ol><li>Bobby Jancik</li></ol>	1962	24	726	30.3	61	0
<ol><li>Carl Roaches</li></ol>	1980-84	150	3,276	21.8	97t	2	<ol><li>Bobby Jancik</li></ol>	1963	45	1,317	29.3	53	0
<ol><li>Billy Johnson</li></ol>	1974-80	121	2,902	24.0	81t	2	<ol><li>Chris Carr</li></ol>	2008	35	984	28.1	52	0
<ol><li>Mel Gray</li></ol>	1995-97	111	2,592	23.4	88	0	<ol><li>Carl Roaches</li></ol>	1981	28	769	27.5	96t	1
6. Marc Mariani	2010-13	92	2,278	24.8	98t	1	6. Billy Johnson	1974	29	785	27.1	67	0
<ol><li>Adam Jones</li></ol>	2005-06	63	1,648	26.2	85	0	<ol><li>Derrick Mason</li></ol>	2000	42	1,132	27.0	66	0
<ol><li>Zeke Moore</li></ol>	1967-77	64	1,618	25.3	92t	1	8. Bob Gresham	1973	27	723	26.8	103t	1
<ol><li>Darius Reynaud</li></ol>	2012-13	68	1,595	23.5	105t	1	9. Adam Jones	2005	43	1,127	26.2	85	0
10. Willie Drewrey	1985-93	75	1,581	21.1	50	0	10. Linzy Cole	1971	32	834	26.1	45	0
11. Allen Pinkett	1986-91	80	1,577	19.7	48	0	11. Adam Jones	2006	20	521	26.1	70	0
12. Jerry LeVias	1969-70	64	1,538	24.0	87	0	12. Bobby Jancik	1966	34	875	25.7	53	0
13. Bobby Wade	2005-06	50	1,194	23.9	48	0	13. Steve Brown	1983	31	795	25.6	93t	1
14. Billy Cannon	1960-63	46	1,186	25.8	88t	1	14. Marc Mariani	2010	60	1,530	25.5	98t	1
15. Leonard Harris	1987-93	53	1,130	21.3	63	0	15. Billy Johnson	1977	25	630	25.2	76t	1
16. Chris Carr	2008-08	35	984	28.1	52	0	16. Alvin Haymond	1973	28	703	25.1	47	0
17. Mike Archie	1996-98	46	961	20.9	50	0	17. Jerry LeVias	1969	38	940	24.7	87	0
18. Bob Gresham	1973-74	36	903	25.1	103t	1	18. Willie Drewrey	1985	26	642	24.7	50	0
19. Willie Tullis	1981-84	38	886	23.3	95t	1	19. Zeke Moore	1968	32	787	24.6	45	0
20. Linzy Cole	1971-72	34	875	25.7	45	0	20. Billy Cannon	1962	18	442	24.6	38	0

CAREEI	CAREER PUNT RETURNS (YARDS)							SEASON PUNT RETURNS (AVG.)							
Player	Years	No	FC	Yds	Avg	Ĺg	TD	Player	Year	No	FC	Yds	Avg	Ĺg	TD
Billy Johnson	1974-80	155	21	2,040	13.2	87t	5	Billy Johnson	1977	35	8	539	15.4	87t	2
<ol><li>Derrick Mason</li></ol>	1997-04	182	94	1,590	8.7	69t	2	<ol><li>Billy Johnson</li></ol>	1975	40	1	612	15.3	83t	3
<ol><li>Carl Roaches</li></ol>	1980-84	151	31	1,095	7.3	68	0	3. Billy Johnson	1974	30	3	409	13.6	49	0
4. Marc Mariani	2010-13	73	35	819	11.2	87t	2	4. Darius Reynaud	2012	31	17	410	13.2	81t	2
<ol><li>Willie Drewrey</li></ol>	1985-93	104	45	771	7.4	25	0	<ol><li>Derrick Mason</li></ol>	2000	51	17	662	13.0	69t	1
<ol><li>Adam Jones</li></ol>	2005-06	63	11	712	11.3	90t	4	<ol><li>Adam Jones</li></ol>	2006	34	3	440	12.9	90t	3
<ol><li>Mel Gray</li></ol>	1995-97	69	45	652	9.4	40	0	7. Marc Mariani	2010	27	17	329	12.2	87t	1
<ol><li>Bobby Jancik</li></ol>	1962-67	67	-	647	9.7	82	1	<ol><li>Justin McCareins</li></ol>	2003	29	17	330	11.4	58t	1
<ol><li>Darius Reynaud</li></ol>	2012-13	49	25	545	11.1	81t	2	9. Marc Mariani	2011	46	18	490	10.7	79t	1
10. Jerry LeVias	1969-70	60	19	505	8.4	46	0	10. Billy Johnson	1976	38	9	403	10.6	46	0
11. Kenny Johnson	1986-89	73	32	488	6.7	26	0	11. Mel Gray	1995	30	20	303	10.1	20	0
12. Justin McCareins	2001-08	37	21	403	10.9	58t	1	12. Chris Carr	2008	32	20	323	10.1	44	0
<ol><li>13. Ernest Givins</li></ol>	1986-94	56	-	397	7.1	78t	1	13. Chris Davis	2007	31	12	293	9.5	39	0
14. Larry Carwell	1967-68	36	6	381	10.6	54	0	14. Adam Jones	2005	29	8	272	9.4	52t	1
15. Fred Glick	1961-66	44	-	326	7.4	-	0	15. Mel Gray	1996	22	15	205	9.3	40	0
16. Chris Carr	2008-08	32	20	323	10.1	44	0	16. Fred Glick	1963	19	-	171	9.0	22	0
17. Chris Davis	2007-08	33	13	299	9.1	39	0	17. Willie Drewrey	1985	24	10	215	9.0	23	0
18. Ken Houston	1967-72	45	12	252	5.6	33	0	18. Derrick Mason	1999	26	15	225	8.7	65t	1
19. Ronnie Coleman	1974-81	25	3	228	9.1	69t	1	19. Jerry LeVias	1970	25	8	213	8.5	33	0
20. Jeff Severson	1973-74	27	4	212	7.9	74	0	20. Larry Carwell	1968	27	2	227	8.4	32	0

## **ALL-TIME TEAM LEADERS BY CATEGORY**

			C	AREER	PUNTII	NG (PI	JNTS)		
Player	Years	Punt	Blk	Yds	Avg	TÈ	In20	Lg	NetAvg
<ol> <li>Craig Hentrich</li> </ol>	1998-09	861	1	36,926	42.9	95	295	78	37.2
<ol><li>Jim Norton</li></ol>	1960-68	522	7	21,961	42.1	-	-	79	-
<ol><li>Cliff Parsley</li></ol>	1977-82	431	3	17,136	39.8	33	85	62	32.3
4. Brett Kern	2009-13	359	3	15,955	44.4	22	135	71	39.8
<ol><li>Dan Pastorini</li></ol>	1971-79	316	1	12,530	39.7	-	-	74	-
<ol><li>Greg Montgomery</li></ol>	1988-93	310	6	13,529	43.6	35	74	77	36.6
<ol><li>Lee Johnson</li></ol>	1985-87	212	0	8,739	41.2	20	53	66	35.1
8. John James	1982-84	198	1	7,878	39.8	15	36	56	32.4
<ol><li>Rich Camarillo</li></ol>	1994-95	173	1	7,280	42.1	17	61	60	35.7
10. Reggie Roby	1996-97	140	1	6,022	43.0	8	50	68	36.7

**SEASON PUNTING (AVERAGE)** 

Player	Years	Punt	Blk	Yds	Avg	ТВ	In20		NetAvg
1. Brett Kern	2012	81	2	3,855	47.6	71	5	30	40.4
2. Craig Hentrich	1998	69	0	3,258	47.2	11	18	71	39.2
<ol><li>Greg Montgomery</li></ol>	1992	53	2	2,487	46.9	9	14	66	37.3
<ol><li>Greg Montgomery</li></ol>	1993	54	0	2,462	45.6	5	13	77	39.1
<ol><li>Reggie Roby</li></ol>	1996	67	1	2,973	44.4	7	25	68	38.0
<ol><li>Craig Hentrich</li></ol>	2003	71	0	3,117	43.9	8	26	58	37.8
<ol><li>Greg Montgomery</li></ol>	1991	48	2	2,105	43.9	4	13	60	36.8
8. Jim Norton	1965	85	1	3,711	43.7	-	-	65	-
9. Brett Kern	2011	86	0	3,747	43.6	7	31	64	39.4
10. Brett Kern	2013	78	1	3,386	43.4	2	32	63	39.7

CAREER INTERCEPTIONS												
Player	Years	No	Yds	Avg	Lg	TD						
Jim Norton	1960-68	45	592	13.2	56	1						
<ol><li>Cris Dishman</li></ol>	1988-96	31	348	11.2	43	1						
<ol><li>Fred Glick</li></ol>	1961-66	30	390	13.0	45	1						
<ol><li>Tony Banfield</li></ol>	1960-65	27	224	8.3	58	0						
W.K. Hicks	1964-69	27	457	16.9	62	0						
Darryll Lewis	1991-98	27	540	20.0	98t	5						
<ol><li>Mike Reinfeldt</li></ol>	1976-83	26	375	14.4	39	0						
<ol><li>Ken Houston</li></ol>	1967-72	25	650	26.0	78	9						
<ol><li>Zeke Moore</li></ol>	1967-77	24	444	18.5	74	2						
10. Willie Alexander	1971-79	23	379	16.5	95t	1						
Samari Rolle	1998-04	23	349	15.2	81t	1						
12. Michael Griffin	2007-13	22	287	13.0	83t	1						
Marcus Robertson	1991-00	22	428	19.5	69	0						
<ol><li>14. Gregg Bingham</li></ol>	1973-84	21	279	13.3	54	0						
15. Keith Bulluck	2000-09	19	192	10.1	35	1						
Miller Farr	1967-69	19	416	21.9	67	5						
17. Steve Brown	1983-90	18	264	14.7	44t	1						
18. Andre Dyson	2001-04	16	260	16.3	51t	3						
Bubba McDowell	1989-94	16	190	11.9	26t	1						
Chris Hope	2006-11	16	266	16.6	61t	1						

SEASON INTERCEPTIONS												
Player	Year	No	Yds	Avg	Lg	TD						
Fred Glick	1963	12	180	15.0	45	1						
Mike Reinfeldt	1979	12	205	17.1	39	0						
<ol><li>Miller Farr</li></ol>	1967	10	264	26.4	67	3						
4. W.K. Hicks	1965	9	156	17.3	31	0						
Ken Houston	1971	9	220	24.4	48t	4						
Jim Norton	1961	9	150	16.7	36	0						
<ol><li>Tony Banfield</li></ol>	1961	8	136	17.0	58	0						
Pete Jaquess	1964	8	141	17.6	98t	1						
Richard Johnson	1990	8	100	12.5	35	1						
Jim Norton	1962	8	75	9.4	36	0						
11. Tony Banfield	1963	7	21	3.0	14	0						
Michael Griffin	2008	7	172	24.6	83t	1						
Jim Norton	1965	7	52	7.4	18	0						
Marcus Robertson	1993	7	137	19.6	69	0						
Samari Rolle	2000	7	140	20.0	81t	1						
Jack Tatum	1980	7	100	14.3	35	0						
17.(15 tied with 6)												

Player	CAREER SA Years	CKS
Elvin Bethea	1968-83	105.0
Ray Childress	1985-95	74.5
Jesse Baker	1979-87	66.0
4. William Fuller	1986-93	59.0
<ol><li>Sean Jones</li></ol>	1988-93	57.5
<ol><li>Jevon Kearse</li></ol>	1999-03, 08-09	51.0
<ol><li>Robert Brazile</li></ol>	1975-84	48.0
8. Ted Washington	1973-82	45.0
9. Kyle Vanden Bosch	n 2005-09	38.5
10. Curley Culp	1974-80	31.0

	SEASON	SACKS
Player	Year	No
<ol> <li>Elvin Bethea</li> </ol>	1973	17.0
<ol><li>Jesse Baker</li></ol>	1979	15.5
<ol><li>William Fuller</li></ol>	1991	15.0
<ol><li>Elvin Bethea</li></ol>	1976	14.5
Jevon Kearse	1999	14.5
<ol><li>Elvin Bethea</li></ol>	1971	13.0
Ray Childress	1992	13.0
Sean Jones	1993	13.0
9. Jason Babin	2010	12.5
Sean Jones	1990	12.5
Kyle Vanden Bosch	2005	12.5

## **ALL-TIME TEAM LEADERS BY CATEGORY**

## **CAREER TACKLES (SINCE 1974)**

Pla	ayer	Years	No
1.	Gregg Bingham	1973-84	1,970
2.	Robert Brazile	1975-84	1,281
3.	Keith Bulluck	2000-09	1,265
4.	Ted Washington	1973-82	907
5.	Al Smith	1987-96	877
6.	John Grimsley	1984-90	836
7.	Blaine Bishop	1993-01	788
8.	Ray Childress	1985-95	784
9.	Steve Kiner	1974-78	738
10	Marcus Robertson	1991-00	700

## **SEASON TACKLES (SINCE 1974)**

U —: . U U		(
Player	Year	No
<ol> <li>Gregg Bingham</li> </ol>	1978	223
<ol><li>Gregg Bingham</li></ol>	1980	212
<ol><li>Gregg Bingham</li></ol>	1974	206
<ol><li>Gregg Bingham</li></ol>	1979	203
<ol><li>John Grimsley</li></ol>	1986	199
<ol><li>Robert Abraham</li></ol>	1984	198
<ol><li>Gregg Bingham</li></ol>	1976	191
<ol><li>Gregg Bingham</li></ol>	1977	190
<ol><li>Gregg Bingham</li></ol>	1975	185
Robert Brazile	1978	185

	RUSHING							PASSING							
Year	Player	Att	Yds	Avg	Lg	TD	<u>Year</u>	Player	Att	Cmp	Yds	Pct	TD	Int	Avg
1960	Billy Cannon	152	644	4.2	39	1	1960	George Blanda	363	169	2,413	46.6	24	22	6.7
1961	Billy Cannon	200	948	4.7	61t	6	1961	George Blanda	362	187	3,330	51.7	36	22	9.2
1962	Charles Tolar	244	1,012	4.1	25	7	1962	George Blanda	418	197	2,810	47.1	27	42	6.7
1963	Charles Tolar	194	659	3.4	33	3	1963	George Blanda	423	224	3,003	52.9	24	25	7.0
1964	Sid Blanks	145	756	5.2	91t	6	1964	George Blanda	505	262	3,282	51.9	17	27	6.4
1965	Ode Burrell	130	528	4.1	63	3	1965	George Blanda	442	186	2,542	42.1	20	30	5.8
1966	Ode Burrell	122	406	3.3	45	0	1966	George Blanda	271	122	1,764	45.0	17	21	6.4
1967	Hoyle Granger	236	1,194	5.1	67t	6	1967	Pete Beathard	231	94	1,114	40.7	9	14	4.8
1968	Hoyle Granger	202	848	4.2	47	7	1968	Pete Beathard	223	105	1,559	47.1	7	16	6.9
1969	Hoyle Granger	186	740	4.0	23	3	1969	Pete Beathard	370	180	2,455	48.6	10	21	6.4
1970	Joe Dawkins	124	517	4.2	49t	2	1970	Charley Johnson	281	144	1,652	51.2	7	12	5.9
1971	Robert Holmes	112	323	2.9	31	4	1971	Dan Pastorini	270	127	1,702	47.0	7	21	6.3
1972	Fred Willis	134	461	3.4	43	0	1972	Dan Pastorini	299	144	1,711	48.2	7	11	5.7
1973	Fred Willis	171	579	3.4	25	4	1973	Dan Pastorini	290	154	1,482	53.1	5	17	5.1
1974	Willie Rodgers	122	413	3.4	20	5	1974	Dan Pastorini	247	140	1,571	56.7	10	10	6.4
1975	Ronnie Coleman	175	790	4.5	46t	5	1975	Dan Pastorini	342	163	2,053	47.7	14	16	6.0
1976	Ronnie Coleman	171	684	4.0	39	2	1976	Dan Pastorini	309	167	1,785	53.5	10	10	5.7
1977	Ronnie Coleman	185	660	3.6	22	5	1977	Dan Pastorini	319	169	1,987	53.0	13	18	6.2
1978	Earl Campbell	302	1,450	4.8	81t	13	1978	Dan Pastorini	368	199	2,473	54.1	16	17	6.7
1979	Earl Campbell	368	1,697	4.6	61t	19	1979	Dan Pastorini	324	163	2,090	50.3	14	18	6.5
1980	Earl Campbell	373	1,934	5.2	55t	13	1980	Ken Stabler	454	293	3,202	64.5	13	28	7.0
1981	Earl Campbell	361	1,376	3.9	43	10	1981	Ken Stabler	285	165	1,988	57.9	14	18	6.9
1982	Earl Campbell	157	538	3.4	22	2	1982	Archie Manning	125	66	877	52.8	6	6	7.0
1983	Earl Campbell	322	1,301	4.0	42	12	1983	Oliver Luck	217	124	1,375	57.1	8	13	6.3
1984	Larry Moriarty	189	785	4.2	51	6	1984	Warren Moon	450	259	3,338	57.6	12	14	7.4
1985	Mike Rozier	133	462	3.5	30	8	1985	Warren Moon	377	200	2,709	53.1	15	19	7.2
1986	Mike Rozier	199	662	3.3	19t	4	1986	Warren Moon	488	256	3,489	52.5	13	26	7.2
1987	Mike Rozier	229	957	4.2	41	3	1987	Warren Moon	368	184	2,806	50.0	21	18	7.6
1988	Mike Rozier	251	1,002	4.0	28	10	1988	Warren Moon	294	160	2,327	54.4	17	8	7.9
1989	Alonzo Highsmith	128	531	4.1	25	4	1989	Warren Moon	464	280	3,631	60.3	23	14	7.8
1990	Lorenzo White	168	702	4.2	22	8	1990	Warren Moon	584	362	4,689	62.0	33	13	8.0
1991	Allen Pinkett	171	720	4.2	32	9	1991	Warren Moon	655	404	4,690	61.7	23	21	7.2
1992	Lorenzo White	265	1,226	4.6	44	7	1992	Warren Moon	346	224	2,521	64.7	18	12	7.3
1993	Gary Brown	195	1,002	5.1	26	6	1993	Warren Moon	520	303	3,485	58.3	21	21	6.7
1994	Lorenzo White	191	757 947	4.0	33	3 5	1994 1995	Billy Joe Tolliver	240	121	1,287	50.4	6 17	7 10	5.4
1995	Rodney Thomas	251		3.8	74t			Chris Chandler	356	225	2,460	63.2			6.9
<i>1996</i> 1997	Eddie George	335 357	<i>1,368</i> 1,399	<i>4.1</i> 3.9	<i>76</i> 30	8 6	1996 1997	Chris Chandler	320 415	184 216	2,099	57.5 52.0	16 14	11 13	6.6 6.4
1997	Eddie George	348	1,294	3.9	30 37t	5	1997	Steve McNair	492	289	2,665 3,228	58.7	15	10	6.5
1998	Eddie George Eddie George	320	1,304		40	9	1990	Steve McNair	331		2,179	56.5	12	8	6.6
2000	Eddie George	403	1,504	4.1 3.7	35t	9 14	2000	Steve McNair Steve McNair	396	187 248	2,179	62.6	15	13	7.2
2000	•	315	939	3.7	27	5	2000	Steve McNair	431	264	3,350	61.3	21	12	7.8
2001	Eddie George Eddie George	343	1,165	3.4	35	12	2001	Steve McNair	492	301	3,387	61.2	22	15	6.9
2002	Eddie George	312	1,103	3.4	27	5	2002	Steve McNair	400	250	3,215	62.5	24	7	8.0
2003	Chris Brown	220	1,067	4.9	52	6	2003	Billy Volek	357	218	2,486	61.1	18	10	7.0
2004	Chris Brown	224	851	3.8	38t	5	2004	Steve McNair	476	292	3,161	61.3	16	11	6.6
2006	Travis Henry	270	1,211	4.5	70t	7	2005	Vince Young	357	184	2,199	51.5	12	13	6.2
2007	LenDale White	303	1,110	3.7	28	7	2007	Vince Young	382	238	2,799	62.3	9	17	6.7
2008	Chris Johnson	251	1,228	4.9	66t	9	2007	Kerry Collins	415	242	2,676	58.3	12	7	6.5
2009	Chris Johnson	358	2,006	5.6	91t	14	2009	Vince Young	259	152	1,879	58.7	10	7	7.3
2019	Chris Johnson	316	1,364	4.3	76t	11	2009	Kerry Collins	278	160	1,823	57.6	14	8	6.6
2010	Chris Johnson	262	1,047	4.0	48t	4	2010	Matt Hasselbeck	518	319	3,571	61.6	18	14	6.9
2011	Chris Johnson	276	1,243	4.5	94t	6	<b>2011</b>	Jake Locker	314	177	2,176	<b>56.4</b>	10	11	6.9
2012	Chris Johnson	279	1,243	3.9	30t	6	2012	Ryan Fitzpatrick	350	217	2,454	62.0	14	12	7.0
20.0	2.110 001110011	2.0	.,577	5.0	331	0		, an in Epatrion	550	-11	_, 10-	02.0			

	RECEIVING							SCORING					
Year	Player	No	Yds	Avg	Lg	TD	Year	Player	TD	PAT	FG	Tot	
1960	Bill Groman	72	1,473	20.5	80t	12	1960	George Blanda	4	46	15	115	
1961	Charlie Hennigan	82	1,746	21.3	80t	12	1961	George Blanda	0	64	16	112	
1962	Charlie Hennigan	54	867	16.1	75t	8	1962	George Blanda	0	48	11	81	
1963	Charlie Hennigan	61	1,051	17.2	83t	10	1963	George Blanda	0	37	9	64	
1964	Charlie Hennigan	101	1,546	15.3	53t	8	1964	George Blanda	0	38	13	76	
1965	Ode Burrell (RB)	55	650	11.8	52t	4	1965	George Blanda	0	28	11	61	
1966	Charles Frazier	57	1,129	19.8	79t	12	1966	George Blanda	0	39	16	87	
1967	Hoyle Granger (RB)	31	300	9.6	43	3	1967	John Wittenborn	0	30	14	72	
1968	Alvin Reed (TE)	46	747	16.2	60	5	1968	Wayne Walker	0	26	8	50	
1969	Alvin Reed (TE)	51	664	13.0	43	2	1969	Roy Gerela	0	29	19	86	
1970	Alvin Reed (TE)	47	604	12.9	34	2	1970	Roy Gerela	0	23	18	77	
1971	Jim Beirne	38	550	14.5	40	1	1971	Mark Moseley	0	25	16	73	
1972	Fred Willis (RB)	45	297	6.6	27	2	1972	Skip Butler	0	12	16	51	
1973	Fred Willis (RB)	57	371	6.5	50	1	1973	Skip Butler	0	15	21	66	
1974	Ken Burrough	36	492	13.7	51	2	1974	Skip Butler	0	29	9	56	
1975	Ken Burrough	53	1,063	20.1	77t	8	1975	Skip Butler	0	31	18	85	
1976	Ken Burrough	51	932	18.2	69	7	1976	Skip Butler	0	24	16	72	
1977	Ken Burrough	43	816	19.0	85t	8	1977	Toni Fritsch	0	19	12	55	
1978	Ken Burrough	47	624	13.3	44	2	1978	Earl Campbell (RB)	13	0	0	78	
1979	Ken Burrough	40	752	18.8	55t	6	1979	Earl Campbell (RB)	19	0	0	114	
1980	Mike Barber (TE)	59	712	12.1	79t	5	1980	Toni Fritsch	0	26	19	83	
1981	Ken Burrough	40	668	16.7	71t	7	1981	Toni Fritsch	0	32	15	77	
1982	Dave Casper (TE)	36	573	15.9	38	6	1982	Dave Casper (TE)	6	0	0	36	
1983	Tim Smith	83	1,176	14.2	47t	6	1983	Florian Kempf	0	33	17	84	
1984	Tim Smith	69	1,141	16.5	75t	4	1984	Joe Cooper	0	13	11	46	
1985	Butch Woolfolk (RB)	80	814	10.2	80t	4	1985	Tony Zendejas	0	29	21	92	
1986	Drew Hill	65	1,112	17.1	81t	5	1986	Tony Zendejas	0	28	22	94	
1987	Ernest Givins	53	933	17.6	83t	6	1987	Tony Zendejas	0	32	20	92	
1988	Drew Hill	72	1,141	15.8	57t	10	1988	Tony Zendejas	0	48	22	114	
1989 1990	Drew Hill	66	938	14.2	50 87t	8	1989 1990	Tony Zendejas	0	40	25	115	
1990	Haywood Jeffires	74 74	1,048 1,019	14.2 13.8	57	8 5	1990	Lorenzo White (RB)	12 0	0 25	0 13	72 64	
1991	Drew Hill	100	1,019	11.8	44	7	1991	lan Howfield	0	41	21	104	
1991	Haywood Jeffires Haywood Jeffires	90	913	10.1	44 47	9	1992	Al Del Greco Al Del Greco	0	39	29	126	
1992	Webster Slaughter	77	904	11.7	41	5	1993	Al Del Greco	0	18	16	66	
1993	Webster Slaughter	68	846	12.4	57	2	1995	Al Del Greco	0	33	27	114	
1994	Haywood Jeffires	68	783	11.5	50	6	1995	Al Del Greco	0	35	32	131	
1995	Haywood Jeffires	61	684	11.2	35t	8	1997	Al Del Greco	0	32	27	113	
1996	Frank Wycheck (TE)	53	511	9.6	29	6	1998	Al Del Greco	0	28	36	136	
1997	Frank Wycheck (TE)	63	748	11.9	42	4	1999	Al Del Greco	0	43	21	106	
1998	Frank Wycheck (TE)	70	768	11.0	38	2	2000	Al Del Greco	0	37	27	118	
1999	Frank Wycheck (TE)	69	641	9.3	35	2	2001	Joe Nedney	0	34	20	94	
2000	Frank Wycheck (TE)	70	636	9.1	26	4	2002	Joe Nedney	0	36	25	111	
2001	Derrick Mason	73	1,128	15.5	71t	9	2003	Gary Anderson	0	42	27	123	
2002	Derrick Mason	79	1,012	12.8	40	5	2004	Gary Anderson	0	37	17	88	
2003	Derrick Mason	95	1,303	13.7	50t	8	2005	Rob Bironas	0	30	23	99	
2004	Derrick Mason	96	1,168	12.2	37t	7	2006	Rob Bironas	Ö	32	22	98	
2005	Drew Bennett	58	738	12.7	55t	4	2007	Rob Bironas	0	28	35	133	
2006	Drew Bennett	46	737	16.0	39	3	2008	Rob Bironas	0	40	29	127	
2007	Justin Gage	55	750	13.6	73	2	2009	Rob Bironas	0	37	27	118	
	Roydell Williams	55	719	13.1	48	4	2010	Rob Bironas	0	38	24	110	
2008	Bo Scaife (TE)	58	561	9.7	44	2	2011	Rob Bironas	Ö	34	29	121	
2009	Chris Johnson (RB)	50	503	10.1	69t	2	2012	Rob Bironas	0	35	25	110	
2010	Chris Johnson (RB)	44	245	5.6	25	1	2013	Rob Bironas	Ö	41	25	116	
2011	Nate Washington	74	1,023	13.8	57	7							
2012	Kendall Wright	64	626	9.8	38	4							
2013	Kendall Wright	94	1,079	11.5	45	2							
							I						

	KICKOFF RETURNS						PUNT RETURNS						
Year	Player	No	Yds	Avg	Lg	TD	Year	Player	No	Yds	Avg	Lg	TD
1960	Ken Hall	19	594	31.3	104t	1	1960	Billy Cannon	4	96	24.0	51	0
1961	Billy Cannon	18	439	24.4	47	0	1961	Billy Cannon	9	70	7.8	20	0
1962	Bobby Jancik	24	726	30.3	61	0	1962	Bobby Jancik	14	164	11.7	21	0
1963	Bobby Jancik	45	1,315	29.3	53	0	1963	Bobby Jancik	13	145	11.2	56	0
1964	Ode Burrell	17	449	26.4	93t	1	1964	Bobby Jancik	14	220	15.7	82t	1
1965	Bobby Jancik	18	430	23.9	43	0	1965	Bobby Jancik	12	85	7.1	25	0
1966	Bobby Jancik	34	875	25.7	53	0	1966	Ode Burrell	8	76	9.5	29	0
1967	Zeke Moore	14	405	28.9	92	1	1967	Larry Carwell	9	154	17.1	54	0
1968	Zeke Moore	32	787	24.6	45	0	1968	Sid Blanks	22	179	8.1	39	0
1969	Jerry LeVias	38	940	24.7	87	0	1969	Jerry LeVias	35	292	8.3	46	0
1970	Jerry LeVias	26	598	23.0	37	0	1970	Jerry LeVias	25	213	8.5	33	0
1971	Linzy Cole	32	834	26.1	45	0	1971	Linzy Cole	14	107	7.6	31	0
<i>197</i> 2 1973	Willie Rodgers	17	335	19.7	31	0	1972	Ken Houston	25 16	148	5.9	33 74	0 0
1973	Bob Gresham	27	723 785	26.8 27.1	103t <i>67</i>	1 <i>0</i>	1973 1974	Jeff Severson Billy Johnson	16 <i>30</i>	126 <i>40</i> 9	7.9 13.6	74 49	0
1974	Billy Johnson	29 33	785 798	24.2	81t	1	1974	Billy Johnson	40	409 612	15.3	83t	3
1975	Billy Johnson Billy Johnson	26	798 579	22.2	53	0	1975	Billy Johnson	39	397	10.2	46	0
1977	Billy Johnson	25	630	25.2	76t	1	1970	Billy Johnson	35	539	15.4	87t	2
1978	Johnnie Dirden	32	780	24.4	60	0	1978	Ronnie Coleman	16	142	8.9	32	0
1979	Richard Ellender	24	514	21.4	35	0	1979	Richard Ellender	31	203	6.5	36	0
1980	Carl Roaches	37	746	20.2	46	0	1980	Carl Roaches	47	384	8.2	68	0
1981	Carl Roaches	28	769	27.5	96t	1	1981	Carl Roaches	39	296	7.6	40	0
1982	Carl Roaches	21	441	21.0	45	0	1982	Carl Roaches	19	104	5.5	25	0
1983	Steve Brown	31	795	25.6	93t	1	1983	Carl Roaches	20	159	8.0	23	0
1984	Carl Roaches	30	679	22.6	49	0	1984	Carl Roaches	26	152	5.8	18	0
1985	Willie Drewrey	26	642	24.7	52	0	1985	Willie Drewrey	24	215	9.0	23	0
1986	Willie Drewrey	25	500	20.0	32	0	1986	Willie Drewrey	25	262	7.7	25	0
	Allen Pinkett	26	519	20.0	48	0	1987	Kenny Johnson	24	196	8.2	26	0
1987	Curtis Duncan	28	546	19.5	62	0	1988	Kenny Johnson	30	170	5.7	16	0
1988	Leonard Harris	34	678	19.9	56	0	1989	Kenny Johnson	19	122	6.4	19	0
1989	Kenny Johnson	21	372	17.7	39	0	1990	Gerald McNeil	30	172	5.7	26	0
1990	Gerald McNeil	27	551	20.4	64	0	1991	Pat Coleman	22	138	6.3	24	0
1991	Allen Pinkett	26	508	19.5	41	0	1992	Webster Slaughter	20	142	7.1	20	0
1992	Pat Coleman	14	290	20.7	28	0	1993	Willie Drewrey	41	275	6.7	18	0
1993	Willie Drewrey	15	293	19.5	34	0	1994	Ernest Givins	37	210	5.7	78t	1
1994	Todd McNair	23	481	20.9	44	0	1995	Mel Gray	30	303	10.1	20	0
1995	Mel Gray	53	1,183	22.3	54	0	1996	Mel Gray	22	205	9.3	40	0
1996	Mel Gray	50	1,224	24.5	88	0	1997	Mel Gray	17	144	8.5	30	0
1997	Derrick Mason	26	551	21.2	54	0	1998	Derrick Mason	31	228	7.4	25	0
1998	Mike Archie	42	913	21.7	50	0	1999	Derrick Mason	26	225	8.7	65t	1
1999	Derrick Mason	41	805	19.6	41	0	2000	Derrick Mason	51	662	13.0	69t	1
2000	Derrick Mason	42	1,132	27.0	66	0	2001	Derrick Mason	20	128	6.4	20	0
2001	Derrick Mason	34	748	22.0	101t	1	2002	John Simon	13	113	8.7	30	<i>0</i> 1
2002	John Simon	20	371	18.6	29	0	2003 2004	Justin McCareins	29	330	11.4	58t	
2003 2004	Jake Schifino	35	703	20.1	39	0 0		Derrick Mason Pacman Jones	24	93	3.9	13 <i>52t</i>	0
2004	Jason McAddley Pacman Jones	38 <i>4</i> 3	849 1,127	22.3 26.2	45 85	0	2005 2006	Pacman Jones Pacman Jones	29 34	272 440	<i>9.4</i> 12.9	90t	1 3
2005	Bobby Wade	50	1,127	23.9	48	0	2007	Chris Davis	31	293	9.5	39	0
<b>2007</b>	Michael Griffin	18	422	23.9 23.4	48	0	2007	Chris Carr	32	323	10.1	44	0
2008	Chris Carr	35	984	28.1	<b>52</b>	0	2009	Alvin Pearman	11	112	10.1	18	0
2009	Kenny Britt	24	523	21.8	56	0	2010	Marc Mariani	27	329	12.2	87t	1
2010	Marc Mariani	60	1,530	<b>25.5</b>	98t	1	2011	Marc Mariani	46	490	10.7	79t	1
2011	Marc Mariani	32	748	23.4	49	Ó	2012	Darius Reynaud	31	410	13.2	81t	2
2012	Darius Reynaud	53	1,240	23.4	105t	1	2013	Darius Reynaud	18	135	7.5	35	0
2013	Leon Washington	16	481	30.1	95	0			. •			-	·
						_							

	INTE	RCE	PTION	S		SACKS				
Year	Player	No	Yds	Avg	Lg	TD	Year	Player	Total	
1960	Mark Johnston (CB)	4	42	10.5	33	0	1960	Don Floyd (DE)	4	
	Dennit Morris (LB)	4	32	8.0	26	0	1961	Doug Cline (LB)	6	
	Julian Spence (S)	4	5	1.3	5	0	1962	Ed Husmann (DT)	10	
1961	Jim Norton (S)	9	150	16.7	36	0	1963	Ed Husmann (DT)	5	
1962	Jim Norton (S)	8	75	9.4	36	0	1001	Gary Cutsinger (DE)	5	
1963	Fred Glick (S)	12	180	15.0	40	1	1964	Ed Husmann (DT)	4	
<i>1964</i> 1965	Pete Jaquess (CB)	8 9	141 156	<i>17.6</i> 17.3	98t	1 0	1065	Don Floyd (DE)	4 7	
1966	W.K. Hicks (CB) Jim Norton (S)	4	156 125	31.3	31 56	0	1965 1966	Gary Cutsinger (DE) Gary Cutsinger (DE)	, 5	
1000	Fred Glick (S)	4	47	11.8	41	0	1967	George Rice (DT)	6	
1967	Miller Farr (CB)	10	264	26.4	67	3	1968	Pat Holmes (DE)	6	
1968	Ken Houston (S)	5	160	32.0	66t	2	1969	Elvin Bethea (DE)	14	
1969	Miller Farr (CB)	6	48	8.0	35	0	1970	Elvin Bethea (DE)	9.5	
1970	Zeke Moore (CB)	6	85	14.2	32	0	1971	Elvin Bethea (DE)	13	
1971	Ken Houston (S)	9	220	24.4	48t	4	1972	Mike Tilleman (DT)	12	
1972	Bob Atkins (S)	2	37	18.5	34	0	1973	Elvin Bethea (DE)	17	
	John Charles (S)	2	6	3.0	6	0	1974	Ted Washington (LB)	11	
1973	Guy Roberts (LB)	4	55	13.8	27	0	1975	Curly Culp (DT)	11.5	
	Jeff Severson (S)	4	24	6.0	19	0	1976	Elvin Bethea (DE)	14.5	
1974	Bob Atkins (S)	6	85	14.2	36	0	1977	James Young (DE)	7.5	
1975	Zeke Moore (CB)	5	137	27.4	74	0	1978	Elvin Bethea (DE)	8	
1976	C.L. Whittington (S)	5	103	20.6	50	0	1979	Jesse Baker (DE)	15. <u>5</u>	
1977	Mike Reinfeldt (S)	5	78	15.6	30	0	1980	Mike Stensrud (DE)	7	
1978	Willie Alexander (CB)	5	51	10.2	29	0	1981	Jesse Baker (DE)	10	
1979	Mike Reinfeldt (S)	12	205	17.1	39	0	1982	Jesse Baker (DE)	7.5	
1980 1981	Jack Tatum (S) Greg Stemrick (CB)	7 3	100 94	14.3 31.3	35 38	0	1983 1984	Jesse Baker (DE) Jesse Baker (DE)	5.5 11	
1901	Carter Hartwig (DB)	3	78	26.0	36	0	1985	Jesse Baker (DE)	5.5	
1982	Robert Brazile (LB)	1	31	31.0	31	0	1986	Ray Childress (DE)	5	
	Gregg Bingham (LB)	1	8	8.0	8	0	1987	Ray Childress (DE)	6	
	Vernon Perry (S)	1	8	8.0	8	0	1988	Ray Childress (DE)	8.5	
1983	Willie Tullis (DB)	5	65	13.0	44	0		William Fuller (DE)	8.5	
1984	Willie Tullis (DB)	4	48	12.0	22	0	1989	Ray Childress (DE)	8.5	
1985	Steve Brown (CB)	5	41	8.2	22	0	1990	Sean Jones (DE)	12.5	
1986	Allen Lyday (S)	3	24	8.0	24	0	1991	William Fuller (DE)	15	
	Patrick Allen (CB)	3	20	6.7	18	0	1992	Ray Childress (DE)	13	
1987	Keith Bostic (S)	6	-14	-2.3	7	0	1993	Sean Jones (DE)	13	
1988	Jeff Donaldson (S)	4	29	7.3	23	0	1994	Lamar Lathon (DE)	8.5	
1989 1990	Steve Brown (CB) Richard Johnson (CB)	5 8	54 100	10.8 12.5	41 35	0 1	1995	Anthony Cook (DE)	<i>4.5</i> 4.5	
1990	Cris Dishman (CB)	6	100 61	10.2	43	0	1996	Henry Ford (DE) Anthony Cook (DE)	4.5 7.5	
1992	Jerry Gray (CB)	6	24	4.0	22	0	1990	Kenny Holmes (DE)	7.5 7	
1993	Marcus Robertson (S)	7	137	19.6	69	0	1007	Gary Walker (DT)	7	
1994	Darryll Lewis (CB)	5	57	11.4	20	Ö	1998	Lonnie Marts (LB)	4	
1995	Darryll Lewis (CB)	6	145	24.2	98t	1	1999	Jevon Kearse (DE)	14.5	
1996	Darryll Lewis (CB)	5	103	20.6	53	1	2000	Jevon Kearse (DE)	11.5	
1997	Darryll Lewis (CB)	5	115	23.0	47t	1	2001	Jevon Kearse (DE)	10.0	
	Marcus Robertson (S)	5	127	25.4	48	0	2002	Kevin Carter (DE)	10.0	
1998	Darryll Lewis (CB)	4	40	10.0	33	0	2003	Jevon Kearse (DE)	9.5	
1999	Samari Rolle (CB)	4	65	16.3	30	0	2004	Kevin Carter (DE)	6.0	
2000	Samari Rolle (CB)	7	140	20.0	81t	1	2005	Kyle Vanden Bosch (DE)	12.5	
2001	Andre Dyson (CB)	3	36	12.0	36	0	2006	Kyle Vanden Bosch (DE)	6.5	
2002	Samari Rolle (CB)	3 6	3 56	1.0 9.3	3 28	0 0	2007 2008	Kyle Vanden Bosch (DE)	12	
2002	Lance Schulters (S) Samari Rolle (CB)	6	141	9.5 23.5	20 52	0	2008	Albert Haynesworth (DT) Jacob Ford (DE)	8.5 5.5	
2003	Andre Dyson (CB)	6	135	22.5	44	0	2010	Jason Babin (DE)	12.5	
2005	Reynaldo Hill (CB)	3	88	29.3	52t	1	2010	Karl Klug (DT)	7.0	
2006	Chris Hope (S)	5	105	21.0	61t	1	2012	Derrick Morgan (DE)	6.5	
2007	Keith Bulluck (LB)	5	63	12.6	35	Ö	2013	Jurrell Casey (DT)	10.5	
2008	Michael Griffin (S)	7	172	24.6	83t	1		, (= -)		
2009	Cortland Finnegan (CB)		194	38.8	80	1				
2010	Michael Griffin (S)	4	50	12.5	28	0				
2011	Michael Griffin (S)	2	0	0.0	0	0				
	Jason McCourty (CB)	2	52	26.0	30	0				
2012	Michael Griffin (S)	4	59	14.8	33	0				
2042	Jason McCourty (CB)	4	<b>29</b>	7.3	<b>28</b>	0				
2013	Alterraun Verner (CB)	5	68	13.6	34	1				

## YEAR-BY-YEAR LEADERS

	IACKLE	:3 (SII	NCE 1974	)	
Year	Player	Solo	Assist	Total	
1974	Gregg Bingham (LB)	128	78	206	
1975	Gregg Bingham (LB)	110	75	185	
1976	Gregg Bingham (LB)	100	91	191	
1977	Gregg Bingham (LB)	95	95	190	
1978	Gregg Bingham (LB)	109	114	223	
1979	Gregg Bingham (LB)	100	103	203	
1980	Gregg Bingham (LB)	112	100	212	
1981	Gregg Bingham (LB)	112	60	172	
1982	Daryl Hunt (LB)	61	24	85	
1983	Gregg Bingham (LB)	87	48	135	
1984	Robert Abraham (LB)	106	92	198	
1985	Avon Riley (LB)	80	67	147	
1986	John Grimsley (LB)	112	87	199	
1987	Al Smith (LB)	46	56	102	
1988	John Grimsley (LB)	70	45	115	
1989	John Grimsley (LB)	73	30	103	
1990	Al Smith (LB)	78	26	104	
1991	Al Smith (LB)	101	45	146	
1992	Al Smith (LB)	70	52	122	
1993	Al Smith (LB)	67	28	95	
1994	Al Smith (LB)	97	45	142	
1995	Blaine Bishop (S)	75	22	97	
1996	Blaine Bishop (S)	73	36	100	
1997	Barron Wortham (LB)	61	36	97	
1998	Joe Bowden (LB)	88	57	145	
1999	Blaine Bishop (S)	83	30	113	
	Eddie Robinson (LB)	64	49	113	
2000	Randall Godfrey (LB)	97	72	169	
2001	Randall Godfrey (LB)	79	32	111	
2002	Keith Bulluck (LB)	116	64	180	
2003	Keith Bulluck (LB)	110	61	171	
2004	Keith Bulluck (LB)	108	63	171	
2005	Keith Bulluck (LB)	106	44	150	
2006	Keith Bulluck (LB)	107	54	161	
2007	David Thornton (LB)	97	43	140	
2008	Keith Bulluck (LB)	83	37	120	
2009	Stephen Tulloch (LB)	95	37	132	
2010	Stephen Tulloch (LB)	121	48	169	
2011	Jordan Babineaux (S)	81	36	117	
2012	Akeem Ayers (LB)	79	31	110	
2013	Bernard Pollard (S)	93	49	142	
	` '				

### **INDIVIDUAL RECORDS: SERVICE**

### Number of Games Played in Regular Season

1960-77: 14 games

1978-81,1983-86, 1988-present: 16 games

1982: 9 games

1987: 15 games

### **Most Seasons**

JJL OCU	30113
19	Bruce Matthews, 1983-2001
16	Elvin Bethea, 1968-83
13	Brad Hopkins, 1993-2005
12	Gregg Bingham, 1973-84
12	Mike Munchak, 1982-93
12	Craig Hentrich, 1998-09

### Most Seasons, Active

9	Michael Roos, 2005-13
9	David Stewart, 2005-13
9	Rob Bironas, 2005-13

### **Most Games Played**

or oun	ico i layou
296	Bruce Matthews, 1983-2001
210	Elvin Bethea, 1968-83
194	Brad Hopkins, 1993-2005
177	Craig Hentrich, 1998-2009
173	Gregg Bingham, 1973-84

160	Ray Childress, 1985-95
159	Mike Munchak, 1982-93
157	Keith Bulluck, 2000-09
152	Benji Olson, 1998-2007
151	Al Del Greco, 1991-2000
147	Robert Brazile, 1975-84
146	Ted Thompson, 1975-84
145	Zeke Moore, 1967-77
144	Rob Bironas, 2005-13
144	Ken Burrough, 1971-81
143	Michael Roos, 2005-13
141	Warren Moon, 1984-93

### Most Games Played, Active

144 Rob Bironas, 2005-13 143 **Michael Roos**, 2005-13

### Most Consecutive Games Played 232 Bruce Matthews, 1987-2001

232	Bruce Matthews, 1987-200
147	Robert Brazile, 1975-84
146	Craig Hentrich, 1998-2007
144	Rob Bironas, 2005-13
135	Elvin Bethea, 1968-77
135	Keith Bulluck, 2000-09
134	Gregg Bingham, 1973-81

128 Eddie George, 1996-2003

### Most Consecutive Games Played, Active

144	Rob Bironas, 2005-13
80	Chris Johnson, 2009-13
80	Nate Washington, 2009-13
74	Brett Kern, 2009-13
64	Alterraun Verner, 2010-13

#### **Most Consecutive Games Started**

229	Bruce Matthews, 1987-200
147	Robert Brazile, 1975-84
135	Elvin Bethea, 1968-77
134	Gregg Bingham, 1973-81
128	Eddie George, 1996-2003
127	Keith Bulluck 2001-09

### Most Consecutive Games Started, Active

ost consecutive cames clarted, Acti									
35	Jason McCourty, 2011-13								
32	Alterraun Verner, 2012-13								
29	Chris Johnson, 2012-13								
24	Michael Roos, 2012-13								

### INDIVIDUAL RECORDS: SCORING

#### **Most Seasons Leading Team TOUCHDOWNS** 9 Rob Bironas, 2005-13 **Most Consecutive PATs** 9 Rob Bironas, 2006-13 Al Del Greco, 1992-2000 285 Career 7 George Blanda, 1960-66 229 Al Del Greco, 1993-2000 74 Eddie George, 1996-2003 5 Tony Zendejas, 1985-90 79 Gary Anderson, 2003-04 73 Earl Campbell, 1978-84 76 Al Del Greco, 1991-93 58 Chris Johnson, 2008-13 75 Skip Butler, 1972-76 Most Consecutive Seasons Leading Team 51 Charlie Hennigan, 1960-66 Rob Bironas, 2005-13 49 Kenny Burrough, 1971-81 9 Al Del Greco, 1992-2000 Most Two-Point Conversions, Career Ernest Givins, 1986-94 George Blanda, 1960-66 Eddie George, 1996-2003 7 3 5 Tony Zendejas, 1985-89 3 Haywood Jeffires, 1987-95 Season 3 Steve McNair, 1995-2005 Earl Campbell, 1979 19 **POINTS** 18 Bill Groman, 1961 Most Two-Point Conversions, Season Haywood Jeffires, 1994 Game Career Billy Cannon, @ N.Y. Titans, Al Del Greco, 1991-2000 (322 PAT, 5 1,060 Most Two-Point Conversions, Game 12/10/61 246 FG) 26 times, last by Kenny Britt from Rob Bironas, 2005-13 (315 PAT, 1,032 Matt Hasselbeck vs. Chicago, Game, Opponent 239 FG) 11/4/12 (pass) 4 Art Powell, @ Oakland, 12/22/63 598 George Blanda, 1960-66 (4 TD, 301 4 Bob Hayes, @ Dallas, 12/20/70 PAT, 91 FG) Most Two-Point Conversions, Opponent, 4 Corey Dillon, @ Cincinnati, 12/4/97 548 Tony Zendejas, 1985-90 (197 PAT, Game 3 15 times, last by Arian Foster, vs. 117 FG) 2 Charles Johnson @ Pittsburgh, Houston, 10/23/11 Eddie George, 1996-2003 (74 TD, 3 450 11/1/98 (pass, pass) two-point) Most Consecutive Games Scoring TD 438 Earl Campbell, 1978-84 (73 TD) 8 Bill Groman, 1961 FIELD GOALS 5 Hoyle Granger, 1967 Season 5 Earl Campbell, 1979 Al Del Greco, 1998 (28 PAT, 36 FG) 136 Most Attempted, Career 5 Chris Sanders, 1995 Rob Bironas, 2007 (28 PAT, 35 FG) 133 295 Al Del Greco, 1991-2000 5 Kenny Britt, 2010 Al Del Greco, 1996 (35 PAT, 32 FG) 279 131 Rob Bironas, 2005-13 127 Rob Bironas, 2008 (40 PAT, 29 FG) 187 George Blanda, 1960-66 163 Tony Zendejas, 1985-90 Al Del Greco, 1993 (39 PAT, 29 FG) 126 POINTS AFTER TOUCHDOWNS 123 Gary Anderson, 2003 (42 PAT, 27 121 Skip Butler, 1972-77 Career Most Attempted, Season 322 Al Del Greco, 1991-2000 Most Seasons, 100 or More Points 40 Roy Gerela, 1969 George Blanda, 1960-66 301 8 Al Del Greco, 1992-93, 1995-2000 39 Al Del Greco, 1998 315 Rob Bironas, 2005-13 7 Rob Bironas, 2007-13 39 Rob Bironas, 2007 197 Tony Zendejas, 1985-90 2 George Blanda, 1960-61 38 Al Del Greco, 1996 Toni Fritsch, 1977-81 149 2 Tony Zendejas, 1988-89 37 Tony Zendejas, 1989 35 Al Del Greco, 1997 Season Season, Rookie 64 George Blanda, 1961 92 Tony Zendejas, 1985 (29 PAT, 21 Most Attempted, Game 48 George Blanda, 1962 Rob Bironas, @ Houston, 10/21/07 FG) 8 Tony Zendejas, 1988 86 Roy Gerela, 1969 (29 PAT, 19 FG) 6 George Blanda, vs. N.Y. Titans, 10/9/60 72 Bill Groman, 1960 (12 TD) Game 6 George Blanda, vs. Denver, 9/14/63 George Blanda, vs. N.Y. Titans, 8 6 Skip Butler, @ Cleveland, 10/12/75 Game 10/14/62 6 Al Del Greco, vs. Atlanta, 12/5/93 Billy Cannon, @ N.Y. Titans, 30 7 George Blanda, @ Denver, 11/5/61 12/10/61 (5 TD) George Blanda, vs. N.Y. Titans, 7 26 Rob Bironas, @ Hou., 10/21/07 (8 Most Attempted, Opponent, Game 11/19/61 FG. 2 PAT) Tom Dempsey, Philadelphia, 7 George Blanda, @ Oakland, 7 26 George Blanda, vs. L.A. Chargers, 12/22/63 9/18/60 (3 TD, 5 PAT, 1 FG) 6 Roy Gerela, Pittsburgh, 12/9/73 7 Teddy Garcia, vs. Cleveland, 6 Jim Breech, @ Cincinnati, 11/1/87 12/9/90 6 John Carney, @ San Diego, 9/19/93 Game, Opponent Art Powell, @ Oakland, 12/22/63 6 Sebastian Janikowski, @ Oakland, 24 Most Made, Opponent, Game 24 Corey Dillon, @ Cincinnati, 12/4/97 11/24/13 Stephen Gostkowski, @ New Eng-8 19 Horst Muhlmann, vs. Cincinnati, land, 10/18/09 12/17/72 Most Made, Career 7 Mason Crosby, @ Green Bay, 18 16 times, last by Arian Foster, vs. 246 Al Del Greco, 1991-2000 12/23/12 Houston, 10/23/11 239 Rob Bironas, 2005-13 7 Cotton Davidson, @ Oakland, 117 Tony Zendejas, 1985-90 12/22/63 Most Consecutive Games Scoring George Blanda, 1960-66 91 7 Horst Muhlmann, vs. Cincinnati, Toni Fritsch, 1977-81 67 Al Del Greco, 1994-00 81 12/17/72 46 Rob Bironas, 2006-08 7 Jim Breech, @ Cincinnati, 12/17/89 Most Made, Season 7 Sebastian Janikowski, @ Oakland, 36 Al Del Greco, 1998 35 Rob Bironas, 2007

12/13/04

Lawrence Tynes, vs. Kansas City,

32

29

Al Del Greco, 1996

Al Del Greco, 1993

7

### INDIVIDUAL RECORDS: SCORING

29 Rob Bironas, 2008 29 Rob Bironas, 2011

#### Most Made, Game

Rob Bironas, @ Houston, 10/21/07 \* 8 5 Al Del Greco, @ Philadelphia,

12/3/2000

Roy Gerela, vs. Miami, 9/28/69 5

\* Denotes NFL Record

#### Most Made, Opponent, Game

Tom Dempsey, vs. Philadelphia, 11/12/72

6 John Carney, @ San Diego, 9/19/93

5 Adam Vinatieri, @ Indianapolis, 12/1/13

5 Rian Lindell, @ Buffalo, 12/24/06

5 Mike Vanderjagt, vs. Indianapolis,

5 Steve Christie, vs. Buffalo, 9/18/94

5 Jim Breech, @ Cincinnati, 11/1/87

#### **Most Consecutive Field Goals Made**

Al Del Greco, 1998-99 20

Rob Bironas, 2007-08 20

Rob Bironas, 2010 20

20 Rob Bironas, 2011-12

19 Rob Bironas, 2007

18 Al Del Greco, 1995-96

14 Al Del Greco, 1999-2000

14 Rob Bironas, 2011

13 Al Del Greco, 1994-95

### Most Consecutive Games With Field Goal Made

20 Rob Bironas, 2009-10 Rob Bironas, 2006-07 19

13 Rob Bironas, 2011-12

12 Al Del Greco, 1998 12 Gary Anderson, 2003

Rob Bironas, 2008 12

10 George Blanda, 1964-65

10 George Blanda, 1966

#### **Longest Field Goal**

60 Rob Bironas, vs. Indianapolis,

12/3/06

56 Al Del Greco, vs. San Francisco,

10/27/96

56 Rob Bironas, @ Denver, 11/19/07

55 Rob Bironas, vs. Denver, 10/3/10

55 Rob Bironas, vs. Houston, 12/29/13

55 George Blanda, vs. San Diego, 12/3/61

54 George Blanda, @ Oakland, 11/11/62

Skip Butler, @ Buffalo, 9/19/76 54

Al Del Greco, vs. Kansas City, 54 9/20/92

### Longest Field Goal, Opponent

Matt Prater, @ Denver, 12/8/13 64 56 Jason Elam, Denver, 11/26/95

55 Chris Bahr, @ Cincinnati, 9/23/79

55 Matt Stover, Cleveland, 11/17/91

54 Jan Stenerud, Kansas City, 9/9/67

54 Gary Anderson, Pittsburgh, 12/8/91 54 Matt Bahr, @ N.Y Giants, 12/21/91 54 Ryan Longwell, Green Bay, 12/16/01

### Highest Field Goal Percentage, Career (100 made)

85.7 Rob Bironas, 2005-13, (239 of 279) 83.4 Al Del Greco, 1991-2000, (246 of

#### Season

Al Del Greco, 1998 (36 of 39) 923

Rob Bironas, 2010 (24 of 26) 923

90.6 Rob Bironas, 2011 (29 of 32)

89.7 Rob Bironas, 2007 (35 of 39)

87.9 Rob Bironas, 2008 (29 of 33)

87.1 Gary Anderson, 2003 (27 of 31)

87.1 Al Del Greco, 1995 (27 of 31)

86.2 Rob Bironas, 2013 (25 of 29)

85.3 Al Del Greco, 1993 (29 of 34)

85.0 Florian Kempf, 1983 (17 of 20)

### SAFETIES

#### Most Safeties, Career

2 Elvin Bethea (1968-83)

2 James Young (1977-79)

#### Most Safeties, Game

39 times, last by team vs. Chicago 1 (11/4/12), illegal use of hands penalty on Chicago in end zone

### INDIVIDUAL RECORDS: RUSHING

#### Most Seasons Leading Team

Eddie George, 1996-2003 8

6 Earl Campbell, 1978-84

6 Chris Johnson, 2008-13

4 Mike Rozier, 1985-90

### Most Consecutive Seasons Leading Team

Eddie George, 1996-2003 8

6 Earl Campbell, 1978-83 Chris Johnson, 2008-13 6

4 Mike Rozier, 1985-88

### **ATTEMPTS**

### Career

2.733 Eddie George, 1996-2003 1,979 Earl Campbell, 1978-84 Chris Johnson, 2008-13 1.742

1,000 Lorenzo White, 1988-94 910 Mike Rozier, 1985-90

Charles Tolar, 1960-66 773 Hoyle Granger, 1966-70, 72

Season

908

Eddie George, 2000 403 Earl Campbell, 1980 373 368 Earl Campbell, 1979 361 Earl Campbell, 1981

Game

Earl Campbell, vs. Seattle, 10/11/81 39

38 Earl Campbell, @ Kansas City, 10/12/80

37 Earl Campbell, vs. Cincinnati. 10/4/81

### Game, Opponent

39 Corey Dillon, @ Cincinnati, 12/4/97

Rodney Hampton, N.Y. Giants, 34 11/21/94

32 Greg Pruitt, Cleveland, 12/3/81

Tony Collins, @ New England, 32 11/28/82

### YARDS GAINED

### Career

10,009 Eddie George, 1996-2003 8,574 Earl Campbell, 1978-84 7 965 Chris Johnson, 2008-13 Lorenzo White, 1988-94 4,079 Hoyle Granger, 1966-70, 72 3,514

3.439 Steve McNair, 1995-05

3,426 Mike Rozier, 1985-90

### Season

2,006 Chris Johnson, 2009 1,934 Earl Campbell, 1980

1,697 Earl Campbell, 1979

1,509 Eddie George, 2000

1,450 Earl Campbell, 1978

### Season, Rookie

Earl Campbell, 1978 1,450 1,368 Eddie George, 1996

Chris Johnson, 2008 1 228 947 Rodney Thomas, 1995

756 Sid Blanks, 1964

652 Rob Carpenter, 1977

### Game

228 Chris Johnson vs. Jacksonville, 11/1/09

Billy Cannon, @ N.Y. Titans, 216

12/10/61 216 Eddie George, vs. Oakland, 8/31/97

Earl Campbell, @ Chicago, 11/16/80

### Game, Opponent

206

246 Corey Dillon, @ Cincinnati, 12/4/97 215 Eric Dickerson, @ L.A. Rams,

12/9/84

201 James Brooks, @ Cincinnati, 12/23/90

#### Longest Run

Chris Johnson, vs. N.Y. Jets, 94 12/17/12 (TD)

### INDIVIDUAL RECORDS: RUSHING

91	Chris Johnson, vs. Houston, 9/20/09 (TD)
91	Sid Blanks, vs. N.Y. Jets, 12/13/64
89	(TD) Chris Johnson vs. Jacksonville,
09	11/1/09 (TD)
85	Chris Johnson vs. Arizona, 11/29/09
	(11))

83 Chris Johnson @ Buffalo, 10/21/12

81 Earl Campbell, vs. Miami, 11/20/78

### Longest Run, Opponent

Wilbert Montgomery, @ Philadelphia, 12/19/82 (TD) 80 Donald Brown, @ Indianapolis, 12/18/11 (TD)

Corey Dillon at Cincinnati, 10/8/2000 80 (TD)

80 Wray Carlton, vs. Buffalo, 12/5/65 (TD)

79 Bill Mathis, @ N.Y. Jets, 11/21/65

### Most Seasons, 1,000 or More Yards

Eddie George, 1996-2000, 2002-03 7

6 Chris Johnson, 2008-13

5 Earl Campbell, 1978-81, 1983

Eight players, last by LenDale White 1 in 2007

#### Most Consecutive Seasons, 1,000 or More **Yards**

Chris Johnson, 2008-13 6 5 Eddie George, 1996-2000 Earl Campbell, 1978-81 4 2 Eddie George, 2002-03

#### Most Games, 200 or More Yards, Season

Earl Campbell, 1980

Three times, last by Chris Johnson, 1 2009

#### Most Games, 100 or More Yards, Career

Earl Campbell, 1978-84 36 Eddie George, 1996-03 35 Chris Johnson, 2008-13 11 Hoyle Granger, 1966-70, 1972 8 Mike Rozier, 1985-90

### Most Games, 100 or More Yards, Season

Chris Johnson, 2009 12 11 Earl Campbell, 1979 10 Earl Campbell, 1980 8 Chris Johnson, 2010 8 Eddie George, 1997 7 Hoyle Granger, 1967 7 Earl Campbell, 1978, 1983

#### Most Consecutive Games, 100 or More Yards

Chris Johnson, 2009-10 12 7 Earl Campbell, 1979 6 Earl Campbell, 1980 5 Eddie George, 1998

### AVERAGE GAIN

### Career (Minimum 750 attempts)

4.57 Chris Johnson (2008-13) 4.56 Hoyle Granger (1966-70, 1972) 4.33 Earl Campbell (1978-84) 4.08 Lorenzo White (1988-94)

#### Season

Chris Johnson, 2009 5.60 5.21 Sid Blanks, 1964 5.18 Earl Campbell, 1980 5.14 Gary Brown, 1993 5.05 Hoyle Granger, 1967

### TOUCHDOWNS

#### Career 73 Earl Campbell, 1978-84 64 Eddie George, 1996-2003 50 Chris Johnson, 2008-13 36 Steve McNair, 1995-2005 29 Lorenzo White, 1988-94 27 Mike Rozier, 1985-90

### Season

19 Earl Campbell, 1979 15 LenDale White, 2008 14 Eddie George, 2000 14 Chris Johnson, 2009

### Season, Rookie

13 Earl Campbell, 1978

#### Game

Earl Campbell, vs. Miami, 11/20/78 4 Lorenzo White, vs. Cleveland, 4 12/9/90

### Game, Opponent

Corey Dillon, @ Cincinnati, 12/4/97 3 7 times, last by Marshall Faulk, @ Ind., 9/4/94

#### Most Consecutive Games, Rushing Touchdown

Earl Campbell, 1979 5 Earl Campbell, 1981 4 4 Alonzo Highsmith, 1989 4 Gary Brown, 1993 4 Eddie George, 2000 4 LenDale White, 2008

3 11 times, last by Chris Johnson, 2009-10

### INDIVIDUAL RECORDS: PASSING

### **Most Seasons Leading Team**

10 Warren Moon, 1984-93 9 Dan Pastorini, 1971-79 8 Steve McNair, 1997-2003, 2005

### Most Consecutive Seasons Leading Team

10 Warren Moon, 1984-93 Dan Pastorini, 1971-79 9 7 George Blanda, 1960-66 7 Steve McNair, 1997-2003

### **ATTEMPTS**

#### Career

739

Warren Moon, 1984-93 4.546 3,871 Steve McNair, 1995-2005 2,784 George Blanda, 1960-66 2,767 Dan Pastorini, 1971-79 1.190 Vince Young, 2006-10 Kerry Collins, 2006-10 1,081 Pete Beathard, 1967-69 824

Ken Stabler, 1980-81

### Season

655 Warren Moon, 1991 584 Warren Moon, 1990 520 Warren Moon, 1993 518 Matt Hasselbeck, 2011 505 George Blanda, 1964 492 Steve McNair, 1998 Steve McNair, 2002 492

### Game

68 George Blanda, @ Buffalo, 11/1/64 George Blanda, vs. Oakland, 60 11/7/65

60 Billy Volek, @ Oakland, 12/19/04

#### Game, Opponent Colt McCoy, @ Cleveland, 10/2/11

61

59 Peyton Manning, @ Denver, 12/8/13 54 Matt Schaub, Houston, 12/19/10 54 Eric Zeier, @ Cleveland, 11/5/95 53 Mickey Slaughter, Denver, 12/20/64 53 Tommy Kramer, Minnesota, 12/21/80 53 Brian Sipe, @ Cleveland, 9/13/81

52 4 times, last by Bobby Hebert, vs. Atlanta, 12/5/93

### COMPLETIONS

### Career

2,632 Warren Moon, 1984-93 Steve McNair, 1995-2005 2,305 1,426 Dan Pastorini, 1971-79 1,347 George Blanda, 1960-66 689 Vince Young, 2006-10 613 Kerry Collins, 2006-10 Ken Stabler, 1980-81 458

#### Season

404 Warren Moon, 1991 362 Warren Moon, 1990 319 Matt Hasselbeck, 2011 Warren Moon, 1993 303 Steve McNair, 2002 301 293 Ken Stabler, 1980

## **INDIVIDUAL RECORDS: PASSING**

		INDIVI	DUAL RECORDS: PASSIN	G	
Game		I.		ı	TOUCHDOWNS
41	Warren Moon, vs. Dallas, 11/10/91	Game			TOUCHDOWNS
40	Billy Volek, @ Oakland, 12/19/04	527	Warren Moon, @ Kansas City,		
39	Billy Volek, @ San Diego, 10/3/04	321	12/16/90	Career	
37	George Blanda, @ Buffalo, 11/1/64	492	Billy Volek, @ Oakland, 12/19/04	196	Warren Moon, 1984-93
36	Ryan Fitzpatrick, vs. Arizona,	464	George Blanda, @ Buffalo, 10/29/61	165	George Blanda, 1960-66
30	12/15/13	404	George Blanda, & Bullalo, 10/29/01	156	Steve McNair, 1995-2005
36	Warren Moon, vs. Seattle, 11/7/93	Game, O	nnonent	96	Dan Pastorini, 1971-79
30	wanten woon, vs. Scattic, 11/1/55	425	Peyton Manning, @ Indianapolis,		
Game, Op	nonent	723	12/5/04	Season	0 51 1 1001
40	Colt McCoy, @ Cleveland, 10/2/11	407	Tom Flores, @ Oakland, 12/22/63	36	George Blanda, 1961
39	Peyton Manning, @ Denver, 12/8/13	406	Tony Romo, @ Dallas, 10/10/10	33	Warren Moon, 1990
37	Peyton Manning, @ Indianapolis,	397	Peyton Manning, @ Denver, 12/8/13	27	George Blanda, 1962
	11/3/02	389	Jim McMahon, @ San Diego,	24 24	Steve McNair, 2003
36	Tim Couch, Cleveland, 9/22/02		9/17/89	24	George Blanda, 1963
36	Peyton Manning, Indianapolis,	387	Boomer Esiason, @ Cincinnati,	24	George Blanda, 1960
	10/11/09		11/1/87	Gamo	
36	Drew Brees, New Orleans, 12/11/11	386	Eli Manning, @ N.Y. Giants, 9/26/10	Game 7*	George Blanda, vs. N.Y. Titans,
35	Matt Schaub, Houston, 12/19/10		<i>o,</i> <b>G</b>	'	11/19/61
35	Kyle Orton, Denver, 10/3/10	Most Sea	asons, 3,000 or More Passing Yards	6	George Blanda, vs. N.Y. Titans,
34	Mickey Slaughter, Denver, 12/20/64	6	Warren Moon, 1984-93		10/14/62
33	Matthew Stafford, Detroit, 9/23/12	5	Steve McNair, 1998, 2001-2003	5	Steve McNair, vs. Jacksonville,
32	Carson Palmer, @ Cincinnati,	3	George Blanda, 1960-66		12/26/99
	11/25/07		_	5	Warren Moon, at Cincinnati,
		Most Ga	mes, 400 or More Passing Yards,		10/11/92
COME	PLETION PERCENTAGE	Career		5	Warren Moon, at Cleveland,
COM	LETION I ENGLISTAGE	4	Warren Moon, 1984-93		11/18/90
Career (M	linimum 1,500 attempts)	2	Billy Volek, 2000-06	5	Warren Moon, vs. Cincinnati,
59.5	Steve McNair, 1995-2005 (2,305 of	2	George Blanda, 1960-66		10/14/90
39.3	3,871)	1	Ryan Fitzpatrick, 2013	* Tied	for NFL record
57.9	Warren Moon, 1984-93 (2,632 of	1	Jacky Lee, 1960-63; 1966-67		
37.3	4,546)	1	Steve McNair, 1995-2005	Game, O	pponent
51.5	Dan Pastorini, 1971-79 (1,426 of			6	Tom Flores, @ Oakland, 12/22/63
01.0	2,767)		mes, 400 or More Passing Yards,	6	Tom Brady, @ New England,
48.4	George Blanda, 1960-66 (1,347 of	Season			10/18/09
	2,784)	2	Billy Volek, 2004	5	Joe Namath, @ N.Y. Jets, 9/18/66
	_,, _ ,,	2	George Blanda, 1961	5	Craig Morton, @ Dallas, 12/20/70
Season		2	Warren Moon, 1991	5	Jim Kelly, Buffalo, 9/24/89
65.6	Cody Carlson, 1992 (149 of 227)	M 1 O	000 Mana Basalasa Vanda	5	Kerry Collins,@ Oakland, 12/19/04
64.7	Warren Moon, 1992 (224 of 346)		mes, 300 or More Passing Yards,	5	Ben Roethlisberger, @ Pittsburgh,
64.5	Ken Stabler, 1980 (293 of 454)	Career	Marran Maan, 1004 02		10/9/11
63.2	Chris Chandler, 1995 (225 of 356)	38 15	Warren Moon, 1984-93 George Blanda, 1960-66	4	10 times, last by Peyton Manning,
62.6	Steve McNair, 2000 (248 of 396)	15	George Biarida, 1900-00		@ Denver, 12/8/13
62.5	Steve McNair, 2003 (250 of 400)	Most Co.	mes, 300 or More Passing Yards,		
		Season	illes, 300 or More Fassing Tarus,		nsecutive Games, Touchdown Pass
Game (Mi	n. 15 attempts)	9	Warren Moon, 1990	23	Steve McNair, 2001-2002
93.8	Steve McNair, @ Pittsburgh, 9/28/03	6	Warren Moon, 1991	21	Warren Moon, 1990-91
	(15 of 16)	Ŭ	Walter Moon, 1001	17	Warren Moon, 1992-93
88.5	Chris Chandler, @ Cincinnati,	Most Co	nsecutive Games, 300 or More Pass-	14	George Blanda, 1964-65
	9/24/95 (23 of 26)	ing Yards	•		_
		4	Warren Moon, 1990	H	IAD INTERCEPTED
	YARDS GAINED	3	George Blanda, 1964		
		3	Warren Moon, 1985	Career	
Career		3	Warren Moon, 1991	189	George Blanda, 1960-66
33,685	Warren Moon, 1984-93		, , , , ,	166	Warren Moon, 1984-93
27,141	Steve McNair, 1995-2005	Longest	Pass Completion (All TDs)	139	Dan Pastorini, 1971-79
19,149	George Blanda, 1960-66	98	Jacky Lee (to Willard Dewveall), vs.		
16,846	Dan Pastorini, 1971-79		S.D., 11/25/62	Season	
8,098	Vince Young, 2006-10	95	George Blanda (to Dick Compton),	42	George Blanda, 1962
6,804	Kerry Collins, 2006-10		vs. Buffalo, 12/5/65	28	Ken Stabler, 1980
5,190	Ken Stabler, 1980-81	92	Jacky Lee (to Bill Groman), vs.	26	Warren Moon, 1986
5,128	Pete Beathard, 1967-69		Denver, 11/20/60		
				Game	O Plan 1 O P # 1 0/2/27
Season		_	Pass Completion, Opponent (All	6	George Blanda, @ Buffalo, 9/9/62
4,690	Warren Moon, 1991	TDs)		6	George Blanda, vs. Denver,
4,689	Warren Moon, 1990	94	Jack Kemp (to Glenn Bass), Buffalo,	00	11/14/65
3,631	Warren Moon, 1989		10/11/64	Game, O	• •
3,571	Matt Hasselbeck, 2011	90	John McCormick (to Bob Scarpitto),	6 6	Joe Namath, @ N.Y. Jets, 10/15/67 Bobby Hebert, Atlanta, 12/5/93
3 489	Warren Moon, 1986	1	@ Den 10/17/65	. 0	DUDDY HEDELL, AllaHla, IZ/J/3J

@ Den 10/17/65

3,489

Warren Moon, 1986

3,485 Warren Moon, 1993

6 5 Bobby Hebert, Atlanta, 12/5/93

Rick Norton, @ Miami, 11/23/69

### INDIVIDUAL RECORDS: PASSING

5	Keith Null, St. Louis, 12/13/09
4	8 times, last by Mark Sanchez, N.Y.
	Jets. 12/17/12

#### Most Consecutive Passes Attempted, No INT's

161 Kerry Collins, 2008 154 Billy Joe Tolliver, 1994

#### Most Attempts, No Interceptions, Game

Warren Moon, vs. Dallas, 11/10/91 56

### PASSER RATING

#### Career (minimum 1,500 attempts)

83.3 Steve McNair, 1995-05 80.4 Warren Moon, 1984-93 62.5 George Blanda, 1960-66 Dan Pastorini, 1971-79 61.0

### Season (minimum 14 att. per team game)

100.4 Steve McNair, 2003 96.8 Warren Moon, 1990 91.3 George Blanda, 1961 90.2 Steve McNair, 2001

#### Game (minimum 20 attempts)

Chris Chandler, @ Cincinnati, 158.3 9/24/95

146 8 Steve McNair, vs. Houston, 10/12/03 146.1 Warren Moon, @ Cleveland, 11/18/90

Warren Moon, vs. Buffalo, 11/26/90 145.1

143.1 Chris Chandler, vs. Denver, 11/26/95

### INDIVIDUAL RECORDS: PASS RECEIVING

### RECEPTIONS

### **Most Seasons Leading Team**

7 Ken Burrough, 1971-81 5 Haywood Jeffires, 1987-95 5 Frank Wycheck, 1996-2000

#### **Most Consecutive Seasons Leading Team**

Ken Burrough, 1974-79 6 5 Frank Wycheck, 1996-2000 4 Charlie Hennigan, 1961-64

4 Derrick Mason, 2001-04

3 Alvin Reed. 1968-70

#### Career 542

515 Haywood Jeffires, 1987-95 482 Frank Wycheck. 1995-2002 480 Drew Hill, 1985-91 453 Derrick Mason, 1997-2004 410 Charlie Hennigan, 1960-66 408 Ken Burrough, 1971-81

Ernest Givins, 1986-94

#### Season

101 Charlie Hennigan, 1964 Haywood Jeffires, 1991 100 Derrick Mason, 2004 96 Derrick Mason, 2003 95 94 Kendall Wright, 2013 90 Drew Hill, 1991 Haywood Jeffires, 1992 90

Game 13

> 10/13/61 13 Haywood Jeffires, @ N.Y. Jets, 10/13/91

13 Drew Bennett, @ Oakland, 12/19/04 Sid Blanks, @ San Diego, 9/12/64 12

Charlie Hennigan, @ Boston,

12 Charlie Hennigan, @ Buffalo,

11/1/64 12 Charlie Hennigan, vs. Boston,

11/29/64 12 Derrick Mason, vs. Baltimore,

11/12/01

12 Derrick Mason, @ NYG, 12/1/02

12 Derrick Mason, @ San Diego,

Drew Bennett, vs. KC, 12/13/04 12 Kendall Wright, vs. Arizona, 12

12/15/13

### Game, Opponent

Cris Carter, @ Minnesota, 10/8/95 12

12 Brian Westbrook, @ Philadelphia, 11/19/06

12 Chad Johnson, @ Cincinnati, 11/25/07

12 Reggie Wayne, @ Indianapolis, 12/30/07

11 Don Maynard, N.Y. Titans, 10/9/60

11 Robert Scarpitto, Denver, 12/20/64

Carl Pickens, @ Cincinnati, 11/13/94 11 11

Marvin Harrison, @ Indianapolis, 11/3/02

11 Andre Johnson, @ Houston, 12/14/08

11 Brandon Lloyd, Denver, 10/3/10

#### Most Consecutive Games, Pass Reception

Frank Wycheck, 1996-2002 Ernest Givins, 1988-93 82

76 Drew Hill, 1986-91 Nate Washington, 2009-13 71 Haywood Jeffires, 1990-93 53

52 Ken Burrough, 1973-77

### Most Seasons, 50 or More Pass Receptions

Ernest Givins, 1986-93 8 6 Drew Hill, 1985-86, 1988-91 6 Haywood Jeffires, 1990-95 6 Frank Wycheck, 1996-2001 5 Charlie Hennigan, 1961-64 5 Derrick Mason, 2000-04

3 Curtis Duncan, 1990-92

### YARDS

### Career

7,935 Ernest Givins, 1986-94 Drew Hill, 1985-91 7,477 6,907 Ken Burrough, 1971-81 6.823 Charlie Hennigan, 1960-66 Haywood Jeffires, 1987-95 6,119

#### Season

1,746 Charlie Hennigan, 1961 1,561 Charlie Hennigan, 1964

### Game

Charlie Hennigan, @ Bos-272 ton, 10/13/61 245 Haywood Jeffires, @ Kansas City, 12/16/90 233 Drew Bennett, vs. Kansas City,

12/13/04

Charlie Hennigan, @ Buffa-232 lo,10/29/61

225 Kenny Britt, vs. Philadelphia, 10/24/10

210 Drew Hill, @ Indianapolis, 12/22/85

### Game, Opponent

247 Art Powell, @ Oakland, 12/22/63 212 Don Maynard, @ N.Y. Jets, 10/20/69 210 Bake Turner, N.Y. Jets, 11/10/63

#### Longest Pass Reception (All TDs)

98 Willard Dewveall, vs. San Diego, 11/25/62 95

Dick Compton, vs. Buffalo, 12/5/65 92 Bill Groman, vs. Denver, 11/20/60

### Longest Pass Reception, Opponent (All TDs)

94 Glenn Bass. Buffalo. 10/11/64 90 Bob Scarpitto, @ Denver 10/17/65 86 Warrick Dunn, @ Atlanta, 11/23/03

#### Most Seasons, 1,000 or More Yds. Pass Receiving, Career

Derrick Mason, 2001-04 3 Charlie Hennigan, 1960-66

3 Drew Hill, 1985-91

### Most Cons. Seasons, 1,000 or More Yds. Pass Rec., Career

4 Derrick Mason, 2001-04 Charlie Hennigan, 1963-64 2 2 Tim Smith, 1983-84

### Most Games, 100 or More Yards Pass Receiving, Career

26 Charlie Hennigan, 1960-66 24 Drew Hill. 1985-91 18 Ernest Givins, 1986-94

### Most Games, 100 or More Yards Pass Receiving, Season

9 Charlie Hennigan, 1964

### **TOUCHDOWNS**

### Career

Charlie Hennigan, 1960-66 51 Ken Burrough, 1971-81 47 47 Drew Hill, 1985-91 47 Haywood Jeffires, 1987-95 Ernest Givins, 1986-94 46

### Season

17 Bill Groman, 1961

### **INDIVIDUAL RECORDS: PASS RECEIVING**

- 12 Bill Groman, 1960 Charlie Hennigan, 1961 12 12 Charles Frazier, 1966
- Game
  - 17 times, last by Kenny Britt, vs. 3 Philadelphia, 10/24/10

### Game, Opponent

Art Powell, @ Oakland, 12/22/63 4 Bob Hayes, @ Dallas, 12/20/70 9 times, last by Dante Rosario, @ 3 San Diego, 9/16/12

#### **Most Consecutive Games Catching TD Pass**

- 8 Bill Groman, 1961
- 5 Chris Sanders, 1995
- 5 Kenny Britt, 2010
- 4 Bill Groman, 1960
- 4 Charlie Hennigan, 1961
- 4 Dave Casper, 1982
- 4 Willie Davis, 1996
- Kevin Dyson, 2001

- 4 Justin McCareins, 2003
- 4 Kenny Britt, 2010-11

### **RECEIVING AVERAGE**

### Career (minimum 200 receptions)

- 16.9 Ken Burrough, 1971-81
- 16.6 Charlie Hennigan, 1960-66
- Drew Hill, 1985-91 15.6
- 15.1 Tim Smith, 1980-86
- Drew Bennett, 2001-06 14.8
- 14.8 Nate Washington, 2009-13
- Ernest Givins, 1986-94 14.6
- 13.5 Derrick Mason, 1997-04

#### Season (minimum 32 receptions per 16 games)

- 23.5 Chris Sanders, 1995
- 23.5 Bill Groman, 1961
- 22.0 Charlie Joiner, 1971
- 21.3 Charlie Hennigan, 1961
- 20.5 Bill Groman, 1960
- 20.2 Drew Hill, 1987

#### 20.1 Ken Burrough, 1975 19.8 Charley Frazier, 1966

#### Game (minimum 3 receptions)

- 60.7 Bill Groman, vs. Den, 11/20/60 (3
- 46.3 Willard Dewveall, at SD, 11/25/62 (3
- 44.7 Bill Groman, vs. Den, 11/05/61 (3
- 42.0 Ernest Givins, at Cle, 11/22/87 (3 rec.)
- 41.3 Drew Bennett, at Ind, 12/05/04 (3 rec.)
- 40.7 Derrick Mason, vs. Cle, 12/02/01 (3
- Butch Woolfolk, vs. Mia, 09/08/85 (3 40.0 rec.)

### INDIVIDUAL RECORDS: PUNTING

### **PUNTS**

#### Career

- Craig Hentrich, 1998-09 861 519 Jim Norton, 1960-68 Cliff Parsley, 1977-82 429 359 Brett Kern, 2009-13 316 Dan Pastorini, 1971-79
- Greg Montgomery, 1988-93 310

### Season

96 Rich Camarillo, 1994 93 Cliff Parsley, 1979 91 Cliff Parsley, 1978

#### Game

- Rich Camarillo, vs. Pittsburgh, 11 11/6/94
- 11 Rich Camarillo, @ Pittsburgh, 12/3/95
- 9 times, last by Brett Kern, vs. N.Y. 10 Jets, 12/17/12

#### Game, Opponent

- Wayne Crow, @ Oakland, 9/11/60 11 11 Bob Parsons, Chicago, 11/6/77 Mark Royals, Pittsburgh, 11/6/94 11 10 7 times, last by Donnie Jones,
- Houston, 12/2/12

#### **Longest Punt**

- Jim Norton, vs. Kansas City, 11/22/64
- 78 Craig Hentrich, @ Pittsburgh,
- Greg Montgomery, @ San Diego, 77
- 75 Craig Hentrich, vs. Indianapolis, 10/27/08

#### **Longest Punt, Opponent**

- 78 Paul Maguire, @Buffalo, 9/21/69 Marv Bateman,@Buffalo, 9/19/76 78
- Chris Hanson, Jacksonville, 74
  - 11/20/05

### **AVERAGE GROSS YARDS**

### Career (minimum 250 attempts)

- 44.4 Brett Kern, 2009-13
- 43.6 Greg Montgomery, 1988-93
- Craig Hentrich, 1998-2009 42.9
- Jim Norton, 1960-68 42.1

#### Season

- Brett Kern, 2012 47.6
- Craig Hentrich, 1998 47.2
- 46.9 Greg Montgomery, 1992
- 45.6 Greg Montgomery, 1993
- Greg Montgomery, 1990 45.0
- 44.4 Reggie Roby, 1996

### Game (4 punts)

- 59.2 Greg Montgomery, vs. Buffalo, 12/27/92
- 57.6 Greg Montgomery @San Diego,
- 57.5 Craig Hentrich vs. Jacksonville, 11/4/01
- 55.3 Craig Hentrich vs. Pittsburgh, 11/15/98
- 53.5 Brett Kern at Seattle, 1/3/10

### Game, Opponent (4 punts)

- Rohn Stark, @ Indianapolis, 9/13/92 58.3
- 55.4 Brad Maynard, vs. N.Y. Giants, 10/1/00
- 55.3 Dave Jennings, @ N.Y. Giants, 12/5/82
- 55.1 Paul Maguire, @ Buffalo, 9/21/69
- 55.0 Lee Johnson, vs. Cincinnati, 10/24/93

## **AVERAGE NET YARDS** (SINCE 1976)

### Career (minimum 250 attempts)

39.8 Brett Kern, 2009-13

36.6

- 37.2 Craig Hentrich, 1998-09

#### 32.3 Cliff Parsley, 1977-82

### Season (minimum 40 attempts per 16 games)

- 40.4 Brett Kern. 2012
- Brett Kern, 2013 39.7
- 39.4 Brett Kern, 2011
- 39.2 Craig Hentrich, 1998
- Greg Montgomery, 1993 39.1
- 39.1 Brett Kern, 2010
- 38.1 Craig Hentrich, 1999
- 38.0 Craig Hentrich, 2004
- Reggie Roby, 1996 38.0

### Game (minimum 4 punts)

- Greg Montgomery vs. San Diego, 49.8 9/19/93
- 49.4 Greg Montgomery vs. Buffalo,
- 49.0 Brett Kern at Jacksonville, 11/25/12
- 48.6 Brett Kern at San Diego, 9/16/12
- 48.5 Craig Hentrich vs. Jacksonville, 11/4/01
- 48.0 Brett Kern at Miami. 11/11/12
- 46.6 Brett Kern at Houston, 9/15/13
- 46.5 Brett Kern at Seattle, 1/3/10
- 46.3 Craig Hentrich vs. Houston, 9/20/09 45.8 Brett Kern at Houston, 1/1/12
- 45.8 Brett Kern at Buffalo, 12/4/11

### Game, Opponent (minimum 4 punts)

- Rohn Stark, @ Indianapolis, 9/13/92 59.5
- 49.8 Pat McAfee, @ Indianapolis, 12/9/12
- Shane Lechler, vs. Oakland, 9/12/10 49 5
- 49.3 Josh Miller, vs. Pittsburgh, 11/21/99
- 48.0 Ben Graham, vs. Arizona, 11/29/09
- 48.0 Brian Hansen, vs. N.Y. Jets,
- 47.0 Bryan Anger, @ Jacksonville, 11/25/12

12/24/94

- 46.8 Bryan Barker, vs. Jacksonville,
- 46.8 John Hekker, @ St. Louis, 11/3/13

Greg Montgomery, 1988-93

### INDIVIDUAL RECORDS: PUNT RETURNS

#### Most Seasons Leading Team 87 Billy Johnson, vs. Cleveland, YARDS GAINED Carl Roaches, 1980-84 10/16/77 5 Derrick Mason, 1998-2001, 2004 87 Marc Mariani, vs. Washington, Career 4 Billy Johnson, 1974-80 11/21/10 2,040 Billy Johnson, 1974-80 4 Bobby Jancik, 1962-67 83 Billy Johnson, vs. Miami, 11/16/75 1,590 Derrick Mason, 1997-2004 1,095 Carl Roaches, 1980-84 **Most Consecutive Seasons Leading Team** Longest Return, Opponent (All TDs) 819 Marc Mariani, 2010-11 Carl Roaches, 1980-84 Bill Baird, N.Y. Jets, 11/10/63 93 771 Willie Drewrey, 1985-88, 1993 4 Billy Johnson, 1974-80 Jon Staggers, Green Bay, 11/19/72 85 4 Bobby Jancik, 1962-67 83 Phillip Buchanan, @ Oakland, Season 4 Derrick Mason, 1998-2001 9/29/02 Derrick Mason, 2000 662 82 Keith Moody, Buffalo, 10/15/78 612 Billy Johnson, 1975 82 Corey Sawyer, Cincinnati, 9/25/94 **PUNT RETURNS** 539 Billy Johnson, 1977 Game YARDAGE AVERAGE Career 160 Darius Reynaud, vs. Jacksonville, 182 Derrick Mason, 1997-2004 12/30/12 Billy Johnson, 1974-80 155 Career 127 Billy Johnson, vs. Cincinnati, 151 Carl Roaches, 1980-84 13.2 Billy Johnson, 1974-80 10/5/75 104 Willie Drewrey, 1985-88, 1993 117 Derrick Mason, vs. Cleveland, Season 11/19/2000 Season 15.4 Billy Johnson, 1977 113 Billy Johnson, @ San Francisco, Derrick Mason, 2000 51 Carl Roaches, 1980 47 **TOUCHDOWNS** Billy Johnson, vs. Cleveland, 110 46 Marc Mariani, 2011 10/16/77 41 Willie Drewrey, 1993 Career 104 Billy Johnson, @ Cleveland, 9/22/74 40 Billy Johnson, 1975 5 Billy Johnson, 1974-80 104 Carl Roaches, @ Cincinnati, 9/28/80 39 Carl Roaches, 1981 4 Pacman Jones, 2005-06 103 Billy Johnson, vs. N.Y. Jets, 9/18/77 38 Billy Johnson, 1976 103 Marc Mariani, @ Carolina, 11/13/11 Season 101 Pacman Jones, vs. New England, Game Billy Johnson, 1975 3 12/31/06 8 Pacman Jones, @ Miami, 12/24/05 3 Pacman Jones, 2006 7 Billy Johnson, vs. Tampa Bay, Game, Opponent 9/12/76 Game Pete Athas, New Orleans, 10/3/76 161 7 Willie Drewrey, vs. Indianapolis, 2 Darius Reynaud, vs. Jacksonville 133 Bruce Taylor, San Francisco, 11/23/86 (69 and 81 yards), 12/30/12 11/15/70 1 19 times, last by Tommie Campbell 126 Billy Johnson, Boston, 11/5/67 Game, Opponent (65 yds), vs. Detroit, 9/23/12 105 Dennis Northcutt, Cleveland, Mike Fuller, San Diego, 12/17/78 7 Ron Fellows, Dallas, 12/13/82 Game, Opponent R.W. McQuarters, Chicago, 11/14/04 102 7 Eric Metcalf, Cleveland, 11/8/92 12 times, last by Glenn Martinez (80 100 Jon Staggers, Green Bay, 11/19/72 6 4 times, last by Rick Upchurch, yds), @ Denver, 11/19/07 Den., 12/4/77 Longest Punt Return (All TDs) 90 Pacman Jones, @ Philadelphia, 11/19/06 INDIVIDUAL RECORDS: KICKOFF RETURNS 53 Mel Gray, 1995 7 David Dunn, @ Cincinnati, 9/24/95 KICKOFF RETURNS 50 Mel Gray, 1996 7 Aveion Cason, @ Detroit, 11/27/08 Bobby Wade, 2006 50 7 Deji Karim, @ Jacksonville, **Most Seasons Leading Team** 45 Bobby Jancik, 1963 10/18/10 Billy Jancik, 1962-67 4 43 Pacman Jones, 2005 4 Billy Johnson, 1974-80 42 Mike Archie, 1998 YARDS GAINED 4 Carl Roaches, 1980-84 42 Derrick Mason, 2000 **Most Consecutive Seasons Leading Team** Career Game Billy Johnson, 1974-77 4,185 Bobby Jancik, 1962-67 8 Bobby Jancik, vs. Boston, 12/8/63 3,496 Derrick Mason, 1997-2004 8 Bobby Jancik, @ Oakland, 12/22/63 Career Carl Roaches, 1980-84 3 276 8 Jason McAddley, vs. Denver, 158 Bobby Jancik, 1962-67 2,902 Billy Johnson, 1974-80 12/25/04 156 Derrick Mason, 1997-2004 2,592 Mel Gray, 1995-97 150 Carl Roaches, 1980-84 Game, Opponent 121 Billy Johnson, 1974-80 Season 8 Brian Baschnagel, Chicago, 11/6/77 111 Mel Gray, 1995-97 1,530 Marc Mariani, 2010 8 Antonio Chatman, @ Green Bay, 1.317 Bobby Jancik, 1963 Season 1,240 Darius Reynaud, 2012 7 Bo Roberson, @ Oakland, 12/22/63 60 Marc Mariani, 2010

Glyn Milburn, Denver, 11/26/95

7

53

Darius Reynaud, 2012

1,224

1,194

Mel Gray, 1996

Bobby Wade, 2006

### INDIVIDUAL RECORDS: KICKOFF RETURNS

1.183 Mel Gray, 1995 1,132 Derrick Mason, 2000 1,127 Pacman Jones, 2005

Game

240 Bobby Jancik, @ Oakland, 12/22/63 221 Bobby Jancik, vs. Boston, 12/8/63 Leon Washington, @ Denver, 209 12/8/13

Game, Opponent

185 Brian Baschnagel, Chicago, 11/6/77 178 Glyn Milburn, Denver, 11/26/95 168 Deji Karim, @ Jacksonville, 10/18/10 167 LaRod Stephens-Howling, Arizona,

11/29/09

Longest Kickoff Return (All TDs)

105 Darius Reynaud, vs. Detroit, 9/23/12 104 Ken Hall, @ N.Y. Titans, 10/23/60 103 Bob Gresham, @ Cincinnati, 9/23/73 101 Derrick Mason, @ Cincinnati, 11/18/01

100 Marc Mariani (16 vards) & Tommie Campbell (84 yards), vs. Tampa Bay, 11/27/11

98 Marc Mariani, vs. Denver, 10/3/10 97 Carl Roaches, vs. Pittsburgh,

9/18/83

96 Carl Roaches, vs. Cincinnati, 10/4/81

Longest Kickoff Return, Opponent (All TDs)

Eric Metcalf, Cleveland, 12/9/90 101 100 Art Baker, @ Buffalo, 9/9/62 100 Goldie Sellers, @ Denver, 10/2/66 99 Tremain Mack, @ Cincinnati, 11/14/99 99 LaRod Stephens-Howling, Arizona, 11/29/09

98 Alvis Whitted, Jacksonville, 12/26/99

97 Marc Logan, Miami, 10/1/89

### **AVERAGE YARDAGE**

Career (75 returns)

26.5 Bobby Jancik, 1962-67 24.8 Marc Mariani, 2010-11 24.0 Billy Johnson, 1974-80

23.4 Mel Gray, 1995-97 22.4

Derrick Mason, 1997-2004

21.8 Carl Roaches, 1980-84

Season

313 Ken Hall, 1960 30.3 Bobby Jancik, 1962

### **TOUCHDOWNS**

Career

Billy Johnson, 1974-80 2 Carl Roaches, 1980-84

Season

16 times, last by Darius Reynaud, 1

Game

16 times, last by Darius Reynaud, vs. Detroit, 9/23/12

Game, Opponent

1 11 times, last by Brad Smith, @ Buffalo, 10/21/12

### **INDIVIDUAL RECORDS: COMBINED YARDS**

Combined Yards = Rushing + Receiving + Interception Returns + Kickoff Returns + Punt Returns + Fumble Returns

Career

12,153 Eddie George, 1996-03 (10,009 rushing, 2,144 receiving)

11,202 Derrick Mason, 1997-2004 (6,114 rec., 3,496 KO returns, 1,590 PR, 2 rushina)

9,985 Chris Johnson, 2008-2013 (7,966 rushing, 2,003 receiving, 17 KO returns)

9,292 Earl Campbell, 1978-84 (8,574 rushing, 718 receiving)

Ernest Givins, 1986-94 (7,935 re-8,704 ceiving, 397 PR, 345 rushing, 27 KO returns)

7,500 Drew Hill, 1985-91 (1 rushing, 7,477 receiving, 22 KO returns)

7.421 Ken Burrough, 1971-81 (6,907 receiving, 455 KO returns, 59 rushing)

Season

Derrick Mason, 2000 (1 rushing, 895 2,690 receiving, 1,132 kickoff returns, 662 punt returns)

2.509 Chris Johnson, 2009 (2,006 rushing, 503 receiving)

2,043 Billy Cannon, 1961, (948 rushing, 586 receiving, 70 punt returns, 439 kickoff returns)

Derrick Mason, 2001, (1,128 receiv-2,004 ing, 748 kick returns, 128 punt returns)

1,981 Earl Campbell, 1980, (1,934 rushing, 47 rec.)

1.962 Eddie George, 2000 (1,509 rushing, 453 rec.)

Game

373 Billy Cannon, @ N.Y. Titans, 12/10/61

### INDIVIDUAL RECORDS: YARDS FROM SCRIMMAGE

### Scrimmage Yards = Rushing + Receiving

### Career

12,153 Eddie George, 1996-2003 (10,009 rushing, 2,144 receiving) 9.968 Chris Johnson, 2008-2013 (7,966

rushing, 2,003 receiving) Earl Campbell, 1978-1984 (8,574 9,292 rushing, 718 receiving)

8,280 Ernest Givins, 1986-1994 (345 rushing, 7,935 receiving)

7,478 Drew Hill, 1985-1991 (1 rushing, 7,477 receiving)

### Season

\*2,509 Chris Johnson, 2009 (2,006 rushing, 503 receiving)

1,981 Earl Campbell, 1980 (1,934 rushing, 47 receiving)

Eddie George, 2000 (1,509 rushing, 1 962 453 receiving)

\* Denotes NFL Record

#### Game

330 Billy Cannon, @ N.Y. Titans,

284 Chris Johnson, vs. Houston, 9/20/09 249 Eddie George, vs. Oakland, 12/9/99

### **INDIVIDUAL RECORDS: INTERCEPTIONS**

### **Most Seasons Leading Team**

- 5 Darryll Lewis, 1991-98
- 4 Samari Rolle, 1998-04
- 4 Michael Griffin, 2008, 2010-12
- 3 Jim Norton, 1960-68

### **Most Consecutive Seasons Leading Team**

5 Darryll Lewis, 1994-98

#### Career

- 45 Jim Norton, 1960-68
- 31 Cris Dishman, 1988-96
- 30 Freddy Glick, 1961-66
- 27 Tony Banfield, 1960-65
- 27 W.K. Hicks, 1964-69
- 27 Darryll Lewis, 1991-98
- 26 Mike Reinfeldt, 1976-83
- 25 Ken Houston, 1967-72
- 24 Zeke Moore, 1967-77
- Willie Alexander, 1971-79Samari Rolle, 1998-2004

#### Season

- 12 Freddy Glick, 1963
- 12 Mike Reinfeldt, 1979
- 10 Miller Farr, 1967

#### Game

3 Eight players, last by Keith Bulluck,@ New Orleans, 9/24/07

### Game, Opponent

- 4 Bobby Hunt, @ Kansas City, 10/4/64
- 3 8 times, last by Glover Quin, @
  - Houston, 11/28/10

### **Consecutive Games Intercepted By**

- 5 Pete Jaquess, 1964
- 4 Freddy Glick, 1963

- 4 Jim Norton, 1967
  - Miller Farr, 1967
- 4 Cris Dishman, 1991, 1993
- 4 Bo Orlando, 1991
- 4 Michael Griffin, 2010

### YARDS GAINED

#### Career

4

- 650 Ken Houston, 1967-72
- 592 Jim Norton, 1960-68
- 540 Darryll Lewis, 1991-98
- 457 W.K. Hicks, 1964-69

#### Season

- 264 Miller Farr, 1967
- 220 Ken Houston, 1971
- 205 Mike Reinfeldt, 1979

#### Game

- 128 Miller Farr, @ N.Y. Jets, 10/15/67
- 115 Michael Griffin, vs. Pittsburgh,
  - 12/21/08
- 109 **Zach Brown**, vs. Jacksonville, 12/30/12

#### .\_....

- Game, Opponent 177 Charlie McNeil, @ San Diego,
  - 9/24/61
  - 108 Bobby Hunt, @ Kansas City, 10/4/64
  - 100 Rod Woodson, @ Oakland, 9/29/02

#### Longest Interception Returns (All TDs)

- 99 Cortland Finnegan, vs. Houston,
- 9/21/08
- 98 Pete Jaquess, @ Oakland, 9/19/6498 Darryll Lewis, @ Chicago, 10/22/95
- 97 Jordan Babineaux, @ Cleveland,
  - 10/2/11

95 Willie Alexander, @ Green Bay, 9/25/77

## Longest Interception Returns, Opponent (All TDs)

- 98 Bob Suci, @ Boston, 11/1/63
  - 95 Marlon McCree, @ Houston, 12/21/03
  - 91 Booker Edgerson, @ Buffalo,
  - 86 Glen Edwards, Pittsburgh, 9/30/73
  - 85 Adam Archuleta, @ St. Louis,
    - 9/25/05
  - 82 Rod Woodson, @ Oakland, 9/29/02

### **TOUCHDOWNS**

#### Career

- 9 Ken Houston, 1967-72
- 5 Miller Farr, 1967-69
- 5 Darryll Lewis, 1991-98

#### Season

4 Ken Houston, 1971

#### Game

- 2 Zach Brown, vs. Jacksonville,
  - 12/30/12
- 2 Miller Farr, vs. Buffalo, 12/7/68
- 2 Ken Houston, vs. San Diego,
  - 12/19/71

### Game, Opponent

- 2 Lemar Parrish, Cincinnati, 12/17/72
- 1 many times, last by Antoine Cason
  - vs. Arizona, 12/15/13

### **INDIVIDUAL RECORDS: SACKS**

#### Career

105 Elvin Bethea, 1968-83
 74.5 Ray Childress, 1985-95
 66 Jesse Baker, 1979-87

### Season

17 Elvin Bethea, 1973 15.5 Jesse Baker, 1979 15 William Fuller, 1991

### Game

14.5

- 4 Ed Hussmann, vs. Dallas, 11/4/62
- 4 Ed Hussmann, vs. N.Y. Jets,

Jevon Kearse, 1999

11/14/62

- 4 Elvin Bethea, @ San Diego,
- 4 Jesse Baker, vs. Kansas City, 9/16/79
- 4 William Fuller, vs. Pittsburgh,
- 11/28/93 3.5 Jason Jones, vs. Pittsburgh, 12/21/08
- 3 34 times, last by Kyle Vanden Bosch, vs. NY Jets, 12/23/07

### Consecutive Games, One or More Sacks

Jessie Baker, 1979

- 8 Curley Culp, 1974-75
- 8 Jevon Kearse, 1999
- 7 Sean Jones, 1990

6

- Jessie Baker, 1981-82Jevon Kearse, 2003
- 5 William Fuller, 1991

### Most Games with Two or More Sacks, Career

- 26 Elvin Bethea, 1968-83
- 13 Jessie Baker, 1979-87
- 13 Ray Childress, 1985-9512 Sean Jones, 1988-93
- 9 Jevon Kearse, 1999-2003

### INDIVIDUAL RECORDS: FUMBLE RETURNS

#### Opponents' Fumble Returned for TD's, Career

- Keith Bulluck, 2000-08 4
- 3 Doug Cline, 1960-66
- 3 Marcus Robertson, 1991-99
- 2 Johnny Peacock, 1969-70
- 2 Robert Lyles, 1984-90
- 2 Ray Childress, 1985-93
- 2 Cris Dishman, 1988-93
- 2 Antwan Odom, 2004-07

#### Opponents' Fumble Returned for TD's, Season

- Doug Cline, 1961
- 2 Marcus Robertson, 1997
- 2 Antwan Odom, 2005

#### Opponents' Fumble Returned for TD's, Game

52 times, last by Jason McCourty, at Seattle, 10/13/13

#### Longest Fumble Return (All TDs)

- C.L. Whittington, @ New Orleans,
- 93 Robert Lyles, @ Cincinnati, 10/19/86
- 92 Cortland Finnegan, vs. Jacksonville,

12/17/06

### INDIVIDUAL RECORDS: BLOCKED KICKS

#### Blocked Punts Returned for Touchdowns, Career

2 Cris Dishman, 1988-96

#### **Blocked Punts Returned for Touchdowns,** Game

1 13 times, last by Jason McCourty, vs. Indianapolis, 10/30/11

#### Blocked Field Goals Returned for Touchdowns. Game

1 Mark Johnston, 62 yards (11/26/61 vs. Denver)

- 1 Tony Banfield, 50 yards (12/9/62 vs. Oak )
- 1 Ken Houston, 71 yards (10/15/67 @ N.Y. Jets)
- 1 Donald Mitchell, 69 yards (10/21/01 @ Detroit)

#### **Blocked Field Goal, Last Time**

Bernard Pollard vs. San Diego, 9/22/13

#### **Blocked Punt, Last time**

Tim Shaw vs. Pittsburgh, 10/11/12

### TEAM RECORDS: GAMES WON & LOST

### **GAMES WON**

#### **Most Consecutive Games Won**

(Dec. 16, 2007-Nov. 16, 2008) 13 11 (Oct. 17, 1993-Jan. 2, 1994)

#### **Most Consecutive Games Without Defeat**

(Dec. 16, 2007-Nov. 16, 2008) 13 11 (Oct. 13, 1961-Sept. 9, 1962) 11 (Oct. 17, 1993-Jan. 2, 1994)

### Most Games Won, Season

13 (1999, 2000, 2008) 12 (1993, 2003)

11 (1962, 1979, 1980, 1991, 2002)

### Most Consecutive Games Won, Season

(Oct. 17, 1993-Jan. 2, 1994)

#### Most Consecutive Games Won, Start of Season

10 (Sept. 7-Nov. 16, 2008) 3 (Sept. 12-Sept. 26, 1999)

#### Most Consecutive Games Won, End of Season

11 (Oct. 17, 1993-Jan. 2, 1994)

#### Most Consecutive Games Without Defeat. Season

11 (Oct. 17, 1993-Jan. 2, 1994)

#### Most Consecutive Games w/out Defeat, Start of Season

10 (Sept. 7-Nov. 16, 2008) 3 (Sept. 12-Sept. 26, 1999) 3 (Sept. 1-Sept. 16, 1991)

#### Most Consecutive Games w/out Defeat, End of Season

(Oct. 17, 1993-Jan. 2, 1994)

### Most Home Games Won, Season

8 (1999)7 (1988, 1991, 1993, 2000, 2003, 2008)

### **Most Consecutive Home Games Won**

12 (Sept. 12, 1999-Nov. 5, 2000) 10 (Oct. 6, 2002-Nov. 16, 2003) 9 (Dec. 6, 1987-Nov. 20, 1988) 9 (Nov. 26, 1990-Nov. 17, 1991)

#### Most Consecutive Home Games Without Defeat

(Sept. 12, 1999-Nov. 5, 2000) 12 10 (Oct. 6, 2002-Nov. 16, 2003) 9 (Dec. 6, 1987-Nov. 20, 1988) 9 (Nov. 26, 1990-Nov. 17, 1991)

### Most Road Games Won, Season

(1996, 2000, 2008)

### Most Consecutive Road Games Won

8 (Dec. 16, 2007-Nov. 27, 2008) 5 (Oct. 29, 1961-Sept. 9, 1962) 5 (Oct. 17-Dec. 25, 1993) 5 (Nov. 19, 2006-Sept. 24, 2007)

#### Most Consecutive Road Games Without **Defeat**

8 (Dec. 16, 2007-Nov. 27, 2008) 6 (Oct. 13, 1961-Sept. 9, 1962)

### Most Shutout Games Won or Tied, Season

(1966, 1977, 1993)

#### Overtime Wins, Regular Season

30-27 (@ Cincinnati, 9/23/79) 27-24 (vs. N.Y. Jets, 10/28/79)

### TEAM RECORDS: GAMES WON & LOST

23-20 (vs. Pittsburgh, 12/2/84) 17-14 (@ Indianapolis, 9/4/88) (vs. Dallas, 11/10/91) 26-23 (vs. Kansas City, 9/20/92) 23-20 30 - 27(@ Cincinnati, 10/6/96) 24-21 (vs. Oakland, 8/31/97) 17-14 (vs. Kansas City, 9/10/00) 31-28 (vs. Tampa Bay, 10/14/01) (@ N.Y. Giants, 12/1/02) 32-29 (@ Houston, 12/10/06) 26-20 (vs. Green Bay, 11/2/08) 19-16 27-24 (vs. Miami, 12/20/09) 44-41 (vs. Detroit, 9/23/12)

### **GAMES LOST**

**Most Consecutive Games Lost** 

(Oct. 9, 1972-Oct. 28, 1973) 18

Most Consecutive Games Without a Victory

(Oct. 9, 1972-Oct. 28, 1973)

Most Games Lost, Season

14 (1983, 1994)

Most Consecutive Games Lost, Season

(Oct. 9-Dec. 17, 1972)

Most Consecutive Games Lost, Start of Season

10 (Sept. 4-Nov. 6, 1983)

Most Consecutive Games Lost, End of Season

11 (Oct. 9-Dec. 17, 1972)

Most Consecutive Games Without Victory, Season

11 (Oct. 9-Dec. 17, 1972)

Most Consecutive Games Without Victory, Start of Season

(Sept. 4-Nov. 6, 1983)

Most Consecutive Games Without Victory, **End of Season** 

(Oct. 9-Dec. 17, 1972)

Most Consecutive Home Games Lost

(Oct. 9, 1972-Dec. 16, 1973)

Most Consecutive Home Games Without Victory

(Oct. 9, 1972-Dec. 16, 1973) 13

**Most Consecutive Road Games Lost** 

(Sept. 27, 1981-Nov. 4, 1984)

Most Consecutive Road Games Without Victory

23 (Sept. 27, 1981-Nov. 4, 1984)

Most Shutout Games Lost or Tied, Season

(1972, 1985)

### TIE GAMES

(vs. New Orleans, 10/3/71)

Ties

(@ Boston, 10/13/61) 31-31 28-28 (@ N.Y. Jets, 10/15/67) (vs. Cincinnati, 11/9/69) 31-31 20-20 (@ Denver, 11/16/69) (@ San Diego, 10/25/70) 31-31

Most Tie Games, Season

(1969)

13-13

## **TEAM RECORDS: SCORING**

### Most Points, Season

513 (1961)435 (2003)424 (1988)

### Fewest Points, Season

136 (1982, nine games)

199 (1967)

#### Most Points, Game

(vs. Cleveland, 12/9/90) 58 (vs. N.Y. Titans, 10/14/62)

#### Most Points, Both Teams, Game

(Oakland 52, Oilers 49, @ Oakland,

88 (Buffalo 47, Oilers 41, @ Houston, 9/24/89)

#### **Fewest Points, Game**

(19 times, last @ Houston, 11/28/10)

### Fewest Points, Both Teams, Game

(Oilers 6, Pittsburgh 0, @ Houston, 12/4/80)

### Most Points, Shutout Victory, Game

(Oilers vs. Oakland, 9/9/61)

#### Fewest Points, Shutout Victory, Game

(Oilers vs. Pittsburgh, 12/4/80)

### Largest Margin of Victory, Game

(Oilers 55, Oakland 0, @ Houston, 9/9/61)

Largest Margin of Defeat, Game

59 (Titans 0 at New England 59, 10/18/09)

54 (Oilers 7 at Cincinnati 61, 12/17/89)

### Smallest Margin of Victory, Game

(10 times, last Titans 35, Bills 34, @ Buf., 10/21/12)

#### Smallest Margin of Defeat, Game

(18 times, last Houston 13, Titans 12, @ Hou., 12/14/08)

#### Most Points Overcome to Win Game

(Oilers @ New England, 11/12/78)

### Most Points, One Half

45 (vs. Cleveland, 12/9/90)

#### Most Points, First Quarter

(@ Indianapolis, 12/5/04) 24 21 (vs. Houston, 12/19/10) 21 (@ Detroit, 11/27/08) 21

### Most Points, Second Quarter

31 (vs. Cleveland, 12/9/90)

#### Most Points, Third Quarter

(twice, last vs. San Diego, 12/19/71)

(vs. St. Louis, 10/31/99)

#### Most Points, Fourth Quarter

(vs. Philadelphia, 10/24/10) 27 (vs. Denver, 11/26/61) 24 24 (vs. N.Y. Giants, 11/26/06)

24 (vs. Buffalo, 11/15/09)

### Most Consecutive Games Scoring

160 (Nov. 14, 1999 - Dec. 21, 2008) 155 (Dec. 3, 1989 - Oct. 31, 1999)

121 (1977-85)

#### **TOUCHDOWNS**

### Most Touchdowns, Season

(1961)66

### Fewest Touchdowns, Season

18 (1967)

### Most Touchdowns, Game

(Oilers vs. N.Y. Titans, 10/14/62; Oilers vs. Clev., 12/9/90)

### Most Touchdowns, Both Teams, Game

(Oilers 7, Oakland 7, @ Oakland, 12/22/63)

### POINTS AFTER TOUCHDOWN

Most PATs, Season

65 (1961)

#### Most PATs, Game

(Oilers vs. N.Y. Titans, 10/14/62) 8

7 (four times, last vs. Cleveland, 12/9/90)

## **TEAM RECORDS: SCORING**

Most PATs, Both Teams, Game

(Oilers 7, Oakland 7, @ Oakland, 12/22/63)

### TWO-POINT CONVERSIONS

Most Two-Point Conversions, Season

(1994)

Most Two-Point Conversions, Opponent, Season

4 (1999) 4 (1998)

Most Two-Point Conversions, Game

2 (vs. N.Y. Jets, 9/10/06)

1 (24 times, last vs. Chicago, 11/4/12)

Most Two-Point Conversions, Opponent, Game

3 (@ Pittsburgh, 11/1/98)

Most Two-Point Conversion Attempts, Season

7 (1994)

Most Two-Point Conversion Attempts, Opp., Season

6 (1999)

### FIELD GOALS

Most Field Goals Attempted, Season

40 (1969) 39 (2007) 38 (1996) 37 (1989)

Most Field Goals Attempted, Game

8 (at Houston, 10/21/07)

6 (four times, last vs. Atlanta, 12/5/93)

Most Field Goals Attempted, Both Teams, Game

10 (Buffalo 7, @ Oilers 3, 12/5/65) 9 (Tennessee 6, @ New England 3, 10/5/03)

9 (Washington 6, @ Tennessee 3, 11/21/10)

9 (Detroit 4, @ Tennessee 5, 9/23/12)

9 (Tennessee 3, @ Oakland 6, 11/24/13)

8 (Tennessee 3, @ Buffalo 5, 12/24/06)

8 (Tennessee 8, @ Houston 0, 10/21/07)

8 (Green Bay 3, @ Tennessee 5, 11/2/08)

8 (Pittsburgh 4, @Tennessee 4, 10/11/12)

7 (many times, last Titans 5, Ravens 2, 9/18/11)

Most Field Goals, Season

36 (1998) 35 (2007) 32 (1996) 29 (1993, 2008, 2011)

Fewest Field Goals, Season

8 (1968)

Most Field Goals, Game

8 (@ Houston, 10/21/07)

5 (vs. Miami, 9/28/69; @Philadelphia,

12/3/00)

Most Field Goals, Both Teams, Game

8 (Tennessee 3, @ Buffalo 5, 12/24/06)

8 (Tennessee 8, @ Houston 0, 10/21/07)

7 (15 times, last Tennessee 3, @

Oakland 4, 11/24/13)

### **TEAM RECORDS: FIRST DOWNS**

Most First Downs, Season

376 (1990)

Fewest First Downs, Season

138 (1982, nine games)

199 (1976)

Most First Downs, Game

34 (vs. Cleveland, 12/9/90)

Fewest First Downs, Game

4 (at Cleveland, 10/21/73) 5 (vs. Jacksonville, 12/17/06)

Most First Downs, Both Teams, Game

57 (Tennessee 21, Detroit 36, @ Ten-

nessee, 9/23/12, OT) 56 (Tennessee 32, Arizona 24, @ Ten-

nessee, 12/15/13, OT)

66 (Houston 33, Buffalo 23, @ Houston, 9/24/89, OT)

55 (Tennessee 31, NYG 24, @ New York, 12/1/02, OT)

Most First Downs Rushing, Season

155 (1980)

Fewest First Downs Rushing, Season

52 (1982, nine games)

62 (1971)

Most First Downs Rushing, Game

7 (twice, last at Green Bay, 12/14/80)

Fewest First Downs Rushing, Game

0 (four times, last at Boston, 11/1/63)

Most First Downs Passing, Season

251 (1990)

Fewest First Downs Passing, Season

81 (1982, nine games)

86 (1967)

Most First Downs Passing, Game

28 (@ Oakland, 12/19/04)

Fewest First Downs Passing, Game

0 (twice, last @ Buffalo, 11/10/85)

Most First Downs By Penalty, Season

36 (2013) 30 (1989)

Fewest First Downs By Penalty, Season

5 (1982, nine games)

10 (1967)

Most First Downs By Penalty, Game

7 (@ Atlanta, 9/9/90)

### **TEAM RECORDS: NET YARDS GAINED**

Most Yards Gained, Season

6,288 (1961) 6,222 (1990)

**Fewest Yards Gained, Season** 

2,373 (1982, nine games)

3,191 (1972)

Most Yards Gained, Game

583 (vs. Dallas, 11/10/91, overtime)

**Fewest Yards Gained, Game** 

81 (vs. Dallas, 11/24/74)

### **TEAM RECORDS: RUSHING**

Most Rushing Attempts, Season

616 (1979) 605 (1978)

Fewest Rushing Attempts, Season

225 (1982, nine games)

324 (1965)

Most Rushing Attempts, Game

56 (vs. San Diego, 9/28/75) 55 (vs. Oakland, 9/9/61)

Fewest Rushing Attempts, Game

7 (vs. N.Y. Giants, 12/8/85) 9 (vs. Cincinnati, 10/24/76) 10 (@ San Diego, 9/16/12)

Most Yards Gained Rushing, Season

2,635 (1980) 2,592 (2009) 2,571 (1979) Fewest Yards Gained Rushing, Season

799 (1982, nine games)

1,106 (1971)

Most Yards Gained Rushing, Game

332 (@ Kansas City, 10/19/08) 305 (vs. Jacksonville, 11/1/09) 296 (vs. Kansas City, 11/27/77) 292 (@ Detroit, 11/27/08)

Fewest Yards Gained Rushing, Game

19 (twice, last vs. San Diego, 12/12/65)

Highest Average Gain Rushing, Season

5.2 (2009) 4.7 (2006)

4.6 (twice, last in 1992)

Most Touchdowns Rushing, Season

26 (1988)

Fewest Touchdowns Rushing, Season

5 (1982, nine games)

6 (1976)

Most Touchdowns Rushing, Game

(vs. L.A. Chargers, 9/18/60)

Fewest Touchdowns Rushing, Game

(many times, last vs. Arizona, 12/15/13)

### **TEAM RECORDS: PASSING**

Most Passes Attempted, Season

667 (1991)

Fewest Passes Attempted, Season

287 (1982, nine games)

333 (1967)

Most Passes Attempted, Game

68 (@ Buffalo, 11/1/64 — 37 completed)

61 (vs. Oakland, 11/7/65 — 27 com-

61 (@ Oakland, 12/19/04 — 40 completed)

Fewest Passes Attempted, Game

6 (vs. Cincinnati, 10/4/81)

Most Passes Attempted, Both Teams

98 (Titans 61, Oakland 37, @ Oakland, 12/19/04)

97 (Oilers 44, Denver 53, @ Houston, 12/2/62)

97 (Titans 42, Detroit 55, @ Tennessee, 9/23/12)

Most Passes Completed, Season

411 (1991)

**Fewest Passes Completed, Season** 

144 (1967)

Most Passes Completed, Game

41 (vs. Dallas, 11/10/91 — overtime)

**Fewest Passes Completed, Game** 

(vs. Cincinnati, 10/4/81)

Most Yards Gained Passing, Season

4,805 (1990)

Fewest Yards Gained Passing, Season

1,381 (1967)

Most Yards Gained Passing, Game

527 (@ Kansas City, 12/16/90)

Fewest Yards Gained Passing, Game

-7 (@ New England, 10/18/09)

Most Times Sacked, Season

65 (1994) 58 (1985)

Fewest Times Sacked, Season

11 (1962) 12 (2008)

Most Times Sacked, Game

12 (vs. Dallas, 9/29/85)

Most Times Sacked, Both Teams, Game

14 (Oilers 12, Dallas 2, @ Houston, 9/29/85)

Most Touchdowns Passing, Season

48 (1961)

Fewest Touchdowns Passing, Season

9 (2007)

### **TEAM RECORDS: PASSING**

Most Touchdowns Passing, Game

7 (twice, last vs. N.Y. Titans, 10/14/62)

**Fewest Touchdowns Passing, Game** 

(many times, last vs. Houston, 12/29/13)

Most Touchdowns Passing, Both Teams,

11 (Oilers 5, Oakland 6, @ Oakland, 12/22/63)

Most Passes Had Intercepted, Season

48 (1962)\*

Fewest Passes Had Intercepted, Season

9 (2003, 2008) 10 (1998)

Most Passes Had Intercepted, Game

6 (six times, last @ Cleveland, 11/30/86)

### **TEAM RECORDS: PUNTING**

Most Punts, Season

0

96 (1994) 93 (1979)

Fewest Punts, Season

34 (1990)

Most Punts, Game

11 (three times, last @ Pittsburgh, 12/3/95)

Fewest Punts, Game

0 (five times, last vs. Cincinnati, 10/27/91)

Highest Average Distance, Punting, Season

47.2 (1998) 45.3 (1993) 45.2 (1992)

Highest Average Distance, Punting, Game

59.2 (vs. Buffalo, 12/27/92)

Highest Net Average, Punting, Season

39.4 (2012) 39.4 (2011) 39.2 (1998) 39.2 (2013)

### **TEAM RECORDS: PUNT RETURNS & KICKOFF RETURNS**

### **PUNT RETURNS**

Most Punt Returns, Season

53 (2000) 52 (1968)

Fewest Punt Returns, Season

15 (1960)

Most Punt Returns, Game

10 (vs. Tampa Bay, 9/12/76)

Most Yards, Punt Returns, Season

671 (2000) 620 (1975)

Fewest Yards, Punt Returns, Season

104 (1982, 9 games)

118 (1961)

Highest Average, Punt Returns, Season

15.3 (2012) 15.0 (1977) Most Touchdowns, Punt Returns, Season

3 (1975, 2006 and 2012)

Most Touchdowns, Punt Returns, Game

(vs. Jacksonville, 12/30/12)(19 times, last vs. Detroit, 9/23/12)

### KICKOFF RETURNS

Most Kickoff Returns, Season

83 (1983)

Fewest Kickoff Returns, Season

31 (1993) 32 (2011) 43 (1961)

Most Kickoff Returns, Game

10 (twice, last at Cincinnati, 12/17/89)

Most Yards, Kickoff Returns, Season

1,835 (2006) 1,721 (1981) Fewest Yards, Kickoff Returns, Season

589 (1993) 832 (2011) 835 (1991)

Highest Average, Kickoff Returns, Season

26.1 (2000) 26.0 (2011) 25.9 (1962)

Most Touchdowns, Kickoff Returns, Season

2 (three times, last in 1983)

Most Touchdowns, Kickoff Returns, Game

1 (16 times, last vs. Detroit, 9/23/12)

### **TEAM RECORDS: FUMBLES**

Most Fumbles, Season

42 (1994) 41 (1985)

Fewest Fumbles, Season

14 (1982, nine games) 17 (1962, 1999 and 2011)

Most Fumbles, Game

8 (@ Pittsburgh, 12/9/73)

Most Fumbles Lost, Season

25 (1994)

**Fewest Fumbles Lost, Season** 

7 (1967 and 2006) 8 (2008 and 2011) Most Fumbles Lost, Game

(twice, last vs. Philadelphia, 12/2/91)

Most Opponents' Fumbles Recovered, Season

28 (1977)

Most Opponents' Fumbles Recovered, Game

(@ Kansas City, 10/12/69)

Fewest Opponents' Fumbles Recovered, Season

5 (2012) 7 (2009)

8 (three times, last in 2010)

### **TEAM RECORDS: PENALTIES**

**Fewest Penalties, Season** 

52 (1982, nine games)

58 (1963)

Most Penalties, Season

148 (1989)

**Fewest Penalties, Game** 

0 (vs. Jacksonville, 12/24/11)

0 (@ Cincinnati, 10/29/72)

0 (@ Buffalo, 11/1/64)

0 (vs. Kansas City, 10/27/63)

0 (vs. Oakland, 12/9/62)

Most Penalties, Game

18 (@ Jacksonville, 1/1/06)

Fewest Yards Penalized, Season

424 (1982, nine games)

Most Yards Penalized, Season

1,150 (twice, last in 1988)

Most Yards Penalized, Game

212 (vs. Baltimore, 10/10/99)

### **TEAM RECORDS: DEFENSE**

### **SCORING**

Fewest Points Allowed, Season

191 (2000) 199 (1967) 226 (1975)

Most Points Allowed, Season

471 (2012) 460 (1983) 447 (1973)

**Fewest Points Allowed, Game** 

0 (15 times, last vs. Dallas, 12/25/00)

Most Points Allowed, Game

61 (twice, last @ Cincinnati, 12/17/89)

Fewest Touchdowns Allowed, Season

18 (1967)

Most Touchdowns Allowed, Season

55 (2012) 53 (1983) **FIRST DOWNS** 

Fewest First Downs Allowed, Season

3 (1969)

Most First Downs Allowed, Season

358 (2012) 356 (1985) 356 (2010)

Fewest First Downs Allowed, Rushing, Season

32 (2000)

Most First Downs Allowed, Rushing, Season

147 (1972)

Fewest First Downs Allowed, Passing,

Season

89 (1976)

Most First Downs Allowed, Passing, Season

214 (2010) 210 (2012) 210 (2009)

197 (2002)

Fewest First Downs Allowed, Penalty, Season

13 (twice, last in 1969)

Most First Downs Allowed, Penalty, Season

48 (1985)

**NET YARDS** 

Fewest Yards Allowed, Season

3,375 (1968)

Most Yards Allowed, Season

6,155 (1985)

Fewest Yards Allowed, Game

26 (vs. Denver, 9/3/66)

Most Yards Allowed, Game

619 (@ New England, 10/18/09) 584 (@ Cincinnati, 12/17/89) 583 (vs. Detroit, OT, 9/23/12)

Fewest Total Plays Allowed, Season

610 (1982, nine games)

840 (1970)

### **TEAM RECORDS: DEFENSE**

Most Total Plays Allowed, Season 1,139 (2010) 1,091 (1985)

Fewest Total Plays Allowed, Game 36 (vs. Denver, 9/3/66)

Most Total Plays Allowed, Game

92 (vs. Detroit, OT, 9/23/12) 91 (@ Philadelphia, 11/19/06) 91 (@ Denver, 12/8/13) 87 (@ Cleveland, 10/2/11) 86 (vs. Washington, 11/21/10) 85 (three times, last @ Cleveland, 11/30/86, OT)

### **RUSHING**

Fewest Yards Allowed, Rushing, Season 1,027 (1960)

Most Yards Allowed, Rushing, Season 2,814 (1985)

Fewest Yards Allowed, Rushing, Game

-14 (@ Boston, 11/25/60) 4 (vs. Buffalo, 11/23/97)

Most Yards Allowed, Rushing, Game

398 (@ Dallas Texans, 10/1/61) 302 (vs. Kansas City, 10/24/65)

Fewest Touchdowns Allowed, Rushing, Season

5 (1996)

Most Touchdowns Allowed, Rushing, Season 27 (1984)

Fewest Attempts Allowed, Rushing, Season 298 (1982, nine games)

362 (1962)

Most Attempts Allowed, Rushing, Season 596 (1984)

Fewest Attempts Allowed, Rushing, Game

10 (@ Indianapolis, 12/30/07) 11 (vs. Miami, 10/1/89)

Most Attempts Allowed, Rushing, Game 56 (@ Dallas Texans, 10/1/61)

### **PASSING**

Fewest Net Yards Allowed, Passing, Season 1,671 (1968)

Most Net Yards Allowed, Passing, Season

4,139 (2009) 4,084 (2001)

Fewest Net Yards Allowed, Passing, Game

-52 (vs. Cincinnati, 10/31/71) -16 (vs. Chicago, 11/6/77) Most Net Yards Allowed, Passing, Game

442 (vs. Detroit, OT, 9/23/12) 426 (@ New England, 10/18/09) 425 (@ Indianapolis, 12/5/04) 407 (@ Oakland, 12/22/63) 405 (vs. Buffalo, 10/11/64)

Fewest Touchdowns Allowed, Passing, Season

10 (1967, 2000)

Most Touchdowns Allowed, Passing, Season

35 (1966

Fewest Attempts Allowed, Passing, Season

284 (1982, nine games)

324 (1972)

Most Attempts Allowed, Passing, Season

625 (2010) 604 (2009) 591 (2011) 582 (1993)

Fewest Attempts Allowed, Passing, Game

11 (@ Pittsburgh, 9/11/05)

Most Attempts Allowed, Passing, Game

61 (@ Cleveland, 10/2/11) 59 (@ Denver, 12/8/13) 57 (@ Pittsburgh, 12/19/93)

Fewest Completions Allowed, Season

158 (1968)

Most Completions Allowed, Season

410 (2010)404 (2009)374 (2012)369 (2011)349 (2012)349 (2007)344 (2013)342 (2008)339 (2002)335 (2006)

**Fewest Completions Allowed, Game** 

2 (vs. Denver, 9/3/66)

Most Completions Allowed, Game

43 (vs. Detroit, OT, 9/23/12) 40 (@ Cleveland, 10/2/11) 39 (@ Denver, 12/8/13) 38 (@ New England, 10/18/09) 37 (@ Indianapolis, 11/3/02) 36 (vs. Cleveland, 9/22/02)

36 (vs. Indianapolis, 10/11/09) 36 (vs. New Orleans, 12/11/11)

35 (vs. Denver, 12/20/64)

35 (vs. Denver, 10/3/10) 35 (vs. Houston, 12/19/10)

### **SACKS**

Most Sacks, Season

55 (2000) 54 (1999) 52 (1993) 51 (1979) Fewest Sacks, Season

21 (1966)

Most Sacks, Game

9 vs. N.Y. Titans, 10/14/62
9 vs. Cin., 10/31/71
8 at San Diego, 10/17/76
8 at Buffalo, 11/10/85
8 at Cincinnati, 9/12/82

### **INTERCEPTIONS**

Most Interceptions, Season

36 (1963)

**Fewest Interceptions, Season** 

3 (1982, nine games)\*

6 (1972)

Most Interceptions, Game

6 (six times, last vs. Atlanta, 12/5/93)

Most Interceptions, Both Teams, Game

3 (Oilers 5, Denver 8, @ Houston, 12/2/62)

Most Yards Returning Interceptions, Season

676 (1962)

Most Yards Returning Interceptions, Game

245 (@ N.Y. Jets, 10/15/67)

Most TD's, Returning Interceptions, Season

(1967)

Most TD's, Returning Interceptions, Game

3 (vs. San Diego, 12/19/71)

### **PUNT RETURNS**

Fewest Opponent Punt Returns, Season

20 (1961) 23 (1990)

Most Opponent Punt Returns, Season

64 (1979) 60 (twice, last in 1976)

·

Fewest Yards Allowed, Punt Returns, Season

144 (2005) 160 (2000) 186 (1990)

Most Yards Allowed, Punt Returns, Season

748 (1979) 668 (1976)

Lowest Average Allowed, Punt Returns, Season

4.5 (2005) 5.3 (1969)

Highest Average Allowed, Punt Returns, Season

13.9 (2002) 13.6 (1961)

### **TEAM RECORDS: DEFENSE**

#### Most Touchdowns Allowed, Punt Returns, Season

3 (2002)2 (1962, 1965)

### **KICKOFF RETURNS**

#### Fewest Opponent Kickoff Returns, Season

26 (1982, nine games)

30 (2011)32 (1970, 1986)

#### Most Opponent Kickoff Returns, Season

81 (2003)78 (1995, 1996)(1999, 2000) 76 74 (2002)71 (1990, 1997, 2009)

## Fewest Yards Allowed, Kickoff Returns,

Season

(1982, nine games) 564

680 (2011) 695 (1986)

### Most Yards Allowed, Kickoff Returns, Season

1,714 (2009)(1996)1,675 (1999)1,596 (2000)1,587 1,528 (1997)

### Lowest Average Allowed, Kickoff Returns, Season

(1992)15.7

### Highest Average Allowed, Kickoff Returns, Season

26.1 (2012)25.0 (2008)24.9 (1985, 2001)

### Most Touchdowns Allowed, Kickoff Returns, Season

2 (1966, 1999)

### **PUNTING**

#### Most Punts Forced, Season

105 (2000)96 (1976)

#### **Fewest Punts Forced, Season**

(1982, 9 games) 56 (1964, 1989)

#### Most Punts Forced, Game

(five times, last vs. Pittsburgh, 11 11/6/94)

#### **Fewest Punts Forced, Game**

4 times (11/12/78 at New England; 11/5/95 at Cleveland; 12/5/04 at Indianapolis; 9/26/10 at N.Y. Giants)

#### Lowest Punting Average Allowed (Gross), Season

(1960)37.1

\* Denotes League Record

## **ALL-TIME TWO-POINT CONVERSIONS**

### **TITANS**

1994 Oilers: 4-7		Run 0-0, Pass 4-7
9/4/94 vs. Ind	Bucky Richardson to Reggie Brow	wn Good
	Bucky Richardson to Haywood Je	effries NG
10/13/94 vs. Cle	Billy Joe Tolliver to Haywood Jeff	ries Good
12/11/94 vs. Sea	Billy Joe Tolliver to Haywood Jeff	ries Good
	Billy Joe Tolliver to Todd McNair	NG
12/18/94 vs. KC	Billy Joe Tolliver to Webster Slau	ghter NG
12/24/94 vs. NYJ	Bucky Richardson to Haywood Je	effries Good
1995 Oilers: 2-5		Run 2-3, Pass 0-2
10/8/95 vs. Min	Rodney Thomas run	Good
10/22/95 vs. Chi	Chris Chandler run	Good
11/12/95 vs. Cin	Will Furrer to Haywood Jeffires	NG
11/19/95 vs. KC	Rich Camarillo to Bruce Matthew	
12/24/95 vs. Buf	Rodney Thomas run	NG
1996 Oilers: 0-0		No Attempts
None		
1007 0:1 0 1		D
1997 Oilers: 2-4	Eddia Coorga Dun	Run 1-3, Pass 1-1
8/31/97 vs. Oak	Eddie George Run	Good
8/31/97 vs. Oak 9/28/97 vs. Pitt	Steve McNair to Frank Wycheck	Good Good
8/31/97 vs. Oak 9/28/97 vs. Pitt 11/16/97 vs. Jax	Steve McNair to Frank Wycheck Rodney Thomas run	Good Good NG
8/31/97 vs. Oak 9/28/97 vs. Pitt	Steve McNair to Frank Wycheck	Good Good
8/31/97 vs. Oak 9/28/97 vs. Pitt 11/16/97 vs. Jax 12/14/97 vs. Bal	Steve McNair to Frank Wycheck Rodney Thomas run	Good Good NG NG
8/31/97 vs. Oak 9/28/97 vs. Pitt 11/16/97 vs. Jax	Steve McNair to Frank Wycheck Rodney Thomas run Steve McNair run	Good Good NG
8/31/97 vs. Oak 9/28/97 vs. Pitt 11/16/97 vs. Jax 12/14/97 vs. Bal 1998 Oilers: 1-4	Steve McNair to Frank Wycheck Rodney Thomas run Steve McNair run Eddie George run	Good Good NG NG NG
8/31/97 vs. Oak 9/28/97 vs. Pitt 11/16/97 vs. Jax 12/14/97 vs. Bal 1998 Oilers: 1-4 9/27/98 vs. Jax	Steve McNair to Frank Wycheck Rodney Thomas run Steve McNair run  Eddie George run Eddie George run	Good Good NG NG NG
8/31/97 vs. Oak 9/28/97 vs. Pitt 11/16/97 vs. Jax 12/14/97 vs. Bal 1998 Oilers: 1-4 9/27/98 vs. Jax 10/11/98 vs. Bal	Steve McNair to Frank Wycheck Rodney Thomas run Steve McNair run  Eddie George run Eddie George run Eddie George run	Good Good NG NG NG Pass 0-0, Run 1-4 NG NG
8/31/97 vs. Oak 9/28/97 vs. Pitt 11/16/97 vs. Jax 12/14/97 vs. Bal 1998 Oilers: 1-4 9/27/98 vs. Jax 10/11/98 vs. Bal 11/29/98 vs. Sea	Steve McNair to Frank Wycheck Rodney Thomas run Steve McNair run  Eddie George run Eddie George run	Good Good NG NG NG NG Pass 0-0, Run 1-4 NG NG NG
8/31/97 vs. Oak 9/28/97 vs. Pitt 11/16/97 vs. Jax 12/14/97 vs. Bal 1998 Oilers: 1-4 9/27/98 vs. Jax 10/11/98 vs. Bal 11/29/98 vs. Sea	Steve McNair to Frank Wycheck Rodney Thomas run Steve McNair run  Eddie George run Eddie George run Eddie George run	Good Good NG NG NG NG Pass 0-0, Run 1-4 NG NG NG
8/31/97 vs. Oak 9/28/97 vs. Pitt 11/16/97 vs. Jax 12/14/97 vs. Bal 1998 Oilers: 1-4 9/27/98 vs. Jax 10/11/98 vs. Bal 11/29/98 vs. Sea 12/20/98 vs. GB	Steve McNair to Frank Wycheck Rodney Thomas run Steve McNair run  Eddie George run Eddie George run Eddie George run	Good Good NG NG NG Pass 0-0, Run 1-4 NG NG NG NG
8/31/97 vs. Oak 9/28/97 vs. Pitt 11/16/97 vs. Jax 12/14/97 vs. Bal 1998 Oilers: 1-4 9/27/98 vs. Jax 10/11/98 vs. Bal 11/29/98 vs. Sea 12/20/98 vs. GB	Steve McNair to Frank Wycheck Rodney Thomas run Steve McNair run  Eddie George run Eddie George run Eddie George run Eddie George run Eddie George run	Good Good NG NG NG NG Pass 0-0, Run 1-4 NG NG NG Good Pass 1-1, Run 0-2
8/31/97 vs. Oak 9/28/97 vs. Pitt 11/16/97 vs. Jax 12/14/97 vs. Bal 1998 Oilers: 1-4 9/27/98 vs. Jax 10/11/98 vs. Bal 11/29/98 vs. Sea 12/20/98 vs. GB	Steve McNair to Frank Wycheck Rodney Thomas run Steve McNair run  Eddie George run Eddie George run Eddie George run Eddie George run Eddie George run	Good Good NG NG NG NG Pass 0-0, Run 1-4 NG NG NG Good Pass 1-1, Run 0-2 NG

<b>2000 Titans: 0-0</b> None		No Attempts
2001 Titans: 3-4		Pass 3-4, Run 0-0
10/14/01 vs. TB	Steve McNair to Kevin Dyson	Good
10/21/01 vs. Det	Steve McNair to Drew Bennett	Good
12/16/01 vs. GB	Steve McNair to Kevin Dyson	NG
	Steve McNair to Derrick Mason	Good
2002 Titans: 2-6		Pass 0-2, Run 2-4
9/8/02 vs. Phi	Steve McNair run	NG
	Eddie George run	Good
9/29/02 vs. Oak	Steve McNair to Derrick Mason	NG
	Steve McNair to Frank Wycheck	NG
	Eddie George Run	NG
12/1/02 vs. NYG	Steve McNair run	Good
2003 Titans: 3-4		Pass 1-2, Run 2-2
10/5/03 vs. NE	Steve McNair to Tyrone Calico	Good
12/7/03 vs. Ind	Steve McNair Run	Good
	Steve McNair to Derrick Mason	NG
12/14/03 vs. Buf	Robert Holcombe run	Good
2004 Titans: 1-2		Pass 0-1, Run 1-1
9/26/04 vs. Jax	Steve McNair to Derrick Mason	NG
11/21/04 vs. Jax	Steve McNair run	Good
2005 Titans: 0-1		Pass 0-1, Run 0-0
10/30/05 vs. Oak	Steve McNair to Chris Brown	NG
2006 Titans: 3-3		Run 2-2, Pass 1-1
9/10/06 vs. NYJ	Travis Henry run	Good
	Kerry Collins pass to Drew Benn	ett Good
10/1/06 vs. Dal	Vince Young run	Good

## **ALL-TIME TWO-POINT CONVERSIONS**

## **TITANS**

<b>2007 Titans: 0-0</b> None	No Attempts	<b>2011 Titans: 0-0</b> None	No Attempts
2008 Titans: 1-1	Run 0-0, Pass 1-1	2012 Titans: 1-1	Run 0-0, Pass 1-1
10/27/08 vs. Ind	Kerry Collins pass to Ahmard Hall Good	11/4/12 vs. Chi	Matt Hasselbeck pass to Kenny Britt Good
2009 Titans: 1-2	Run 1-1, Pass 0-1	2013 Titans: 0-0	No Attempts
10/4/09 at Jax	Kerry Collins pass to Nate Washington NG	None	<u> </u>
	Chris Johnson run Good		
		Titans Overall Two	<b>p-Point Statistics:</b> 26-49 (53.1%)
2010 Titans: 1-2	Run 0-0, Pass 1-2		
9/19/10 vs. Pit	Kerry Collins pass to Kenny Britt Good		
10/31/10 at SD	Vince Young pass incomplete to Chris Johnson NG		

		OPPOI	NENTS		
1994 Opponents:	2-2	Run 2-2, Pass 0-0	2003 Opponents:	0-1	Run 0-0, Pass 0-1
10/13/94 vs. Cle	Tom Tupa Run	Good	12/14/03 vs. Buf	Drew Bledsoe to Bernard Shaw	NG
12/4/94 vs. Ari	Ronald Moore Run	Good			
			2004 Opponents:	1-2	Run 0-0, Pass 1-2
1995 Opponents:		Run 0-0, Pass 0-2	9/26/04 vs. Jax	Byron Leftwich to Reggie William	
11/26/95 vs. Den	John Elway to Shannon Sharpe	NG	1/2/05 vs. Det	Joey Harrington to Roy Williams	NG
12/17/95 vs. NYJ	Boomer Esiason to Fred Baxter	NG			
			2005 Opponents:		Run 0-0, Pass 2-2
1996 Opponents:		Run 1-1, Pass 0-2	10/11/05 vs. Hou	David Carr to Corey Bradford	Good
9/15/96 vs. Bal	Vinny Testaverde pass	NG	11/27/05 vs. SF	Ken Dorsey to Terry Jackson	Good
11/10/96 at NO	Michael Haynes run	Good		4.0	
10/13/96 at Atl	Bobby Hebert pass to Roell Pres	ston NG	2006 Opponents:		Run 0-0, Pass 1-2
4007 Onnananta	0.4	D 0 0 Dags 0 4	10/22/06 at Was	Mark Brunell to Santana Moss	Good
1997 Opponents: 10/5/97 vs. Sea	Rick Tuten (kicking form.) bad sr	Run 0-0, Pass 0-1	10/29/06 vs. Hou	Sage Rosenfels to Andre Johnson	n NG
10/5/97 vs. Sea	Rick Tuteri (kicking form.) bad si	iap, inc. pass ing	2007 Opponents:	1 1	Run 0-0, Pass 1-1
1998 Opponents:	4-5	Run 0-0, Pass 4-5	10/21/07 at Hou	Sage Rosenfels to Andre Davis	Good
11/1/98 vs. Pit	Kordell Stewart to Charles Johns		10/21/07 at 1100	Sage Roselliels to Allule Davis	Good
11/1/30 V3.11t	Mike Tomczak to Charles Johnso		2008 Opponents:	0-1	Run 0-1, Pass 0-0
	Mike Tomczak to Will Blackwell	Good	9/21/08 vs. Hou	Aborted kick, Matt Turk run	NG
11/8/98 vs. TB	Trent Dilfer to Bert Emanuel	NG	0,21,00 101110	ribortod mon, mate ram ram	
12/26/98 vs. Min	Randall Cunningham to Randy M		2009 Opponents:	1-1	Run 1-1, Pass 0-0
,,_,	· tanaan canningnam to r tanay n		9/20/09 vs. Mia	Ricky Williams run	Good
1999 Opponents:	4-6	Run 0-1, Pass 4-5		•	
9/12/99 vs. Cin	Jeff Blake to Willie Jackson	Good	2010 Opponents:	0-2	Run 0-2, Pass 0-0
	Ki-Jana Carter run	NG	10/31/10 at SD	Aborted kick, Kris Brown run	NG
	Jeff Blake to Brian Milne	Good	11/14/10 at Mia	Ronnie Brown run	NG
9/19/99 vs. Cle	Tim Couch Pass incomplete	NG			
10/17/99 vs. NO	B.J. Tolliver to Brett Bech	Good	2011 Opponents:		Run 0-2, Pass 0-0
1/2/00 vs. Pit	Mike Tomczak to Hines Ward	Good	12/11/11 vs. NO	Pierre Thomas run	NG
			1/1/12 at Hou	Snap over Jake Delhomme's hea	d, rec. by Ten. NG
2000 Opponents:	0-0	No Attempts			
None			2012 Opponents:		Run 0-0, Pass 1-2
0004 0	1.0	D 4 4 D 0 4	9/23/12 vs. Det	Matthew Stafford pass to Nate Bu	
2001 Opponents:		Run 1-1, Pass 0-1	12/30/12 vs. Jax	Chad Henne pass incomplete	NG
10/7/01 vs. Bal	Elvis Grbac to Brandon Stokley	NG	0040 0	4.4	D 4 4 D 0.0
12/2/01 vs. Cle	Jamel White run	Good	2013 Opponents: 9/15/13 at Hou	1-1 Arian Foster run	Run 1-1, Pass 0-0 Good
2002 Opponents:	3-4	Run 0-0, Pass 3-4	ฮกเฮกเฮ ลเ muu	Anan'i Ostel Iuli	G000
11/3/02 vs. Ind	Peyton Manning to Marvin Harris		Onnonents Overal	I Statistics: 23-42 (54.8%)	
11/17/02 vs. Pit	Kordell Stewart to Dan Kreider	Good	Opponents Overal	· • • • • • • • • • • • • • • • • • • •	
,,o <u>r</u> vo	Antwaan Randle El to Hines War				
12/1/02 vs. NYG	Kerry Collins to Jeremy Shockey				

## **ALL-TIME SHUTOUTS**

ALL-TIME DEFENSIVE SHUTOUTS								
Date	Opponent	Score						
9/9/61	Oakland	55-0						
9/10/66	Oakland	31-0						
10/16/66	New York	24-0						
10/13/68	at Boston	16-0						
9/21/75	at New England	7-0						
9/12/76	Tampa Bay	20-0						
9/18/77	NY Jets	20-0						
11/6/77	Chicago	47-0						
12/4/80	Pittsburgh	6-0						
10/22/89	Pittsburgh	27-0						
9/27/92	San Diego	27-0						
9/12/93	Kansas City	30-0						
1/2/94	NY Jets	24-0						
12/17/00	at Cleveland	24-0						
12/25/00	Dallas	31-0						

ALL-TIME OPPONENT SHUTOUTS								
Date	Opponent	Score						
12/4/60	at Dallas	0-24						
12/1/63	at San Diego	0-27						
10/12/69	at Kansas City	0-24						
11/2/69	at Boston	0-24						
11/1/70	at St. Louis	0-44						
9/19/71	at Cleveland	0-31						
10/9/72	Oakland	0-34						
11/5/72	at Cleveland	0-20						
11/25/73	New England	0-32						
11/24/74	Dallas	0-10						
12/11/76	Pittsburgh	0-21						
9/22/85	at Pittsburgh	0-20						
11/10/85	at Buffalo	0-20						
12/7/86	at San Diego	0-27						
11/26/89	at Kansas City	0-34						
11/7/99	at Miami	0-17						
12/28/08	at Indianapolis	0-23						
10/18/09	at New England	0-59						
11/28/10	at Houston	0-20						

## **GAME-WINNING FIELD GOALS**

The franchise has totaled 42 game-winning field goals since 1960, including three playoff game winners. Current kicker **Rob Bironas** leads the franchise with 11 game-winning field goals, followed by former Oiler/Titan **AI Del Greco** (1991-00). Bironas' 60-yard field goal vs. Indianapolis (12/3/06) ranks as the longest game-winning field goal in franchise history. A game-winning field goal is defined as one that was the final score of the game and gave the kicker's team the lead at any time in the fourth quarter or overtime.

Date	Орр.	Kicker	Length	Final Score	Date	Орр.	Kicker	Length	Final Score
10/24/65	Kansas City	Spikes	15	38-36	9/10/00	Kansas City	Del Greco	36	17-14*
10/31/65	at Buffalo	Blanda	8	19-17	11/5/00	Pittsburgh	Del Greco	29	9-7
10/26/69	Denver	Gerela	22	24-21	12/3/00	at Philadelphia	Del Greco	50	15-13
12/1/74	at Pittsburgh	Butler	34	13-10	10/14/01	Tampa Bay	Nedney	49	31-28 *
9/17/78	San Francisco	Fritsch	19	20-19	10/21/01	at Detroit	Nedney	46	27-24
10/1/78	at Cleveland	Fritsch	19	16-13	12/22/01	at Oakland	Nedney	21	13-10
9/23/79	at Cincinnati	Fritsch	29	30-27*	12/01/02	at N.Y. Giants	Nedney	38	32-29*
10/28/79	N.Y. Jets	Fritsch	35	27-24*	1/11/03	Pittsburgh	Nedney	26	34-31*
9/28/80	at Cincinnati	Fritsch	29	13-10	1/3/04	at Baltimore	Anderson	46	20-17
12/2/84	Pittsburgh	Cooper	30	23-20*	12/11/05	Houston	Bironas	21	13-10
11/3/85	Kansas City	Zendejas	38	23-20	10/15/06	at Washington	Bironas	30	25-22
11/24/85	San Diego	Zendejas	51	37-35	11/26/06	N.Y. Giants	Bironas	49	24-21
1/3/88	Seattle	Zendejas	42	23-20*	12/3/06	Indianapolis	Bironas	60	20-17
9/4/88	at Indianapolis	Zendejas	35	17-14*	12/24/06	at Buffalo	Bironas	30	30-29
11/13/89	Cincinnati	Zendejas	28	26-24	10/21/07	at Houston	Bironas	29	38-36
11/10/91	Dallas	Del Greco	23	26-23*	11/2/08	Green Bay	Bironas	41	19-16*
9/20/92	Kansas City	Del Greco	39	23-20*	11/23/09	at Houston	Bironas	53	20-17
12/12/93	Cleveland	Del Greco	25	19-17	12/20/09	vs. Miami	Bironas	46	27-24*
10/6/96	at Cincinnati	Del Greco	49	30-27*	9/23/12	vs. Detroit	Bironas	26	44-41*
8/31/97	Oakland	Del Greco	33	24-21*	10/11/12	vs. Pittsburgh	Bironas	40	26-23
12/13/98	at Jacksonville	Del Greco	41	16-13		· ·			
9/12/99	Cincinnati	Del Greco	33	36-35	*Overtime (	games; Playoff game	es in bold		

## **TOP PERFORMANCES: 100-YARD RUSHING GAMES**

Yards	Player	Date	Орр	Att	Avg	TD	138	Larry Moriarty	11/18/84	NYJ	23	6.0	1
228	Chris Johnson	11/01/09	Jac	24	9.5	2	137	Earl Campbell	09/03/78	Atl	15	9.1	1
216	Billy Cannon	12/10/61	NYT	25	8.6	3	137	Eddie George	10/25/98	Chi	21	6.5	0
216	Eddie George	08/31/97	Oak	35	6.2	1	136	Chris Johnson	12/07/08	Cle	19	7.2	1
206	Earl Campbell	11/16/80	Chi	31	6.6	0	135	Travis Henry	12/24/06	Buf	25	5.4	0
203	Earl Campbell	10/19/80	TB	33	6.2	0	135	Chris Johnson	11/08/09	SF	25	5.4	2
203	Earl Campbell	12/21/80	Min	29	7.0	1	134	Earl Campbell	12/16/79	Phi	16	8.4	1
202 199	Earl Campbell	10/26/80	Cin	27 28	7.5 7.1	2 4	134 134	Eddie George	11/19/00	Cle TB	36 27	3.7 5.0	3 1
199	Earl Campbell Eddie George	11/20/78 12/09/99	Mia Oak	28	7.1	2	134	Eddie George Chris Johnson	11/08/98 01/03/10	Sea	36	3.7	2
197	Chris Johnson	09/20/09	Hou	16	12.3	2	133	LenDale White	10/28/07	Oak	25	5.3	0
195	Earl Campbell	11/22/79	Dal	33	5.9	2	132	Chris Johnson	11/15/09	Buf	26	5.1	2
195	Chris Johnson	10/21/12	Buf	18	10.8	2	131	Chris Johnson	10/10/10	Dal	19	6.9	2
194	Gary Brown	11/21/93	Cle	34	5.7	1	131	Earl Campbell	09/16/79	KC	32	4.1	1
190	Chris Johnson	11/27/11	TB	23	8.3	0	130	Earl Campbell	11/10/80	NE	30	4.3	2
186	Earl Campbell	10/11/81	Sea	39	4.8	2	130	Earl Campbell	12/11/83	Cle	32	4.1	1
183	Hoyle Granger	12/04/66	SD	19	9.6	0	130	Earl Campbell	10/16/83	Min	29	4.5	1
182	Earl Campbell	10/04/81	Cin	37	4.9	1	130	Eddie George	12/30/01	Cle	26	5.0	2
181	Earl Campbell	12/14/80	GB	36	5.0	2	130	Chris Johnson	11/13/11	Car	27	4.8	1
181	Eddie George	10/08/00	Cin	36	5.0	1	130	Chris Johnson	12/19/10	Hou	24	5.4	1
179 178	Sid Blanks Earl Campbell	12/13/64 10/12/80	NYJ KC	21 38	8.5 4.7	3 1	130 129	Chris Johnson Eddie George	11/21/10 12/14/97	Was Bal	21 26	6.2 5.0	0
178	Travis Henry	10/12/00	Was	32	5.6	1	128	Chris Johnson	10/18/09	NE	17	7.5	0
176	Eddie George	12/17/00	Cle	34	5.2	3	127	Sid Blanks	09/19/64	Oak	6	21.2	0
175	Chris Brown	09/09/07	Jac	19	9.2	0	127	Chris Johnson	12/29/13	Hou	27	4.7	1
168	Chris Johnson	10/19/08	KC	18	9.3	1	126	Mike Rozier	12/11/88	Cin	22	5.7	3
167	Eddie George	10/16/00	Jac	29	5.8	1	126	Chris Johnson	11/11/12	Mia	23	5.5	1
166	Gary Brown	11/14/93	Cin	26	6.4	1	125	Chris Johnson	09/26/10	NYG	32	3.9	2
166	Earl Campbell	09/02/79	Was	32	5.2	2	125	Eddie George	10/01/00	NYG	35	3.6	1
160	Hoyle Granger	12/23/67	Mia	21	7.6	1	125	Eddie George	10/19/97	Was	31	4.0	2
158	Earl Campbell	09/23/79	Cin	34	4.6	1	125	Chris Johnson	11/27/08	Det	16	7.8	2
157	Earl Campbell	11/02/80	Den	36	4.4	2	125	Lorenzo White	11/26/90	Buf	18	6.9	1
156	Lorenzo White	11/21/94	NYG	27	5.8	0	124	Hoyle Granger	11/26/67	BPA	22	5.6	1
155 154	Eddie George Chris Johnson	10/17/99 11/29/09	NO Ari	28 18	5.5 8.6	0 1	123 123	Earl Campbell Ronnie Coleman	09/04/83 09/15/74	GB SD	27 21	4.6 5.9	3 0
153	Eddie George	11/01/98	Pit	34	4.5	1	123	Eddie George	11/14/99	Cin	29	4.2	2
153	Chris Johnson	12/04/11	Buf	23	6.7	2	123	Travis Henry	10/08/06	Ind	19	6.5	0
152	Chris Brown	09/19/04	Ind	26	5.8	1	122	Earl Campbell	09/06/81	LAN	27	4.5	0
152	Eddie George	10/06/96	Cin	26	5.8	1	122	Earl Campbell	11/26/78	Cin	27	4.5	0
151	Chris Johnson	11/23/09	Hou	29	5.2	0	122	Eddie George	11/09/97	NYG	32	3.8	1
150	Chris Johnson	11/03/13	StL	23	6.5	2	122	Mike Rozier	11/29/87	Ind	26	4.7	0
150	Mike Rozier	09/20/87	Buf	29	5.2	1	122	Chris Johnson	12/17/12	NYJ	21	5.8	1
149	Earl Campbell	10/14/79	Bal	22	6.8	3	121	Eddie George	10/11/98	Bal	30	4.0	0
149	Rob Carpenter	11/27/77	KC	14	10.6	0	121	Herman Hunter	10/11/87	Cle	28	4.3	0
149	LenDale White	10/19/08	KC Cir	17	8.8	3 0	120	Earl Campbell	11/05/79	Mia	32	3.8	0
149 148	Lorenzo White Chris Brown	10/11/92 10/11/04	Cin GB	25 27	6.0 5.5	2	120 119	Rob Carpenter Fred Willis	11/13/77 11/12/72	Oak Phi	19 21	6.3 5.7	0 0
147	Chris Brown	10/11/04	Cin	32	4.6	1	118	Billy Cannon	11/05/61	Den	11	10.7	1
145	Billy Cannon	12/17/61	Oak	21	6.9	1	117	Chris Johnson	11/14/10	Mia	17	6.9	1
144	Allen Pinkett	09/01/91	LAA	26	5.5	1	117	Chris Johnson	12/13/09	StL	28	4.2	2
144	Mike Rozier	10/25/87	Atl	29	5.0	1	117	Larry Moriarty	11/11/84	KC	29	4.0	0
143	Joe Dawkins	11/22/70	Cle	22	6.5	2	116	Eddie George	10/05/97	Sea	26	4.5	0
143	Eddie George	09/08/96	Jac	17	8.4	1	116	Lorenzo White	12/09/90	Cle	18	6.4	4
143	Travis Henry	11/19/06	Phi	18	7.9	1	116	Lorenzo White	12/07/92	Chi	21	5.5	1
142	Earl Campbell	09/19/82	Sea	30	4.7	1	115	Eddie George	11/23/03	Atl	26	4.4	1
142	Earl Campbell	09/25/83	Buf	30	4.7	1	115	Lorenzo White	12/03/89	Pit	23	5.0	1
142	Ronnie Coleman	09/12/76	TB	25	5.7	0	114	Gary Brown	12/25/93	SF	19	6.0	0
142 142	Hoyle Granger	11/12/67 12/16/01	Den GB	22 17	6.5 8.4	0 1	114 114	Rob Carpenter Ronnie Coleman	09/21/80 10/23/77	Bal Pit	24 26	4.8 4.4	1 0
142	Skip Hicks Chris Johnson	12/16/01	SD	21	6.8	1	114	Dave Smith	10/23/77	NYT	20	4.4 5.7	1
142	Chris Johnson	09/12/10	Oak	27	5.3	2	113	Eddie George	11/28/99	Cle	26	4.3	2
142	Charley Tolar	09/23/62	SD	18	7.9	1	113	Eddie George	10/13/02	Jac	31	3.6	1
141	Woody Campbell	12/03/67	Mia	18	7.8	1	113	Chris Johnson	12/06/09	Ind	27	4.2	0
141	Eddie George	12/01/96	NYJ	28	5.0	2	113	LenDale White	12/09/07	SD	30	3.8	1
141	Mike Rozier	10/09/88	KC	27	5.2	0	112	Ode Burrell	11/28/65	KC	14	8.0	2
141	Chris Johnson	09/30/12	Hou	25	5.6	0	112	Earl Campbell	11/18/79	Cin	19	5.9	2
141	Chris Johnson	11/04/12	Chi	16	8.8	1	112	Ronnie Coleman	09/28/75	SD	16	7.0	1
139	Hoyle Granger	12/14/69	BPA	25	5.6	0	112	Mike Rozier	11/15/87	Pit	29	3.9	0
138	Earl Campbell	12/04/83	Mia	28	4.9	1	111	Hoyle Granger	12/03/67	Mia	25	4.4	1
138	Hoyle Granger	10/01/67	Den	20	6.9	0	111	Chris Johnson	10/18/10	Jax	26	4.3	1

#### TOP PERFORMANCES: 100-YARD RUSHING GAMES 12/09/10 22 5.0 104 12/20/09 29 3.6 0 111 Chris Johnson Hou 1 Chris Johnson Mia 110 Ronnie Coleman 10/12/75 Cle 14 7.9 0 104 Dave Smith 09/11/60 Oak 19 5.5 1 110 11/27/97 Dal 34 3.2 0 104 Rodney Thomas 11/26/95 Den 13 8.0 Eddie George 1 11/04/62 DLT 24 4.6 0 104 LenDale White 27 110 **Charley Tolar** 10/21/07 Hou 3.9 1 23 4.7 0 103 NYT 109 Gary Brown 12/12/93 Cle Billy Cannon 12/15/62 9 11.4 1 109 Earl Campbell 12/10/79 Pit 33 3.3 0 103 Mike Rozier 12/27/87 Cin 20 5.2 0 109 Earl Campbell 11/30/80 Cle 27 103 LenDale White 12/23/07 NYJ 23 40 1 4.5 0 109 Eddie George 10/13/96 Atl 23 4.7 102 Earl Campbell 10/29/78 Cin 18 5.7 0 Eddie George 109 Chris Johnson 09/14/08 Cin 19 5.7 0 102 12/26/99 Jac 26 3.9 0 109 **Charley Tolar** 09/09/62 Buf 17 6.4 1 102 Eddie George 12/29/02 Hou 25 4.1 1 Earl Campbell Cle 22 102 108 12/02/79 49 1 Travis Henry 12/31/06 NE 21 4.9 0 108 Rodney Thomas 11/05/95 Cle 17 6.4 0 102 Larry Moriarty 12/09/84 LAN 24 4.3 1 107 Earl Campbell 11/11/79 Oak 32 3.3 1 101 Chris Brown 09/26/04 Jac 23 4.4 1 107 09/10/78 KC 22 49 2 101 Gary Brown 09/03/95 29 3.5 0 Earl Campbell Jac 107 Earl Campbell 11/13/83 28 3.8 0 101 Earl Campbell 10/09/83 19 5.3 Det Den 1 25 0 107 Eddie George 10/18/98 Cin 4.3 101 Woody Campbell 11/12/67 Den 16 6.3 1 SD 27 4.0 101 Ronnie Coleman KC 6.7 107 Hoyle Granger 12/16/67 1 11/27/77 15 0 107 Don Hardeman 09/28/75 SD 27 4.0 101 Eddie George 12/03/00 Phi 32 3.2 1 27 4.0 NE 31 107 Travis Henry 11/12/06 Bal 1 101 Eddie George 12/16/02 3.3 0 2 107 Roy Hopkins 10/26/69 Den 14 7.6 101 Hoyle Granger 09/09/67 KC 13 7.8 1 107 Dave Smith 10/30/60 Buf 12 8.9 0 101 Chris Johnson 10/02/11 Cle 23 4.4 0 107 **Charley Tolar** 12/15/62 NYT 29 37 101 Allen Pinkett 09/08/91 Cin 21 48 1 1 106 Earl Campbell 09/15/80 Cle 18 5.9 0 101 Charley Tolar 09/09/61 Oak 18 5.6 1 106 Eddie George 10/27/02 Cin 21 5.0 0 101 Butch Woolfolk 11/03/85 KC 14 7.2 106 09/07/97 23 100 09/11/04 Mia 16 6.3 Eddie George Mia 46 1 Chris Brown 0 106 Eddie George 10/12/97 Cin 30 3.5 0 100 Gary Brown 12/19/93 Pit 20 5.0 0 23 106 LenDale White 11/27/08 Det 4.6 2 100 Eddie George 09/21/03 NO 29 3.4 105 Earl Campbell 10/15/78 Buf 19 5.5 0 100 Eddie George 09/20/98 NE 23 4.3 0 105 Billy Cannon 11/06/60 16 6.6 0 100 Paul Robinson 12/16/73 Cin 20 5.0 Den 1 105 **Charley Tolar** 11/11/62 28 38 100 09/04/88 25 4.0 Oak 1 Mike Rozier Ind 1 0 104 Chris Brown 12/05/04 Ind 19 5.5 100 LenDale White 11/04/07 Car 31 3.2 1 104 Earl Campbell 10/08/78 Oak 25 4.2 0 100 Lorenzo White 09/06/92 Pit 13 7.7 0 0 104 Hoyle Granger 11/09/69 Cin 15 6.9 Hoyle Granger 104 12/15/68 **BPA** 18 5.8 2

### **TOP PERFORMANCES: 300-YARD PASSING GAMES**

Yards	Player	Date	Орр	Att	Cmp	Pct	TD	Int	Rate	358	Matt Hasselbeck	09/18/11	Bal	42	30	71.4	1	1	95.1
527	Warren Moon	12/16/90	KC	45	27	60.0	3	0	123.1	356	Warren Moon	10/21/84	SF	33	25	75.8	2	2	105.1
492	Billy Volek	12/19/04	Oak	60	40	66.7	4	1	107.1	355	Warren Moon	09/30/90	SD	46	27	58.7	2	1	88.6
464	George Blanda	10/29/61	Buf	32	18	56.3	4	4	101.0	355	Neil O'Donnell	10/03/99	SF	40	20	50.0	2	1	87.0
457	Jacky Lee	10/13/61	BPA	41	27	65.9	2	2	99.3	354	Dan Pastorini	10/20/74	StL	40	26	65.0	1	0	101.5
432	Warren Moon	11/10/91	Dal	56	41	73.2	0	0	95.2	352	Chris Chandler	09/24/95	Cin	26	23	88.5	4	0	158.3
426	Billy Volek	12/13/04	KC	43	29	67.4	4	0	130.6	351	George Blanda	12/03/61	SD	33	20	60.6	4	1	123.9
423	Warren Moon	10/13/91	NYJ	50	35	70.0	2	2	92.3	350	George Blanda	12/17/61	Oak	31	18	58.1	4	2	110.2
421	Steve McNair	10/12/03	Hou	27	18	66.7	3	0	146.8	350	Matt Hasselbeck	12/24/11	Jac	40	24	60.0	1	2	76.0
418	George Blanda	11/19/61	NYT	32	20	62.5	7	1	132.8	348	Archie Manning	09/04/83	GB	34	22	64.7	1	2	83.9
414	Warren Moon	12/23/89	Cle	51	32	62.7	2	1	93.1	345	Warren Moon	11/05/89	Det	38	30	78.9	2	1	111.1
413	Pete Beathard	09/09/68	KC	48	23	47.9	2	3	65.7	343	Steve McNair	11/27/05	SF	41	23	56.1	3	1	97.9
402	Ryan Fitzpatrick	12/15/13	Ari	58	36	62.1	4	2	91.3	343	Warren Moon	11/04/90	LAN	43	26	60.5	1	2	74.1
399	Warren Moon	11/17/91	Cle	44	31	70.5	3	1	111.8	342	George Blanda	12/22/63	Oak	32	20	62.5	5	2	112.2
398	Steve McNair	09/29/02	Oak	46	32	69.6	2	4	74.4	342	Warren Moon	10/25/92	Cin	40	27	67.5	2	1	100.2
398	Warren Moon	10/05/86	Det	38	21	55.3	1	3	67.7	342	Warren Moon	12/05/93	Atl	42	24	57.1	1	0	91.6
397	Warren Moon	09/09/90	Atl	52	31	59.6	4	2	93.2	341	Steve McNair	09/12/99	Cin	32	21	65.6	3	1	119.4
393	George Blanda	11/01/64	Buf	68	37	54.4	1	3	58.0	340	Lynn Dickey	11/04/73	Bal	32	22	68.8	3	2	108.9
388	Ken Stabler	11/23/80	NYJ	51	33	64.7	4	4	81.2	339	Warren Moon	12/15/85	Cle	48	22	45.8	2	2	66.2
387	Vince Young	11/29/09	Ari	43	27	62.8	1	0	99.7	338	Pete Beathard	11/16/69	Den	41	20	48.8	1	1	75.1
386	George Blanda	09/16/62	BPA	36	20	55.6	3	4	81.3	338	Cody Carlson	11/26/92	Det	33	24	72.7	1	2	90.2
381	Warren Moon	10/28/90	NYJ	43	30	69.8	1	0	104.9	338	Warren Moon	09/24/89	Buf	42	28	66.7	1	2	79.3
378	Jake Locker	09/23/12	Det	42	29	69.0	2	0	113.0	334	Steve McNair	11/25/01	Pit	37	23	62.2	2	2	87.0
377	Gifford Nielsen	12/20/81	Pit	37	24	64.9	3	2	103.1	334	Steve McNair	12/01/02	NYG	43	30	69.8	3	0	115.8
369	Warren Moon	10/14/90	Cin	33	21	63.6	5	1	128.7	334	Warren Moon	10/06/91	Den	31	19	61.3	2	1	106.1
369	Warren Moon	11/07/93	Sea	55	36	65.5	2	2	81.6	334	Billy Volek	11/14/04	Chi	44	27	61.4	2	1	90.5
366	George Blanda	11/13/60	LAC	55	31	56.4	3	4	64.7	331	Jacky Lee	11/25/60	BPA	38	21	55.3	1	0	93.2
365	Warren Moon	09/09/84	Ind	43	23	53.5	0	0	82.0	330	Cody Carlson	12/13/92	GB	36	25	69.4	0	2	75.0
364	Warren Moon	12/22/85	Ind	40	22	55.0	2	2	81.7	330	Warren Moon	12/08/85	NYG	47	26	55.3	2	2	73.9
361	Warren Moon	09/13/92	Ind	39	29	74.4	2	0	119.7	330	Warren Moon	09/06/92	Pit	45	29	64.4	2	5	61.6
360	Steve McNair	10/05/03	NE	45	23	51.1	0	1	8.86	329	Dan Pastorini	10/17/76	SD	39	25	64.1	3	1	105.6

## **TOP PERFORMANCES: 300-YARD PASSING GAMES**

							_	_										_	
329	Don Trull	11/13/66	BPA	45	23	51.1	3	0	97.4	308	George Blanda	09/22/63	NYJ	37	25	67.6	1	2	79.6
328	George Blanda	11/06/64	BPA	44	20	45.5	2	1	76.7	308	George Blanda	11/07/65	Oak	60	27	45.0	2	3	51.3
327	Warren Moon	11/29/87	Ind	44	24	54.5	3	2	82.3	308	Steve McNair	12/08/96	Jac	37	24	64.9	1	1	88.6
326	Jake Locker	10/20/13	SF	41	25	61.0	2	1	92.1	308	Warren Moon	09/23/90	Ind	39	29	74.4	3	1	111.9
324	Warren Moon	11/24/91	Pit	48	24	50.0	2	5	46.2	306	Warren Moon	12/16/84	Cle	31	19	61.3	0	0	94.3
322	Warren Moon	11/18/90	Cle	32	24	75.0	5	0	146.1	305	Vince Young	11/19/07	Den	41	26	63.4	1	2	73.7
321	Warren Moon	10/18/92	Den	39	23	59.0	2	1	91.9	304	George Blanda	10/24/65	KC	33	19	57.6	5	0	128.0
320	Ryan Fitzpatrick	11/24/13	Oak	42	30	71.4	2	0	109.2	304	Warren Moon	10/26/86	LAA	46	18	39.1	0	4	26.0
317	Warren Moon	10/15/89	Chi	26	16	61.5	2	2	97.8	303	George Blanda	09/25/66	Buf	54	23	42.6	2	5	34.7
315	Warren Moon	09/08/91	Cin	37	22	59.5	1	1	84.9	303	Warren Moon	12/02/84	Pit	45	27	60.0	1	3	59.8
315	Jerry Rhome	12/13/70	Cin	54	27	50.0	2	2	65.0	302	Steve McNair	12/09/01	Min	33	25	75.8	2	0	123.5
314	Pete Beathard	10/20/69	NYJ	47	23	48.9	1	3	51.2	300	George Blanda	10/02/66	Den	37	15	40.5	5	2	86.7
312	George Blanda	10/25/64	SD	37	22	59.5	1	2	73.3	300	Archie Manning	09/18/83	Pit	35	16	45.7	1	4	45.8
311	Matt Hasselbeck	09/25/11	Den	36	27	75.0	2	0	119.1	300	Warren Moon	11/26/90	Buf	22	16	72.7	2	0	145.1
310	Steve McNair	12/18/05	Sea	38	23	60.5	2	0	104.1	300	Kerry Collins	01/02/11	Ind	39	28	71.8	2	0	111.1
310	Warren Moon	11/09/86	Cin	44	25	56.8	1	0	86.4										
310	Warren Moon	09/26/93	LAN	42	19	45.2	1	2	58.6										
310	Warren Moon	09/13/87	LAN	43	21	48.8	2	2	68.9										
310	Neil O'Donnell	09/19/99	Cle	40	31	77.5	1	0	107.3										
310 310	Warren Moon Warren Moon	09/26/93 09/13/87	LAN LAN	42 43	19 21	45.2 48.8	1 1 2 1	0 2 2 0	58.6 68.9										

12/02/12 Hou 45 21 46.7 1 3 49.2

309

Jake Locker

## **TOP PERFORMANCES: 100-YARD RECEIVING GAMES**

Yards	Player	Date	Орр	Rec	Avg	TD	148	Drew Bennett	11/14/04	Chi	6	24.7	1
272	Charlie Hennigan	10/13/61	BPA	13	20.9	1	148	Drew Hill	10/30/88	Was	9	16.4	3
245	Haywood Jeffires	12/16/90	KC	9	27.2	1	147	Justin Gage	11/16/08	Jac	4	36.8	2
233	Drew Bennett	12/13/04	KC	12	19.4	3	147	Chris Sanders	11/26/95	Den	5	29.4	2
232	Charlie Hennigan	10/29/61	Buf	9	25.8	2	147	Tim Smith	09/25/83	Buf	11	13.4	0
225	Kenny Britt	10/24/10	Phi	7	32.1	3	145	Ken Burrough	11/03/74	NYJ	7	20.7	0
214	Charlie Hennigan	12/03/61	SD	10	21.4	3	145	Charlie Hennigan	09/09/62	Buf	10	14.5	2
210	Drew Hill	12/22/85	Ind	9	23.3	2	145	Charlie Hennigan	10/25/64	SD	8	18.1	2
202	Charlie Hennigan	09/16/62	BPA	8	25.3	2	144	Drew Hill	11/17/91	Cle	11	13.1	2
197	Tim Smith	09/04/83	GB	8	24.6	1	143	Kenny Britt	12/09/12	Ind	8	17.9	0
188	Charlie Hennigan	09/27/64	Den	11	17.1	0	143	Charley Frazier	11/06/64	BPA	9	15.9	1
186	Charlie Hennigan	09/22/63	NYJ	9	20.7	1	143	Charlie Joiner	12/13/70	Cin	6	23.8	2
186	Haywood Jeffires	10/13/91	NYJ	13	14.3	0	143	Yancey Thigpen	10/03/99	SF	6	23.8	1
186	Derrick Mason	01/06/02	Cin	9	20.7	2	141	Drew Hill	12/23/89	Cle	10	14.1	2
185	Drew Hill	11/09/86	Cin	10	18.5	0	140	Bill Groman	10/16/60	DLT	10	14.0	1
182	Charley Frazier	09/19/65	BPA	6	30.3	2	139	Dave Casper (TE)	12/20/81	Pit	6	23.2	3
182	Bill Groman	11/20/60	Den	3	60.7	2	139	Willard Dewveall (TE		SD	3	46.3	2
181	Charlie Hennigan	11/29/64	BPA	12	15.1	0	139	Drew Hill	11/13/88	Sea	8	17.4	1
180	Ken Burrough	11/06/77	Chi	6	30.0	2	139	Haywood Jeffires	11/28/93	Pit	7	19.9	1
179	Mike Montgomery	10/20/74	StL	9	19.9	1	138	Charlie Hennigan	10/17/64	NYJ	8	17.3	1
177	Ken Burrough	11/02/75	KC	7	25.3	2	138	Drew Hill	10/17/04	LAA	7	19.7	0
177	Derrick Mason	10/12/03	Hou	6	29.5	3	138	Billy Johnson	12/18/77	Cin	6	23.0	1
171	Bill Groman	11/25/60	BPA	9	19.0	1	137	Willard Dewveall (TE		Oak	7	19.6	2
169	Jared Cook (TE)	12/24/11	Jac	8	21.1	1	137	Derrick Mason	12/14/03	Buf	9	15.2	0
167	Tim Smith	12/16/84	Cle	7	23.9	0	136	Kenny Britt	09/11/11	Jax	5	27.2	2
162	Kevin Dyson	09/12/99	Cin	9	18.0	2	136	Ken Burrough	10/17/76	SD	5	27.2	2
160	Drew Bennett	12/19/04	Oak	13	12.3	2	135	Kenny Britt	09/18/11	Bal	9	15.0	1
160	Charlie Hennigan	11/01/64	Buf	12	13.3	0	135	Webster Slaughter	11/07/93	Sea	9	15.0	1
159	Tim Smith	09/16/84	SD	5	31.8	1	134	Bill Groman	11/05/61	Den	3	44.7	2
158	Charley Frazier	11/13/66	BPA	6	26.3	2	134	Drew Hill	11/29/87	Ind	7	19.1	2
156	Ernest Givins	11/16/86	Pit	8	19.5	1	133	Curtis Duncan	10/18/92	Den	5	26.6	0
155	Ernest Givins	10/05/86	Det	5	31.0	0	133	Charlie Hennigan	09/14/63	Den	4	33.3	0
155	Bill Groman	11/06/60	Den	7	22.1	2	133	Derrick Mason	12/01/03	NYJ	11	12.1	1
154	Charley Frazier	10/02/66	Den	5	30.8	3	132	Drew Hill	10/27/85	StL	6	22.0	1
152	Bill Groman	11/19/61	NYT	5	30.4	3	132	Alvin Reed (TE)	10/27/68	Buf	4	33.0	2
151	Ernest Givins	10/06/91	Den	5	30.2	0	131	Sid Blanks (RB)	09/12/64	SD	13	10.1	0
150	Dave Casper (TE)	11/30/80	Cle	7	21.4	1	131	Nate Washington	09/22/13	SD	8	16.4	0
150	Bill Groman	12/18/60	BPA	7	21.4	0	130	Curtis Duncan	11/18/90	Cle	7	18.6	1
150	Jerry LeVias	11/16/69	Den	7	21.4	1	130	Charlie Hennigan	10/17/65	Den	7	18.6	0
150	Tim Smith	12/11/83	Cle	7	21.4	2	130	Butch Woolfolk (RB)		Cin	9	14.4	1
150	Kendall Wright	12/15/13	Ari	12	12.5	0	130	Nate Washington	12/11/11	NO	6	21.7	1
		,	,			•	100		, ,		•		

## **TOP PERFORMANCES: 100-YARD RECEIVING GAMES**

129	Ken Burrough	12/21/75	Cle	5	25.8	1	110	Kevin Dyson	12/02/01	Cle	6	18.3	0
129	Mac Haik	12/07/68	Buf	6	21.5	1	110	Charlie Hennigan	11/13/60	LAC	8	13.8	0
129	Drew Hill	12/01/85	Cin	7	18.4	0	110	Jerry LeVias	12/06/69	NYJ	9	12.2	1
129	Drew Hill	10/27/91	Cin	6	21.5	1	110	Webster Slaughter	09/18/94	Buf	4	27.5	0
128	Kenny Britt	12/19/10	Hou	6	21.3	0	109	Drew Bennett	10/03/04	SD	9	12.1	0
128	Kenny Britt	11/29/09	Ari	7	18.3	1	109	Ken Burrough	11/11/79	Oak	3	36.3	2
128	Charley Frazier	09/25/66	Buf	6	21.3	1	109	Eddie George (RB)	11/26/00	Jac	7	15.6	0
128	Ernest Givins	10/08/89	NE	5	25.6	0	109	Ernest Givins	09/09/90	Atl	4	27.3	2
128	Drew Hill	10/06/69	Chi	5	25.6	1	109	Bill Groman	10/13/61	BPA	5	21.8	1
128	Mike Holston	12/20/81	Pit	5	25.6	0	109		09/24/61	SD	6	18.2	0
								Charlie Hennigan					
127	Billy Parks	11/04/73	Bal	5	25.4	1	109	Charlie Hennigan	10/08/61	Buf	4	27.3	0
127	Chris Sanders	12/08/96	Jac	7	18.1	0	109	Drew Hill	12/20/87	Pit	4	27.3	2
126	Ernest Givins	11/22/87	Cle	3	42.0	1	109	Drew Hill	12/27/87	Cin	6	18.2	0
125	Tim Smith	12/15/85	Cle	7	17.9	1	109	Justin Hunter	11/24/13	Oak	6	18.2	1
124	Drew Bennett	12/05/04	Ind	3	41.3	3	109	Derrick Mason	09/08/02	Phi	7	15.6	0
124	Oliver Williams	10/18/87	NE	9	13.8	1	108	Willard Dewveall (TE)		Oak	3	36.0	2
124	Roydell Williams	10/21/07	Hou	5	24.8	0	108	Ernest Givins	09/11/88	LAA	9	12.0	1
124	Butch Woolfolk (RB)		Den	8	15.5	1	108	Ernest Givins	12/14/86	Min	6	18.0	1
123	Ken Burrough	11/18/79	Cin	6	20.5	0	108	Ronnie Harmon (RB	)11/10/96	NO	7	15.4	1
123	Bill Groman	10/22/61	DLT	4	30.8	2	108	Charlie Hennigan	10/22/61	DLT	4	27.0	1
123	Charlie Hennigan	12/17/61	Oak	5	24.6	0	108	Webster Slaughter	12/05/93	Atl	8	13.5	1
123	Charlie Hennigan	11/19/61	NYT	8	15.4	1	108	Tim Smith	12/02/84	Pit	7	15.4	0
123	Charlie Hennigan	09/28/63	Buf	8	15.4	3	107	Ken Burrough	10/10/76	Den	5	21.4	0
123	Drew Hill	09/23/90	Ind	10	12.3	0	107	Billy Cannon (RB)	12/02/62	Den	5	21.4	2
123	Webster Slaughter	12/24/94	NYJ	8	15.4	0	107	Ernest Givins	09/26/93	LAN	3	35.7	1
122	Ken Burrough	12/19/71	SD	4	30.5	1	107	Drew Hill	11/15/87	Pit	4	26.8	1
122	Billy Cannon (RB)	11/19/61	NYT	7	17.4	3	107	Derrick Mason	12/16/01	GB	8	13.4	1
122	Charlie Hennigan	12/08/63	BPA	9	13.6	2	107	Alvin Reed (TE)	09/09/68	KC	4	26.8	0
122	Haywood Jeffires	11/24/91	Pit	8	15.3	1	107	Tim Smith	11/11/84	KC	8	13.4	0
122	Jerry LeVias	10/26/69	Den	4	30.5	1	107	Damian Williams	11/13/11	Car	5	21.4	1
122	Derrick Mason	12/02/01	Cle	3	40.7	2	106	Drew Bennett	09/10/06	NYJ	8	13.3	0
122	Alvin Reed (TE)	09/29/68	Oak	8	15.3	0	106	Ken Burrough	12/03/72	Atl	4	26.5	0
121	Derrick Mason	12/19/04	Oak	9	13.4	1	106	Charley Frazier	10/20/63	Buf	3	35.3	1
120	Dave Casper (TE)	12/13/04	Min	7	17.1	1	106	Bill Groman	10/20/60	NYT	6	17.7	Ö
120	Tim Smith	12/08/85	NYG	7	17.1	1	106	Gary Wellman	01/02/94	NYJ	8	13.3	0
				3	40.0	1	106	•			4	26.5	
120 119	Butch Woolfolk (RB)		Mia		29.8	1	105	Lorenzo White (RB)	09/13/92	Ind NE	3	35.0	1 1
	Charley Frazier	11/20/66	Buf	4				Mike Barber (TE)	11/10/80				
119	Ernest Givins	12/18/88	Cle	6	19.8	0	105	Drew Bennett	09/21/03	NO	8	13.1	1
119	Charlie Hennigan	09/19/64	Oak	7	17.0	1	105	Kenny Britt	10/04/09	Jac	7	15.0	0
119	Alvin Reed (TE)	10/20/69	NYJ	7	17.0	0	105	Chris Brown (RB)	11/27/05	SF	3	35.0	1
118	Ernest Givins	11/20/88	Pho	5	23.6	2	105	Carl Pickens	09/24/00	Pit	2	52.5	0
118	Derrick Mason	09/15/02	Dal	7	16.9	0	105	Bo Scaife (TE)	09/07/08	Jac	6	17.5	0
117	Ken Burrough	11/04/73	Bal	7	16.7	0	105	Nate Washington	09/29/13	NYJ	4	26.3	2
117	Ernest Givins	09/13/87	LAN	6	19.5	1	105	Lorenzo White (RB)	12/20/92	Cle	6	17.5	0
117	Bill Groman	11/12/61	BPA	6	19.5	1	104	Kevin Dyson	09/10/00	KC	6	17.3	1
117	Haywood Jeffires	09/06/92	Pit	7	16.7	0	104	Justin Gage	12/30/07	Ind	7	14.9	0
117	Nate Washington	12/22/13	Jac	6	19.5	1	104	Justin Gage	12/21/08	Pit	5	20.8	1
117	•	11/21/10	Was	5	23.4	0	104	Ernest Givins	10/16/88	Pit	5	20.8	1
117	Nate Washington	10/31/10	SD	4	29.3	1	104	Leonard Harris	10/11/87	Cle	6	17.3	0
116	Derrick Mason	12/01/02	NYG	12	9.7	1	104	Charlie Hennigan	11/15/64	Oak	6	17.3	0
116	Ben Troupe (TE)	12/18/05	Sea	6	19.3	0	104	Billy Johnson	11/28/76	Atl	5	20.8	1
115	Drew Bennett	11/12/06	Bal	6	19.2	0	104	Derrick Mason	09/19/04	Ind	8	13.0	0
115	Bill Groman	09/11/60	Oak	6	19.2	1	104	Chris Sanders	09/24/95	Cin	2	52.0	2
115	Nate Washington	11/20/11	Atl	9	12.8	2	103	Jim Beirne	11/28/68	KC	4	25.8	1
114	Jim Beirne	11/09/69	Cin	6	19.0	2	103	Drew Hill	12/08/85	NYG	6	17.2	0
114	Billy Cannon (RB)	12/10/61	NYT	5	22.8	2	103	Haywood Jeffires	09/11/94	Dal	6	17.2	0
114	Drew Hill	12/21/86	Buf	5	22.8	0	103	Derrick Mason	10/01/00	NYG	6	17.2	1
114	Justin Hunter	12/08/13	Den	4	28.5	1	103	Jared Cook (TE)	12/18/11	Ind	9	11.4	0
114	Derrick Mason	11/25/01	Pit	7	16.3	0	103	Kendall Wright	11/24/13	Oak	6	17.2	1
114	Bob McLeod (TE)	12/09/62	Oak	5	22.8	1	102	Dave Casper (TE)	12/19/82	Phi	5	20.4	1
113	Drew Bennett	12/10/06	Hou	6	18.8	0	102	Willie Frazier (TE)	11/06/64	BPA	2	51.0	1
113	Charlie Hennigan	09/09/61	Oak	4	28.3	1	102	Ernest Givins	11/23/86	Ind	7	14.6	Ó
113	Charlie Hennigan	11/25/60	BPA	7	16.1	0	102	Bill Groman	10/23/60	NYT	5	20.4	3
113	Drew Hill	11/23/88	Dal	9	12.6	1	102	Drew Hill	11/26/90	Buf	6	20. <del>4</del> 17.0	0
112	Ken Burrough	12/14/75	Oak	4	28.0	2	102	Drew Hill	12/13/87	NO	4	25.5	0
112	Pat Coleman		Cin	4	28.0	0	102	Chris Sanders	12/13/67	NYJ	3	25.5 34.0	1
112		09/25/94 11/25/01	Pit		28.0	1	102	Tim Smith	09/09/84	Ind	3 6	34.0 17.0	0
	•			4 6									
112	John White (TE)	09/24/61	SD	6	18.7	1	102	Yancey Thigpen	09/27/98	Jac	6	17.0	2
112		09/23/12	Det	3	37.3	1	101	Ernest Givins	10/14/90	Cin	6	16.8	1
111	Ken Burrough	10/26/75	Det	3	37.0	1	101	Bill Groman	12/10/61	NYT	5	20.2	0
111	Charlie Hennigan	11/22/64	KC	8	13.9	2	101	Bill Groman	12/11/60	Buf	3	33.7	1

## **TOP PERFORMANCES: 100-YARD RECEIVING GAMES**

101	Charlie Hennigan	10/01/61	DLT	3	33.7	1	100	Curtis Duncan	12/13/92	GB	6	16.7	0
101	Charlie Hennigan	09/07/63	Oak	7	14.4	1	100	Charley Frazier	09/03/66	Den	6	16.7	3
101	Drew Hill	11/05/89	Det	9	11.2	1	100	Ernest Givins	10/25/92	Cin	8	12.5	1
101	Drew Hill	11/08/87	SF	4	25.3	0	100	Ernest Givins	11/26/92	Det	4	25.0	0
101	Mike Holston	11/29/81	Atl	8	12.6	1	100	Bill Groman	10/29/61	Buf	2	50.0	2
101	Roy Hopkins (RB)	11/08/70	KC	6	16.8	0	100	Drew Hill	11/20/88	Pho	5	20.0	1
101	Brandon Jones	12/24/06	Buf	5	20.2	1	100	Chris Johnson (RB)	11/15/09	Buf	9	11.1	0
101	Jerry LeVias	11/29/70	Den	3	33.7	2	100	Charlie Joiner	10/25/70	SD	5	20.0	1
101	Jerry LeVias	11/23/69	Mia	4	25.3	1	100	Chris Sanders	12/19/99	Atl	5	20.0	1
101	Chris Sanders	10/18/98	Cin	3	33.7	0	100	Chris Sanders	12/14/97	Bal	7	14.3	0
101	Tim Smith	10/21/84	SF	6	16.8	1	100	Chris Sanders	10/13/96	Atl	4	25.0	1
100	Dave Casper (TE)	11/28/82	NE	6	16.7	1	100	Frank Wycheck (TE)	10/21/01	Det	7	14.3	1

## **CAREER 100-YARD RUSHING GAMES**

No.	Player	W-L-T
39	Earl Campbell	28-11-0
36	Eddie George	30-6-0
35	Chris Johnson	26-9-0
11	Hoyle Granger	8-2-1
8	Mike Rozier	6-2-0
7	Chris Brown	4-3-0
7	LenDale White	6-1-0
7	Lorenzo White	4-3-0
6	Gary Brown	6-0-0
6	Ronnie Coleman	5-1-0
6	Charlie Tolar	6-0-0
6	Travis Henry	3-3-0
5	Billy Cannon	5-0-0
3	Rob Carpenter	2-1-0
3	Larry Moriarty	2-1-0
3	Dave Smith	3-0-0
2	Sid Blanks	2-0-0
2	Woody Campbell	2-0-0
2	Allen Pinkett	2-0-0
2	Rodney Thomas	2-0-0
1	Ode Burrell	0-1-0
1	Joe Dawkins	0-1-0
1	Don Hardeman	1-0-0
1	Skip Hicks	1-0-0
1	Roy Hopkins	1-0-0
1	Paul Robinson	0-1-0
1	Fred Willis	0-1-0
1	Butch Woolfolk	1-0-0

## **CAREER 300-YARD PASSING GAMES**

No.	Player	W-L-T
38	Warren Moon	20-18-0
15	George Blanda	5-10-0
10	Steve McNair	4-6-0
3	Matt Hasselbeck	3-0-0
3	Jake Locker	1-2-0
3	Billy Volek	0-3-0
3	Dan Pastorini	0-3-0
2	Cody Carlson	1-1-0
2	Ryan Fitzpatrick	1-1-0
2	Jacky Lee	1-0-1
2	Archie Manning	0-2-0
2	Neil O'Donnell	1-1-0
2	Vince Young	1-1-0
1	Pete Beathard	0-0-1
1	Chris Chandler	1-0-0
1	Kerry Collins	0-1-0
1	Lynn Dickey	1-0-0
1	Gifford Nielsen	1-0-0
1	Jerry Rhome	0-1-0
1	Ken Stabler	0-1-0
1	Don Trull	0-1-0

## **CAREER 100-YARD RECEIVING GAMES**

No.	Player	W-L-T
26	Charlie Hennigan	12-14-0
24	Drew Hill	15-9-0
18	Ernest Givins	7-11-0
14	Ken Burrough	12-2-0
13	Derrick Mason	7-6-0
10	Tim Smith	3-7-0
9	Drew Bennett	3-6-0
8	Charles Frazier	3-5-0
8	Bill Groman	8-0-0
8		
	Chris Sanders	6-2-0
8	Nate Washington	4-4-0
7	Kenny Britt	4-3-0
6	Haywood Jeffires	3-3-0
5	Jerry LeVias	3-1-1
4	Kevin Dyson	3-1-0
4	Alvin Reed	1-3-0
4	Webster Slaughter	2-2-0
3	Curtis Duncan	1-2-0
3	Justin Gage	3-0-0
2	Mike Barber	2-0-0
2	Jim Bierne	0-1-1
2	Jared Cook	1-1-0
2	Willard Dewveall	1-1-0
2	Justin Hunter	1-1-0
2	Billy Johnson	2-0-0
2	Charlie Joiner	0-1-1
2	Yancey Thigpen	0-2-0
2	Lorenzo White	2-0-0
2	Butch Woolfolk	1-1-0
2	Kendall Wright	1-1-0
1	Sid Blanks	0-1-0
1	Chris Brown	1-0-0
1	Pat Coleman	1-0-0
1	Willie Fraizer	1-0-0
1	Eddie George	0-1-0
1	Mac Haik	1-0-0
1	Ronnie Harmon	1-0-0
1	Leonard Harris	1-0-0
1	Mike Holston	0-1-0
1		0-1-0
1	Roy Hopkins Chris Johnson	1-0-0
1	Brandon Jones	
•		1-0-0
1	Mike Montgomery	0-1-0
1	Dave Parks	1-0-0
1	Carl Pickens	1-0-0
1	Bo Scaife	1-0-0
1	Ben Troupe	0-1-0
1	Gary Wellman	1-0-0
1	John White	0-1-0
1	Damian Williams	1-0-0
1	Oliver Williams	0-1-0
1	Roydell Williams	1-0-0
1	Frank Wycheck	1-0-0

## **TOP PERFORMANCES BY TEAMMATES**

### **GAMES WITH MORE THAN ONE 100-YARD RUSHER**

Dec. 15, 1962	@ New York, Billy Cannon (9-103) and Charlie Tolar (29-107)
Nov. 12, 1967	@ Denver, Woody Campbell (16-101) and Hoyle Granger (22-142)
Dec. 3, 1967	vs. Miami, Woody Campbell (18-141) and Hoyle Granger (25-111)
Sep. 28, 1975	vs. San Diego, Ronnie Coleman (16-112) and Don Hardeman (27-107)
Nov. 27, 1977	vs. Kansas City, Rob Carpenter (14-149) and Ronnie Coleman (15-101)
Oct. 19, 2008	@ Kansas City, Chris Johnson (18-168) and LenDale White (17-149)
Nov. 27, 2008	@ Detroit, Chris Johnson (16-125) and LenDale White (23-106)

## **GAMES WITH MORE THAN ONE 100-YARD RECEIVER**

Nov. 25, 1960	@ Boston, Bill Groman (9-171) and Charlie Hennigan (7-113)
Sep. 24, 1961	@ San Diego, Charlie Hennigan (6-109) and John White (6-112)
Oct. 13, 1961	@ Boston, Bill Groman (8-148) and Charlie Hennigan (13-272)
Oct. 22, 1961	vs. Dallas, Bill Groman (4-123) and Charlie Hennigan (4-108)
Sep. 12, 1964	@ San Diego, Sid Banks (12-131) and Charlie Hennigan (7-104)
Nov. 6, 1964	@ Boston, Charles Frazier (9-143) and Willie Frazier (2-102)
Nov. 4, 1973	@ Baltimore, Ken Burrough (7-117) and Dave Parks (5-127)
Nov. 20, 1978	vs. Miami, Mike Barber (4-112) and Ken Burrough (6-103)
Nov. 20, 1988	vs. Phoenix, Ernest Givens (5-118) and Drew Hill (5-100)
Nov. 25, 2001	vs. Pittsburgh, Kevin Dyson (4-112) and Derrick Mason (7-114)
Dec. 2, 2001	@ Cleveland, Kevin Dyson (6-110) and Derrick Mason (3-122)
Dec. 19, 2004	@ Oakland, Derrick Mason (9-121) and Drew Bennett (13-160)
Nov. 24, 2013	@ Oakland, Justin Hunter (6-109) and Kendall Wright (6-103)

## **GAMES WITH 300-YARD PASSER, TWO 100-YARD RECEIVERS**

Nov. 25, 1960	at Boston, Jackie Lee (331 yards passing), Bill Groman (171 receiving), Charlie Hennigan (113 receiving)
Oct. 13, 1961	at Boston, Jacky Lee (457 yards passing), Charlie Hennigan (272 receiving), Bill Groman (148 receiving)
Nov. 6, 1964	at Boston, George Blanda (328 yards passing), Charles Frazier (143 receiving), Willie Frazier (102 receiving)
Nov. 4, 1973	at Baltimore, Lynn Dickey (340 yards passing), Dave Parks (127 receiving), Ken Burrough (117 receiving)
Nov. 25, 2001	vs. Pittsburgh, Steve McNair (334 yards passing), Derrick Mason (114 receiving), Kevin Dyson (112 receiving)
Dec. 19, 2004	at Oakland, Billy Volek (492 yards passing), Drew Bennett (160 receiving), Derrick Mason (121 receiving)
Nov 24 2013	at Oakland Ryan Fitzpatrick (320 yards passing) Justin Hunter (109 receiving) Kendall Wright (103 receiving)

### GAMES WITH 100-YARD RUSHER, 100-YARD RECEIVER & 300-YARD PASSER

Dec. 17, 1961	at Oakland, George Blanda (350 yards passing), Billy Cannon (145 rushing), Charlie Hennigan (123 receiving), Willard Dewveall
	(108 receiving)
Sep. 4, 1983	vs. Green Bay, Archie Manning (348 yards passing), Earl Campbell (123 rushing), Tim Smith (197 receiving)
Nov. 29, 1987	at Indianapolis, Warren Moon (327 yards passing), Mike Rozier (122 rushing), Drew Hill (134 receiving)
Nov. 26, 1990	vs. Buffalo, Warren Moon (300 yards passing), Lorenzo White (125 rushing), Drew Hill (102 receiving)
Sep. 6, 1992	vs. Pittsburgh, Warren Moon (330 yards passing), Lorenzo White (100 rushing) and Haywood Jeffires (117 receiving)
Nov. 29, 2009	vs. Arizona, Vince Young (387 yards passing), Chris Johnson (154 rushing) and Kenny Britt (128 receiving)

## LARGEST WIN/LOSS MARGINS

LARGEST MARG	GIN OF VICTOR	Υ		LARGEST MAR	GIN OF DEFEAT	•	
MARGIN	SCORE	DATE	OPPONENT	MARGIN	SCORE	DATE	OPPONENT
1. 55 points	55-0	9/9/61	OAKLAND	1. 59 points	59-0	10/18/09	at New England
2. 47 points	47-0	11/6/77	CHICAGO	2. 54 points	61-7	12/17/89	at Cincinnati
3. 44 points	58-14	12/9/90	CLEVELAND	3. 48 points	55-7	12/23/12	at Green Bay
4. 42 points	55-13	11/5/61	at Denver	4. 44 points	44-0	11/1/70	at St. Louis
5. 40 points	47-7	12/13/09	ST. LOUIS	44 points	61-17	12/17/72	CINCINNATI
6. 39 points	56-17	10/14/62	N.Y. TITANS	6. 42 points	45-3	11/1/63	at Boston
7. 38 points	45-7	9/3/66	DENVER	42 points	52-10	12/20/70	at Dallas
8. 37 points	47-10	11/27/08	at Detroit	42 points	45-3	9/18/88	at N.Y. Jets
9. 36 points	49-13	11/19/61	N.Y. TITANS	9. 41 points	55-14	11/6/83	CINCINNATI
10.35 points	41-6	12/11/88	CINCINNATI	41 points	51-10	10/13/74	at Minnesota
35 points	38-3	11/14/93	at Cincinnati	11. 39 points	52-13	9/18/66	at N.Y. Jets
12.34 points	37-3	11/11/12	at Miami	12.34 points	34-0	10/9/72	OAKLAND
34 points	44-10	12/15/62	at N.Y. Titans	34 points	34-0	11/26/89	at Kansas City
13.32 points	35-3	12/10/00	CINCINNATI	34 points	41-7	10/23/11	HOUSTON
32 points	35-3	10/27/91	CINCINNATI	15.33 points	40-7	11/22/87	CLEVELAND
32 points	39-7	10/1/89	MIAMI	33 points	40-7	9/17/06	at San Diego



# **HISTORY**

Tennessee Titans 2014 Media Guide History

## 2013 SEASON (7-9 REGULAR SEASON, 0-0 PLAYOFFS) • 2ND PLACE AFC SOUTH

DATE	OPPONENT	SCORE	W/L	ATT
09/08	at Pittsburgh	16-9	W	61,585
09/15	at Houston	24-30*	L	71,718
09/22	SAN DIEGO	20-17	W	69,143
09/29	NEW YORK JETS	38-13	W	69,143
10/06	KANSAS CITY	17-26	L	69,143
10/13	at Seattle	13-20	L	68,127
10/20	SAN FRANCISCO	17-31	L	69,143
11/03	at St. Louis	28-21	W	54,617
11/10	JACKSONVILLE	27-29	L	69,143
11/14	INDIANAPOLIS	27-30	L	69,143
11/24	at Oakland	23-19	W	46,001
12/01	at Indianapolis	14-22	L	65,502
12/08	at Denver	28-51	L	76,554
12/15	ARIZONA	34-37*	L	69,143
12/22	at Jacksonville	20-16	W	60,559
12/29	HOUSTON	16-10	W	69,143
* Overtime				

	TITANS	OPP
Total First Downs	311	329
Rushing	103	108
Passing	172	191
Penalty	36	30
3rd Down: Made/Att	94/227	69/201
3rd Down Pct.	41.4	34.3
4th Down: Made/Att	11/17	7/11
4th Down Pct.	64.7	63.6
Possession Avg.	30:00	30:00
Total Net Yards	5390	5407
Avg. Per Game	336.9	337.9
Total Plays	1032	1027
Avg. Per Play	5.2	5.3
Net Yards Rushing	1894	1795
Avg. Per Game	118.4	112.2
Total Rushes	462	446
Net Yards Passing	3496	3612
Avg. Per Game	218.5	225.8
Sacked/Yards Lost	37/214	36/227
Gross Yards	3710	3839
Att./Completions	533/328	545/344
Completion Pct.	61.5	63.1
Had Intercepted	16	13
Punts/Average	79/42.9	76/45.0
Net Punting Avg.	79/39.7	76/40.0
Penalties/Yards	101/900	95/779
Fumbles/Ball Lost	27/9	24/12
Touchdowns	41	40
Rushing	16	21
Passing	22	15
Returns	3	4

BY PERIODS Team Opponents		71 76	77 83		3 5 14 8 12	-	r ) )	362 381
SCORING	TD	RU	PA	RT	PAT	FG	S	TP
Bironas	0	0	0	0	41/41	25/29	0	116
C. Johnson	10	6	4	0			0	60
Walker	6	0	6	0			0	36
Greene	4	4	0	0			0	24
Hunter	4	0	4	0			0	24
Fitzpatrick	3	3	0	0			0	18
N. Washington	3	0	3	0			0	18
Locker	2	2	0	0			0	12
Preston	2	0	2	0			0	12
Wright	2	0	2	0			0	12
Battle	1	1	0	0			0	6
Klug	1	0	0	1b			0	6
McCourty	1	0	0	1c			0	6
Thompson	1	0	1	0			0	6
Verner	1	0	0	1a			0	6
Team	41	16	22	3	41/41	25/29	0	362
Opponents	40	21	15	4	37/38	32/39	3	381

2-Pt Conversions: TM 0-0, OPP 1-1

FUM/Lost: Fitzpatrick 9/2, C. Johnson 3/2, Locker 3/1, Kern 2/0, Williams 2/1, Wright 2/0, Wylie(TM) 2/1, Bailey 1/1, Reynaud(TM) 1/1, Walker 1/0, L. Washington(LG) 1/0, L. Washington(TM) 1/0

RUSHING	No	Yds	Avg	Lg	TD
C. Johnson	279	1077	3.9	30t	6
Greene	77	295	3.8	29	4
Fitzpatrick	43	225	5.2	26	3
Locker	24	155	6.5	39	2
Battle	36	142	3.9	37	1
Kern	2	0	0.0	0	0

PASSING	Att	Cmp	Pct	Yards	Yds/Att	TD	Int	Lg	Sk/Yds	Rating
Fitzpatrick	350	217	62.0	2454	7.01	14	12	77t	21/109	82.0
Locker	183	111	60.7	1256	6.86	8	4	66t	16/105	86.7
Team	533	328	61.5	3710	6.96	22	16	77t	37/214	83.6
Opponents	545	344	63.1	3839	7.04	15	13	55	36/227	83.3

1 (1-9 KEG	UL	AN SI	EASU	/N, U-C	<i>)</i>	(I OF	- O	) • <u>2</u> 1
Reynaud			1	0	0.0	0		0
Team				1894	4.1	39		16
				1795	4.1	60		21
Opponents			440	1795	4.0	60		21
RECEIVING			No	Yds	Avg	Lg		TD
Wright				1079	11.5	45		2
Walker			60	571	9.5	33		6
N. Washington			58	919	15.8	77t		3
C. Johnson			42	345	8.2	66t		4
								4
Hunter			18	354	19.7	57		
Williams			15	178	11.9	32		0
Britt			11	96	8.7	15		0
Greene			6	39	6.5	28		0
Mooney			6	32	5.3	22		0
Preston			5	37	7.4	10t		2
Battle			4	36	9.0	24		0
Thompson			3	13	4.3	9t		1
Stevens			2	5	2.5	6		0
Shiancoe			2	2	1.0	3		0
Reynaud			1	4	4.0	4		0
Fitzpatrick			1	0	0.0	0		0
Team				3710	11.3	77t		22
Opponents				3839	11.2	55		15
Opponents			J-1-1	3033	111.2	33		13
INTERCEPTIO	NS		No	Yds	Avg	Lg		TD
Verner			5	68	13.6	34		1
Pollard			3	36	12.0	32		0
Ayers			1	5	5.0	5		0
Brown			1	3	3.0	3		0
McCarthy			1	1	1.0	1		Ō
Griffin			1	0	0.0	0		0
G. Wilson			1	0	0.0	0		0
Team			13	113	8.7	34		1
			16	132	8.3	35		1
Opponents			10	132	0.3	33		'
PUNTING	No	Yds	Avg	Net	тв	In	Lg	В
Kern	78	3386	43.4	39.7	2	32	63	1
Team	79	3386	42.9	39.7	2	32	63	1
	76	3422	45.0	40.0	7	28	61	ò
Opponents	10	3422	45.0	40.0	,	20	01	U
PUNT RETUR	NIC	No	FC	Yds	Avg	Lg		TD
	IVO	18	8	135		35		
Reynaud					7.5			0
L. Washington		6	9	78	13.0	33		0
Williams		4	3	12	3.0	8		0
Wylie		2	0	4	2.0	4		0
Verner		1	0	11	11.0	11		0
Team		31	20	240	7.7	35		0
Onnonente		35	25	210	6.0	24		Λ

Williams	4	3	12	3.0	8	0
Wylie	2	0	4	2.0	4	0
Verner	1	0	11	11.0	11	0
Team	31	20	240	7.7	35	0
Opponents	35	25	210	6.0	24	0
KICKOFF RETU	IRNS	No	Yds	Avg	Lg	TD
L. Washington L	G	17	500	29.4	95	0
L. Washington T	M	16	481	30.1	95	0
Reynaud		15	355	23.7	40	0
Williams		5	123	24.6	37	0
Wylie		5	94	18.8	23	0
Bailey		1	0	0.0	0	0
Battle		1	26	26.0	26	0
Verner		1	17	17.0	17	0
Team		44	1096	24.9	95	0
Opponents		45	1099	24.4	46	0
FIELD GOALS		1-19	20-29	30-39	40-49	50+
Bironas		0/0	10/10	8/9	5/7	2/3

**Bironas/Titans**: (26G,44G,27G) (48N,47G) (20G,43N,37G) (26G) (22G,32N) (38G,25G) (31G) () (39G,37G) (25G,38G) (33G,22G,23G) () () (45G,50N,24G) (45G,52G) (42G,55G,37G) **OPP:** () (50N,50N,46N) (44G,38B) (45G,47G) (29G,24G, 33G,48G) (31G,29G) (44G) (44N) (32G,44G) (48G,30G, 50G) (52G,48G,24G,32N,48N,42G) (47G,48G,45G,37G, 49G) (25G,64G,19G) (25G,47G,41G) (36G) (19G)

0/0 10/10 8/9

2/3

#### SACKS

Team

Opponents

Casey 10.5, Morgan 6, Brown 4, Pitoitua 4, A. Johnson 3, Wimbley 3, Klug 2, Ayers 1, Fokou 1, Mi. Martin 1, Pollard 0.5

Titans 36, Opponents 37

TACKLES (Solo-Assists-Total)

Follard 93-49-142, Brown 80-37-117, Griffin 71-35-106, Fokou 67-31-98, Pitoitua 42-49-91, Casey 49-41-90, McCourty 68-9-77, Verner 61-12-73, Ayers 44-12-56, Morgan 31-23-54, McCarthy 35-16-51, Hill 26-14-40, Sensabaugh 29-8-37, A. Johnson 19-16-35, Wilson 25-8-33, Klug 14-12-26, Wimbley 12-12-24, Martin 9-13-22, Edwards 6-4-10, Wreh-Wilson 6-3-9, Gooden 4-3-7, Campbell 3-1-4, Stafford 1-0-1 Team Totals: 795-408-1,203

**USUAL STARTING LINEUP OFFENSE** 

Nate Washington (85) WR Craig Stevens (88) TE Michael Roos (71) LG Andy Levitre (67) Brian Schwenke (62) C RG Chance Warmack (70) RT David Stewart (76) TE Delanie Walker (82) Kendall Wright (13) WR

Jake Locker (10)/Ryan Fitzpatrick (4) RB Chris Johnson (28)

DEFENSE

Derrick Morgan (91) Sammie Hill (94) Jurrell Casey (99) DT DT RE Ropati Pitoitua (92) SLB Akeem Ayers (56) MLB Moise Fokou (53) Zach Brown (55) WLB Jason McCourty (30) Alterraun Verner (20) RCB Bernard Pollard (31) SS FS Michael Griffin (33)

**SPECIALISTS** 

Rob Bironas (2) Brett Kern (6) KR/PR Leon Washington (26)

Pro Bowl All-Pro

GM: Ruston Webster; Head Coach: Mike Munchak Asst. Coaches: Jerry Gray (def. coord.), Dowell Loggains (off. coord.), Steve Watterson (asst. head coach/strength & cond.), Gregg Williams (senior asst./defense), Steve Brown (asst. secondary), Sylvester Croom (RB), Jonathan Gannon (def. asst./qual. ctl.), George Henshaw (TE), Steve Hoffman (ST asst.), Shawn Jefferson (WR), Nate Kaczor (ST), Bruce Matthews (OL), Brett Maxie (secondary), Keith Millard (def. asst./pass rush specialist), Chet Parlavecchio (LB), Dave Ragone (QB), Tracy Rocker (DL), Arthur Smith (OL/TE asst.)

### AMERICAN FOOTBALL CONFERENCE STANDINGS

W	L	Т	Pct
12	4	0	.750
8	8	0	.500
8	8	0	.500
6	10	0	.375
W	L	Т	Pct
11	5	0	.688
8	8	0	.500
8	8	0	.500
4	12	0	.250
W	L	Т	Pct
11	5	0	.688
7	9	0	.438
4	12	0	.250
2	14	0	.125
W	L	Т	Pct
13	3	0	.813
11	5	0	.688
9	7	0	.563
4	12	0	.250
	8 8 6 W 111 8 8 4 W 111 7 4 2 W 13 111 9	12	12

### NATIONAL FOOTBALL CONFERENCE STANDINGS

NFC EAST	W	L	Т	PCT.
Philadelphia	10	6	0	.625
Dallas	8	8	0	.500
New York Giants	7	9	0	.438
Washington	3	13	0	.188
NFC NORTH	W	L	Т	Pct
Green Bay	8	7	1	.531
Chicago	8	8	0	.500
Detroit	7	9	0	.438
Minnesota	5	10	1	.344
NFC SOUTH	W	L	Т	Pct
Carolina	12	4	0	.750
* New Orleans	11	5	0	.688
Atlanta	4	12	0	.250
Tampa Bay	4	12	0	.250
NFC WEST	W	L	Т	Pct
Seattle	13	3	0	.813
* San Francisco	12	4	0	.750
Arizona	10	6	0	.625
St. Louis Rams	7	9	0	.438

\* Wild Card for Playoffs

Tennessee Titans 2014 Media Guide History

#### 2012 SEASON RD PLACE AFC SOUTH

DATE	OPPONENT	SCORE	W/L	ATT
09/09	NEW ENGLAND	13-34	L	69,143
09/16	at San Diego	10-38	L	60,804
09/23	DETROIT	44-41*	W	69,143
09/30	at Houston	14-38	L	71,581
10/07	at Minnesota	7-30	L	57,652
10/11	PITTSBURGH	26-23	W	69,143
10/21	at Buffalo	35-34	W	68,836
10/28	INDIANAPOLIS	13-19*	L	69,143
11/04	CHICAGO	20-51	L	69,143
11/11	at Miami	37-3	W	60,165
11/18	BYE			
11/25	at Jacksonville	19-24	L	63,323
12/02	HOUSTON	10-24	L	69,143
12/09	at Indianapolis	23-27	L	64,688
12/17	NEW YORK JETS	14-10	W	69,143
12/23	at Green Bay	7-55	L	70,508
12/30	JACKSONVILLE	38-20	W	69,143
* Overtime				

	TITANS	OPP
Total First Downs	260	358
Rushing	70	122
Passing	166	210
Penalty	24	26
3rd Down: Made/Att	83/217	85/214
3rd Down Pct.	38.2	39.7
4th Down: Made/Att	5/15	6/14
4th Down Pct.	33.3	42.9
Possession Avg.	27:18	32:42
Total Net Yards	5,010	5,999
Avg. Per Game	313.1	374.9
Total Plays	957	1,086
Avg. Per Play	5.2	5.5
Net Yards Rushing	1,687	2,035
Avg. Per Game	105.4	127.2
Total Rushes	378	483
Net Yards Passing	3,323	3,964
Avg. Per Game	207.7	247.8
Sacked/Yards Lost	39/254	39/241
Gross Yards	3,577	4,205
Att./Completions	540/318	564/374
Completion Pct.	58.9	66.3
Had Intercepted	16	19
Punts/Average	83/46.4	70/44.1
Net Punting Avg.	83/40.4	70/36.1
Penalties/Yards	106/847	86/717
Fumbles/Ball Lost	21/12	15/5
Touchdowns	36	55
Rushing	10	16
Passing	17	31
Returns	9	8

BY PERIODS		1	2			4 0		PTS
Team		72	94	6	6 9	5	3	330
Opponents		155	58	11	6 13	6	6	471
SCORING	TD	RU	PA	RT	PAT	FG	S	TP
Bironas	0	0	0	0	35/35	25/31	0	110
C. Johnson	6	6	0	0			0	36
Britt	4	0	4	0			0	26
Cook	4	0	4	0			0	24
Washington	4	0	4	0			0	24
Wright	4	0	4	0			0	24
Harper	3	3	0	0			0	18
Reynaud	3	0	0	3b			0	18
Brown	2	0	0	2f			0	12
Campbell	1	0	0	1a			0	6
Locker	1	1	0	0			0	6
McCarthy	1	0	0	1d			0	6
Stevens	1	0	1	0			0	6
Verner	1	0	0	1c			0	6
Witherspoon	1	0	0	1e			0	6
Team Defense	0	0	0	0			1	2
Team	36	10	17	9	35/35	25/31	1	330
Opponents	55	16	31	8	52/52	29/31	0	471

2-Pt Conversions: Britt, TM 1-1, OPP 1-2

FUM/Lost: C. Johnson 5/4, Locker 4/4, Hasselbeck 3/1, Britt 2/1, Stevens 2/0, Brown 1/0, Cook 1/1, Reynaud 1/0, Washington 1/0, Wright 1/1

RUSHING	No	Yds	Avg	Lg	TD
C. Johnson	276	1,243	4.5	94t	6
Locker	41	291	7.1	32	1
Hasselbeck	13	38	2.9	16	0
Reynaud	16	33	2.1	11	0
Harper	19	30	1.6	13	3
Mooney	5	19	3.8	8	0

PASSING	Att	Стр	Pct	Yards	Yds/Att	TD	Int	Lg	Sk/Yds	Rating
Locker	314	177	2,176	56.4	6.93	10	11	71t	25/151	74.0
Hasselbeck	221	138	1,367	62.4	6.19	7	5	37	14/103	81.0
Smith	5	3	34	60.0	6.80	0	0	17	0/0	80.4
Team	540	318	3,577	58.9	6.62	17	16	71t	39/254	76.9
Opponents	564	374	4,205	66.3	7.46	31	19	82t	39/241	92.7

(6-10 RE	GUL	AR S	EAS	ON, 0-	0 PL	AYOFF	S) • 3
Ringer			2	14	7.0	9	0
Babineaux			1	10	10.0	10	0
Q. Johnson			4	5	1.3	3	0
Wright			1	4	4.0	4	0
Team				1,687	4.5	94t	10
Opponents			483	2,035	4.2	46	16
RECEIVING			No	Yds	Avg	Lg	TD
Wright			64	626	9.8	38	4
Washington			46	746	16.2	71t	4
Britt			45	589	13.1	46	4
Cook			44	523	11.9	61t	4
C. Johnson			36	232	6.4	22	0
Williams			30	324 275	10.8 12.0	27	0 1
Stevens			23			46	
Thompson Hawkins			6 5	46	7.7 12.4	12 42	0
Preston			5 5	62 59	11.8	21	0
Q. Johnson			5 5	59 40	8.0	17	0
Reynaud			5	35	7.0	9	0
Ringer			3	12	4.0	6	0
Harper			1	8	8.0	8	0
Team			318	3,577	11.2	71t	17
Opponents			374	4,205	11.2	82t	31
INTERCEPTION	ONS		No	Yds	Avg	Lg	TD
Griffin			4	59	14.8	33	0
McCourty			4	29	7.3	28	0
Brown			3	156	52.0	79t	2
Verner			2	11	5.5	11	0
McCarthy			1	49	49.0	49t	1
Witherspoon			1	40	40.0	40t	1
Babineaux			1	10	10.0	10	0
Ayers			1	2	2.0	2	0
R. Johnson			1	2	2.0	2	0
Afalava Team			1 19	358	0.0 <b>18.8</b>	0 <b>79t</b>	<u>0</u>
Opponents			16	260	16.3	63t	4
PUNTING	No	Yds	Avg	Net	ТВ	In Lg	В
Kern	81	3,855	47.6		5	30 71	2
Team	83	3,855	46.4	40.4	5	30 71	2
Opponents	70	3,084	44.1	36.1	4	29 67	1
PUNT RETUR	RNS	No	FC	Yds	Avg	Lg	TD
Reynaud		31	17	410	13.2	81t	2
Campbell		0	0	65		65t	1_
Team		31	17	475	15.3	81t	3
Opponents		39	15	405	10.4	58	0
KICKOFF RE	TURN	NS	No	Yds	Avg	Lg	TD
Reynaud				1,240	23.4	105t	1
Hawkins			7	205	29.3	71	0
McCourty			1	14	14.0	14	0
Stevens			1	18	18.0	18	0
Witherspoon			1	6	6.0	6	0
Williams			0	6		6	0
Team			63 33	1,489 860	23.6	105t	1

Opponents 33 860 26.1 89t 1 FIELD GOALS 1-19 20-29 40-49 50+ Bironas 6/6 Team 0/0 6/6 13/13 5/10 1/2 Opponents 0/0 11/11 5/6 9/9 4/5

Bironas/Titans: (28G,24G) (23G) (31G,38G,41N,48N,26G) () () (22G,38G,47G,40G) ()(39Ġ,45N,30G) (39G) (37G,38G, 53G) (38G,42N,40G,39G,33G) (37G)

(57N,40G,31G,25G) (46B) () (48G) OPP: (25G,31G) (26G) (47G,53G,33G,26G) (33G) (42G,

36G,26G) (29G,28G,52G,54N) (31G,42G) (20G,37B,44G) (40G,25G,22G) (40G) (41G) (50G) (53G,40G) (22G) (26G,48G)

### SACKS

Morgan 6.5, Ayers 6, Wimbley 6, Brown 5.5, Klug 3.5, Casey 3, Mi. Martin 3, Wynn 2, Marks 1.5, Griffin 1, Witherspoon 1 Titans 39, Opponents 39

TACKLES (Solo-Assists-Total)

Ayers 79-31-110, Griffin 72-31-103, McCourty 79-14-93, Brown 70-23-93, Babineaux 66-26-92, Casey 38-42-80, Verner 66-12-78, Morgan 35-31-66, Marks 31-32-63, Witherspoon 32-16-48, McCarthy 32-13-45, Mouton 33-9-42, Mike Martin 23-17-40, Shaw 30-8-38, Wimbley 18-20-38, Sensabaugh 23-4-27, Afalava 13-10-23, Robert Johnson 10-3-13, Diles 8-5-13, Klug 8-4-12, Wynn 6-6-12, Solomon 3-6-9, Campbell 6-0-6, Dawson 3-2-5, DaJohn Harris 1-4-5, Egboh 2-0-2

Team Totals: 787-369-1,156

#### **USUAL STARTING LINEUP**

OFFENSE					
WR	Nate Washington (85)				
TE	Jared Cook (89)				
IT.	Michael Roos (71)				

LG Steve Hutchinson (73) Fernando Velasco (61) C RG Leroy Harris (64)/Deuce Lutui (72) RT David Stewart (76)

TE Craig Stevens (88) Kenny Britt (18) WR QB Jake Locker (10) RB Chris Johnson (28)

#### DEFENSE

0

Derrick Morgan (91) DT Sen'Derrick Marks (94) Jurrell Casey (99) DT RE Kamerion Wimbley (95) LLB Akeem Ayers (56)

Colin McCarthy (52)/Will Witherspoon (92) Zach Brown (55) MLB

RLB Jason McCourty (30) LCB Alterraun Verner (20) RCB SS Jordan Babineaux (26) Michael Griffin (33) FS

#### SPECIALISTS

Rob Bironas (2) Brett Kern (6) KR/PR Darius Reynaud (25)

Pro Bowl All-Pro

GM: Ruston Webster; Head Coach: Mike Munchak

Asst. Coaches: Jerry Gray (def. coord.), Chris Palmer/ Dowell Loggains\* (off. coord.), Steve Watterson (asst. head coach/strength & cond.), Steve Brown (asst. secondary), Frank Bush (LB), Jonathan Gannon (def. asst./qual. ctl.), Nate Kaczor (asst. off. line), Alan Lowry (ST), Bruce Matthews (OL), Brett Maxie (secondary), Keith Millard (def. asst./pass rush specialist), Chet Parlavecchio (ST asst.), Dave Ragone (WR), Tracy Rocker (DL), Jim Skipper (RB), Arthur Smith (off. asst./qual. ctl.), John Zernhelt (TE)

\* Palmer was offensive coordinator for first 11 games; Loggains was quarterbacks coach/passing game for first 11 games and offensive coordinator for final five games.

#### AMERICAN FOOTBALL CONFERENCE STANDINGS

AFC EAST	W	L	Т	PCT.
New England	12	4	0	.750
Miami	7	9	0	.438
New York Jets	6	10	0	.375
Buffalo	6	10	0	.375
AFC NORTH	W	L	Т	Pct
Baltimore	10	6	0	.625
<ul> <li>Cincinnati</li> </ul>	10	6	0	.625
Pittsburgh	8	8	0	.500
Cleveland	5	11	0	.313
AFC SOUTH	W	L	Т	Pct
Houston	12	4	0	.750
* Indianapolis	11	5	0	.688
Tennessee	6	10	0	.375
Jacksonville	2	14	0	.125
AFC WEST	W	L	Т	Pct
Denver	13	3	0	.813
San Diego	7	9	0	.438
Oakland	4	12	0	.250
Kansas City	2	14	0	.125

#### NATIONAL FOOTBALL CONFERENCE STANDINGS

NFC EAST	W	L	Т	PCT.
Washington	10	6	0	.625
New York Giants	9	7	0	.563
Dallas	8	8	0	.500
Philadelphia	4	12	0	.250
NFC NORTH	W	L	Т	Pct
Green Bay	11	5	0	.688
* Minnesota	10	6	0	.625
Chicago	10	6	0	.625
Detroit	4	12	0	.250
NFC SOUTH	W	L	Т	Pct
Atlanta	13	3	0	.813
Carolina	7	9	0	.438
New Orleans	7	9	0	.438
Tampa Bay	7	9	0	.438
NFC WEST	W	L	Т	Pct
San Francisco	11	4	1	.719
* Seattle	11	5	0	.688
St. Louis	7	8	1	.469
Arizona	5	11	0	.313

\* Wild Card for Playoffs

Hall

Kern

# 2011 SEASON (9-7 REGULAR SEASON, 0-0 PLAYOFFS) • 2ND PLACE AFC SOUTH

21

40

21

0

21.0

DATE	OPPONENT	SCORE	W/L	ATT
09/11	at Jacksonville	14-16	L	61,619
09/18	BALTIMORE	26-13	W	69,143
09/25	DENVER	17-14	W	69,143
10/02	at Cleveland	31-13	W	66,240
10/09	at Pittsburgh	17-38	L	63,875
10/16	BYE			
10/23	HOUSTON	7-41	L	69,143
10/30	INDIANAPOLIS	27-10	W	69,143
11/06	CINCINNATI	17-24	L	69,143
11/13	at Carolina	30-3	W	72,409
11/20	at Atlanta	17-23	L	68,164
11/27	TAMPA BAY	23-17	W	69,143
12/04	at Buffalo	23-17	W	56,463
12/11	NEW ORLEANS	17-22	L	69,143
12/18	at Indianapolis	13-27	L	64,271
12/24	JACKSONVILLE	23-17	W	69,143
01/01	at Houston	23-22	W	71,512
* Overtime				
		TITAN	S	OPP

	TITANS	OPP
Total First Downs	281	324
Rushing	71	111
Passing	185	187
Penalty	25	26
3rd Down: Made/Att	80/218	96/236
3rd Down Pct.	36.7	40.7
4th Down: Made/Att	10/14	8/20
4th Down Pct.	71.4	40.0
Possession Avg.	27:52	32:08
Total Net Yards	5361	5682
Avg. Per Game	335.1	355.1
Total Plays	984	1080
Avg. Per Play	5.4	5.3
Net Yards Rushing	1438	2053
Avg. Per Game	89.9	128.3
Total Rushes	376	461
Net Yards Passing	3923	3629
Avg. Per Game	245.2	226.8
Sacked/Yards Lost	24/190	28/180
Gross Yards	4113	3809
Att./Completions	584/353	591/369
Completion Pct.	60.4	62.4
Had Intercepted	14	11
Punts/Average	86/43.6	83/43.7
Net Punting Avg.	86/39.4	83/36.4
Penalties/Yards	104/960	99/812
Fumbles/Ball Lost	17/8	20/12
Touchdowns	34	34
Rushing	8	10
Passing	22	21
Returns	4	3

BY PERIODS		1	2		3	4 0	Т	PTS
Team		57	110	6	7 9	1	0	325
Opponents		64	79	7	4 10	0	0	317
SCORING	TD	RU	PA	RT	PAT	FG	S	TP
Bironas	0	0	0	0	34/34	29/32	0	121
Washington	8	1	7	0			0	48
Williams	5	0	5	0			0	30
C. Johnson	4	4	0	0			0	24
Britt	3	0	3	0			0	18
Cook	3	0	3	0			0	18
Avery	1	0	1	0			0	6
Babineaux	1	0	0	1a			0	6
Campbell	1	0	0	1d			0	6
D. Graham	1	0	1	0			0	6
Harper	1	1	0	0			0	6
L. Hawkins	1	0	1	0			0	6
Locker	1	1	0	0			0	6
Mariani	1	0	0	1c			0	6
McCourty	1	0	0	1b			0	6
Ringer	1	1	0	0			0	6
Stevens	1	0	1	0			0	6
Team	34	8	22	4	34/34	29/32	0	325
Opponents	34	10	21	3	32/32	27/28	0	317

### 2-Pt Conversions: Titans 0-0, Opponents 0-2

FUM/Lost: Hasselbeck 4/1, C. Johnson 3/1, Cook 2/2, Amato 1/0, Britt 1/1, Campbell 1/0, Hall 1/1, Harper 1/1, L. Hawkins 1/0, Mariani 1/0, Ringer 1/1

RUSHING	No	Yds	Avg	Lg	TD
C. Johnson	262	1047	4.0	48t	4
Ringer	59	185	3.1	25	1
Locker	8	56	7.0	17	1
Hasselbeck	20	52	2.6	21	0
Harper	17	44	2.6	12	1

Kelli				21	21.0	21		U
Washington			2	5	2.5	31	t	1
Mariani			1	4	4.0	4		0
Team			376	1438	3.8	481		8
Opponents			461	2053	4.5	801		10
••								
RECEIVING			No	Yds	Avg	Lg		TD
Washington			74	1023	13.8	57		7
C. Johnson			57	418	7.3	34		0
Cook			49	759	15.5	801	t	3
L. Hawkins			47	470	10.0	32		1
Williams			45	592	13.2	54		5
Ringer			28	187	6.7	18		0
Britt			17	289	17.0	801		3
Stevens			9	166	18.4	58		1
Hall			9	46	5.1	10		0
Mariani			5	24	4.8	6		0
Harper			4	32	8.0	21		0
Avery			3	45	15.0	23		1
Q. Johnson			3	30	10.0	13		Ö
D. Graham			2	25	12.5	21		1
Amano			1	7	7.0	7		0
Team			353	4113	11.7	801		22
Opponents				3809	10.3	781		21
Opponents			000	0000			•	
INTERCEPTION	ONS		No	Yds	Avg	Lg		TD
McCourty			2	52	26.0	30		0
Griffin			2	0	0.0	0		Ō
Babineaux			1	97	97.0	971		1
Finnegan			1	8	8.0	8		0
Hope			1	7	7.0	7		0
Witherspoon			1	7	7.0	7		0
Ruud			1	4	4.0	4	ļ	0
Verner			1	4	4.0	4		0
McCarthy			1	0	0.0	0	)	0
Team			11	179	16.3	971		1
Opponents			14	167	11.9	381		3
• •								
PUNTING	No	Yds	Avg	Net	TB	In	Lg	В
Kern	86	3747	43.6	39.4	7	31	64	0_
Team	86	3747	43.6	39.4	7	31	64	0
Opponents	83	3628	43.7	36.4	6	22	65	2
PUNT RETUR	RNS	No	FC	Yds	Avg	Lg		TD
Mariani		46	18	490	10.7	791		1
Campbell		1	0	0	0.0	0		0
Team		47	18	490	10.4	791		1
Opponents		36	23	221	6.1	30	)	0
KICKOFF RE	TURI	NS	No	Yds	Avg	Lg		TD
Mariani			32	748	23.4	49		0
Campbell			0	84		841	t	1
Team			32	832	26.0	1001		1
								_

Opponents 30 680 22.7 77 0 FIELD GOALS 9/10 Bironas 0/0 5/5 9/10 6/7 0/0 5/5 9/10 9/10 6/7 Opponents 2/2 11/11 5/5 2/3

Bironas/Titans: (66N) (34N,25G,43G,39G,33G) (46G) (39G) (29G) () (51G,50G) (43G) (38G,36G,49G) (46G) (42N,31G, 52G, 38G) (48G,27G,44G) (43G) (53G,21G) (51G,51G,35G)

OPP: (48G,21G,45G) (41G,29G) () (48G,51G) (19G) (32G, 29G) (22G) (36G) (50N,29G) (19G,33G,24G) (43G) (27G) (25G,29G,22G) (47G,40G) (39G) (52G,37G,22G)

Klug 7, Ball 4, Jones 3, Casey 2.5, Morgan 2.5, Ayers 2, Witherspoon 2, Hayes 1.5, Finnegan 1, McCourty 1, S. Smith

Titans 28, Opponents 24

# TACKLES (Solo-Assists-Total)

Babineaux 81-36-117, McCourty 85-22-107, Griffin 70-26-96, Finnegan 71-24-95, Ayers 66-22-88, McCarthy 61-15-76, Casey 41-33-74, Ruud 51-17-68, Witherspoon 51-11-62, Ball 29-26-55, Verner 29-21-50, Jones 24-24-48, Morgan 23-24-47, S. Smith 20-24-44, Marks 18-26-44, Hope 25-8-33, Klug 18-14-32, Hayes 14-15-29, Sheppard 7-9-16, McRath 11-3-14, Hawkins 9-2-11, A. Smith 4-0-4, Clayton 1-2-3, Shaw 2-0-2, Amato 0-0-0, Bailey 0-0-0, Campbell 0-0-0 Team Totals: 404-811-1,215

#### **USUAL STARTING LINEUP**

#### **OFFENSE** Nate Washington (85)

Michael Roos (71) LT Leroy Harris (64) Eugene Amano (54) Jake Scott (73) RG RT David Stewart (76) ΤE Craig Stevens (88) WR Damian Williams (17) Ahmard Hall (45) FB QB Matt Hasselbeck (8)

Chris Johnson (28)

### DEFENSE

RB

WR

Derrick Morgan (90)/Dave Ball (98) Jurrell Casey (99) Sen'Derrick Marks (94) IT RT RE Jason Jones (91) LLB Akeem Ayers (56) MLB Colin McCarthy (52)/Barrett Ruud (55) Will Witherspoon (92)

RLB Jason McCourty (30) LCB RCB Cortland Finnegan (31) SS Jordan Babineaux (26) FS Michael Griffin (33)

### **SPECIALISTS**

Rob Bironas (2) Brett Kern (6) KR/PR Marc Mariani (83)

Pro Bowl All-Pro

GM: Mike Reinfeldt; Head Coach: Mike Munchak Asst. Coaches: Jerry Gray (def. coord.), Chris Palmer (off. coord.), Steve Watterson (asst. head coach/strength Cond.), Frank Bush (LB), Curtis Fuller (asst. secondary)
Dowell Loggains (QB/passing game), Charles London (off.
asst./qual. ctl.), Alan Lowry (ST), Bruce Matthews (OL),
Dave McGinnis (senior asst.), Chet Parlavecchio (ST asst.), Dave Ragone (WR), Marcus Robertson (secondary), Tracy

AMERICAN FOOTBALL CONFERENCE STANDINGS

ctl.), Art Valero (asst. OL), John Zernhelt (TE)

Rocker (DL), Jim Skipper (RB), Arthur Smith (def. asst./qual.

AFC EAST	W	L	Т	PCT.
New England	13	3	0	.813
New York Jets	8	8	0	.500
Miami	6	10	0	.375
Buffalo	6	10	0	.375
AFC NORTH	W	L	Т	Pct
Baltimore	12	4	0	.750
* Pittsburgh	12	4	0	.750
* Cincinnati	9	7	0	.563
Cleveland	4	12	0	.250
AFC SOUTH	W	L	Т	Pct
AFC SOUTH Houston	<b>W</b> 10	<b>L</b> 6	<b>T</b> 0	Pct .625
	• • •	_	-	
Houston	10	6	0	.625
Houston Tennessee	10 9	6 7	0	.625 .563
Houston Tennessee Jacksonville	10 9 5	6 7 11	0 0 0	.625 .563 .313
Houston Tennessee Jacksonville Indianapolis	10 9 5 2	6 7 11 14	0 0 0 0	.625 .563 .313 .125
Houston Tennessee Jacksonville Indianapolis AFC WEST	10 9 5 2 <b>W</b>	6 7 11 14 <b>L</b>	0 0 0 0 <b>T</b>	.625 .563 .313 .125 <b>Pct</b>
Houston Tennessee Jacksonville Indianapolis AFC WEST Denver	10 9 5 2 <b>W</b> 8	6 7 11 14 <b>L</b> 8	0 0 0 0 <b>T</b>	.625 .563 .313 .125 <b>Pct</b> .500
Houston Tennessee Jacksonville Indianapolis AFC WEST Denver San Diego	10 9 5 2 <b>W</b> 8 8	6 7 11 14 <b>L</b> 8	0 0 0 0 <b>T</b> 0	.625 .563 .313 .125 <b>Pct</b> .500

# NATIONAL FOOTBALL CONFERENCE STANDINGS

w	L	Т	PCT.
9	7	0	.563
8	8	0	.500
8	8	0	.500
5	11	0	.313
w	L	Т	Pct
15	1	0	.938
10	6	0	.625
8	8	0	.500
3	13	0	.188
w	L	Т	Pct
13	3	0	.813
10	6	0	.625
6	10	0	.375
4	12	0	.250
W	L	Т	Pct
13	3	0	.813
8	8	0	.500
7	9	0	.438
2	14	0	.125
	9 8 8 5 <b>W</b> 15 10 8 3 <b>W</b> 13 10 6 4 <b>W</b> 13 8 7	9 7 8 8 8 8 5 11 W L 15 1 10 6 8 8 8 3 13 W L 13 3 10 6 6 10 4 12 W L 13 3 8 7 9	9 7 0 8 8 8 0 5 11 0 W L T 15 1 0 10 6 0 8 8 0 3 13 0 W L T 13 3 0 10 6 0 6 10 0 4 12 0 W L T 13 3 0

PASSING	Att	Cmp	Pct	Yards	Yds/Att	TD	Int	Lg	Sk/Yds	Rating
Hasselbeck	518	319	61.6	3571	6.89	18	14	80t	19/153	82.4
Locker	66	34	51.5	542	8.21	4	0	54	5/37	99.4
Team	584	353	60.4	4113	7.04	22	14	80t	24/190	84.4
Opponents	591	369	62.4	3809	6.45	21	11	78t	28/180	85.1

# 2010 SEASON (6-10 REGULAR SEASON, 0-0 PLAYOFFS) • 4TH PLACE AFC SOUTH

DATE	OPPONENT	SCORE	W/L	ATT
Sep. 12	OAKLAND	38-13	W	69,143
Sep. 19	PITTSBURGH	11-19	L	69,143
Sep. 26	at New York Giants	29-10	W	79,386
Oct. 3	DENVER	20-26	L	69,143
Oct. 10	at Dallas	34-27	W	90,616
Oct. 18	at Jacksonville	30-3	W	63,625
Oct. 24	PHILADELPHIA	37-19	W	69,143
Oct. 31	at San Diego	25-33	L	59,260
Nov. 7	BYE			
Nov. 14	at Miami	17-29	L	65,585
Nov. 21	WASHINGTON	16-19*	L	69,143
Nov. 28	at Houston	0-20	L	70,855
Dec. 5	JACKSONVILLE	6-17	L	69,143
Dec. 9	INDIANAPOLIS	28-30	L	69,143
Dec. 19	HOUSTON	31-17	W	69,143
Dec. 26	at Kansas City	14-34	L	65,606
Jan. 2	at Indianapolis	20-23	L	67,188
* Overtime	·			

	TITANS	OPP
Total First Downs	252	356
Rushing	73	107
Passing	155	214
Penalty	24	35
3rd Down: Made/Att	71/204	104/242
3rd Down Pct.	34.8	43.0
4th Down: Made/Att	8/14	9/22
4th Down Pct.	57.1	40.9
Possession Avg.	25:54	34:06
Total Net Yards	4834	5883
Avg. Per Game	302.1	367.7
Total Plays	907	1139
Avg. Per Play	5.3	5.2
Net Yards Rushing	1727	1851
Avg. Per Game	107.9	115.7
Total Rushes	406	474
Net Yards Passing	3107	4032
Avg. Per Game	194.2	252.0
Sacked/Yards Lost	27/171	40/272
Gross Yards	3278	4304
Att./Completions	474/273	625/410
Completion Pct.	57.6	65.6
Had Intercepted	15	17
Punts/Average	77/42.9	61/42.9
Net Punting Avg.	77/39.1	61/34.6
Penalties/Yards	128/1040	114/1039
Fumbles/Ball Lost	22/14	25/8
Touchdowns	40	32
Rushing	13	7
Passing	24	23
Returns	3	2

Bironas         0         0         0         0         38/38         24/26         0         110           C. Johnson         12         11         1         0         0         72           Britt         9         0         9         0         0         56           Washington         6         0         6         0         0         36           Moss LG         5         0         5         0         0         30           Scaife         4         0         4         0         2         2           Mariani         2         0         0         2         0         12           Ringer         2         2         0         0         0         12           Stevens         2         0         2         0         12           Cook         1         0         1         0         6           Finnegan         1         0         0         1         0         6           Schommer         0         0         0         0         1         2           Team         40         13         24         3         38/38<	BY PERIODS Team Opponents	;	79 65	92 130		3 3 10 5 7		)	9TS 356 339
C. Johnson         12         11         1         0         0         72           Britt         9         0         9         0         0         56           Washington         6         0         6         0         0         30           Moss LG         5         0         5         0         0         30           Scaife         4         0         4         0         0         24           Mariani         2         0         0         2         0         12           Stevens         2         0         2         0         0         12           Stevens         2         0         2         0         0         12           Cook         1         0         1         0         0         6           Gage         1         0         1         0         6         6           Schommer         0         0         0         0         1         2         1         2           Team         40         13         24         3         38/38         24/26         2         356	SCORING	TD	RU	PA	RT	PAT	FG	S	TP
Britt         9         0         9         0         56           Washington         6         0         6         0         36           Moss LG         5         0         5         0         36           Scaife         4         0         4         0         24           Mariani         2         0         0         2         0         12           Ringer         2         2         0         0         0         12           Stevens         2         0         2         0         1         2           Cook         1         0         1         0         6         6           Finnegan         1         0         0         1         0         6           Gage         1         0         1         0         0         6           Schommer         0         0         0         0         2         1         2           Team         40         13         24         3         38/38         24/26         2         356	Bironas	0	0	0	0	38/38	24/26	0	110
Washington         6         0         6         0         36           Moss LG         5         0         5         0         0         30           Scalfe         4         0         4         0         2         24           Mariani         2         0         0         2         0         12           Ringer         2         2         0         0         0         12           Stevens         2         0         2         0         12           Cook         1         0         1         0         6           Finnegan         1         0         0         1         0         6           Gage         1         0         1         0         0         1         2           Schommer         0         0         0         0         1         2         3         38/38         24/26         2         356	C. Johnson	12	11	1	0			0	72
Moss LG         5         0         5         0         0         30           Scaife         4         0         4         0         0         24           Mariani         2         0         0         2         0         1         12           Ringer         2         2         0         0         0         12           Stevens         2         0         2         0         0         12           Cook         1         0         1         0         6         6           Finnegan         1         0         1         0         6         6           Gage         1         0         1         0         6         6         6           Schommer         0         0         0         0         1         2         3         38/38         24/26         2         356	Britt	9	0	9	0			0	56
Scaife         4         0         4         0         24           Mariani         2         0         0         2         0         12           Ringer         2         2         0         0         0         12           Stevens         2         0         2         0         0         12           Cook         1         0         1         0         6         6           Finnegan         1         0         0         1         0         6           Gage         1         0         1         0         6         6           Schommer         0         0         0         0         1         2           Team         40         13         24         3         38/38         24/26         2         356	Washington	6	0	6	0			0	36
Mariani         2         0         0         2         0         12           Ringer         2         2         0         0         0         12           Stevens         2         0         2         0         12           Cook         1         0         1         0         6           Finnegan         1         0         0         1         0         6           Gage         1         0         1         0         0         1         2           Schommer         0         0         0         0         2         1         2           Team         40         13         24         3         38/38         24/26         2         356	Moss LG	5	0	5	0			0	30
Ringer         2         2         0         0         12           Stevens         2         0         2         0         12           Cook         1         0         1         0         6           Finnegan         1         0         0         1         0         6           Gage         1         0         1         0         6         6           Schommer         0         0         0         0         1         2           Team         40         13         24         3         38/38         24/26         2         356	Scaife	4	0	4	0			0	24
Stevens         2         0         2         0         12           Cook         1         0         1         0         6           Finnegan         1         0         1         0         6           Gage         1         0         1         0         6           Schommer         0         0         0         1         2           Team         40         13         24         3         38/38         24/26         2         356	Mariani	2	0	0	2			0	12
Cook         1         0         1         0         6           Finnegan         1         0         0         1         0         6           Gage         1         0         1         0         0         6           Schommer         0         0         0         0         1         2           Team         40         13         24         3         38/38         24/26         2         356	Ringer	2	2	0	0			0	12
Finnegan 1 0 0 1 0 6 Gage 1 0 1 0 0 6 Schommer 0 0 0 0 0 1 2 Team 40 13 24 3 38/38 24/26 2 356	Stevens	2	0	2	0			0	12
Gage         1         0         1         0         0         6           Schommer         0         0         0         0         1         2           Team         40         13         24         3         38/38         24/26         2         356	Cook	1	0	1	0			0	6
Schommer         0         0         0         0         1         2           Team         40         13         24         3         38/38         24/26         2         356	Finnegan	1	0	0	1			0	6
Team 40 13 24 3 38/38 24/26 2 356	Gage	1	0	1	0			0	6
	Schommer	0	0	0	0			1	2
Opponents 32 7 23 2 30/30 30/48 0 330	Team	40	13	24	3	38/38	24/26	2	356
Opponents 32 / 23 2 30/30 33/40 0 333	Opponents	32	7	23	2	30/30	39/48	0	339

### 2-Pt Conversions: Britt, Titans 1-2, Opponents 0-2

FUM/Lost: Young 6/4, K. Collins 5/3, C. Johnson 3/2, Mariani 3/2, Scaife 2/1, Amano 1/0, Amato 1/1, Britt 1/1

RUSHING	No	Yds	Avg	Lg	TD
C. Johnson	316	1364	4.3	76t	11
Ringer	51	239	4.7	54	2
Young	25	125	5.0	20	0
Williams	1	5	5.0	5	0
K. Collins	10	1	0.1	4	0
Hall	1	1	1.0	1	0
Kern	1	0	0.0	0	0
Washington	1	-8	-8.0	-8	0
Team	406	1727	4.3	76t	13
Opponents	474	1851	3.9	37	7

RECEIVING	No	Yds	Avg	Lq	TD
C. Johnson	44	245	5.6	25	1
Britt	42	775	18.5	80t	9
Washington	42	687	16.4	71t	6
Scaife	36	318	8.8	30	4
Cook	29	361	12.4	36	1
Moss LG	28	393	14.0	37t	5
Moss TM	6	80	13.3	26	0
Gage	20	266	13.3	30	1
Williams	16	219	13.7	39	0
Hall	15	100	6.7	19	0
Stevens	11	122	11.1	28	2
Ringer	7	44	6.3	9	0
L. Hawkins	5	61	12.2	24	0
Team	273	3278	12.0	80t	24
Opponents	410	4304	10.5	75t	23
INTERCEPTIONS	No	Yds	Avg	Lg	TD
Griffin	4	50	12.5	28	0
Verner	3	41	13.7	19	0
Finnegan	2	41	20.5	41t	1
McCourty	2	11	5.5	11	0
Witherspoon	2	11	5.5	9	0
Hope	1	32	32.0	32	0

INTERCEPTIONS	No	Yds	Avg	Lg	TD
Griffin	4	50	12.5	28	0
Verner	3	41	13.7	19	0
Finnegan	2	41	20.5	41t	1
McCourty	2	11	5.5	11	0
Witherspoon	2	11	5.5	9	0
Hope	1	32	32.0	32	0
Tulloch	1	18	18.0	18	0
Fuller	1	0	0.0	0	0
Marks	1	-6	-6.0	-6	0
Team	17	198	11.6	41t	1
Opponents	15	120	8.0	54t	1

PUNTING	No	Yds	Avg	Net	TB	ln	Lg	В
Kern	77	3302	42.9	39.1	4	24	68	0
Team	77	3302	42.9	39.1	4	24	68	0
Opponents	61	2618	42.9	34.6	9	15	68	1

Yds

Avg

FC

Mariani	27	17	329	12.2	87t	1_
Team	27	17	329	12.2	87t	1
Opponents	35	16	214	6.1	29	0
KICKOFF RETI	URNS	No	Yds	Avg	Lg	TD
Mariani		60	1530	25.5	98t	1
Hall		2	21	10.5	15	0
Cook		1	3	3.0	3	0
Gage		1	2	2.0	2	0
Team		64	1556	24.3	98t	1
Opponents		56	1389	24.8	97t	1

FIELD GOALS	1-19	20-29	30-39	40-49	50+
Bironas	0/0	6/6	8/9	8/8	2/3
Team	0/0	6/6	8/9	8/8	2/3
Opponents	1/1	10/10	15/15	11/17	2/5

Bironas/Titans: (43G) (21G) (48G,22G) (35N,55G,46G) (52G, 40G) (26G,33G,36G)(41G,38G,33G) (21G) (40G) (25G, 32G,40G) () (37G,30G) () (30G) () (26G,42G,61N) **OPP:** (34G,30G,53N) (36G,34G,25G,27G) (53N,50G,44N) (36G,36G,35G,36G)(51G,44N,26G) (33G) (25G,46G,46G,28G) (34G,36G) (23G,26G,42G)(19G,51N,40G,42G,47N,48G) (35G,33G) (26G,49B,48N) (21G,28G,47G) (37G) (35G,47N,42G) (48G,44G,43G)

Babin 12.5, Ball 7, T. Brown 3.5, Jones 3.5, Ford 3, Witherspoon 3, Hayes 1.5, McRath 1.5, Morgan 1.5, Finnegan 1, Hope 1, Tulloch 1

Titans 40, Opponents 27

PUNT RETURNS No

Tulloch 121-48-169, Griffin 99-54-153, Hope 85-48-133, Verner 76-27-103, Finnegan 76-24-100, Witherspoon 65-34-99, Babin 56-37-93, Ford 38-29-67, Jones 36-25-61, McRath 45-15-60, Ball 32-27-59, Haye 30-22-52, Marks 27-23-50, Hayes 27-22-49, Mc-Courty 36-9-45, Brown 18-17-35, Fuller 22-10-32, Douglas 14-16-30, Shaw 7-4-11, Morgan 6-4-10, Sheppard 4-5-9, Winborn 4-4-8, Gordon 2-2-4, Mouton 3-0-3, Allred 2-1-3

Team Totals: 931-507-1,438

### **USUAL STARTING LINEUP**

#### **OFFENSE** Nate Washington (85) WR Michael Roos (71) LT Leroy Harris (64) C RG Eugene Amano (54) Jake Scott (73) RT David Stewart (76)

Craig Stevens (88)/Bo Scaife (80) WR Justin Gage (12)/Kenny Britt (18) Ahmard Hall (45) FB QB Vince Young (10)/Kerry Collins (5)

RB Chris Johnson (28)

### DEFENSE

Jason Babin (93) ΙT Jason Jones (91) RT Tony Brown (97) RE Dave Ball (98) LLB Gerald McRath (51) MLB Stephen Tulloch (55) Will Witherspoon (92) RLB Alterraun Verner (20) Cortland Finnegan (31) RCB SS Chris Hope (24) Michael Griffin (33) FS

#### **SPECIALISTS**

Rob Bironas (2) Brett Kern (6) KR/PR Marc Mariani (83)

Pro Bowl All-Pro

AFC FACT

TD

Lg

GM: Mike Reinfeldt; Head Coach: Jeff Fisher Asst. Coaches: Mike Heimerdinger (off. coord.), Chuck Cecil (def. coord.), Craig Johnson (asst. head coach/RB), Dave McGinnis (asst. head coach/LB), Steve Watterson (asst. head coach/strength & conditioning), Marty Galbraith (ST asst.), Fred Graves (WR), Tim Hauck (asst. second-(S1 asst.), Fred Graves (wrk), Tiff Fadick (asst. secondary), Dowell Loggains (QB/passing game), Alan Lowry (ST), Mike Munchak (OL), Marcus Robertson (secondary), Rayna Stewart (def. asst./qual ctl.), Jim Washburn (DL), Richie Wessman (qual. control/off.), John Zernhelt (TE)

## AMERICAN FOOTBALL CONFERENCE STANDINGS

AFCEASI	VV	L	- 1	PCI.
New England	14	2	0	.875
* New York Jets	11	5	0	.688
Miami	7	9	0	.438
Buffalo	4	12	0	.250
AFC NORTH	W	L	Т	Pct
Pittsburgh	12	4	0	.750
* Baltimore	12	4	0	.750
Cleveland	5	11	0	.313
Cincinnati	4	12	0	.250
AFC SOUTH	W	L	Т	Pct
Indianapolis	10	6	0	.625
Jacksonville	8	8	0	.500
Houston	6	10	0	.375
Tennessee	6	10	0	.375
AFC WEST	W	L	Т	Pct
Kansas City	10	6	0	.625
San Diego	9	7	0	.563
Oakland	8	8	0	.500
Denver	4	12	Ω	250

# NATIONAL FOOTBALL CONFERENCE STANDINGS

NFC EAST	W	L	Т	PCT.
Philadelphia	10	6	0	.625
New York Giants	10	6	0	.625
Dallas	6	10	0	.375
Washington	6	10	0	.375
NFC NORTH	W	L	Т	Pct
Chicago	11	5	0	.688
* Green Bay	10	6	0	.625
Detroit	6	10	0	.375
Minnesota	6	10	0	.375
NFC SOUTH	W	L	Т	Pct
Atlanta	13	3	0	.813
* New Orleans	11	5	0	.688
Tampa Bay	10	6	0	.625
Carolina	2	14	0	.125
NFC WEST	W	L	Т	Pct
Seattle	7	9	0	.438
St. Louis	7	9	0	.438
San Francisco	6	10	0	.375
Arizona	5	11	0	.313

PASSING	Att	Cmp	Pct	Yards	Yds/Att	TD	Int	Lg	Sk/Yds	Rating
K. Collins	278	160	57.6	1823	6.56	14	8	80t	13/91	82.2
Young	156	93	59.6	1255	8.04	10	3	71t	13/80	98.6
Smith	40	20	50.0	200	5.00	0	4	52	1/0	25.0
Team	474	273	57.6	3278	6.92	24	15	80t	27/171	82.6
Opponents	625	410	65.6	4304	6.89	23	17	75t	40/272	86.4

#### **2009 SEASO** RD PLACE AFC SOUTH

DATE	OPPONENT	SCORE	W/L	ATT
Sep. 10	at Pittsburgh	10-13*	L	65,110
Sep. 20	HOUSTON	31-34	L	69,143
Sep. 27	at NY Jets	17-24	L	75,863
Oct. 4	at Jacksonville	17-37	L	49,014
Oct. 11	INDIANAPOLIS	9-31	L	69,143
Oct. 18	at New England	0-59	L	68,756
Oct. 25	BYE			
Nov. 1	JACKSONVILLE	30-13	W	69,143
Nov. 8	at San Francisco	34-27	W	69,732
Nov. 15	BUFFALO	41-17	W	69,143
Nov. 23	at Houston	20-17	W	71,153
Nov. 29	ARIZONA	20-17	W	69,143
Dec. 6	at Indianapolis	17-27	L	66,321
Dec. 13	ST. LOUIS	47-7	W	69,143
Dec. 20	MIAMI	27-24*	W	69,143
Dec. 25	SAN DIEGO	17-42	L	69,143
Jan. 3	at Seattle	17-13	W	67,002
* Overtime				
		TITAN	s	OPP

	TITANS	OPP
Total First Downs	288	323
Rushing	115	89
Passing	154	210
Penalty	19	24
3rd Down: Made/Att	89/214	89/218
3rd Down Pct.	41.6	40.8
4th Down: Made/Att	12/22	12/17
4th Down Pct.	54.5	70.6
Possession Avg.	28:27	31:33
Total Net Yards	5623	5850
Avg. Per Game	351.4	365.6
Total Plays	990	1038
Avg. Per Play	5.7	5.6
Net Yards Rushing	2592	1711
Avg. Per Game	162.0	106.9
Total Rushes	499	402
Net Yards Passing	3031	4139
Avg. Per Game	189.4	258.7
Sacked/Yards Lost	15/73	32/224
Gross Yards	3104	4363
Att./Completions	476/271	604/404
Completion Pct.	56.9	66.9
Had Intercepted	15	20
Punts/Average	69/43.4	76/44.3
Net Punting Avg.	69/38.7	76/39.5
Penalties/Yards	98/821	94/724
Fumbles/Ball Lost	27/16	20/7
Touchdowns	39	48
Rushing	19	16
Passing	16	31
Returns	4	1

BY PERIODS		1	2		3	4 O	Т	PTS
Titans		77	103	6	7 10	4	3	354
Opponents		82	169	7	7 7	1 :	3	402
SCORING	TD	RU	PA	RT	PAT	FG	S	TP
Bironas	0	0	0	0	37/37	27/32	0	118
Johnson	16	14	2	0			0	98
Washington	6	0	6	0			0	36
Britt	3	0	3	0			0	18
Gage	3	0	3	0			0	18
Fuller	2	0	0	2			0	12
White	2	2	0	0			0	12
Young	2	2	0	0			0	12
Collins	1	1	0	0			0	6
Crumpler	1	0	1	0			0	6
Finnegan	1	0	0	1			0	6
Hood	1	0	0	1			0	6
Scaife	1	0	1	0			0	6
Titans	39	19	16	4	37/37	27/32	0	354
Орр.	48	16	31	1	46/47	22/27	0	402

2-Pt Conversions: Johnson, Titans 1-2, Opponents 1-1

FUM/Lost: Young 8/2, Mouton 4/2, Collins 3/2, Johnson 3/3, Hall 2/2, Britt 1/1, Crumpler 1/1, Finnegan 1/0, Pearman 1/1, Scaife 1/1, Washington 1/0, White 1/1

RUSHING	No	Yds	Avg	Lg	TD
Johnson	358	2006	5.6	91t	14
Young	55	281	5.1	44	2
White	64	222	3.5	11	2
Ringer	8	48	6.0	32	0
Collins	11	15	1.4	10t	1
Washington	2	15	7.5	14	0
Hall	1	5	5.0	5	0
Team	499	2592	5.2	91t	19
Opponents	402	1711	4.3	80t	16

Opponents		402 1711	4.3	80t	16					
PASSING	Att	Cmp	Pct	Yards	Yds/Att	TD	Int	Lg	Sk/Yds	Rating
Young	259	152	58.7	1879	7.25	10	7	66t	9/36	82.8
Collins	216	119	55.1	1225	5.67	6	8	69t	6/37	65.5
Johnson	1	0	0.0	0	0.00	0	0		0/0	39.6
Team	476	271	56.9	3104	6.52	16	15	69t	15/73	74.8
Opponents	604	404	66.9	4363	7.22	31	20	72t	32/224	91.2

<b>N</b> (8-8 REC	SUL	AR SI	EASC	N, 0-0	PL/	YOF	FS)	• 31
RECEIVING			No	Yds	Avg	Le	а	TD
Johnson			50	503	10.1	69	)t	2
Washington			47	569	12.1	3	5	6
Scaife			45	440	9.8	2	7	1
Britt			42	701	16.7	5	7	3
Gage			28	383	13.7	4	9	3
Crumpler			27	222	8.2	2	7	1
Hall			12	79	6.6	1		0
Cook			9	74	8.2	1	7	0
Hawkins			7	110	15.7	3:	2	0
White			3	14	4.7		7	0
M. Jones			11	9	9.0		9	0
Team				3104	11.5	69		16
Opponents			404	4363	10.8	72	t	31
INTERCEPTI	ONS		No	Yds	Avg	L		TD
Finnegan			5	194	38.8	8	-	1
Hood			3	91	30.3	4:	-	1
Fuller			3	71	23.7	45		2
Bulluck			3	45	15.0	2		0
Hope			3	24	8.0	2		0
Harper			1	4	4.0		4	0
Griffin			1	3	3.0		3	0
McRath			1	11	1.0		1	0
Team			20	433	21.7	8	-	4
Opponents			15	121	8.1	2	6	0
PUNTING	No	Yds	Avg		ТВ	In	Lg	В
Kern LG	64	2910	45.5		10	27	67	0
Kern TM	37	1665	45.0		4	18	67	0
Hodges TM	22	868	39.5		2	1	50	0
Hentrich	9	422	46.9		0	3	60	0
Bironas	1_	40	40.0		0	0	40	0
Team	69	2995	43.4	38.7	6	22	67	0
Opponents	76	3364	44.3	39.5	7	32	64	0
PUNT RETUR	RNS	No	FC	Yds	Avg	Lg		TD
Pearman		11	8	112	10.2	18	-	0
Kaesviharn		9	8	34	3.8	1		0
Mouton		6	3	37	6.2	1		0
Finnegan		4	1	14	3.5	1		0
M. Jones		3	2	23	7.7	1:		0
Team		33	22	220	6.7	1		0
Opponents		29	17	208	7.2	3	1	0

				0.0		•
M. Jones	3	2	23	7.7	15	0
Team	33	22	220	6.7	18	0
Opponents	29	17	208	7.2	37	0
KICKOFF RETU	IRNS	No	Yds	Avg	Lg	TD
Britt		24	523	21.8	56	0
M. Jones		13	264	20.3	27	0
Ringer		9	181	20.1	25	0
Pearman		8	174	21.8	27	0
Griffin		6	143	23.8	31	0
Crumpler		3	20	6.7	15	0
McCourty		3	72	24.0	27	0
Hall		1	12	12.0	12	0
Mouton		1	14	14.0	14	0
Stevens		1	14	14.0	14	0
Team		69	1417	20.5	56	0
Opponents		71	1714	24.1	99t	1

FIELD GOALS	1-19	20-29	30-39	40-49	50+
Bironas	0/0	8/8	4/6	10/12	5/6
Team	0/0	8/8	4/6	10/12	5/6
Opponents	0/0	9/9	8/9	4/6	1/3

Bironas/Titans: (37N,31B,45G) (40G) (38G) (29G) (49G,43G, 46G) () (48G,25G,45G) (21G,28G) (38G,60N,51G) (50G, 49N,53G) (52G,24G) (20G) (27G,34G,36G,50G) (24G,46G) (46G) (47N,47G)

Oppponents: (32G,33G) (38G,23G) (30G) (22G,50G,55N,33G) (23G) (39N,33G) () (40G,25G) (25G) (49N,26G,49N) (41G) (43G,52N,36G) () (23G,28G,45G) () (35G,20G)

Ford 5.5, T. Brown 5, Hayes 4, J. Jones 4, Vanden Bosch 3, Hope 2, Tulloch 2, Fuller 1, Griffin 1, Kearse 1, Marks 1, Thornton 1, (group) 1, Haye 0.5

Titans 32, Opponents 15

TACKLES (Solo-Assists-Total)
Tulloch 95-37-132, Bulluck 83-35-118, Griffin 62-46-108, Hope 70-25-95, Vanden Bosch 41-45-86, W. Hayes 51-31-82, Harper 69-8-77, Finnegan 57-19-76, Brown 36-25-61, Thornton 46-14-60, J. Haye 29-26-55, Vickerson 24-25-49, Ball 19-19-38, Ford 22-16-38, McRath 25-13-38, Fuller 25-8-33, McCourty 20-10-30, Marks 9-14-23, J. Jones 15-6-21, Hood 14-4-18, Mouton 9-8-17, Allred 6-9-15, Kaesviharn 10-3-13, Kearse 5-6-11, C. Williams 5-2-7, Amato 0-0-0, Keglar 0-0-0, Nickey 0-0-0 Team Totals: 847-454-1,301

#### **USUAL STARTING LINEUP**

OFFEN	SE
WR	Nate Washington (85)
LT	Michael Roos (71)
LG	Eugene Amano (54)
С	Kevin Mawae (68)
RG	Jake Scott (73)
RT	David Stewart (76)

Bo Scaife (80)/Alge Crumpler (83) WR Justin Gage (12) Ahmard Hall (45) FB

QB Vince Young (10) RB Chris Johnson (28)

### DEFENSE

William Hayes (95) IT Jovan Haye (75) RT Tony Brown (97) Kyle Vanden Bosch (93) RE LLB David Thornton (50) MLB Stephen Tulloch (55) Keith Bulluck (53) RLB Nick Harper (20) LCB Cortland Finnegan (31) RCB Chris Hope (24) Michael Griffin (33) SS FS

#### **SPECIALISTS**

Rob Bironas (2) Brett Kern (6)

Pro Bowl All-Pro

GM: Mike Reinfeldt; Head Coach: Jeff Fisher

Asst. Coaches: Mike Heimerdinger (off. coord.), Chuck Cecil (def. coord.), Dave McGinnis (asst. head coach/LB), Steve Watterson (asst. head coach/strength & conditioning), Earnest Byner (RB), Marty Galbraith (ST asst.), Fred Graves (WR), Tim Hauck (asst. secondary), Craig Johnson (QB), Dowell Loggains (off. qual. ctl.), Alan Lowry (ST), Mike Munchak (OL), Marcus Robertson (secondary), Rayna Stewart (def. asst./qual ctl.), Jim Washburn (DL), Richie Wessman (off. asst.), John Zernhelt (TE)

## AMERICAN FOOTBALL CONFERENCE STANDINGS

AFC EAST	w	L	Т	PCT.
New England	10	6	0	.625
* N.Y. Jets	9	7	0	.563
Miami	7	9	0	.438
Buffalo	6	10	0	.375
AFC NORTH	W	L	Т	Pct.
Cincinnati	10	6	0	.625
* Baltimore	9	7	0	.563
Pittsburgh	9	7	0	.563
Cleveland	5	11	0	.313
AFC SOUTH	W	L	Т	PCT.
Indianapolis	14	2	0	.875
Houston	9	7	0	.563
Tennessee	8	8	0	.500
Jacksonville	7	9	0	.438
AFC WEST	W	L	Т	PCT.
San Diego	13	3	0	.813
Denver	8	8	0	.500
Oakland	5	11	0	.313
Kansas City	4	12	0	.250

# NATIONAL FOOTBALL CONFERENCE STANDINGS

NFC EAST	w	L	T	PCT.
Dallas	11	5	0	.688
* Philadelphia	11	5	0	.688
N.Y. Giants	8	8	0	.500
Washington	4	12	0	.250
NFC NORTH	W	L	Т	Pct.
Minnesota	12	4	0	.813
* Green Bay	11	5	0	.688
Chicago	7	9	0	.438
Detroit	2	14	0	.125
NFC SOUTH	W	L	Т	PCT.
New Orleans	13	3	0	.813
Atlanta	9	7	0	.563
Carolina	8	8	0	.500
Tampa Bay	3	13	0	.188
NFC WEST	W	L	Т	PCT.
Arizona	10	6	0	.625
San Francisco	8	8	0	.500
Seattle	5	11	0	.313
St. Louis	1	15	0	.063

# 2008 SEASON (13-3 REGULAR SEASON, 0-1 PLAYOFFS) • 1ST PLACE AFC SOUTH

DATE	OPPONENT	SCORE	W/L	ATT
Sep. 7	JACKSONVILLE	17-10	W	69,143
Sep. 14	at Cincinnati	24-7	W	65,540
Sep. 21	HOUSTON	31-12	W	69,143
Sep. 28	MINNESOTA	30-17	W	69,143
Oct. 5	at Baltimore	13-10	W	71,131
Oct 12	BYE			
Oct. 19	at Kansas City	34-10	W	74,200
Oct. 27	INDIANAPOLIS	31-21	W	69,143
Nov. 2	GREEN BAY	19-16*	W	69,143
Nov. 9	at Chicago	21-14	W	62,124
Nov. 16	at Jacksonville	24-14	W	65,258
Nov. 23	NY JETS	13-34	L	69,143
Nov. 27	at Detroit	47-10	W	60,112
Dec. 7	CLEVELAND	28-9	W	69,143
Dec. 14	at Houston	12-13	L	70,831
Dec. 21	PITTSBURGH	31-14	W	69,143
Dec. 28	at Indianapolis	0-23	L	66,721
Jan. 10	BALTIMORE	10-13	L	69,143
* Overtime				

	TITANS	OPP
Total First Downs	268	276
Rushing	108	81
Passing	143	166
Penalty	17	29
3rd Down: Made/Att	78/216	79/226
3rd Down Pct.	36.1	35.0
4th Down: Made/Att	5/11	8/18
4th Down Pct.	45.5	44.4
Possession Avg.	29:09	30:51
Total Net Yards	5018	4698
Avg. Per Game	313.6	293.6
Total Plays	973	1022
Avg. Per Play	5.2	4.6
Net Yards Rushing	2199	1502
Avg. Per Game	137.4	93.9
Total Rushes	508	403
Avg. Per Play	4.3	3.7
Net Yards Passing	2819	3196
Avg. Per Game	176.2	199.8
Sacked/Yards Lost	12/83	44/262
Gross Yards	2902	3458
Att./Comp.	453/265	575/342
Completion Pct.	58.5	59.5
Had Intercepted	9	20
Punts/Average	87/42.8	87/42.3
Net Punting Avg.	36.5	36.2
Penalties/Yards	108/855	93/750
Fumbles/Ball Lost	18/8	28/11
Touchdowns	41	25
Rushing	24	12
Passing	13	12
Returns	4	1

BY PERIODS		1	2		3 4	1 0	Γ	PTS
Titans		63	119	6	7 123	3 :	3	375
Opponents		49	87	34	4 64	1 (	0	234
SCORING	TD	RU	PA	RT	PAT	FG	S	TP
Bironas	0	0	0	0	40/40	29/33	0	127
White	15	15	0	0	0/0	0/0	0	90
Johnson	10	9	1	0	0/0	0/0	0	60
Gage	6	0	6	0	0/0	0/0	0	36
Hall	2	0	2	0	0/0	0/0	0	14
Scaife	2	0	2	0	0/0	0/0	0	12
Griffin	1	0	2	1	0/0	0/0	0	6
Ball	1	0	0	1	0/0	0/0	0	6
Jones	1	0	1	0	0/0	0/0	0	6
Finnegan	1	0	0	1	0/0	0/0	0	6
Bulluck	1	0	0	1	0/0	0/0	0	6
Crumpler	1	0	1	0	0/0	0/0	0	6
Titans	41	24	13	4	40/40	29/33	0	375
Opponents	25	12	12	1	24/24	20/30	0	234

# 2-point conversions: Hall, Titans 1-1, Opponents 0-1

FUM/Lost: Collins 5/1, Carr 2/0, McCareins 2/2, Young 2/0, Crumpler 1/0, Hall 1/1, Hentrich 1/1, C. Johnson 1/1, Mawae 1/1, Scaife 1/0, White 1/1

RUSHING	No	Yds	Avg	Lg	TD
Johnson	251	1228	4.9	66t	9
White	200	773	3.9	80t	15
Ganther	9	61	6.8	22	0
Collins	25	49	2.0	17	0
Jones	2	35	17.5	28	0
Young	8	27	3.4	8	0
Hall	8	21	2.6	6	0
McCareins	2	8	4.0	4	0

Henry			1	3	3.0	3	0
Hentrich			2	-6	-3.0	0	0
Titans			508	2199	4.3	80t	24
Opponents			403	1502	3.7	61t	12
-  -							
RECEIVING			No	Yds	Avg	Lg	TD
Scaife			58	561	9.7	44	2
Johnson			43	260	6.0	25	1
Jones			41	449	11.0	40	1
Gage			34	651	19.1	56t	6
McCareins			30	412	13.7	37	0
Crumpler			24	257	10.7	28	1
Hall			13	138	10.6	54	2
Hawkins			7	68	9.7	19	0
Ganther			6	43	7.2	15	0
White			5	16	3.2	7	0
Davis			2	31	15.5	21	0
Stevens			1	9	9.0	9	0
Williams			1	7	7.0	7	0
Titans			265	2902	11.0	56t	13
Opponents			342	3458	10.1	65	12
-  -							
INTERCEPTI	ONS		No	Yds	Avg	Lg	TD
Griffin			7	172	24.6	83t	1
Finnegan			5	100	20.0	99t	1
Hope			4	53	13.3	39	0
Harper			2	11	5.5	15.0	0
Ball			1	15	15.0	15t	1
Carr			1	0	0.0	0	0
Titans			20	351	17.6	99t	3
Opponents			9	88	9.8	33	0
PUNTING	No	Yds	Avg			In	Lg B
Hentrich	87	3725	42.8			27	75 0
Titans	87	3725	42.8			27	75 0
Opponents	87	3676	42.3	36.2	10	28	66 1
PUNT RETUR	2NC	No	FC	Yds	Avg	Lg	TD
Carr	(NO	32	20	323	10.1	<u>- 44</u>	0
Davis		2	1	6	3.0	9	0
Titans		34	21	329	9.7	44	0
Opponents		32	20	290	9.1	34	0
Орроненко		-		200	0.1	0.1	·
KICKOFF RE	TURI	NS	No	Yds	Avg	Lg	TD
Carr			35	984	28.1	52	0
Hawkins			7	130	18.6	23	0
Davis			4	119	29.8	33	0
Griffin			2	32	16.0	28	0
Hall			2	21	10.5	13	0
Johnson			1	17	17.0	17	0
Stevens			1	16	16.0	16	0
Titans			52	1319	25.4	52	0
Opponents			61	1524	25.0	59	ő
					_3.0		-
FIELD GOAL	S		1-19	20-29	30-39	40-49	50+

Фронония	٠.		_0.0	•	•
FIELD GOALS	1-19	20-29	30-39	40-49	50+
Bironas	0-0	6-6	7-7	15-19	1-1
Titans	0-0	6-6	7-7	15-19	1-1
Opponents	0-0	9-10	6-10	4-8	1-2

Bironas/Titans: (47G) (34G) (44G) (20G, 32G, 49G) (35G, 26G) (49G, 46G) (34G, 44G, 43N, 48G) (31G, 25G, 22G, 47N, 41G) (49N) (32G) (43G, 49G) (49G, 41G, 45G, 43G) () (26G,

23G, 51G, 34G,) (42G) (48N) **Opponents:** (37N,27G) (37N) (44G, 24G) (42G, 48N) (38G, 45N) (39N, 50N, 26G) () (23G, 25G, 38G) (48B) () (20G, 30G) (53G) (47G, 41G, 44N, 39G) (32G, 26N, 24G) (33N) (28G, 21G,

### SACKS

Haynesworth 8.5, Ford 7, J. Jones 5, Ball 4.5, Vanden Bosch 4.5, Brown 4, Kearse 3.5, Vickerson 1.5, Finnegan 1, Griffin 1, Hayes 1, Hope 1, Tulloch 1, Bulluck 0.5

Titans 44, Opponents 12

TACKLES (Solo-Assists-Total)
Bulluck 83-37-120, Tulloch 62-36-98, Hope 71-22-93, Thornton 63-30-93, Griffin 49-32-81, Harper 70-10-80, Finnegan 61-18-79, Haynesworth 45-30-75, Brown 41-32-73, Ball 22-29-51, Jones 28-21-49, Kearse 35-13-48, Vanden Bosch 16-30-46, Ford 27-18-45, Fuller 35-8-43, Carr 24-9-33, Fowler 14-13-27, Vickerson 10-13-23, Hayes 13-8-21, King 9-1-10, Allred 7-1-8, Nickey 3-3-6, Keglar 3-2-5, Stamer 1-1-2, Amato 0-0-0, Gordon 0-0-0, Hill 0-0-0, Williams 0-0-0

Team Totals: 792-417-1209

#### **PASSING** Rating 80.2 K.Collins 58.3 56t 2676 6.4 8/60 V.Young 61.1 219 2 54 3/13 64.5 C.Simms Titans 1/10 453 265 58.5 2902 6.4 13 56t 12/83 78.8 Opponents 342 59.5 3458 6.0 65 44/262 69.2

# **USUAL STARTING LINEUP**

SE .
Justin McCareins (19)
Michael Roos (71)
Eugene Amano (54)
Kevin Mawae (68)
Jake Scott (73)
David Stewart (76)
Alge Crumpler (83)
Justin Gage (12)
Ahmard Hall (45)
Kerry Collins (5)
Chris Johnson (28)

#### **DEFENSE**

LE	Jevon Kearse (90)
LT	Tony Brown (97)
RT	Albert Haynesworth (92)
RE	Kyle Vanden Bosch (93)
LLB	David Thornton (50)
MLB	Stephen Tulloch (55)
RLB	Keith Bulluck (53)
LCB	Nick Harper (20)
RCB	Cortland Finnegan (31)
SS	Chris Hope (24)
FS	Michael Griffin (33)

#### **SPECIALISTS**

Rob Bironas (2) Craig Hentrich (15)

Pro Bowl All-Pro

GM: Mike Reinfeldt; Head Coach: Jeff Fisher Asst. Coaches: Mike Heimerdinger (off. coord.), Jim Schwartz (def. coord.), Dave McGinnis (asst. head coach/ LB), Bart Andrus (off. asst.), Matt Burke (def. asst./qual. ctl.), Earnest Byner (RB), Chuck Cecil (DB), Marty Galbraith (ST asst.), Fred Graves (WR), Craig Johnson (QB), Dowell Loggains (off. qual. ctl.), Alan Lowry (ST), Mike Munchak (OL), Marcus Robertson (asst. secondary), Jim Washburn (DL), Steve Watterson (asst. head coach/strength & conditioning), John Zernhelt (TE)

## AMERICAN FOOTBALL CONFERENCE STANDINGS

AFC EAST	w	L	Т	PCT.
Miami	11	5	0	.688
New England	11	5	0	.688
N.Y. Jets	9	7	0	.563
Buffalo	7	9	0	.438
AFC NORTH	W	L	Т	Pct.
Pittsburgh	12	4	0	.750
* Baltimore	11	5	0	.688
Cincinnati	4	11	0	.281
Cleveland	4	12	0	.250
AFC SOUTH	W	L	Т	PCT.
Tennessee	13	3	0	.813
<ul> <li>* Indianapolis</li> </ul>				
mulanapons	12	4	0	.750
Houston	12 8	8	0	.500
			-	
Houston	8	8	0	.500
Houston Jacksonville	8 5	8	0	.500 .313
Houston Jacksonville AFC WEST	8 5 <b>W</b>	8 11 <b>L</b>	0 0 <b>T</b>	.500 .313 <b>PCT.</b>
Houston Jacksonville AFC WEST San Diego	8 5 <b>W</b> 8	8 11 <b>L</b> 8	0 0 <b>T</b> 0	.500 .313 <b>PCT.</b> .500

# NATIONAL FOOTBALL CONFERENCE STANDINGS

NFC EAST	w	L	Т	PCT.
N.Y. Giants	12	4	0	.750
* Philadelphia	9	6	1	.594
Dallas	9	7	0	.563
Washington	8	8	0	.500
NFC NORTH	W	L	Т	Pct.
Minnesota	10	6	0	.625
Chicago	9	7	0	.563
Green Bay	6	10	0	.375
Detroit	0	16	0	.000
NFC SOUTH	W	L	Т	PCT.
Carolina	12	4	0	.750
* Atlanta	11	5	0	.688
Tampa Bay	9	7	0	.563
New Orleans	8	8	0	.500
NFC WEST	W	L	Т	PCT.
Arizona	9	7	0	.563
San Francisco	7	9	0	.438
Seattle	4	12	0	.250
St. Louis	2	14	0	.125

# 2007 SEASON (10-6 REGULAR SEASON, 0-1 PLAYOFFS) • 3RD PLACE AFC SOUTH

DATE	OPPONENT	SCORE	W/L	ATT
Sep. 9	at Jacksonville	13-10	W	65,437
Sep. 16	INDIANAPOLIS	20-22	L	69,143
Sep. 24	at New Orleans	31-14	W	70,002
Sep. 30	BYE			
Oct. 7	ATLANTA	20-13	W	69,143
Oct. 14	at Tampa Bay	10-13	L	65,347
Oct. 21	at Houston	38-36	W	70,734
Oct. 28	OAKLAND	13-9	W	69,143
Nov. 4	CAROLINA	20-7	W	69,143
Nov. 11	JACKSONVILLE	13-28	L	69,143
Nov. 19	at Denver	20-34	L	76,590
Nov. 25	at Cincinnati	6-35	L	65,489
Dec. 2	HOUSTON	28-20	W	69,143
Dec. 9	SAN DIEGO	17-23*	L	69,143
Dec. 16	at Kansas City	26-17	W	74,976
Dec. 23	N.Y. JETS	10-6	W	69,143
Dec. 30	at Indianapolis	16-10	W	57,202
Jan. 6	at San Diego	6-17	L	65,640
* Overtime				

	TITANS	OPP
Total First Downs	306	268
Rushing	118	80
Passing	171	165
Penalty	17	23
3rd Down: Made/Att	89/217	97/230
3rd Down Pct.	41.0	42.2
4th Down: Made/Att	2/11	8/16
4th Down Pct.	18.2	50.0
Possession Avg.	31:38	28:22
Total Net Yards	4987	4665
Avg. Per Game	311.7	291.6
Total Plays	1037	978
Avg. Per Play	4.8	4.8
Net Yards Rushing	2109	1478
Avg. Per Game	131.8	92.4
Total Rushes	543	369
Avg. Per Play	3.9	4.0
Net Yards Passing	2878	3187
Avg. Per Game	179.9	199.2
Sacked/Yards Lost	30/199	40/241
Gross Yards	3077	3428
Att./Comp.	464/288	569/349
Completion Pct.	62.1	61.3
Had Intercepted	17	22
Punts/Average	73/41.9	81/44.6
Net Punting Avg.	36.5	37.6
Penalties/Yards	101/773	90/745
Fumbles/Ball Lost	32/17	26/12
Touchdowns	28	35
Rushing	17	11
Passing	9	21
Returns	2	3

BY PERIODS		1	2		3 4	<b>1</b> C	т	PTS
Titans		59	64	9	8 80	)	0	301
Opponents		65	78	6	4 84	1	6	297
							_	
SCORING	TD	RU	PA	RT	PAT	FG	S	TP
Bironas	0	0	0	0	28/28	35/39	0	133
White	7	7	0	0	0/0	0/0	0	42
C.Brown	5	5	0	0	0/0	0/0	0	30
R.Williams	4	0	4	0	0/0	0/0	0	24
Young	3	3	0	0	0/0	0/0	0	18
Henry	2	2	0	0	0/0	0/0	0	12
Jones	2	0	2	0	0/0	0/0	0	12
Fuller	2	0	0	2	0/0	0/0	0	12
Gage	2	0	2	0	0/0	0/0	0	12
Scaife	1	0	1	0	0/0	0/0	0	6
Titans	28	17	9	2	28/28	35/39	0	301
Opponents	35	11	21	3	31/33	18/25	0	297

2-point conversions: Titans 0-0, Opponents 1-1

FUM/Lost: Young 10/3, Davis 6/3, White 5/5, Mawae 2/1, Scaife 2/2, Bell 1/1, C. Brown 1/1, Bulluck 1/0, Collins 1/1, Gage 1/0, Griffin 1/0, B. Jones 1/0, M. Williams (LG) 1/1

RUSHING	No	Yds	Avg	Lg	TD
White	303	1110	3.7	28	7
C.Brown	102	462	4.5	42	5
Young	93	395	4.2	21	3
Henry	31	119	3.8	24t	2
Jones	2	37	18.5	19	0
Davis	2	19	9.5	14	0
Hall	1	8	8.0	8	0
Barclay	1	3	3.0	3	0
Troupe	1	-1	-1.0	-1	0
Collins	3	-3	-1.0	-1	0
Hentrich	1	-8	-8.0	-8	0

<u> </u>								,
Bell			1	-15	-15.0	-1!	5	0
R.Williams			2	-17	-8.5	-(	-	0
Titans			543	2109	3.9	4		17
Opponents			369	1478	4.0	62	t	11
RECEIVING			No	Yds	Avg	Lg	3	TD
Gage			55	750	13.6	7:	3	2
R.Williams			55	719	13.1	48	3	4
Scaife			46	421	9.2	20		1
Moulds			32	342	10.7	40		0
Jones			21	248	11.8	35		2
White			20	114	5.7	1		0
C.Brown			19	128	6.7	16		0
Hartstock			12	138	11.5	2		0
Hall			9	60	6.7	1		0
Henry			6	53	8.8	18		0
Troupe			5	47	9.4	1;		0
Davis			5	38	7.6	1:		0
Barclay			2	13	6.5		7	0
Ealy			1	6	6.0		5	0
Titans			288	3077	10.7	7:		9
Opponents			349	3428	9.8	69	t	21
INTERCEPTI	ONE		No	Yds	Ava			TD
Bulluck	UNS		5	63	12.6	Lg		0
Harper			3	62	20.7	32		0
Griffin			3	3	1.0		3	0
Fuller			2	137	68.5			2
Hope			2	45	22.5	45		0
Lowry			2	18	9.0	1		0
Thornton			2	16	8.0	1		0
Finnegan			1	14	14.0	14		0
Hill			1	0	0.0		)	0
LaBoy			1	0	0.0		)	0
Titans			22	358	16.3	76	_	2
Opponents			17	116	6.8	2	3	0
PUNTING	No	Yds	Avg	Net	TB	In	Lg	В
Hentrich	70	2939	42.0	36.5	6	24	66	0
Miller	3	121	40.3	37.0	0	11	52	0
Titans	73	3060	41.9		6	25	66	0
Opponents	81	3615	44.6	37.6	10	23	70	0
PUNT RETU	RNS	No	FC	Yds	Avg	Lg		TD
Davis		31	12	293	9.5	39		0
Jones		6	0	29	4.8	13		0
Barclay		3 2	1 3	34	11.3	19		0
Finnegan		42	16	11 367	5.5 <b>8.7</b>	39	9	0
Titans		31	16	274	8.8	80		1
Opponents		31	10	214	0.0	80		1
KICKOFF RE	THE	us.	No	Yds	Avg	Lg	,	TD
Griffin			18	422	23.4	48		0
Barclay			14	304	21.7	3		0
Henry			13	272	20.9	40		0
Davis			2	37	18.5	19		0
Troune			2	21	10.5	1.		0

KICKOFF RETURNS	No	Yds	Avg	Lg	TD
Griffin	18	422	23.4	48	0
Barclay	14	304	21.7	37	0
Henry	13	272	20.9	46	0
Davis	2	37	18.5	19	0
Troupe	2	21	10.5	12	0
Lowry	1	15	15.0	15	0
Hartsock	1	14	14.0	14	0
Cramer	1	13	13.0	13	0
Titans	52	1098	21.1	48	0
Opponents	58	1404	24.2	76	0
FIELD GOALS	1-19	20-29	30-39	40-49	50+
Bironas	0-0	10-12	12-12	9-10	4-5
Titans	0-0	10-12	12-12	9-10	4-5
Opponents	0-0	7-8	5-6	3-5	3-6

Bironas/Titans: (20G, 31G), (30G, 36G), (33G, 27N), (30G, 40G, 47N), (48G), (52G, 25G, 21G, 30G, 28G, 43G, 29G, 29G), (35G, 23G), (47G, 53G), (36G, 49G), (56G, 37G), (28G, 23G), (53N), (44G, 29N), (37G, 37G, 40G, 25G), (46G) (40G, 54G, 33G)

Opponents: (22G), (22G, 39G, 20G, 36N), (), (32G, 53N, 28G, 48N, 50N), (23G, 43G), (), (50G, 43G, 54G), (40N), (), (21G, 39G), (26N), (45G, 50G), (20G), (36G), (51N), (37G)

Vanden Bosch 12.0, Odom 8.0, Haynesworth 6.0, LaBoy 6.0, T.Brown 4.0, Finnegan 1.0, Fuller 1.0, Nickey 1.0, Thornton 1.0 Titans 40.0, Opponents 30.0

# TACKLES (Solo-Assists-Total) Thornton 97-43-140, Vanden Bosch 65-50-115, Bulluck 75-34-

109, Finnegan 84-25-109, T.Brown 46-37-83, Harper 75-5-80, Fowler 42-31-73, Haynesworth 41-28-69, Hope 39-21-60, Lowry 41-20-61, Griffin 34-15-49, Odom 24-20-44, Starks 21-18-39. Tulloch 28-8-36, Fuller 27-8-35, LaBoy 15-5-20, Hill 13-1-14, Fisher 5-4-9, Veal 4-4-8, King 5-2-7, Conover 2-2-4, Herndon 3-0-3, Vickerson 2-1-3, Gardner 1-0-1, Nickey 1-0-1, Simon 0-1-1, Amato 0-0-0, Mahelona 0-0-0, Woods 0-0-0

Team Totals: 790-383-1173

PASSING	Att	Cmp	Pct	Yards	Yds/Att	TD	Int	Lg	Sk/Yds	Rating
Young	382	238	62.3	2546	6.7	9	17	73	25/157	71.1
Collins	82	50	61.0	531	6.5	0	0	46	5/42	79.9
Titans	464	268	62.1	3077	6.6	9	17	73	30/199	72.6
Opponents	569	349	61.3	3428	6.0	21	22	69t	40/241	74.5

# **USUAL STARTING LINEUP**

#### **OFFENSE** Roydell Williams (86) WR Michael Roos (71)

Jacob Bell (60) Kevin Mawae (68) RG Benji Olson (75) RT David Stewart (76) Bo Scaife (80) WR Justin Gage (12) ΤE Ben Hartsock (88) Vince Young (10)

## DEFENSE

RB

LT

Antwan Odom (98) Tony Brown (97)
Albert Haynesworth (92)
Kyle Vanden Bosch (93) ΙT RE LLB David Thornton (50) MLB Ryan Fowler (52) Keith Bulluck (53) RLB LCB Nick Harper (20) Cortland Finnegan (31) RCB Chris Hope (24) Michael Griffin (33) SS FS

LenDale White (25)

#### **SPECIALISTS**

Rob Bironas (2) Craig Hentrich (15)

#### Pro Bowl All-Pro

GM: Mike Reinfeldt; Head Coach: Jeff Fisher Asst. Coaches: Norm Chow (off. coord.), Jim Schwartz (def. coord.), Dave McGinnis (Asst. head coach/LB), Sherman Smith (Asst. head coach/RB), Matt Burke (def. asst.), Chuck Cecil (DB), Marty Galbraith (ST asst.), Fred Graves (WR), Craig Johnson (QB), Alan Lowry (ST), Mike Munchak (OL), Marcus Robertson (Asst. Secondary), Jim Washburn (DL), Steve Watterson (strength & rehab.), John Zernhelt (TE)

# AMERICAN FOOTBALL CONFERENCE STANDINGS

AFC EAST	W	L	Т	PCT.
New England	16	0	0	1.000
Buffalo	7	9	0	.438
N.Y. Jets	4	12	0	.259
Miami	1	15	0	.063
AFC NORTH	W	L	Т	Pct.
Pittsburgh	10	6	0	.625
Cleveland	10	6	0	.625
Cincinnati	7	9	0	.438
Baltimore	5	11	0	.313
AFC SOUTH	W	L	Т	PCT.
Indianapolis	13	3	0	.813
<ul> <li>* Jacksonville</li> </ul>	11	5	0	.688
* Tennessee	10	6	0	.625
Houston	8	8	0	.500
AFC WEST	W	L	Т	PCT.
San Diego	11	5	0	.688
	1.1	U		
Denver	7	9	Ö	.438
Denver Kansas City			0	

# NATIONAL FOOTBALL CONFERENCE STANDINGS

NFC EAST	vv	L	- 1	PCI.
Dallas	13	3	0	.667
* N.Y. Giants	10	6	0	.625
<ul><li>* Washington</li></ul>	9	7	0	.563
Philadelphia	8	8	0	.500
NFC NORTH	W	L	Т	Pct.
Green Bay	13	3	0	.813
Minnesota	8	8	0	.500
Detroit	7	9	0	.438
Chicago	7	9	0	.438
NFC SOUTH	W	L	Т	PCT.
Tampa Bay	9	7	0	.563
Carolina	7	9	0	.438
New Orleans	7	9	0	.438
	,	9	U	.+30
Atlanta	4	12	0	.250
Atlanta NFC WEST			-	
	4	12	Ō	.250
NFC WEST	4 <b>W</b>	12 <b>L</b>	0 <b>T</b>	.250 <b>PCT.</b>
NFC WEST Seattle	4 <b>W</b> 10	12 <b>L</b> 6	0 <b>T</b> 0	.250 <b>PCT.</b> .625
NFC WEST Seattle Arizona	4 <b>W</b> 10 8	12 <b>L</b> 6 8	0 <b>T</b> 0 0	.250 <b>PCT.</b> .625 .500

\* Wild Card for Playoffs

NEC EAST

#### 2006 SEASON ND PLACE AFC SOUTH

DATE	OPPONENT	SCORE	W/L	ATT
Sep. 10	N.Y. JETS	16-23	L	69,143
Sep. 17	at San Diego	7-40	L	64,344
Sep. 24	at Miami	10-13	L	72,733
Oct. 1	DALLAS	14-45	L	69,143
Oct. 8	at Indianapolis	13-14	L	57,021
Oct. 15	at Washington	25-22	W	88,550
Oct. 22	BYE			
Oct. 29	HOUSTON	28-22	W	69,143
Nov. 5	at Jacksonville	7-37	L	66,524
Nov. 12	BALTIMORE	26-27	L	69,143
Nov. 19	at Philadelphia	31-13	W	69,232
Nov. 26	N.Y. GIANTS	24-21	W	69,143
Dec. 3	INDIANAPOLIS	20-17	W	69,143
Dec. 10	at Houston	26-20*	W	70,760
Dec. 17	JACKSONVILLE	24-17	W	69,143
Dec. 24	at Buffalo	30-29	W	54,765
Dec. 31 * Overtime	NEW ENGLAND	23-40	L	69,143
		TITAN	2	OPP

		TITAN	IS		OPP
Total First Downs		20	31		329
Rushing		10	)5		121
Passing		13	33		181
Penalty		2	23		27
3rd Down: Made/Att		67/20	)5		90/221
3rd Down Pct.		32	.7		40.7
4th Down: Made/Att		7/	17		10/17
4th Down Pct.		41	.2		58.8
Possession Avg.		27:	17		32:43
Total Net Yards		481	10		5915
Avg. Per Game		300	.6		369.7
Total Plays		94	15		1062
Avg. Per Play		5	.1		5.6
Net Yards Rushing		221	14		2313
Avg. Per Game		138	.4		144.6
Total Rushes		46	69		506
Avg. Per Play		4	.7		4.6
Net Yards Passing		259	96		3602
Avg. Per Game		162	.3		225.1
Sacked/Yards Lost		29/1	52		26/148
Gross Yards		274	18		3750
Att./Comp.		447/22	26		530/335
Completion Pct.		50	.6		63.2
Had Intercepted		•	19		17
Punts/Average		88/42	.7		68/42.5
Net Punting Avg.		37	.3		34.4
Penalties/Yards		94/80	)3	1	102/906
Fumbles/Ball Lost		29	/7		19/11
Touchdowns		:	36		46
Rushing			15		20
Passing			13		24
Returns			8		2
BY PERIODS 1	2	3	4	ОТ	PTS

BT PERIODS	)	- 1			3 4	<del>.</del> 0	1	PIS
Titans		52	87	8	1 98	3	6	324
Opponents		84	116	8	5 115	5	0	400
SCORING	TD	RU	PA	RT	PAT	FG	S	TP
Bironas	0	0	0	0	32/32	22/28	0	98
Henry	7	7	0	0	0/0	0/0	0	44
Young	7	7	0	0	0/0	0/0	0	44
A.Jones	4	0	0	4	0/0	0/0	0	24
B.Jones	4	0	4	0	0/0	0/0	0	24
Bennett	3	0	3	0	0/0	0/0	0	20
Scaife	3	1	2	0	0/0	0/0	0	18
Troupe	2	0	2	0	0/0	0/0	0	12
Wade	2	0	2	0	0/0	0/0	0	12
T.Brown	1	0	0	1	0/0	0/0	0	6
Bulluck	1	0	0	1	0/0	0/0	0	6
Hope	1	0	0	1	0/0	0/0	0	6
Finnegan	1	0	0	1	0/0	0/0	0	6
Titans	36	15	13	8	32/32	22/28	2	324
Opponents	46	20	24	2	41/44	27/33	0	400

2-point conversions: Bennett, Henry, Young, Titans 3-3, Opponents 1-2

RUSHING	No	Yds	Avg	Lg	TD
Henry	270	1211	4.5	70t	7
Young	83	552	6.7	39t	7
White	61	244	4.0	26	0
C.Brown	41	156	3.8	21	0
Hall	7	21	3.0	11	0
Scaife	1	13	13.0	13t	1
A.Jones	2	8	4.0	7	0
Roby	1	3	3.0	3	0

PASSING	Att	Cmp	Pct	Yards	Yds/Att	TD	Int	Lg	Sk/Yds	Rating
Young	357	184	51.5	2199	6.2	12	13	53	25/129	66.7
Collins	90	42	46.7	549	6.1	1	6	36	4/23	42.3
Titans	447	226	50.6	2748	6.1	13	19	53	29/152	61.8
Opponents	530	335	63.2	3750	7.1	24	17	68t	26/148	86.0

<b>N</b> (8-8 REC	3UL/	AR SI	EASC	ON, 0-	0 PL <i>F</i>	YOFF	FS) • 21
B.Jones			1	3	3.0	3	0
Givens			1	3	3.0	3	0
Nickey			1	0	0.0	0	0
Titans			469	2214	4.7	70t	15
Opponents			506	2313	4.6	73	20
RECEIVING			No	Yds	Avg	Lg	TD
Bennett			46	737	16.0	39	3
Wade			33	461	14.0	25	2
Scaife			29	370	12.8	34	2
B.Jones			27	384	14.2 4.3	53 12	4 0
Henry Hall			18 15	78 138	9.2	28	0
White			14	60	4.3	13	0
Troupe			13	150	11.5	32	2
R.Williams			8	121	15.1	20	0
Givens			8	104	13.0	27	0
Hartsock			6	68	11.3	23	0
A.Jones			2	31	15.5	17	0
Roby			2	28	14.0	21	0
Cramer			2	8	4.0	6	0
C.Brown			2	4	2.0	4	0
Wallace			1 226	6 <b>2748</b>	6.0 <b>12.2</b>	53	13
Titans Opponents			335	3750	11.2	68t	24
Opponents			333	3730	11.2	001	24
INTERCEPTI	ONS		<b>No</b> 5	Yds 105	Avg 21.0	<b>Lg</b> 61t	<u>TD</u>
Hope A.Jones			5 4	130	32.5	83t	1
Thompson			3	14	4.7	11	Ö
Hill			2	20	10.0	11	0
Sirmon			1	13	13.0	13	0
Bulluck			1	0	0.0	0	0
Tulloch			1	0	0.0	0	0
Titans			17	282	16.6	83t	2
Opponents			19	250	13.2	55t	2
PUNTING	No	Yds	Avg			In	Lg B
Hentrich	88	3760	42.7				73 0
Titans Opponents	88 68	3760 2888	42.7 42.5				73 0 61 1
Орронента	00	2000	72.0	, 54.4	•	10	0
A.Jones	RNS	No 34	<b>FC</b> 3	<b>Yds</b> 440	<b>Avg</b> 12.9	Lg 90t	<u>TD</u>
Wade		3	3	27	9.0	18	0
Titans		37	6	467	12.6	90t	3
Opponents		33	24	278	8.4	39	Ö
KICKOFF RE	THEN	ıs	No	Yds	Avg	Lg	TD
Wade			50	1194	23.9	48	0
A.Jones			20	521	26.1	70	0
Scaife			4	64	16.0	18	Ō
Cramer			3	37	12.3	21	0
White			1	14	14.0	14	0
Hartsock			11	5	5.0	5	0
Titans			79	1835	23.2	70	0
Opponents			58	1263	21.8	52	0
FIELD GOAL	S			20-29	30-39	40-49	50+
Bironas			0-0	10-11	7-7	4-8	1-2
Titans Opponents			0-0 1-1	10-11 10-11	7-7 6-10	4-8 10-10	1-2 0-1
			1-1	10-11	0-10	10-10	0-1

Bironas/Titans: () () (51N, 22G) (33G, 39G) (22G, 47G) (32G, 26G, 30G) () () (21G, 41N, 43B) (36G) (48N, 49G) (25G, 60G) (41G, 33G) (44N, 27G) (42G, 20G, 30G) (25G, 23N, 27G, 27G) Opponents: (18G, 34N, 30N) (28G, 31G, 35G, 44G) (40G, 30N, 39G) (26N, 43G) () () (27G) (47G, 21G, 39G) (27G, 40G) (42G, 38G) () (53N,20G) (49G, 46G) (43G) (21G, 36G, 45G, 21G, 24G) (28G, 26G, 33N)

### SACKS

Vanden Bosch 6.5, LaBoy 3.5, Starks 3.0, Bulluck 2.5, Haynesworth 2.0, Finnegan 2.0, T.Brown 1.5, Mahelona 1.0, A.Jones 1.0, Bockwoldt 1.0, Odom 0.5, Smith 0.5, Sirmon 0.5, Tulloch 0.5 Titans 26.0, Opponents 29.0

## TACKLES (Solo-Assists-Total)

Bulluck 107-54-161, Hope 99-29-128, Thornton 93-29-122, Vanden Bosch 67-51-118, Sirmon 67-38-105, Thompson 58-19-77, Smith 43-33-76, P.Jones 54-13-67, Hill 41-18-59, Haynesworth 34-25-59, Finnegan 47-10-57, LaBoy 31-26-57, Starks 36-20-56, T. Brown 33-18-51, Tulloch 23-14-37, Conover 12-9-21, Mahelona 12-9-21, Fuller 11-4-15, Odom 9-6-15, Bockwoldt 4-3-7, Scott 2-3-5, Woolfolk 4-0-4, Savage 2-2-4, Amato 2-1-3, Reynolds 2-0-2, Lowry 0-1-1 Team Totals: 893-435-1328

### **USUAL STARTING LINEUP**

#### **OFFENSE** Brandon Jones (81) WR

Michael Roos (71) LT Jacob Bell (60) C RG Kevin Mawae (68) Benji Olson (75) RT David Stewart (76) ΤE Bo Scaife (80) Drew Bennett (83) Ahmard Hall (45) WR FB QB Vince Young (10) RB Travis Henry (20)

### DEFENSE

Kyle Vanden Bosch (93) Robaire Smith (98) Albert Haynesworth (92) IT RT RE Travis LaBoy (91) LLB David Thornton (50) MLB Peter Sirmon (59) Keith Bulluck (53) RLB Reynaldo Hill (21) LCB RCB Pacman Jones (32) Chris Hope (24) Lamont Thompson (28) SS FS

#### **SPECIALISTS**

Rob Bironas (2) Craig Hentrich (15)

#### Pro Bowl All-Pro

GM: Floyd Reese; Head Coach: Jeff Fisher Asst. Coaches: Norm Chow (off. coord.), Jim Schwartz (def. coord.), Dave McGinnis (Asst. head coach/LB), Sherman Smith (Asst. head coach/RB), Matt Burke (def. asst.), Chuck Cecil (S/nickel), Marty Galbraith (ST asst.), Craig Johnson (QB), Alan Lowry (ST), Mike Munchak (OL), Ray Sherman (WR), Jim Washburn (DL), Steve Watterson (strength & rehab.), Everett Withers (DB), John Zernhelt

## AMERICAN FOOTBALL CONFERENCE STANDINGS

AFC EAST	w	- 1	т	PCT.
New England	12	4	0	.750
* N.Y. Jets	10	6	0	.625
Buffalo	7	9	0	.438
Miami	6	10	0	.375
AFC NORTH	w	I	Ť	Pct.
Baltimore	13	3	0	.812
Cincinnati	8	8	0	.500
Pittsburgh	8	8	0	.500
Cleveland	4	12	0	.250
AFC SOUTH	w	1	Ť	PCT.
Indianapolis	12	4	0	.750
Tennessee	8	8	Õ	.500
Jacksonville	8	8	0	.500
Houston	6	10	0	.375
AFC WEST	w	i	Ť	PCT.
San Diego	14	2	0	.875
* Kansas City	9	7	0	.562
Denver	9	7	0	.562
Oakland	2	14	0	.125

# NATIONAL FOOTBALL CONFERENCE STANDINGS

NFC EAST	W	L	Т	PCT.
Philadelphia	10	6	0	.625
* Dallas	9	7	0	.562
* N.Y. Giants	8	8	0	.500
Washington	5	11	0	.312
NFC NORTH	W	L	Т	Pct.
Chicago	13	3	0	.812
Green Bay	8	8	0	.500
Minnesota	6	10	0	.375
Detroit	3	13	0	.188
NFC SOUTH	W	L	Т	PCT.
New Orleans	10	6	0	.625
Carolina	8	8	0	.500
Atlanta	7	9	0	.438
Tampa Bay	4	12	0	.250
NFC WEST	W	L	Т	PCT.
Seattle	9	7	0	.562
St. Louis	8	8	0	.500
San Francisco	7	9	0	.438
Arizona	5	11	0	.312

# 2005 SEASON (4-12 REGULAR SEASON, 0-0 PLAYOFFS) • 3RD PLACE AFC SOUTH

DATE	OPPONENT	SCORE	W/L	ATT
Sep. 11	at Pittsburgh	7-34	L	62,931
Sep. 18	BALTIMORE	25-10	W	69,149
Sep. 25	at St. Louis	27-31	L	65,835
Oct. 2	INDIANAPOLIS	10-31	L	69,149
Oct. 9	at Houston	34-20	W	70,430
Oct. 16	CINCINNATI	23-31	L	69,149
Oct. 23	at Arizona	10-20	L	39,482
Oct. 30	OAKLAND	25-34	L	69,149
Nov. 6	at Cleveland	14-20	L	72,594
Nov. 13	BYE			
Nov. 20	JACKSONVILLE	28-31	L	69,149
Nov. 27	SAN FRANCISCO	33-22	W	69,149
Dec. 4	at Indianapolis	3-35	L	57,228
Dec. 11	HOUSTON	13-10	W	69,149
Dec. 18	SEATTLE	24-28	L	69,149
Dec. 24	at Miami	10-24	L	72,001
Jan. 1	at Jacksonville	13-40	L	65,485
* Overtime				

	TITANS	OPP
Total First Downs	279	294
Rushing	72	89
Passing	191	180
Penalty	16	25
3rd Down: Made/Att	75/218	71/200
3rd Down Pct.	34.4	35.5
4th Down: Made/Att	9/31	7/11
4th Down Pct.	29.0	63.6
Possession Avg.	31:13	28:47
Total Net Yards	5122	5110
Avg. Per Game	320.1	319.4
Total Plays	1022	960
Avg. Per Play	5.0	5.3
Net Yards Rushing	1525	1894
Avg. Per Game	95.3	118.4
Total Rushes	397	449
Avg. Per Play	3.8	4.2
Net Yards Passing	3597	3216
Avg. Per Game	224.8	201.0
Sacked/Yards Lost	31/200	41/246
Gross Yards	3797	3462
Att./Comp.	594/358	470/296
Completion Pct.	60.3	63.0
Had Intercepted	14	9
Punts/Average	78/43.2	85/44.1
Net Punting Avg.	78/37.8	85/37.5
Penalties/Yards	125/1002	95/718
Fumbles/Ball Lost	27/12	20/11
Touchdowns	33	51
Rushing	8	12
Passing	20	33
Returns	5	6

BY PERIODS		1	2		3	4 O	т	PTS
Titans		50	88	8	3 7	8	0	299
Opponents		79	132	10	8 10	2	0	421
SCORING	TD	RU	PA	RT	PAT	FG	s	TP
Bironas	0	0	0	0	30/32	23/29	0	99
Brown	7	5	2	0			0	42
Bennett	4	0	4	0			0	24
Troupe	4	0	4	0			0	24
B. Jones	2	0	2	0			0	12
Kinney	2	0	2	0			0	12
Odom	2	0	0	2			0	12
Payton	2	2	0	0			0	12
Scaife	2	0	2	0			0	12
R. Williams	2	0	2	0			0	12
Fleming	1	0	1	0			0	6
Hill	1	0	0	1			0	6
P. Jones	1	0	0	1			0	6
Kassell	1	0	0	1			0	6
McNair	1	1	0	0			0	6
Roby	1	0	1	0			0	6
Wade LG	1	0	0	1			0	6
Reynolds	0	0	0	0			1	2
Titans	33	8	20	5	30/32	23/29	1	299
Opponents	51	12	33	6	48/49	21/27	0	421

## 2-point conversions: Titans 0-1, Opponents 2-2

RUSHING	No	Yds	Avg	Lg	TD
Brown	224	851	3.8	38t	5
Henry	88	335	3.8	29	0
McNair	32	139	4.3	19	1
Payton	33	105	3.2	15	2
Mauck	7	39	5.6	12	0
Nash	6	32	5.3	8	0

PASSING	Att	Cmp	Pct	Yards	Yds/Att	TD	Int	Lg	Sk/Yds	Rating
McNair	476	292	61.3	3161	6.64	16	11	57	20/134	82.4
Volek	88	50	56.8	474	5.39	4	2	55t	9/45	77.6
Mauck	27	15	55.6	136	5.04	0	1	17	1/8	53.9
Hentrich	2	1	50.0	26	13.0	0	0	26	0/0	95.8
Bennett	1	0	0.0	0	0.0	0	0	0	0/0	39.6
P. Jones	0	0		0		0	0		1/13	
Titans	594	358	60.3	3797	6.39	20	14	57	31/200	80.3
Opponents	470	296	63.0	3462	7.37	33	9	63t	41/246	100.7

<u> </u>								<u> </u>
<b>D</b> .				4.0				
Roby			2	16	8.0	11		0
Bennett			1	3	3.0	3		0
Volek			1	3	3.0	3		0
B. Jones			1	1	1.0	1		0
Wade LG			1	1	1.0	1		0
Wade TM			1	1	1.0	1		0
Hentrich			1	0	0.0	C	)	0
Titans			397	1525	3.8	381	t	- 8
Opponents			449	1894	4.2	52	2	12
RECEIVING			No	Yds	Avg	Lg	ı	TD
Bennett			58	738	12.7	55	t	4
Kinney			55	543	9.9	27	,	2
Troupe			55	530	9.6	35	5	4
Scaife			37	273	7.4	19		2
Brown			25	327	13.1	57		2
B. Jones			23	299	13.0	38		2
Calico			22	191	8.7	18		0
R. Williams			21	299	14.2	50		2
Roby			21	289	13.8	32		1
Wade LG			14	120	8.6	17		0
Wade LG Wade TM			4	40	10.0	1.5		0
			13	117	9.0	42		-
Henry							-	0
Fleming			10	69	6.9	18		1
Payton			6	30	5.0	9		0
Nash			3	14	4.7	7		0
Guenther			2	13	6.5	8		0
Nickey			1	26	26.0	26		0
Small			1	6	6.0	6		0
Roos			1	-7	-7.0	-7		0
Titans			358	3797	10.6	57		20
Opponents			296	3462	11.7	631	t	33
INTERCEPTI	ONS		No	Yds	Avg	Lg		TD
Hill			3	88	29.3	52	t	1
Bulluck			2	16	8.0	16	6	0
Kassell			1	21	21.0	21	t	1
Woolfolk			1	3	3.0	3	3	0
T. Williams			1	1	1.0	1		0
Thompson			1	0	0.0	(	)	0
Titans			9	129	14.3	521	t	2
Opponents			14	293	20.9	85		4
PUNTING	No	Yds	Avg	Net	ТВ	In	Lg	В
Hentrich	78	3371	43.2		14	21	59	0
Titans	78	3371	43.2		14	21	59	<u> </u>
Opponents	85	3746	44.1	37.5	7	16	74	1
. , , ,					-			-

PUNT RETURNS	No	FC	Yds	Avg	Lg	TD
Wade LG	33	9	317	9.6	73t	1
P. Jones	29	8	272	9.4	52t	1
Thurman TM	9	5	31	3.4	11	0
B. Jones	5	0	75	15.0	32	0
Thompson	1	0	31	31.0	31	0
Ta. Williams	1	0	9	9.0	9	0
Titans	45	13	418	9.3	52t	1
Opponents	32	20	144	4.5	15	0
KICKOFF RETUR	NS	No	Yds	Avg	Lg	TD
P. Jones		43	1127	26.2	85	0
Roby		22	495	22.5	59	0
Payton		2	24	12.0	24	0
Thurman TM		2	42	21.0	25	0
Fleming		1	9	9.0	9	0
Titans		70	1697	24.2	85	0
Opponents		57	1290	22.6	50	0
FIELD GOALS		1-19	20-29	30-39	40-49	50+
Bironas		0/0	10/10	6/7	5/7	2/5
Titans		0/0	10/10	6/7	5/7	2/5
Opponents		1/1	6/6	9/14	5/5	0/1

Bironas/Titans: (47N) (39G, 29G, 47G) (41G, 39G) (34G, 38N) (52G, 58N, 49G) (24G, 29G, 47G) (53G) (39G, 24G) (50N) ( ) (35G, 41G, 21G, 22G) (51N, 24G) (46N, 23G, 21G) (38G) (24G) ()

**Opponents:** (44G, 27G) (30G) (46G) (20G) (32G, 38G, 43G, 47G) (52N, 21G) (33G, 24G) (22G, 32G) (37G, 19G, 39N) (31G) (34N) () (30G, 37B, 31N) (36B) (25G) (46G, 38G)

Vanden Bosch 12.5, LaBoy 6.5, Bulluck 5, Long 3.5, Haynesworth 3, Starks 3, Sirmon 2.5, Odom 2, Schobel 1, Thompson 1, Clauss 0.5, Waddell 0.5 Titans 41, Opponents 31

TACKLES (Solo-Assists-Total)
Bulluck 106-44-150, Vanden Bosch 55-45-100, Sirmon 56-33-89, Kassell 56-33-89, Haynesworth 52-33-85, T. Williams 65-

18-83, Thompson 63-15-78, Starks 40-38-78, LaBoy 36-28-64, P. Jones 43-10-53, Woolfolk 42-10-52, Odom 28-22-50, Long
30-19-49, Hill 40-6-46, Clauss 13-17-30, Boiman 13-15-28,
Waddell 13-4-17, Reynolds 9-5-14, Schobel 7-4-11, Beckham
9-1-10, Sandy 1-1-2, Spencer 1-0-1, Nickey 1-0-1, Gardner
0-0-0, Fuller 0-0-0

Team Totals: 779-401-1180

## **USUAL STARTING LINEUP**

OFFE	NSE
ΝR	Drew Bennett (83)
_T	Brad Hopkins (72)
_G	Zach Piller (69)
2	Justin Hartwig (77)
RG	Benii Olson (75)

Michael Roos (71) Erron Kinney (88) RT TE WR Brandon Jones (81)

Troy Fleming (44)/Ben Troupe (84) **Steve McNair (9)** FB/TE QB

Chris Brown (29)

### DEFENSE

## Kyle Vanden Bosch (93)

LE LT Randy Starks (90) Albert Haynesworth (92) RT RE Antwan Odom (98) Peter Sirmon (59) Brad Kassell (55) LLB MLB Keith Bulluck (53) Reynaldo Hill (21) RLB LCB RCB Pacman Jones (32) SS FS Tank Williams (25) Lamont Thompson (28)

## **SPECIALISTS**

Rob Bironas (2) Craig Hentrich (15)

#### Pro Bowl All-Pro

GM: Floyd Reese; Head Coach: Jeff Fisher

Asst. Coaches: Norm Chow (off. coord.), Jim Schwartz (def. coord.), George Henshaw (asst. head coach/ off.), Dave McGinnis (LB), Chuck Cecil (S/nickel), Marty Galbraith (ST asst.), Ned James (off. asst.), Craig Johnson (QB), Alan Lowry (ST), Mike Munchak (OL), Ray Sherman (WR), Sherman Smith (RB), Jim Washburn (DL), Steve Watterson (strength and conditioning), Everett Withers (DB)

AMERICAN FOOTBALL CONFERENCE STANDINGS								
AFC EAST	W	L	Т	PCT.				
New England	10	6	0	.625				
Miami	9	7	0	.562				
Buffalo	5	11	0	.312				
N.Y. Jets	4	12	0	.250				
AFC NORTH	W	L	Т	Pct.				
Cincinnati	11	5	0	.688				
<ul> <li>Pittsburgh</li> </ul>	11	5	0	.688				
Baltimore	6	10	0	.375				
Cleveland	6	10	0	.375				
AFC SOUTH	W	L	Т	PCT.				
Indianapolis	14	2	0	.875				
<ul> <li>* Jacksonville</li> </ul>	12	4	0	.750				
Tennessee	4	12	0	.250				
Houston	2	14	0	.125				
AFC WEST	W	L	Т	PCT.				
Denver	13	3	0	.812				
Kansas City	10	6	0	.625				
San Diego	9	7	0	.562				
Oakland	4	12	0	.250				
NATIONAL FOOTI								
	W	L	T	PCT.				
N.Y. Giants	11	5	0	.688				
* Washington	10	6	0	.625				
Dallas	9	7	0	.562				
Philadelphia NFC NORTH	6 <b>W</b>	10	0 <b>T</b>	.375 <b>Pct.</b>				
	11	L	0					
Chicago		5 7	-	.688				
Minnesota Detroit	9 5	11	0	.562 .312				
	5 4		0					
Green Bay NFC SOUTH	W	12 L	T	.250 <b>PCT.</b>				
	11	<b>L</b>	0	.688				
Tampa Bay		-	0					
* Carolina	11	5	-	.688				
Atlanta	8	8 13	0	.500				
New Orleans NFC WEST	W	L	0 <b>T</b>	.188 <b>PCT.</b>				
Seattle	13	3	0					
Seattle St. Louis	6	3 10	0	.812 .375				
Arizona	5	10	0	.375				
San Francisco	5 4	11	0	.250				
San Francisco	4	12	U	.230				
* Wild Card for Playo	ffs							

# 2004 SEASON (5-11 REGULAR SEASON, 0-0 PLAYOFFS) • 4TH PLACE AFC SOUTH

DATE	OPPONENT	SCORE	W/L	ATT
Sep. 11	at Miami	17-7	W	69,987
Sep.19	INDIANAPOLIS	17-31	L	68,932
Sep. 26	JACKSONVILLE	12-15	L	68,932
Oct. 3	at San Diego	17-38	L	54,006
Oct. 11	at Green Bay	48-27	W	70,420
Oct. 17	HOUSTON	10-20	L	68,932
Oct. 24	at Minnesota	3-20	L	64,108
Oct. 31	CINCINNATI	27-20	W	68,932
Nov. 7	BYE			
Nov. 14	CHICAGO	17-19*	L	68,932
Nov. 21	at Jacksonville	18-15	W	69,703
Nov. 28	at Houston	21-31	L	70,721
Dec. 5	at Indianapolis	24-51	L	57,278
Dec. 13	KANSAS CITY	38-49	L	68,932
Dec. 19	at Oakland	35-40	L	44,299
Dec. 25	DENVER	16-37	L	68,809
Jan. 2	DETROIT	24-19	W	68,809
* Overtime				

	TITANS	OPP
Total First Downs	308	318
Rushing	85	99
Passing	200	189
Penalty	23	30
3rd Down: Made/Att	74/217	62/186
3rd Down Pct.	34.1	33.3
4th Down: Made/Att	12/27	9/12
4th Down Pct.	44.4	75.0
Possession Avg.	31:40	28:20
Total Net Yards	5487	5724
Avg. Per Game	342.9	357.8
Total Plays	1053	977
Avg. Per Play	5.2	5.9
Net Yards Rushing	1871	1917
Avg. Per Game	116.9	119.8
Total Rushes	420	421
Avg. Per Play	4.5	4.6
Net Yards Passing	3616	3807
Avg. Per Game	226.0	237.9
Sacked/Yards Lost	44/317	32/220
Gross Yards	3933	4027
Att./Comp.	589/356	524/333
Completion Pct.	60.4	63.5
Had Intercepted	19	18
Punts/Average	79/42.9	74/43.6
Net Punting Avg.	79/38.2	74/38.8
Penalties/Yards	110/923	95/774
Fumbles/Ball Lost	33/12	22/12
Touchdowns	41	52
Rushing	12	18
Passing	27	29
Returns	2	5

BY PERIODS		1	2		3	4 01		PTS
Titans		106	111	4	9 7	8 (	)	344
Opponents		76	117	9	9 14	5 2	2	439
SCORING	TD	RU	PA	RT	PAT	FG	S	TP
Anderson	0	0	0	0	37/37	17/22	0	88
Bennett	11	0	11	0			0	66
Mason	7	0	7	0			0	42
Brown	6	6	0	0			0	36
A. Smith	4	4	0	0			0	24
Kinney	3	0	3	0			0	18
Fleming	2	0	2	0			0	12
Meier	2	0	2	0			0	12
McNair	1	1	0	0			0	8
Berlin	1	0	1	0			0	6
Bulluck	1	0	0	1			0	6
Thompson	1	0	0	1			0	6
Troupe	1	0	1	0			0	6
Volek	1	1	0	0			0	6
Elling TM	0	0	0	0	2/2	1/2	0	5
Hentrich	0	0	0	0	0/0	1/3	0	3
Titans	41	12	27	2	39/39	19/27	0	344
Opponents	52	18	29	5	50/50	23/28	3	439

RUSHING	No	Yds	Avg	Lg	TD
Brown	220	1067	4.9	52	6
A. Smith	137	509	3.7	43	4
McNair	23	128	5.6	23	1
Holcombe	17	62	3.6	20	0
Volek	11	50	4.5	14	1
Fleming	7	40	5.7	13	0
Bennett	1	12	12.0	12	0
Hentrich	1	8	8.0	8	0

2-point conversions:	McNair,	Titans 1-	2, Oppo	nents 1-2	2
RUSHING	No	Yds	Avg	Lg	TD
Brown	220	1067	4.9	52	6
A. Smith	137	509	3.7	43	4
McNair	23	128	5.6	23	1
Holcombe	17	62	3.6	20	0
Volek	11	50	4.5	14	1
Fleming	7	40	5.7	13	0
Bennett	1	12	12.0	12	0
Hentrich	1	8	8.0	8	0

Johnson Mason			2 1	-2 -3	-1.0 -3.0	-1 -3	0
Titans			420	1871	4.5	52	12
Opponents			421	1917	4.6	55	18
RECEIVING			No	Yds	Avg	Lg	TD
Mason			96	1168	12.2	37t	7
Bennett			80	1247	15.6	48t	11
Troupe			33	329	10.0	33	1
Kinney			25	193	7.7	21	3
Meier			25	127	5.1	29	2
A. Smith			22	169	7.7	31	0
Berlin			20	278	13.9	31	1
Brown			20	147	7.4	21	0
Fleming			19	164	8.6	37	2
Holcombe			11	60	5.5	9	0
McAddley			2	38	19.0	36	0
Calico			2	13	6.5	9	0
Volek			1	0	0.0	0	0
Titans			356	3933	11.0	48t	27
Opponents			333	4027	12.1	62	29
INTEROFFIC	2010		NI-	V-I-		1.0	TD
INTERCEPTION	ONS		No	Yds	Avg	Lg	TD
Dyson			6	135	22.5	44	0
Thompson			4	77	19.3	37t	1
Bulluck			2	25	12.5	25	0
Woolfolk			1	25	25.0	25	0
Tank Williams			1	13	13.0	13	0
McGarrahan			1	11	11.0	11	0
Rolle			1	0	0.0	0	0
Waddell			1	0	0.0	0	0
Gardner			1	-1 285	-1.0	-1 44	0 1
Titans							
			18		15.8		
Opponents			19	306	16.1	51t	2
Opponents	No	Vde	19	306	16.1	51t	2
Opponents  PUNTING	No 73	Yds 3117	19 Avg	306 Net	16.1 TB	51t In	2 Lg B
Opponents  PUNTING Hentrich	73	3117	19 Avg 42.7	306 Net	16.1 TB 8	51t	2 Lg B 64 0
Opponents  PUNTING Hentrich Elling TM	73 6	3117 272	19 Avg 42.7 45.3	306 Net 38.0 40.2	16.1 TB 8 1	51t In 20 1	<b>Lg B</b> 64 0 58 0
Opponents  PUNTING Hentrich Elling TM Titans	73 6 <b>79</b>	3117 272 <b>3389</b>	42.7 45.3 42.9	306 Net 38.0 40.2 38.2	16.1 TB 8 1	51t In 20 1 21	2 Lg B 64 0 58 0 64 0
Opponents  PUNTING Hentrich Elling TM	73 6	3117 272	19 Avg 42.7 45.3	306 Net 38.0 40.2 38.2	16.1 TB 8 1	51t In 20 1	<b>Lg B</b> 64 0 58 0
PUNTING Hentrich Elling TM Titans Opponents	73 6 <b>79</b> <b>74</b>	3117 272 3389 3223	42.7 45.3 42.9	306 Net 38.0 40.2 38.2	16.1 TB 8 1 9 9	51t In 20 1 21 24	2 Lg B 64 0 58 0 64 0
Opponents  PUNTING Hentrich Elling TM Titans	73 6 <b>79</b> <b>74</b>	3117 272 <b>3389</b>	42.7 45.3 42.9 43.6	306 Net 38.0 3 40.2 38.2 38.8	16.1 TB 8 1	51t In 20 1 21	2 Lg B 64 0 58 0 64 0 66 0
PUNTING Hentrich Elling TM Titans Opponents PUNT RETUR	73 6 <b>79</b> <b>74</b>	3117 272 3389 3223 No	42.7 45.3 42.9 43.6	306 Net 38.0 340.2 38.2 38.8 Yds	16.1 TB 8 1 9 9 Avg	51t In 20 1 21 24 Lg	2 Lg B 64 0 58 0 64 0 66 0
PUNTING Hentrich Elling TM Titans Opponents PUNT RETUR	73 6 <b>79</b> <b>74</b>	3117 272 3389 3223 No 24	42.7 45.3 42.9 43.6 FC	306 Net 38.0 40.2 38.2 38.8 Yds 93	16.1 TB 8 1 9 9 9 Avg 3.9 6.0	51t In 20 1 21 24 Lg 13	2 Lg B 64 0 58 0 64 0 66 0
PUNTING Hentrich Elling TM Titans Opponents PUNT RETUR Mason Waddell	73 6 <b>79</b> <b>74</b>	3117 272 3389 3223 No 24 9	42.7 45.3 42.9 43.6 FC 12 3	306 Net 38.0 3 40.2 38.2 38.8 Yds 93 54	16.1 TB 8 1 9 9 Avg 3.9	51t In 20 1 21 24 Lg 13 18	2 Lg B 64 0 58 0 64 0 66 0 TD 0 0
Opponents  PUNTING Hentrich Elling TM Titans Opponents  PUNT RETUR Mason Waddell Berlin	73 6 <b>79</b> <b>74</b>	3117 272 3389 3223 No 24 9 7	42.7 45.3 42.9 43.6 FC 12 3 1	306 Net 7 38.0 3 40.2 3 38.2 5 38.8 Yds 93 54 26	16.1 TB 8 1 9 9 Avg 3.9 6.0 3.7	51t  In  20 1 21 24  Lg 13 18 13	2 Lg B 64 0 58 0 64 0 66 0 TD 0 0
Opponents  PUNTING  Hentrich Elling TM  Titans Opponents  PUNT RETUR  Mason Waddell Berlin  Titans Opponents	73 6 79 74	3117 272 3389 3223 No 24 9 7 40 31	19 42.7 45.3 42.9 43.6 FC 12 3 1 16 26	306 38.0 38.0 38.2 38.2 38.8 93 54 26 173 195	16.1 TB 8 1 9 9 Avg 3.9 6.0 3.7 4.3	51t  In  20 1 21 24  Lg 13 18 13 20 75t	2 Lg B 64 0 58 0 64 0 66 0 TD 0 0 1
Opponents  PUNTING Hentrich Elling TM Titans Opponents  PUNT RETUR Mason Waddell Berlin Titans	73 6 79 74	3117 272 3389 3223 No 24 9 7 40 31	19 42.7 45.3 42.9 43.6 FC 12 3 1 16 26 No	306 38.0 38.0 38.2 38.2 38.8 93 54 26 173 195 Yds	16.1 TB 8 1 9 9 Avg 3.9 6.0 3.7 4.3 6.3 Avg	51t  In  20 1 21 24  Lg 13 18 13 20 75t Lg	2 Lg B 64 0 58 0 64 0 66 0 TD 0 0 0
Opponents  PUNTING Hentrich Elling TM Titans Opponents  PUNT RETUF Mason Waddell Berlin Titans Opponents  KICKOFF RE McAddley	73 6 79 74	3117 272 3389 3223 No 24 9 7 40 31	19 42.7 45.3 42.9 43.6 FC 12 3 1 16 26 No 38	306 38.0 38.0 3 40.2 38.2 38.8 Yds 93 54 26 173 195 Yds 849	16.1 TB 8 1 9 9 Avg 3.9 6.0 3.7 4.3 6.3 Avg 22.3	51t  In  20  1  21  24  Lg  13  18  13  20  75t  Lg  45	2 Lg B 64 0 58 0 64 0 66 0 TD 0 0 0 1 TD
Opponents  PUNTING Hentrich Elling TM Titans Opponents  PUNT RETUR Mason Waddell Berlin Titans Opponents  KICKOFF RE MCAdGley Fleming	73 6 79 74	3117 272 3389 3223 No 24 9 7 40 31	19 42.7 45.3 42.9 43.6 FC 12 3 1 16 26 No 38 18	306 38.0 38.0 38.2 38.2 38.8 Yds 93 54 26 173 195 Yds 849 316	16.1  TB  8  1  9  Avg  3.9  6.0  3.7  4.3  6.3  Avg  22.3  17.6	51t  In 20 1 21 24  Lg 13 18 13 20 75t  Lg 45 30	2 Lg B 64 0 58 0 64 0 66 0 TD 0 0 1 TD 0 0
Opponents  PUNTING Hentrich Elling TM Titans Opponents  PUNT RETUR Mason Waddell Berlin Titans Opponents  KICKOFF RE McAddley Fleming Waddell	73 6 79 74	3117 272 3389 3223 No 24 9 7 40 31	19 42.7 45.3 42.9 43.6 FC 12 3 1 16 26 No 38 18 17	306  Net 38.0 38.0 38.2 38.8  Yds 93 54 26 173 195  Yds 849 316 342	16.1 TB 8 1 9 9 6.0 3.7 4.3 6.3  Avg 22.3 17.6 20.1	51t  In  20 1 21 24  Lg 13 18 13 20 75t  Lg 45 30 33	2 Lg B 64 0 58 0 64 0 66 0 TD 0 0 0 1 TD 0 0
PUNTING Hentrich Elling TM Titans Opponents  PUNT RETUF Mason Waddell Berlin Titans Opponents  KICKOFF RE McAddley Fleming Waddell Holcombe	73 6 79 74	3117 272 3389 3223 No 24 9 7 40 31	19 42.7 45.3 42.9 43.6 FC 12 3 1 16 26 No 38 18 17 3	306  Net 7 38.0 3 40.2 38.2 38.8  Yds 93 54 26 173 195  Yds 849 316 342 26	16.1 TB 8 1 9 9 Avg 3.9 6.0 3.7 4.3 6.3 Avg 22.3 17.6 20.1 8.7	51t  In 20 1 21 24  Lg 13 18 13 20 75t  Lg 45 30 33 14	2 Lg B 64 0 58 0 64 0 66 0 TD 0 0 1 TD 0 0 0 0
PUNTING Hentrich Elling TM Titans Opponents PUNT RETUF Mason Waddell Berlin Titans Opponents  KICKOFF RE McAddley Fleming Waddell Holcombe Bennett	73 6 79 74	3117 272 3389 3223 No 24 9 7 40 31	19 42.7 45.3 42.9 43.6 FC 12 3 1 16 26 No 38 18 17 3 1	306 Net 7 38.0 3 40.2 3 38.8 93 54 26 173 195 Yds 849 316 342 26 -8	16.1 TB 8 1 9 9 3.9 6.0 3.7 4.3 6.3 17.6 20.1 8.7 -8.0	51t  In 20 1 21 24  Lg 13 18 13 20 75t  Lg 45 30 33 14 -8	2 Lg B 64 0 58 0 64 0 66 0 TD 0 0 1 TD 0 0 0 0 0 0 0
PUNTING Hentrich Elling TM Titans Opponents  PUNT RETUR Mason Waddell Berlin Titans Opponents  KICKOFF RE McAddley Fleming Waddell Holcombe Bennett Kinney	73 6 79 74	3117 272 3389 3223 No 24 9 7 40 31	19 Avg 42.9 43.6 FC 12 3 1 16 26 No 38 18 17 3 1	306 Net 38.0 3 40.2 38.2 38.8 93 54 26 173 195 Yds 849 316 342 26 -8 21	16.1 TB 8 1 9 9 6.0 3.7 4.3 6.3 17.6 20.1 8.7 -8.0 21.0	51t  In 20 1 21 24  Lg 13 18 13 20 75t  Lg 45 30 33 14 -8 21	2 Lg B 64 0 58 0 64 0 66 0 TD 0 0 1 TD 0 0 0 0 0 0 0 0 0 0 0 0 0
PUNTING Hentrich Elling TM Titans Opponents  PUNT RETUR Mason Waddell Berlin Titans Opponents  KICKOFF RE McAddley Fleming Waddell Holcombe Bennett Kinney Schobel	73 6 79 74	3117 272 3389 3223 No 24 9 7 40 31	19  Avg 42.7 45.3 42.9 43.6  FC 12 3 1 16 26  No 38 17 3 1 1 1 1	306  Net 38.0 3 40.2 38.2 38.8  Yds 93 54 26 173 195  Yds 849 316 -8 226 -8 21 12	16.1 TB 8 1 9 9 6.0 3.9 6.0 3.7 4.3 6.3 Avg 22.3 17.6 20.1 8.7 -8.0 21.0 12.0	51t  In 20 1 21 24  Lg 13 18 13 20 75t  Lg 45 30 33 14 -8 21 12	2 Lg B 64 0 58 0 64 0 0 0 0 1 TD 0 0 0 1
Opponents  PUNTING Hentrich Elling TM Titans Opponents  PUNT RETUF Mason Waddell Berlin Titans Opponents  KICKOFF RE McAddley Fleming Waddell Holcombe Bennett Kinney Schobel Titans	73 6 79 74	3117 272 3389 3223 No 24 9 7 40 31	19 Avg 42.7 45.3 42.9 43.6 12 3 1 16 26 No No 17 3 1 1 1 1 1 1 1 1 1 1 1 1 1	306 Net 38.0 3 40.2 38.2 38.8 93 54 26 173 195 Yds 849 316 342 26 -8 21 12 1558	16.1 TB 8 1 9 9 3.9 6.0 3.7 4.3 6.3 17.6 20.1 8.7 -8.0 21.0 12.0 19.7	51t  In  20 1 21 24  Lg 13 18 13 20 75t  Lg 45 30 33 14 -8 21 21 45	2 Lg B 64 0 58 0 64 0 66 0 0 0 0 1 TD 0 0 0 0 0 0 0 0 0 0 0 0 0
PUNTING Hentrich Elling TM Titans Opponents  PUNT RETUR Mason Waddell Berlin Titans Opponents  KICKOFF RE McAddley Fleming Waddell Holcombe Bennett Kinney Schobel	73 6 79 74	3117 272 3389 3223 No 24 9 7 40 31	19  Avg 42.7 45.3 42.9 43.6  FC 12 3 1 16 26  No 38 17 3 1 1 1 1	306  Net 38.0 3 40.2 38.2 38.8  Yds 93 54 26 173 195  Yds 849 316 -8 226 -8 21 12	16.1 TB 8 1 9 9 6.0 3.9 6.0 3.7 4.3 6.3 Avg 22.3 17.6 20.1 8.7 -8.0 21.0 12.0	51t  In 20 1 21 24  Lg 13 18 13 20 75t  Lg 45 30 33 14 -8 21 12	2 Lg B 64 0 58 0 64 0 0 0 0 1 TD 0 0 0 1
PUNTING Hentrich Elling TM Titans Opponents  PUNT RETUR Mason Waddell Berlin Titans Opponents  KICKOFF RE McAddley Fleming Waddell Holcombe Bennett Kinney Schobel Titans Opponents	73 6 79 74 RNS	3117 272 3389 3223 No 24 9 7 40 31 NS	Avg 42.7 45.3 42.9 43.6 12 3 1 16 26 No 38 17 3 1 1 79 69	306  Net 38.0 38.0 40.2 38.2 38.8 93 54 26 342 26 -8 21 12 1558 1389	16.1 TB 8 1 9 9 9 Avg 3.9 9 6.0 3.7 4.3 6.3 17.6 20.1 8.7 -8.0 12.0 12.0 19.7 20.1	51t In 20 1 21 24 Lg 13 30 75t Lg 45 35	2 Lg B 64 0 58 0 64 0 0 0 0 1 TD 0 0 0 0 0 0 0 0 0 0 0 0 0
Opponents  PUNTING Hentrich Elling TM Titans Opponents  PUNT RETUF Mason Waddell Berlin Titans Opponents  KICKOFF RE McAddley Fleming Waddell Holcombe Bennett Kinney Schobel Titans Opponents  FIELD GOAL	73 6 79 74 RNS	3117 272 3389 3223 No 24 9 7 40 31 NS	Avg 42.7 45.3 42.9 43.6 12 3 1 16 26 No 38 18 11 17 3 1 1 1 1 1 7 9 6 9	306    Net   38.0   40.2   38.2   38.8   40.2   38.8   38.8   54   26   342   26   -8   21   12   1558   1389   20-29	16.1 TB 8 1 9 9 6.0 3.7 4.3 6.3 17.6 20.1 8.7 -8.0 21.0 19.7 20.1 30.9 30.9 30.9 30.9 40.0 30.9 40.0 30.9 40.0 30.9 40.0 4	51t in 20 1 21 224 Lg 13 18 13 20 0 75t Lg 45 35 35 40-49	2 Lg B 64 0 58 0 64 0 66 0 0 0 0 1 TD 0 0 0 0 0 0 0 0 0 0 0 0 0
PUNTING Hentrich Elling TM Titans Opponents PUNT RETUF Mason Waddell Berlin Titans Opponents  KICKOFF RE McAddley Fleming Waddell Holcombe Bennett Kinney Schobel Titans Opponents	73 6 79 74 RNS	3117 272 3389 3223 No 24 9 7 40 31 NS	19 Avg 42.7 45.3 42.9 43.6 12 3 1 16 26 No 38 18 17 3 1 1 1 79 69 1-19 0/0	306  Net 38.0 40.2 38.2 38.8 93 54 26 173 195 Yds 342 26 849 316 342 21 1558 1389	16.1  TB  8 1 9 9  Avg 3.9 6.0 3.7 4.3 6.3  4.3 4.2 22.3 17.6 20.1 8.7 20.1 12.0 112.0 119.7 20.1	51t in 20 1 21 224 Lg 13 13 18 13 20 75t 45 30 33 31 14 8 8 21 12 5 35 40-49 9/12	2 Lg B 64 0 58 0 64 0 66 0 0 0 0 1 1 0 0 0 0 0 0 0 0 0 0 0 0 0
PUNTING Hentrich Elling TM Titans Opponents  PUNT RETUR Mason Waddell Berlin Titans Opponents  KICKOFF RE McAddley Fleming Waddell Holcombe Bennett Kinney Schobel Titans Opponents  FIELD GOAL Anderson Hentrich	73 6 79 74 RNS	3117 272 3389 3223 No 24 9 7 40 31 NS	19	306   Net	16.1  TB  8 1 9 9 6.0 3.9 6.0 3.7 6.3  Avg 22.3 17.6 6.3  Avg 22.1 8.7 -8.0 12.0 12.0 19.7 20.1 30-39 4/4	51t In 20 1 21 224 24 18 18 13 30 75t Lg 45 30 33 31 14 -8 12 24 45 45 40-49 9/12 0/0 0/0	2
Opponents  PUNTING Hentrich Elling TM Titans Opponents  PUNT RETUF Mason Waddell Berlin Titans Opponents  KICKOFF RE McAddley Fleming Waddell Holcombe Bennett Kinney Schobel Titans Opponents  FIELD GOAL Anderson Hentrich Elling TM	73 6 79 74 RNS	3117 272 3389 3223 No 24 9 7 40 31 NS	19 Avg 42.7 45.3 42.9 43.6 FC 3 1 16 26 No 38 18 17 3 1 1 79 69 0/0 0/0 0/0 0/0 0/0 0/0 0/0 0/0 0/0	306    Net   38.0   40.2   38.2   38.8   40.2   38.2   38.8   54   26   342   26   -8   21   1558   1389   4/5   0/0   1/1   1	16.1  TB  8 1 9 9 6.0 3.7 4.3 6.3  Avg 22.3 17.6 20.1 19.7 20.1 30-39 4/4 0/0 0/1	51t in 20 1 21 224 Lg 13 18 13 20 75t 45 30 33 14 -8 21 12 45 35 40-49 9/12 0/0 0/0 0/0 0/0 0/0 0/0 0/0 12 15 15 15 15 15 15 15 15 15 15 15 15 15	2 Lg B 64 0 58 0 64 0 66 0 0 0 0 1 TD 0 0 0 0 0 0 0 0 0 0 0 0 0 0 0 0 0 0
PUNTING Hentrich Elling TM Titans Opponents  PUNT RETUR Mason Waddell Berlin Titans Opponents  KICKOFF RE McAddley Fleming Waddell Holcombe Bennett Kinney Schobel Titans Opponents  FIELD GOAL Anderson Hentrich	73 6 79 74 RNS	3117 272 3389 3223 No 24 9 7 40 31 NS	19 Avg 42.7 45.3 42.9 43.6 12 3 1 16 26 No 38 18 17 79 69 0/0 0/0 0/0 0/0 0/0 0/0 0/0 0/0 0/0 0/	306   Net	16.1  TB  8 1 9 9 6.0 3.9 6.0 3.7 6.3  Avg 22.3 17.6 6.3  Avg 22.1 8.7 -8.0 12.0 12.0 19.7 20.1 30-39 4/4	51t In 20 1 21 224 24 18 18 13 30 75t Lg 45 30 33 31 14 -8 12 24 45 45 40-49 9/12 0/0 0/0	2

Anderson: () (39G) (26G, 40G) (24G) (36G, 38G, 42B) (40G) (40G) (23G, 45G) (33G) (41G) () (45G, 43B) (50N, 27G) (41N) (44G, 43G) (40G, 27B)

(44G, 43G) (40G, 27B)

Hentrich: () () () () () () () () (58N, 52B) () () () () () (50G) ()

Team: (33N, 22G) (39G) (26G, 40G) (24G) (36G, 38G, 42B) (40G) (40G) (23G, 45G) (58N, 33G, 52B) (41G) () (45G, 43B) (50N, 27G) (41N) (44G, 43G, 50G) (40G, 27B)

Opponents: (46N) (28G) () (31G) (39G, 53G) (21G, 50G) (29G, 29G) (28G, 50G) (39N, 29G) (35G, 48G, 44N) (29G, 41B) (47G, 20G, 37G) ( ) (42G) (22G, 34N, 22G, 30G) (26G, 26G)

Carter 6.0, Bulluck 5.0, Long 5.0, Starks 4.5, LaBoy 3.5, Hall 2.5, Odom 2.0, Haynesworth 1.0, Williams 1.0, Schulters 1.0, McGarrahan 0.5 Titans 32.0, Opponents 44.0

# TACKLES (Solo-Assists-Total) Bulluck 108-63-171, Kassell 83-45-128, Carter 40-42-82, Hall

42-30-72, Thompson 56-7-63, Haynesworth 39-23-62, Starks 28-25-53, Williams 42-10-52, Long 31-17-48, Odom 21-22-43, Dyson 34-6-40, Woolfolk 35-5-40, LaBoy 18-16-34, Nickey 28-6-34, Waddell 29-2-31, McGarrahan 26-3-29, Rolle 24-2-26, Ena

PASSING	Att	Cmp	Pct	Yards	Yds/Att	TD	Int	Lg	Sk/Yds	Rating
Volek	357	218	61.1	2486	6.96	18	10	48t	30/216	87.1
McNair	215	129	60.0	1343	6.25	8	9	37t	13/95	73.1
Johnson	12	6	50.0	68	5.67	0	0	33	1/6	67.4
Hentrich	4	2	50.0	10	2.50	0	0	6	0/0	56.3
Bennett	1	1	100.0	26	26.00	1	0	26t	0/0	158.3
Titans	589	356	60.4	3933	6.68	27	19	48t	44/317	82.1
Opponents	524	333	63.5	4027	7.69	29	18	62	32/220	91.2

15-10-25, Boiman 7-17-24, Clauss 9-8-17, Schobel 10-5-15, Calmus 11-4-15, Schulters 12-0-12, Gardner 9-1-10, Thomas 5-2-7, Reynolds 4-1-5, Beckham 5-0-5, Amato 3-1-4 Team Totals: 774-373-1,147

## **USUAL STARTING LINEUP**

OI I LINE	<b>/</b> _
WR	Derrick Mason (85)
LT	Brad Hopkins (72)
LG	Jacob Bell (60)
С	Justin Hartwig (77)
RG	Benji Olson (75)
RT	Fred Miller (71)
TE	Erron Kinney (88)
WR	Drew Bennett (83)

Robert Holcombe (35) Steve McNair (9)/Billy Volek (7) FB QB Chris Brown (29)

#### **DEFENSE**

LE	Antwan Odom (98)
LT	Kevin Carter (93)
RT	Albert Haynesworth (92)
RE	Carlos Hall (97)
LLB	Rocky Boiman (50)
MLB	Brad Kassell (55)
RLB	Keith Bulluck (53)
LCB	Andre Dyson (22)
RCB	Samari Rolle (21)
SS	Tank Williams (25)
FS	Lamont Thompson (28)

### **SPECIALISTS**

Gary Anderson (1) Craig Hentrich (15)

Pro Bowl

GM: Floyd Reese; Head Coach: Jeff Fisher Asst. Coaches: Mike Heimerdinger (off. coord.), Jim Schwartz (def. coord.), George Henshaw (asst. head coach/off.), Dave McGinnis (LB), Chuck Cecil (S/Nickel), Ned James (off. asst.), Craig Johnson (QB), Alan Lowry (ST), Mike Munchak (OL), Sherman Smith (RB), Steve Walters (WR), Jim Washburn (DL), Steve Watterson (strength & rehab.), Everett Withers (DB)

AMERICAN FOOT AFC EAST	W	L	Т	PCT.
New England	14	2	0	.875
* N.Y. Jets	10	6	0	.625
Buffalo	9	7	0	.562
Miami	4	12	0	.250
AFC NORTH	W	L	Т	Pct.
Pittsburgh	15	1	0	.938
Baltimore	9	7	0	.562
Cincinnati	8	8	0	.500
Cleveland	4	12	0	.250
AFC SOUTH	W	L	Т	PCT.
Indianapolis	12	4	0	.750
Jacksonville	9	7	0	.562
Houston	7	9	0	.438
Tennessee	5	11	0	.312
AFC WEST	W	L	Т	PCT.
San Diego	13	3	0	.812
* Denver	10	6	0	.625
Kansas City	7	9	0	.438
Oakland	5	11	0	
Oakiafiū	5	11	U	.312
NATIONAL FOOT	BALL C	ONFERE	NCE ST	ANDING
NATIONAL FOOT	BALL C	ONFERE L	NCE ST	ANDING
NATIONAL FOOT NFC EAST Philadelphia	**************************************	ONFERE L 3	NCE ST T	ANDING PCT.
NATIONAL FOOT NFC EAST Philadelphia N.Y. Giants	**************************************	ONFERE L 3 10	NCE ST T 0 0	ANDING PCT. .812 .375
NATIONAL FOOT NFC EAST Philadelphia N.Y. Giants Dallas	**************************************	ONFERE L 3 10 10	NCE ST T 0 0 0	ANDING PCT. .812 .375 .375
NATIONAL FOOT NFC EAST Philadelphia N.Y. Giants Dallas Washington	**************************************	ONFERE L 3 10 10 10	NCE ST T 0 0 0	PCT. .812 .375 .375 .375
NATIONAL FOOT NFC EAST Philadelphia N.Y. Giants Dallas Washington NFC NORTH	**************************************	ONFERE L 3 10 10 10 10 L	NCE ST T 0 0 0 0 0	PCT. .812 .375 .375 .375 Pct.
NATIONAL FOOT NFC EAST Philadelphia N.Y. Giants Dallas Washington NFC NORTH Green Bay	**************************************	ONFERE L 3 10 10 10 L 6	NCE ST T 0 0 0 0 T	.812 .375 .375 .375 .375 <b>Pct.</b>
NATIONAL FOOT NFC EAST Philadelphia N.Y. Giants Dallas Washington NFC NORTH Green Bay Minnesota	**************************************	ONFERE L 3 10 10 10 L 6 8	NCE ST T 0 0 0 0 T 0	.812 .375 .375 .375 <b>Pct.</b> .625
NATIONAL FOOT NFC EAST Philadelphia N.Y. Giants Dallas Washington NFC NORTH Green Bay Minnesota Detroit	**BALL C**  **W** 13	ONFERE L 3 10 10 10 L 6 8 10	NCE ST T 0 0 0 0 T 0	ANDING PCT. .812 .375 .375 .375 Pct. .625 .500
NATIONAL FOOT NFC EAST Philadelphia N.Y. Giants Dallas Washington NFC NORTH Green Bay Minnesota Detroit Chicago	**BALL C**  **W** **13** 6** 6** 6** **W** **10** 8** 6** 5**	ONFERE L 3 10 10 10 L 6 8 10 11	NCE ST T 0 0 0 0 T 0 0	ANDING PCT. .812 .375 .375 .375 Pct. .625 .500 .375
NATIONAL FOOT NFC EAST Philadelphia N.Y. Giants Dallas Washington NFC NORTH Green Bay Minnesota Detroit Chicago NFC SOUTH	**BALL C**  **W** 13	ONFERE L 3 10 10 10 10 L 6 8 10 11 L	NCE ST T 0 0 0 0 T 0 0 0 0 T	ANDING PCT812 .375 .375 .375 Pct625 .500 .375 .312
NATIONAL FOOT NFC EAST Philadelphia N.Y. Giants Dallas Washington NFC NORTH Green Bay * Minnesota Detroit Chicago NFC SOUTH Atlanta	**************************************	ONFERE L 3 10 10 10 L 6 8 10 11 L 5	NCE ST T 0 0 0 0 T 0 0 0 0 T 0	ANDING PCT812 .375 .375 .375 Pct625 .500 .375 .312 PCT.
NATIONAL FOOT NFC EAST Philadelphia N.Y. Giants Dallas Washington NFC NORTH Green Bay Minnesota Detroit Chicago NFC SOUTH Atlanta New Orleans	**BALL C**  **W** **13** 6	ONFERE L 3 10 10 10 L 6 8 10 11 L 5 8	NCE ST T 0 0 0 0 T 0 0 0 0 T 0	ANDING PCT812 .375 .375 .375 Pct625 .500 .375 .312 PCT688
NATIONAL FOOT NFC EAST Philadelphia N.Y. Giants Dallas Washington NFC NORTH Green Bay Minnesota Detroit Chicago NFC SOUTH Atlanta New Orleans Carolina	13 6 6 6 W 10 8 6 5 W 11 8 7	ONFERE L 3 10 10 10 L 6 8 10 11 L 5 8 9	NCE ST T 0 0 0 T 0 0 0 T 0 0 0 T 0 0 0 0 0 0	ANDING PCT812 .375 .375 .375 Pct625 .500 .375 .312 PCT688 .500 .438
NATIONAL FOOT NFC EAST Philadelphia N.Y. Giants Dallas Washington NFC NORTH Green Bay * Minnesota Detroit Chicago NFC SOUTH Atlanta New Orleans Carolina Tampa Bay	13 6 6 6 W 10 8 6 5 W 11 8 7 5	ONFERE L 3 10 10 10 L 6 8 10 11 L 5 8 9 11	NCE ST T 0 0 0 0 T 0 0 0 0 0 0 0 0 0 0 0 0 0	ANDING PCT812 .375 .375 .375 Pct625 .500 .375 .312 PCT688 .500 .438
NATIONAL FOOT NFC EAST Philadelphia N.Y. Giants Dallas Washington NFC NORTH Green Bay * Minnesota Detroit Chicago NFC SOUTH Atlanta New Orleans Carolina Tampa Bay NFC WEST	**TBALL C	ONFERE L 3 10 10 10 10 L 6 8 10 11 L 5 8 9 11 L	NCE ST T 0 0 0 T 0 0 T 0 0 T 0 0 T 0 T 0 T 0	ANDING PCT812 .375 .375 Pct625 .500 .375 .312 PCT688 .500 .438 .312 PCT.
NATIONAL FOOT NFC EAST Philadelphia N.Y. Giants Dallas Washington NFC NORTH Green Bay Minnesota Detroit Chicago NFC SOUTH Atlanta New Orleans Carolina Tampa Bay NFC WEST Seattle	13 6 6 6 W 10 8 6 5 W 11 8 7 5 W 9	ONFERE L 3 10 10 10 10 L 6 8 10 11 L 5 8 9 11 L 7	NCE ST  T 0 0 0 T 0 0 T 0 0 T 0 0 T 0 0 T 0 0 T 0 0 T 0 0 0 T 0 0 0 T 0 0 0 T 0 0 0 0 T 0 0 0 0 T 0 0 0 0 T 0 0 0 0 0 T 0 0 0 0 T 0 0 0 0 0 T 0 0 0 0 0 T 0	ANDING PCT812 .375 .375 Pct625 .500 .375 .312 PCT688 .500 .438 .312 PCT562
NATIONAL FOOT NFC EAST Philadelphia N.Y. Giants Dallas Washington NFC NORTH Green Bay Minnesota Detroit Chicago NFC SOUTH Atlanta New Orleans Carolina Tampa Bay NFC WEST Seattle St. Louis	TBALL C W 13 6 6 6 W 10 8 6 5 W 11 8 7 5 W 9 8	ONFERE L 3 10 10 10 L 6 8 10 11 L 5 8 9 11 L 7	NCE ST T 0 0 0 0 T 0 0 0 T 0 0 0 T 0 0 T 0 0 0 T 0 0 0 0 T 0	ANDING PCT812 .375 .375 .375 Pct625 .500 .375 .312 PCT688 .500 .438 .312 PCT562 .5500
NATIONAL FOOT NFC EAST Philadelphia N.Y. Giants Dallas Washington NFC NORTH Green Bay Minnesota Detroit Chicago NFC SOUTH Atlanta New Orleans Carolina Tampa Bay NFC WEST Seattle	13 6 6 6 W 10 8 6 5 W 11 8 7 5 W 9	ONFERE L 3 10 10 10 10 L 6 8 10 11 L 5 8 9 11 L 7	NCE ST  T 0 0 0 T 0 0 T 0 0 T 0 0 T 0 0 T 0 0 T 0 0 T 0 0 0 T 0 0 0 T 0 0 0 T 0 0 0 0 T 0 0 0 0 T 0 0 0 0 T 0 0 0 0 0 T 0 0 0 0 T 0 0 0 0 0 T 0 0 0 0 0 T 0	ANDING PCT812 .375 .375 Pct625 .500 .375 .312 PCT688 .500 .438 .312 PCT562

# 2003 SEASON (12-4 REGULAR SEASON, 1-1 PLAYOFFS) • 2ND PLACE AFC SOUTH

DATE	OPPONENT	SCORE	W/L	ATT
Sep. 7	OAKLAND	25-20	W	68,809
Sep.14	at Indianapolis	7-33	L	59,999
Sep. 21	NEW ORLEANS	27-12	W	68,809
Sep. 28	at Pittsburgh	30-13	W	63,244
Oct. 5	at New England	30-38	L	68,436
Oct. 12	HOUSTON	38-17	W	68,809
Oct. 19	at Carolina	37-17	W	72,851
Oct. 26	at Jacksonville	30-17	W	55,918
Nov. 2	BYE			
Nov. 9	MIAMI	31-7	W	68.809
Nov. 16	JACKSONVILLE	10-3	W	68,809
Nov. 23	at Atlanta	38-31	W	70,891
Dec.1	at NY Jets	17-24	L	77,710
Dec. 7	INDIANAPOLIS	27-29	L	68,809
Dec. 14	BUFFALO	28-26	W	68,809
Dec. 21	at Houston	27-24	W	70,758
Dec. 28	TAMPA BAY	33-13	W	68,809
Jan. 3	at Baltimore	20-17	W	69,452
Jan. 10	at New England	14-17	L	68,436
* Overtime				

		TITANS	OPP
Total First Downs		310	275
Rushing		84	79
Passing		211	167
Penalty		15	29
3rd Down: Made/Att		86/211	51/184
3rd Down Pct.		40.8	27.7
4th Down: Made/Att		6/14	11/18
4th Down Pct.		42.9	61.1
Possession Avg.		32:52	27:08
Total Net Yards		5501	4901
Avg. Per Game		343.8	306.3
Total Plays		1013	926
Avg. Per Play		5.4	5.3
Net Yards Rushing		1623	1295
Avg. Per Game		101.4	80.9
Total Rushes		486	342
Avg. Per Play		3.3	3.8
Net Yards Passing		3878	3606
Avg. Per Game		242.4	225.4
Sacked/Yards Lost		25/153	38/223
Gross Yards		4031	3829
Att./Comp.		502/315	546/332
Completion Pct.		62.7	60.8
Had Intercepted		9	21
Punts/Average		71/43.9	78/42.2
Net Punting Avg.		71/37.8	78/35.9
Penalties/Yards		110/887	96/793
Fumbles/Ball Lost		24/12	21/13
Touchdowns		48	35
Rushing		11	10
Passing		30	20
Returns		7	5
BY DEDIONS 1	2	2 /	OT DTS

BY PERIODS Titans Opponents	,	1 103 52	120 75		3 22 13 25 12		)	PTS 435 324
SCORING	TD	RU	PA	RT	PAT	FG	S	TP
Anderson	0	0	0	0	42/42	27/31	0	123
Mason	8	0	8	0			0	48
McCareins	8	0	7	1			0	48
George	5	5	0	0			0	30
Calico	4	0	4	0			0	26
McNair	4	4	0	0			0	26
Bennett	4	0	4	0			0	24
Kinney	4	0	3	1			0	24
Holcombe	2	1	1	0			0	14
Hentrich	0	0	0	0	1/1	4/5	0	13
Dyson	2	0	0	2			0	12
Wycheck	2	0	2	0			0	12
Boiman	1	0	0	1			1	8
Berlin	1	0	1	0			0	6
Bulluck	1	0	0	1			0	6
Rolle	1	0	0	1			0	6
Volek	1	1	0	0			0	6
Nedney	0	0	0	0	0/1	1/1	0	3
Titans	48	11	30	7	43/44	32/37	1	435
Opponents	35	10	20	5	34/34	26/30	0	324

2-point conversions: Calico, McNair, Holcombe, Titans 3-4, Opponents 0-1

27 5

502

O'Donnell Hentrich

Bennett Titans

Opponents

RUSHING		No	Yds	Avg	Lg	TD
George		312	1031	3.3	27	5
Brown		56	221	3.9	28	0
Holcombe		63	201	3.2	21	1
McNair		38	138	3.6	23	4
McCareins		1	13	13.0	13	0
PASSING	Att	(	Cmp	Pct	Yards	Y
McNair	400		250	62.5	3215	
1/-1-1-	00		4.4	00.0	E 4 E	

18 2

315

332

66.7 40.0

100.0

62.7

60.8

,		, .			-, -
Mason	3	11	3.7	7	0
Calico	1	5	5.0	5	0
Volek	11	4	0.4	5	1
O'Donnell	1	-1	-1.0	-1	0
Titans	486	1623	3.3	28	11
Opponents	342	1295	3.8	42	10
RECEIVING	No	Yds	Avg	Lg	TD
Mason	95	1303	13.7	50t	8
McCareins	47	813	17.3	73	7
Kinney	41	381	9.3	28	3
Bennett	32	504	15.8	48	4
George	22	163	7.4	22	0
Holcombe	19	121	6.4	11	1
Calico	18	297	16.5	45	4
Wycheck	17	165	9.7	25	2
Meier	13	159	12.2	27	0
Brown	8	61	7.6	11	0
Berlin	1	50	50.0	50t	1
McGarrahan	1	10	10.0	10	0
McNair	1	4	4.0	4	0
Titans	315	4031	12.8	73	30
Opponents	332	3829	11.5	86t	20
INTERCEPTIONS	No	Yds	Avg	Lg	TD
Rolle	6	141	23.5	52	0
Dyson	4	62	15.5	51t	2
Boiman	2	70	35.0	60t	1
Calmus	2	26	13.0	15	0

INTERCEPTIONS	NO	ras	Avg	Lg	עו
Rolle	6	141	23.5	52	0
Dyson	4	62	15.5	51t	2
Boiman	2	70	35.0	60t	1
Calmus	2	26	13.0	15	0
Bulluck	2	9	4.5	9	0
Tank Williams	2	0	0.0	0	0
Woolfolk	1	4	4.0	4	0
Beckham	1	0	0.0	0	0
Kearse	1	0	0.0	0	0
Titans	21	312	14.9	60t	3
Opponents	9	264	29.3	95t	3

PUNTING	No	Yds	Avg	Net	TB	In	Lg	В
Hentrich	71	3117	43.9	37.8	8	26	58	0
Titans	71	3117	43.9	37.8	8	26	58	0
Opponents	78	3290	42.2	35.9	3	24	65	0

330

PUNT RETURNS No.

McCareins

Mason	8	5	99	12.4	21	0
Titans	37	22	429	11.6	58t	1
Opponents	30	13	276	9.2	59t	1
KICKOFF RETU	IDNIC	No	Yds	Ava	1	TD
	CNINC				Lg	
Schifino		35	703	20.1	39	0
McCareins		13	256	19.7	25	0
Mason		5	106	21.2	34	0
Jackson		3	77	25.7	31	0
Berlin		4	73	18.3	25	0
Holcombe		4	38	9.5	20	0
Kinney		3	37	12.3	17	0
Meier		1	9	9.0	9	0
Titans		68	1299	19.1	39	0
Onnonente		04	1521	100	74	

01 1		10.0	71	U	
1-19	20-29	30-39	40-49	50+	
0/0	5/5	12/12	10/14	0/0	
0/0	0/0	2/2	2/2	0/1	
0/0	0/0	0/0	0/0	1/1	
0/0	5/5	14/14	12/16	1/2	
0/0	11/11	6/9	8/9	1/1	
	0/0 0/0 0/0 0/0	1-19 20-29 0/0 5/5 0/0 0/0 0/0 0/0 0/0 5/5	1-19 20-29 30-39 0/0 5/5 12/12 0/0 0/0 2/2 0/0 0/0 0/0 0/0 5/5 14/14	1-19 20-29 30-39 40-49 0/0 5/5 12/12 10/14 0/0 0/0 2/2 2/2 0/0 0/0 0/0 0/0 0/0 5/5 14/14 12/16	

Anderson: () () (22G, 43G) () (43G, 46N, 33G, 37G, 41G) (33G) (40G, 32G, 34G) (43G, 43G, 33G) (35G) (33G, 48N) (44N, 22G) (35G) (40G, 40G) (29G, 39G, 41N) (41G, 26G) (37G, 33G, 43G, 23G)

Hentrich: (49G, 34G, 33G) () () () ( 48G) () () () () () (52N)()()()() Nedney: (50G)()()()()()()()()()()()()()()()()

Opponents: (47G, 47G) (29G, 41G, 23G, 48G) (31G) (26G, 23G, 30N) (34N, 39N, 48G) (29G) (53G) (49G) () (44N, 39G) (40G) (27G) (21G, 35G, 36G, 23G, 26G) (27G, 32G) (49G) (27G, 33G)

## SACKS

Kearse 9.5, Carter 5.5, Smith 4.5, Thomas 4.0, Bulluck 3.0, Hall 3.0, Haynesworth 2.5, Boiman 1.5, Calmus 1.0, Long 1.0, McGarrahan 1.0, Schulters 1.0, Tank Williams 0.5,

Titans 38.0, Opponents 25.0

TACKLES (Solo-Assists-Total)
Bulluck 110-61-171, Sirmon 76-65-141, Schulters 68-21-89, Tank Williams 58-23-81, Carter 49-30-79, Smith 36-37-73, Kearse 40-27-67, Hall 42-24-66, Dyson 54-10-64, Calmus 34-27-61, Boiman 26-29-55, Haynesworth 25-24-49, Kassell 23-18-41, Rolle 23-6-29, McGarrahan 20-7-27, Thomas 16-11-27,

Yards	Yds/Att	TD	Int	Lg	Sk/Yds	Rating
3215	8.04	24	7	73	19/108	100.4
545	7.90	4	1	50t	6/45	101.4
232	8.59	2	1	34t	0/0	102.7
25	5.00	0	0	15	0/0	56.3
14	14.00	0	0	14	0/0	118.8
4031	8.03	30	9	73	25/153	100.3
3829	7.01	20	21	86t	38/223	78.2

Atkins 11-9-20, Woolfolk 15-4-19, Beckham 16-1-17, Thompson 5-2-7, Echols 3-1-4, Long 2-0-2, Wells 1-0-1, Kramer 0-0-0, Nickey 0-0-0

Team Totals: 753-437-1.190

#### **USUAL STARTING LINEUP OFFENSE**

WR	Derrick Mason (85)
TE	Erron Kinney (88)
LT	Brad Hopkins (72)
LG	Zach Piller (69)
С	Justin Hartwig (77)
RG	Benji Olson (75)
RT	Fred Miller (71)
TE	Frank Wycheck (89)
WR	Drew Bennett (83)
WR	Justin McCareins (86)
QB	Steve McNair (9)
RB	Eddie George (27)

## DEFENSE

LE	Kevin Carter (93)
LT	Robaire Smith (98)
RT	Albert Haynesworth (92)
RE	Jevon Kearse (90)
LLB	Peter Sirmon (59)
MLB	Rocky Calmus (54)
RLB	Keith Bulluck (53)
LCB	Andre Dyson (22)
RCB	Samari Rolle (21)
SS	Tank Williams (25)
FS	Lance Schulters (31)

#### **SPECIALISTS**

TD

Gary Anderson (1) Craig Hentrich (15)

NFL Co-MVP: Steve McNair Pro Bowl All-Pro

**GM:** Floyd Reese; **Head Coach:** Jeff Fisher **Asst. Coaches:** Mike Heimerdinger (off. coord.), Jim Schwartz (def. coord.), George Henshaw (asst. head coach/ off.), Gunther Cunningham (asst. head coach defense/LB), Chuck Cecil (def. asst.), Ned James (off. asst.), Craig Johnson (QB), Alan Lowry (ST), Mike Munchak (OL), Sherman Smith (RB), Steve Walters (WR), Jim Washburn (DL), Steve Watterson (strength & rehab.), Everett Withers (DB)

AMERICAN FOOT AFC EAST	W W	L	T	PCT.
New England	14	2	Ö	.875
Miami	10	6	0	.625
Buffalo	6	10	0	.375
N.Y. Jets	6	10	0	.375
AFC NORTH	w	ĭ	Ť	Pct.
Baltimore	10	6	Ö	.625
Cincinnati	8	8	0	.500
Pittsburgh	6	10	0	.375
Cleveland	5	11	0	.312
AFC SOUTH	w	Ë	Ť	PCT.
Indianapolis	12	4	0	.750
* Tennessee	12	4	ŏ	.750
Jacksonville	5	11	0	.312
Houston	5	11	0	.312
AFC WEST	w	i i	Ť	PCT.
Kansas City	13	3	0	.812
* Denver	10	6	0	.625
Oakland	4	12	0	.250
San Diego	4	12	0	.250
NATIONAL FOOT	BALL C	ONFERE I	NCE ST	ANDING PCT.
Philadelphia	12	4	0	.750
* Dallas	10	6	0	.625
Washington	5	11	0	.312
N.Y. Giants	4	12	0	.250
NFC NORTH	w	ĺ	Ť	Pct.
Green Bay	10	6	0	.625
Minnesota	9	7	0	.562
Chicago	7	9	0	.438
Detroit	5	11	0	.312
NFC SOUTH	w	ï	Ť	PCT.
Carolina	11	5	0	.688
New Orleans	8	8	0	.500
Tampa Bay	7	9	0	.438
Atlanta	5	11	0	.312
NFC WEST	w	ï	Ť	PCT.
	12	4	0	.750
St Louis			0	.625
St. Louis * Seattle	10	6		
St. Louis  * Seattle San Francisco	10 7	6 9	0	.438

# 2002 SEASON (11-5 REGULAR SEASON, 1-1 PLAYOFFS) • 1ST PLACE AFC SOUTH

DATE	OPPONENT	SCORE	W/L	ATT
Sep. 8	PHILADELPHIA	27-24	W	68,804
Sep. 15	at Dallas	13-21	L	62,527
Sep. 22	CLEVELAND	28-31*	L	68,804
Sep. 29	at Oakland	25-52	L	58,719
Oct. 6	WASHINGTON	14-31	L	68,804
Oct. 13	JACKSONVILLE	23-14	W	68,804
Oct. 20	BYE			
Oct. 27	at Cincinnati	30-24	W	52,822
Nov. 3	at Indianapolis	23-15	W	56,752
Nov. 10	HOUSTON	17-10	W	68,804
Nov. 17	PITTSBURGH	31-23	W	68,804
Nov. 24	at Baltimore	12-13	L	69,365
Dec. 1	at N.Y. Giants	32-29*	W	78,640
Dec. 8	INDIANAPOLIS	27-17	W	68,804
Dec. 16	NEW ENGLAND	24-7	W	68,809
Dec. 22	at Jacksonville	28-10	W	51,033
Dec. 29	at Houston	13-3	W	70,694
Jan. 11	PITTSBURGH	34-31*	W	68,809
Jan. 19	at Oakland	24-41	L	62,544
* Overtime				

	TITANS	OPP
Total First Downs	312	297
Rushing	112	75
Passing	182	197
Penalty	18	25
3rd Down: Made/Att	94/216	76/202
3rd Down Pct.	43.5	37.6
4th Down: Made/Att	9/16	9/18
4th Down Pct.	56.3	50.0
Possession Avg.	32:47	27:13
Total Net Yards	5272	4964
Avg. Per Game	329.5	310.3
Total Plays	1032	974
Avg. Per Play	5.1	5.1
Net Yards Rushing	1952	1424
Avg. Per Game	122.0	89.0
Total Rushes	511	372
Avg. Per Play	3.8	3.8
Net Yards Passing	3320	3540
Avg. Per Game	207.5	221.3
Sacked/Yards Lost	21/121	40/213
Gross Yards	3441	3753
Att./Comp.	500/306	562/339
Completion Pct.	61.2	60.3
Had Intercepted	15	18
Punts/Average	66/41.3	77/41.6
Net Punting Avg.	66/33.9	77/36.2
Penalties/Yards	112/891	99/853
Fumbles/Ball Lost	20/10	22/11
Touchdowns	42	40
Rushing	16	7
Passing	22	27
Returns	4	6

211211020						<u>.                                     </u>		
Titans		76	127	6	7 9	4	3	367
Opponents		72	71	6	8 11	0	3	324
SCORING	TD	RU	PA	RT	PAT	FG	S	TP
Nedney	0	0	0	0	36/36	25/31	0	111
George	14	12	2	0			0	86
Mason	5	0	5	0			0	30
K. Dyson	4	0	4	0			0	24
Simon	4	1	3	0			0	24
McNair	3	3	0	0			0	20
Bennett	2	0	2	0			0	12
McCareins	2	0	2	0			0	12
Wycheck	2	0	2	0			0	12
Bulluck	1	0	0	1			0	6
Coady	1	0	0	1			0	6
A. Dyson	1	0	0	1			0	6
Green	1	0	1	0			0	6
Meier	1	0	1	0			0	6
Sirmon	1	0	0	1			0	6
Titans	42	16	22	4	36/36	25/31	0	367
Opponents	40	7	27	6	36/36	14/21	0	324

BY PERIODS

2-Pt Conversions: George, McNair, Titans 2-6, Opponents 3-4

RUSHING	No	Yds	Avg	Lg	TD
George	343	1165	3.4	35	12
McNair	82	440	5.4	26	3
Holcombe	47	242	5.1	39	0
Green	21	71	3.4	12	0
McCareins	2	18	9.0	16	0
Simon	9	18	2.0	13	1
Hentrich	1	5	5.0	5	0

					7 1					
PASSING	Att	Cmp	Pct	Yards	Yds/Att	TD	Int	Lg	Sk/Yds	Rating
McNair	492	301	61.2	3387	6.88	22	15	55	21/121	84.0
O'Donnell	5	3	60.0	24	4.80	0	0	0	0/0	72.1
Wycheck	2	1	50.0	13	6.50	0	0	13	0/0	70.8
Hentrich	1	1	100.0	17	17.0	0	0	17	0/0	118.8
Titans	500	306	61.2	3441	6.88	22	15	55	21/121	83.9
Opponents	562	339	60.3	3753	6.68	27	18	75	40/213	82.8

Comella			1	0	0.0	C		0
O'Donnell			3	-3	-1.0	-1		0
K. Dyson			2	-4	-2.0	5		0
Titans			511	1952	3.8	39		16
Opponents			372	1424	3.8	42	2	7
RECEIVING			No	Yds	Avg	Lg		TD
Mason			79	1012	12.8	40		5
K. Dyson			41	460	11.2	40		4
Wycheck			40	346	8.7	19		2
George			36	255	7.1	14	-	2
Bennett			33	478	14.5	53		2
McCareins			19	301	15.8	55		2
Simon			16	167	10.4	42	-	3
Kinney			13	173	13.3	31		0
Holcombe			10	91	9.1	18	3	0
Comella			10	70	7.0	17	7	0
Green			7	57	8.1	21		1
Meier			1	17	17.0	17	t	1
Berlin			1	14	14.0	14	ŀ	0
Titans			306	3441	11.2	55	;	22
Opponents			339	3753	11.1	75	5	27
INTERCEPTI	ONS		No	Yds	Avg	Lg		TD
Schulters			6	56	9.3	28		0
Sirmon			3	88	29.3	32	t	1
<ul><li>A. Dyson</li></ul>			3	27	9.0	16	t	1
Rolle			2	0	0.0	C	)	0
Coady			1	24	24.0	24	t	1
Bulluck			1	5	5.0	5	5	0
Williams			1	0	0.0	C	)	0
Mitchell			1	-2	-2.0	-2	2	0
Titans			18	198	11.0	321	t	3
Opponents			15	179	11.9	821	t	2
PUNTING	No	Yds	Avg		TB	In	Lg	В
Hentrich	65	2725	41.9		5	28	56	_1_
Titans	66	2725	41.3	33.9	5	28	56	1
Opponents	77	3202	41.6	36.2	10	22	61	1

ritans	99	2120	41.3	33.9	э	20	၁၀	- 1
Opponents	77	3202	41.6	36.2	10	22	61	1
<b>PUNT RETURN</b>	NS	No	FC	Yds	Avg	Lg		TD
Simon		13	6	113	8.7	30		0
Mason		9	12	60	6.7	21		0
McCareins		6	4	44	7.3	16		0
Titans		28	22	217	7.8	30		0
Opponents		28	19	390	13.9	83t		3
KICKOFF RET	URI	NS	No	Yds	Avg	Lg		TD
Simon			20	371	18.6	29		0
Berlin			13	260	20.0	32		0
McCareins			13	300	23.1	48		0
Kinnov			2	41	127	25		Λ

Opponents	74	1482	20.0	54	Ö
FIELD GOALS	1-19	20-29	30-39	40-49	50+
Nedney	0/0	9/9	10/12	5/8	1/2
Titans	0/0	9/9	10/12	5/8	1/2
Opponents	1/2	3/3	5/7	4/6	1/3

10 10.0 10

Nedney: (33G, 47G) (37G, 53G) () () () (40G, 26G, 33G, 32N) (33G, 28G, 46G) (28G, 34G, 39G) (49N, 24G) (39N, 43G) (32G, 37G, 40G, 21G) (54N, 38G) (35G, 29G) (45N, 28G) (46N) (28G,

Opponents: (3OG) () (52N, 33G) (28G) (31G) () (44G) (46N) (51G) (31N, 37N) (26G, 43G) (38G, 36G, 19G) (44G, 44N) ( ) (24G) (50N, 19N, 42G)

Green

ОТ

Carter 10.0, C. Hall 8.0, Ford 3.5, Smith 2.5, Kearse 2.0, Schulters 2.0, Sirmon 2.0, Thornton 2.0, Williams 2.0, Bulluck 1.0, A. Dyson 1.0, Godfrey 1.0, Haynesworth 1.0, J. Thomas 1.0

Titans 40.0, Opponents 21.0

# TACKLES (Solo-Assists-Total)

Bulluck (116-64-180), Sirmon (83-47-130), Schulters (75-19-94), Smith (41-32-73), Carter (42-29-71), Hall (43-27-70), Williams (55-14-69), A. Dyson (54-7-61), Haynesworth (31-24-55), Mitchell (40-11-51), Ford (24-21-45), Rolle (37-7-44), Godfrey (27-17-44), Thornton (21-23-44), Chamberlin (14-13-27), Echols (13-6-19), Thomas (11-5-16), Calmus (9-4-13), Aldridge (8-5-13), Coady (10-2-12), Kearse (6-5-11), Morris (7-2-9), Boiman (1-5-6), Beckham (1-0-1), Kassell (0-1-1) Team Totals: 769-390-1159

### **USUAL STARTING LINEUP**

### **OFFENSE**

WR Derrick Mason (85) Erron Kinney (88)/Greg Comella (33) TE/FB

Brad Hopkins (72) LG Zach Piller (69) Gennaro DiNapoli (64) C RG Benji Olson (75) RT Fred Miller (71)

TE Frank Wycheck (89) WR Kevin Dyson (87) Steve McNair (9) RB Eddie George (27)

### DEFENSE

Kevin Carter (93) LE IT John Thornton (78) Henry Ford (92) RT RE Carlos Hall (97) LLB Peter Sirmon (59) MLB Randall Godfrey (56) Keith Bulluck (53) RLB LCB Andre Dyson (22) Samari Rolle (21) RCB SS Tank Williams (25)

Lance Schulters (31)

#### **SPECIALISTS**

FS

Joe Nedney (6) Craig Hentrich (15)

Pro Bowl All-Pro

AFC EAST

GM: Floyd Reese; Head Coach: Jeff Fisher Asst. Coaches: Mike Heimerdinger (off. coord.), Jim Schwartz (def. coord.), George Henshaw (asst. head coach/off.), Gunther Cunningham (asst. head coach defense/LB), Chuck Cecil (def. asst.), Ned James (off. asst.) Craig Johnson (QB), Alan Lowry (ST), Mike Munchak (OL), Sherman Smith (RB), Steve Walters (WR), Jim Washburn (DL), Steve Watterson (strength & rehab.), Everett Withers

# AMERICAN FOOTBALL CONFERENCE STANDINGS

PCT.

AI O LAOI	• • •	_		
N.Y. Jets	9	7	0	.562
New England	9	7	0	.562
Miami	9	7	0	.562
Buffalo	8	8	0	.500
AFC NORTH	W	L	Т	Pct.
Pittsburgh	10	5	1	.656
<ul> <li>Cleveland</li> </ul>	9	7	0	.562
Baltimore	7	9	0	.438
Cincinnati	2	14	0	.125
AFC SOUTH	W	L	Т	PCT.
Tennessee	11	5	0	.688
* Indianapolis	10	6	0	.625
Jacksonville	6	10	0	.375
Houston	4	12	0	.250
AFC WEST	W	L	Т	PCT.
Oakland	11	5	0	.688
Denver	9	7	0	.562
San Diego	8	8	0	.500
Kansas City	8	8	0	.500

## NATIONAL FOOTBALL CONFERENCE STANDINGS

NFC EAST	w		т	PCT.
Philadelphia	12	4	0	.750
* N.Y. Giants	10	6	Ō	.625
Washington	7	9	0	.438
Dallas	5	11	0	.312
NFC NORTH	W	L	Т	Pct.
Green Bay	12	4	0	.750
Minnesota	6	10	0	.375
Chicago	4	12	0	.250
Detroit	3	13	0	.188
NFC SOUTH	W	L	Т	PCT.
Tampa Bay	12	4	0	.750
* Atlanta	9	6	1	.594
New Orleans	9	7	0	.562
Carolina	7	9	0	.438
NFC WEST	W	L	Т	PCT.
San Francisco	10	6	0	.625
St. Louis	7	9	0	.438
Seattle	7	9	0	.438
Arizona	5	11	0	.312

# 2001 SEASON (7-9 REGULAR SEASON, 0-0 PLAYOFFS) • 3RD PLACE AFC CENTRAL (TIED)

DATE	OPPONENT	SCORE	W/L	ATT
Sep. 9	MIAMI	23-31	L	68,798
Sep. 23	at Jacksonville	6-13	L	65,994
Sep. 30	BYE			
Oct. 7	at Baltimore	7-26	L	69,494
Oct. 14	TAMPA BAY	31-28*	W	68,798
Oct. 21	at Detroit	27-24	W	76,940
Oct. 29	at Pittsburgh	7-34	L	63,763
Nov. 4	JACKSONVILLE	28-24	W	68,798
Nov. 12	BALTIMORE	10-16	L	68,798
Nov. 18	at Cincinnati	20-7	W	63,865
Nov. 25	PITTSBURGH	24-34	L	68,801
Dec. 2	at Cleveland	31-15	W	72,818
Dec. 9	at Minnesota	24-42	L	64,271
Dec.16	GREEN BAY	26-20	W	68,804
Dec. 22	at Oakland	13-10	W	61,934
Dec. 30	CLEVELAND	38-41	L	68,798
Jan. 6	CINCINNATI	21-23	L	68,798
* Overtime				
			_	

	TITANS	OPP
Total First Downs	288	300
Rushing	87	79
Passing	179	192
Penalty	22	29
3rd Down: Made/Att	98/233	74/212
3rd Down Pct.	42.1	34.9
4th Down: Made/Att	2/15	7/14
4th Down Pct.	13.3	50.0
Possession Avg.	31:29	28:31
Total Net Yards	5352	5515
Avg. Per Game	334.5	344.7
Total Plays	1026	996
Avg. Per Play	5.2	5.5
Net Yards Rushing	1794	1431
Avg. Per Game	112.1	89.4
Total Rushes	468	405
Avg. Per Play	3.8	3.5
Net Yards Passing	3558	4084
Avg. Per Game	222.4	255.3
Sacked/Yards Lost	43/309	32/175
Gross Yards	3867	4259
Att./Comp.	515/307	559/328
Completion Pct.	59.6	58.7
Had Intercepted	17	13
Punts/Average	85/42.0	82/41.3
Net Punting Avg.	85/37.0	82/35.7
Penalties/Yards	119/1025	88/832
Fumbles/Ball Lost	18/11	21/11
Touchdowns	39	46
Rushing	12	17
Passing	23	27
Returns	4	2

Opponents		61	127	74	4 12	6 (	)	388
SCORING	TD	RU	PA	RT	PAT	FG	s	TP
Nedney	0	0	0	0	34/35	20/28	0	94
Mason	10	0	9	1			0	62
K.Dyson	7	0	7	0			0	44
George	5	5	0	0			0	30
McNair	5	5	0	0			0	30
Wycheck	4	0	4	0			0	24
Green	2	1	1	0			0	12
Mitchell	2	0	0	2			0	12
Bennett	1	0	1	0			0	8
Hicks	1	1	0	0			0	6
Kinney	1	0	1	0			0	6
Myers	1	0	0	1			0	6
Fisk	0	0	0	0			1	2
Titans	38	12	23	4	34/35	20/28	1	336
Opponents	46	17	27	2	44/44	22/29	0	388

86

2-point conversions: Mason, K. Dyson, Bennett, Titans 3-4, Opponents 1-2

BY PERIODS Titans

RUSHING	No	Yds	Avg	Lg	TD
George	315	939	3.0	27	5
McNair	75	414	5.5	24	5
Hicks	56	341	6.1	51	1
Green	15	71	4.7	21	1
O'Donnell	6	28	4.7	15	0
Wycheck	1	1	1.0	1	0
Titans	468	1794	3.8	51	12
Opponents	405	1431	3.5	48t	17

RECEIVING			No	Yds	Avg	Lg	TD
Mason			73	1128	15.5	71t	9
Wycheck			60	672	11.2	30	4
K.Dyson			54	825	15.3	68t	7
George			37	279	7.5	25	0
Kinney			25	263	10.5	24	1
Bennett			24	329	13.7	50	1
Green			12	64	5.3	10	1
Sanders			5	74	14.8	22	0
Hicks			5	22	4.4	9	0
McCareins			3	88	29.3	36	0
Meier			3	31	10.3	18	0
Natkin			2	42	21.0	27	0
Berlin			2	28	14.0	19	0
Coleman			1	19	19.0	19	0
Ours			1	3	3.0	3	0
Titans			307	3867	12.6	71t	23
Opponents			328	4259	13.0	78	27
INITEDOEDTI	0110		NI-	V-1-		1.0	
INTERCEPTI	ONS		No	Yds	Avg	Lg	TD
A. Dyson			3	36	12.0	36	0
Rolle			3 2	3	1.0	3	0
Bulluck			2	21 13	10.5	21 13	0
Robinson			1		6.5		
Godfrey				5	5.0	5	0
Booker			1	0	0.0	0	0
Favors			1 13	0	0.0	0	0
Titans			17	78 163	6.0	36	0
Opponents			17	163	9.6	45t	2
PUNTING	No	Yds	Avg	Net	ТВ	In L	g B
Hentrich	85	3567	42.0	37.0	8		0 0
Titans	85	3567	42.0	37.0	8	28 7	0 0
Opponents	82	3388	41.3	35.7	9	25 5	8 1
PUNT RETUR	. NIC	No	FC	Yds	A	1	TD
Mason	KINO	20	19	128	Avg 6.4	<b>Lg</b> 20	0
J.Walker		14	4	125	8.9	36	0
McCareins		2	0	29	14.5	18	0
Titans		36	23	282	7.8	36	0
Opponents		36	20	264	7.3	31	Ö
-,,							
KICKOFF RE	TURI	NS	No	Yds	Avg	Lg	TD
Mason			34	748	22.0	101t	1
Berlin			13	253	19.5	32	0
Coleman			11	251	22.8	34	0
McCareins			4	70	17.5	21	0
J. Walker			3	33	11.0	19	0
Green			2	20	10.0	12	0
Bennett			1	11	11.0	11	0
Kinney			1	13	13.0	13	0
Long			1	10	10.0	10	0

5/	1410	24.9	01	U
1-19	20-29	30-39	40-49	50+
0/0	6/6	5/5	8/15	1/2
0/0	6/6	5/5	8/15	1/2
0/0	4/4	15/17	2/7	1/1
	1-19 0/0 0/0	1-19 20-29 0/0 6/6 0/0 6/6	1-19 20-29 30-39 0/0 6/6 5/5 0/0 6/6 5/5	1-19 20-29 30-39 40-49 0/0 6/6 5/5 8/15 0/0 6/6 5/5 8/15

1413

101t

19.9

Nedney: (51G) (47N, 22G,43G) (46N) (44G, 45G, 47N,49G) (38G, 4G, 30G, 46G) (48N) (51N, 46G) (48N, 27G) (41G, 37G) (49G) (29G) (37G) (44N, 24G) (22G, 21G) (31G) () **Opponents:** (37G) (35G,37N,39G) (26G,25G) () (40B, 23G) (48N,42G, 27G) (38G) (31G,33G30G) () (39G),47N37G) () () (33G,54G) (40N,35G,33N,42N) (30G,44G) (30G,33G, 34G)

### SACKS

Titans

336

Kearse 10.0, Evans 5.5, Fisk 2.5, Carter 2.0, Rolle 2.0, Smith 2.0, Favors 1.5, Morris 1.5, Bulluck 1..0, Chamberlin 1.0, Ford 1.0, Godfrey 1.0, Robinson 1.0

Titans 32.0, Opponents 43.0

TACKLES (Solo-Assists-Total)
Godfrey (79-32-111), Robinson (58-43-101) Phenix (63-24-87), Evans (53-24-77), Fisk (38-30-68), Kearse (39-25-64), Bulluck (35-29-64), Carter (39-22-61), Favors (34-27-61), A. Dyson (52-6-58), Rolle (52-4-56), Morris (34-12-46), Ford (24-20-44), Jenkins (12-3-15), Porter (26-5-31), Bishop (22-5-27), Mitchell (22-3-25), Salave'a (6-12-18), J. Walker (8-9-17), Smith (8-8-16). Chamberlin (12-3-15), Booker (6-2-8), Myers (2-2-4), Thomas (2-1-3), Green (1-0-1)

Team Totals: 751-352-1103

PASSING	Att	Cmp	Pct	Yards	Yds/Att	TD	Int	Lg	Sk/Yds	Rating
McNair	431	264	61.3	3350	7.77	21	12	71t	37/251	90.2
O'Donnell	76	42	55.3	496	6.53	2	2	35t	6/58	73.1
Volek	3	0	0.0	0	0.00	0	0	0	0/0	39.6
Green	2	0	0.0	0	0.00	0	2	0	0/0	0.0
Hentrich	2	0	0.0	0	0.00	0	1	0	0/0	0
Wycheck	1	1	100.0	21	21.00	0	0	21	0/0	118.8
Titans	515	307	59.6	3867	7.51	23	17	71t	43/309	84.2
Opponents	559	328	58.7	4259	7.62	27	13	78	32/175	89.1

## **USUAL STARTING LINEUP**

#### **OFFENSE** WR

Derrick Mason (85) Erron Kinney (88) TE/FB Brad Hopkins (72) Zach Piller (69)
Bruce Matthews (74) LG С RG Benji Olson (75) Fred Miller (71) TE Frank Wycheck (89) WR Kevin Dyson (87) Steve McNair (9) RB Eddie George (27)

### DEFENSE

Kevin Carter (93) Josh Evans (91) Jason Fisk (97) LT RT Jevon Kearse (90) RE LLB Greg Favors (51) Randall Godfrey (56) Eddie Robinson (55) MLB RLB Andre Dyson (22) RCB Samari Rolle (21) SS Aric Morris (28) Perry Phenix (35) FS

#### SPECIALISTS

Joe Nedney (6) Craig Hentrich (15)

#### Pro Bowl All-Pro

GM: Floyd Reese; Head Coach: Jeff Fisher Asst. Coaches: Mike Heimerdinger (off. coord.), Jim Schwartz (def. coord.), George Henshaw (asst. head coach/off.), Gunther Cunningham (asst. head coach defense/LB), Chuck Cecil (def. asst.), Craig Johnson (off. asst.), Alan Lowry (ST), Mike Munchak (OL), Sherman Smith (RB), Steve Walters (WR), Jim Washburn (DL), Steve Watterson (strength & rehab.), Everett Withers (DB)

### AMERICAN FOOTBALL CONFERENCE STANDINGS

AFC EAST	W	L	Т	PCT.
New England	11	5	0	.688
* Miami	11	5	0	.688
* N.Y. Jets	10	6	0	.625
Indianapolis	6	10	0	.375
Buffalo	3	13	0	.188
AFC CENTRAL	W	L	Т	Pct.
Pittsburgh	13	3	0	.812
* Baltimore	10	6	0	.625
Cleveland	7	9	0	.438
Tennessee	7	9	0	.438
Jacksonville	6	10	0	.375
Cincinnati	6	10	0	.375
AFC WEST	W	L	Т	Pct.
Oakland	10	6	0	.625
Seattle	9	7	0	.562
Denver	8	8	0	.500
Kansas City	6	10	0	.375
San Diego	5	11	0	.312

# NATIONAL FOOTBALL CONFERENCE STANDINGS

NFC EAST	W	L	Т	PCT.
Philadelphia	11	5	0	.688
Washington	8	8	0	.500
N.Y. Giants	7	9	0	.438
Arizona	7	9	0	.438
Dallas	5	11	0	.312
NFC CENTRAL	W	L	Т	Pct.
Chicago	13	3	0	.812
<ul> <li>* Green Bay</li> </ul>	12	4	0	.750
<ul> <li>* Tampa Bay</li> </ul>	9	7	0	.562
Minnesota	5	11	0	.312
Detroit	2	14	0	.125
NFC WEST	W	L	Т	Pct.
St. Louis	14	2	0	.875
<ul> <li>* San Francisco</li> </ul>	12	4	0	.750
New Orleans	7	9	0	.438
Atlanta	7	9	0	.438

15

0

.062

\* Wild Card for Playoffs

Carolina

# 2000 SEASON (13-3 REGULAR SEASON, 0-1 PLAYOFFS) • 1ST PLACE AFC CENTRAL Yds

DATE	OPPONENT	SCORE	W/L	ATT
Sep. 3	at Buffalo	13-16	L	77,492
Sep. 10	KANSAS CITY	17-14*	W	68,203
Sep. 17	BYE			
Sep. 24	at Pittsburgh	23-20	W	51,769
Oct. 1	NY GIANTS	28-14	W	68,341
Oct. 8	at Cincinnati	23-14	W	63,406
Oct. 16	JACKSONVILLE	27-13	W	68,498
Oct. 22	at Baltimore	14-6	W	69,200
Oct. 30	at Washington	27-21	W	83,472
Nov. 5	PITTSBURGH	9-7	W	68,498
Nov. 12	BALTIMORE	23-24	L	68,490
Nov. 19	CLEVELAND	24-10	W	68,498
Nov. 26	at Jacksonville	13-16	L	65,454
Dec. 3	at Philadelphia	15-13	W	65,639
Dec. 10	CINCINNATI	35-3	W	68,498
Dec. 17	at Cleveland	24-0	W	72,318
Dec. 25	DALLAS	31-0	W	68,498
Jan. 7	BALTIMORE	10-24	L	68,527
* Overtime				

	TITANS	OPP
Total First Downs	299	215
Rushing	107	62
Passing	167	134
Penalty	25	19
3rd Down: Made/Att	97/228	68/221
3rd Down Pct.	42.5	30.8
4th Down: Made/Att	4/11	1/12
4th Down Pct.	36.4	8.3
Possession Avg.	33:48	26:12
Total Net Yards	5350	3814
Avg. Per Game	334.4	238.4
Total Plays	1036	908
Avg. Per Play	5.2	4.2
Net Yards Rushing	2085	1390
Avg. Per Game	130.3	86.9
Total Rushes	546	387
Net Yards Passing	3265	2424
Avg. Per Game	204.1	151.5
Sacked/Yards Lost	28/165	55/337
Gross Yards	3430	2761
Att./Comp.	462/286	466/242
Completion Pct.	61.9	51.9
Had Intercepted	16	17
Punts/Average	76/40.8	105/42.7
Net Punting Avg.	76/36.3	105/35.0
Penalties/Yards	107/870	97/778
Fumbles/Ball Lost	24/14	39/13
Touchdowns	38	20
Rushing	14	7
Passing	18	10
Returns	6	3

Opponents		36	50	3	0 7	5 (	0	191
SCORING	TD	RU	PA	RT	PAT	FG	s	TP
Del Greco	0	0	0	0	37/38	27/33	0	118
George	16	14	2	0			0	96
Mason	6	0	5	1			0	36
Wycheck	4	0	4	0			0	24
Neal	2	0	2	0			0	12
Thigpen	2	0	2	0			0	12
Bulluck	1	0	0	1			0	6
K.Dyson	1	0	1	0			0	6
Ford	1	0	0	1			0	6
Godfrey	1	0	0	1			0	6
Kinney	1	0	1	0			0	6
Phenix	1	0	0	1			0	6
Rolle	1	0	0	1			0	6
Thomas	1	0	1	0			0	6
Hentrich	0	0	0	0	0/0	0/1	0	0
Titans	38	14	18	6	37/38	27/34	0	346
Opponents	20	7	10	3	20/20	17/22	0	191

## 2-point conversions: Titans 0-0, Opponents 0-0

65

111

BY PERIODS

RUSHING	No	Yds	Avg	Lg	TD
George	403	1509	3.7	35t	14
McNair	71	404	5.7	25	0
Thomas	61	175	2.9	20	0
Mason	1	1	1.0	1	0
Neal	1	-2	-2.0	-2	0
O'Donnell	9	-2	2	4	0
Titans	546	2085	3.8	35t	14
Opponents	387	1390	3.6	80t	7

RECEIVING			No	Yds	Avg	Lg	TD
Wycheck			70	636	9.1	26	4
Mason			63	895	14.2	34	5
George			50	453	9.1	24	2
Sanders			33	536	16.2	54	0
Kinney			19	197	10.4	19	1
Thigpen			15	289	19.3	56t	2
Pickens			10	242	24.2	67	0
Neal			9	31	3.4	8	2
Thomas			8	35	4.4	9t	1
Dyson			6	104	17.3	30t	1
Roan			3	12	4.0	6	0
Titans			286	3430	12.0	67	18
Opponents			242	2761	11.4	48	10
INTERCEPTI	ONS		No	Yds	Avg	Lg	TD
D-II-							
Rolle			7	140	20.0	81t	1
Sidney			7 3	140 19	20.0	81t 19	
							1
Sidney			3	19	6.3	19	1 0
Sidney Godfrey			3	19 25	6.3 12.5	19 24t	1 0 1
Sidney Godfrey D. Walker			3 2 2	19 25 4	6.3 12.5 2.0	19 24t 4	1 0 1 0
Sidney Godfrey D. Walker Phenix			3 2 2 1	19 25 4 87	6.3 12.5 2.0 87.0	19 24t 4 87t	1 0 1 0
Sidney Godfrey D. Walker Phenix Bulluck			3 2 2 1	19 25 4 87 8	6.3 12.5 2.0 87.0 8.0	19 24t 4 87t 8t	1 0 1 0 1
Sidney Godfrey D. Walker Phenix Bulluck Booker			3 2 2 1 1	19 25 4 87 8 2	6.3 12.5 2.0 87.0 8.0 2.0	19 24t 4 87t 8t 2	1 0 1 0 1 1
Sidney Godfrey D. Walker Phenix Bulluck Booker Titans			3 2 2 1 1 1	19 25 4 87 8 2 285	6.3 12.5 2.0 87.0 8.0 2.0	19 24t 4 87t 8t 2 <b>87t</b>	1 0 1 0 1 1 1 0
Sidney Godfrey D. Walker Phenix Bulluck Booker Titans	No	Yds	3 2 2 1 1 1	19 25 4 87 8 2 285 236	6.3 12.5 2.0 87.0 8.0 2.0	19 24t 4 87t 8t 2 <b>87t</b>	1 0 1 0 1 1 1 0 4 3

Heritieri	70	0101	70.0	00.0	, ,	55	O1	U
Titans	76	3101	40.8	36.3	9	33	67	0
Opponents	105	4484	42.7	35.0	7	30	64	0
PUNT RETU	RNS	No	FC	Yds	Avg	Lg	1	TD
Mason		51	17	662	13.0	69	t	1
Thigpen		1	1	9	9.0	9	)	0
D.Walker		1	0	0	0.0	C	)	0
Titans		53	18	671	12.7	69	t	1
Opponents		28	21	160	5.7	20	)	0
KICKOFF RE	TUR	NS	No	Yds	Avg	Lg	1	TD
Mason			42	1132	27.0	66	3	0
Coleman			2	54	27.0	27	7	0
Leach			1	10	10.0	10	)	0
Neal			1	15	15.0	15	j	0
Thornton			1	16	16.0	16	ò	0
Titans			47	1227	26.1	66	;	0
Opponents			76	1587	20.9	38	3	0
FIELD GOAL	S		1-19	20-29	30-39	40-49	)	50+
Del Greco			0/0	13/15	7/8	6/9	)	1/1
Hentrich			0/0	0/0	0/0	0/0	)	0/1

Del Greco:(38G, 27G) (36G) (24G, 40G, 40G) (46N) (22G, 41G, 33N, 34G) (26G, 44N, 28G) () (46G, 21G) (21G, 24N, 31G, 29G) (23G, 43N) (22G) (30G, 38G, 28N) (26G, 42G, 22G, 44G, 50G) () (33G) (21G)

0/0

13/15

5/5

6/8

6/7

38G) (23G, 40G) (45G) () ()

Titans

ОТ

92

PTS

346

Opponents

SACKS
Kearse 11.5, Holmes 8.0, Favors 5.5, Robinson 4.0, Salave'a 4.0, Thornton 4.0, Embray 3.5, Godfrey 3.0, Bishop 2.5, Smith 2.5, Fisk 2., Ford 2.0, Rolle 1.5, Killens 1.0 Titans 55.0, Opponents 28.0

TACKLES (Solo-Assists-Total)
Godfrey (97-72-169), Bishop (76-29-105), Robertson (62-30-92), Robinson (59-32-91), Kearse (53-31-84), Fisk (41-35-76), Holmes (44-29-73), Favors (37-24-61), Thornton (27-28-55), Ford (28-19-47), Salave'a (22-21-43), Walker (40-3-43), Rolle (27-15-42), Phenix (20-5-25), Sidney (15-6-21), Bulluck (13-8-21), Booker (11-9-20), Embray (7-9-16), Myers (8-3-11), McCullough (6-2-8), Smith (4-2-6), Chamberlin (0-2-2), Killens (2-0-2), Morris (0-1-1) Team Totals: 693-416-1109

USUAL STARTING LINEU
----------------------

OFFENSE					
WR	Derrick Mason (85)				
LT	Brad Hopkins (72)				
LG	Bruce Matthews (74)				
С	Kevin Long (60)				
RG	Benji Olson (75)				
RT	Fred Miller (71)				
TE	Frank Wycheck (89)				
WR	Chris Sanders (81)				
QB	Steve McNair (9)				
RB	Eddie George (27)				

Lorenzo Neal (41)

### DEFENSE

LE	Jevon Kearse (90)
LT	John Thornton (78)
RT	Jason Fisk (97)
RE	Kenny Holmes (99)
LLB	Greg Favors (51)
MLB	Randall Godfrey (56)
RLB	Eddie Robinson (55)
LCB	Denard Walker (25)
RCB	Samari Rolle (21)
SS	Blaine Bishop (23)
FS	Marcus Robertson (31)

#### **SPECIALISTS**

Al Del Greco (3) Craig Hentrich (15)

Pro Bowl All-Pro

1/2

0/2

GM: Floyd Reese; Head Coach: Jeff Fisher Asst. Coaches: Mike Heimerdinger (off. coord.), Gregg Williams (def. coord.), George Henshaw (asst. head coach/off.), Jerry Gray (DB), Craig Johnson (off. asst.), Alan Lowry (ST), Mike Munchak (OL), Jim Schwartz (LB), Sherman Smith (RB), Ronnie Vinklarek (def. asst.), Steve Walters (WR), Jim Washburn (DL), Steve Watterson (strength &

#### AMERICAN FOOTBALL CONFERENCE STANDINGS AFC EAST PCT.

• • •	_		
11	5	0	.688
10	6	0	.625
9	7	0	.563
8	8	0	.500
5	11	0	.313
W	L	Т	Pct.
13	3	0	.813
12	4	0	.750
9	7	0	.563
7	9	0	.438
4	12	0	.250
3	13	0	.188
W	L	Т	Pct.
12	4	0	.750
11	5	0	.688
7	9	0	.438
6	10	0	.375
1	15	0	.063
	10 9 8 5 <b>W</b> 13 12 9 7 4 3 <b>W</b> 12 11 7	10 6 9 7 8 8 8 5 11 W L 13 3 12 4 9 7 7 9 4 12 3 13 W L 12 4 11 5 7 9 6 10	10 6 0 0 9 7 0 8 8 0 5 11 0 W L T 13 3 0 12 4 0 9 7 0 7 9 0 4 12 0 0 3 13 0 W L T 12 4 0 11 5 0 7 9 0 6 10 0

# NATIONAL FOOTBALL CONFERENCE STANDINGS

NFC EAST	W	L	Т	PCT.
N.Y. Giants	12	4	0	.750
<ul> <li>* Philadelphia</li> </ul>	11	5	0	.688
Washington	8	8	0	.500
Dallas	5	11	0	.313
Arizona	3	13	0	.188
NFC CENTRAL	W	L	Т	Pct.
Minnesota	11	5	0	.688
<ul> <li>* Tampa Bay</li> </ul>	10	6	0	.625
Green Bay	9	7	0	.563
Detroit	9	7	0	.563
Chicago	5	11	0	.313
NFC WEST	W	L	Т	Pct.
New Orleans	10	6	0	.625
* St. Louis	10	6	0	.625
Carolina	7	9	0	.438
San Francisco	6	10	0	.375
Atlanta	4	12	0	250

PASSING	Att	Cmp	Pct	Yards	Yds/Att	TD	Int	Lg	Sk/Yds	Rating
McNair	396	248	62.6	2847	7.19	15	13	56t	24/141	83.2
O'Donnell	64	36	56.3	530	8.28	2	3	67	3/23	74.3
Wycheck	2	2	100.0	53	26.50	1	0	30t	0/0	158.3
Titans	462	286	61.9	3430	7.42	18	16	67	28/165	83.2
Opponents	466	242	51.9	2761	5.92	10	17	48	55/337	62.0

# 1999 SEASON (13-3 REGULAR SEASON, 3-1 PLAYOFFS) • 2ND PLACE AFC CENTRAL

DATE	OPPONENT	SCORE	W/L	ATT
Sep. 12	CINCINNATI	36-35	W	65,272
Sep. 19	CLEVELAND	26-9	W	65,904
Sep. 26	at Jacksonville	20-19	W	61,502
Oct. 3	at San Francisco	22-24	L	67,447
Oct. 10	BALTIMORE	14-11	W	65,486
Oct. 17	at New Orleans	24-21	W	51,875
Oct. 24	BYE			
Oct. 31	ST. LOUIS	24-21	W	66,415
Nov. 7	at Miami	0-17	L	74,109
Nov. 14	at Cincinnati	24-14	W	46,017
Nov. 21	PITTSBURGH	16-10	W	66,619
Nov. 28	at Cleveland	33-21	W	72,008
Dec. 5	at Baltimore	14-41	L	67,854
Dec. 9	OAKLAND	21-14	W	66,357
Dec. 19	ATLANTA	30-17	W	66,196
Dec. 26	JACKSONVILLE	41-14	W	66,641
Jan. 2	at Pittsburgh	47-36	W	48,025
Jan. 8	BUFFALO	22-16	W	66,782
Jan. 16	at Indianapolis	19-16	W	57,097
Jan. 23	at Jacksonville	33-14	W	75,206
Jan. 30	ST. LOUIS	16-23	L	72,625
* Overtime				

		TITA			OPP
Total First Downs			294		300
Rushing			109		81
Passing			167		193
Penalty			18		26
3rd Down: Made/Att			217		70/200
3rd Down Pct.			38.2		35.0
4th Down: Made/Att			7/12		4/14
4th Down Pct.			58.3		28.6
Possession Avg.			1:30		28:30
Total Net Yards			296		5245
Avg. Per Game			31.0		327.8
Total Plays		1	011		994
Avg. Per Play			5.2		5.3
Net Yards Rushing			811		1550
Avg. Per Game			13.2		96.9
Total Rushes			459		383
Net Yards Passing			485		3695
Avg. Per Game		_	17.8		230.9
Sacked/Yards Lost			137		54/305
Gross Yards		-	622		4000
Att./Comp.		527/	304	5	57/312
Completion Pct.			57.7		56.0
Had Intercepted			13		16
Punts/Average			42.5		30/42.9
Net Punting Avg.		90/	38.1	8	30/37.2
Penalties/Yards		114/1	069	12	8/1010
Fumbles/Ball Lost			17/9		39/24
Touchdowns			46		39
Rushing			19		8
Passing			23		26
Returns			4		5
BY PERIODS 1	2	3	4	ОТ	PTS

SCORING	TD	RU	PA	RT	PAT	FG	S	TP
Del Greco	0	0	0	0	43/43	21/25	0	106
E. George	13	9	4	0			0	78
McNair	8	8	0	0			0	48
Dyson	4	0	4	0			0	24
Thigpen	4	0	4	0			0	24
Neal	3	1	2	0			0	18
Roan	3	0	3	0			0	18
Byrd	2	0	2	0			0	12
Wycheck	2	0	2	0			0	12
Harris	1	0	1	0			0	8
Kearse	1	0	0	1			0	6
Mason	1	0	0	1			0	6
Mitchell	1	0	0	1			0	6
Sanders	1	0	1	0			0	6
Thomas	1	1	0	0			0	6
Walker	1	0	0	1			0	6
Thornton	0	0	0	0			1	2
Titans	46	19	23	4	43/43	21/25	4	392
Opponents	39	8	26	5	33/33	15/22	2	324

93

103

113

Opponents

## 2-point conversions: Harris, Titans 1-3, Opponents 4-6

RUSHING	No	Yds	Avg	Lg	TD
E. George	320	1304	4.1	40	9
McNair	72	337	4.7	38	8
Thomas	43	164	3.8	22	1
Dyson	1	3	3.0	3	0
Hentrich	2	1	0.5	1	0

PASSING	Att	Cmp	Pct	Yards	Yds/Att	TD	Int	Lg	Sk/Yds	Rating
McNair	331	187	56.5	2179	6.58	12	8	65t	16/74	78.6
O'Donnell	195	116	59.5	1382	7.09	10	5	54t	9/63	87.6
Wycheck	1	1	100.0	61	61.00	1	0	61t	0/0	158.3
Titans	527	304	57.7	3622	6.87	23	13	65t	25/137	83.1
Opponents	557	312	56.0	4000	7.18	26	16	78t	54/305	82.3

Neal	2	1	0.5	1t	1
O'Donnell	19	1	0.1	4	0
Titans	459	1811	3.9	40	19
Opponents	383	1550	4.0	72	8
Орроненка	000	.000	4.0		·
RECEIVING	No	Yds	Avg	Lg	<b>TD</b> 2
Wycheck	69	641	9.3	35	2
Dyson	54	658	12.2	47t	4
E. George	47	458	9.7	54t	4
Thigpen	38	648	17.1	35	4
Harris	26	297	11.4	62t	1
Sanders	20	336	16.8	48t	1
Byrd	14	261	18.6	65t	2
Roan	9	93	10.3	24t	3
Thomas	9	72	8.0	26	0
Mason	8	89	11.1	31	0
Neal	7	27	3.9	8	2
Kent	3	42	14.0	25	0
Titans	304	3622	11.9	65t	23
Opponents	312	4000	12.8	78t	26
INTERCEPTIONS	No	Yds	Avg	Lg	TD
Rolle	4	65	16.3	30	0
Sidney	3	12	4.0	7	0
Holmes	2	17	8.5	19	0

INTERCEPTIONS	No	Yds	Avg	Lg	TD
Rolle	4	65	16.3	30	0
Sidney	3	12	4.0	7	0
Holmes	2	17	8.5	19	0
Dorsett	1	43	43.0	43	0
Mitchell	1	42	42.0	42t	1
Bowden	1	29	29.0	29	0
Walker	1	27	27.0	27	0
Fisk	1	17	17.0	17	0
Robertson	1	3	3.0	3	0
Jackson	1	2	2.0	2	0
Titans	16	257	16.1	43	1
Opponents	13	227	17.5	47t	2

PUNTING	No	Yds	Avg	Net	TB	In	Lg	В
Hentrich	90	3824	42.5	38.1	3	35	78	0
Titans	90	3824	42.5	38.1	3	35	78	0
Opponents	80	3435	42.9	37.2	5	25	72	2

PUNT RETURNS	No	FC	Yds	Avg	Lg	TD
Mason	26	15	225	8.7	65t	1
Preston TM	8	2	59	7.4	12	0
Byrd	2	0	8	4.0	8	0
S. George	1	0	18	18.0	18	0
Rolle	1	0	23	23.0	23	0
Sidney	1	0	4	4.0	4	0
Thigpen	1	0	21	21.0	21	0
Titans	40	17	358	9.0	65t	1
Opponents	45	22	335	7.4	32	0

KICKOFF RETURNS	No	Yds	Avg	Lg	TD
Mason	41	805	19.6	41	0
Preston TM	5	119	23.8	29	0
S. George	4	63	15.8	22	0
Byrd	2	16	8.0	9	0
Kent	2	24	12.0	13	0
Neal	2	15	7.5	14	0
Titans	56	1042	18.6	41	0
Opponents	76	1596	21.0	99t	2

FIELD GOALS	1-19	20-29	30-39	40-49	50+
Del Greco	1/1	8/8	7/9	4/6	1/1
Titans	1/1	8/8	7/9	4/6	1/1
Opponents	0/0	4/4	4/7	6/9	1/2

**Del Greco:** (50G, 33G) (35G,44N) (44G, 48G) (21G, 22G,28G) () (42N,19G) (27G) (33N) (26G) () (27G,31G, 37N) (39G,33G) () (38G,27G,43N) (30G,20G) (42G)

Opponents: (33G,38G) (41G) (42G) (39G) (44G,46G,50G) (24G,42G) (54N,38N) (43N,46G) (32N) (44N,24G) () (21G,27G) (32N,45N) (32G) () ()

392

324

Kearse 14.5, Robinson 6.0, Ford 5.5, Thornton 4.5, Fisk 4.0, Holmes 4.0, Bowden 3.5, Evans 3.5. Rolle 3.0, Bishop 2.5, Jones 1.0, Frederick 0.5, Jackson 0.5, Robertson 0.5, Wortham

0.5 Titans 54.0, Opponents 25.0

# TACKLES (Solo-Assists-Total)

Bishop (80-33-113), Robinson (84-49-113), Robertson (64-28-92), Kearse (59-26-85), Bowden (54-27-81), Wortham (50-31-81), Fisk (41-39-80), Rolle (57-13-70), Walker (47-9-56), Evans (26-28-54), Ford (26-15-41), Phenix (32-7-39), Sidney (34-5-39), Holmes (20-18-38), Thornton (23-10-33), Killens (13-12-25), Jackson (18-4-22), Colman (12-9-21), Jones (12-7-19), Dorsett (10-1-11), Frederick (2-8-10), Salave'a (4-6-10), Mitchell (6-1-7), McCullough (3-0-3)
Team Totals: 760-383-1143

#### **USUAL STARTING LINEUP**

#### **OFFENSE** Kevin Dyson (87)

Brad Hopkins (72) LT Bruce Matthews (74) C RG Kevin Long (60) Benii Olson (75) RT Jon Runyan (69) ΤE Frank Wycheck (89) WR Yancey Thigpen (82) Steve McNair (9) QB Eddie George (27)

### DEFENSE

FΒ

WR

Jevon Kearse (90) <u>LE</u> Josh Evans (91) Jason Fisk (97) IT RT RE Kenny Holmes (99) LLB Eddie Robinson (55) MLB Barron Wortham (52) Joe Bowden (58) RLB LCB Denard Walker (25) RCB Samari Rolle (21) SS Blaine Bishop (23) Marcus Robertson (31) FS

Lorenzo Neal (41)

#### **SPECIALISTS**

Al Del Greco (3) Craig Hentrich (15)

Pro Bowl All-Pro

GM: Floyd Reese; Head Coach: Jeff Fisher Asst. Coaches: George Henshaw (asst. head coach/ run game), Les Steckel (off. coord.), Gregg Williams (def. coord.), Bart Andrus (QB), O'Neill Gilbert (LB), Jerry Gray (DB), Alan Lowry (ST), Mike Munchak (OL), Jim Schwartz (def. asst.), Sherman Smith (RB), Steve Walters (WR), Jim Washburn (DL), Steve Watterson (strength & rehab.)

# AMERICAN FOOTBALL CONFERENCE STANDINGS

AFC EAST	w	L	Т	PCT.
Indianapolis	13	3	0	.813
* Buffalo	11	5	0	.688
* Miami	9	7	0	.563
N.Y. Jets	8	8	0	.500
New England	8	8	0	.500
AFC CENTRAL	W	L	Т	Pct.
Jacksonville	14	2	0	.875
* Tennessee	13	3	0	.813
Baltimore	8	8	0	.500
Pittsburgh	6	10	0	.375
Cincinnati	4	12	0	.250
Cleveland	2	14	0	.125
AFC WEST	W	L	Т	Pct.
Seattle	9	7	0	.563
Kansas City	9	7	0	.563
Oakland	8	8	0	.500
San Diego	8	8	0	.500
Denver	6	10	0	.375

### NATIONAL FOOTBALL CONFERENCE STANDINGS

PCT.

10	6	0	.625
8	8	0	.500
7	9	0	.438
6	10	0	.375
5	11	0	.313
W	L	Т	Pct.
11	5	0	.688
10	6	0	.625
8	8	0	.500
8	8	0	.500
6	10	0	.375
W	L	Т	Pct.
13	3	0	.813
8	8	0	.500
5	11	0	.313
4	12	0	.250
3	13	0	.188
	8 7 6 5 <b>W</b> 11 10 8 8 6 <b>W</b> 13 8 5 4	8 8 7 9 6 10 5 11 W L 111 5 10 6 8 8 8 8 6 10 W L 13 3 8 8 5 11 4 12	8 8 0 7 9 0 6 10 0 5 11 0 W L T 11 5 0 10 6 0 8 8 0 8 8 0 6 10 0 W L T 13 3 0 8 8 0 5 11 0 4 12 0

\* Wild Card for Playoffs

NFC EAST

# 1998 SEASON (8-8 REGULAR SEASON, 0-0 PLAYOFFS) • 2ND PLACE AFC CENTRAL

DATE	OPPONENT	SCORE	W/L	ATT
Sep. 6	at Cincinnati	23-14	W	55,848
Sep.13	SAN DIEGO	7-13	L	41,089
Sep. 20	at New England	16-27	L	59,973
Sep. 27	JACKSONVILLE	22-27	L	34,656
Oct. 4	BYE			
Oct. 11	at Baltimore	12-8	W	68,561
Oct. 18	CINCINANATI	44-14	W	33,288
Oct. 25	CHICAGO	20-23	L	40,089
Nov. 1	at Pittsburgh	41-31	W	58,222
Nov. 8	at Tampa Bay	31-22	W	65,054
Nov. 15	PITTSBURGH	23-14	W	41,104
Nov. 22	NY JETS	3-24	L	37,084
Nov. 29	at Seattle	18-20	L	59,048
Dec. 6	BALTIMORE	16-14	W	31,124
Dec. 13	at Jacksonville	16-13	W	65,657
Dec. 20	at Green Bay	22-30	L	59,888
Dec. 26	MINNESOTA	16-26	L	41,121
* Overtime				
		TITAN		ODD

	TITANS	OPP
Total First Downs	308	279
Rushing	118	81
Passing	171	170
Penalty	19	28
3rd Down: Made/Att	84/210	76/201
3rd Down Pct.	40.0	37.8
4th Down: Made/Att	4/11	3/16
4th Down Pct.	36.4	18.8
Possession Avg.	31:41	28:20
Total Net Yards	5261	5121
Avg. Per Game	328.8	320.1
Total Plays	1016	955
Avg. Per Play	5.2	5.4
Net Yards Rushing	1970	1610
Avg. Per Game	123.1	100.6
Total Rushes	462	414
Net Yards Passing	3291	3511
Avg. Per Game	205.7	219.4
Sacked/Yards Lost	35/191	30/172
Gross Yards	3482	3683
Att./Comp.	519/305	511/319
Completion Pct.	58.8	62.4
Had Intercepted	10	12
Punts/Average	69/47.2	74/43.1
Net Punting Avg.	69/39.2	74/37.2
Penalties/Yards	126/1135	93/704
Fumbles/Ball Lost	25/9	11/7
Touchdowns	32	34
Rushing	12	9
Passing	16	24
Returns	4	1

BY PERIODS		1	2			4 O	т	PTS
Oilers		54	112	7	1 9	3	0	380
Opponents		58	69	8	7 10	6	0	320
SCORING	TD	RU	PA	RT	PAT	FG	S	TP
Del Greco	0	0	0	0	28/28	36/39	0	136
E. George	6	5	1	0			0	38
McNair	4	4	0	0			0	24
Davis	3	0	3	0			0	18
Mason	3	0	3	0			0	18
Thigpen	3	0	3	0			0	18
Bowden	2	0	0	2			0	12
Dyson	2	0	2	0			0	12
Harris	2	0	2	0			0	12
Thomas	2	2	0	0			0	12
Wycheck	2	0	2	0			0	12
Archie	1	1	0	0			0	6
Marts	1	0	0	1			0	6
Roan	1	0	0	1			0	6
Hentrich	0	0	0	0	0/0	0/1	0	0
Oilers	32	12	16	4	28/28	36/40	0	330
Opponents	34	9	24	1	29/29	25/30	2	320

2-point conversions: E. George, Oilers 1-4, Opponents 4-5

RUSHING	No	Yds	Avg	Lg	TD
E. George	348	1294	3.7	37t	5
McNair	77	559	7.3	71t	4
Thomas	24	100	4.2	21	2
Archie	6	24	4.0	20	1
Dyson	1	4	4.0	4	0
Stepnoski	1	0	0.0	0	0
Hentrich	1	-1	-1.0	-1	0
Krieg	3	-1	3	0	0

PASSING	Att	Cmp	Pct	Yards	Yds/Att	TD	Int	Lg	Sk/Yds	Rating
McNair	492	289	58.7	3228	6.56	15	10	47	33/176	80.1
Krieg	21	12	57.1	199	9.48	0	0	55	2/15	89.2
S. Matthews	3	2	66.7	24	8.00	0	0	13	0/0	91.0
Archie	2	1	50.0	18	9.00	1	0	18t	0/0	120.8
Hentrich	1	1	100.0	13	13.00	0	0	13	0/0	118.8
Oilers	519	305	58.8	3482	6.71	16	10	55	35/191	81.3
Opponents	511	319	62.4	3683	7.21	24	12	76t	30/172	90.0

Sanders			1	-9	-9.0	-9	0
Oilers			462	1970	4.3	71t	12
Opponents			414	1610	3.9	66	9
RECEIVING			No	Yds	Avg	Lg	TD
Wycheck			70	768	11.0	38	2
Harris			43	412	9.6	32	2
Thigpen			38	493	13.0	55	3
E. George			37	310	8.4	29	1
Davis			32	461	14.4	38	3
Mason			25	333	13.3	47	3
Dyson			21	263	12.5	45t	2
Roan			13	93	7.2	16	0
Byrd			6	71	11.8	18	0
Thomas			6	55	9.2	20	0
Sanders			5	136	27.2	46	0
Archie			5	25	5.0	7	0
Kent			4	62		23	0
Oilers			305	3482	15.5	55	
			319	3683	11.4 11.5	76t	16 24
Opponents			319	3003	11.5	761	24
INTERCEPTION	ONS		No	Yds	Avg	Lg	TD
Lewis			4	40	10.0	33	0
D. Walker			2	6	3.0	6	0
Marts			1	27	27.0	27t	1
Bishop			1	13	13.0	13	0
Robinson			1	11	11.0	11	0
Bowden			1	1	1.0	1t	1
Jackson			1	0	0.0	0	0
Robertson			1	0	0.0	0	0
Oilers			12	98	8.2	33	2
Opponents			10	88	8.8	34	1
PUNTING	No	Yds	Avg				g B
Hentrich	69	3258	47.2	39.2	11	18 7	71 0
Oilers	69	3258	47.2	39.2	11	18 7	71 0
Opponents	74	3190	43.1	37.2	8	25 6	37 1
PUNT RETUR	RNS	No	FC	Yds	Avg	Lg	TD
Mason		31	11	228	7.4	25	0
Archie		7	6	52	7.4	22	0
Oilers		38	17	280	7.4	25	0
Opponents		34	16	332	9.8	43	0
KICKOFF RE	TUR	NS	No	Yds	Avg	Lg	TD
Mason			42	913	21.7	50	0
Archie			8	154	19.3	26	0
Thomas			3	64	21.3	39	Ō
Harris			1	3	3.0	3	Ō
Roan			1	4	4.0	11	0
Wycheck			1	10	10.0	10	0
Oilers			56	1148	20.5	50	0
Opponents			55	1114	20.3	47	Ö
FIELD GOAL	9		1-19	20-29	30-39	40-49	50+
Del Greco	_		1/1	8/8	15/15	12/15	0/0
Hentrich			0/0	0/0	0/0	0/1	0/0
Oilers			1/1	8/8	15/15	12/16	0/0
Opponents			1/1	0/0 7/7	7/10	9/9	1/3
Opponents			17 1	111	7710	313	1/3

**Del Greco:** (38G, 31G, 48G, 47G) () (34G, 26G, 45G) (34G, 32G, 32G) (26G, 42N, 29G) (35G, 38G, 42G) (29G, 19G) (43N, 32G) (45G, 41N) (46G, 24G, 22G) (34G) (26G, 30G, 43G, 42G) (48G, 48G, 34G) (28G, 30G, 41G) () (36G, 33G, 45G) Hentrich: () () () () () (49B) () () () () () () () ()

Opponents: () (48G, 23G, 51N) (43G, 41G) (18G, 36G) (21G, 45G) () (39G, 26G, 34N, 33G) (52N) (46G, 30G, 24G) (36B) (39N, 43G) (50G, 48G) () (21G, 29G) (38G, 40G, 40G) (39G, 23G, 39G)

SACKS
Marts 4.0, Evans 3.5, Robinson 3.5, Bishop 3.0, Holmes 2.5, Cook 2.0, Lyons 2.0, Rolle 2.0, Bowden 1.5, Ford 1.5, Jackson 1.5, Lewis 1.0, Salave'a 1.0, G. Walker 1.0

Oilers 30.0, Opponents 35.0

TACKLES (Solo-Assists-Total)
Bowden (88-57-145), Robinson (80-58-139), Bishop (74-42-116), D. Walker (71-20-91), Marts (52-33-85), Lewis (62-19-81), G. Walker (47-31-78), Robertson (46-29-75), Jackson (48-24-72), Evans (31-23-54), Lyons (25-22-47), Holmes (21-25-46), Ford (22-17-39), Rolle (22-8-30), Phenix (17-11-28), Cook (16-10-26), Roberson (10-15-25), Sidney (17-2-19), Salave'a (11-3-14), Wortham (5-4-9), Dorsett (4-4-8), Killens (4-5-9), Jones (1-1-2), McCullough (1-0-1), Stallings (0-1-1), Sutton (1-0-1) Team Totals: 776-465-1241

### **USUAL STARTING LINEUP**

OFFENS	SE .
WR	Willie Davis (84)
LT	Brad Hopkins (72)
LG	Bruce Matthews (74)
С	Mark Stepnoski (53)
RG	Jason Layman (66)
RT	Jon Runyan (75)
TE	Jackie Harris (88)
WR	Yancey Thigpen (82)
QB	Steve McNair (9)
RB	Eddie George (27)

Frank Wycheck (89)

### DEFENSE

TE

LE	Pratt Lyons (98)
LT	Gary Walker (96)
RT	Henry Ford (92)
RE	James Roberson (90)
LLB	Lonnie Marts (51)
MLB	Joe Bowden (58)
RLB	Eddie Robinson (55)
LCB	Denard Walker (25)
RCB	Darryll Lewis (29)
SS	Blaine Bishop (23)
FS	Marcus Robertson (31)

#### **SPECIALISTS**

Al Del Greco (3) Craig Hentrich (15)

Pro Bowl All-Pro

GM: Floyd Reese; Head Coach: Jeff Fisher Asst. Coaches: Les Steckel (off. coord.), Gregg Williams (def. coord.), Bart Andrus (off. asst./QB), Greg Brown (DB), O'Neill Gilbert (LB), Jerry Gray (def. asst./nickel), George Henshaw (off. line/TE), Alan Lowry (WR), Mike Munchak (OL), Rex Norris (DL), Russ Purnell (ST), Sherman Smith (RB), Steve Watterson (strength & rehab.)

# AMERICAN FOOTBALL CONFERENCE STANDINGS

AFC EAST	W	L	Т	PCT.
N.Y. Jets	12	4	0	.625
* Miami	10	6	0	.625
* Buffalo	10	6	0	.625
* New England	9	7	0	.563
Indianapolis	3	13	0	.188
AFC CENTRAL	W	L	Т	Pct.
Jacksonville	11	5	0	.688
Tennessee	8	8	0	.500
Pittsburgh	7	9	0	.438
Baltimore	6	10	0	.375
Cincinnati	3	13	0	.188
AFC WEST	W	L	Т	Pct.
Denver	14	2	0	.875
Oakland	8	8	0	.500
Seattle	8	8	0	.500
Kansas City	7	9	0	.438
San Diego	5	11	0	.313

## NATIONAL FOOTBALL CONFERENCE STANDINGS

NFC EAST	W	L	Т	PCT.
Dallas	10	6	0	.625
* Arizona	9	7	0	.563
N.Y. Giants	8	8	0	.500
Washington	6	10	0	.375
Philadelphia	3	13	0	.188
NFC CENTRAL	W	L	Т	Pct.
Minnesota	15	1	0	.938
<ul> <li>* Green Bay</li> </ul>	11	5	0	.688
Tampa Bay	8	8	0	.500
Detroit	5	11	0	.313
Chicago	4	12	0	.250
NFC WEST	W	L	Т	Pct.
Atlanta	14	2	0	.875
<ul> <li>* San Francisco</li> </ul>	12	4	0	.750
New Orleans	6	10	0	.375
Carolina	4	12	0	.250
St. Louis	4	12	0	.250

# 1997 SEASON (8-8 REGULAR SEASON, 0-0 PLAYOFFS) • 3RD PLACE AFC CENTRAL

DATE	OPPONENT	SCORE	W/L	ATT
Aug. 31	OAKLAND	24-21*	W	30,171
Sep. 7	at Miami	13-16*	L	64,439
Sep. 14	BYE			
Sep. 21	BALTIMORE	10-36	L	17,737
Sep. 28	at Pittsburgh	24-37	L	57,507
Oct. 5	at Seattle	13-16	L	49,897
Oct. 12	CINCINNATI	30-7	W	17,071
Oct. 19	WASHINGTON	28-14	W	31,042
Oct. 26	at Arizona	41-14	W	44,030
Nov. 2	JACKSONVILLE	24-30	L	27, 208
Nov. 9	NY GIANTS	10-6	W	26,744
Nov. 16	at Jacksonville	9-17	L	70,070
Nov. 23	BUFFALO	31-14	W	23,571
Nov. 27	at Dallas	27-14	W	63,421
Dec.4	at Cincinnati	14-41	L	49,086
Dec. 14	at Baltimore	19-21	L	60,558
Dec. 21	PITTSBURGH	16-6	W	50,677
* Overtime				
		TITANS	S	OPP

	TI	TANS	OPP
Total First Downs		288	292
Rushing		130	79
Passing		136	193
Penalty		22	20
3rd Down: Made/Att	9	2/219	80/205
3rd Down Pct.		42.0	39.0
4th Down: Made/Att		9/14	9/20
4th Down Pct.		64.3	45.0
Possession Avg.		31:27	28:33
Total Net Yards		4919	5231
Avg. Per Game		307.4	326.9
Total Plays		993	992
Avg. Per Play		5.0	5.3
Net Yards Rushing		2414	1573
Avg. Per Game		150.9	98.3
Total Rushes		541	414
Net Yards Passing		2505	3658
Avg. Per Game		156.6	228.6
Sacked/Yards Lost	3	32/199	35/240
Gross Yards		2704	3898
Att./Comp.	42	20/220	543/321
Completion Pct.		52.4	59.1
Had Intercepted		13	14
Punts/Average	7	4/41.6	69/43.6
Net Punting Avg.	7	4/35.3	69/38.0
Penalties/Yards	10	3/814	94/830
Fumbles/Ball Lost		31/13	32/18
Touchdowns		36	35
Rushing		17	12
Passing		15	21
Returns		4	2
BY PERIODS 1	2 3	4	OT PTS

BT PERIODS	1				<b>ა</b>	4 0		FIS
Oilers		74	107	5	5 9	4 3	3	333
Opponents		54	93	7	7 8	3 3	3	310
SCORING	TD	RU	PA	RT	PAT	FG	S	TP
Del Greco	0	0	0	0	32/32	27/35	0	113
McNair	8	8	0	0			0	48
E. George	7	6	1	0			0	44
Wycheck	4	0	4	0			0	25
Davis	4	0	4	0			0	24
Sanders	3	0	3	0			0	18
Thomas	3	3	0	0			0	18
Robertson	2	0	0	2			0	12
Kent	1	0	1	0			0	6
D. Lewis	1	0	0	1			0	6
Norgard	1	0	1	0			0	6
Russell	1	0	1	0			0	6
D. Walker	1	0	0	1			0	6
Oilers	36	17	15	7	32/32	27/35	0	333
Opponents	35	12	21	2	34/34	22/30	0	310

2-point conversions: E. George, Wycheck, Oilers 2-4, Opponents 0-1

RUSHING	No	Yds	Avg	Lg	TD
E. George	357	1399	3.9	30	6
McNair	101	674	6.7	47	8
Thomas	67	310	4.6	25t	3
Harmon	8	30	3.8	14	0
Roby	1	12	12.0	12	0
Ritchey	1	6	6.0	6	0
Krieg	4	-2	5	0	0
Mason	1	-7	-7.0	-7	0
Sanders	1	-8	-8.0	-8	-
Oilers	541	2414	4.5	47	17
Opponents	414	1573	3.8	77t	12

RECEIVING	No	Yds	Avg	Lg	TD
Wycheck	63	748	11.9	42	4
Davis	43	564	13.1	46	4
Sanders	31	498	16.1	55t	3
Harmon	16	189	11.8	27	0
Mason	14	186	13.3	38	0
Thomas	14	111	7.9	22	0
Roan	12	159	13.3	26	0
Russell	12	141	11.8	23	1
E. George	7	44	6.3	15	1
Kent	6	55	9.2	19	1
R. Lewis	1	7	7.0	7	0
Norgard	1	2	2.0	2t	1
Oilers	220	2704	12.3	55t	15
Opponents	321	3898	12.1	59t	21
INTERCEPTIONS	No	Yds	Avg	Lg	TD
Robertson	5	127	25.4	48	0
D. Lewis	5	115	23.0	47t	1
D Walker	2	53	26.5	39t	1

INTERCEPTION	S	No	Yds	Avg	Lg	TD
Robertson		5	127	25.4	48	0
D. Lewis		5	115	23.0	47t	1
D. Walker		2	53	26.5	39t	1
R. Jones		1	24	24.0	24	0
Bowden		1	9	9.0	9	0
Bishop		0	0	0.0	0	0
Oilers		14	328	23.4	48	2
Opponents		13	48	3.7	24	0
PUNTING N	o Yds	Avg	Net	ТВ	In Lg	В

Roby	73	3049	41.8	35.6	1	25	59	0
Del Greco	1	32	32.0	12.0	1	0	32	0
Oilers	74	3081	41.6	35.3	2	25	59	0
Opponents	69	3007	43.6	38.0	7	22	64	0
DUNIT DETU	2014	MI.		Mal-	A			TD

PUNT RETURNS	No	FC	Yds	Avg	Lg	TD
Gray	17	10	144	8.5	30	0
Mason	13	3	95	7.3	29	0
Archie	1	0	5	5.0	5	0
Robertson	1	0	0	0.0	0	0
Oilers	32	13	244	7.6	30	0
Opponents	36	23	430	11.9	52	0
KICKOFF RETUR	NS	No	Yds	Avg	Lg	TD

Mason	26	551	21.2	54	0
Thomas	17	346	20.4	33	0
Gray	8	185	23.1	33	0
Archie	2	24	12.0	15	0
Roan	2	20	10.0	12	0
Harmon	1	16	16.0	16	0
Layman	1	5	5.0	5	0
Wycheck	1	3	3.0	3	0
Oilers	58	1150	19.8	54	0
Opponents	71	1528	21.5	51	0

FIELD GOALS	1-19	20-29	30-39	40-49	50+
Del Greco	2/2	6/6	10/11	7/14	2/2
Oilers	2/2	6/6	10/11	7/14	2/2
Opponents	0/0	7/9	8/9	7/11	0/1

Del Greco: (30G, 37G, 33G) (24G, 37G, 43N) (45G, 41N) (43N, 37G, 47G, 26G) (37G, 43G) (40N, 47G, 45G, 19G) () (52G, 42G) (33N, 36G, 41N) (31G, 44N) (41N, 35G) (51G) (29G, 19G) () (25G, 40G) (34G, 29G, 26G)

Opponents: (46N) (25N, 23G, 22G, 29G) (38G, 46N, 42G, 49G, 34G, 36G) (48N, 48G, 25G, 44G) (38G) () (43N) () (30G, 30G, 37G) (42G, 40G) (23G) (36B) () (26G, 40G) (50B, 27B) (23G,

Holmes 7.0, G. Walker 7.0, Ford 5.0, Bowden 2.5, Lyons 2.5, Evans 2.0, Hall 2.0, Roberson 2.0, Bishop 1.5, S. Jackson 1.0, Jones 1.0, Marts 1.0, Stewart 0.5

Oilers 35.0, Opponents 32.0

## TACKLES (Solo-Assists-Total)

Wortham (61-36-97), Bowden (53-31-84), Bishop 68-14-82), D. Walker (56-12-68), Robertson (44-18-62), Lewis (48-11-59), Ford (38-12-50), Marts 39-11-50), G. Walker 31-13-44), Jackson (34-7-41), Cook (25-8-33), Holmes (28-5-33), Stewart (26-6-32), Evans (23-3-26), L. Jones (21-5-26), Roberson (16-9-25), Lyons (12-8-20), Barnes (9-2-11), Dorsett (5-3-8), Hall (6-2-8), Robinson (7-1-8), McCullough (4-0-4), Halapin (3-0-3), R. Jones (2-0-2), Killens (1-0-1), Thomas (1-0-1)

Team Totals: 661-217-878

### **USUAL STARTING LINEUP**

#### **OFFENSE** Chris Sanders (81) WR Brad Hopkins (72) Bruce Matthews (74)

C RG Mark Stepnoski (53) Kevin Donnalley (77) RT Jon Runyan (75) Frank Wycheck (88) WR Willie Davis (84) Steve McNair (9) QB Eddie George (27) HB Michael Roan (80)

### DEFENSE

Anthony Cook (78) IT Gary Walker (96) Henry Ford (92) RT RE James Roberson (90) LLB Joe Bowden (58) MLB Barron Wortham (52) Lonnie Marts (56) RLB Denard Walker (25) LCB RCB Darryll Lewis (29) SS Blaine Bishop (23) Marcus Robertson (31) FS

#### **SPECIALISTS**

Al Del Greco (3) Reggie Roby (7)

Pro Bowl All-Pro

GM: Floyd Reese; Head Coach: Jeff Fisher Asst. Coaches: Les Steckel (off. coord./QB), Gregg Williams (def. coord.), Bart Andrus (off. asst./qual. control), Greg Brown (DB), O'Neill Gilbert (LB), Jerry Gray (def. asst./qual. control), George Henshaw (off. line/TE), Alan Lowry (WR), Mike Munchak (OL), Rex Norris (DL), Russ Purnell (ST), Sherman Smith (RB), Steve Watterson (strength & rehab.)

## AMERICAN FOOTBALL CONFERENCE STANDINGS

AFC EAST	W	L	Т	PCT.
New England	10	6	0	.625
* Miami	9	7	0	.563
N.Y. Jets	9	7	0	.563
Buffalo	6	10	0	.375
Indianapolis	3	13	0	.188
AFC CENTRAL	W	L	Т	Pct.
Pittsburgh	11	5	0	.688
<ul> <li>Jacksonville</li> </ul>	11	5	0	.688
Tennessee	8	8	0	.500
Cincinnati	7	9	0	.438
Baltimore	6	9	1	.406
AFC WEST	W	L	Т	Pct.
Kansas City	13	3	0	.813
* Denver	12	4	0	.750
Seattle	8	8	0	.500
Oakland	4	12	0	.250
San Diego	4	12	0	.250

## NATIONAL FOOTBALL CONFERENCE STANDINGS

VV		- 1	PCI.
10	5	1	.656
8	7	1	.531
6	9	1	.406
6	10	0	.375
4	12	0	.250
W	L	Т	Pct.
13	3	0	.813
10	6	0	.625
9	7	0	.563
9	7	0	.563
4	12	0	.250
W	L	Т	Pct.
13	3	0	.813
7	9	0	.438
7	9	0	.438
6	10	0	.375
5	11	0	.313
	8 6 6 4 W 13 10 9 9 4 W 13 7 7	10 5 8 7 6 9 6 10 4 12 W L 13 3 10 6 9 7 9 7 4 12 W L 13 3 7 9 6 10	10 5 1 8 7 1 6 9 1 6 10 0 4 12 0 W L T 13 3 0 10 6 0 9 7 0 9 7 0 9 7 0 4 12 0 W L T 13 3 0 7 9 0 7 9 0 6 10 0

\* Wild Card for Playoffs

NEC EAST

PASSING	Att	Cmp	Pct	Yards	Yds/Att	TD	Int	Lg	Sk/Yds	Rating
McNair	415	216	52.0	2665	6.42	14	13	85t	31/190	70.4
Krieg	2	1	50.0	2	1.0	0	0	2	0/0	56.3
Ritchey	2	2	100.0	15	7.5	0	0	11	1/9	97.9
Davis	1	1	100.0	22	22.0	1	0	22t	0/0	158.3
Oilers	420	220	52.4	2704	6.44	15	13	55t	32/199	71.6
Opponents	543	321	59.1	3898	7.18	21	14	59t	35/240	83.4

#### 1996 SEASON (8-LACE AFC CENTRAL (TIED)

DATE	OPPONENT	SCORE	W/L	ATT
Sep. 1	KANSAS CITY	19-20	L	27,725
Sep. 8	at Jacksonville	34-27	W	66,468
Sep. 15	BALTIMORE	29-13	W	20,082
Sep. 22	BYE			
Sep. 29	at Pittsburgh	16-30	L	58,608
Oct. 6	at Cincinnati	30-27*	W	44,680
Oct. 13	at Atlanta	23-13	W	35,401
Oct. 20	PITTSBURGH	23-13	W	50,337
Oct. 27	SAN FRANCISCO	9-10	L	53,664
Nov. 3	at Seattle	16-23	L	36,320
Nov. 10	at New Orleans	31-14	W	34,121
Nov. 17	MIAMI	20-23	L	47,358
Nov. 24	CAROLINA	6-31	L	20,107
Dec. 1	at NY Jets	35-10	W	21,731
Dec. 8	JACKSONVILLE	17-23	L	20,196
Dec. 15	CINCINNATI	13-21	L	15,131
Dec. 22	at Baltimore	24-21	W	52,704
* Overtime				
			_	

	TITANS	OPP
Total First Downs	287	271
Rushing	110	78
Passing	157	169
Penalty	20	24
3rd Down: Made/Att	79/206	70/199
3rd Down Pct.	38.3	35.2
4th Down: Made/Att	7/11	4/12
4th Down Pct.	63.6	33.3
Possession Avg.	32:02	27:58
Total Net Yards	5048	4610
Avg. Per Game	315.5	288.1
Total Plays	972	956
Avg. Per Play	5.2	4.8
Net Yards Rushing	1950	1385
Avg. Per Game	121.9	86.6
Total Rushes	475	397
Net Yards Passing	3098	3225
Avg. Per Game	193.6	201.6
Sacked/Yards Lost	34/198	35/242
Gross Yards	3296	3467
Att./Comp.	463/272	524/312
Completion Pct.	58.7	59.5
Had Intercepted	15	12
Punts/Average	68/43.7	75/41.0
Net Punting Avg.	68/38.0	75/35.1
Penalties/Yards	91/812	88/672
Fumbles/Ball Lost	26/15	29/14
Touchdowns	35	35
Rushing	12	5
Passing	22	24
Returns	1	6

Oilers		105	79	6	7 9	1	3	345
Opponents		64	78	4	8 12	9	0	319
SCORING	TD	RU	PA	RT	PAT	FG	S	TP
Del Greco	0	0	0	0	35/35	32/38	0	131
George	8	8	0	0			0	48
Davis	6	0	6	0			0	36
Wycheck	6	0	6	0			0	36
Sanders	4	0	4	0			0	24
Harmon	3	1	2	0			0	18
McNair	2	2	0	0			0	12
Russell	2	0	2	0			0	12
Floyd	1	0	1	0			0	6
D. Lewis	1	0	0	1			0	6
Norgard	1	0	1	0			0	6
Thomas	1	1	0	0			0	6
Jackson	0	0	0	0			1	2
Team	0	0	0	0			1	2
Oilers	35	12	22	1	35/35	32/38	2	345
Opponents	35	5	24	6	32/32	25/33	0	319

# 2-point conversions: Oilers 0-0, Opponents 1-3

BY PERIODS

RUSHING	No	Yds	Avg	Lg	TD
George	335	1368	4.1	76	8
McNair	31	169	5.5	24t	2
Thomas	49	151	3.1	24t	1
Harmon	29	131	4.5	25	1
Chandler	28	113	4.0	16	0
Davis	1	15	15.0	15	0
Wycheck	2	3	1.5	3	0
Oilers	475	1950	4.1	76	12
Opponents	397	1385	3.5	26	5

Opponents	`	1303	3.3	20	3					
PASSING	Att	Cmp	Pct	Yards	Yds/Att	TD	Int	Lg	Sk/Yds	Rating
Chandler	320	184	57.5	2099	6.56	16	11	63t	25/153	79.7
McNair	143	88	61.5	1197	8.37	6	4	83t	9/45	90.6
Oilers	463	272	58.7	3296	7.12	22	15	83t	34/198	83.0
Opponents	524	312	59.5	3467	6.62	24	12	86t	35/242	85.0

-8 REGULA	R S	EASC	ON, O	-0 PL	YOF	FS) • 3F	RD PL
RECEIVING			No	Yds	Avg	Lg	TD
Wycheck			53	511	9.6	29	6
Sanders			48	882	18.4	83t	4
Harmon			42	488	11.6	43	2
Davis			39	464	11.9	49	6
Russell			34	421	12.4	29	2
George			23	182	7.9	17	0
Thomas			13	128	9.8	33	0
Floyd			10	145	14.5	63t	1
R. Lewis			7	50	7.1	18	0
Wilson			2	24	12.0	14	0
Norgard			1	1	1.0	1t	1_
Oilers			272	3296	12.1	83t	22
Opponents			312	3467	11.1	86t	24
INTERCEPTION	SNIC		No	Yds	A	1	TD
D.Lewis	JNS		5	103	Avg 20.6	<b>Lg</b> 53	1
Robertson			4	44	11.0	27	0
Dishman			1	7	7.0	7	0
Bishop			1	6	6.0	6	0
Robinson			1	2	2.0	2	0
Oilers			12	162	13.5	53	1
Opponents			15	222	14.8	42t	3
-  -							-
PUNTING	No	Yds	Avg		TB	In Lg	В
Roby	67	2973	44.4		7	25 68	1_
Oilers	68	2973	43.7		7	25 68	1
Opponents	75	3073	41.0	35.1	8	16 62	0
PUNT RETUR	NS	No	FC	Yds	Avg	Lg	TD
Gray		22	15	205	9.3	40	0
Floyd		7	3	74	10.6	32	0_
Oilers		29	18	279	9.6	40	0
Opponents		31	14	251	8.1	46	0
KICKOFF RE	THD	ue.	No	Yds	Avg	Lq	TD
Gray	· OK	10	50	1224	24.5	88	0
Thomas			5	80	16.0	35	0
Harmon			4	69	17.3	20	0
. idillion			7	0.5	17.3	20	0

Archie	2	24	12.0	13	0
McKeehan	2	6	3.0	6	0
Wycheck	2	5	2.5	5	0
Roan	1	13	13.0	13	0
Oilers	66	1421	21.5	88	0
Opponents	78	1675	21.5	47	0
FIELD GOALS	1-19	20-29	30-39	40-49	50+
Del Greco	0/0	7/7	14/16	10/12	1/3
Oilers	0/0	7/7	14/16	10/12	1/3
Opponents	0/0	6/7	13/16	6/9	0/1

**Del Greco**: (34G, 44G, 33G, 22G, 55N) (32G, 29G) (41G, 44G) (47N) (40G, 32G, 49G) (51N, 27G, 35G, 33G) (22G, 32G, 48G) (38G, 56G, 39G) (35G, 36G, 45G, 37B) (25G) (30G, 33G) (24G, 45G) () (44N, 27G) (46G, 34N, 42G) (37G)

Opponents: (35G, 43G) (38G, 37G, 31N) () (33G, 36G, 36G) (42G, 31G, 40G) () (26G, 38N, 29G) (27G) (25G, 35G, 47N, 44G, 23N) (29G, 49G) (39N, 34G, 44G, 29G) (49G) (30G) (51N, 34G, 38G, 31G) (47N) ()

## SACKS

Cook 7.5, Barrow 6.0, Walker 5.5, Young 4.0, Bowden 3.0, Roberson 3.0, Jackson 2.0, Wortham 2.0, Ford 1.0, Mix 1.0 Oilers 35.0, Opponents 34.0

TACKLES (Solo-Assists-Total)
Bishop (73-36-109), Barrow (67-39-106), Robertson (57-25-82),
Wortham (49-29-78), Bowden (46-27-73), D. Lewis (56-13-69), Dishman (42-15-57), Jackson (36-9-45), Walker (30-15-45), Cook (25-19-44), Ford (24-15-39), Robinson (22-9-31), Young (15-11-26), Roberson (14-12-26), L. Jones (12-2-14), Evans (4-7-11), Mix (6-2-8), Mills (3-5) Stewart (5-0-5), Cole (4-0-4), Barnes (3-1-4), Halapin (2-0-2), Burton (1-0-1), A. Smith (0-1-1) Team Totals: 596-289-885

### **USUAL STARTING LINEUP**

#### **OFFENSE** Chris Sanders (81) WR Brad Hopkins (72)

Bruce Matthews (74)

Mark Stepnoski (53) RG Kevin Donnalley (77) RT Irv Eatman (75) Roderick Lewis (88) WR Willie Davis (86) Chris Chandler (12) QB Steve McNair (9) RB Eddie George (27)

Frank Wycheck (89)

LT

LG

FΒ

Anthony Cook (78) LE LT Gary Walker (96) RT Henry Ford (92) RE Robert Young (99) LLB Joe Bowden (58) Barron Wortham (52) MLB RLB Micheal Barrow (56) LCB Cris Dishman (28) RCB Darryll Lewis (29) Blaine Bishop (23) SS Marcus Robertson (31)

#### **SPECIALISTS**

Al Del Greco (3) Reggie Roby (7)

#### ADDITIONAL PRO BOWL (SPECIAL TEAMS) John Henry Mills

Pro Bowl All-Pro

GM: Floyd Reese; Head Coach: Jeff Fisher Asst. Coaches: Jerry Rhome (off. coord.), Steve Sidwell (def. coord.), Dick Coury (off. asst./passing game), Alan Lowry (def. asst./qual. control), Mike Munchak (off. asst./ qual. control), Rex Norris (DL), Rod Perry (DB), Russ Purnell (ST), Warren "Rennie" Simmons (OL), Sherman Smith (RB), Les Steckel (WR/TE), Steve Watterson (strength & rehab.), Gregg Williams (LB)

## AMERICAN FOOTBALL CONFERENCE STANDINGS

AFC EAST	W	L	Т	PCT.
New England	11	5	0	.688
* Buffalo	10	6	0	.625
<ul> <li>* Indianapolis</li> </ul>	9	7	0	.563
Miami	8	8	0	.500
N.Y. Jets	1	15	0	.063
AFC CENTRAL	W	L	Т	Pct.
Pittsburgh	10	6	0	.625
<ul> <li>Jacksonville</li> </ul>	9	7	0	.563
Cincinnati	8	8	0	.500
Houston	8	8	0	.500
Baltimore	4	12	0	.250
AFC WEST	W	L	Т	Pct.
Denver	13	3	0	.813
Kansas City	9	7	0	.563
San Diego	8	8	0	.500
Oakland	7	9	0	.438
Seattle	7	9	0	.438

# NATIONAL FOOTBALL CONFERENCE STANDINGS

NFC EAST	w	L	Т	PCT.
Dallas	10	6	0	.625
* Philadelphia	10	6	0	.625
Washington	9	7	0	.563
Arizona	7	9	0	.438
N.Y. Giants	6	10	0	.375
NFC CENTRAL	W	L	Т	Pct.
Green Bay	13	3	0	.813
<ul> <li>Minnesota</li> </ul>	9	7	0	.563
Chicago	7	9	0	.438
Tampa Bay	6	10	0	.375
Detroit	5	11	0	.313
NFC WEST	W	L	Т	Pct.
Carolina	12	4	0	.750
<ul> <li>* San Francisco</li> </ul>	12	4	0	.750
St. Louis	6	10	0	.375
Atlanta	3	13	0	.188
New Orleans	3	13	0	.188

# 1995 SEASON (7-9 REGULAR SEASON, 0-0 PLAYOFFS) • 2ND PLACE AFC CENTRAL (TIED)

DATE	OPPONENT	SCORE	W/L	ATT
Sep. 3	at Jacksonville	10-3	W	72,363
Sep. 10	PITTSBURGH	17-34	L	44,122
Sep. 17	CLEVELAND	7-14	L	36,077
Sep. 24	at Cincinnati	38-28	W	46,332
Oct. 1	JACKSONVILLE	16-17	L	36,346
Oct. 8	at Minnesota	17-23*	L	56,430
Oct. 15	BYE			
Oct. 22	at Chicago	32-35	L	63,545
Oct. 29	TAMPA BAY	19-7	W	31,489
Nov. 5	at Cleveland	37-10	W	57,881
Nov. 12	CINCINNATI	25-32	L	32,998
Nov. 19	at Kansas City	13-20	L	77,576
Nov. 26	DENVER	42-33	W	36,113
Dec. 3	at Pittsburgh	7-21	L	56,013
Dec. 10	DETROIT	17-24	L	35,842
Dec. 17	NY JETS	23-6	W	35,873
Dec. 24	at Buffalo	28-17	W	45,253
* Overtime				

	TITANS	OPP
Total First Downs	295	267
Rushing	109	85
Passing	157	157
Penalty	29	25
3rd Down: Made/Att	99/228	71/212
3rd Down Pct.	43.4	33.5
4th Down: Made/Att	7/12	5/15
4th Down Pct.	58.3	33.3
Possession Avg.	32:12	27:48
Total Net Yards	4905	4651
Avg. Per Game	306.6	290.7
Total Plays	1046	983
Avg. Per Play	4.7	4.7
Net Yards Rushing	1664	1526
Avg. Per Game	104.0	95.4
Total Rushes	478	400
Net Yards Passing	3241	3125
Avg. Per Game	202.6	195.3
Sacked/Yards Lost	32/271	30/200
Gross Yards	3512	3325
Att./Comp.	536/314	553/289
Completion Pct.	58.6	52.3
Had Intercepted	18	21
Punts/Average	79/40.3	86/42.4
Net Punting Avg.	79/34.6	86/36.1
Penalties/Yards	98/791	118/962
Fumbles/Ball Lost	36/20	28/17
Touchdowns	38	38
Rushing	12	11
Passing	22	24
Returns	4	3

Oilers		70	103	8	5 9	0	0	348
Opponents		83	98	3	6 10	1	6	324
COORING		ъ.,		БТ	DAT		_	
SCORING	TD	RU	PA	RT	PAT	FG	S	TP
Del Greco	0	0	0	0	33/33	27/31	0	114
Sanders	9	0	9	0			0	54
Jeffires	8	0	8	0			0	48
R. Thomas	7	5	2	0			0	44
Butts	4	4	0	0			0	24
Chandler	2	2	0	0			0	14
Wycheck	2	1	1	0			0	12
Bishop	1	0	0	1			0	6
Cecil	1	0	0	1			0	6
D. Lewis	1	0	0	1			0	6
T. McNair	1	0	1	0			0	6
Robinson	1	0	0	1			0	6
Seabron	1	0	1	0			0	6
Cook	0	0	0	0			1	2
Oilers	38	12	22	4	33/33	27/31	1	348
Opponents	38	11	24	3	35/35	19/24	2	324

BY PERIODS 1 2 3 4 OT PTS

2-point conversions: Chandler, R. Thomas, Oilers 2-5, Opponents 0-2

RUSHING	No	Yds	Avg	Lg	TD
R. Thomas	251	947	3.8	74t	5
Brown	86	293	3.4	21	0
Butts	71	185	2.6	9	4
T. McNair	19	136	7.2	22	0
Chandler	28	58	2.1	9	2
S. McNair	11	38	3.5	13	0
Furrer	8	20	2.5	11	0
Hannah	1	5	5.0	5	0
Wycheck	1	1	1.0	1t	1

Sanders			2	-19	-9.5	-6	6	0
Oilers			478	1664	3.5	74	t	12
Opponents			400	1526	3.8	60	t	11
RECEIVING			No	Yds	Avg	Lo	1	TD
Jeffires			61	684	11.2	35		8
T. McNair			60	501	8.4	25		1
Wycheck			40	471	11.8	36		1
R. Thomas			39	204	5.2	19		2
Sanders			35	823	23.5	76		9
Russell			24	321	13.4	57		0
R. Lewis			16	116	7.3	16		0
Seabron			12	167	13.9	34		1
			10			42		
Hannah				142	14.2			0
Roan			8	46	5.8	1		0
Brown			6	16	2.7			0
Butts			2	10	5.0	10		0
Lundy			1	11	11.0	11		0
Oilers				3512	11.2	76		22
Opponents			289	3325	11.5	76	t	24
INTERCEPTI	ONS		No	Yds	Avg	Lg	1	TD
D. Lewis			6	145	24.2	98	t	1
Cecil			3	35	11.7	20	t	1
Dishman			3	17	5.7	17	7	0
Barnes			2	6	3.0	6	3	0
Harris			2	0	0.0	(	)	0
Jackson			2	0	0.0	(	)	0
Bishop			1	62	62.0	62	t	1
Robinson			1	49	49.0	49		1
Davidson			1	3	3.0		3	0
Oilers			21	317	15.1	98		4
Opponents			18	265	14.7	32		1
Opponents			10	203	17.7	32		
PUNTING	No	Yds	Avg	Net	ТВ	In	Lg	В
Camarillo	77	3165	41.1	34.8	8	26	60	1
Del Greco	1	15	15.0	15.0	0	0	15	0
Oilers	79	3180	40.3	34.6	8	26	60	1
Opponents	86	3645	42.4	36.1	10	29	58	0
PUNT RETUR	RNS	No	FC	Yds	Avg	Lg		TD
Gray		30	20	303	10.1	20	)	0
Hannah		5	1	36	7.2	11	1	0
Oilers		35	21	339	9.7	20	)	0
Opponents		35	17	288	8.2	72	t	1
•								

Olicia	33		333	3.1	20	U
Opponents	35	17	288	8.2	72t	1
KICKOFF RETU	JRNS	No	Yds	Avg	Lg	TD
Gray		53	1183	22.3	54	0
R. Thomas		3	48	16.0	23	0
Butts		2	14	7.0	14	0
Lundy		2	28	14.0	17	0
Barnes		1	-4	-4.0	-4	0
Bowden		1	6	6.0	6	0
R. Lewis		1	5	5.0	5	0
Wortham		1	3	-3.0	-3	0
Oilers		64	1277	20.0	54	0
Opponents		78	1467	18.8	47	0
FIELD GOALS		1-19	20-29	30-39	40-49	50+
Del Greco		3/3	3/3	8/8	10/12	3/5

FILLD GOALS	1-19	20-23	30-33	40-43	JUT
Del Greco	3/3	3/3	8/8	10/12	3/5
Oilers	3/3	3/3	8/8	10/12	3/5
Opponents	0/0	7/7	5/7	6/8	1/2
Dol Groco: (10G) (43	C) (41N) (	200 531	C 33C	52NI\ (100	2

**Del Greco:** (19G) (43G) (41N) (29G, 53G, 32G, 52N) (19G, 50G, 44G) (46N, 39G) (19G, 45G, 41G, 50N, 39G) (44G, 45G, 37G) (40G, 34G, 34G, 23G) () () () (47G) (49G, 53G, 24G) (39G,

Opponents: (36N, 26G) (42G, 40G) () () (22G) (38G) (28G, 22G, 47G, 35G) (38N) (50N, 20G) (33G, 49G, 27G) (47G, 21G) (56G, 48N, 35G) () (36G, 49N) () (44G)

SACKS
Cook 4.5, Ford 4.5, Robinson 3.5, Barrow 3.0, Walker 2.5, Davidson 2.0, Montgomery 2.0, Bishop 1.5, McGhee 1.5, Bowden 1.0, Childress 1.0, Jackson 1.0, D. Lewis 1.0. Wortham 1.0 Oilers 30.0, Opponents 32.0

TACKLES (Solo-Assists-Total)
Bishop (75-22-97), Barrow (54-32-86), Robinson (48-24-72), Cecil (44-16-60), D. Lewis (50-8-58), Dishman (48-10-58), Bowden (38-13-51), Montgomery (26-20-46), Ford (27-16-43), Wortham (23-15-38), Walker (22-10-32), Davidson (16-16-32), Barnes (21-2-23), Cook (13-9-22), Jackson (17-4-21), O. Harris (10-9-19), Veasey (14-3-17), Childress (8-7-15), A. Smith (5-2-7), McGhee (4-3-7), T. Hunter (6-0-6), Evans (2-1-3), Robertson (2-0-2), Hall(1-1-2), Logan (1-0-1) Team Totals: 575-243-818

PASSING	Att	Cmp	Pct	Yards	Yds/Att	TD	Int	Lg	Sk/Yds	Rating
Chandler	356	225	63.2	2460	6.91	17	10	76t	21/173	87.8
Furrer	99	48	48.5	483	4.88	2	7	48	5/35	40.1
McNair	80	41	51.3	569	7.11	3	1	53	6/63	81.7
Camarillo	1	0	0.0	0	0.00	0	0	0	0/0	39.6
Oilers	536	314	58.6	3512	6.55	22	18	76t	32/271	77.9
Opponents	553	289	52.3	3325	6.01	24	21	76t	30/200	69.3

#### **USUAL STARTING LINEUP** OFFENSE

OI I LIN	J <u>L</u>
WR	Haywood Jeffires (84)
LT	Brad Hopkins (72)
LG	Bruce Matthews (74)
С	Mark Stepnoski (53)
RG	Kevin Donnalley (77)
RT	David Williams (73)
	Irv Eatman (75)
TE	Frank Wycheck (89)
WR	Chris Sanders (81)
OB	Chris Chandler (12)

Rodney Thomas (20)

Todd McNair (48)

RB

FΒ

ᄕ	Renny Davidson (90)
	Anthony Cook (78)
LT	Gary Walker (86)
	Ray Childress (79)
RT	Glenn Montgomery (94)
RE	Henry Ford (92)
LLB	Eddie Robinson (50)
MLB	Micheal Barrow (56)
RLB	Joe Bowden (58)
LCB	Cris Dishman (28)
RCB	Darryll Lewis (29)
SS	Blaine Bishop (23)
FS	Chuck Cecil (26)

### **SPECIALISTS**

Al Del Greco (3) Rich Camarillo (16)

Pro Bowl All-Pro

GM: Floyd Reese; Head Coach: Jeff Fisher

Asst. Coaches: Jerry Rhome (off. coord.), Steve Sidwell (def. coord.), Larry Beightol (OL), Dick Coury (off. asst./passing game), Mike Munchak (off. asst./qual. control), Rex Norris (DL), Clancy Pendergast (def. asst./qual. control), Rod Perry (DB), Russ Purnell (ST), Sherman Smith (RB), Les Steckel (WR/TE), Trooper Taylor (minority intern), Steve Watterson (strength & rehab.), Gregg Williams (LB)

#### AMERICAN FOOTBALL CONFERENCE STANDINGS AFC FAST w PCT. 1

Buffalo	10	6	0	.625
* Indianapolis	9	7	0	.563
* Miami	9	7	0	.563
New England	6	10	0	.375
N.Y. Jets	3	13	0	.188
AFC CENTRAL	W	L	Т	Pct.
Pittsburgh	11	5	0	.688
Cincinnati	7	9	0	.438
Houston	7	9	0	.438
Cleveland	5	11	0	.313
Jacksonville	4	12	0	.250
AFC WEST	W	L	Т	Pct.
Kansas City	13	3	0	.813
<ul> <li>* San Diego</li> </ul>	9	7	0	.563
Seattle	8	8	0	.500
Denver	8	8	0	.500
Oakland	8	8	0	.500

# NATIONAL FOOTBALL CONFERENCE STANDINGS

NFC EAST	W	L	Т	PCT.
Dallas	12	4	0	.750
* Philadelphia	10	6	0	.625
Washington	6	10	0	.375
N.Y. Giants	5	11	0	.313
Arizona	4	12	0	.250
AFC CENTRAL	W	L	Т	Pct.
Green Bay	11	5	0	.688
* Detroit	10	6	0	.625
Chicago	9	7	0	.563
Minnesota	8	8	0	.500
Tampa Bay	7	9	0	.438
AFC WEST	W	L	Т	Pct.
San Francisco	11	5	0	.688
* Atlanta	9	7	0	.563
St. Louis	7	9	0	.438
Carolina	7	9	0	.438
New Orleans	7	9	0	.438

# 1994 SEASON (2-14 REGULAR SEASON, 0-0 PLAYOFFS) • 4TH PLACE AFC CENTRAL

DATE	OPPONENT	SCORE	W/L	ATT
Sep. 4	at Indianapolis	21-45	L	47,372
Sep. 11	at Dallas	17-20	L	64,402
Sep. 18	BUFFALO	7-15	L	55,424
Sep. 25	CINCINNATI	20-13	W	44,253
Oct. 3	at Pittsburgh	14-30	L	57,274
Oct. 9	BYE			
Oct. 13	CLEVELAND	8-11	L	50-364
Oct. 24	at Philadelphia	6-21	L	65,233
Oct. 30	at L.A. Raiders	14-17	L	40,473
Nov. 6	PITTSBURGH	9-12*	L	47,822
Nov. 13	at Cincinnati	31-34	L	54,908
Nov. 21	NY GIANTS	10-13	L	53,201
Nov. 27	at Cleveland	10-34	L	65,088
Dec. 4	ARIZONA	12-30	L	39,821
Dec. 11	SEATTLE	14-16	L	31,453
Dec. 18	at Kansas City	9-31	L	79,319
Dec. 24	NY JETS	24-10	W	31,176
* Overtime				
	OPP			

	TITANS	OPP
Total First Downs	278	275
Rushing	97	112
Passing	158	132
Penalty	23	31
3rd Down: Made/Att	78/224	80/219
3rd Down Pct.	34.8	36.5
4th Down: Made/Att	9/18	3/10
4th Down Pct.	50.0	30.0
Possession Avg.	29:06	30:54
Total Net Yards	4481	4915
Avg. Per Game	280.1	307.2
Total Plays	1036	971
Avg. Per Play	4.3	5.1
Net Yards Rushing	1682	2120
Avg. Per Game	105.1	132.5
Total Rushes	417	540
Net Yards Passing	2799	2795
Avg. Per Game	174.9	174.7
Sacked/Yards Lost	65/417	31/168
Gross Yards	3216	2963
Att./Comp.	554/274	400/221
Completion Pct.	49.5	55.3
Had Intercepted	17	14
Punts/Average	96/42.9	82/42.0
Net Punting Avg.	96/36.4	82/36.9
Penalties/Yards	115/959	102/807
Fumbles/Ball Lost	42/25	20/12
Touchdowns	25	37
Rushing	10	17
Passing	13	18
Returns	2	2

SCORING TD RU PA RT PAT FG S T	SCORING TO
Del Greco 0 0 0 18/18 16/20 0 6	Del Greco (
Jeffires 6 0 6 0 0 4	Jeffires 6
G. Brown 5 4 1 0 0 3	3. Brown 5
White 4 3 1 0 0 2	White 4
Givins 2 0 1 1 0 1	Givins 2
Slaughter 2 0 2 0 0	Slaughter 2
Tolliver 2 2 0 0 0	Tolliver 2
Carter 1 0 1 0 0	Carter 1
Coleman 1 0 1 0 0	Coleman 1
Dishman 1 0 0 1 0	Dishman 1
Richardson 1 1 0 0 0	Richardson 1
R. Brown 0 0 0 0 0	R. Brown (
Lathon 0 0 0 0 1	_athon (
Oilers 25 10 13 2 18/18 16/20 1 22	Oilers 25
Opponents 37 17 18 2 34/35 30/31 1 35	Opponents 37

2-point conversions: Jeffires 3, R. Brown, Oilers 4-7, Opponents 2-2

RUSHING	No	Yds	Avg	Lg	TD
White	191	757	4.0	33	3
G. Brown	169	648	3.8	18	4
Richardson	30	217	7.2	18	1
Tolliver	12	37	3.1	10	2
Carlson	10	17	1.7	6	0
Tillman	2	12	6.0	9	0
Coleman	1	2	2.0	2	0
Wellman	1	-3	-3.0	-3	0
Givins	1	-5	-5.0	-5	0
Oilers	417	1682	4.0	33	10
Opponents	540	2120	3.9	52	17

RECEIVING			No	Yds	Avg	Lg		TD
Slaughter			68	846	12.4	57	,	2
Jeffires			68	783	11.5	50	)	6
Givins			36	521	14.5	76	t	1
White			21	188	9.0	41		1
Coleman			20	298	14.9	81		1
G. Brown			18	194	10.8	24	ŀ	1
Carter			11	74	6.7	19	)	1
Wellman			10	112	11.2	25	5	0
McNair			8	78	9.8	21		0
R. Lewis			4	48	12.0	19	)	0
R. Brown			4	34	8.5	11		0
Hannah			3	24	8.0	11		0
Maston			2	12	6.0	10	)	0
Mills			1	4	4.0	4	ļ.	0
Oilers				3216	11.7	81		13
Opponents			221	2963	13.4	55	j	18
INTERCEPT	IONS		No	Yds	Avg	Lo		TD
D. Lewis			5	57	11.4	20		0
Dishman			4	74	18.5	38	3	1
Robertson			3	90	30.0	41		0
Bishop			1	21	21.0	21		0
St. Jackson			1	0	0.0	C	)	0
Oilers			14	242	17.3	41		1
Opponents			17	188	11.1	41		0
PUNTING	No	Yds	Avg	Net	TB	In	Lg	В
Camarillo	96	4115	42.9	36.4	9	35	58	0
Oilers	96	4115	42.9	36.4	9	35	58	0
Opponents	82	3443	42.0	36.9	7	31	56	0
PUNT RETU	RNS	No	FC	Yds	Avg	Lo		TD
Givins		37	9	210	5.7	78		1
Hannah		9	0	58	6.4	13		0
Coleman		2	2	13	6.5	10		0
Dishman		1	0	0	0.0	(		0
Robertson		1	1	0	0.0	C	)	0

Robertson	1	1	0	0.0	0	0
Oilers	50	12	281	5.6	78t	1
Opponents	50	16	438	8.8	82t	1
KICKOFF RETU	JRNS	No	Yds	Avg	Lg	TD
McNair		23	481	20.9	44	0
Mills		15	282	18.8	34	0
St. Jackson		14	285	20.4	40	0
White		8	167	20.9	28	0
Hannah		5	116	23.2	39	0
Tillman		4	51	12.8	19	0
Bishop		2	18	9.0	11	0
Teeter		2	9	4.5	9	0
Givins		1	27	27.0	27	0
Oilers		74	1436	19.4	44	0
Opponents		48	832	17.3	35	0

FIELD GOALS	1-19	20-29	30-39	40-49	50+
Del Greco	0/0	4/5	4/4	7/8	1/3
Oilers Opponents	0/0 0/0	4/5 10/10	4/4 7/7	7/8 11/11	1/3 2/3

Del Greco: (55N) (41G) () (45G, 24G) (48N) (29N) (21G, 24G) (52N) (32G, 49G, 38G) (34G) (43G) (42G) (38G) () (48G) (28G, 50G, 42G)

**Opponents:** (42G) (45G, 29G) (37G, 42G, 48G, 29G, 48G) (21G, 49G) (42G, 25G, 22G) (50N, 35G) () (35G) (50G, 39G, 37G, 40G) (50G, 40G) (26G, 37G) (37G, 23G) (25G, 23G) (40G) (21G) (49G)

### SACKS

Lathon 8.5, Childress 6.0, Davidson 6.0, Montgomery 3.0, Barrow 2.5, A. Smith 2.5, Bishop 1.5, St. Jackson 1.0 Oilers 31.0, Opponents 65.0

TACKLES (Solo-Assists-Total)

A. Smith (97-45-142), Bishop (75-37-112), Robertson (80-31-111), Barrow (57-37-94), Childress (49-19-68), Davidson (47-21-68), Dishman (53-13-66), Robinson (41-25-66), Montgomery (45-19-64), D. Lewis (43-12-55), Lathon (36-16-52), McDowell (18-6-24), Wortham (15-7-22), Roberts (15-4-19), Bowden (7-6-13), St. Jackson (10-2-12), Ford (10-1-11), Teeter (7-0-7), Orlando (5-1-6), McCants (3-2-5), Davis (2-0-2), Faryniarz (1-0-1)

Team Totals: 716-304-1020

PASSING	Att	Cmp	Pct	Yards	Yds/Att	TD	Int	Lg	Sk/Yds	Rating
Tolliver	240	121	50.4	1287	5.36	6	7	44	27/166	62.6
Richardson	181	94	51.9	1202	6.64	6	6	76t	23/136	70.3
Carlson	132	59	44.7	727	5.51	1	4	81	15/115	52.2
Camarillo	1	0	0.00	0	0.00	0	0	0	0/0	39.6
Oilers	554	274	49.5	3216	5.81	13	17	81	65/417	62.5
Opponents	400	221	55.3	2963	7.41	18	14	55	31/168	79.4

#### **USUAL STARTING LINEUP** OFFENSE

0	<u>-</u>
WR	Haywood Jeffires (80)
WR	Webster Slaughter (84)
LT	Brad Hopkins (72)
LG	John Flannery (55)
С	Bruce Matthews (74)
RG	Kevin Donnalley (77)
RT	David Williams (75)
TE	Pat Carter (85)
WR	Ernest Givins (81)
QB	Billy Joe Tolliver(11)
	Cody Carlson (14)
	Bucky Richardson (7)
RB	Lorenzo White (44)
ED	O D (00)

Gary Brown (33)

#### **DEFENSE**

LE	Kenny Davidson (90)
LT	Ray Childress (79)
RT	Glenn Montgomery (94)
RE	Lamar Lathon (57)
LLB	Eddie Robinson (50)
MLB	Al Smith (54)
RLB	Micheal Barrow (56)
LCB	Cris Dishman (28)
RCB	Darryll Lewis (29)
SS	Blaine Bishop (23)
FS	Marcus Robertson (31)

### **SPECIALISTS**

Al Del Greco (3) Rich Camarillo (16)

# Pro Bowl

All-Pro

GM: Floyd Reese; Head Coach: Jack Pardee (10 games), Jeff Fisher (six games)

Asst. Coaches: Kevin Gilbride (asst. head coach/off.), Dick Coury (off. coord.), Jeff Fisher (def. coord.\*), Charlie Baggett (WR), Tom Bettis (DB), Frank Bush (qual. control), Frank Novak (ST/RB), Jim Stanley (DL), Steve Watterson (strength & rehab.), Gregg Williams (LB), Bob Young (OL)

#### AMERICAN FOOTBALL CONFERENCE STANDINGS AFC FAST w PCT.

Miami	10	6	0	.625
* New England	10	6	0	.625
Indianapolis	8	8	0	.500
Buffalo	7	9	0	.438
N.Y. Jets	6	10	0	.375
AFC CENTRAL	W	L	Т	Pct.
Pittsburgh	12	4	0	.750
* Cleveland	11	5	0	.688
Cincinnati	3	13	0	.188
Houston	2	14	0	.125
AFC WEST	W	L	Т	Pct.
San Diego	11	5	0	.688
* Kansas City	9	7	0	.563
L.A. Raiders	9	7	0	.563
Denver	7	9	0	.438
Seattle	6	10	0	.375

## NATIONAL FOOTBALL CONFERENCE STANDINGS

NFC EAST	W	L	Т	PCT.
Dallas	12	4	0	.750
N.Y. Giants	9	7	0	.563
Arizona	8	8	0	.500
Philadelphia	7	9	0	.438
Washington	3	13	0	.188
NFC CENTRAL	W	L	Т	Pct.
Minnesota	10	6	0	.625
<ul> <li>* Green Bay</li> </ul>	9	7	0	.563
* Detroit	9	7	0	.563
<ul><li>* Chicago</li></ul>	9	7	0	.563
Tampa Bay	6	10	0	.375
NFC WEST	W	L	Т	Pct.
San Francisco	13	3	0	.813
New Orleans	7	9	0	.438
Atlanta	7	9	0	.438
L.A. Rams	4	12	0	.250

<sup>\*</sup> Wild Card for Playoffs

<sup>\*</sup> Coord. for first 10 games; head coach last six games

# 1993 SEASON (12-4 REGULAR SEASON, 0-1 PLAYOFFS) • 1ST PLACE AFC CENTRAL

DATE	OPPONENT	SCORE	W/L	ATT
Sep. 5	at New Orleans	21-33	L	69,029
Sep.12	KANSAS CITY	30-0	W	59,780
Sep. 19	at San Diego	17-18	L	58,519
Sep. 26	L.A. RAMS	13-28	L	53,072
Oct. 3	BYE			
Oct. 11	at Buffalo	7-35	L	79,613
Oct. 17	at New England	28-14	W	51,037
Oct. 24	CINCINNATI	28-12	W	50,039
Oct. 31	BYE			
Nov. 7	SEATTLE	24-14	W	50,447
Nov. 14	at Cincinnati	38-3	W	42,347
Nov. 21	at Cleveland	27-20	W	71,668
Nov. 28	PITTSBURGH	23-3	W	61,238
Dec. 5	ATLANTA	33-17	W	58,186
Dec. 12	CLEVELAND	19-17	W	58,720
Dec. 19	at Pittsburgh	26-17	W	57,592
Dec. 25	at San Francisco	10-7	W	61,744
Jan. 2	NY JETS	24-0	W	61,040
Jan. 16	KANSAS CITY	20-28	L	64,011
* Overtime				

		TITAN	_		000
Total First Downs		TITAN:			289
Rushing		10	-		73
Passing		20			184
Penalty		20			32
3rd Down: Made/Att		94/21			64/208
3rd Down Pct.		44.			30.8
4th Down: Made/Att		3/1			12/24
4th Down Pct.		25.			50.0
Possession Avg.		31:4	-		28:12
Total Net Yards		565	-		4874
Avg. Per Game		353.	6		304.6
Total Plays		106	6		1003
Avg. Per Play		5.	3		4.9
Net Yards Rushing		179	2		1273
Avg. Per Game		112.	0		79.6
Total Rushes		40	9		369
Net Yards Passing		386	6		3601
Avg. Per Game		241.	6		225.1
Sacked/Yards Lost		43./27	9		52/313
Gross Yards		414	5		3914
Att./Comp.		614/35	7	5	82/302
Completion Pct.		58.	1		51.9
Had Intercepted		2	5		296
Punts/Average		56/45.	-	-	79/43.7
Net Punting Avg.		56/38.	-	7	79/36.9
Penalties/Yards		132/100	-	1	03/791
Fumbles/Ball Lost		37/2	-		32/17
Touchdowns		4	•		26
Rushing			1		9
Passing			3		16
Returns			6		1
BY PERIODS 1	2	3	4	ОТ	PTS

DI I LINIODO				_	<u> </u>	<del>,                                    </del>		1 10
Oilers		68	131		5 9		0	368
Opponents		40	73	5	0 7	5	0	238
SCORING	TD	RU	PA	RT	PAT	FG	s	TP
Del Greco	0	0	0	0	39/40	29/34	0	126
G. Brown	8	6	2	0			0	48
Jeffires	6	0	6	0			0	36
Slaughter	5	0	5	0			0	30
Givins	4	0	4	0			0	24
Duncan	3	0	3	0			0	18
Carlson	2	2	0	0			0	12
White	2	2	0	0			0	12
Childress	1	0	0	1			0	6
Dishman	1	0	0	1			0	6
Harris	1	0	1	0			0	6
Jackson	1	0	0	1			0	6
Lewis	1	0	0	1			0	6
Moon	1	1	0	1			0	6
Orlando	1	0	0	1			0	6
Robertson	1	0	0	1			0	6
Tillman	1	0	1	0			0	6
Wellman	1	0	1	0			0	6
Oilers	40	11	26	6	39/40	29/34	1	368
Opponents	26	9	16	1	25/26	19/28	0	238

RUSHING	No	Yds	Avg	Lg	TD
G. Brown	195	1002	5.1	26	6
White	131	465	3.5	14	2
Moon	48	145	3.0	35	1
Tillman	9	94	10.4	34	0

PASSING	Att	Cmp	Pct	Yards	Yds/Att	TD	Int	Lg	Sk/Yds	Rating
Moon	520	303	58.3	3485	6.70	21	21	80t	34/218	75.2
Carlson	90	51	56.7	605	6.72	2	4	47	8/53	66.2
Richardson	4	3	75.0	55	13.75	0	0	34	1/8	116.7
Oilers	614	357	58.1	4145	6.75	23	25	80t	43/279	74.2
Opponents	582	302	51.9	3914	6.73	16	26	53t	52/313	63.9

(12-4 REGULAR	SEAS	JN, U-1	I PLA	TOFFS	)•15
Carlson	14	41	2.9	10t	2
Givins	6	19	3.2	16	0
Maston	1	10	10.0	10	0
Richardson	2	9	4.5	11	0
Wellman	2	6	3.0	4	0
Coleman	1	1	1.0	1	0
Oilers	409	1792	4.4	35	11
Opponents	369	1273	3.4	29	9
RECEIVING	No	Yds	Avg	Lg	TD
Slaughter	77	904	11.7	41	5
Givins	68	887	13.0	80t	4
Jeffires	66	753	11.4	66t	6
Duncan	41	456	11.1	47	3
White	34	229	6.7	20	0
Wellman	31	430	13.9	44	1
G. Brown	21	240	11.4	38t	2
Coleman	9	129	14.3	25	0
Harris	4	53	13.3	17t	1
R. Brown	2	30	15.0	26	0
Maston	1	14	14.0	14	0
Norgard	1	13	13.0	13	0
Tillman	1	4	4.0	4t	1
Drewrey	1	3	3.0	3	0
Oilers	357	4145	11.6	80t	23
Opponents	302	3914	13.0	53t	16
INTERCEPTIONS	No	Yds	Avg	Lg	TD
Robertson	7	137	19.6	69	0
Dishman	6	74	12.3	30	0
Jackson	5	54	10.8	22t	1

INTERCEPTIONS	No	Yds	Avg	Lg	1	TD
Robertson	7	137	19.6	69	)	0
Dishman	6	74	12.3	30	)	0
Jackson	5	54	10.8	22	t	1
Orlando	3	68	22.7	38	t	1
McDowell	3	31	10.3	13	3	0
Lewis	1	47	47.0	47	t	1
Bishop	1	1	1.0	1		0
Oilers	26	412	15.8	69	)	3
Opponents	25	309	12.4	42	2	0
PUNTING No	Yds Avg	Net	TB	In	Lg	В
Montgomery 54 2	2462 45.6	39.1	5	13	77	0

Sullivan (TM)	2	73	36.5	26.5	1	1	37	0
Oilers	56	2535	45.3	38.7	6	14	77	0
Opponents	79	3454	43.7	36.9	13	15	71	1
PUNT RETUR	NS	No	FC	Yds	Avg	L	g	TD
Drewrey		41	19	275	6.7	1	8	0
Oilers		41	19	275	6.7	1	8	0

Opponents	28	5	249	8.9	30	U
KICKOFF RET	URNS	No	Yds	Avg	Lg	TD
Drewrey		15	293	19.5	34	0
Mills		11	230	20.9	37	0
Coleman		3	37	12.3	16	0
G. Brown		2	29	14.5	16	0
Oilers		31	589	19.0	37	0
Opponents		60	1062	17.7	36	0

FIELD GOALS	1-19	20-29	30-39	40-49	50+
Del Greco	0/0	13/13	8/9	4/5	4/7
Oilers	0/0	13/13	8/9	4/5	4/7
Opponents	1/1	6/7	5/6	4/9	3/5

**Del Greco:** (50N) (25G, 22G, 50G) (27G) (52G, 25G) () () () () (33G, 51G, 39G) (39G) (34N, 28G, 30G) (43G, 21G, 28G) (52G, 43G, 56N, 52N, 21G, 36G) (27G, 48G, 49G, 25G) (41N, 34G, 22G, 33G, 21G) (24G) (38G)

Opponents: (28G, 37G, 18G, 47G) (46N) (34G, 34G, 27G, 27G, 36G, 27G) (47N) (54N) (42B) (53G,50G) () (46G) (21G, 44G) (42G) (30G) (53G, 46N, 56N) (26G) (47N, 24B) (36N)

Jones 13.0, Fuller 10.0, Childress 9.0, Gl. Montgomery 6.0, L. Williams 3.0, Lathon 2.0, Marshall 2.0, Barrow 1.0, Bishop 1.0, McDowell 1.0, Robinson 1.0, Teeter 1.0, Bowden 1.0

Oilers 52.0, Opponents 43.0

## TACKLES (Solo-Assists-Total)

Smith (67-28-95), Robertson (62-20-82), Dishman (68-10-78), McDowell (56-19-75), Childress (45-13-58), Robinson (42-15-57), Jackson (45-10-55), S. Jones (42-12-54), Gl. Montgomery (35-10-45), Lathon (29-10-39), Fuller (29-8-37), Marshall (28-9-37), Bowden (19-9-28), Bishop (24-3-27), Barrow (21-5-26), Orlando (16-2-18), L. Williams (8-8-16), Lewis (13-1-14), T. Brown (4-0-4), McCants (4-0-4), Teeter (3-2-5), Hoage (3-0-3) Team Totals: 663-194-857

#### **USUAL STARTING LINEUP**

#### **OFFENSE**

Haywood Jeffires (84) WR Webster Slaughter (89) WR Brad Hopkins (72) Mike Munchak (63) Bruce Matthews (74) LG С RG Doug Dawson (66) RT David Williams (73) WR Ernest Givins (81)
Curtis Duncan (80) WR QB Warren Moon (1) RB Gary Brown (33)

Lorenzo White (44)

William Fuller (95) LE LT Ray Childress (79) RT Glenn Montgomery (94) RE Sean Jones (96) LLB Eddie Robinson (50) MLB Al Smith (54) RLB Wilber Marshall (58) LCB Cris Dishman (28) Steve Jackson (24) Bubba McDowell (25) RCB SS Marcus Robertson (31)

#### **SPECIALISTS**

Al Del Greco (3) Greg Montgomery (9)

Pro Bowl All-Pro

AFC EAST

**GM:** Mike Holovak; **Head Coach:** Jack Pardee **Asst. Coaches:** Kevin Gilbride (off. coord.), Buddy Ryan (def. coord.), Charlie Baggett (WR), Tom Bettis (DB), Frank Bush (qual. control), Ronnie Jones (LB), Frank Novak (RB), Jim Stanley (DL), Steve Watterson (strength & rehab.), Gregg Williams (ST), Bob Young (OL)

# AMERICAN FOOTBALL CONFERENCE STANDINGS

PCT.

w

Buffalo	12	4	0	.750
Miami	9	7	0	.563
N.Y. Jets	8	8	0	.500
New England	5	11	0	.313
Indianapolis	4	12	0	.250
AFC CENTRAL	W	L	Т	Pct.
Houston	12	4	0	.750
<ul> <li>Pittsburgh</li> </ul>	9	7	0	.563
Cleveland	7	9	0	.438
Cincinnati	3	13	0	.188
AFC WEST	W	L	Т	Pct.
Kansas City	11	5	0	.688
<ul> <li>L.A. Raiders</li> </ul>	10	6	0	.625
* Denver	9	7	0	.563
San Diego	8	8	0	.500
Seattle	6	10	0	.375

# NATIONAL FOOTBALL CONFERENCE STANDINGS

NFC EAST	W	L	Т	PCT.
Dallas	12	4	0	.750
<ul> <li>N.Y. Giants</li> </ul>	11	5	0	.688
Philadelphia	8	8	0	.500
Phoenix	7	9	0	.438
Washington	4	12	0	.250
NFC CENTRAL	W	L	Т	Pct.
Detroit	10	6	0	.625
* Minnesota	9	7	0	.563
<ul> <li>* Green Bay</li> </ul>	9	7	0	.563
Chicago	7	9	0	.438
Tampa Bay	5	11	0	.313
NFC WEST	W	L	Т	Pct.
San Francisco	10	6	0	.625
New Orleans	8	8	0	.500
Atlanta	6	10	0	.375
L.A. Rams	5	11	0	.313

# 1992 SEASON (10-6 REGULAR SEASON, 0-1 PLAYOFFS) • 2ND PLACE AFC CENTRAL

DATE	OPPONENT	SCORE	W/L	ATT
Sep. 6	PITTSBURGH	24-29	L	63,713
Sep. 13	at Indianapolis	20-10	W	44,851
Sep. 20	KANSAS CITY	23-20*	W	60,955
Sep. 27	SAN DIEGO	27-0	W	57,491
Oct. 4	BYE			
Oct. 11	at Cincinnati	38-24	W	54,254
Oct. 18	at Denver	21-27	L	74,827
Oct. 25	CINCINNATI	26-10	W	58,701
Nov. 1	at Pittsburgh	20-21	L	58,074
Nov. 8	CLEVELAND	14-24	L	57,348
Nov. 15	at Minnesota	17-13	W	56,726
Nov. 22	at Miami	16-19	L	63,597
Nov. 26	at Detroit	24-21	W	73,711
Dec. 7	CHICAGO	24-7	W	62,193
Dec. 13	GREEN BAY	14-16	L	57,285
Dec. 20	at Cleveland	17-14	W	59,898
Dec. 27	BUFFALO	27-3	W	61,742
Jan. 3	at Buffalo	38-41*	L	75,141
* Overtime				

	TITANS	OPP
Total First Downs	339	254
Rushing	101	93
Passing	217	139
Penalty	21	22
3rd Down: Made/Att	72/170	68/194
3rd Down Pct.	42.4	35.1
4th Down: Made/Att	3/9	7/14
4th Down Pct.	33.3	50.0
Possession Avg.	31:09	28:51
Total Net Yards	5655	4211
Avg. Per Game	353.4	263.2
Total Plays	958	907
Avg. Per Play	5.9	4.6
Net Yards Rushing	1626	1634
Avg. Per Game	101.6	102.1
Total Rushes	353	412
Net Yards Passing	4029	2577
Avg. Per Game	251.8	161.1
Sacked/Yards Lost	32/202	50/321
Gross Yards	4231	2898
Att./Comp.	573/373	445/248
Completion Pct.	65.1	55.7
Had Intercepted	23	20
Punts/Average	55/45.2	68/43.2
Net Punting Avg.	55/37.3	68/38.6
Penalties/Yards	111/824	114/886
Fumbles/Ball Lost	28/12	24/11
Touchdowns	41	28
Rushing	10	6
Passing	27	20
Returns	4	2

BY PERIODS		1	2		3	4 C	T	PTS
Oilers		81	75	8	30 11	3	3	352
Opponents		23	96	5	60 8	9	0	258
SCORING	TD	RU	PA	RT	PAT	FG	S	TP
Del Greco	0	0	0	0	41/41	21/27	0	104
Givins	10	0	10	0			0	60
Jeffires	9	0	9	0			0	54
White	8	7	1	0			0	48
Slaughter	4	0	4	0			0	24
L. Harris	2	0	2	0			0	12
G. Brown	1	1	0	0			0	6
Carlson	1	1	0	0			0	6
Childress	1	0	0	1			0	6
Duncan	1	0	1	0			0	6
Fuller	1	0	0	1			0	6
McDowell	1	0	0	1			0	6
Meads	1	0	0	1			0	6
Moon	1	1	0	0			0	6
Oilers	41	10	27	4	41/41	21/27	1	352
Opponents	28	6	20	2	27/28	21/26	0	258

BY PERIODS

RUSHING	No	Yds	Avg	Lg	TD
White	265	1226	4.6	44	7
Moon	27	147	5.4	23	1
G. Brown	19	87	4.6	26	1
Carlson	27	77	2.9	13	1
Givins	7	75	10.7	44	0
Slaughter	3	20	6.7	10	0
L. Harris	1	8	8.0	8	0
Tillman	1	1	1.0	1	0
Richardson	1	-1	-1.0	-1	0
Gr. Montgomery	2	-14	-7.0	0	0
Oilers	353	1626	4.6	44	10
Opponents	412	1634	4.0	67t	6

RECEIVING			No	Yds	Avg	Lg		TD
Jeffires			90	913	10.1	47	,	9
Duncan			82	954	11.6	72		1
Givins			67	787	11.7	41		10
White			57	641	11.2	69	t	1
Slaughter			39	486	12.5	36	t	4
L. Harris			35	435	12.4	47	,	2
Coleman			2	10	5.0	6	;	0
G. Brown			1	5	5.0	5	,	0
Oilers		;	373	4231	11.3	72	:	27
Opponents		:	248	2898	11.7	771		20
INTERCEPT	IONS		No	Yds	Avg	Lg		TD
Gray			6	24	4.0	22	:	0
McDowell			3	52	17.3	26	t	1
Dishman			3	34	11.3	17	•	0
Jackson			3	18	6.0	18	;	0
Robertson			1	27	27.0	27	•	0
A. Smith			1	26	26.0	26	i	0
Dumas			1	0	0.0	C	)	0
Graf			1	0	0.0	C	)	0
Jones			1	0	0.0	C	)	0
Oilers			20	181	9.1	27	•	1
Opponents			23	367	16.0	57	,	0
PUNTING	No	Yds	Ava	Net	TB	In	La	В

Oilers	55 24	187 45	5.2 37.	39	14	66 2
Opponents	68 29	939 43	3.2 38.	6 6	23	65 1
PUNT RETUR	NS No	FC	Yds	Avg	Lg	TD
Slaughter	20	8	142	7.1	20	0
Coleman	7	4	35	5.0	19	0
C. Harris	6	0	17	2.8	13	0
Oilers	33	12	194	5.9	20	0
Opponents	31	2	255	8.2	25	0
-  -  -  -  -  -  -  -  -  -  -  -  -  -	-	_				-
KICKOFF RET	TURNS	No	Yds	Avg	Lg	TD
Coleman		14	290	20.7	28	0
C. Harris		10	206	20.6	42	0
Tillman		10	157	15.7	33	0
Lewis		8	171	21.4	26	0
Slaughter		1	21	21.0	21	0
G. Brown		1	15	15.0	15	0
Gl. Montgomer	ry	1	13	13.0	13	0
Flannery		1	12	12.0	12	0
Oilers		46	885	19.2	42	0
Opponents		63	989	15.7	35	0
FIELD GOALS	3	1-19	20-29	30-39	40-49	50+
Del Greco		3/3	8/9	5/6	4/8	1/1
Oilers		3/3	8/9	5/6	4/8	1/1
		0.10		= 10		

Opponents	0/0	0/1	170	3/1	3/4
<b>Del Greco:</b> (36G) (27G, (39G) (43N) (27G, 47N)	. ,			, ,	,
23G (11NI) (46NI 20G) (1	OC) /) //7/	2) (28C	19(2)		

**Opponents:** (30G, 25G, 37G) (37G) (31G, 52G, 20N) () (29G, 43N) (45G, 28G) (24G) ( ) (44G, 52N) (42G, 51G) (38G, 40G, 29G, 52G) ( ) ( ) (39G, 36G, 20G) (42N) (40G, 33N)

SACKS
Childress 13.0, L. Williams 11.0, Jones 8.5, Fuller 8, Lathon 1.5, McDowell 1.5, Alm 1.0, Graf 1.0, Jackson 1.0, Lewis 1.0, Robinson 1.0, A. Smith 1.0, Gl. Montgomery 0.5

Oilers 50.0, Opponents 32.0

Montgomery 53 2487

## TACKLES (Solo-Assists-Total)

A. Smith (68-52-120), Childress (64-26-90), J. Gray (56-15-71), McDowell (56-15-71), Robertson (39-32-71), Lathon (40-14-54), Robinson (33-21-54), Jones (34-19-53), Fuller (42-10-52), Dishman (27-13-40), Alm (24-11-35), L. Williams (24-11-35), Jackson (22-11-33), Lewis (21-6-27), Graf (13-9-22), Dumas (13-6-19), D. Smith (11-4-15), Peguee (2-6-8), Meads (2-5-7), Gl. Montgomery (5-1-6), Seale (5-0-5), T. Brown (4-1-5), Orlando (2-3-5), R. Johnson (2-3-5), Roberts (1-0-1), Veasey (1-0-1)

Oilers:(611-294-905)

#### **USUAL STARTING LINEUP** OFFENSE

WR	Haywood Jeffires (84)
WR	Webster Slaughter (89)
	Leonard Harris (83)
LT	Don Maggs (78)
LG	Mike Munchak (63)
С	Bruce Matthews (74)
RG	Doug Dawson (66)
RT	David Williams (73)
WR	Ernest Givins (81)
WR	Curtis Duncan (80)
OB	Warren Moon (1)

Cody Carlson (6)

Lorenzo White (44)

### DEFENSE

RB

LE	William Fuller (95)
LT	Ray Childress (79)
RT	Jeff Alm (76)
	Doug Smith (99)
RE	Sean Jones (96)
LLB	Lamar Lathon (57)
MLB	Al Smith (54)
MLB RLB	Al Smith (54) Eddie Robinson (50)
RLB	Eddie Robinson (50)
RLB LCB	Eddie Robinson (50) Cris Dishman (28)

### **SPECIALISTS**

Al Del Greco (3) Greg Montgomery (9)

coord.), Bob Young (OL)

Pro Bowl All-Pro

GM: Mike Holovak; Head Coach: Jack Pardee Asst. Coaches: Kevin Gilbride (off. coord.), Jim Eddy (def. coord.), Frank Bush (LB), Frank Novak (RB), Chris Palmer (WR), Richard Smith (ST/asst. OL), Jim Stanley (DL), Steve Watterson (strength & rehab.), Gregg Williams (qual. control

## AMERICAN FOOTBALL CONFERENCE STANDINGS

W	L	Т	PCT.
11	5	0	.688
11	5	0	.688
9	7	0	.563
4	12	0	.250
2	14	0	.125
W	L	Т	Pct.
11	5	0	.688
10	6	0	.625
7	9	0	.438
5	11	0	.313
W	L	Т	Pct.
11	5	0	.688
10	6	0	.625
8	8	0	.500
7	9	0	.438
2	14	0	.125
	11 11 9 4 2 <b>W</b> 11 <b>10</b> 7 5 <b>W</b> 11 10 8 7	111 5 111 5 9 7 4 12 2 14 W L 111 5 10 6 7 9 5 11 W L 111 5 10 6 8 7 9	111 5 0 111 5 0 9 7 0 4 12 0 2 14 0 W L T 111 5 0 10 6 0 7 9 0 5 11 0 W L T 111 5 0 10 6 0 8 8 0 7 9 0

# NATIONAL FOOTBALL CONFERENCE STANDINGS

NFC EAST	VV	L	- 1	PCI.
Dallas	13	3	0	.813
<ul> <li>* Philadelphia</li> </ul>	11	5	0	.688
* Washington	9	7	0	.563
N.Y. Giants	6	10	0	.375
Phoenix	4	12	0	.250
NFC CENTRAL	W	L	Т	Pct.
Minnesota	11	5	0	.688
Green Bay	9	7	0	.563
Tampa Bay	5	11	0	.313
Chicago	5	11	0	.313
Detroit	5	11	0	.313
NFC WEST	W	L	Т	Pct.
San Francisco	14	2	0	.875
<ul> <li>New Orleans</li> </ul>	12	4	0	.750
Atlanta	6	10	0	.375
I A Rame	6	10	Λ	375

\* Wild Card for Playoffs

NEC EAST

PASSING	Att	Cmp	Pct	Yards	Yds/Att	TD	Int	Lg	Sk/Yds	Rating
Moon	346	224	64.7	2521	7.29	18	12	72	16/105	89.3
Carlson	227	149	65.6	1710	7.53	9	11	65	15/90	81.2
Richardson	0	0	0.0	0	0.0	0	0	0	1/7	0
Oilers	573	373	65.1	4231	7.38	27	23	72	32/202	86.1
Opponents	445	248	55.7	2898	6.51	20	20	77t	50/321	71.9

#### **1991 SEASON** ST PLACE AFC CENTRAL

DATE	OPPONENT	SCORE	W/L	ATT
Sep. 1	L.A. RAIDERS	47-17	W	61,367
Sep. 8	at Cincinnati	30-7	W	56,463
Sep. 16	KANSAS CITY	17-7	W	61,058
Sep. 22	at New England	20-24	L	30,702
Sep. 29	BYE			
Oct. 6	DENVER	42-14	W	59,145
Oct. 13	at NY Jets	23-20	W	70,758
Oct. 20	at Miami	17-13	W	60,705
Oct. 27	CINCINNATI	25-3	W	58,634
Nov. 3	at Washington	13-16*	L	55,096
Nov. 10	DALLAS	26-23*	W	63,001
Nov. 17	CLEVELAND	28-24	W	58,155
Nov. 24	at Pittsburgh	14-26	L	45,795
Dec. 2	PHILADELHIA	6-13	L	62,141
Dec. 8	PITTSBURGH	31-6	W	59,225
Dec. 15	at Cleveland	17-14	W	55,680
Dec. 21	at NY Giants	20-24	L	63,421
Dec. 29	NY JETS	17-10	W	61,485
Jan. 4	at Denver	24-26	L	75,301
* Overtime				

	TITANS	OPP
Total First Downs	353	280
Rushing	99	94
Passing	236	163
Penalty	18	23
3rd Down: Made/Att	97/195	88/219
3rd Down Pct.	49.7	40.2
4th Down: Made/Att	3/9	9/19
4th Down Pct.	33.3	47.4
Possession Avg.	30:28	29:32
Total Net Yards	5987	4757
Avg. Per Game	374.2	297.3
Total Plays	1022	984
Avg. Per Play	5.9	4.8
Net Yards Rushing	1366	1540
Avg. Per Game	85.4	96.3
Total Rushes	331	407
Net Yards Passing	4621	3217
Avg. Per Game	288.8	201.1
Sacked/Yards Lost	24/183	45/305
Gross Yards	4804	3522
Att./Comp.	667/411	532/310
Completion Pct.	61.6	58.3
Had Intercepted	21	20
Punts/Average	53/41.7	74/42.1
Net Punting Avg.	53/36.6	74/36.6
Penalties/Yards	99/784	109/797
Fumbles/Ball Lost	33/19	27/18
Touchdowns	46	26
Rushing	16	8
Passing	24	17
Returns	6	1

Oilers		43	129	6	4 14	7 :	3	386
Opponents		53	81	5	9 5	5 :	3	251
SCORING	TD	RU	PA	RT	PAT	FG	s	TP
							0	
Howfield	0	0	0	0	25/29	13/18	-	64
Pinkett	10	9	1	0			0	60
Del Greco	0	0	0	0	16/16	10/13	0	46
Jeffires	7	0	7	0			0	42
Givins	5	0	5	0			0	30
Duncan	4	0	4	0			0	24
Hill	4	0	4	0			0	24
White	4	4	0	0			0	24
T. Jones	2	0	2	0			0	12
Moon	2	2	0	0			Ō	12
Brown	1	1	0	0			0	6
Coleman	1	Ö	1	0			0	6
Dishman	1	0	0	1			0	6
	1			1				
Dumas		0	0	!			0	6
Lathon	1	0	0	1			0	6
Lewis	1	0	0	1			0	6
McDowell	1	0	0	1			0	6
A. Smith	1	0	0	1			0	6
Oilers	46	16	24	6	41/46	23/31	0	386
Opponents	26	8	17	1	26/26	23/29	0	251

BY PERIODS

RUSHING	No	Yds	Avg	Lg	TD
Pinkett	171	720	4.2	32	9
White	110	465	4.2	20	4
Brown	8	85	10.6	39t	1
Moon	33	68	2.1	12	2
Givins	4	30	7.5	23	0

PASSING	Att	Cmp	Pct	Yards	Yds/Att	TD	Int	Lg	Sk/Yds	Rating
Moon	655	404	61.7	4690	7.16	23	21	61t	23/174	81.7
Carlson	12	7	58.3	114	9.50	1	0	68t	1/9	118.1
Oilers	667	411	61.6	4804	7.20	24	21	68t	24/183	82.3
Opponents	532	310	58.3	3522	6.62	17	20	80t	45/305	73.2

(11-5 REG	ULA	AK SE	ASI	JN, 1-1	PLA	(TOFFS)	• 15
Hill			1	1	1.0	1	0
Carlson			4	-3	-0.8	0	0
Oilers			331	1366	4.1	39t	16
Opponents			407	1540	3.8	24	8
RECEIVING			No	Yds	Avg	Lq	TD
Jeffires			100	1181	11.8	44	7
Hill			90	1109	12.3	61t	4
Givins			70	996	14.2	49	5
Duncan			55	588	10.7	42	4
Pinkett			29	228	7.9	36t	1
White			27	211	7.8	20	0
T. Jones			19	251	13.2	68t	2
Coleman			11	138	12.5	26	1
Harris			8	101	12.6	29	0
Brown			2	1	0.5	4	0
Oilers			411	4804	11.7	68t	24
Opponents			310	3522	11.4	80t	17
INTERCEPTION	ONS		No	Yds	Avg	Lg	TD
Dishman			6	61	10.2	43	0
McDowell			4	31	7.8	23	0
Orlando			4	18	4.5	18	0
Lathon			3	77	25.7	52t	1
Lewis			1	33	33.0	33t	1
Dumas			1	19	19.0	19	0
A. Smith			1	16	16.0	16	0
Oilers			20	255	12.8	52t	2
Opponents			21	296	14.1	47	0
PUNTING	No	Yds	Av	g Net	тв	In Lg	В
PUNTING Montgomery	<b>No</b> 48	<b>Yds</b> 2105	<b>Av</b>		<b>TB</b> 4	In Lg	<b>B</b>
Montgomery Sullivan	48 3	2105 106	43 35	.9 36.8 .3 32.3	4 0	13 60 1 37	2
Montgomery Sullivan Oilers	48 3 <b>53</b>	2105 106 <b>2211</b>	43 35 <b>41</b>	.9 36.8 .3 32.3 . <b>7 36.6</b>	4 0 <b>4</b>	13 60 1 37 14 60	2 0 <b>2</b>
Montgomery Sullivan	48 3	2105 106	43 35	.9 36.8 .3 32.3 . <b>7 36.6</b>	4 0	13 60 1 37	2
Montgomery Sullivan Oilers	48 3 <b>53</b> <b>74</b>	2105 106 2211 3115	43 35 41 42 FC	.9 36.8 .3 32.3 .7 36.6 .1 36.6	4 0 4 8 Avg	13 60 1 37 14 60 22 64	2 0 <b>2</b>
Montgomery Sullivan Oilers Opponents  PUNT RETUR Coleman	48 3 <b>53</b> <b>74</b>	2105 106 2211 3115 No 22	43 35 41 42 FC 8	.9 36.8 .3 32.3 .7 36.6 .1 36.6 Yds 138	4 0 4 8 Avg 6.3	13 60 1 37 14 60 22 64 Lg 24	2 0 2 1 TD
Montgomery Sullivan Oilers Opponents PUNT RETUR Coleman Givins	48 3 <b>53</b> <b>74</b>	2105 106 2211 3115 No 22 11	43 35 41 42 FC 8 0	9 36.8 .3 32.3 .7 36.6 .1 36.6 Yds 138 107	4 0 4 8 Avg 6.3 9.7	13 60 1 37 14 60 22 64 Lg 24 29	2 0 2 1 TD 0
Montgomery Sullivan Oilers Opponents  PUNT RETUR Coleman Givins Duncan	48 3 <b>53</b> <b>74</b>	2105 106 2211 3115 No 22 11 1	43 35 41 42 FC 8 0 3	.9 36.8 .3 32.3 .7 36.6 .1 36.6 Yds 138 107 -1	4 0 4 8 Avg 6.3 9.7 -1.0	13 60 1 37 14 60 22 64 Lg 24 29 -1	2 0 2 1 TD 0 0
Montgomery Sullivan Oilers Opponents  PUNT RETUR Coleman Givins Duncan Jackson	48 3 <b>53</b> <b>74</b>	2105 106 2211 3115 No 22 11 1	43 35 41 42 FC 8 0 3 0	.9 36.8 .3 32.3 .7 36.6 .1 36.6 Yds 138 107 -1 0	4 0 4 8 <b>Avg</b> 6.3 9.7 -1.0 0.0	13 60 1 37 14 60 22 64 Lg 24 29 -1 0	2 0 2 1 TD 0 0 0
Montgomery Sullivan Oilers Opponents PUNT RETUR Coleman Givins Duncan Jackson Robertson	48 3 <b>53</b> <b>74</b>	2105 106 2211 3115 No 22 11 1 1	43 35 41 42 FC 8 0 3 0 0	9 36.8 3 32.3 7 36.6 1 36.6 Yds 138 107 -1 0	4 0 4 8 8 Avg 6.3 9.7 -1.0 0.0	13 60 1 37 14 60 22 64 29 -1 0	2 0 2 1 TD 0 0 0 0
Montgomery Sullivan Oilers Opponents PUNT RETUR Coleman Givins Duncan Jackson Robertson Oilers	48 3 <b>53</b> <b>74</b>	2105 106 2211 3115 No 22 11 1 1 1 1 36	43 35 41 42 FC 8 0 3 0 0	9 36.8 3 32.3 7 36.6 1 36.6 Yds 138 107 -1 0 0	4 0 4 8 8 Avg 6.3 9.7 -1.0 0.0 0.0	13 60 1 37 14 60 22 64 24 29 -1 0 0	2 0 2 1 TD 0 0 0 0 0
Montgomery Sullivan Oilers Opponents PUNT RETUR Coleman Givins Duncan Jackson Robertson	48 3 <b>53</b> <b>74</b>	2105 106 2211 3115 No 22 11 1 1	43 35 41 42 FC 8 0 3 0 0	9 36.8 3 32.3 7 36.6 1 36.6 Yds 138 107 -1 0	4 0 4 8 8 Avg 6.3 9.7 -1.0 0.0	13 60 1 37 14 60 22 64 29 -1 0	2 0 2 1 TD 0 0 0 0
Montgomery Sullivan Oilers Opponents  PUNT RETUR Coleman Givins Duncan Jackson Robertson Oilers Opponents  KICKOFF RE	48 3 53 74 RNS	2105 106 2211 3115 No 22 11 1 1 1 36 29	43 35 41 42 FC 8 0 3 0 0 11 5	.9 36.8 .3 32.3 .7 36.6 .1 36.6 Yds 138 107 -1 0 0 244 192 Yds	4 0 4 8 6.3 9.7 -1.0 0.0 0.0 6.8 6.6	13 60 1 37 14 60 22 64 24 29 -1 0 0 29 17	2 0 2 1 TD 0 0 0 0 0 0 0
Montgomery Sullivan Oilers Opponents  PUNT RETUR Coleman Givins Duncan Jackson Robertson Oilers Opponents  KICKOFF RE Pinkett	48 3 53 74 RNS	2105 106 2211 3115 No 22 11 1 1 1 36 29	43 35 41 42 FC 8 0 3 0 0 11 5 No	.9 36.8 .3 32.3 .7 36.6 .1 36.6 .1 38 .107 1 .0 .0 .244 .192 .Yds .508	4 0 4 8 6.3 9.7 -1.0 0.0 0.0 6.8 6.6 Avg 19.5	13 60 1 37 14 60 22 64 29 -1 0 0 29 17 Lg	2 0 2 1 TD 0 0 0 0 0 0 0 0
Montgomery Sullivan Oilers Opponents  PUNT RETUR Coleman Givins Duncan Jackson Robertson Oilers Opponents  KICKOFF RE	48 3 53 74 RNS	2105 106 2211 3115 No 22 11 1 1 1 36 29	43 35 41 42 FC 8 0 3 0 0 11 5	.9 36.8 .3 32.3 .7 36.6 .1 36.6 Yds 138 107 -1 0 0 244 192 Yds	4 0 4 8 6.3 9.7 -1.0 0.0 0.0 6.8 6.6	13 60 1 37 14 60 22 64 24 29 -1 0 0 29 17	2 0 2 1 TD 0 0 0 0 0 0 0
Montgomery Sullivan Oilers Opponents  PUNT RETUR Coleman Givins Duncan Jackson Robertson Oilers Opponents  KICKOFF RE Pinkett Coleman Brown	48 3 53 74 RNS	2105 106 2211 3115 No 22 11 1 1 1 36 29	43 35 41 42 FC 8 0 0 11 5 No 26 13 3	.9 36.8 .3 32.3 .7 36.6 .1 36.6 .1 38 .107 1 .0 .0 .244 .192 .Yds .508	4 0 4 8 6.3 9.7 -1.0 0.0 0.0 6.8 6.6 Avg 19.5 19.7	13 60 1 37 14 60 22 64 29 -1 0 0 29 17 Lg	2 0 2 1 TD 0 0 0 0 0 0 0 0
Montgomery Sullivan Oilers Opponents PUNT RETUR Coleman Givins Duncan Jackson Robertson Oilers Opponents KICKOFF RE Pinkett Coleman	48 3 53 74 RNS	2105 106 2211 3115 No 22 11 1 1 1 36 29	43 35 41 42 FC 8 0 0 11 5 No 26 13 3 2	.9 36.8 .3 32.3 .7 36.6 .1 36.6 .1 38 .107 1 0 .0 .244 .192         	4 0 4 8 6.3 9.7 -1.0 0.0 0.0 6.8 6.6 Avg 19.5 19.7	13 60 1 37 14 60 22 64 Lg 24 29 -1 0 0 29 17 Lg 41 31	2 0 2 1 1 TD 0 0 0 0 0 0 0 0 0
Montgomery Sullivan Oilers Opponents PUNT RETUR Coleman Givins Duncan Jackson Robertson Oilers Opponents KICKOFF RE Pinkett Coleman Brown Harris V. Jones	48 3 53 74 RNS	2105 106 2211 3115 No 22 11 1 1 1 36 29	43 35 41 42 8 0 0 0 11 5 No 26 13 3 2 1	.9 36.8 .3 32.3 .7 36.6 .1 36.6 Yds 138 107 -1 0 0 244 192 Yds 508 256 30 34 7	4 0 4 8 6.3 9.7 -1.0 0.0 0.0 6.8 6.6 4vg 19.5 19.7 10.0 17.0 7.0	13 60 1 37 14 60 22 64 29 -1 0 0 29 17 Lg 41 31 16 19 7	2 0 2 1 TD 0 0 0 0 0 0 0 0
Montgomery Sullivan Oilers Opponents PUNT RETUR Coleman Givins Duncan Jackson Robertson Oilers Opponents KICKOFF RE Pinkett Coleman Brown Harris V. Jones Flannery	48 3 53 74 RNS	2105 106 2211 3115 No 22 11 1 1 1 36 29	43 35 41 42 8 0 0 0 11 5 No 26 13 3 2 1	.9 36.8 32.3 32.3 32.3 32.3 32.3 36.6 1.1 36.6 Yds 138 107 -1 0 0 244 192 Yds 508 256 30 34 7 0	4 0 4 8 6.3 9.7 -1.0 0.0 0.0 6.8 6.6 Avg 19.5 19.7 10.0 17.0 7.0	13 60 1 37 14 60 22 64 29 -1 0 0 29 17 Lg 41 31 16 19 7	2 0 2 1 TD 0 0 0 0 0 0 0 0 0 0 0 0 0 0 0 0 0 0
Montgomery Sullivan Oilers Opponents PUNT RETUR Coleman Givins Duncan Jackson Robertson Oilers Opponents KICKOFF RE Pinkett Coleman Brown Harris V. Jones	48 3 53 74 RNS	2105 106 2211 3115 No 22 11 1 1 1 36 29	43 35 41 42 8 0 0 0 11 5 No 26 13 3 2 1 1	.9 36.8 .3 32.3 .7 36.6 .1 36.6 Yds 138 107 -1 0 0 244 192 Yds 508 256 30 34 7	4 0 4 8 6.3 9.7 -1.0 0.0 0.0 6.8 6.6 4vg 19.5 19.7 10.0 17.0 7.0	13 60 1 37 14 60 22 64 29 -1 0 0 29 17 Lg 41 31 16 19 7 0	2 0 2 1 1 TD 0 0 0 0 0 0 0 0 0 0 0 0 0 0 0 0 0 0
Montgomery Sullivan Oilers Opponents PUNT RETUR Coleman Givins Duncan Jackson Robertson Oilers Opponents KICKOFF RE Pinkett Coleman Brown Harris V. Jones Flannery	48 3 53 74 RNS	2105 106 2211 3115 No 22 11 1 1 1 36 29	43 35 41 42 8 0 0 0 11 5 No 26 13 3 2 1	.9 36.8 32.3 32.3 32.3 32.3 32.3 36.6 1.1 36.6 Yds 138 107 -1 0 0 244 192 Yds 508 256 30 34 7 0	4 0 4 8 6.3 9.7 -1.0 0.0 0.0 6.8 6.6 Avg 19.5 19.7 10.0 17.0 7.0	13 60 1 37 14 60 22 64 29 -1 0 0 29 17 Lg 41 31 16 19 7	2 0 2 1 TD 0 0 0 0 0 0 0 0 0 0 0 0 0 0 0 0 0 0
Montgomery Sullivan Oilers Opponents  PUNT RETUR Coleman Givins Duncan Jackson Robertson Oilers Opponents  KICKOFF RE Pinkett Coleman Brown Harris V. Jones Flannery Oilers	48 3 53 74 RNS	2105 106 2211 3115 No 22 11 1 1 1 36 29	43 35 41 42 8 0 0 0 11 5 No 26 13 3 2 1 1	.9 36.8 .3 32.3 .7 36.6 .1 36.6 .1 38 .107 .1 0 .0 0 .244 .192 .256 .30 .34 .7 .0 .835 .1071	4 0 4 8 6.3 9.7 -1.0 0.0 6.8 6.6 19.5 19.7 10.0 17.0 0.0	13 60 1 37 14 60 22 64 29 -1 0 0 29 17 Lg 41 31 16 19 7 0	2 0 2 1 1 TD 0 0 0 0 0 0 0 0 0 0 0 0 0 0 0 0 0 0
Montgomery Sullivan Oilers Opponents  PUNT RETUR Coleman Givins Duncan Jackson Robertson Oilers Opponents  KICKOFF RE Pinkett Coleman Brown Harris V. Jones Flannery Oilers Opponents	48 3 53 74 RNS	2105 106 2211 3115 No 22 11 1 1 1 36 29	43 35 41 42 FC 8 0 0 0 11 5 No 26 13 3 2 1 1 1	.9 36.8 .3 32.3 .7 36.6 .1 36.6 .1 38 .107 .1 0 .0 0 .244 .192 .256 .30 .34 .7 .0 .835 .1071	4 0 4 8 8 Avg 6.3 9.7 -1.0 0.0 0.0 6.8 6.6 Avg 19.5 19.7 7.0 0.0 17.0 7.0 0.0 18.2 17.0	13 60 1 37 14 60 22 64 29 -1 0 0 29 17 Lg 41 31 16 19 7 0 41 42	2 0 2 1 1 0 0 0 0 0 0 0 0 0 0 0 0 0 0 0
Montgomery Sullivan Oilers Opponents  PUNT RETUR Coleman Givins Duncan Jackson Robertson Oilers Opponents  KICKOFF RE Pinkett Coleman Brown Harris V. Jones Flannery Oilers Opponents  FIELD GOALS	48 3 53 74 RNS	2105 106 2211 3115 No 22 11 1 1 1 36 29	43 35 41 42 FC 8 0 3 0 0 11 5 No 26 13 3 2 1 1 46 63	.9 36.8 .3 32.3 .7 36.6 .1 36.6 .1 38 .107 1 0 .0 .244 .192 .256 .30 .34 .7 .0 .835 .1071 .20-29 .7/7 .4/5	4 0 4 8 8 Avg 6.3 9.7 -1.0 0.0 0.0 6.8 6.6 Avg 19.5 19.7 10.0 0.0 18.2 17.0 30-39	13 60 1 37 14 60 22 64 29 -1 0 0 29 17 Lg 41 31 16 19 7 0 41 42 40-49	2 0 2 1 1 0 0 0 0 0 0 0 0 0 0 0 0 0 0 0
Montgomery Sullivan Oilers Opponents  PUNT RETUR Coleman Givins Duncan Jackson Robertson Oilers Opponents  KICKOFF RE Pinkett Coleman Brown Harriis V. Jones Flannery Oilers Opponents  Flennery Flannery Flannery Flannery Flannery Flannery Flannery Howfield	48 3 53 74 RNS	2105 106 2211 3115 No 22 11 1 1 1 36 29	43 35 41 42 FC 8 0 3 0 0 11 5 No 26 13 3 2 1 1 46 63	9 36.8 3 32.3 7 36.6 1 36.6 138 107 -1 0 0 244 192 Yds 256 30 30 47 0 835 1071	4 0 4 8 8 8 9.7 -1.0 0.0 0.0 0.0 17.0 17.0 17.0 18.2 17.0 18.2 17.0 18.2 17.0 4/6	13 60 1 37 14 60 22 64 29 -1 0 0 29 17 Lg 41 31 16 19 7 0 41 42 40-49 1/2	2 0 2 1 1 0 0 0 0 0 0 0 0 0 0 0 0 0 0 0

Howfield: (33G, 46G) (19G, 21G, 37G) (53N,23G) (28G, 38G) (32N) (23G) (56N, 26G) (33G, 45N) (24G, 23G, 33N) () () () ()

**Del Greco:** () () () () () () () () (52G, 19G, 22G, 41N, 23G) (25N) () (42G, 47G) (24G, 35N) (27G) (37G, 34G) **Opponents:** (39G) (33B) () (33G) (31B) (21G, 52N, 31G) (34G, 46G) (50N, 20G) (21G, 20G, 41G) (35G, 37G, 45G) (55G) (20G, 28G, 33G, 24G) (23G, 29G) (54G, 36G) (19N) (54G, 40B)

SACKS
Fuller 15.0, S. Jones 10.0, Childress 7.0, L. Williams 3.0, Lathon 2.0, McDowell 2.0, Alm 1.0, Jackson 1.0, Lewis 1.0, Robertson 1.0, A. Smith 1.0, Kozak 0.5, D. Smith 0.5

Oilers 45.0, Opponents 24.0

TACKLES (Solo-Assists-Total)
A. Smith (99-44-143), Lathon (85-30-115), McDowell (65-26-91), Childress (55-20-75), R. Johnson (52-15-67), Dishman (52-13-65), S. Jones (43-17-60), Orlando (35-21-56), Fuller (40-14-54), D. Smith (33-19-52), Meads (28-24-52), Robertson (25-5-30), Lewis (17-9-26), Jackson (19-5-24), L. Williams (11-6-17), Alm (6-3-9), Dumas (2-5-7), Fairs (3-3-6), Graf (3-2-5), Seale (3-1-4), Gl. Montgomery (1-1-2), Kozak (1-1-2)

Team Totals: 678-284-962

**USUAL STARTING LINEUP** 

OFFEN	SE
WR	Haywood Jeffires (84)
WR	Drew Hill (85)
LT	Don Maggs (78)
LG	Mike Munchak (63)
С	Bruce Matthews (74)
RG	Doug Dawson (66)
	John Flannery (55)
RT	David Williams (73)
TE	Ernest Givins (81)
WR	Curtis Duncan (80)
QB	Warren Moon (1)
RB	Allen Pinkett (20)

DEFENSE

LE	William Fuller (95)
LT	Ray Childress (79)
RT	Doug Smith (99)
RE	Sean Jones (96)
LLB	Lamar Lathon (57)
MLB	Al Smith (54)
RLB	Johnny Meads (91)
LCB	Cris Dishman (28)
RCB	Richard Johnson (23)
SS	Bubba McDowell (25)
FS	Bo Orlando (26)

#### **SPECIALISTS**

Al Del Greco (3) lan Howfield (6) Greg Montgomery (9)

Pro Bowl

GM: Mike Holovak; Head Coach: Jack Pardee Asst. Coaches: Kevin Gilbride (off. coord.), Jim Eddy (def. coord.), Frank Novak (RB), Chris Palmer (WR), Richard Smith (ST/LB), Jim Stanley (DL), Pat Thomas (DB), Steve Watterson (strength & rehab.), Gregg Williams (qual. control coord.), Bob Young (OL)

AMERICAN FOO	TBALL C	ONFERE	NCE ST	ANDINGS
AFC EAST	w	L	Т	PCT.
Buffalo	13	3	0	.813
* N.Y. Jets	8	8	0	.500
Miami	8	8	0	.500
New England	6	10	0	.375
Indianapolis	1	15	0	.063
AFC CENTRAL	W	L	Т	Pct.
Houston	11	5	0	.688
Pittsburgh	7	9	0	.438
Cleveland	6	10	0	.375
Cincinnati	3	13	0	.188
AFC WEST	W	L	Т	Pct.
Denver	12	4	0	.750
* Kansas City	10	6	0	.625

# NATIONAL FOOTBALL CONFERENCE STANDINGS

9

.625

563

.250

PCT.

0

Washington	14	2	0	.875
* Dallas	11	5	0	.688
Philadelphia	10	6	0	.625
N.Y. Giants	8	8	0	.500
Phoenix	4	12	0	.250
NFC CENTRAL	W	L	Т	Pct.
Detroit	12	4	0	.750
<ul><li>* Chicago</li></ul>	11	5	0	.688
Minnesota	8	8	0	.500
Green Bay	4	12	0	.250
Tampa Bay	3	13	0	.188
NFC WEST	W	L	Т	Pct.
New Orleans	11	5	0	.688
* Atlanta	10	6	0	.625
San Francisco	10	6	0	.625
L.A. Rams	3	13	0	.188

\* Wild Card for Playoffs

L.A. Raiders

San Diego

Seattle

NFC EAST

# 1990 SEASON (9-7 REGULAR SEASON, 0-1 PLAYOFFS) • 1ST PLACE AFC CENTRAL (TIED)

DATE	OPPONENT	SCORE	W/L	ATT
Sep. 9	at Atlanta	27-47	L	56,222
Sep. 16	at Pittsburgh	9-20	L	54,814
Sep. 23	INDIANAPOLIS	24-10	W	50,093
Sep. 30	at San Diego	17-7	W	48,762
Oct. 7	SAN FRANCISCO	21-24	L	59,931
Oct. 14	CINCINNATI	48-17	W	53,501
Oct. 21	NEW ORLEANS	23-10	W	57,908
Oct. 28	NY JETS	12-17	L	56,337
Nov. 4	at L.A. Rams	13-17	L	52,628
Nov. 11	BYE			
Nov. 18	at Cleveland	35-23	W	76,726
Nov. 26	BUFFALO	27-24	W	60,130
Dec. 2	at Seattle	10-13*	L	57,592
Dec. 9	CLEVELAND	58-14	W	54,469
Dec. 16	at Kansas City	27-10	W	61,756
Dec. 23	at Cincinnati	20-40	L	60,044
Dec. 30	PITTSBURGH	34-14	W	56,906
Jan. 6	at Cincinnati	14-41	L	60,012
* Overtime				

	TITANS	OPP
Total First Downs	376	279
Rushing	97	88
Passing	251	160
Penalty	28	31
3rd Down: Made/Att	94/180	69/177
3rd Down Pct.	52.2	39.0
4th Down: Made/Att	3/12	6/13
4th Down Pct.	25.0	46.2
Possession Avg.	31:35	28:25
Total Net Yards	6222	4635
Avg. Per Game	388.9	289.7
Total Plays	1006	890
Avg. Per Play	6.2	5.2
Net Yards Rushing	1417	1575
Avg. Per Game	88.6	98.4
Total Rushes	328	392
Net Yards Passing	4805	3060
Avg. Per Game	300.3	191.3
Sacked/Yards Lost	39/267	38/272
Gross Yards	5072	3332
Att./Comp.	639/399	460/267
Completion Pct.	62.4	58.0
Had Intercepted	15	21
Punts/Average	34/45.0	62/38.7
Net Punting Avg.	34/36.6	62/35.0
Penalties/Yards	135/1009	134/1015
Fumbles/Ball Lost	34/21	22/12
Touchdowns	49	37
Rushing	10	12
Passing	37	18
Returns	2	7

-  -				-			-	
SCORING	TD	RU	PA	RT	PAT	FG	S	TP
White	12	8	4	0			0	72
Garcia	0	0	0	0	26/28	14/20	0	68
Givins	9	0	9	0			0	54
Jeffires	8	0	8	0			0	48
Zendejas	0	0	0	0	20/21	7/12	0	41
T. Jones	6	0	6	0			0	36
Hill	5	0	5	0			0	30
Harris	3	0	3	0			0	18
Moon	2	2	0	0			0	12
Duncan	1	0	1	0			0	6
Ford	1	0	1	0			0	6
R. Johnson	1	0	0	1			0	6
Kinard	1	0	0	1			0	6
Childress	0	0	0	0			1	2
Oilers	49	10	37	2	46/49	21/32	1	405
Opponents	37	12	18	7	34/37	17/21	0	307
DUICHING			NI-	V.J				TD

BY PERIODS

Opponents

83

54

152

95

Oilers

RUSHING	No	Yds	Avg	Lq	TD
White	168	702	4.2	22	8
Pinkett	66	268	4.1	19	0
Moon	55	215	3.9	17	2
V. Jones	14	75	5.4	14	0
Givins	3	65	21.7	31	0
Carlson	11	52	4.7	16	0
Rozier	10	42	4.2	11	0
T. Jones	1	-2	-2.0	-2	0
Oilers	328	1417	4.3	31	10
Opponents	392	1575	4.0	56t	12

PASSING	Att	Cmp	Pct	Yards	Yds/Att	TD	Int	Lg	Sk/Yds	Rating
Moon	584	362	62.0	4689	8.03	33	13	87t	36/252	96.8
Carlson	55	37	67.3	383	6.96	4	2	53t	3/15	96.3
Oilers	639	399	62.4	5072	7.94	37	15	87t	39/267	96.7
Opponents	460	267	58.0	3332	7.24	18	21	78t	38/272	74.7

RECEIVING	No	Yds	Avg	Lg	TD
Jeffires	74	1048	14.2	87t	8
Hill	74	1019	13.8	57	5
Givins	72	979	13.6	80t	9
Duncan	66	785	11.9	37t	1
White	39	368	9.4	29	4
T. Jones	30	409	13.6	47	6
Harris	13	172	13.2	42t	3
Pinkett	11	85	7.7	38	0
Ford	10	98	9.8	24	1
McNeil	5	63	12.6	16	0
Rozier	5	46	9.2	24	0
Oilers	399	5072	12.7	87t	37
Opponents	267	3332	12.5	78t	18
INTERCEPTIONS	No	Yds	Avg	Lg	TD
R. Johnson	8	100	12.5	35	1
Kinard	4	75	18.8	47	0
Dishman	4	50	12.5	42	0
McDowell	2	11	5.5	11	0

INTERCEPTIONS	No	Yds	Avg	Lg	TD
R. Johnson	8	100	12.5	35	1
Kinard	4	75	18.8	47	0
Dishman	4	50	12.5	42	0
McDowell	2	11	5.5	11	0
Meads	1	32	32.0	32	0
Allen	1	27	27.0	27	0
Knight	1	0	0	0	0
Oilers	21	295	14.0	47	1
Opponents	15	237	15.8	82t	2

PUNTING	No	Yds	Avg	Net	тв	In	Lg	В
Montgomery	34	1530	45.0	36.6	5	7	60	0
Oilers	34	1530	45.0	36.6	5	7	60	0
Opponents	62	2402	38.7	35.0	3	20	55	1

I DIAL INFLUENCE	110		Iua	Avy	<u>_</u>	
McNeil	30	20	172	5.7	26	0
Duncan	0	1	0		0	0
Oilers	30	21	172	5.7	26	0
Opponents	23	0	186	7.1	52t	1
KICKOFF RETUR	NS	No	Yds	Avg	Lg	TD
KICKOFF RETUR McNeil	NS	<b>No</b> 27	<b>Yds</b> 551	<b>Avg</b> 20.4	<b>Lg</b> 64	<b>TD</b>
	NS					
McNeil	NS	27	551	20.4	64	0

riorgara			0.0		
Oilers	47	861	18.3	64	0
Opponents	71	1329	18.7	101t	1
FIELD GOALS	1-19	20-29	30-39	40-49	50+
Garcia	0/0	5/5	4/5	5/7	0/3
Zendeias	0/0	2/3	3/5	2/4	0/0

Garcia: () () () () () () (42G, 40N, 49G, 52N) (22G, 31G) (51N) (25G, 36G) (29G) (45G) (32G, 39N, 26G) (29G, 36G, 42N) (50N, 47G, 45G)

0/0

7/8

5/6

7/10

8/8

7/11

0/3

Zendejas: () (49N, 42N) (36N, 30G) (36N, 27N, 34G) () (22G,

(23G) (29G) (20G, 40B) (32G) (19G) (22G) (43G) (39G, 42G) () (35G, () (52N)

# SACKS

ОТ PTS

> 0 405

3

307

100

84

71

Oilers

Opponents

S. Jones 12.5, Childress 8.0, Fuller 8.0, E. Johnson 2.5, Meads 2.5, D. Smith 2.0, A. Smith 1.0, Alm 0.5, McDowell 0.5, Gl. Montgomery 0.5

Oilers 38.0, Opponents 39.0

PUNT RETURNS No

TACKLES (Solo-Assists-Total)
A. Smith (75-26-101), Meads (65-30-95), Childress (65-20-85), McDowell (55-26-81), Kinard (52-22-74), R. Johnson (54-16-70), Grimsley (35-29-64), Dishman (42-16-58), S. Jones (34-22-56), Fuller (31-19-50), Knight (22-12-34), D. Smith (18-14-32), E. Johnson (16-16-32), Brown (23-6-29), Allen (15-2-17), Lathon (8-2-10), Alm (6-3-9), Gl. Montgomery (6-1-7), Fairs (5-2-7), Orlando (1-2-3), Thomas (2-0-2), Lyles (2-0-2) Team Totals: 632-286-918

**USUAL STARTING LINEUP** 

#### **OFFENSE**

Haywood Jeffires (84) WR WR Drew Hill (85) Don Maggs (78) LG Mike Munchak (63) Jav Pennison (52) RG Bruce Matthews (74) David Williams (73) Dean Steinkuhler (70) Ernest Givins (81) WR Curtis Duncan (80) QB Warren Moon (1)

Lorenzo White (44)

RB

William Fuller (95) LE LT Rav Childress (79) RT Doug Smith (99) RE Sean Jones (96) LLB John Grimsley (59) Al Smith (54) MLB RLB Johnny Meads (91) LCB Cris Dishman (28) **RCB** Richard Johnson (23) Bubba McDowell (25) SS Terry Kinard (27)

#### **SPECIALISTS**

Teddy Garcia (8) Tony Zendejas (7) Greg Montgomery (9)

Pro Bowl

AFC EAST

GM: Mike Holovak; Head Coach: Jack Pardee Asst. Coaches: Kevin Gilbride (off. coord.), Jim Eddy (def.

coord.), Frank Novak (RB), Chris Palmer (WR), Richard Smith (ST/LB), Jim Stanley (DL), Pat Thomas (DB), Steve Watterson (strength & rehab.), Bob Young (OL)

# AMERICAN FOOTBALL CONFERENCE STANDINGS

PCT.

Buffalo	13	3	0	.813
* Miami	12	4	0	.750
Indianapolis	7	9	0	.438
N.Y. Jets	6	10	0	.375
New England	1	15	0	.063
AFC CENTRAL	W	L	Т	Pct.
Cincinnati	9	7	0	.563
* Houston	9	7	0	.563
Pittsburgh	9	7	0	.563
Cleveland	3	13	0	.188
AFC WEST	W	L	Т	Pct.
L.A. Raiders	12	4	0	.750
<ul> <li>* Kansas City</li> </ul>	11	5	0	.688
Seattle	9	7	0	.563
San Diego	6	10	0	.375
Denver	5	11	0	313

## NATIONAL FOOTBALL CONFERENCE STANDINGS

NFC EAST	W	L	Т	PCT.
N.Y. Giants	13	3	0	.813
<ul> <li>* Philadelphia</li> </ul>	10	6	0	.625
* Washington	10	6	0	.625
Dallas	7	9	0	.438
Phoenix	5	11	0	.313
NFC CENTRAL	W	L	Т	Pct.
Chicago	11	5	0	.688
Tampa Bay	6	10	0	.375
Detroit	6	10	0	.375
Green Bay	6	10	0	.375
Minnesota	6	10	0	.375
NFC WEST	W	L	Т	Pct.
San Francisco	14	2	0	.875
<ul> <li>New Orleans</li> </ul>	8	8	0	.500
L.A. Rams	5	11	0	.313
Atlanta	5	11	0	.313

# PLACE AFC CENTRAL (TIED)

				198	9 S	EAS	SC	) NC	9-7 REGULAR	SEAS	ON, C	)-1 PL	AYOF	FS) •	2ND	Р
DATE		ONEN		SCOR		W/L		ATT								
Sep. 10		neso		7-3		L		4,015	RECEIVING		No	Yds	Avg	Lg	TE	
Sep. 17 Sep. 24	at Sa	n Dieg	go	34-2 41-4		W L		2,013 7,278	Hill Givins		66 55	938 794	14.2 14.4	50 48	3	
Oct. 1	MIAM			39-		W		3,326	Jeffires		47	619	13.2	45t	2	
Oct. 8		 w End	aland	13-2		Ľ		9,828	Duncan		43	613	14.3	55	5	
Oct. 15	at Ch		,	33-2		W		4,383	Pinkett		31	239	7.7	23	1	
Oct. 22		SBUR		27-		W		9,091	Highsmith		18	201	11.2	32	2	
Oct. 29		velan	id	17-2		L		8,765	Harris		13	202	15.5	36	2	
Nov. 5	DETF			35-3		W		8,056	White		6	37	6.2	11	(	
Nov. 13 Nov. 19	CINC L.A. F			26-2 23-		W		0,694	Verhulst Jackson		4 4	48 31	12.0 7.8	21 18	(	
Nov. 19 Nov. 26		nsas (		23· 0-3		L VV		9,198 1,342	Rozier		4	28	7.0	8	(	
Dec. 3		tsburg		23-1		w		0,541	Mrosko		3	28	9.3	14		
Dec. 10		PA BA		20-1		W		4,532	T. Johnson		1	8	8.0	8		)
Dec. 17		cinna		7-6		Ĺ		7,510	Oilers		295	3786	12.8	55	23	
Dec. 23	CLEV	/ELAN	ND	20-2	24	L	5	8,852	Opponents		269	3819	14.2	80t	28	3
Dec. 31	PITTS	SBUR	GH	23-2	26*	L	5	8,306								
* Overtime									INTERCEPTIONS	<u> </u>	No	Yds	Avg	Lg	TE	
				-				000	Brown		5	54	10.8	41	(	
Total First D					<u>TANS</u> 327			<b>OPP</b> 314	Lyles		4 4	66	16.5	48 21	(	
Rushing					112			119	McDowell Dishman		4	65 31	16.3 7.8	31	(	
Passing					185			165	Eaton		3	33	11.0	20	(	
Penalty					30			30	R. Johnson		1	0	0.0	0	Č	
3rd Dov		de/Att		8:	3/203		8	7/191	Donaldson		0	14		14		)
3rd Dov		30,7 111			40.9		Ŭ	45.5	Oilers		21	263	12.5	48		
4th Dow	n: Mad	de/Att			10/14			10/13	Opponents		16	171	10.7	43	Ċ	)
4th Dow					71.4			76.9								
Possession				;	31:59		:	28:01	PUNTING No					In	Lg B	
Total Net Ya					5427			5211	Montgomery 56					15	63 2	
Avg. Pe		е		;	339.2			325.7	Oilers 56					15	63 2	
Total Pla					1028			940	Opponents 56	2107	37.	6 34.0	0 4	10	55 3	
Avg. Pe Net Yards R		~			5.3 <b>1928</b>			5.5 <b>1669</b>	PUNT RETURNS	No	FC	Yds	Avg	Lg	TD	
Ava. Pe					120.5			104.3	K. Johnson	19	21	122	6.4	19		<u>_</u>
Total Ru					495			437	Oilers	19	21	122	6.4	19		
Net Yards P		1			3499			3542	Opponents	24	7	191	8.0	28	ò	
Avg. Pe					218.7			221.4								
Sacked	Yards	Lost		3	7/287		3	6/277	KICKOFF RETUR	RNS	No	Yds	Avg	Lg	TD	)
Gross Y	ards				3786			3819	K. Johnson		21	372	17.7	39	(	
Att./Con				49	6/295		46	7/269	White		17	303	17.8	29	(	
Comple					59.5			57.6	Harris		14	331	23.6	63	(	
Had Inte		ed			16			21	T. Johnson		13	224	17.2	27	(	
Punts/Avera Net Punting					3/41.8 3/36.1			6/37.6 6/34.0	Mrosko Williams		3 2	46 8	15.3 4.0	19 8	(	
Penalties/Ya					/1153			9/903	Fairs		1	1	1.0	1	(	
Fumbles/Ba		ŀ			39/17			25/16	Lyles		1	Ö	0.0	Ó	(	
Touchdown		•			41			52	Gl. Montgomery		1	0	0.0	0	Č	
Rushing					16			20	Verhulst		1	0	0.0	0	Ċ	)
Passing	ĺ				23			28	Oilers		74	1285	17.4	63	(	)
Returns					2			4	Opponents		59	1024	17.4	97t	1	J
BY PERIOD	S	_1_	2	3	4			PTS	FIELD GOALS		1-19	20-29	30-39	40-49	50-	
Oilers		50	128	85	102			365	Zendejas		1/1	8/9	9/14	5/11	2/2	
Opponents		95	106	97	108	6	i	412	Oilers		1/1	8/9	9/14	5/11	2/2	
SCORING	TD	RU	PA	RT P	PAT	FG	s	TP	Opponents		2/2	3/3	9/10	3/5	0/1	
Zendejas	0	0	0		0/40	25/37	0	115	Zendejas: () (240	47N 3	2G 44	N 24N)	(26G 4	47B 520	3 37N)	
Hill	8	Ö	8	0	,	20/01	0	48	(32G, 40G, 32G)			_ ' '		`		
Highsmith	6	4	2	0			0	36	41N) (23G) () (320							
Duncan	5	0	5	0			0	30	(37N) (30G, 37G)					, (	,	
White	5	5	0	0			0	30	Opponents: (350							
Moon	4	4	0	0			0	24	() () () (47G) (38G	) () (31G	i, 39B,	34G) (1	8G, 370	3, 18G)	(21G,	
Givins	3	0	3	0			0	18	48N) (27G, 30G)	(32G)						
Harris	2	0	2	0			0	12								
Jeffires	2	0	2	0			0	12	SACKS							_
Pinkett	2	2	0	0			0	12	Childress 8.5, Ful							
Rozier Dishman	2	2	0	0 1			0	12 6	2.5, Lyles 2.0, Gl. Oilers 36.0, Oppo			.5, IVICDO	owell 1.0	U, D. SII	iitri 1.U	-
Seale	1	0	0	1			0	6	Ollers 30.0, Oppo	Jileilis 3						
McDowell	0	0	0	0			1	2	TACKLES (Solo-	Assists-	·Total)					
Oilers	41	16	23		0/40	25/37	2	365	Grimsley (72-30-1			(63-25-	88). A. S	Smith (4	7-25-	-
Opponents	52	20	28		9/50	17/21	0	412	72), Lyles (43-22- Meads (35-26-61)	65), Brov	wn (49-	-14-63),	Donald:	son (35-	27-62),	
RUSHING			No	Yds	Avg			TD	(26-18-44), Fuller							
Highsmith			128	531	4.1			4	33), Dishman (27-							
Pinkett			94	449	4.8			1	Johnson (17-5-22			0), Bell (	(3-0-3),	Brantley	/ (2-1-3	_
White			104	349	3.4			5	Team Totals: 651	-293-94	4					
Rozier			88	301	3.4			2								
Moon			70	268	3.8			4								
Montgomery	,		3	17	5.7			0								
T. Johnson			4 1	16 0	4.0			0								
Duncan Carlson			3	-3	0.0			0								
Oilers			495	1928	-1.0 <b>3.9</b>			16								

#### **USUAL STARTING LINEUP OFFENSE** Drew Hill (85) WR Bruce Davis (77) LT LG Mike Munchak (63) C **RG** Jay Pennison (52) Bruce Matthews (74) RT Dean Steinkuhler (70) ΤE Bob Mrosko (87) WR Ernest Givins (81) Warren Moon (1) QB Mike Rozier (30) FΒ Alonzo Highsmith (32) DEFENSE Ray Childress (79) Doug Smith (99) Richard Byrd (71) NT RE Sean Jones (96) OLB Robert Lyles (93) ILB ILB John Grimsley (59) Al Smith (54) OLB Johnny Meads (91) LCB Steve Brown (24) **RCB** Patrick Allen (29) Bubba McDowell (25) SS FS Jeff Donaldson (31) **SPECIALISTS** Tony Zendejas (7) Greg Montgomery (9) Pro Bowl All-Pro GM: Mike Holovak; Head Coach: Jerry Glanville Asst. Coaches: Kevin Gilbride (QB), Kim Helton (OL), Frank Novak (RB), Floyd Reese (LB), Nick Saban (DB), Ray Sherman (WR), Doug Shively (DL), Richard Smith (ST/ TE), Steve Watterson (strength & rehab.) AFC EAST Buffalo Indianapolis Miami New England N.Y. Jets AFC CENTRAL Cleveland Houston Pittsburgh Cincinnati AFC WEST Denver Kansas City L.A. Raiders Seattle San Diego

Rating 88.9

#### AMERICAN FOOTBALL CONFERENCE STANDINGS PCT. 9 0 .563 8 0 .500 8 0 .500 5 11 0 313 .250 0 12 Pct. .594 .563 9 0 .563 0 .500 W Pct. 11 5 0 .688 8 .531 0 .500 9 0 .438 6 10 0 .375 NATIONAL FOOTBALL CONFERENCE STANDINGS NFC EAST PCT. N.Y. Giants 12 0 .750 Philadelphia 11 5 0 .688 Washington 10 0 .625 6 Phoenix 5 11 0 .313 Dallas 0 .063 NFC CENTRAL w **T** 0 Pct. 10 6 .625 Minnesota Green Bay 0 10 .625 Detroit 9 0 .438 6 0 .375 Chicago 10 Tampa Bay 0 .313 11 NFC WEST W Pct. San Francisco 0 .875 L.A. Rams 0 .688 11 New Orleans 0 .563 13 \* Wild Card for Playoffs

7.83

23

20

58t

3631

3.8

Pct 60.3

Opponents

PASSING Moon

437

464

1669

280

**Lg** 55

14

35/267

<sup>48.4</sup> 155 5.00 0 23 49.8 Carlson 31 15 1 2/20 0.0 0/0 0.0 **85.5** Zendejas 0.00 Oilers 496 295 59.5 3786 7.63 23 16 55 37/287 Opponents 467 269 57.6 3819 8.18 28 21 80t 36/277 85.4

# 1988 SEASON (10-6 REGULAR SEASON, 1-1 PLAYOFFS) • 2ND PLACE AFC CENTRAL (TIED)

				,
DATE	OPPONENT	SCORE	W/L	ATT
Sep. 4	at Indianapolis	17-14*	W	57,251
Sep. 11	L.A. RAIDERS	38-35	W	46,050
Sep. 18	at NY Jets	3-45	L	64,683
Sep. 25	NEW ENGLAND	31-6	W	38,646
Oct. 2	at Philadelphia	23-32	L	64,692
Oct. 9	KANSAS CITY	7-6	W	39,134
Oct. 16	at Pittsburgh	34-14	W	52,229
Oct. 23	at Cincinnati	21-44	L	54,659
Oct. 30	WASHINGTON	41-17	W	48,781
Nov. 7	CLEVELAND	24-17	W	51,467
Nov. 13	at Seattle	24-27	L	60,446
Nov. 20	PHOENIX	38-20	W	43,843
Nov. 24	at Dallas	25-17	W	50,845
Dec. 4	PITTSBURGH	34-37	L	47,791
Dec. 11	CINCINNATI	41-6	W	50,269
Dec. 18	at Cleveland	23-28	L	74,610
Dec. 24	at Cleveland	24-23	W	74,977
Jan. 1	at Buffalo	10-17	L	79,532
* Overtime				
		TITAN	_	OPP
Total First		30		304
Rushii		14	94	
Passir	ng	14	170	

TITANS	OPP
308	304
141	94
148	170
19	40
84/202	82/207
41.6	39.6
7/13	8/14
53.8	57.1
31:11	28:49
5205	4858
325.3	303.6
1010	985
5.2	4.9
2249	1592
140.6	99.5
558	431
2956	3266
184.8	204.1
24/210	42/353
3166	3619
428/218	512/281
50.9	54.9
18	22
65/38.8	80/37.2
65/34.1	80/31.9
125/1150	118/947
33/17	33/20
51	46
26	20
21	22
4	4
	308 141 148 19 84/202 41.6 7/13 53.8 31:11 5205 325.3 1010 5.2 2249 140.6 558 2956 184.8 24/210 3166 428/218 50.9 18 65/38.8 65/34.1 125/1150 33/17 51 26 21

Opponents		85	112	71	1 9	97		365
SCORING	TD	RU	PA	RT	PAT	FG	s	TP
Zendejas	0	0	0	0	48/50	22/34	0	114
Rozier	11	10	1	0			0	66
Hill	10	0	10	0			0	60
Pinkett	9	7	2	0			0	54
Givins	5	0	5	0			0	30
Moon	5	5	0	0			0	30
Highsmith	2	2	0	0			0	12
Brown	1	0	0	1			0	6
Bryant	1	0	0	1			0	6
Carlson	1	1	0	0			0	6
Dishman	1	0	0	1			0	6
Drewrey	1	0	1	0			0	6
Duncan	1	0	1	0			0	6
Jeffires	1	0	1	0			0	6
Pease	1	1	0	0			0	6
White	1	0	0	1			0	6
Fairs	0	0	0	0			1	2
Seale	0	0	0	0			1	2
Oilers	51	26	21	4	48/50	22/34	2	424
Opponents	46	20	22	4	43/46	14/18	2	365
RUSHING			No	Yds	s Av	a Lo	1	TD

137

100

100

BY PERIODS

Oilers

RUSHING	No	Yds	Avg	Lg	TD
Rozier	251	1002	4.0	28	10
Pinkett	122	513	4.2	27	7
Highsmith	94	466	5.0	42	2
White	31	115	3.7	16	0
Moon	33	88	2.7	14	5
Carlson	12	36	3.0	10	1
Givins	4	26	6.5	10	0
Tillman	3	5	1.7	2	0

PASSING	Att	Cmp	Pct	Yards	Yds/Att	TD	Int	Lg	Sk/Yds	Rating
Moon	294	160	54.4	2327	7.91	17	8	57t	12/120	88.4
Carlson	112	52	46.4	775	6.92	4	6	51t	10/72	59.2
Pease	22	6	27.3	64	2.91	0	4	21	2/18	0.0
Oilers	428	218	50.9	3166	7.40	21	18	57t	24/210	74.2
Opponents	512	281	54.9	3619	7.07	22	22	80t	42/353	73.7

-6 REGUL	AR S	EAS	ON, 1	-1 PL	AYOF	FS)	21	ID P
Pease			8	-2	-0.3	4t		1
Oilers			558	2249	4.0	42		26
Opponents			431	1592	3.7	44t		20
RECEIVING			No	Yds	Avg	Lg		TD
Hill			72	1141	15.8	57t		10
Givins			60	976	16.3	46		5
Duncan			22	302	13.7	36		1
Highsmith			12	131	10.9	28		0
Pinkett			12	114	9.5	51t		2
Drewrey			11	172	15.6	55		1
Rozier			11	99	9.0	18		1
Harris			10	136	13.6	42		0
Williams			6	46	7.7	10		0
Jeffires			2	49	24.5	42		1_
Oilers			218	3166	14.5	57t		21
Opponents			281	3619	12.9	80t		22
INTERCEPTI	ONS		No	Yds	Avg	Lg		TD
Donaldson			4	29	7.3	23		0
Bryant			3	56	18.7	36t		1
R. Johnson			3	0	0.0	0		0
Brown			2	48	24.0	44t		1
Lyles			2	3	1.5	3		0
K. Johnson			1	51	51.0	51		0
Seale			1 1	46	46.0	46		0
Allen D. Smith			1	23 20	23.0 20.0	21 20		0
Fuller			1	9	90.	9		0
Grimsley			1	9	9.0	9		0
Bostic			1	7	7.0	7		0
Byrd			1	1	1.0	1		0
Oilers			22	302	13.7	51		2
Opponents			18	289	16.1	73		1
PUNTING	No	Yds	Avg	Net	тв	In	Lg	В
Montgomery	65	2523	38.8	34.1	5	12	61	0
Oilers	65	2523	38.8		5	12	61	0
Opponents	80	2973	37.2	31.9	10	14	60	5
PUNT RETUR	RNS	No	FC	Yds	Avg	Lg		TD
K. Johnson		30	6	170	5.7	16		0
Duncan		4	2	47	11.8	26		0
Drewrey		2	2	8	4.0	8		0
Oilers		36	10	225	6.3	26		0
Opponents		35	9	206	5.9	18		0
KICKOFF RE	TURN	IS	No	Yds	Avg	Lg		TD
Harris			34	678	19.9	56		0
White			8	196	24.5	90t		1
Pinkett			7	137	19.6	29		0
K. Johnson			6	157	26.2	56		0
Donaldson			1	5	5.0	5		0
Drewrey			1	10	10.0	10		0
Duncan			1	34	34.0	34		0
R. Johnson			1 1	2	2.0	12		0
Tillman Oilers			60	13 <b>1232</b>	13.0 <b>20.5</b>	13 90t		0 1
Opponents			69	1362	19.7	90t 92t		1
Chhomene			55	.502		321		•

Zendejas: (47B, 26N, 35G), (19G) (30G, 26N, 48N) (46N, 46N, 49G) () (37N, 50N) (50G, 27G) (45N) (41G, 39G) (52N, 47G) (52G) (46N, 37G) (28G, 49G, 47G, 22G) (36G, 41G, 41N) (43G, 48G) (39G, 42G, 35G)

1/1

0/0

1-19 20-29 30-39 40-49

7/8 9/16

1/2

8/10

3/5

4/4

50+

2/4

1/2

Opponents: (57N) (48N) (47G) () (22G, 39G, 41G) (28G, 51G) () () (46G) (40G) (40G, 46G) () (29G) (39N, 45G, 48B) (45G, 27G) ()

FIELD GOALS

Zendejas Oilers

Opponents

Childress 8.5, Fuller 8.5, Meads 8.0, S. Jones 7.5, D. Smith 3.0, Bostic 2.0, Lyles 1.5, Grimsley 1.0, Mikolas 1.0, Seale 1.0 Oilers 42.0, Opponents 24.0

### TACKLES (Solo-Assists-Total)

Grimsley (66-45-111), A. Smith (57-39-96), Lyles (58-34-92), Donaldson (53-34-87), Bostic (47-23-70), Meads (43-21-64), Brown (46-17-63), Childress (45-15-60), Fuller (40-16-56), R. Johnson (31-13-44), Allen (33-6-39), S. Jones (22-15-37), Byrd (25-11-36), D. Smith (22-13-35), Seale (14-5-19), Bryant (7-8-15), Dishman (12-0-12), K. Johnson (7-2-9), Fairs (8-0-8), Banks (4-0-4), W. Johnson (2-1-3), Mikolas (1-0-1), Loveall (1-0-1), Caston (0-1-1)
Team Totals: 644-319-963

#### **USUAL STARTING LINEUP** OFFENSE

OFFENSE							
WR	Drew Hill (85)						
LT	Bruce Davis (77)						
LG	Mike Munchak (63)						
С	Jay Pennison (52)						
RG	Bruce Matthews (74)						
RT	Dean Steinkuhler (70)						
TE	Jamie Wiliams (87)						
WR	Ernest Givins (81)						
QB	Warren Moon (1)						
RB	Mike Rozier (30)						

Alonzo Highsmith (32)

### DEFENSE

FΒ

Ray Childress (79) NT Doug Smith (99) Richard Byrd (71) RE William Fuller (95) OLB Robert Lyles (93) ILB John Grimsley (59) Al Smith (54) ILB OLB Johnny Meads (91) LCB Steve Brown (24) RCB Patrick Allen (29) SS Keith Bostic (25) Jeff Donaldson (31)

#### **SPECIALISTS**

Tony Zendejas (7) Greg Montgomery (9)

#### Pro Bowl All-Pro

GM: Ladd Herzeg; Head Coach: Jerry Glanville Asst. Coaches: Kim Helton (OL), Milt Jackson (WR), June Jones (QB), Floyd Reese (LB), Nick Saban (DB), Ray Sherman (RB), Doug Shively (DL), Richard Smith (ST/TE), Steve Watterson (strength & rehab.)

# AMERICAN FOOTBALL CONFERENCE STANDINGS

AFC EAST	W	L	Т	PCT.
Buffalo	12	4	0	.750
Indianapolis	9	7	0	.563
New England	9	7	0	.563
N.Y. Jets	8	7	1	.531
Miami	6	10	0	.375
AFC CENTRAL	W	L	Т	Pct.
Cincinnati	12	4	0	.750
<ul> <li>* Cleveland</li> </ul>	10	6	0	.625
* Houston	10	6	0	.625
Pittsburgh	5	11	0	.313
AFC WEST	W	L	Т	Pct.
Seattle	9	7	0	.563
Denver	8	8	0	.500
L.A. Raiders	7	9	0	.438
San Diego	6	10	0	.375
Kansas City	4	11	1	.281

## NATIONAL FOOTBALL CONFERENCE STANDINGS

NI C LASI	44			FOI.
Philadelphia	10	6	0	.625
N.Y. Giants	10	6	0	.625
Washington	7	9	0	.438
Phoenix	7	9	0	.438
Dallas	3	13	0	.188
NFC CENTRAL	W	L	Т	Pct.
Chicago	12	4	0	.750
<ul><li>* Minnesota</li></ul>	11	5	0	.688
Tampa Bay	5	11	0	.313
Detroit	4	12	0	.250
Green Bay	4	12	0	.250
NFC WEST	W	L	Т	Pct.
San Francisco	10	6	0	.625
* L.A. Rams	10	6	0	.625
New Orleans	10	6	0	.625
Atlanta	5	11	0	.313

#### 1987 SEASON PLACE AFC CENTRAL

DATE	OPPONENT	SCORE	W/L	ATT
Sep. 13	L.A. RAMS	20-16	W	33,186
Sep. 20	at Buffalo	30-34	L	56,534
Sep. 27	L.A. RAIDERS	Canceled du	ie to play	ers' strike
+Oct. 4	at Denver	40-10	W	38,494
+Oct. 11	at Cleveland	15-10	W	38,927
+Oct. 18	NEW ENGLAND	7-21	L	26,294
Oct. 25	ATLANTA	37-33	W	29,062
Nov. 1	at Cincinnati	31-29	W	52,700
Nov. 8	at San Francisco	20-27	L	59,740
Nov. 15	at Pittsburgh	23-3	W	56,177
Nov. 22	CLEVELAND	7-40	L	51,161
Nov. 29	at Indianapolis	27-51	L	54,999
Dec. 6	SAN DIEGO	33-18	W	31,714
Dec. 13	at New Orleans	10-24	L	68,257
Dec. 20	PITTSBURGH	24-16	W	38,683
Dec. 27	CINCINNATI	21-17	W	49,775
Jan. 3	SEATTLE	23-20*	W	49,622
Jan. 10	at Denver	10-34	L	75,968
+ Replacement games		* Overtime		

		TITAN	IS		OPP
Total First Downs		29	94		287
Rushing		11	18		98
Passing		15	50		153
Penalty		2	26		36
3rd Down: Made/Att		73/20	08		65/201
3rd Down Pct.		35	.1		32.3
4th Down: Made/Att		9/	16		5/11
4th Down Pct.		56	.3		45.5
Possession Avg.		30:	17		29:43
Total Net Yards		522	23		4993
Avg. Per Game		348	.2		332.9
Total Plays		99	98		976
Avg. Per Play		5	.2		5.1
Net Yards Rushing		192	23		1848
Avg. Per Game		128	.2		123.2
Total Rushes		48	36		446
Net Yards Passing		330	00		3145
Avg. Per Game		220	.0		209.7
Sacked/Yards Lost		30/23	34		35/271
Gross Yards		353	34		3416
Att./Comp.		482/24	40	4	95/266
Completion Pct.		49	.8		53.7
Had Intercepted		2	23		23
Punts/Average		75/39	.1		77/39.4
Net Punting Avg.		75/31	.4		77/34.6
Penalties/Yards		114/102	29	1	01/874
Fumbles/Ball Lost		32/	14		37/14
Touchdowns		;	38		37
Rushing			12		10
Passing		2	24		25
Returns			2		2
BY PERIODS 1	2	3	4	ОТ	PTS

DI FERIODS					3	+ 0	<u> </u>	FIG
Oilers		47	97	8	9 11	2	0	345
Opponents		75	117	7	1 8	6	0	349
SCORING	TD	RU	PA	RT	PAT	FG	S	TP
Zendejas	0	0	0	0	32/33	20/26	0	92
Givins	6	0	6	0			0	36
D. Hill	6	0	6	0			0	36
Duncan	5	0	5	0			0	30
Diettrich	0	0	0	0	5/5	6/6	0	23
Moon	3	3	0	0			0	18
Rozier	3	3	0	0			0	18
J. Williams	3	0	3	0			0	18
Highsmith	2	1	1	0			0	12
Pinkett	2	2	0	0			0	12
Gehring	1	0	1	0			0	6
Jackson	1	1	0	0			0	6
Lyles	1	0	0	1			0	6
McDonald	1	0	1	0			0	6
Pease	1	1	0	0			0	6
Seale	1	0	0	1			0	6
Tillman	1	1	0	0			0	6
<ul><li>O. Williams</li></ul>	1	0	1	0			0	6
Baker	0	0	0	0			1	2
Oilers	38	12	24	2	37/38	26/32	1	345
Opponents	37	10	25	2	35/36	30/36	1	349

RUSHING	No	Yds	Avg	Lg	TD
Rozier	229	957	4.2	41	3
Jackson	60	232	3.9	16t	1
Pinkett	31	149	4.8	22	2
Hunter	34	144	4.2	21	0
Moon	34	112	3.3	20	3
Highsmith	29	106	3.7	25	1
Wallace	19	102	5.4	19	0
Pease	15	33	2.2	8	1

PASSING	Att	Cmp	Pct	Yards	Yds/Att	TD	Int	Lg	Sk/Yds	Rating
Moon	368	184	50.0	2806	7.63	21	18	83t	25/198	74.2
Pease	113	56	49.6	728	6.44	3	5	51	5/36	60.6
D. Hill	1	0	0.0	0	0.00	0	0	0	0/0	39.6
Oilers	482	240	49.8	3534	7.33	24	23	83t	30/234	70.8
Opponents	495	266	3416	53.7	6.90	25	23	72t	35/271	73.1

Į	(9-6 REGUL	_AR	SE/	ASON	l, 1-1	PLAY	OFFS)	• 2ND
	Tillman			12	29	2.4	13	1
	Cobble			9	23	2.6	12	0
	Moore			7	22	3.1	11	0
	Harris			1	17	17.0	17	0
	Valentine			5	10	2.0	4	0
	Givins			1	-13	-13.0	-13	0
	Oilers				1923	4.0	41	12
	Opponents			446	1848	4.1	57	10
	RECEIVING			No	Yds	Avg	Lg	TD
	Givins			53	933	17.6	83t	6
	D. Hill			49	989	20.2	52t	6
	Rozier Duncan			27 13	192 237	7.1 18.2	27 48	0 5
	J. Williams			13	158	12.2	48 25	3
	O. Williams			11	165	15.0	36t	3 1
	Drewrey			11	148	13.5	35	0
	Harris			10	164	16.4	39	0
	Jackson			10	44	4.4	16	0
	Jeffires			7	89	12.7	23	0
	Wallace			7	34	4.9	7	0
	Walters			5	99	19.8	51	0
	Gehrina			5	64	12.8	31t	1
	McDonald			4	56	14.0	24	1
	Highsmith			4	55	13.8	33t	1
	Moore			3	21	7.0	10	0
	Hunter			3	17	5.7	11	0
	Valentine			2	10	5.0	7	0
	Darrington			1	38	38.0	38	0
	James			1	14	14.0	14	0
	Pinkett			1	7	7.0	7	0
	Oilers				3534	14.7	83t	24
	Opponents			266	3416	12.8	72t	25
	INTERCEPTION	IS		No	Yds	Avg	Lg	TD
	Bostic			6	-14	-2.3	7	0
	Bryant			4 4	75	18.8	29	0
	Donaldson St. Brown			2	16 45	4.0 22.5	9 35	0
	Lyles			2	43	21.0	27	0
	Seale			1	73	73.0	73t	1
	P. Allen			1	37	37.0	24	0
	Small			1	3	3.0	3	0
	R. Johnson			1	0	0.0	0	0
	Newsom			1	-3	-3.0	-3	Ö
	Oilers			23	274	11.9	73t	1
	Opponents			23	225	9.8	37	1
	PUNTING N	lo	Yds	Avg	Net	ТВ	In Lg	ı В
	Gossett LG 4	14	1777	40.4	31.6	6	4 55	
	Gossett TM 2	25	1008	40.3	30.1	2	0 53	3 1
	L.Johnson TM 4	11	1652	40.3	32.9	3	5 59	0
	Superick	8	269	33.6	28.0		2 45	
	Oilers 7		2929	39.1	31.4		7 59	
	Opponents 7	77 :	3033	39.4	34.6	6	22 62	2 0
	PUNT RETURN	S No	0	FC	Yds	Avg	Lg	TD
	K. Johnson	24	4	5	196	8.2	26	0
	Duncan		В	2	23	2.9	9	0
			2	4	44	27		0

<b>PUNT RETURNS</b>	No	FC	Yds	Avg	Lg	TD
K. Johnson	24	5	196	8.2	26	0
Duncan	8	2	23	2.9	9	0
Drewrey	3	1	11	3.7	5	0
Walters	2	6	19	9.5	12	0
Oilers	37	14	249	6.7	26	0
Opponents	43	10	454	10.6	45	0

KICKOFF RETURNS	No	Yds	Avg	Lg	TD
Duncan	28	546	19.5	62	0
Pinkettt	17	322	18.9	30	0
Drewrey	8	136	17.0	27	0
Hunter	4	79	19.8	28	0
Harris	3	87	29.0	43	0
K. Johnson	2	24	12.0	18	0
J. Davis	1	0	0.0	0	0
Fuller	1	0	0.0	0	0
Tillman	1	0	0.0	0	0
Valentine	1	13	13.0	13	0
Walters	1	18	18.0	18	0
Wallace*	0	0		0	0
Oilers	67	1225	18.3	62	0
Opponents	57	1177	20.6	74	0
*one fair catch					

FIELD GOALS	1-19	20-29	30-39	40-49	50+
Zendejas	2/2	5/5	4/6	8/12	1/1
Diettrich	0/0	2/2	1/1	3/3	0/0
Oilers	2/2	7/7	5/7	11/15	1/1
Opponents	1/1	11/11	11/12	7/11	0/1

**Zendejas:** (44G, 19G) (52G, 27G, 30G) () () (48N, 34N) (31G, 43G, 24G) (47G) (20G, 48G) (34G, 20G, 40G) (48N) (37B, 18G, 48N, 44G) (48G, 47G) (21G) (34G), (42N)

Diettrich: () () (43G, 39G, 44G, 27G) (45G, 23G) () () () () () ()

(39G, 37G, 45G, 18G) (32G, 33G, 26G, 43N, 39G, 32G) (44N, 28G, 38G) (22G) (21G, 32G, 31N) (36G, 45G, 49G) (27G) (48N, 46N, 28G) (25G, 35G, 20G) (43G)

SACKS
Childress 6.0, Martin (Hou) 3.0, Meads 4.0, D. Smith 3.5, Bostic 3.0, Baker 2.5, Cooks 2.0, Fuller 2.0, B. Johnson 2.0, Lyles 2.0, Byrd 1.0, Donaldson 1.0, Fox 1.0, Newsome 1.0, Seale 1.0 Oilers 35.0, Opponents 30.0

TACKLES (Solo-Assists-Total)
A. Smith (44-56-100), Grimsley (56-41-97), Donaldson (50-43-93), Lyles (55-25-80), Childress (44-25-69), Bostic (46-21-67), Meads (40-24-64), St. Brown (32-15-47), D. Smith (28-19-47), Neads (40-24-94, St. Edward), St. Edward (22-14-36), Bryant (24-11-35), Martin (21-14-35), K. Johnson (25-5-30), Seale (18-10-28), R. Johnson (19-7-26), Fuller (13-9-22), McMillian (13-7-20), Cooks (7-5-12), Baker (8-3-11), Fairs (5-4-9), Caston (1-7-8), Birdsong (4-1-5), W. Johnson (4-0-4), Lyday (2-0-2) Team Totals: 615-375-990

## **USUAL STARTING LINEUP**

DEFENSE

ΙF NT

OFFENSE							
WR	Drew Hill (85)						
LT	Bruce Davis (77)						
LG	Mike Munchak (63)						
С	Jay Pennison (52)						
RG	Bruce Matthews (74)						
RT	Dean Steinkuhler (70)						
TE	Jamie Wiliams (87)						
WR	Ernest Givins (81)						
QB	Warren Moon (1)						
RB	Mike Rozier (30)						
FB	Ray Wallace (35)						

	rtay Office 633 (13)
NT	Doug Smith (99)
RE	Richard Byrd (71)
OLB	Robert Lyles (93)
ILB	John Grimsley (59)
ILB	Al Smith (54)
OLB	Johnny Meads (91)
LCB	Steve Brown (24)
RCB	Patrick Allen (29)
SS	Keith Bostic (25)
FS	Jeff Donaldson (31)

Ray Childress (79)

# SPECIALISTS

Tony Zendejas (7) Jeff Gossett (8)

Pro Bowl All-Pro

**GM**: Ladd Herzeg; **Head Coach**: Jerry Glanville **Asst. Coaches**: Tom Bettis (DB), Kim Helton (OL), Milt Jackson (WR), Dick Jamieson (RB), June Jones (QB), Miller McCalmon (ST/TE), Floyd Reese (LB), Doug Shively (DL), Steve Watterson (strength & rehab.)

# AMERICAN FOOTBALL CONFERENCE STANDINGS

AFC EAST	W	L	Т	PCT.
Indianapolis	9	6	0	.600
New England	8	7	0	.533
Miami	8	7	0	.533
Buffalo	7	8	0	.467
N.Y. Jets	6	9	0	.400
AFC CENTRAL	W	L	Т	Pct.
Cleveland	10	5	0	.667
* Houston	9	6	0	.600
Pittsburgh	8	7	0	.533
Cincinnati	4	11	0	.267
AFC WEST	W	L	Т	Pct.
Denver	10	4	1	.700
* Seattle	9	6	0	.600
San Diego	8	7	0	.533
L.A. Raiders	5	10	0	.333
Kansas City	4	11	0	.267

# NATIONAL FOOTBALL CONFERENCE STANDINGS

NFC EAST	W	L	Т	PCT.
Washington	11	4	0	.733
Dallas	7	8	0	.467
St. Louis	7	8	0	.467
Philadelphia	7	8	0	.467
N.Y. Giants	6	9	0	.400
NFC CENTRAL	W	L	Т	Pct.
Chicago	11	4	0	.733
<ul><li>* Minnesota</li></ul>	8	7	0	.533
Green Bay	5	9	1	.367
Tampa Bay	4	11	0	.267
Detroit	4	11	0	.267
NFC WEST	W	L	Т	Pct.
San Francisco	13	2	0	.867
* New Orleans	12	3	0	.800
L.A. Rams	6	9	0	.400
Atlanta	3	12	Λ	200

# 1986 SEASON (5-11 REGULAR SEASON, 0-0 PLAYOFFS) • 4TH PLACE AFC CENTRAL

DATE	OPPONENT	SCORE	W/L	ATT
Sep. 7	at Green Bay	31-3	W	54,065
Sep. 14	CLEVELAND	20-23	L	46,049
Sep. 21	at Kansas City	13-27	L	43,699
Sep. 29	PITTSBURGH	16-22*	L	42,001
Oct. 5	at Detroit	13-24	L	41,960
Oct. 12	CHICAGO	7-20	L	46,026
Oct. 19	at Cincinnati	28-31	L	53,844
Oct. 26	L.A.RAIDERS	17-28	L	41,641
Nov. 2	at Miami	7-28	L	43,804
Nov. 9	CINCINNATI	32-28	W	32,130
Nov. 16	at Pittsburgh	10-21	L	49,724
Nov. 23	INDIANAPOLIS	31-17	W	31,792
Nov. 30	at Cleveland	10-13*	L	62,309
Dec. 7	at San Diego	0-27	L	40,103
Dec. 14	MINNESOTA	23-10	W	32,738
Dec. 21	BUFFALO	16-7	W	31,409
* Overtime				
TITANS				OPP
Total First [	Downs	29	9	285

	TITANS	OPP
Total First Downs	299	285
Rushing	101	102
Passing	179	137
Penalty	19	46
3rd Down: Made/Att	88/233	79/223
3rd Down Pct.	37.8	35.4
4th Down: Made/Att	4/13	6/12
4th Down Pct.	30.8	50.0
Possession Avg.	30:33	29:27
Total Net Yards	5149	5034
Avg. Per Game	321.8	314.6
Total Plays	1089	1054
Avg. Per Play	4.7	4.8
Net Yards Rushing	1700	2035
Avg. Per Game	106.3	127.2
Total Rushes	490	532
Net Yards Passing	3449	2999
Avg. Per Game	215.6	187.4
Sacked/Yards Lost	48/394	32/201
Gross Yards	3843	3200
Att./Comp.	551/288	490/228
Completion Pct.	52.3	46.5
Had Intercepted	31	16
Punts/Average	89/41.1	94/39.5
Net Punting Avg.	89/35.7	94/33.3
Penalties/Yards	121/1018	85/674
Fumbles/Ball Lost	28/12	31/16
Touchdowns	30	39
Rushing	13	13
Passing	14	25
Returns	3	1
DV DEDIODS 1 2	2 4	OT DTC

BY PERIODS		1			5	4 01		PIS
Oilers		57	70	71	1 7	6 (	)	274
Opponents		37	131	7′	1 8	1 9	9	329
SCORING	TD	RU	PA	RT	PAT	FG	S	TP
Zendejas	0	0	0	0	28/29	22/27	0	94
D. Hill	5	0	5	0			0	30
Wallace	5	3	2	0			0	30
Givins	4	1	3	0			0	24
Rozier	4	4	0	0			0	24
Pinkett	3	2	1	0			0	18
Moon	2	2	0	0			0	12
Woolfolk	2	0	2	0			0	12
Donaldson	1	0	0	1			0	6
Lyles	1	0	0	1			0	6
Mariarty	1	1	0	0			0	6
Munchak	1	0	0	1			0	6
J. Williams	1	0	1	0			0	6
Oilers	30	13	14	3	28/29	22/27	0	274
Opponents	39	13	25	1	38/38	19/29	0	329
RUSHING			No	Yds	s Av	g Lo	1	TD

RUSHING	No	Yds	Avg	Lg	TD
Rozier	199	662	3.3	19t	4
Pinkett	77	225	2.9	14	2
Wallace	52	218	4.2	19	3
Moon	42	157	3.7	19	2
Givins	9	148	16.4	43t	1
Moriarty	55	137	2.5	9	1
Banks	29	80	2.8	9	0
Woolfolk	23	57	2.5	15	0
Luck	2	12	6.0	8	0
Edwards	1	3	3.0	3	0
Oliver LG	1	1	1.0	1	0
Oliver TM	1	1	1.0	1	0
Oilers	490	1700	3.5	43t	13
Onnonents	532	2035	3.8	45	13

PASSING	Att	Cmp	Pct	Yards	Yds/Att	TD	Int	Lg	Sk/Yds	Rating
Moon	488	256	52.5	3489	7.15	13	26	81t	41/332	62.3
Luck	60	31	51.7	341	5.68	1	5	27	7/62	39.7
Givins	2	0	0.0	0	0.00	0	0	0	0/0	39.6
Rozier	1	1	100.0	13	13.00	0	0	13	0/0	118.8
Oilers	551	288	52.3	3843	6.97	14	31	81t	48/394	59.7
Opponents	490	228	46.5	3200	6.53	25	16	85t	32/201	71.5

RECEIVING	No	Yds	Avg	Lg	TD
D. Hill	65	1112	17.1	81t	5
Givins	61	1062	17.4	60	3
Pinkett	35	248	7.1	20	1
Woolfolk	28	314	11.2	30	2
Rozier	24	180	7.5	23	0
J. Williams	22	227	10.3	33	1
Drewrey	18	299	16.6	31	0
Wallace	17	177	10.4	35t	2
Banks	7	71	10.1	17	0
T. Smith	4	72	18.0	25	0
Akiu	4	67	16.8	27	0
Moriarty	2	16	8.0	17	0
Oliver LG	1	-2	-2.0	-2	0
Oliver TM	1	-2	-2.0	-2	0
Oilers	288	3843	13.3	81t	14
Opponents	228	3200	14.0	85t	25
INTERCEPTIONS	No	Yds	Avg	Lg	TD
Lyday	3	24	8.0	24	0
Allen	3	20	6.7	18	0
5	_	~ 4	4		_

INTERCEPTIONS	No	Yds	Avg	Lg	TD
Lyday	3	24	8.0	24	0
Allen	3	20	6.7	18	0
Brown	2	34	17.0	38	0
Eason	2	16	8.0	11	0
R. Johnson	2	6	3.0	6	0
Lyles	2	0	0.0	0	0
Bostic	1	0	0.0	0	0
Donaldson	1	0	0.0	0	0
Oilers	16	100	6.3	38	0
Opponents	31	325	10.5	36	1

PUNTING	No	Yds	Avg	Net	TB	In	Lg	В
L. Johnson	88	3623	41.2	35.7	9	26	66	0
Zendejas	1	36	36.0	36.0	0	1	36	0
Oilers	89	3659	41.1	35.7	9	27	66	0
Opponents	94	3713	39.5	33.3	12	16	61	1

<b>PUNT RETURNS</b>	No	FC	Yds	Avg	Lg	TD
Drewrey	34	13	262	7.7	25	0
Givins	8	0	80	10.0	17	0
Pinkett	1	2	-1	-1.0	-1	0
Oilers	43	15	341	7.9	25	0
Opponents	40	21	303	7.6	41	0
KICKOFF RETUR	NS	No	Yds	Avg	Lg	TD
Drewrey		25	500	20.0	32	0

Opponents	32	695	21.7	44	0
Oilers	59	1139	19.3	48	0
Madsen	1	0	0.0	0	0
Woolfolk	2	38	19.0	21	0
Riley	2	17	8.5	10	0
Tasker	3	65	21.7	24	0
Pinkett	26	519	20.0	48	0
Drewrey	25	500	20.0	32	0

FIELD GOALS	1-19	20-29	30-39	40-49	50+
Zendejas	1/1	7/7	7/9	6/7	1/3
Oilers	1/1	7/7	7/9	6/7	1/3
Opponents	0/0	7/7	4/5	7/15	1/2

Zendejas: (20G) (35G, 37G) () (45G, 29G, 23G) (25G, 45N, 19G) (54N) () (48G) () (42G, 25G, 30G, 46G) (44G, 39N) (34G, 32N) (53N, 47G) () (31G, 33G, 36G) (26G, 51G, 22G) Opponents: (26G, 40N) (34G, 29G, 45G) (47G, 45G) (36N, 42G, 45G, 28G) (48G) (31G, 27G) (49B, 51G, 41N) (47N) (49N, 47N) () (37G) (23G, 29G) (20G, 35G) (40G) (53N, 42B)

### SACKS

Childress 5.0, Meads 3.5, 3.0, Baker (Hou) 2.0, Byrd 3.0, Lyles 3.0, Abraham 2.0, Bostic 2.0, D. Smith 2.0, Donaldson 1.5, Brown 1.0, Bush 1.0, Fuller 1.0. Golic 1.0, Grimsley 1.0, R. Johnson 1.0, Madsen 1.0, Taylor 1.0

Oilers 32.0, Opponents 48.0.

# TACKLES (Solo-Assists-Total)

Grimsley (112-87-199), Childress (67-105-172), Abraham (77-59-136), Lyles (78-57-135), Byrd (44-80-124), Meads (59-52-111), Donaldson (58-52-110), Bostic (55-24-79), Brown (64-13-77), Golic (24-42-66), Eason (37-25-62), D. Smith (22-29-51), Allen (36-9-45), R. Johnson (17-6-23), Riley (12-11-23), Fuller (9-13-22), Bush (13-7-20), Fairs (11-4-15), McMillian (8-3-11), Baker (3-6-9), Matthews (62-8), Dodge (6-17-7), Banks (5-1-6), Madsen (3-3-6), Parks (3-2-5), Pinkett (4-0-4), Akiu (3-0-3), Oliver (2-0-2), D. Williams (1-0-1), Dressel (1-0-1), L. Johnson (1-0-1), Morgan (1-0-1), Griffin (1-0-1), Tasker (0-1-1) Drewrey (0-1-1), Taylor (0-1-1)

Team Totals: 866-714-1580

# USUAL STARTING LINEUP

OFFER	)L
WR	Drew Hill (85)
LT	Bruce Matthews (74)
LG	Mike Munchak (63)
С	Jim Romano (55)
	Jay Pennison (52)
RG	Kent Hill (72)
RT	Dean Steinkuhler (70)
TE	Jamie Wiliams (87)
WR	Ernest Givins (81)
QB	Warren Moon (1)

Mike Rozier (30)

Larry Moriarty (30) Butch Woolfolk (40)

# DEFENSE

RB

FΒ

LE	Ray Childress (79)
NT	Doug Smith (99)
	Mike Golic (68)
RE	Richard Byrd (71)
OLB	Robert Lyles (93)
ILB	Avon Riley (53)
	John Grimsley (59)
ILB	Robert Abraham (56)
OLB	Johnny Meads (91)
LCB	Steve Brown (24)
RCB	Patrick Allen (29)
SS	Keith Bostic (25)
FS	Bo Fason (21)

### **SPECIALISTS**

Tony Zendejas (7) Lee Johnson (11)

Jeff Donaldson (31)

Pro Bowl

All-Pro

GM: Ladd Herzeg; Head Coach: Jerry Glanville Asst. Coaches: Dick Jamieson (off. coord./RB), Tom Bettis (DB), Gary Huff (QB), Milt Jackson (WR), Miller McCalmon (ST), Floyd Reese (LB), Doug Shively (DL), Bill Walsh (OL), Steve Watterson (strength & cond.)

# AMERICAN FOOTBALL CONFERENCE STANDINGS

AFC EAST	W	L	Т	PCT.
New England	11	5	0	.688
* N.Y. Jets	10	6	0	.625
Miami	8	8	0	.500
Buffalo	4	12	0	.250
Indianapolis	3	13	0	.188
AFC CENTRAL	W	L	Т	Pct.
Cleveland	12	4	0	.750
Cincinnati	10	6	0	.625
Pittsburgh	6	10	0	.375
Houston	5	11	0	.313
AFC WEST	W	L	Т	Pct.
Denver	11	5	0	.688
* Kansas City	10	6	0	.625
Seattle	10	6	0	.625
L.A. Raiders	8	8	0	.500
San Diego	4	12	0	.250

# NATIONAL FOOTBALL CONFERENCE STANDINGS

NEC ENSI	VV			FCI.
N.Y. Giants	14	2	0	.875
<ul> <li>* Washington</li> </ul>	12	4	0	.750
Dallas	7	9	0	.438
Philadelphia	5	10	1	.344
St. Louis	4	11	1	.281
NFC CENTRAL	W	L	Т	Pct.
Chicago	14	2	0	.875
Minnesota	9	7	0	.563
Detroit	5	11	0	.313
Green Bay	4	12	0	.250
Tampa Bay	2	14	0	.125
NFC WEST	W	L	Т	Pct.
San Francisco	10	5	1	.656
* L.A. Rams	10	6	0	.625
Atlanta	7	8	1	.469
New Orleans	7	9	0	.438

\* Wild Card for Playoffs

NEC EAST

# 1985 SEASON (5-11 REGULAR SEASON, 0-0 PLAYOFFS) • 4TH PLACE AFC CENTRAL

DATE	OPPONENT	SCORE	W/L	ATT
Sep. 8	MIAMI	26-23	W	47,656
Sep. 15	at Washington	13-16	L	53,553
Sep. 22	at Pittsburgh	0-20	L	58,572
Sep. 29	DALLAS	10-17	L	49,686
Oct. 6	at Denver	20-31	L	74,699
Oct. 13	CLEVELAND	6-21	L	38,386
Oct. 20	CINCINNATI	44-27	W	35,590
Oct. 27	at St. Louis	20-10	W	43,190
Nov. 3	KANSAS CITY	23-20	W	41,238
Nov. 10	at Buffalo	0-20	L	21,881
Nov. 17	PITTSBURGH	7-30	L	45,977
Nov. 24	SAN DIEGO	37-35	W	34,336
Dec. 1	at Cincinnati	27-45	L	46,140
Dec. 8	NY GIANTS	14-35	L	36,576
Dec. 15	at Cleveland	21-28	L	50,793
Dec. 22	at Indianapolis	16-34	L	55,818
* Overtime				
		TITAN	ie	OPP

			TIT	TANS		OPP	
Total First Down	าร			270		356	
Rushing				96		150	
Passing				149	158		
Penalty				25		48	
3rd Down: M	lade/Att		7	4/218		84/213	
3rd Down Po	ct.			33.9		39.4	
4th Down: M	lade/Att			8/20		10/15	
4th Down Po				40.0		66.7	
Possession Avg	J.			28:07		31:53	
Total Net Yards				4652		6155	
Avg. Per Ga	me		:	290.8		384.7	
Total Plays				998		1091	
Avg. Per Pla	y			4.7		5.6	
Net Yards Rushi	ing			1570	2814		
Avg. Per Ga	me			98.1	175.9		
Total Rushes				428	588		
Net Yards Passi	ng			3028		3341	
Avg. Per Ga				192.6		208.8	
Sacked/Yard	ls Lost		5	8/441	41/313		
Gross Yards				3523		3654	
Att./Comp.			51:	2/277	4	62/260	
Completion I	Pct.			54.1		56.3	
Had Intercep	oted			22		15	
Punts/Average			84	/41.5	6	8/39.4	
Net Punting Avg	J.		84	/35.5	6	88/33.3	
Penalties/Yards			127	/1150	1	21/908	
Fumbles/Ball Lo	st		41/15		35/20		
Touchdowns				32		51	
Rushing				13		21	
Passing			18				
Returns				1		1	
BY PERIODS	1	2	3	4	ОТ	PTS	
Oilore	24	an	63	107	0	294	

Oilers		24	90	6	3 10	7	0	284	
Opponents		126	94	11	2 8	0	0	412	
SCORING	TD	RU	PA	RT	PAT	FG	S	TP	
Zendejas	0	0	0	0	29/31	21/27	0	92	
Hill	9	0	9	0			0	54	
Rozier	8	8	0	0			0	48	
Woolfolk	5	1	4	0			0	30	
Moriarty	3	3	0	0			0	18	
T. Smith	2	0	2	0			0	12	
Akiu	1	0	0	1			0	6	
Dressel	1	0	1	0			0	6	
Edwards	1	1	0	0			0	6	
McCloskey	1	0	1	0			0	6	
Williams	1	0	1	0			0	6	
Oilers	31	13	18	1	29/31	21/27	0	284	
Opponents	50	21	29	1	48/50	19/34	0	412	
DUCUING			Ma	Val	- A		_	TD	

RUSHING	No	Yds	Avg	Lg	TD
Rozier	133	462	3.5	30	8
Woolfolk	103	392	3.8	43	1
Moriarty	106	381	3.6	18	3
Moon	39	130	3.3	17	0
Edwards	25	96	3.8	19	1
Luck	15	95	6.3	17	0
Tasker	2	16	8.0	13	0
Moroski	2	2	1.0	2	0
L. Johnson	1	0	0.0	0	0
Drewrey	2	-4	-2.0	5	0
Oilers	428	1570	3.7	43	13
Opponents	588	2814	4.8	67	21

PASSING	Att	Cmp	Pct	Yards	Yds/Att	TD	Int	Lg	Sk/Yds	Rating
Moon	377	200	53.1	2709	7.19	15	19	80t	46/366	68.5
Luck	100	56	56.0	572	5.72	2	2	46t	8/50	70.9
Moroski	34	20	58.8	249	7.32	1	1	46	4/25	79.2
Zendejas	1	1	100.0	-7	100.0	0	0	0	0/0	79.2
Oilers	512	277	54.1	3523	6.88	18	22	80t	58/441	69.7
Opponents	462	260	56.3	3654	7.91	29	15	68t	41/313	89.3

RECEIVING	No	Yds	Avg	Lg	TD
Woolfolk	80	814	10.2	80t	4
Hill	64	1169	18.3	57t	9
T. Smith	46	660	14.3	33	2
Williams	39	444	11.4	29	1
Moriarty	17	112	6.6	16	0
Rozier	9	96	10.7	52	0
Edwards	7	71	10.1	31	0
McCloskey	4	29	7.3	24t	1
Dressel	3	17	5.7	12	1
Akiu	2	32	16.0	24	0
Drewrey	2	28	14.0	19	0
Tasker	2	19	9.5	14	0
Holston	1	25	25.0	25	0
Walls	1	7	7.0	7	0
Oilers	277	3523	12.7	80t	18
Opponents	260	3654	14.1	68t	29
INTERCEPTIONS	No	Yds	Avg	Lg	TD
Brown	5	41	8.2	22	

INTERCEPTIONS	No	Yds	Avg	Lg	TD
Brown	5	41	8.2	22	0
Eason	3	55	18.3	55	0
Bostic	3	28	9.3	26	0
Kush	2	6	3.0	6	0
Riley	1	14	14.0	14	0
Stensrud	1	0	0.0	0	0
Oilers	15	144	9.6	55	0
Opponents	22	267	12.1	61t	1

PUNTING	No	Yds	Avg	Net	TB	In	Lg	В
L. Johnson	83	3464	41.7	35.7	8	22	65	0
T. Smith	1	26	26.0	26.0	0	1	26	0
Oilers	84	3490	41.5	35.5	8	23	65	0
Opponents	68	2677	39.4	33.3	8	19	56	4

<b>PUNT RETURNS</b>	No	FC	Yds	Avg	Lg	TD
Drewrey	24	10	215	9.0	23	0
Donaldson	6	1	35	5.8	13	0
Oilers	30	11	250	8.3	23	0
Opponents	45	7	345	7.7	31	0
KICKOEE BETIID	NC	No	Vde	Δνα	La	TD

MONOTT KETOKIO	140	i uə	Avg	<u>-g</u>	
Drewrey	26	642	24.7	50	0
Tasker	17	447	26.3	52	0
Walls	12	234	19.5	42	0
Donaldson	5	93	18.6	22	0
Brown	2	45	22.5	28	0
Williams	2	21	10.5	12	0
Breihl	1	5	5.0	5	0
Hill	1	22	22.0	22	0
Lyday	1	6	6.0	6	0
Oilers	67	1515	22.6	52	0
Opponents	39	970	24.9	81	0

FIELD GOALS	1-19	20-29	30-39	40-49	50+
Zendejas	0/0	6/7	8/11	4/6	3/3
Oilers	0/0	6/7	8/11	4/6	3/3
Opponents	0/0	5/7	12/17	1/7	1/3

**Zendejas:** (35G, 46G) (44G, 35G, 42N, 33N) () (33G, 37N) (27G, 25G) (50G, 27G) (40N, 34G, 28G, 32G) (39G, 38G) (39N, 38G) () () (46G, 52G, 51G) (25G, 26G) () (24N) (45G) Opponents: (33G, 36G, 23G) (34G) (37G, 38G, 40N) (47N, 33N, 36N, 35G, 36N) (37G, 51N, 51N) () (47G, 22G) (30G, 28N, 42N, 33N) (32N, 35G, 39G) (24G, 23G) (52G, 31G, 34G) (47N) (28N, 29G, 48N) () (41B) ()

SACKS
Baker 5.5, Kush 5.0, Bostic 5.0, Childress 3.5, Bush 3.0, Eason 2.5, Riley 2.0, D. Smith 2.0, Sochia 2.0, Meads 1.5, Abraham 1.0, Brown 1.0, Byrd 1.0, Donaldson 1.0,

Oilers 41.0, Opponents 58.0

# TACKLES (Solo-Assists-Total)

Riley (80-67-147), Childress (71-64-135), Eason (87-44-131), Lyles (60-70-130), Abraham (51-59-110), Bostic (75-34-109), Bush (52-47-99), Grimsley (46-41-87), Brown (63-23-86), Baker (43-39-82), Stensrud (35-30-65), Allen (46-9-57), Byrd (18-33-51), Meads (28-12-40), Donaldson (26-4-30), Smith (15-14-29), Sochia (15-10-25), Kush (21-6-27), Lyday (18-9-27), Johson (15-1-16), Briehl (6-9-15), McCillian (1-0-1)

Team Totals: 872-625-1499

#### **USUAL STARTING LINEUP**

OFFEN	SE
WR	Tim Smith (83)
LT	Harvey Salem (73)
LG	Mike Munchak (63)
С	Jim Romano (55)
	11 011 1 (00)

RG John Schuhmacher (62) RT Bruce Matthews (74) ΤE Jamie Wiliams (87) WR Drew Hill (85) QB Warren Moon (1) Butch Woolfolk (40) FΒ Larry Moriarty (30)

### DEFENSE

Ray Childress (79) Mike Stensrud (67) Jesse Baker (75) NT RE OLB Robert Lyles (93) Avon Riley (53) ILB Robert Abraham (56) Frank Bush (94) OLB Steve Brown (24) Patrick Allen (29) RCB SS Keith Bostic (25) FS Bo Eason (21)

#### **SPECIALISTS**

Tony Zendejas (7) Lee Johnson (11)

#### Pro Bowl All-Pro

GM: Ladd Herzeg; Head Coach: Hugh Campbell (14 games), Jerry Glanville (two games) **Asst. Coaches:** Joe Faragalli (off. coord.), Jerry Glanville

(def. coord.\*), Bill Allerheiligen (strength & cond.), John Devlin (inside LB), Gene Gaines (ST/outside LB), Ken Houston (DB), Bruce Lemmerman (WR), Bob Padilla (DL), Al Roberts (off. backs), Bill Walsh (OL)

\* Coord. for first 14 games; head coach last two games

# AMERICAN FOOTBALL CONFERENCE STANDINGS

VV	L		PCI.
12	4	0	.750
11	5	0	.688
11	5	0	.688
5	11	0	.313
2	14	0	.125
W	L	Т	Pct.
8	8	0	.500
7	9	0	.438
7	9	0	.438
5	11	0	.313
W	L	Т	Pct.
12	4	0	.750
11	5	0	.688
8	8	0	.500
8	8	0	.500
6	10	0	.375
	11 11 5 2 <b>W</b> 8 7 7 <b>5</b> <b>W</b> 12 11 8 8	12 4 11 5 11 5 5 11 2 14 W L 8 8 7 9 7 9 5 11 W L 12 4 11 5 8 8 8 8	12 4 0 11 5 0 11 5 0 5 11 0 2 14 0 W L T 8 8 0 7 9 0 7 9 0 5 11 0 W L T 12 4 0 11 5 0 8 8 0 8 8 0

# NATIONAL FOOTBALL CONFERENCE STANDINGS

DCT

44			FUI.
10	6	0	.625
10	6	0	.625
10	6	0	.625
7	9	0	.438
5	11	0	.313
W	L	Т	Pct.
15	1	0	.938
8	8	0	.500
7	9	0	.438
7	9	0	.438
2	14	0	.125
W	L	Т	Pct.
11	5	0	.688
10	6	0	.625
5	11	0	.313
4	12	0	.250
	10 10 10 7 5 <b>W</b> 15 8 7 7 2 <b>W</b>	10 6 10 6 10 6 7 9 5 11 W L 15 1 8 8 7 9 2 14 W L 11 5 10 6 5 11	10 6 0 10 6 0 10 6 0 7 9 0 5 11 0 W L T 15 1 0 8 8 0 7 9 0 7 9 0 2 14 0 W L T 11 5 0 10 6 0 5 11 0

\* Wild Card for Playoffs

NEC EAST

# 1984 SEASON (3-13 REGULAR SEASON, 0-0 PLAYOFFS) • 4TH PLACE AFC CENTRAL

DATE	OPPONENT	SCORE	W/L	ATT
Sep. 2	L.A. RAIDERS	14-24	L	49,092
Sep. 9	INDIANAPOLIS	21-35	L	43,820
Sep. 16	at San Diego	14-31	L	52,266
Sep. 23	at Atlanta	10-42	L	45,248
Sep. 30	NEW ORLEANS	10-27	L	43,108
Oct. 7	at Cincinnati	3-13	L	43,637
Oct. 14	at Miami	10-28	L	54,080
Oct. 21	SAN FRANCISCO	21-34	L	39,900
Oct. 28	CINCINNATI	13-31	L	34,010
Nov. 4	at Pittsburgh	7-35	L	48,892
Nov. 11	at Kansas City	17-16	W	44,464
Nov. 18	NY JETS	31-20	W	40,141
Nov. 25	at Cleveland	10-27	L	46,077
Dec. 2	PITTSBURGH	23-20*	W	39,786
Dec. 9	at L.A. Rams	16-27	L	49,092
Dec. 16	CLEVELAND	20-27	L	33,676
* Overtime				
			_	

		TITAN	S		OPP
Total First Downs		28	34		345
Rushing		9	95		158
Passing		16	64		168
Penalty		2	25		19
3rd Down: Made/Att		64/19	93	10	04/218
3rd Down Pct.		33	.2		47.7
4th Down: Made/Att		5/1	6		8/11
4th Down Pct.		31	.3		72.7
Possession Avg.		28:0	)2		31:58
Total Net Yards		488	34		5968
Avg. Per Game		305	.3		373.0
Total Plays		96	69		1075
Avg. Per Play		5	.0		5.6
Net Yards Rushing		165	6		2789
Avg. Per Game		103	.5		174.3
Total Rushes		43	33		596
Net Yards Passing		322	28		3179
Avg. Per Game		201	.8		198.7
Sacked/Yards Lost		49/38	32	;	32/267
Gross Yards		361	0		3446
Att./Comp.		487/28	32	4	47/271
Completion Pct.		57	.9		60.6
Had Intercepted		1	5		13
Punts/Average		88/39		6	4/42.2
Net Punting Avg.		88/31	.4	6	4/37.7
Penalties/Yards		99/81	3	10	05/876
Fumbles/Ball Lost		36/1	6		24/11
Touchdowns		2	28		53
Rushing			3		27
Passing		1	4		23
Returns			1		3
BY PERIODS 1	2	3	4	от	PTS

DI FERIODS				•	,	<del>+</del> 0		FIS
Oilers		27	82	50	7	8	3	240
Opponents		113	111	9:	2 12	1	0	437
Орронена			• • • • •	0.		•	٠	401
SCORING	TD	RU	PA	RT	PAT	FG	s	TP
Cooper	0	0	0	0	13/13	11/13	0	46
Moriarty	7	6	1	0			0	42
Kempf	0	0	0	0	14/14	4/6	0	26
Campbell	4	4	0	0			0	24
Smith	4	0	4	0			0	24
J. Williams	3	0	3	0			0	18
Dressel	2	0	2	0			0	12
Bostic	1	0	0	1			0	6
Edwards	1	0	1	0			0	6
Holston	1	0	1	0			0	6
Luck	1	1	0	0			0	6
McCloskey	1	0	1	0			0	6
Moon	1	1	0	0			0	6
Mullins	1	0	1	0			0	6
Walls	1	0	1	0			0	6
Oilers	28	13	14	1	27/27	15/19	0	240
Opponents	53	27	23	3	51/52	22/30	1	437
RUSHING			No	Yd:	s Av	g L	.g	TD
Moriarty			189	78	5 4.	2 5	1t	6

RUSHING	No	Yds	Avg	Lg	TD
Moriarty	189	785	4.2	51t	6
Campbell	96	278	2.9	22	4
Edwards	60	267	4.5	20	1
Moon	58	211	3.6	31	1
Luck	10	75	7.5	18	1
Joyner	14	22	1.6	9	0
Walls	4	20	5.0	20	0
Mullins	1	0	0.0	0	0
Cooper	1	-2	-2.0	-2	0
Oilers	433	1656	3.8	51t	13
Opponents	596	2789	4.7	54	27

PASSING	Att	Cmp	Pct	Yards	Yds/Att	TD	Int	Lg	Sk/Yds	Rating
Moon	450	259	57.6	3338	7.42	12	14	76	47/371	76.9
Luck	36	22	61.1	256	7.11	2	1	37	2/11	89.6
Moriarty	1	1	100.0	16	16.00	0	0	16	0/0	118.8
Oilers	487	282	57.9	3610	7.41	14	15	76	49/382	78.0
Opponents	447	271	60.6	3446	7.71	23	13	80t	32/267	89.8

RECEIVING	No	Yds	Avg	Lg	TD
Smith	69	1141	16.5	75t	4
J. Williams	41	545	13.3	32	3
Dressel	40	378	9.5	42	2
Moriarty	31	206	6.6	24	1
Holston	22	287	13.0	28	1
Edwards	20	151	7.6	20	0
Bryant	19	278	14.6	28	0
Walls	18	291	16.2	76	1
McCloskey	9	152	16.9	51	1
Mullins	6	85	14.2	25	1
Roaches	4	69	17.3	24	0
Campbell	3	27	9.0	15	0
Oilers	282	3610	12.8	76	14
Opponents	271	3446	12.7	80t	23
INTERCEPTIONS	No	Yds	Avg	Lg	TD
Tullis	4	48	12.0	22	0
Hartwig	3	23	7.7	19	0

INTERCEPTION	ONS		No	Yds	Avg	Lg	TD
Tullis			4	48	12.0	22	0
Hartwig			3	23	7.7	19	0
Brown			1	26	26.0	26	0
Eason			1	20	20.0	20	0
Lyday			1	12	12.0	12	0
Allen			1	2	2.0	2	0
Brazile			1	2	2.0	2	0
Abraham			1	1	1.0	1	0
Thompson			0	5		5	0
Oilers			13	139	10.7	26	0
Opponents			15	214	14.3	47	2
PUNTING	No	Yds	Avg	Net	тв	In Lg	В

PUNTING	No	Yds	Avg	Net	ТВ	In	Lg	В
James	88	3482	39.6	31.4	5	20	55	0
Oilers	88	3482	39.6	31.4	5	20	55	0
Opponents	64	2702	42.2	37.7	7	18	69	0

Yds

Ava

19.3

39

FC

PUNT RETURNS No

Roaches	26	8	152	5.8	18	0
Oilers	26	8	152	5.8	18	0
Opponents	60	9	618	10.3	55	0
KICKOFF RETUR	NS	No	Yds	Avg	Lg	TD
Roaches		30	679	22.6	49	0
Walls		15	289	19.3	29	0
Allen		11	210	19.1	23	0
R. Williams		5	84	16.8	21	0
Brown		3	17	5.7	17	0
Joyner		3	57	19.0	24	0
Thompson		1	16	16.0	16	0
J. Williams		1	0	0.0	0	0
Oilers		69	1352	19.6	49	0

FIELD GOALS	1-19	20-29	30-39	40-49	50+
Cooper	2/2	2/2	4/4	3/5	0/0
Kempf	0/0	3/3	0/1	1/2	0/0
Oilers	2/2	5/5	4/5	4/7	0/0
Opponents	3/3	12/12	7/7	0/4	0/4

986

Cooper: () () () () () () () () (43N) (44G) (39G) (19G, 38G, 30G) (21G, 42G, 18G) (42N, 33G, 26G) **Kempf:** () () () (22G, 43N) (25G) (24G) (49G) (33N) () () () () ()

0.00

Opponents: (40N, 28G) () (23G) () (40B, 23G, 27G) (51N, 33G, 22G) (58N, 54N, 53N) (26G, 22G) (33G) () (31G, 38G, 33G) (19G, 27G, 43N) (18G, 29G) (32G, 24G) (35G, 19G, 41N) (29G, 29G)

Opponents

SACKS
Baker 11.0, Stensrud 4.5, Sochia 3.5, Riley 2.5, Bingham 2.0, Bostic 2.0, Brazile 2.0, Hamm 2.0, Eason 1.0, Foster 1.0, Johnson 0.5

Oilers 32.0, Opponents 49.0

# TACKLES (Solo-Assists-Total)

Abraham (106-92-198), Bingham (89-80-169), Bostic (101-51-152), Baker (61-41-102), Riley (48-33-81), Brazile (44-35-79), Hartwig (41-38-79), Stensrud (41-35-76), Grimsley (51-22-73), Tullis (52-18-70), Brown (47-18-65), Hamm (36-18-54), Donaldson (23-19-42), Sochia (16-25-41), Eason (18-17-35), Foster (15-10-25), Thompson (19-5-24), Johnson (11-9-20), Meads (7-13-20), Kennedy (14-3-17), Allen (11-6-17), Lyday (9-8-17), Joiner (7-10-17), Meadows (4-3-7), Studaway (4-0-4), Lyles

(2-0-2), Hunt (1-0-1) Team Totals: 878-609-1487

#### **USUAL STARTING LINEUP** OFFENSE

WR	Tim Smith (83)
LT	Harvey Salem (73)
LG	Mike Munchak (63)
С	Bruce Matthews (74)
	Jim Romano (55)
RG	Pat Howell (66)
	John Schuhmacher (62)
RT	Dean Steinkuhler (70)
	Bruce Matthews (74)
TE	Jamie Wiliams (87)
HB	Chris Dressel (88)
WR	Herkie Walls (82)
QB	Warren Moon (1)

Earl Campbell (34) Larry Moriarty (30)

## **DEFENSE**

RB

LE Bob Hamm (90) NT Mike Stensrud (67) Jesse Baker (75) RE OLB Avon Riley (53) ILB Gregg Bingham (54) II B Robert Abraham (56) OLB Robert Brazile (52) LCB Steve Brown (24) **RCB** Willie Tullis (20) Keith Bostic (25) SS FS Carter Hartwig (36)

#### SPECIAL ISTS

Florian Kempf (4) John James (6)

#### Pro Bowl

TD

GM: Ladd Herzeg; Head Coach: Hugh Campbell Asst. Coaches: O. Kay Dalton (off. coord.), Jerry Glanville (def. coord.), Bill Allerheiligen (strength & cond.), John Devlin (LB), Gene Gaines (ST), Ken Houston (DB), Bruce Lemmerman (WR), Bob Padilla (DL), Al Roberts (off. backs), Bill Walsh (OL)

# AMERICAN FOOTBALL CONFERENCE STANDINGS

AFC EAST	VV	L	- 1	PCI.
Miami	14	2	0	.875
New England	9	7	0	.563
N.Y. Jets	7	9	0	.438
Indianapolis	4	12	0	.250
Buffalo	2	14	0	.125
AFC CENTRAL	W	L	Т	PCT.
Pittsburgh	9	7	0	.563
Cincinnati	8	8	0	.500
Cleveland	5	11	0	.313
Houston	3	13	0	.188
AFC WEST	W	L	Т	PCT.
Denver	13	3	0	.813
* Seattle	12	4	0	.750
<ul> <li>* L.A. Raiders</li> </ul>	11	5	0	.688
Kansas City	8	8	0	.500
San Diego	7	9	0	.438

# NATIONAL FOOTBALL CONFERENCE STANDINGS

NFC EAST	w	L	Т	PCT.
Washington	11	5	0	.688
* N.Y. Giants	9	7	0	.563
St. Louis	9	7	0	.563
Dallas	9	7	0	.563
Philadelphia	6	9	1	.406
NFC CENTRAL	W	L	Т	PCT.
Chicago	10	6	0	.625
Green Bay	8	8	0	.500
Tampa Bay	6	10	0	.375
Detroit	4	11	1	.281
Minnesota	3	13	0	.188
NFC WEST	W	L	Т	PCT.
San Francisco	15	1	0	.938
* L.A. Rams	10	6	0	.625
New Orleans	7	9	0	.438
Atlanta	4	12	0	.250

# 1983 SEASON (2-14 REGULAR SEASON, 0-0 PLAYOFFS) • 4TH PLACE AFC CENTRAL

DATE	OPPONENT	SCORE	W/L	ATT
Sep. 4	GREEN BAY	38-41*	L	44,073
Sep. 11	at L.A. Raiders	6-20	L	37,526
Sep. 18	PITTSBURGH	28-40	L	44,150
Sep. 25	at Buffalo	13-30	L	60,070
Oct. 2	at Pittsburgh	10-17	L	56,901
Oct. 9	DENVER	14-26	L	44,209
Oct. 16	at Minnesota	14-34	L	58,910
Oct. 23	KANSAS CITY	10-13*	L	39,462
Oct. 30	at Cleveland	19-25*	L	68,851
Nov. 6	CINCINNATI	14-55	L	39,706
Nov. 13	DETROIT	27-17	W	40,660
Nov. 20	at Cincinnati	10-38	L	46,375
Nov. 27	at Tampa Bay	24-33	L	38,625
Dec. 4	MIAMI	17-24	L	39,434
Dec. 11	CLEVELAND	34-27	W	29,746
Dec. 18	at Baltimore	10-20	L	20,418
* Overtime				
		TITAN	S	OPP
Total First	Downs	29	5	332
Rushi	ng	12	0	161
Passir	ng	15	5	150
Donal	h.,	2	^	24

		TITA	NS		OPP
Total First Downs			295		332
Rushing			120		161
Passing			155		150
Penalty			20		21
3rd Down: Made/Att		87/2	223		85/205
3rd Down Pct.		3	9.0		41.5
4th Down: Made/Att		9	/16		8/9
4th Down Pct.			6.3		88.9
Possession Avg.		29	:40		30:20
Total Net Yards		49	900		5632
Avg. Per Game		30	6.3		352.0
Total Plays		10	033		1031
Avg. Per Play			4.7		5.5
Net Yards Rushing		19	998		2787
Avg. Per Game		12	4.9		174.2
Total Rushes			502		576
Net Yards Passing			902		2845
Avg. Per Game			1.4		177.8
Sacked/Yards Lost		49/3			31/250
Gross Yards			286		3095
Att./Comp.		482/2		4	24/252
Completion Pct.		5	3.9		59.4
Had Intercepted			29		14
Punts/Average		80/3			65/39.5
Net Punting Avg.		80/3			65/33.0
Penalties/Yards		84/7		1	04/825
Fumbles/Ball Lost		26	/18		34/15
Touchdowns			34		54
Rushing			16		23
Passing			16		26
Returns			2		5
BY PERIODS 1	2	3	4	ОТ	PTS

Opponents		100	157	8				460
SCORING	TD	RU	PA	RT	PAT	FG	S	TP
Kempf	0	0	0	0	33/34	17/21	0	84
Campbell	12	12	0	0			0	72
Smith	6	0	6	0			0	36
Dressel	4	0	4	0			0	24
Crutchfield LG	3	3	0	0			0	18
Moriarty	3	3	0	0			0	18
Renfro	2	0	2	0			0	12
Arnold	1	0	1	0			0	6
C. Brown	1	1	0	0			0	6
S. Brown	1	0	0	1			0	6
Edwards	1	0	1	0			0	6
McCloskey	1	0	1	0			0	6
Roaches	1	0	0	1			0	6
Walls	1	0	1	0			0	6
Oilers	34	16	16	2	33/34	17/21	0	288
Opponents	54	23	26	5	49/51	29/36	0	460

RUSHING	No	Yds	Avg	Lg	TD
Campbell	322	1301	4.0	42	12
Crutchfield LG	140	578	4.1	17	3
Crutchfield TM	3	7	2.3	5	0
Moriarty	65	321	4.9	80	3
Craft	55	147	2.7	8	0
Luck	17	55	3.2	17	0
Walls	5	44	8.8	14	0
Nielsen	8	43	5.4	20	0
Edwards	16	40	2.5	9	0
Smith	2	16	8.0	9	0
Manning	2	13	6.5	11	0
Allen	1	5	5.0	5	0
Dressel	1	3	3.0	3	0

PASSING	Att	Cmp	Pct	Yards	Yds/Att	TD	Int	Lg	Sk/Yds	Rating
Luck	217	124	57.1	1375	6.34	8	13	66	16/138	63.4
Nielsen	175	90	51.4	1125	6.41	5	8	48	22/163	62.2
Manning	88	44	50.0	755	8.58	2	8	47t	11/83	49.2
Bryant	1	1	100.0	24	24.0	1	0	24t	0/0	158.3
James	1	1	100.0	7	7.0	0	0	7	0/0	95.8
Oilers Opponents	482 424	260 252	53.9 59.4	3286 3095	6.82 7.30	16 26	29 14	66 74t	49/384 31/250	61.4 88.7

(Z I T I I LOOLAII	OLAG	J14, 0	V . LA	,	
Renfro	1	3	3.0	3	0
C. Brown	3	0	0.0	1t	1
James	1	0	0.0	0	Ó
Oilers	502	1998	4.0	80	16
Opponents	576	2787	4.8	52	23
Орроненко	0.0	2.0.	4.0	02	
RECEIVING	No	Yds	Avg	Lg	TD
Smith	83	1176	14.2	47t	6
Dressel	32	316	9.9	35t	4
Renfro	23	316	13.7	38t	2
Campbell	19	216	11.4	66	0
Crutchfield LG	19	133	7.0	15	0
Bryant	16	211	13.2	26	0
McCloskey	16	137	8.6	20	1
Holston	14	205	14.6	43	0
Walls	12	276	23.0	48	1
Arnold	12	137	11.4	37	1
Craft	12	99	8.3	14	0
Edwards	9	79	8.8	20	1
Casper TM	7	79	11.3	17	0
Moriarty	4	32	8.0	12	0
Kempf	1	7	7.0	7	0
Oilers	260	3286	12.6	66	16
Opponents	252	3095	12.3	74t	26
INTERCEPTIONS	No	Vda	A	1	TD
INTERCEPTIONS Tullis		Yds 65	Avg 13.0	<u>Lg</u> 44	0
Hatchett LG	4	36	9.0	25	0
Kay	2	31	15.5	27	0
Bostic	2	0	0.0	0	0
Reinfeldt	1	19	19.0	19	0
S. Brown	1	16	16.0	16	0
Ringham	1	4	4.0	4	0

INTERCEPTIONS	No	Yds	Avg	Lg	TD
Tullis	5	65	13.0	44	0
Hatchett LG	4	36	9.0	25	0
Kay	2	31	15.5	27	0
Bostic	2	0	0.0	0	0
Reinfeldt	1	19	19.0	19	0
S. Brown	1	16	16.0	16	0
Bingham	1	4	4.0	4	0
Abraham	1	0	0.0	0	0
Riley	1	0	0.0	0	0
Oilers	14	135	9.6	44	0
Opponents	29	392	13.5	71t	2

No	Yds	Avg	Net	TB	In	Lg	В
79	3136	39.7	32.8	8	12	53	1
80	3136	39.2	32.8	8	12	53	1
65	2567	39.5	33.0	13	19	60	0
	80	79 3136 <b>80 3136</b>	79 3136 39.7 <b>80 3136 39.2</b>	79 3136 39.7 32.8 <b>80 3136 39.2 32.8</b>	79 3136 39.7 32.8 8 80 3136 39.2 32.8 8	79 3136 39.7 32.8 8 12 80 3136 39.2 32.8 8 12	79 3136 39.7 32.8 8 12 53 80 3136 39.2 32.8 8 12 53

PUNT RETURNS	No	FC	Yds	Avg	Lg	TD
Roaches	20	9	159	8.0	23	0
Oilers	20	9	159	8.0	23	0
Opponents	47	15	354	7.5	43	0
KICKOFF RETUR	NS	No	Yds	Avg	Lg	TD
C Proum		21	705	25.6	0.2+	

S. Brown	31	795	25.6	93t	1
Roaches	34	641	18.9	97t	1
Walls	9	110	12.2	25	0
Dressel	4	40	10.0	13	0
Moriarty	2	25	12.5	16	0
Hunt	1	12	12.0	12	0
McCloskey	1	11	11.0	11	0
Tullis	1	16	16.0	16	0
Riley	0	26		26	0
Oilers	83	1676	20.2	97t	2
Opponents	61	1280	21.0	55	0

FIELD GOALS	1-19	20-29	30-39	40-49	50+
Kempf	1/1	4/4	7/8	4/6	1/2
Oilers	1/1	4/4	7/8	4/6	1/2
Opponents	2/2	6/7	9/11	12/15	0/1

 $\begin{array}{l} \textbf{Kempf:} \ (49G, 59N) \ (40G, 34B, 38G) \ () \ (31G, 25G) \ (34G) \ () \ () \ (32G, 42N) \ (19G, 24G) \ () \ (47G, 21G) \ (34G) \ (51G) \ (23G) \ (41G, 21G) \ (34G) \ (51G) \ (23G) \ (41G, 21G) \ (34G) \ ($ 45N, 39G) (34G)

Opponents: (46G, 42G) (36N, 41B, 26N) (49G, 35G, 20G, 22G) (48G) (18G) (45G, 39G, 30N, 49G, 35G) (44G, 28G, 48N) (31G, 52N, 41G) (37G, 37G, 29G, 30G) (44G, 29G) (35G) (26G) (41N) (19G) (44G, 45G) (48G, 37G)

# SACKS

Baker 5.5, Taylor 4.5, Foster 3.5, Bostic 3.0, Hamm 3.0, Brazile 2.5, Sochia 2.5, Stensrud 2.0, Abraham 1.0, Hartwig 1.0. Hunt

1.0,Thompson 1.0, Riley 0.5 Oilers 31.0, Opponents 49.0

# TACKLES (Solo-Assists-Total)

Bingham (87-48-135), Abraham (83-34-117), Bostic (70-21-91), Brazile (55-35-90), Hartwig (59-17-76), Riley (56-19-75), Baker (49-17-66), Brown (48-12-60), Tullis (50-9-59), Sochia (45-10-55), Hamm (41-12-53), Hunt (30-7-37), Thompson (29-5-34), Kay (27-4-31), Stensrud (18-8-26), Reinfeldt (15-7-22), Wilson (16-1-17), Foster (8-4-12), Joiner (4-1-5), Meadows (2-0-2)

Oilers (792-271-1063)

ш	ıs	ш	AL	S	ТΔ	ıR.	TIN	IG.	1 11	٧F	HF

OFFEI	NSE
ΝR	Mike Renfro (83)
	Steve Bryant (81)
_T	Doug France (77)
_G	Mike Munchak (63)
0	David Carter (58)
	D M-4th (7.4)

RG Bruce Matthews (74) Harvey Salem (73) TF Chris Dressel (88) Tim Smith (83) WR QB Gifford Nielsen (7) Oliver Luck (10)

Earl Campbell (34) RB Larry Moriarty (30) FB or TE Mike McCloskey (89)

#### DEFENSE

Bob Hamm (90) LE NT Brian Sochia (72 Mike Stensrud (67) Jesse Baker (75) RE Avon Riley (53) OLB Gregg Bingham (54) ILB Robert Abraham (56) II B Robert Brazile (52) OLB Steve Brown (24) Bill Kay (22) RCB Willie Tullis (20) Keith Bostic (25) SS FS Carter Hartwig (36)

### **SPECIALISTS**

Florian Kempf (4) John James (6)

#### Pro Bowl

AFC EAST

GM: Ladd Herzeg; Head Coach: Ed Biles (six games),

Chuck Studley (10 games) **Asst. Coaches:** O. Kay Dalton (off. coord.), Chuck Studley (def. coord.\*), Bill Allerheiligen (strength & cond.), Andy Bourgeois (WR), Ken Houston (DB), Elijah Pitts (off. backs), Vic Rapp (TE/ST), Dick Selcer (LB), Ralph Staub (DL), Bill Walsh (OL)

\* Coord. for first six games; head coach last 10 games

# AMERICAN FOOTBALL CONFERENCE STANDINGS

PCT.

AI O LAOI	• • •	_		
Miami	12	4	0	.750
New England	8	8	0	.500
Buffalo	8	8	0	.500
Baltimore	7	9	0	.438
N.Y. Jets	7	9	0	.438
AFC CENTRAL	W	L	Т	PCT.
Pittsburgh	10	6	0	.625
Cleveland	9	7	0	.563
Cincinnati	7	9	0	.438
Houston	2	14	0	.125
AFC WEST	W	L	Т	PCT.
L.A. Raiders	12	4	0	.750
* Seattle	9	7	0	.563
* Denver	9	7	0	.563
San Diego	6	10	0	.375
Kansas City	6	10	0	.375

## NATIONAL FOOTBALL CONFERENCE STANDINGS

			_	
NFC EAST	W	L	Т	PCT.
Washington	14	2	0	.875
* Dallas	12	4	0	.750
St. Louis	8	7	1	.438
Philadelphia	5	11	0	.313
N.Y. Giants	3	12	1	.219
NFC CENTRAL	W	L	Т	PCT.
Detroit	9	7	0	.563
Green Bay	8	8	0	.500
Chicago	8	8	0	.500
Minnesota	8	8	0	.500
Tampa Bay	2	14	0	.125
NFC WEST	W	L	Т	PCT.
San Francisco	10	6	0	.625
* L.A. Rams	9	7	0	.563
New Orleans	8	8	0	.500
Atlanta	7	9	0	.438

# 1982 SEASON (1-8 REGULAR SEASON, 0-0 PLAYOFFS) • 13TH PLACE AFC

DATE	OPPONENT	SCORE	W/L	ATT
Sep. 12	at Cincinnati	6-27	L	52,268
Sep. 19	SEATTLE	23-21	W	43,117
Nov. 21	PITTSBURGH	10-24	L	42,338
Nov. 28	at New England	21-29	L	33,602
Dec. 5	at NY Giants	14-17	L	71,184
Dec. 13	DALLAS	7-37	L	51,808
Dec. 19	at Philadelphia	14-35	L	44,119
Dec. 26	CLEVELAND	14-20	L	36,559
Jan. 2	CINCINNATI	27-35	L	26,522
Note: strike-	shortened season			

	TITANS	OPP
Total First Downs	138	187
Rushing	52	67
Passing	81	106
Penalty	5	14
3rd Down: Made/Att	43/123	60/130
3rd Down Pct.	35.0	46.2
4th Down: Made/Att	8/12	2/6
4th Down Pct.	66.7	33.3
Possession Avg.	27:40	32:20
Total Net Yards	2373	3438
Avg. Per Game	263.7	382.0
Total Plays	551	613
Avg. Per Play	4.3	5.6
Net Yards Rushing	799	1225
Avg. Per Game	88.8	136.1
Total Rushes	225	298
Net Yards Passing	1574	2213
Avg. Per Game	174.9	245.9
Sacked/Yards Lost	39/308	31/240
Gross Yards	1882	2453
Att./Comp.	287/153	284/179
Completion Pct.	53.3	63.0
Had Intercepted	15	3
Punts/Average	55/39.7	38/43.0
Net Punting Avg.	55/33.0	38/36.1
Penalties/Yards	52/424	59/454
Fumbles/Ball Lost	14/11	20/13
Touchdowns	18	30
Rushing	5	10
Passing	12	18
Returns	1	2

Oilers Opponents		24 48	27 71	-	1 5 5 8	-	0 0	136 245
SCORING	TD	RU	PA	RT	PAT	FG	s	TP
Casper	6	0	6	0			0	36
Kempf	0	0	0	0	16/18	4/6	0	28
Craft	4	3	1	0			0	24
Renfro	3	0	3	0			0	18
Campbell	2	2	0	0			0	12
Allen	1	0	1	0			0	6
Holston	1	0	1	0			0	6
Reinfeldt*	1	0	0	1			0	6
Oilers	18	5	12	1	16/18	4/6	0	136
Opponents	30	10	18	2	30/30	11/18	1	245
*recovered f	umble	e in er	nd zon	Δ.				

BY PERIODS

RUSHING	No	Yds	Avg	Lg	TD
Campbell	157	538	3.4	22	2
Manning	13	85	6.5	24	0
Edwards	15	58	3.9	8	0
Craft	18	42	2.3	10	3
Nielsen	9	37	4.1	9	0
Armstrong	8	15	1.9	5	0
Bailey	1	13	13.0	13	0
Casper	2	9	4.5	8	0
Allen	2	2	1.0	9	0
Oilers	225	799	3.6	24	5
Opponents	298	1225	4.1	90t	10

PASSING	Att	Cmp	Pct	Yards	Yds/Att	TD	Int	Lg	Sk/Yds	Rating
Nielsen	161	87	54.0	1005	6.24	6	8	46	12/92	64.8
Manning LG	132	67	50.8	880	6.67	6	8	54t	29/234	62.1
Manning TM	125	66	52.8	877	7.02	6	6	54t	27/216	71.3
Campbell	1	0	0.0	0	0.0	0	1	0	0/0	0.0
Oilers	287	153	53.3	1882	6.56	12	15	54t	39/308	66.0
Opponents	284	179	63.0	2453	8.64	18	3	62t	31/240	107.3

RECEIVING	No	Yds	Avg	Lg	TD
Casper	36	573	15.9	38	6
Bailey	26	367	14.1	27	0
Craft	23	230	10.0	49	1
Renfro	21	295	14.0	54t	3
Campbell	18	130	7.2	46	0
Armstrong	12	75	6.3	14	0
Edwards	9	53	5.9	21	0
Holston	5	116	23.2	38t	1
Allen	2	35	17.5	23t	1
Thomaselli	1	8	8.0	8	0
Oilers	153	1882	12.3	54t	12
Opponents	179	2453	13.7	62t	18

INTERCEPTIONS		No	Yds	Avg	Lg	TD
Brazile		1	31	31.0	31	0
Bingham		1	8	8.0	8	0
Perry		1	8	8.0	8	0
Oilers		3	47	15.7	31	0
Opponents		15	47	3.1	22	1
DUNTING No	V-I-		Mark	TD	1	_

PUNTING	No	Yds	Avg	Net	TB	In	Lg	В
James LG	43	1741	40.5	34.1	4	7	56	0
JamesTM	31	1260	40.6	34.3	2	4	56	0
Parsley	24	926	38.6	31.3	2	3	51	0
Oilers	55	2186	39.7	33.0	4	7	56	0
Opponents	38	1634	43.0	36.1	8	11	73	0

<b>PUNT RETURNS</b>	No	FC	Yds	Avg	Lg	TD
Roaches	19	4	104	5.5	25	0
Oilers	19	4	104	5.5	25	0
Opponents	35	11	293	8.4	24	0
KICKOFF RETUR	NS	No	Yds	Avg	Lg	TD
Riley		1	27	27.0	27	0
Roaches		21	441	21.0	45	0
T. Wilson		2	40	20.0	26	0
Allen		15	292	19.5	38	0
Tullis		5	91	18.2	28	0
Thomaselli		1	7	7.0	7	0
Conside*			-		-	_

Smith\* Oilers 0 905 20.1 Opponents 564 21.7 55 \*handoff from Roaches

FIELD GOALS	1-19	20-29	30-39	40-49	50+
Kempf	0/0	1/1	3/3	0/1	0/0
Oilers	0/0	1/1	3/3	0/1	0/0
Opponents	1/1	6/6	1/3	2/6	1/3

Kempf: () (24G) (31G) (52N) () () () (42N) (35G, 37G) Opponents: (47N, 43G, 43N, 25G) () (48G) (23G, 25G) (37N, 26G, 42N) (22G, 36G, 53G) () (45B, 18G, 55N, 24G) (51N)

ОТ

PTS

Baker 7.5, Brazile 6.5, Bingham 3.0, Kennard 3.0, Skaugstad 3.0, Riley 1.5, Stensrud 1.5, Bethea 1.0, Corker 1.0, Hunt 1.0, Washington 1.0

Oilers 31.0, Opponents 39.0

### TACKLES (Solo-Assists-Total)

Hunt (61-24-85), Bingham (63-21-84), Brazile (46-20-66), Perry (37-12-49), Reinfeldt (32-10-42), Riley (27-15-42), Stensrud (21-12-33), Baker (22-10-32), Kennard (20-9-29), Tullis (19-6-25), J. C. Wilson (21-4-25), Hartwig (22-2-24), Skaugstad (13-8-21), Stemrick (17-3-20), Thompson (13-3-16), Taylor (12-3-15), Bethea (10-4-14), Washington (9-5-14), Kay (9-2-11), Abraham (2-1-3) Oilers (476-174-650)

## **USUAL STARTING LINEUP**

#### **OFFENSE**

WR Harold Bailey (80) John Schuhmacher (62) LT Ralph Williams (68) Mike Munchak (63) David Carter (58) С RG Ed Fisher (60) RT Morris Towns (76) TF Dave Casper (87) Mike Renfro (82) WR Mike Holston (84) QB Archie Manning (8) Gifford Nielsen (14)

Earl Campbell (34) Stan Edwards (35)

#### DEFENSE

RB

Ken Kennard (71) LE NT Mike Stensrud (67) RE Jesse Baker (75) OLB Avon Riley (53) ILB Gregg Bingham (54) ILB Daryl Hunt (50) Robert Brazile (52) OLB. J. C. Wilson (33) LCB RCB Greg Stemrick (27) SS Carter Hartwig (36) Vernon Perry (32) Mike Reinfeldt (37) FS

#### SPECIAL ISTS

Florian Kempf (4) John James (6) Cliff Parsley (18)

#### Pro Bowl

GM: Ladd Herzeg; Head Coach: Ed Biles Asst. Coaches: Jim Shofner (off. coord.), Bill Allerheiligen (strength & cond.), Andy Bourgeois (WR), Ray Callahan (OL), Bob Gambold (DB), Ken Houston (def. asst.), Elijah Pitts (off. backs), Dick Selcer (LB), Ralph Staub (DL)

## AMERICAN FOOTBALL CONFERENCE STANDINGS

	AFC	W	L	Т	PCT.
*	L.A. Raiders	8	1	0	.889
*	Miami	7	2	0	.778
*	Cincinnati	7	2	0	.778
*	Pittsburgh	6	3	0	.667
*	San Diego	6	3	0	.667
*	N.Y. Jets	6	3	0	.667
*	New England	5	4	0	.556
*	Cleveland	4	5	0	.444
	Buffalo	4	5	0	.444
	Seattle	4	5	0	.444
	Kansas City	3	6	0	.333
	Denver	2	7	0	.222
	Houston	1	8	0	.111
	Raltimore	Ω	8	1	056

### NATIONAL FOOTBALL CONFERENCE STANDINGS

NFC	W	L	Т	PCT.
* Washington	8	1	0	.889
* Dallas	6	3	0	.667
<ul> <li>* Green Bay</li> </ul>	5	3	1	.611
* Minnesota	5	4	0	.556
* Atlanta	5	4	0	.556
* St. Louis	5	4	0	.556
<ul> <li>* Tampa Bay</li> </ul>	5	4	0	.556
* Detroit	4	5	0	.444
New Orleans	4	5	0	.444
N.Y. Giants	4	5	0	.444
San Francisco	3	6	0	.333
Chicago	3	6	0	.333
Philadelphia	3	6	0	.333
L.A. Rams	2	7	0	.222

<sup>\*</sup> Playoff Participant

# 1981 SEASON (7-9 REGULAR SEASON, 0-0 PLAYOFFS) • 3RD PLACE AFC CENTRAL

DATE	OPPO	ONEN	т	sco	RE	W/L		ATT
Sep. 6	at L.A				-20	W		3,198
Sep. 13	at Cle		d		9-3	W		,483
Sep. 20 Sep. 27	MIAM at NY				-16 -33	L		7,379 ),309
Oct. 4	CINC		ГІ		-10	W		1,350
Oct. 11	SEAT				-17	W		2,671
Oct. 18	at Ne				-38	L		,474
Oct. 26	at Pitt				-26	L		2,732
Nov. 1 Nov. 8	at Cin		tı		-34 -16	L W		1,736
Nov. 15	at Kai		City		-16	L VV		5,519 3,984
Nov. 22	NEW				-27	Ĺ		,581
Nov. 29	ATLA			27	-31	L	40	,201
Dec. 3	CLEV				-13	W		1,502
Dec. 13 Dec. 20	at Sai				-28 -20	L W		,707 ,056
Dec. 20	FILLS	DOUN	σп	21	-20	vv	41	,030
Total First D	)owne				1TANS 241			OPP 325
Rushing					103			138
Passing					124			162
Penalty					14			25
3rd Dow		de/Att			69/212		102	2/235
3rd Dow					32.5			43.4
4th Dow 4th Dow		ie/Att						
Possession					27:56		3	2:04
Total Net Ya					4511			5726
Avg. Pe		Э			281.9	)	3	357.9
Total Pla					947			1084
Avg. Pe Net Yards R					4.8 <b>1734</b>			5.3 <b>2411</b>
Avg. Pe					108.4			50.7
Total Ru					466			549
Net Yards P					2777	,		3315
Avg. Pe					173.6			207.2
~ ~					40/342		33	3/239
Sacked/		Lost						2551
Gross Y	ards	Lost			3119			3554 2/295
Gross Y Att./Con	ards np.					3		2/295
Gross Y	ards np. tion Pc	t.			3119 41/258	3		
Gross Y Att./Con Comple Had Inte Punts/Avera	ards np. tion Pc ercepte age	t.		4	3119 41/258 58.5 23 <b>79/39.7</b>	3 3	502 <b>70</b>	2/295 58.8 18 <b>/41.9</b>
Gross Y Att./Con Comple Had Inte Punts/Avera Net Punting	ards np. tion Poercepte age Avg.	t.		4	3119 41/258 58.5 23 <b>79/39.7</b>	3 3 4	70. 70.	2/295 58.8 18 <b>/41.9</b> <b>/33.9</b>
Gross Y Att./Con Comple Had Inte Punts/Avera Net Punting Penalties/Ya	ards np. tion Pc ercepte age Avg. ards	t. d		4	3119 41/258 58.5 23 <b>79/39.7</b> <b>79/34.4</b> <b>93/825</b>		70. 70. 92	2/295 58.8 18 <b>/41.9</b> <b>/33.9</b> 2/838
Gross Y Att./Con Comple Had Inte Punts/Avera Net Punting	ards np. tion Pc ercepte age Avg. ards all Lost	t. d		4	3119 41/258 58.5 23 <b>79/39.7</b>		70. 70. 92	2/295 58.8 18 <b>/41.9</b> <b>/33.9</b>
Gross Y Att./Con Comple Had Inte Punts/Avera Net Punting Penalties/Ya Fumbles/Ba	ards np. tion Pc ercepte age Avg. ards all Lost	t. d		4	3119 41/258 58.5 23 <b>79/39.7</b> <b>79/34.4</b> <b>93/825</b> <b>33/21</b> 34		70. 70. 92	2/295 58.8 18 <b>/41.9</b> <b>/33.9</b> 2/838
Gross Y Att./Con Comple Had Inte Punts/Avera Net Punting Penalties/Ya Fumbles/Ba Touchdown Rushing Passing	ards np. tion Pc ercepte age Avg. ards all Lost	t. d		4	3119 41/258 58.5 23 <b>79/39.7</b> <b>79/34.4</b> <b>93/825</b> <b>33/21</b> 34 11		70. 70. 92	2/295 58.8 18 /41.9 /33.9 2/838 20/13 39 16 22
Gross Y Att./Con Comple Had Inte Punts/Avera Net Punting Penalties/Ya Fumbles/Ba Touchdown Rushing	ards np. tion Pc ercepte age Avg. ards all Lost	t. d		4	3119 41/258 58.5 23 <b>79/39.7</b> <b>79/34.4</b> <b>93/825</b> <b>33/21</b> 34		70. 70. 92	2/295 58.8 18 <b>/41.9</b> <b>/33.9</b> 2/838 20/13 39 16
Gross Y Att./Con Comple Had Inte Punts/Avera Net Punting Penalties/Y Fumbles/Ba Touchdown Rushing Passing Returns BY PERIOD	ards np. tion Poercepte age   Avg. ards all Lost s	t. d	2	3	3119 41/258 58.5 23 <b>79/39.7</b> <b>79/34.4</b> <b>93/825</b> <b>33/21</b> 34 11 21	; ; ; ;	502 70, 70, 92 2	2/295 58.8 18 /41.9 /33.9 2/838 20/13 39 16 22 1
Gross Y Att./Con Comple Had Inte Punts/Avera Net Punting Penalties/Y Fumbles/Ba Touchdown Rushing Passing Returns  BY PERIOD Oilers	ards np. tion Poercepte age   Avg. ards all Lost s	t. d	66	3 55	3119 41/258 58.5 23 79/39.7 79/34.4 93/825 33/21 34 11 21	4 (3	70, 70, 92, 2	2/295 58.8 18 /41.9 /33.9 2/838 20/13 39 16 22 1
Gross Y Att./Con Comple Had Inte Punts/Avers Net Punting Penalties/Ys Fumbles/Ba Touchdown Rushing Passing Returns  BY PERIOD Oilers Opponents	ards np. tion Pc ercepte age   Avg. ards all Lost s	t. d	66 93	3 55 105	3119 41/258 58.5 23 79/39.7 79/34.4 93/825 33/21 34 11 21 21	4 (3	502 70, 70, 92 2	2/295 58.8 18 /41.9 /33.9 2/838 20/13 39 16 22 1 PTS 281 355
Gross Y Att./Con Comple Had Inte Punts/Avera Net Punting Penalties/Y Fumbles/Ba Touchdown Rushing Passing Returns  BY PERIOD Oilers Opponents SCORING	ards np. tion Poercepte age J Avg. ards all Lost s	t. d	66 93 PA	3 55 105	3119 41/258 58.5 23 79/39.7 79/34.4 93/825 33/21 34 11 21 21 8	4 ( FG	502 70, 70, 92 2 2 OT 0 0	2/295 58.8 18 /41.9 /33.9 2/838 20/13 39 16 22 1 PTS 281 355
Gross Y Att./Con Comple Had Inte Punts/Avers Net Punting Penalties/Ys Fumbles/Ba Touchdown Rushing Passing Returns  BY PERIOD Oilers Opponents	ards np. tion Pc ercepte age   Avg. ards all Lost s	t. d	66 93 PA 0 0	3 55 105 RT 0 :	3119 41/258 58.5 23 79/39.7 79/34.4 93/825 33/21 34 11 21 21	4 (3	502 70, 70, 92 2 0 0 S 0 0	2/295 58.8 18 /41.9 /33.9 2/838 20/13 39 16 22 1 PTS 281 355 TP 77 60
Gross Y Att./Con Comple Had Inte Punts/Avera Net Punting Penalties/Y Fumbles/Ba Touchdown Rushing Passing Returns  BY PERIOD Oilers Opponents SCORING Fritsch Campbell Casper	rards np. tion Pc tion	1 47 73 RU 0 10 0	66 93 PA 0 0 8	3 55 105 RT	3119 41/258 58.5 23 79/39.7 79/34.4 93/825 33/21 34 11 21 21 8	4 ( FG	502 70. 70. 92 2 0 0 0 0	2/295 58.8 18 /41.9 /33.9 2/838 20/13 39 16 22 1 PTS 281 355 TP 77 60 48
Gross Y Att./Con Comple Had Inte Punts/Avera Net Punting Penalties/Y Fumbles/Ba Touchdown Rushing Returns  BY PERIOD Oilers Opponents  SCORING Fritsch Campbell Casper Burrough	ards np. tion Pc ercepte age JAvg. ards lll Lost s  TD 0 10 8 7	1 47 73 RU 0 0 0	66 93 PA 0 0 8 7	3 55 105 RT	3119 41/258 58.5 23 79/39.7 79/34.4 93/825 33/21 34 11 21 21 8	4 ( FG	502 700 700 92 2 0 0 0 0 0 0 0	2/295 58.8 18 /41.9 /33.9 2/838 20/13 39 16 22 1 PTS 281 355 TP 77 60 48 42
Gross Y Att./Con Comple Had Inte Punts/Avera Net Punting Penalties/Ys Fumbles/Ba Touchdown Rushing Passing Returns  BY PERIOD Oilers Opponents  SCORING Fritsch Campbell Casper Burrough Holston	rards rition Pc received and received r	1 47 73 RU 0 0 0 0	66 93 PA 0 0 8 7 2	3 555 105 RT 0 0	3119 41/258 58.5 23 79/39.7 79/34.4 93/825 33/21 34 11 21 21 8	4 ( FG	700 700 92 2 2 0 0 0	2/295 58.8 18 /41.9 2/838 20/13 39 16 22 1 PTS 281 355 TP 77 60 48 42 12
Gross Y Att./Con Comple Had Inte Punts/Avera Net Punting Penalties/Y Fumbles/Ba Touchdown Rushing Passing Returns  BY PERIOD Oilers Opponents SCORING Fritsch Campbell Casper Burrough Holston Armstrong	ards np. tion Pc ercepte age JAvg. ards lll Lost s  TD 0 10 8 7	1 47 73 RU 0 0 0	66 93 PA 0 0 8 7	3 55 105 RT	3119 41/258 58.5 23 79/39.7 79/34.4 93/825 33/21 34 11 21 21 8	4 ( FG	502 700 700 92 2 0 0 0 0 0 0 0	2/295 58.8 18 /41.9 /33.9 2/838 20/13 39 16 22 1 PTS 281 355 TP 77 60 48 42
Gross Y Att./Con Comple Had Inte Punts/Avera Net Punting Penalties/Ys Fumbles/Ba Touchdown Rushing Passing Returns  BY PERIOD Oilers Opponents  SCORING Fritsch Campbell Casper Burrough Holston	rards np. for title np. for ti	1 47 73 RU 0 0 0 0 0 0	66 93 PA 0 0 8 7 2 1	3 55 105 RT 0 0	3119 41/258 58.5 23 79/39.7 79/34.4 93/825 33/21 34 11 21 21 8	4 ( FG	7007 7007 92 2 2 0 0 0 0	2/295 58.8 18 18 1/41.9 2/838 20/13 39 16 22 1 21 1 25 27 60 48 42 42 6
Gross Y Att./Con Comple Had Inte Punts/Avera Net Punting Penalties/Y Fumbles/Ba Touchdown Rushing Passing Returns  BY PERIOD Oilers Opponents  SCORING Fritsch Campbell Casper Burrough Holston Armstrong Barber Carpenter Coleman	rards for the form of the form	1 47 73 RU 0 0 0 0 0 0 0	66 93 PA 0 0 8 7 2 1 1 1 0	3 55 105 RT 0 0 0 0 0 0	3119 41/258 58.5 23 79/39.7 79/34.4 93/825 33/21 34 11 21 21 8	4 ( FG	5022 70, 70, 70, 92, 2 2 0 0 0 0 0 0 0 0 0 0 0 0 0 0 0 0 0 0	//295 58.8 18 /41.9 //33.9 //838 10/13 39 16 22 1 PTS 281 3355 TP 77 60 48 42 12 6 6 6 6 6
Gross Y Att./Con Comple Had Inte Punts/Avera Net Punting Penalties/Y Fumbles/Ba Touchdown Rushing Passing Returns  BY PERIOD Oilers Opponents  SCORING Fritsch Campbell Casper Burrough Holston Armstrong Barber Carpenter Coleman Renfro	rards rp. rards rp. rards rp. rards rp. rards rp. rards rard	1 47 73 RU 0 0 0 0 0 0 0 0	66 93 PA 0 0 8 7 2 1 1 1 0 1	3 55 105 RT 0 0 0 0 0 0 0	3119 41/258 58.5 23 79/39.7 79/34.4 93/825 33/21 34 11 21 21 8	4 ( FG	5022 70, 70, 70, 92, 2 2 0 0 0 0 0 0 0 0 0 0 0 0 0 0 0 0 0 0	/2/295 58.8 18 /41.9 /33.9 16 22 1 PTS 281 355 TP 77 76 60 48 42 12 6 6 6 6 6
Gross Y Att./Con Comple Had Inte Punts/Avera Net Punting Penalties/Y: Fumbles/Ba Touchdown Rushing Returns  BY PERIOD Oilers Opponents  SCORING Fritsch Campbell Casper Burrough Holston Armstrong Barber Carpenter Coleman Renfro Roaches	rards rp. rards rp. rards rp. rards rp. rards rp. rards rard	1 47 73 RU 0 0 0 0 0 0 0 0	66 93 PA 0 0 8 7 2 1 1 1 0 1 0	33 555 105 RT 0 0 0 0 0 0 0 0 0 0 0 0 0 0 1	3119 41/258 58.5 23 79/39.7 79/34.4 93/825 33/21 34 11 21 21 8	4 ( FG	502  70, 70, 70, 92  2  0 0 0 0 0 0 0 0 0 0 0 0 0 0 0 0 0	2/295 58.8 18 141.9 2/33.9 2/83.8 20/13 16 22 1 1 77 60 48 42 12 6 6 6 6 6 6 6 6
Gross Y Att./Con Comple Had Inte Punts/Avera Net Punting Penalties/Y Fumbles/Ba Touchdown Rushing Passing Returns  BY PERIOD Oilers Opponents  SCORING Fritsch Campbell Casper Burrough Holston Armstrong Barber Carpenter Coleman Renfro Roaches Tullis	rards rands	1 47 73 RU 0 0 0 0 0 0 0 0 0 0 0 0 0 0 0 0 0 0	66 93 0 0 8 7 2 1 1 1 0 0 0	3 55 105 RT 0 0 0 0 0 0 0 0	3119 41/258 58.5 23 9/39.7 9/34.4 93/825 33/21 21 21 21 21 8.	FG 15/22	5022 70, 70, 70, 92 2 0 0 0 0 0 0 0 0 0 0 0 0 0 0 0 0 0 0	/2/295 58.8 18 /41.9 /33.9 16 22 1 PTS 281 355 TP 77 76 60 48 42 12 6 6 6 6 6
Gross Y Att./Con Comple Had Inte Punts/Avera Net Punting Penalties/Y: Fumbles/Ba Touchdown Rushing Returns  BY PERIOD Oilers Opponents  SCORING Fritsch Campbell Casper Burrough Holston Armstrong Barber Carpenter Coleman Renfro Roaches	rards rp. rards rp. rards rp. rards rp. rards rp. rards rard	1 47 73 RU 0 0 0 0 0 0 0 0	66 93 PA 0 0 8 7 2 1 1 1 0 1 0	3 555 105 RT 0 0 0 0 0 0 0 0 0 0 1 1 2 3	3119 41/258 58.5 23 79/39.7 79/34.4 93/825 33/21 34 11 21 21 8	4 ( FG	5022 70, 70, 70, 92 2 2 0 0 0 0 0 0 0 0 0 0 0 0 0 0 0 0 0	/2/295 58.8 18 /41.9 /33.9 2/838 20/13 39 16 22 1 PTS 281 355 TP 77 60 48 42 12 6 6 6 6 6 6 6 6 6 6 6 6 6
Gross Y Att./Com Att./Com Comple Had Inte Punts/Avera Net Punting Penalties/Y: Fumbles/Ba Touchdown Rushing Passing Returns  BY PERIOD Oilers Opponents  SCORING Fritsch Campbell Casper Burrough Holston Armstrong Barber Carpenter Coleman Renfro Roaches Tullis Oilers Opponents	rards rands	1 47 73 RU 0 0 0 0 0 0 0 0 0 0 0 0 0 1 1 0 0 0 0	66 93 PA 0 0 8 7 2 1 1 1 0 0 2 1 2 2 2 2 2 2 2 2 2 2 2 2	3 55 55 105 RT 0 0 0 0 0 0 0 0 0 0 1 1 1 2 1 1 2 1 1 1 2 1 1 1 1	3119 41/258 58.5 58.5 23 79/39.7 21 34 11 21 21 11: 32/34	FG 15/22 27/42	5022 700 70 92 2 2  S 0 0 0 0 0 0 0 0 0 0 0 0 0 2 2 1	2/295 58.8 18 141.9 133.9 2/838 2/838 39 16 22 1 PTS 281 355 TP 77 60 48 42 12 6 6 6 6 6 6 6 281 355
Gross Y Att./Con Comple Had Inte Punts/Avera Net Punting Penalties/Y: Fumbles/Ba Touchdown Rushing Passing Returns  BY PERIOD Oilers Opponents  SCORING Fritsch Campbell Casper Burrough Holston Armstrong Barber Carpenter Coleman Renfro Roaches Tullis Oilers Opponents  RUSHING	rards rands	1 47 73 RU 0 0 0 0 0 0 0 0 0 0 0 0 0 1 1 0 0 0 0	66 93 PA 0 0 8 7 2 1 1 1 1 0 0 0	3 555 105 RT 0 0 0 0 0 0 0 0 0 0 1 1 2 3	3119 41/258 58.5 23 9/39.7 9/34.4 33/21 21 21 21 21 34 34 111 32/34	44 (15/22 15/22 27/42	5022 70, 70, 70, 92 2 2 0 0 0 0 0 0 0 0 0 0 0 0 0 0 0 0 0	2/295 58.8 18 18 1/41.9 1/33.9 16 22 1 281 355 TP 77 60 64 42 12 66 66 66 66 66 66 66 66 66 6
Gross Y Att./Com Att./Com Comple Had Inte Punts/Avera Net Punting Penalties/Y: Fumbles/Ba Touchdown Rushing Passing Returns  BY PERIOD Oilers Opponents  SCORING Fritsch Campbell Casper Burrough Holston Armstrong Barber Carpenter Coleman Renfro Roaches Tullis Oilers Opponents	rards rands	1 47 73 RU 0 0 0 0 0 0 0 0 0 0 0 0 0 1 1 0 0 0 0	66 93 PA 0 0 8 7 2 1 1 1 0 0 1 0 0 2 1 2 1 0 0 1 0 0 0 0	3 55 105 RT 0 0 0 0 0 0 0 0 0 0 1 1 1 2 1 1 1 1 1 1	3119 41/258 58.5 58.5 23 79/39.7 21 21 21 21 21 34 31 32/34 32/34 32/34	44 (15/22 15/22 15/22	5022 70.70.70.92.2 2 0 0 0 0 0 0 0 0 0 0 0 0 0 0 0 1 1 Lg	2/295 58.8 18 18 1/41.9 1/33.9 16 22 1 1 PTS 281 355 TP 77 60 66 66 66 66 67 281 355
Gross Y Att./Con Comple Had Inte Punts/Avera Net Punting Penalties/Y: Fumbles/Ba Touchdown Rushing Passing Returns  BY PERIOD Oilers Opponents  SCORING Fritsch Campbell Casper Burrough Holston Armstrong Barber Coleman Renfro Roaches Tullis Oilers Opponents  RUSHING Campbell Armstrong Coleman	rards rands	1 47 73 RU 0 0 0 0 0 0 0 0 0 0 0 0 0 1 1 0 0 0 0	66 93 PA 0 0 8 7 2 1 1 0 0 1 0 0 2 1 1 0 0 2 1 1 0 0 0 1 0 0 0 0 0 0 0 0 0 0 0 0 0	33 555 105 RT 0 0 0 0 0 0 0 0 0 0 1 1 1 2 1 1 1 1 1 1	3119 41/258 58.5 23 79/39.7 21 21 21 21 21 34 31 31 31 32/34 32/34 38/39  Avi	15/22 27/42 15/23	5022 70,70,70,92,2 2 0 0 0 0 0 0 0 0 0 0 0 0 0 0 0 1 18 330	2/295 58.8 18 18 1/41.9 3/33.9 16 22 1 1 PTS 281 3355 TP 77 60 68 66 66 66 67 281 3555 TD 0 1
Gross Y Att./Con Comple Had Inte Punts/Avera Net Punting Penalties/Y Fumbles/Ba Touchdown Rushing Passing Returns  BY PERIOD Oilers Opponents  SCORING Fritsch Campbell Casper Burrough Holston Armstrong Barber Carpenter Coleman Renfro Roaches Tullis Oilers Opponents  RUSHING Campbell Campbell Campbell Carpenter Coleman Renfro Roaches Tullis Oilers Opponents	rards rands	1 47 73 RU 0 0 0 0 0 0 0 0 0 0 0 0 0 1 1 0 0 0 0	66 93 PA 0 0 0 8 8 7 2 1 1 1 0 0 0 2 1 22 No 361 31 1 21 18	33 555 105 RT 0 0 0 0 0 0 0 0 0 1 1 2 1 1 1 1 1 1 1 1	3119 41/258 58.5 58.5 23 79/39.7 79/34.4 21 21 21 21 34 31/3	15/22 15/22 15/22 17/42	502  70, 70, 70, 92, 2  0 0 0 0 0 0 0 0 0 0 0 0 0 0 0 0 0 0	2/295 58.8 18 1/41.9 1/33.9 16 22 1  PTS 281 355  TP 77 60 66 66 66 66 66 67 281 355  TD 10 0 1
Gross Y Att./Com Att./Com Comple Had Inte Punts/Averz Net Punting Penalties/Ys Fumbles/Ba Touchdown Rushing Passing Returns  BY PERIOD Oilers Opponents  SCORING Fritsch Campbell Casper Burrough Holston Armstrong Barber Coleman Renfro Roaches Tullis Oilers Opponents  Rushing Carpenter Coleman Renfro Roaches Tullis Oilers Opponents  Campbell Armstrong Coleman Carpenter Coleman Carpenter T. Wilson	rards rands	1 47 73 RU 0 0 0 0 0 0 0 0 0 0 0 0 0 1 1 0 0 0 0	666 93  PA  0 0 8 8 7 2 1 1 0 0 21 22  No 361 31 21 18 13	33 555 55 55 50 0 0 0 0 0 0 0 0 1 1 1 2 1 1 1 1 1 1 1	3119 41/258 58.5 23 79/39.7 21 21 21 21 21 21 34 11 21 22 33/21 43 438/39 44.4 4.2	15/22 15/22 15/22 17/42	502  70, 70, 70, 92, 2  0 0 0 0 0 0 0 0 0 0 0 0 0 0 0 0 0 0	2/295 58.8 18 1/41.9 1/33.9 16 22 1 1 PTS 281 355  TP 77 60 66 66 66 66 66 67 10 00 1 00 0
Gross Y Att./Comple Att./Comple Had Inte Punts/Avera Net Punting Penalties/Y: Fumbles/Ba Touchdown Rushing Passing Returns  BY PERIOD Oilers Opponents  SCORING Fritsch Campbell Casper Burrough Holston Armstrong Barber Calpenter Coleman Renfro Roaches Tullis Oilers Opponents  RUSHING Campbell Armstrong Carpenter T. Wilson Reaves	rards rands	1 47 73 RU 0 0 0 0 0 0 0 0 0 0 0 0 0 1 1 0 0 0 0	666 93 0 0 8 7 2 1 1 1 0 0 2 1 22 No 361 31 21 18 13 6	33 555 105 8T 0 0 0 0 0 0 0 0 0 0 0 0 1 1 1 2 1 1 1 1	3119 41/258 58.5 523 79/39.7 11: 21 21 21 34 11: 21 32/34 32/34 4.4 4.2 2.2	15/22 15/22 15/22 17/42	502  70, 70, 92, 2  0 0 0 0 0 0 0 0 0 0 0 0 0 0 0 0 0 0	2/295 58.8 18 18/41.9 3/33.9 16 22 1  PTS 281 355  TP 77 60 48 42 6 6 6 6 6 281 3555  TD 10 0 0 0
Gross Y Att./Com Att./Com Comple Had Inte Punts/Averz Net Punting Penalties/Ys Fumbles/Ba Touchdown Rushing Passing Returns  BY PERIOD Oilers Opponents  SCORING Fritsch Campbell Casper Burrough Holston Armstrong Barber Coleman Renfro Roaches Tullis Oilers Opponents  Rushing Carpenter Coleman Renfro Roaches Tullis Oilers Opponents  Campbell Armstrong Coleman Carpenter Coleman Carpenter T. Wilson	rards rands	1 47 73 RU 0 0 0 0 0 0 0 0 0 0 0 0 0 1 1 0 0 0 0	666 93  PA  0 0 8 8 7 2 1 1 0 0 21 22  No 361 31 21 18 13	33 555 55 55 50 0 0 0 0 0 0 0 0 1 1 1 2 1 1 1 1 1 1 1	3119 41/258 58.5 23 79/39.7 21 21 21 21 21 21 34 11 21 22 33/21 43 438/39 44.4 4.2	15/22 27/42 15/23 15/23	502  70, 70, 70, 92, 2  0 0 0 0 0 0 0 0 0 0 0 0 0 0 0 0 0 0	2/295   58.8
Gross Y Att./Con Comple Had Inte Punts/Avera Net Punting Penalties/Y Fumbles/Ba Touchdown Rushing Passing Returns  BY PERIOD Oilers Opponents SCORING Fritsch Campbell Casper Burrough Holston Armstrong Barber Carpenter Coleman Renfro Roaches Tullis Oilers Opponents  RUSHING Campbell Armstrong Carpenter Tullis Coleman Renfro Roaches Tullis Oilers Opponents	rards rands	1 47 73 RU 0 0 0 0 0 0 0 0 0 0 0 0 0 1 1 0 0 0 0	666 93  PA  0 0 8 7 2 1 1 0 0 21 22  No 361 311 18 13 6 6	3 55 55 105 RT 0 0 0 0 0 0 0 0 1 1 2 1 1 1 1 1 1 1 1 1	3119 41/258 58.5 58.5 23 79/39.7 79/34.4 21 21 21 21 34 31 31 32/34 38/39  Avg 4.4 4.0 0.0	15/22 15/22 15/22 15/22	502  70, 70, 70, 92, 2  0 0 0 0 0 0 0 0 0 0 0 0 0 0 0 0 0 0	2/295   58.8

RECEIVING			No	Yds	Avg	Lg	TD
Burrough			40	668	16.7	71t	7
Renfro			39	451	11.6	43	1
			36	156	4.3	43 17	0
Campbell			33				8
Casper				572	17.3	52t	
Armstrong			29	278	9.6	48	1
Holston			27	427	15.8	50t	2
Coleman			19	211	11.1	24	0
Barber			13	190	14.6	35	1
Carpenter			13	80	6.2	33t	1
T. Wilson			5	33	6.6	11	0
Smith			2	37	18.5	25	0
Brooks LG			3	37	12.3	21	0
Brooks TM			2	16	8.0	16	0
Smith			2	37	18.5	25	0
Oilers			258	3119	12.1	71t	21
Opponents			295	3554	12.0	67t	22
INTERCEPTI	ONS		No	Yds	Avg	Lq	TD
Stemrick	ONO		3	94	31.3	38	0
Hartwig			3	78	26.0	36	0
			2	76 47	23.5	30	
Kay							0
Perry			2	46	23.0	34	0
Bingham			2	20	10.0	17	0
Reinfeldt			2	18	9.0	16	0
Brazile			2	7	3.5	7	0
Washington			1	19	19.0	19	0
J.C. Wilson			1	1	1.0	1	0
Oilers			18	330	18.3	38	0
Opponents			23	289	12.6	49	0
	No	Yds	23 Av		12.6 TB	49 In Lg	0 B
Opponents	<b>No</b> 79	Yds 3137		g Net			
Opponents  PUNTING			Av	g Net 7 34.4	ТВ	In Lg	В
Opponents  PUNTING  Parsley	79	3137	<b>Av</b> : 39.	<ul><li>Net</li><li>34.4</li><li>34.4</li></ul>	<b>TB</b> 3	In Lg 17 62	<b>B</b>
PUNTING Parsley Oilers Opponents	79 <b>79</b> <b>70</b>	3137 3137 2935	39. 39.	g Net 7 34.4 7 34.4 9 33.9	3 3 12	In Lg 17 62 17 62 17 65	0 0 1
PUNTING Parsley Oilers Opponents PUNT RETUI	79 <b>79</b> <b>70</b>	3137 3137 2935 No	39. 39. 41.	9 Net 7 34.4 7 34.4 9 33.9	3 3 12 Avg	In Lg 17 62 17 62 17 65 Lg	B 0 0 1
PUNTING Parsley Oilers Opponents PUNT RETUI	79 <b>79</b> <b>70</b>	3137 3137 2935 No 39	39. 39. 41. FC	g Net 7 34.4 7 34.4 9 33.9 Yds 296	3 3 12 Avg 7.6	In Lg 17 62 17 62 17 65 Lg 40	8 0 0 1 TD
PUNTING Parsley Oilers Opponents PUNT RETUI Roaches Tullis	79 <b>79</b> <b>70</b>	3137 3137 2935 No 39 2	39. 39. 41. FC 4	9 Net 7 34.4 7 34.4 9 33.9 Yds 296 29	TB 3 3 12 Avg 7.6 14.5	In Lg 17 62 17 62 17 65 17 65 40 16	B 0 0 1 TD 0 0
PUNTING Parsley Oilers Opponents  PUNT RETUI Roaches Tullis Oilers	79 <b>79</b> <b>70</b>	3137 3137 2935 No 39 2 41	39. 39. 41. FC 4 0	g Net 7 34.4 7 34.4 9 33.9 Yds 296 29 325	TB 3 3 12 Avg 7.6 14.5 7.9	In Lg 17 62 17 62 17 65 Lg 40 16 40	B 0 0 1 TD 0 0
PUNTING Parsley Oilers Opponents PUNT RETUI Roaches Tullis	79 <b>79</b> <b>70</b>	3137 3137 2935 No 39 2	39. 39. 41. FC 4	9 Net 7 34.4 7 34.4 9 33.9 Yds 296 29	TB 3 3 12 Avg 7.6 14.5	In Lg 17 62 17 62 17 65 17 65 40 16	B 0 0 1 TD 0 0
PUNTING Parsley Oilers Opponents PUNT RETUI Roaches Tullis Oilers Opponents KICKOFF RE	79 79 70 RNS	3137 3137 2935 No 39 2 41 47	Av. 39. 39. 41. 5 FC 4 0 4 19 No	g Net 7 34.4 7 34.4 9 33.9 Yds 296 29 325 360 Yds	7.6 14.5 7.7 Avg	In Lg 17 62 17 62 17 65 17 65 Lg 40 16 40 26 Lg	B 0 0 1 TD 0 0 0
PUNTING Parsley Oilers Opponents  PUNT RETUI Roaches Tullis Opponents  KICKOFF RE Roaches	79 79 70 RNS	3137 3137 2935 No 39 2 41 47	39. 39. 41. FC 4 0 4 19	9 Net 7 34.4 7 34.4 9 33.9 Yds 296 29 325 360 Yds 769	7.6 14.5 7.7 Avg 27.5	In Lg 17 62 17 62 17 65 18 40 16 40 26 Lg 96t	B 0 0 1 TD 0 0 0 0
PUNTING Parsley Oilers Opponents PUNT RETUI Roaches Tullis Oilers Opponents KICKOFF RE Roaches Tullis	79 79 70 RNS	3137 3137 2935 No 39 2 41 47	Av. 39. 39. 41. 5 FC 4 0 4 19 No	g Net 7 34.4 7 34.4 9 33.9 Yds 296 29 325 360 Yds	TB 3 12 Avg 7.6 14.5 7.9 7.7 Avg 27.5 24.3	In Lg 17 62 17 62 17 65 17 65 Lg 40 16 40 26 Lg	B 0 0 1 TD 0 0 0
PUNTING Parsley Oilers Opponents  PUNT RETUI Roaches Tullis Opponents  KICKOFF RE Roaches	79 79 70 RNS	3137 3137 2935 No 39 2 41 47	39. 39. 41. FC 4 0 4 19	9 Net 7 34.4 7 34.4 9 33.9 Yds 296 29 325 360 Yds 769	7.6 14.5 7.7 Avg 27.5	In Lg 17 62 17 62 17 65 18 40 16 40 26 Lg 96t	B 0 0 1 TD 0 0 0 0
PUNTING Parsley Oilers Opponents PUNT RETUI Roaches Tullis Oilers Opponents KICKOFF RE Roaches Tullis	79 79 70 RNS	3137 3137 2935 No 39 2 41 47	Av. 39. 39. 41. FC 4 0 4 19 No 28 32	9 Net 7 34.4 7 34.4 9 33.9 Yds 296 29 325 360 Yds 769 779	TB 3 12 Avg 7.6 14.5 7.9 7.7 Avg 27.5 24.3	In Lg 17 62 17 62 17 65 18 40 16 40 26 Lg 96t 95t	B 0 0 1 TD 0 0 0 TD
PUNTING Parsley Oilers Opponents PUNT RETUI Roaches Tullis Oilers Opponents  KICKOFF RE Roaches Tullis Tullis T. Wilson	79 79 70 RNS	3137 3137 2935 No 39 2 41 47	Av. 39. 39. 41. FC 4 0 4 19 No 28 32 3	g Net 7 34.4 7 34.4 9 33.9 Yds 296 29 325 360 Yds 769 779 41	TB 3 12 Avg 7.6 14.5 7.9 7.7 Avg 27.5 24.3 13.7	In Lg 17 62 17 62 17 65 17 65 40 40 26 Lg 96t 95t 23	B 0 0 1 TD 0 0 0 TD 1 1 1 0
PUNTING Parsley Oilers Opponents PUNT RETUI Roaches Tullis Oilers Opponents KICKOFF RE Roaches Tullis T. Wilson Armstrong	79 79 70 RNS	3137 3137 2935 No 39 2 41 47	39.39.41.3 FC 4 0 4 19 No 28 32 3 3 3	g Net 7 34.4 7 34.4 9 33.9 Yds 296 29 325 360 Yds 769 779 41 36	7.6 14.5 7.7 Avg 27.5 24.3 13.7 12.0	In Lg 17 62 17 65 17 65 Lg 40 16 40 26 Lg 96t 95t 23 18	B 0 0 1 1 TD 0 0 0 0 0 1 1 1 1 0 0
PUNTING Parsley Oilers Opponents PUNT RETU! Roaches Tullis Oilers Opponents  KICKOFF RE Roaches Tullis T. Wilson Armstrong Hunt J.C. Wilson	79 79 70 RNS	3137 3137 2935 No 39 2 41 47	Avg 39.39.41.9 FC 4 0 4 19 No 28 32 3 3 3 3 3	g Net 7 34.4 7 34.4 9 33.9 Yds 296 29 325 360 Yds 769 779 41 36 19	7.6 14.5 7.7 4vg 27.5 24.3 13.7 12.0 6.3	In Lg 17 62 17 62 17 65 Lg 40 16 40 26 Lg 96t 95t 23 18	B 0 0 1 1 TD 0 0 0 0 0 1 1 1 1 0 0 0
PUNTING Parsley Oilers Opponents PUNT RETUI Roaches Tullis Oilers Opponents  KICKOFF RE Roaches Tullis T. Wilson Armstrong Hunt J.C. Wilson Riley	79 79 70 RNS	3137 3137 2935 No 39 2 41 47	Avg 39. 39. 41. FC 4 0 4 19 No 28 32 3 3 3 2	9 Net 7 34.4 7 34.4 9 33.9 Yds 296 29 325 360 Yds 769 779 41 36 19 27 51	7.6 14.5 7.7 Avg 27.5 24.3 13.7 12.0 6.3 13.5 51.0	In Lg 17 62 17 62 17 65 Lg 40 16 40 26 Lg 96t 95t 23 18 11 14 51	B 0 0 1 1 TD 0 0 0 0 1 1 1 1 0 0 0 0 0 0 0 0 0 0 0
PUNTING Parsley Oilers Opponents PUNT RETU! Roaches Tullis Oilers Opponents  KICKOFF RE Roaches Tullis T. Wilson Armstrong Hunt J.C. Wilson	79 79 70 RNS	3137 3137 2935 No 39 2 41 47	Av. 39. 39. 41. FC 4 0 4 19 No 28 32 3 3 3 2 1	9 Net 7 34.4 7 34.4 7 34.4 9 33.9 Yds 296 29 325 360 Yds 769 779 41 36 19 27	7.6 14.5 7.7 4vg 27.5 24.3 13.7 12.0 6.3 13.5	In Lg 17 62 17 62 17 65 16 40 16 40 26 Lg 96t 95t 23 18 11 14	B 0 0 1 TD 0 0 0 0 TD 1 1 0 0 0
PUNTING Parsley Oilers Opponents  PUNT RETUR Roaches Tullis Oilers Opponents  KICKOFF RE Roaches Tullis T. Wilson Armstrong Hunt J.C. Wilson Riley Oilers Opponents	79 79 70 RRNS	3137 3137 2935 No 39 2 41 47 NS	Av, 39. 39. 41. FC 4 0 4 19 No 28 32 3 3 3 2 1 72 59	g Net 7 34.4 7 34.4 9 33.9 Yds 296 29 325 360 Yds 769 779 41 36 19 27 51	TB 3 12 Avg 7.6 14.5 7.9 7.7  Avg 27.5 24.3 13.7 12.0 6.3 13.5 51.0 23.9 20.4	Lg   17   62   17   62   17   62   17   65   Lg   40   16   40   26   Lg   96t   95t   23   18   11   14   51   96t   34	B 0 0 1 1 TD 0 0 0 0 0 1 1 1 0 0 0 0 0 0 0 0 0 0 0
PUNTING Parsley Oilers Opponents PUNT RETUI Roaches Tullis Oilers Opponents KICKOFF RE Roaches Tullis T. Wilson Armstrong Hunt J.C. Wilson Riley Oilers Opponents	79 79 70 RRNS	3137 3137 2935 No 39 2 41 47 NS	Avy 39.39.39.41.40 4 0 4 19 No 28 32 3 3 2 1 72 59 1-19	9 Net 7 34.4 7 34.4 9 33.9 Yds 296 29 325 360 Yds 769 779 41 36 19 27 51 1722 1201	TB 3 3 12 Avg 7.6 14.5 7.7 4vg 27.5 24.3 13.7 12.0 63.3 13.5 51.0 23.9 20.4 30-39	In Lg 17 62 17 62 17 65 Lg 40 16 40 26 Lg 96t 95t 23 18 11 14 51 96t 34	B 0 0 1 TD 0 0 0 0 0 0 1 1 1 1 0 0 0 0 0 0 0 0 0
PUNTING Parsley Oilers Opponents PUNT RETUI Roaches Tullis Oilers Opponents KICKOFF RE Roaches Tullis T. Wilson Armstrong Hunt J.C. Wilson Riley Oilers Opponents FIELD GOAL Fritsch	79 79 70 RRNS	3137 3137 2935 No 39 2 41 47 NS	Avy 39. 39. 41.: FC 4 0 4 19 No 28 32 3 3 2 1 72 59	9 Net 7 34.4 7 34.4 9 33.9 Yds 296 29 325 360 Yds 769 779 41 36 19 27 51 1722 1201	TB 3 3 12 Avg 7.6 14.5 7.9 7.7 Avg 27.5 24.3 13.7 12.0 6.3 13.5 51.0 23.9 20.4	In Lg 17 62 17 62 17 65  Lg 40 16 40 26  Lg 96t 95t 23 18 11 14 51 96t 34 40-49 7/13	B 0 0 1 1 TD 0 0 0 0 0 1 1 1 1 0 0 0 0 0 0 0 0 0 0
PUNTING Parsley Oilers Opponents PUNT RETUI Roaches Tullis Oilers Opponents KICKOFF RE Roaches Tullis T. Wilson Armstrong Hunt J.C. Wilson Riley Oilers Opponents	79 79 70 RRNS	3137 3137 2935 No 39 2 41 47 NS	Avy 39.39.39.41.40 4 0 4 19 No 28 32 3 3 2 1 72 59 1-19	9 Net 7 34.4 7 34.4 9 33.9 Yds 296 29 325 360 Yds 769 779 41 36 19 27 51 1722 1201	TB 3 3 12 Avg 7.6 14.5 7.7 4vg 27.5 24.3 13.7 12.0 63.3 13.5 51.0 23.9 20.4 30-39	In Lg 17 62 17 62 17 65 Lg 40 16 40 26 Lg 96t 95t 23 18 11 14 51 96t 34	B 0 0 1 TD 0 0 0 0 0 0 1 1 1 1 0 0 0 0 0 0 0 0 0

Fritsch: (50G, 41G, 44B) (42G, 27G, 36G) (40G) (38G) (49N, 48G) () (42G) (34G, 42N, 44G) (44N) (23G, 22N) (21G) (49G) () (32G, 41N) () (47N)

Opponents: (35G, 29N, 36G) (36B, 50B, 29G, 41N) (42G, 37G, 47N, 27G) (41G) (45G, 48N, 36N) (41G, 47N) (32N, 21G) (19G, 19G) (51G, 30G) (51N, 29G, 42G, 43G, 47N) (37G, 42G, 38G) (41B, 46G, 42G) (36G, 54N, 46N) (18G, 19G, 47N) () (40G, 37G)

Baker 10.0, Dorris 5.0, Stensrud 4.0, Kennard 3.5, Bethea 2.0, Brazile 6.0, Washington 2.0, Hunt 1.5, Bingham 1.0, Reinfeldt 1.0, Stringer 1.0, Skaugstad 0.5, Thompson 0.5 Oilers 33.0, Opponents 40.0

TACKLES (Solo-Assists-Total)
Bingham (112-60-172), Hunt (81-46-127), Brazile (72-40-112),
Perry (74-27-101), Kennard (62-29-91), Reinfeldt (49-34-83), Washington (53-21-74), J.C. Wilson (43-19-62), Baker (42-18-60), Dorris (33-27-60), Bethea (29-30-59), Stensrud (28-20-48), Stemrick (34-11-45), Skaugstad (20-18-38), Stringer (15-6-21), Thompson (13-5-18), Hartwig (10-7-17), Kay (13-4-17), Riley (6-8-14), Corker (3-2-5)

Oilers (792-432-1224)

PASSING	Att	Cmp	Pct	Yards	Yds/Att	TD	Int	Lg	Sk/Yds	Rating
Stabler	285	165	57.9	1988	6.98	14	18	71t	29/254	69.5
Nielsen	93	60	64.5	709	7.62	5	3	44	8/61	92.1
J. Reaves	61	31	50.8	379	6.21	2	2	51t	3/27	67.6
Parsley	2	2	100.0	43	21.50	0	0	31	0/0	118.8
Oilers	441	258	58.5	3119	7.07	21	23	71t	40/342	74.4
Opponents	502	295	58.8	3554	7.08	22	18	67t	33/239	80.2

#### **USUAL STARTING LINEUP** OFFENSE

WR	Ken Burrough (00)
LT	Leon Gray (74)
LG	John Schuhmacher (68)
С	David Carter (58)
RG	Ed Fisher (60)
RT	Morris Towns (76)
TE	Mike Barber (86)
	Dave Casper (87)
WR	Mike Renfro (82)
	Mike Holston (84)

Ken Stabler (12)

Earl Campbell (34) Tim Wilson (45)

**DEFENSE** 

QB

RB

FΒ

FS

DEI LIN	JL
LE	Andy Dorris (69)
NT	Ken Kennard (71)
RE	Elvin Bethea (65)
OLB	Ted Washington (59)
ILB	Gregg Bingham (54)
ILB	Daryl Hunt (50)
OLB	Robert Brazile (52)
LCB	J.C. Wilson (33)
RCB	Greg Stemrick (27)
SS	Vernon Perry (32)

Mike Reinfeldt (37)

#### **SPECIALISTS**

Toni Fritsch (16) Cliff Parsley (18)

### ADDITIONAL PRO BOWL

Carl Roaches

#### Pro Bowl

**GM:** Ladd Herzeg; **Head Coach:** Ed Biles **Asst. Coaches:** Jim Shofner (off. coord.), Dick Nolan (def. coord.), Andy Bourgeois (WR), Ray Callahan (OL), Joe Galat (DL), Bob Gambold (DB), Elijah Pitts (off. backs), Dick Selcer (LB)

AMERICAN FOOTBALL CONFERENCE STANDINGS

AFC EAST	W	L	Т	PCT.
Miami	11	4	1	.719
* N.Y. Jets	10	5	1	.656
* Buffalo	10	6	0	.625
Baltimore	2	14	0	.125
New England	2	14	0	.125
AFC CENTRAL	W	L	Т	PCT.
Cincinnati	12	4	0	.750
Pittsburgh	8	8	0	.500
Houston	7	9	0	.438

.313 **PCT.** Cleveland AFC WEST w т San Diego 0 .625 10 Denver 0 .625 Kansas City 9 0 .563 Oakland 0 .438 Seattle 10

# NATIONAL FOOTBALL CONFERENCE STANDINGS

NFC EAST	VV	L	- 1	PCI.
Dallas	12	4	0	.750
<ul> <li>* Philadelphia</li> </ul>	10	6	0	.625
* N.Y. Giants	9	7	0	.563
Washington	8	8	0	.500
St. Louis	7	9	0	.438
NFC CENTRAL	W	L	Т	PCT.
Tampa Bay	9	7	0	.563
Detroit	8	8	0	.500
Green Bay	8	8	0	.500
Minnesota	7	9	0	.438
Chicago	6	10	0	.375
NFC WEST	W	L	Т	PCT.
San Francisco	10	6	0	.625
Atlanta	7	9	0	.438
Los Angeles	6	10	0	.375
New Orleans	1	12	Λ	250

\* Wild Card for Playoffs

NEC EAST

# 1980 SEASON (11-5 REGULAR SEASON, 0-1 PLAYOFFS) • 1ST PLACE AFC CENTRAL (TIED)

DATE Sep. 7 Sep. 15 Sep. 21 Sep. 28				_	EAS	_	•							,	
Sep. 7 Sep. 15 Sep. 21 Sep. 28	OPPONEN	г	SCORE		W/L		ATT	RECEIVING			No	Yds	Avg	Lg	TD
Sep. 21 Sep. 28	at Pittsburgl		17-31		L	54	,386	Barber			59	712	12.1	79t	5
Sep. 28	at Cleveland		16-7	,	W	80	,243	Carpenter			43	346	8.0	25	0
	BALTIMORI		21-16		W		,878	Renfro			35	459	13.1	42	1
	at Cincinnat	i	13-10		W		,413	Casper LG			56	796	14.2	43	4
Oct. 5	SEATTLE		7-26		L L		,860 .048	Casper TM Johnson			34	526	15.5	43	3 2
Oct. 12 Oct. 19	at Kansas C		20-21 20-14		W		,048	T. Wilson			31 30	343 170	11.1 5.7	57t 13	1
Oct. 26	CINCINNAT		23-3		W		,189	Caster			27	341	12.6	68t	3
Nov. 2	at Denver		20-16		W		,717	Coleman			16	168	10.5	27	0
Nov. 10	<b>NEW ENGL</b>	AND	38-34		W		,524	Campbell			11	47	4.3	10	0
Nov. 16	at Chicago		10-6	6	W	59	,390	Burrough			4	91	22.8	54	0
Nov. 23	at NY Jets		28-31		L		,358	Groth			4	47	11.8	18	0
Nov. 30	CLEVELAN		14-17		L		,514	Smith			2	21	10.5	13	0
Dec. 4	PITTSBURG		6-0		W		,960	Oilers			296	3271	11.1	79t	15
Dec. 14	at Green Ba		22-3		W		,201	Opponents			246	3053	12.4	50t	16
Dec. 21 Dec. 28	at Oakland	Α	20-16 <b>7-27</b>		L		,064 , <b>762</b>	INTERCEPT	ONE		No	Yds	Avg	Lq	TD
* Overtime	at Oakianu		1-21		_	32	,702	Tatum	ONS		7	100	14.3	35	0
Overtime			TITA	ANS			OPP	Perry			5	85	17.0	42	0
Total First D	owns			329			259	Reinfeldt			4	36	9.0	23	0
Rushing				155			94	Stemrick			4	25	6.3	15	0
Passing				152			147	Brazile			2	38	19.0	33	0
Penalty				22			18	J. Wilson			2	26	13.0	26	0
3rd Dow	n: Made/Att		92	/211		76	/211	Henderson L			1	3	3.0	3	0
3rd Dow				43.6		:	36.0	Henderson T	M		1	3	3.0	3	0
	n: Made/Att							Hartwig			1	0	0.0	0	0
4th Dow						_		Oilers			26	313	12.0	42	0
Possession				3:16			6:44	Opponents			28	424	15.1	82t	2
Total Net Ya Avg. Per				52.6			1 <b>612</b> 88.3	PUNTING	No	Yds	Avg	Net	тв	In L	g B
Total Pla				063		2	932	Parsley	NO 67	2727	40.7				.g B 57 0
Avg. Pei			'	5.3			4.9	Marcol LG	1	33					33 0
Net Yards R			2	635		1	811	Oilers	67	2727	40.7				7 0
Avg. Per				64.7			13.2	Opponents	78	3193	40.9				7 0
Total Ru				573			444		-			_			-
Net Yards Pa			3	007		2	801	PUNT RETU	RNS	No	FC	Yds	Avg	Lg	TD
Avg. Per				87.9			75.1	Roaches		47	6	384	8.2	68	0
	Yards Lost			264			/252	Groth		1	0	0	0.0	0	0
Gross Y				271			8053	Bingham		0	2			0	0
Att./Com				/296 63.9			/246 54.2	Oilers		48 40	8 9	384 394	8.0 9.9	68 50	0
Complet Had Inte			'	28		,	26	Opponents		40	9	394	9.9	30	U
Punts/Avera			67/	40.7		78/	40.9	KICKOFF RE	TUR	NS.	No	Yds	Avg	Lg	TD
Net Punting				32.4			34.2	Roaches			37	746	20.2	46	0
Penalties/Ya			101	/838		101	758	Groth			12	216	18.0	27	0
Fumbles/Ba	II Lost		3	3/19		2	2/13	Barber			1	12	12.0	12	0
Touchdown:				34			27	Carpenter			1	7	7.0	7	0
Rushing				18			8	Bingham			1	0	0.0	0	0
Passing				15			16	Smith			1	0	0.0	0	0
Returns				1			3	Oilers Opponents			53 68	981 1265	18.5 18.6	46 63	0
BY PERIOD	S 1	2	3	4	от		PTS	Opponents			00	1203	10.0	03	U
Oilers	25	83	83	105	0		295	FIELD GOAL	S		1-19	20-29	30-39	40-49	50+
Opponents	63	85	34	66	3		251	Fritsch			1/1	7/9	7/8	4/6	0/0
								Marcol LG			0/0	1/1	0/1	2/2	0/0
SCORING	TD RU	PA	RT PA		FG	S	TP	Marcol TM			0/0	1/1	0/0	0/0	0/0
Fritsch	0 0	0	0 26/	27	19/24	0	83	Oilers			1/1	8/10	7/8	4/6	0/0
Campbell Barber	13 13 5 0	0 5	0			0	78 30	Opponents			0/0	12/12	5/7	3/7	1/3
Casper LG	4 0	4	0			0	24	Fritsch: (31	C) (25	G 20G	17G) /	) (27G	20(2) (	\ /41G 4	6G)
Caster TM	3 0	3	0			0	18	(21G, 33G, 4							
Marcol LG	1 0	0	1 18/	10	3/4	0	23	(38N) (37G, 3					(2014)	, 200) (2	014)
Marcol TM	0 0	0	0 1/	3	1/1	0	4	Marcol: () ()					7G) ()		
Carpenter	3 3	0	0			0	18	Opponents:						G) (32G,	33G,
Caster	3 0	3	0			0	18	50G, 44G, 40	N) (53	3N) () (2	23G, 43	N) (45G	, 20G,	28G) (26	G,
Johnson	2 0	2	0			0	12	44G, 40N) (5							
T. Wilson	2 1	1	0			0	12	32B) (27G, 2	2G) (3	6N, 380	50N) (ف	, 25G) (	42N) (2	28G) (380	(ف
Coleman Corker	1 1	0	0			0	6	SVCKS							
	1 0 1 0	0 1	1 0			0	6 6	SACKS Stensrud 7.0	Dalia	- C F D	:la C	F \\/\oo	h:	. 4 O Det	<u></u>
Renfro Thompson	0 0	0	0 4/	и	0/0	0	4	2.0, Bingham						1 4.0, Det	IIea
Oilers	34 18	15	1 31/		20/25		295	Oilers 34.0,				Kermai	u 0.5		
Opponents	27 8	16	3 26/		21/29		251	011013 04.0,	орро.						
								TACKLES (S	olo-A	ssists-	Total)				
DUIGUNG		No	Yds	Avg	Lg		TD	Bingham (112				73-68-14	11), Pe	rry (55-56	5-111),
RUSHING		373	1934	5.2	55t		13	Reinfeldt (61-	-48-10	9), Was	shingtor	n (60-38	-98), W	/ilson (55	-39-
Campbell		97	359	3.7	46		3	94), Bethea (							
Campbell Carpenter		66	257	3.9	15		1	Kennard (26-							
Campbell Carpenter T. Wilson		14	82	5.9	27		1	Stemrick (33-							i nomp-
Campbell Carpenter T. Wilson Coleman			12	12.0	12		0	son (6-13-19)			(11-7-1	اة), Hart	vig (4-2	∠-b)	
Campbell Carpenter T. Wilson Coleman Renfro		1		4.0 4.0	6 6		0	Oilers (702-6	ı∠ <b>∪-</b> 13	22)					
Campbell Carpenter T. Wilson Coleman Renfro Casper LG		2	8		U		0								
Campbell Carpenter T. Wilson Coleman Renfro Casper LG Casper TM		2	8				U								
Campbell Carpenter T. Wilson Coleman Renfro Casper LG Casper TM Clark		2 2 1	8 3	3.0	3		0								
Campbell Carpenter T. Wilson Coleman Renfro Casper LG Casper TM Clark Barber		2 2 1 1	8 3 1	3.0 1.0	3 1		0								
Campbell Carpenter T. Wilson Coleman Renfro Casper LG Casper TM Clark Barber Johnson		2 2 1	8 3 1 1	3.0 1.0 0.5	3 1 4		0								
Campbell Carpenter T. Wilson Coleman Renfro Casper LG Casper TM Clark Barber Johnson Nielsen		2 2 1 1 2	8 3 1	3.0 1.0	3 1										
Campbell Carpenter T. Wilson Coleman Renfro Casper LG Casper TM Clark Barber Johnson Nielsen Stabler		2 2 1 1 2	8 3 1 1 0	3.0 1.0 0.5 0.0	3 1 4 0		0								
Campbell Carpenter T. Wilson Coleman Renfro Casper LG Casper TM Clark Barber Johnson Nielsen Stabler Oilers		2 1 1 2 1 15	8 3 1 1 0 -22	3.0 1.0 0.5 0.0 -1.5	3 1 4 0 0		0 0 0								
Campbell Carpenter T. Wilson Coleman Renfro Casper LG Casper TM Clark Barber Johnson Nielsen Stabler Oilers Opponents		2 1 1 2 1 15 573 444	8 3 1 1 0 -22 2635 1811	3.0 1.0 0.5 0.0 -1.5 4.6 4.1	3 1 4 0 0 55t 58		0 0 0 18 8								
Campbell Carpenter T. Wilson Coleman Renfro Casper LG Casper TM Clark Barber Johnson Nielsen Stabler Oilers Opponents PASSING	Att	2 1 1 2 1 15 573 444	8 3 1 1 0 -22 2635 1811	3.0 1.0 0.5 0.0 -1.5 4.6 4.1	3 1 4 0 0 <b>55t</b> <b>58</b>	rds	0 0 0 18 8	s/Att TE		Int			Sk/Yds		
Campbell Carpenter T. Wilson Coleman Renfro Casper LG Casper TM Clark Barber Johnson Nielsen Stabler Oilers Opponents  PASSING Stabler	457	2 1 1 2 1 15 573 444	8 3 1 1 0 -22 2635 1811  Cmp 293	3.0 1.0 0.5 0.0 -1.5 <b>4.6</b> <b>4.1</b> Pct	3 1 4 0 0 <b>55t</b> <b>58</b> <b>Ya</b>	rds 202	0 0 0 18 8	7.01 13	3	28		79t	27/264	- 6	8.7
Campbell Carpenter T. Wilson Coleman Renfro Casper LG Casper TM Clark Barber Johnson Nielsen Stabler Oilers Opponents PASSING Stabler Campbell	457 2	2 1 1 2 1 15 573 444	8 3 1 1 0 -22 2635 1811 Cmp	3.0 1.0 0.5 0.0 -1.5 4.6 4.1 Pct 64.1 50.0	3 1 4 0 0 55t 58 Ya	rds 202 57	0 0 0 18 8	7.01 13 8.50 1	3	28 0		79t 57t	27/264 0/0	13	8.7 5.4
Campbell Carpenter T. Wilson Coleman Renfro Casper LG Casper TM Clark Barber Johnson Nielsen Stabler Oilers Opponents  PASSING Stabler	457	2 1 1 2 1 15 573 444	8 3 1 1 0 -22 2635 1811  Cmp 293	3.0 1.0 0.5 0.0 -1.5 <b>4.6</b> <b>4.1</b> Pct	3 1 4 0 0 55t 58 Ya	rds 202	0 0 0 18 8	7.01 13	<b>3</b> 	28		79t 57t 8t	27/264	13	8.7

#### **USUAL STARTING LINEUP** OFFENSE Billy Johnson (84) WR Dave Casper (87) Leon Gray (74) or **TE** LG C RG Bob Young Carl Mauck Ed Fisher (60) RT TE WR Morris Towns (76) Mike Barber (86) Mike Renfro (82) Ken Stabler (12) RB FB Earl Campbell (34) Tim Wilson (45) Andy Dorris (69) Ken Kennard (71) LE NT RE Elvin Bethea (65) OLB Ted Washington (59) ILB Art Stringer (56) Daryl Hunt (50) ILB Gregg Bingham (54) Robert Brazile (52) J.C. Wilson (33) Greg Stemrick (27) OLB LCB RCB SS FS Vernon Perry (32) Mike Reinfeldt (37) SPECIALISTS K Toni Fritsch (16) P Cliff Parsley (18) Pro Bowl GM/Head Coach: Bum Phillips Asst. Coaches: Ed Biles (def. coord.), Andy Bourgeois (off. backs), Joe Bugel (off. line), King Hill (WR/QB), Wade Phillips (DL), Bob Gambold (DB), John Paul Young (ST/LB)

AMERICAN FOOT				
AFC EAST	w	L	Т	PCT.
Buffalo	11	5	0	.688
New England	10	6	0	.625
Miami	8	8	0	.500
Baltimore	7	9	0	.438
N.Y. Jets	4	12	0	.250
AFC CENTRAL	W	L	Т	PCT.
Cleveland	11	5	0	.688
* Houston	11	5	0	.688
Pittsburgh	9	7	0	.563
Cincinnati	6	10	0	.375
AFC WEST	W	L	Т	PCT.
San Diego	11	5	0	.688
* Oakland	11	5	0	.688
Kansas City	8	8	0	.500
Denver	8	8	0	.500
0 (1)				
Seattle  NATIONAL FOOT	4 BALL C	12 ONFERE	0 NCE ST	.250 ANDINGS
NATIONAL FOOT	BALL C	ONFERE	NCE ST	ANDINGS
NATIONAL FOOT	BALL C		NCE ST	ANDINGS PCT.
NATIONAL FOOT  NFC EAST  Philadelphia	BALL C W 12	ONFERE L 4	NCE ST T 0	PCT750
NATIONAL FOOT  NFC EAST Philadelphia * Dallas	W 12 12	ONFERE L 4 4	NCE ST  T  0 0	PCT. .750 .750
NATIONAL FOOT  NFC EAST  Philadelphia	BALL C W 12	ONFERE L 4	NCE ST T 0	PCT. .750 .750 .375
NATIONAL FOOT  NFC EAST Philadelphia * Dallas Washington	W 12 12 6	ONFERE  L 4 4 10	T 0 0 0	PCT750 .750 .375 .313
NATIONAL FOOT  NFC EAST Philadelphia Dallas Washington St. Louis N.Y. Giants	W 12 12 6 5	DNFERE L 4 4 10 11	T 0 0 0 0 0	PCT. .750 .750 .375
NATIONAL FOOT  NFC EAST Philadelphia Dallas Washington St. Louis N.Y. Giants	W 12 12 6 5 4	DNFERE  L 4 4 10 11 12	T 0 0 0 0 0 0 0 0	PCT. .750 .750 .375 .313 .250
NATIONAL FOOT  NFC EAST Philadelphia * Dallas Washington St. Louis N.Y. Giants  NFC CENTRAL	W 12 12 6 5 4	ONFERE  L 4 4 10 11 12 L	T 0 0 0 0 0 0 T	PCT. .750 .750 .375 .313 .250 PCT.
NATIONAL FOOT  NFC EAST Philadelphia Dallas Washington St. Louis N.Y. Giants NFC CENTRAL Minnesota	W 12 12 6 5 4 W 9	DNFERE  L 4 4 10 11 12 L 7	T 0 0 0 0 0 T 0	PCT. .750 .750 .375 .313 .250 PCT. .563
NATIONAL FOOT  NFC EAST Philadelphia Dallas Washington St. Louis N.Y. Giants  NFC CENTRAL Minnesota Detroit	W 12 12 6 5 4 W 9	DNFERE  L 4 4 10 11 12 L 7 6	T 0 0 0 0 0 T 0 0 0	PCT750 .750 .375 .313 .250 PCT563 .625
NATIONAL FOOT  NFC EAST Philadelphia Dallas Washington St. Louis N.Y. Giants  NFC CENTRAL Minnesota Detroit Chicago	12 12 6 5 4 W 9 10 7	DNFERE  L 4 4 10 11 12 L 7 6 9	T 0 0 0 0 0 T 0 0 0 0 0 0 0 0 0 0 0 0 0	PCT750 .750 .375 .313 .250 PCT563 .625 .438
NATIONAL FOOT  NFC EAST Philadelphia Dallas Washington St. Louis N.Y. Giants NFC CENTRAL Minnesota Detroit Chicago Tampa Bay	12 12 12 6 5 4 <b>W</b> 9 10 7	ONFERE L 4 4 10 11 12 L 7 6 9 10	T 0 0 0 0 0 T 0 0 0 1	PCT750 .750 .375 .313 .250 PCT563 .625 .438 .344
NATIONAL FOOT  NFC EAST Philadelphia Dallas Washington St. Louis N.Y. Giants  NFC CENTRAL Minnesota Detroit Chicago Tampa Bay Green Bay	W 12 12 6 5 4 W 9 10 7 5 5	DNFERE L 4 4 10 11 12 L 7 6 9 10 10	T 0 0 0 0 0 T T 0 0 0 1 1 1	PCT. .750 .750 .375 .313 .250 PCT. .563 .625 .438 .344
NATIONAL FOOT  NFC EAST Philadelphia Dallas Washington St. Louis N.Y. Giants NFC CENTRAL Minnesota Detroit Chicago Tampa Bay Green Bay NFC WEST	W 12 12 6 5 4 W 9 10 7 5 5 W	ONFERE L 4 4 10 11 12 L 7 6 9 10 10 L 4 5	T 0 0 0 0 0 T 0 0 0 1 1 T T	PCT750 .750 .375 .313 .250 PCT563 .625 .438 .344 PCT.
NATIONAL FOOT  NFC EAST Philadelphia Dallas Washington St. Louis N.Y. Giants  NFC CENTRAL Minnesota Detroit Chicago Tampa Bay Green Bay  NFC WEST Atlanta	**BALL CI**  **W** **12** **12** **6** **5** **4** **W** **9** **10** **7** **5** **W** **12**	DNFERE L 4 4 10 11 12 L 7 6 9 10 10 L 4	T 0 0 0 0 0 T 0 0 0 1 1 T 0 0 0 0 1 T 0 0 0 0	PCT750 .750 .375 .313 .250 PCT563 .625 .438 .344 .344 PCT750

# 1979 SEASON (11-5 REGULAR SEASON, 2-1 PLAYOFFS) • 2ND PLACE AFC CENTRAL

DATE	OPPONENT	SCORE	W/L	ATT
Sep. 2	at Washington	29-27	W	54,582
Sep. 9	at Pittsburgh	7-38	L	49,792
Sep. 16	KANSAS CITY	20-6	W	45,684
Sep. 23	at Cincinnati	30-27*	W	45,615
Sep. 30	CLEVELAND	31-10	W	48,915
Oct. 7	ST. LOUIS	17-24	L	53,043
Oct. 14	at Baltimore	28-16	W	45,021
Oct. 21	at Seattle	14-34	L	60,705
Oct. 28	NY JETS	27-24*	W	45,825
Nov. 5	at Miami	9-6	W	70,273
Nov. 11	OAKLAND	31-17	W	48,614
Nov. 18	CINCINNATI	42-21	W	49,829
Nov. 22	at Dallas	30-24	W	63,897
Dec. 2	at Cleveland	7-14	L	69,112
Dec. 10	PITTSBURGH	20-17	W	55,293
Dec. 16	PHILADELPHIA	20-26	L	49,407
Dec. 23	DENVER	13-7	W	48,776
Dec. 29	at San Diego	17-14	W	51,192
Jan. 6	at Pittsburgh	13-27	L	50,475
* Overtime	-			

	TITANS	OPP
Total First Downs	268	304
Rushing	149	125
Passing	100	158
Penalty	19	21
3rd Down: Made/Att	107/253	97/226
3rd Down Pct.	42.3	42.9
4th Down: Made/Att		
4th Down Pct.		
Possession Avg.	30:42	29:18
Total Net Yards	4827	4990
Avg. Per Game	301.7	311.9
Total Plays	1034	1038
Avg. Per Play	4.7	4.8
Net Yards Rushing	2571	2225
Avg. Per Game	160.7	139.1
Total Rushes	616	522
Net Yards Passing	2256	2765
Avg. Per Game	141.0	172.8
Sacked/Yards Lost	32/238	51/421
Gross Yards	2494	3186
Att./Comp.	386/195	465/242
Completion Pct.	50.5	52.0
Had Intercepted	21	34
Punts/Average	93/40.6	73/41.0
Net Punting Avg.	93/31.7	73/35.8
Penalties/Yards	109/942	103/920
Fumbles/Ball Lost	31/11	29/16
Touchdowns	43	40
Rushing	24	19
Passing	17	18
Returns	2	3
BY PERIODS 1 2	3 4	OT PTS

011010		00	177	_			~	002
Opponents		81	87	5	0 11	3	0	331
SCORING	TD	RU	PA	RT	PAT	FG	s	TP
Campbell	19	19	0	0			0	114
Fritsch	0	0	0	0	41/43	21/25	0	104
Burrough	6	0	6	0			0	36
Carpenter	4	3	1	0			0	24
Barber	3	0	3	0			0	18
T. Wilson	3	2	1	0			0	18
Renfro	2	0	2	0			0	12
Baker	1	0	0	1			0	6
Caster	1	0	1	0			0	6
Coleman	1	0	1	0			0	6
Johnson	1	0	1	0			0	6
Merkens	1	0	1	0			0	6
J.C. Wilson	1	0	0	1			0	6
Oilers	43	24	17	2	41/43	21/25	0	362
Opponents	40	19	18	3	37/40	18/28	0	331
DUIGUING			MI.	37.4				TD

Oilers

RUSHING	No	Yds	Avg	Lg	TD
Campbell	368	1697	4.6	61t	19
Carpenter	92	355	3.9	13	3
T. Wilson	84	319	3.8	19	2
Coleman	21	81	3.9	10	0
Clark	22	51	2.3	7	0
Caster	4	25	6.3	10	0
Pastorini	15	23	1.5	14	0
King	3	9	3.0	4	0
Nielsen	5	7	1.4	7	0
Barber	2	4	2.0	6	0
Oilers	616	2571	4.2	61t	24
Onnonents	522	2225	13	40	10

RECEIVING	No	Yds	Avg	Lg	TD
Burrough	40	752	18.8	55t	6
T. Wilson	29	208	7.2	24t	1
Barber	27	377	14.0	37t	3
Caster	18	239	13.3	36	1
Renfro	16	323	20.2	49	2
Carpenter	16	116	7.3	22	1
Campbell	16	94	5.9	46	0
Coleman	12	114	9.5	17	1
Johnson	6	108	18.0	29	1
Clark	6	58	9.7	38	0
Rucker	4	40	10.0	16	0
Merkens	3	44	14.7	20	1
Ellender	1	15	15.0	15	0
Groth	1	6	6.0	6	0
Oilers	195	2494	12.8	55t	17
Opponents	242	3186	13.2	56t	18
INTERCEPTIONS	No	Yds	Avg	Lg	TD
Reinfeldt	12	205	17.1	39	0
LC Wilson	6	125	22.5	66	- 1

• •					
INTERCEPTIONS	No	Yds	Avg	Lg	TD
Reinfeldt	12	205	17.1	39	0
J.C.Wilson	6	135	22.5	66	1
Bingham	3	78	26.0	54	0
Perry	3	33	11.0	24	0
Stemrick	2	50	25.0	50	0
Brazile	2	45	22.5	26	0
Alexander	2	27	13.5	19	0
Hartwig	2	24	12.0	24	0
Stringer	2	21	10.5	21	0
Oilers	34	618	18.2	66	1
Opponents	21	290	13.8	68	1

PUNTING	No	Yds	Avg	Net	TB	In	Lg	В
Parsley	93	3777	40.6	31.7	5	14	59	0
Oilers	93	3777	40.6	31.7	5	14	59	0
Opponents	73	2992	41.0	35.8	8	19	57	0
PUNT RETU	RNS	No	FC	Yds	Δνα	- 1	a	TD

<b>PUNT RETURNS</b>	No	FC	Yds	Avg	Lg	TD
Ellender	31	2	203	6.5	36	0
Johnson	4	0	17	4.3	16	0
Merkes	2	5	6	3.0	6	0
Coleman	1	0	-5	-5.0	-5	0
Thompson	0	1	0	0.0	0	0
Oilers	38	8	221	5.8	36	0
Opponents	64	9	726	11.3	55t	1
VICKOEE BETLIB	NC	No	Vdo	Ava	La	TD

KICKOFF RETURNS	No	Yds	Avg	Lg	TD
Ellender	24	514	21.4	35	0
Coleman	16	321	20.1	27	0
Hartwig	13	238	18.3	37	0
Johnson	4	37	9.3	12	0
Carpenter	2	34	17.0	17	0
T. Wilson	2	30	15.0	15	0
Merkens	2	22	11.0	13	0
Groth	1	21	21.0	21	0
King	1	17	17.0	17	0
Caster	1	0	0.0	0	0
Stemrick	1	0	0.0	0	0
Oilers	67	1234	18.4	37	0
Opponents	69	1310	19.0	58	0

FIELD GOALS	1-19	20-29	30-39	40-49	50+
Fritsch	0/0	7/7	5/6	7/10	2/2
Oilers	0/0	7/7	5/6	7/10	2/2
Opponents	0/0	2/3	8/12	5/9	3/4

Fritsch: (41G, 46G, 26G) () (28G, 23G) (33G, 47G, 29G) (28G) (51G) () () (31N, 47G, 35G) (46G, 48N, 48G, 39G) (51G) () (27G) (43B) (44N, 24G, 34G) (44G, 37G)

Opponents: (37G, 39G, 70N) (45G, 42N) (27N) (52G, 48N, 55G, 32N) (44G, 32) (24G) (35N, 34G) (48G, 30G) (31G) (32G, 51G) (32G) () (44G) (36N, 41N) (37G, 41N) (22G,41G)

362

Baker 15.5, Dorris 9.5, Washington 8.0, Brazile 5.0, Kennard 4.5, Culp 3.0, Stensrud 2.0, Bingham 1.0

Oilers 51.0, Opponents 32.0

TACKLES (Solo-Assists-Total)
Bingham (100-103-203), Brazile (86-58-144), Perry (55-56-111), Dorris (44-48-92), Stringer (59-32-91), Wilson (57-43,100), Reinfeldt (50-38-88), Washington (66-21-87), Culp (54-24-78), Bethea (34-31-65), Hunt (26-36-62), Stemrick (40-16-56), Baker (32-22-54), Thompson (22-13-35), Kennard (19-15-34), Hartwig (8-3-11), Stensrud ((5-3-8), Currier (5-1-6) Oilers (762-560-1322)

Opponents		522 2225	4.2	40	19					
PASSING	Att	Cmp	Pct	Yards	Yds/Att	TD	Int	Lg	Sk/Yds	Rating
Pastorini	324	163	50.3	2090	6.45	14	18	55t	29/212	62.1
G. Nielsen	61	32	52.5	404	6.62	3	3	41	3/26	69.3
Burrough	1	0	0.0	0	0.00	0	0	0	0/0	39.6
Oilers Opponents	386 465	195 242	50.5 52.0	2494 3186	6.46 6.85	17 18	21 34	55t 56t	32/238 51/421	63.1 56.4

### **USUAL STARTING LINEUP**

WR	Ken Burrough (00)
LT	Leon Gray (74)
LG	Conway Hayman (70)
С	Carl Mauck (55)
RG	Ed Fisher (60)
RT	Morris Towns (76)
TE	Mike Barber (86)
WR	Rich Caster (88)
QB	Dan Pastorini (7)
RB	Earl Campbell (34)
FB	Tim Wilson (45)

### DEFENSE

OFFENSE

LE	Andy Dorris (69)
NT	Curley Culp (78)
RE	Elvin Bethea (65)
OLB	Ted Washington (59)
ILB	Gregg Bingham (54)
ILB	Art Stringer (56)
	Daryl Hunt (50)
OLB	Robert Brazile (52)
LCB	J.C. Wilson (33)
RCB	Greg Stemrick (27)
SS	Vernon Perry (32)

#### **SPECIALISTS**

Toni Fritsch (16) Cliff Parsley (18)

NFL MOST VALUABLE PLAYER Earl Campbell

Mike Reinfeldt (37)

Pro Bowl All-Pro

GM/Head Coach: Bum Phillips

Asst. Coaches: Ed Biles (def. coord./LB), Andy Bourgeois (off. backs), Joe Bugel (off. line), King Hill (WR), Wade Phillips (DL), Bob Gambold (DB), John Paul Young (ST)

# AMERICAN FOOTBALL CONFERENCE STANDINGS

AFC EAST	w	L	Т	PCT.
Miami	10	6	0	.625
New England	9	7	0	.563
N.Y. Jets	8	8	0	.500
Buffalo	7	9	0	.438
Baltimore	5	11	0	.313
AFC CENTRAL	W	L	Т	PCT.
Pittsburgh	12	4	0	.750
* Houston	11	5	0	.688
Cleveland	9	7	0	.563
Cincinnati	4	12	0	.250
AFC WEST	W	L	Т	PCT.
San Diego	12	4	0	.750
* Denver	10	6	0	.625
Seattle	9	7	0	.563
Oakland	9	7	0	.563
Kansas City	7	9	0	.438

# NATIONAL FOOTBALL CONFERENCE STANDINGS

NFC EAST	w	L	т	PCT.
Dallas	11	5	0	.688
<ul> <li>* Philadelphia</li> </ul>	11	5	0	.688
Washington	10	6	0	.625
N.Y. Giants	6	10	0	.375
St. Louis	5	11	0	.313
AFC CENTRAL	W	L	Т	PCT.
Tampa Bay	10	6	0	.625
* Chicago	10	6	0	.625
Minnesota	7	9	0	.438
Green Bay	5	11	0	.313
Detroit	2	14	0	.125
AFC WEST	W	L	Т	PCT.
Los Angeles	9	7	0	.563
New Orleans	8	8	0	.500
Atlanta	6	10	0	.375
San Francisco	2	14	0	.125

# 1978 SEASON (10-6 REGULAR SEASON, 2-1 PLAYOFFS) • 2ND PLACE AFC CENTRAL

DATE	OPPONENT	SCORE	W/L	ATT
Sep. 3	at Atlanta	14-20	L	57,328
Sep. 10	at Kansas City	20-17	W	40,213
Sep. 17	SAN FRANCISCO	20-19	W	46,161
Sep. 24	LOS ANGELES	6-10	L	45,749
Oct. 1	at Cleveland	16-13	W	72,776
Oct. 8	at Oakland	17-21	L	52,550
Oct. 15	BUFFALO	17-10	W	47,727
Oct. 23	at Pittsburgh	24-17	W	48,021
Oct. 29	at Cinncinnati	13-28	L	50,532
Nov. 5	CLEVELAND	14-10	W	45,827
Nov. 12	at New England	26-23	W	60,356
Nov. 20	MIAMI	35-30	W	50,290
Nov. 26	CINCINNATI	17-10	W	43,245
Dec. 3	PITTSBURGH	3-13	L	54,261
Dec. 10	at New Orleans	17-12	W	63,169
Dec. 17	SAN DIEGO	24-45	L	49,554
Dec. 24	at Miami	17-9	W	70,036
Dec. 31	at New England	31-14	W	61,297
Jan. 7	at Pittsburgh	5-34	L	49,417
* Overtime				

			-			000
Total First Down			- 111	276		<u>OPP</u> 292
Rushing	15			135		120
Passing				119		144
				22		28
Penalty 3rd Down: M	امام/۸۰		10			
3rd Down: IV			100	0/232 43.1		90/225
4th Down: M				43.1		40.0
= =						
4th Down Po						
Possession Avg	١.		_	29:44		30:16
Total Net Yards				4814		4914
Avg. Per Ga	me		,	300.9		307.1
Total Plays				993		1021
Avg. Per Pla				4.8		4.8
Net Yards Rushi				2476		2072
Avg. Per Ga				154.8		129.5
Total Rushes				603		556
Net Yards Passi				2338		2842
Avg. Per Ga				146.1		177.6
Sacked/Yard				7/135		37/283
Gross Yards				2473		3125
Att./Comp.			373	3/201	4	28/240
Completion I	Pct.			53.9		56.1
Had Intercep	ted			17		17
Punts/Average			92	/38.5	8	31/42.7
Net Punting Avg	J.		92	/31.5	8	31/35.1
Penalties/Yards			102	2/833		99/940
Fumbles/Ball Lo	st		;	35/21		28/16
Touchdowns				35		34
Rushing				19		14
Passing				16		17
Returns				0		3
BY PERIODS	1	2	3	4	ОТ	PTS
Ollera	20	0.0	CE	400	•	202

DI I ENIODO						<del>,                                    </del>		1 10
Oilers		38	80	65			0	283
Opponents		43	119	67	7 6	9 (	0	298
SCORING	TD	RU	PA	RT	PAT	FG	S	TP
Campbell	13	13	0	0			0	78
Fritsch	0	0	0	0	31/32	14/18	0	73
Carpenter	5	5	0	0			0	30
Caster	5	0	5	0			0	30
Barber	3	0	3	0			0	18
Burrough	2	0	2	0			0	12
Coleman	2	1	1	0			0	12
Renfro	2	0	2	0			0	12
Woods	2	0	2	0			0	12
T. Wilson	1	0	1	0			0	6
Oilers	35	19	16	0	31/32	14/18	0	283
Opponents	34	14	17	3	33/34	19/32	2	298
RUSHING			No	Yds	s Av	g Lg	g	TD
Campbell			302	1450	) 4.8	8 81	t	13
T. Wilson			126	431	1 3.4	4 2	4	0
Carpenter			82	348	3 4.2	2 20	C	5
Coleman			61	188	3.	1 10	6	1
Caster			5	32	2 6.4	4 1	1	0
Barber			2	14	1 7.0	0 1:	3	0
Pastorini			18	11	1 0.0	6 1 <sup>-</sup>	1	0
								_
Renfro			1		9.0		9	0
Woods			2	4	1 2.0	0 !	5	0
			2	(	4 2.0	0 (	5	0
Woods Duncan Burrough			2 1 3	-11	4 2.0 0 0.0 1 -3.	0 ( 0 ( 7	5 0 1	0 0 0
Woods Duncan			2	(	4 2.0 0 0.0 1 -3.7 6 4.7	0 ( 0 ( 7 <b>1 81</b>	5 0 1 t	0

RECEIVING	No	Yds	Avg	Lg	TD
Burrough	47	642	13.3	44	2
Barber	32	513	16.0	72t	3
Renfro	26	339	13.0	58t	2
Caster	20	316	15.8	47t	5
Coleman	19	246	12.9	33	1
Carpeter	17	150	8.8	37	0
T. Wilson	15	91	6.1	14	1
Campbell	12	48	4.0	20	0
Woods	6	96	16.0	80t	2
Rucker	2	38	19.0	22	0
Duncan	2	0	0.0	0	0
B. Johnson	1	10	10.0	10	0
Merkens	1	6	6.0	6	0
Sampson	1	-4	-4.0	-4	0
Oilers	201	2473	12.3	80t	16
Opponents	240	3125	13.0	58t	17
INTERCEPTIONS	No	Yds	Avg	Lg	TD
Alexander	5	51	10.2	29	0
Stomrick	2	G E	21.7	20	0

No	Yds	Avg	Lg	TD
5	51	10.2	29	0
3	65	21.7	38	0
2	10	5.0	10	0
1	30	30.0	30	0
1	20	20.0	20	0
1	8	8.0	8	0
1	6	6.0	6	0
1	6	6.0	6	0
1	3	3.0	3	0
1	0	0.0	0	0
17	199	11.7	38	0
17	174	10.2	33	0
	5 3 2 1 1 1 1 1 1 1 1 1	5 51 3 65 2 10 1 30 1 20 1 8 1 6 1 6 1 6 1 3 1 0	5 51 10.2 3 65 21.7 2 10 5.0 1 30 30.0 1 20 20.0 1 8 8.0 1 6 6.0 1 6 6.0 1 3 3.0 1 0 0.0	5 51 10.2 29 3 65 21.7 38 2 10 5.0 10 1 30 30.0 30 1 20 20.0 20 1 8 8.0 8 1 6 6.0 6 1 6 6.0 6 1 3 3.0 3 1 0 0.0 0

PUNTING	No	Yds	Avg	Net	ТВ	In	Lg	В
Parsley	91	3539	38.9	31.5	6	20	59	1
Oilers	92	3539	38.5	31.5	6	20	59	1
Opponents	81	3462	42.7	35.1	10	19	65	0

DUNT DETUDNE	Nie	FC	Vala	A	1.4	TD
PUNT RETURNS	No	FC	Yds	Avg	Lg	TD
Coleman	16	1	142	8.9	32	0
Merkens	13	1	132	10.2	42	0
Woods	9	0	82	9.1	14	0
B. Johnson	8	0	60	7.5	20	0
Southard LG	2	0	-2	-1.0	0	0
Thompson	0	2	0		0	0
Oilers	46	4	416	9.0	42	0
Opponents	53	20	517	9.8	82t	1
KICKOFF RETUR	NS	No	Yds	Avg	Lg	TD

Opponents	61	1360	22.3	47	0
Oilers	58	1304	22.5	60	0
Carpenter	1	11	11.0	11	0
T. Wilson	2	29	14.5	16	0
Southard LG	2	47	23.5	26	0
Duncan	2	38	19.0	21	0
Coleman	2	40	20.0	23	0
Woods	3	59	19.7	24	0
Turner	4	69	17.3	23	0
B. Johnson	4	73	18.3	22	0
Davis	4	98	24.5	31	0
Poole	4	107	26.8	31	0
Dirden	32	780	24.4	60	0

FIELD GOALS	1-19	20-29	30-39	40-49	50+
Fritsch	2/2	2/3	7/9	3/4	0/0
Oilers	2/2	2/3	7/9	3/4	0/0
Opponents	2/2	4/8	7/10	6/10	0/2

Fritsch: () (33G, 49G) (38G, 39N, 19G) (32G, 20G) (19G) (35G) (23N, 43G) (39G) () (30N) () () (38G) (37G, 43N) (22G) (43G) Opponents: (43N, 30G, 48G) (50N, 41G) (26G, 19G, 46N) (25G, 29B) (41G, 40G) () (33G) (31N, 30G) (45N) (52N, 40G) (32G, 34G, 37G, 38N, 25N) () (34G, 38N) (41G, 43N, 23G, 24N) (23N, 21G) (19G)

## SACKS

records not available

Oilers 37.0, Opponents 17.0

TACKLES (Solo-Assists-Total)

records not available

PASSING	Att	Cmp	Pct	Yards	Yds/Att	TD	Int	Lg	Sk/Yds	Rating
Pastorini	368	199	54.1	2473	6.72	16	17	80t	15/123	70.4
G. Neilsen	4	2	50.0	0	0.00	0	0	0	2/12	56.3
Burrough	1	0	0.0	0	0.00	0	0	0	0/0	39.6
Oilers	373	201	53.9	2473	6.63	16	17	80t	17/135	69.9
Opponents	428	240	56.1	3125	7.30	17	17	58t	37/283	75.9

#### **USUAL STARTING LINEUP** OFFENSE

WR	Ken Burrough (00)
LT	Greg Sampson (73)
LG	George Reihner (64)
	Conway Hayman (70)
С	Carl Mauck (55)
RG	Ed Fisher (60)
RT	Conway Hayman (70)
	Morris Towns (76)
TE	Mike Barber (86)
WR	Mike Renfro (82)
	Rich Caster (88)
QB	Dan Pastorini (7)
RB	Earl Campbell (34)
FB	Tim Wilson (45)

#### **DEFENSE**

LE	James Young (77)
NT	Curley Culp (78)
RE	Elvin Bethea (65)
OLB	Ted Washington (59)
ILB	Steve Kiner (57)
ILB	Gregg Bingham (54)
OLB	Robert Brazile (52)
OLB	Robert Brazile (52)
OLB LCB	Robert Brazile (52) Willie Alexander (19)
OLB LCB RCB	Robert Brazile (52) Willie Alexander (19) Greg Stemrick (27)

### SPECIALISTS

Toni Fritsch (16) Cliff Parsley (18)

Pro Bowl All-Pro

## GM/Head Coach: Bum Phillips

Asst. Coaches: Ken Shipp (off. coord.), Ed Biles (def. coord.), Andy Bourgeois (off. backs), Joe Bugel (off. line), King Hill (WR), Wade Phillips (DL), Bob Gambold (DB), John Paul Young (ST)

# AMERICAN FOOTBALL CONFERENCE STANDINGS

AFC EAST	W	L	Т	PCT.
New England	11	5	0	.688
* Miami	11	5	0	.688
N.Y. Jets	8	8	0	.500
Buffalo	5	11	0	.313
Baltimore	5	11	0	.313
AFC CENTRAL	W	L	Т	PCT.
Pittsburgh	14	2	0	.875
* Houston	10	6	0	.625
Cleveland	8	8	0	.500
Cincinnati	4	12	0	.250
AFC WEST	W	L	Т	PCT.
Denver	10	6	0	.625
Oakland	9	7	0	.563
Seattle	9	7	0	.563
San Diego	9	7	0	.563
Kansas City	4	12	0	.250

### NATIONAL FOOTBALL CONFERENCE STANDINGS

NFC EAST	W	L	Т	PCT.
Dallas	12	4	0	.750
<ul> <li>* Philadelphia</li> </ul>	9	7	0	.563
Washington	8	8	0	.500
St. Louis	6	10	0	.375
N.Y. Giants	6	10	0	.375
NFC CENTRAL	W	L	Т	PCT.
Minnesota	8	7	1	.531
Green Bay	8	7	1	.531
Detroit	7	9	0	.438
Chicago	7	9	0	.438
Tampa Bay	5	11	0	.313
NFC WEST	W	L	Т	PCT.
Los Angeles	12	4	0	.750
* Atlanta	9	7	0	.563
New Orleans	7	9	0	.438
San Francisco	2	14	0	.125

# 1977 SEASON (8-6 REGULAR SEASON, 0-0 PLAYOFFS) • 2ND PLACE AFC CENTRAL

Sep. 18 NY Sep. 25 at 1 Oct. 2 at 1 Oct. 9 PIT Oct. 16 CL Oct. 23 at 1 Oct. 30 at 1 Nov. 6 CH Nov. 13 at 1 Nov. 27 KA Dec. 4 Dec. Dec. 11 at 1 Dec. 18 CII *Overtime  Total First Down Rushing Passing Penalty 3rd Down: N 3rd	112	Sep. 18	10 777 1 440 1 Lg Ti 35t 27 21 117 17 566 9 23 5 15t 119t 1
Sep. 18 NY Sep. 25 at 1 Oct. 2 at 1 Oct. 9 PIT Oct. 16 CL Oct. 23 at 1 Oct. 29 PIT Oct. 16 CL Oct. 23 at 1 Oct. 30 at 1 Nov. 6 Cl- Nov. 13 at 1 Nov. 27 KA Dec. 4 Dec. Dec. 11 at 1 Dec. 18 CII * Overtime  Total First Down Rushing Passing Penalty 3rd Down: N 4th Down: N 4th Down Cl Add Dec. 20 Total Plays Avg. Per Ga Total Plays Avg. Per Ga Total Rushe Net Yards Rush Avg. Per Ga Sacked/Yard Gross Yards Att./Comp. Completion Had Interce Punts/Average Net Punting Avy Penalties/Yards Fumbles/Ball L Touchdowns Rushing Passing Returns  BY PERIODS Oilers Opponents  SCORING T Fritsch Burrough B. Johnson Coleman Dempsey Hardeman Wilson Pastorini Alexander Barber Bingham Carpenter Hadol Moore Scopponents  2 RUSHING Coleman Carpenter Wilson  RUSHING Coleman Carpenter Wilson	NY_EITS   20-0	Sep. 18	6t 28 10 10 10 10 10 10 10 10 10 10 10 10 10
Sep. 25 at 10 Oct. 2 at 1 Oct. 2 at 1 Oct. 2 at 1 Oct. 2 at 1 Oct. 3 at 1 Oct. 30 at 1 Nov. 6 Cl. Nov. 13 at 1 Nov. 6 Cl. Nov. 13 at 1 Nov. 20 at 1 Nov. 20 at 1 Oct. 30 Oct.	al Green Bay at Mami	Sep. 25 at Green Bay 16-10 W 50,717   Surrough 14 10 2.5 28 22	28 10 10 1777 1 1 440 1 1855t 227 221 171t 177 156 9 9 223 5 155t 1 199t 1
Cot. 2 at 1 Cot. 2 at 1 Cot. 9 PIT Cot. 16 Ct. 16 Cot. 23 at 1 Cot. 30	at Mami	Decision   Common	10 777 1 440 1 Lg Ti 35t 27 21 117 17 566 9 23 5 15t 119t 1
Oct. 9 PIT Oct. 16 CL Oct. 23 at 1 Oct. 30 at 1 Oct. 4 De Oct. 4 De Oct. 18 CIF Occ. 18 CIF	PITTSBURCH	Dec.   PITTSBURGH   27-10   W   49,226   Delta   CEVELAND   23-24   L   47,888   Delta   23 at Pittsburgh   10-27   L   48,517   Deponents   522   1815   3.5   40   Deponents   522   1815   3.5   Deponents   522   1815   3.5   Deponents   522   1815   3.5   Deponents   522   1815   3.5   Deponents   522   1815   3.	777 1 440 1 Lg Tl 155t 27 21 171 17 17 17 566 9 223 5 15t 1 19t 1
Cott. 16 Cott. 23 Cott. 33 Cott. 33 Cott. 33 Cott. 30 Cot	CLEVELAND   23-24	Dec. 16   CLEVELAND   23-24   L   47,888   Aug.   L   47,888   Aug.   L   47,888   Aug.   L   47,878   A	40 1 Lg Ti 355t 327 221 71t 177 177 556 9 223 5 195t 1 Lg Ti
Oct. 23 at 1 Oct. 30 at 1 Oct. 31 at 3 Oct.	al Pittsburgh and Cincinnaid 101-27 L 48,517 and Cincinnaid 101-27 L 53,176 and Cincinnaid 101-27 W 47,226 and Cakland 293-43 L 53,667 at Seattle 22-10 W 61,519 Carpenter 23 156 6.8 Carpenter 23 156	Date   200	Lg Ti
Oct. 30 at 1  Vov. 6 CH  Vov. 6 CH  Vov. 20 at 1  Vov. 27 KA  Vov. 28 At 2  Vov. 28 At 2  Vov. 29 At 3  Vov. 20 at 1  Vov. 20 at 1  Vov. 20 At 3  Vov. 20	ad Cincinnatii   01-13°   L   53,194   Burrouph   4.3   816   Nya   Aya   Carpenter   23   156   6.8   Aya   Carpenter   24   147   7.5   Aya   Aya   Carpenter   24   Aya   Aya   Carpenter   24   Aya   Aya	Date   20	155t 27 21 21 71t 17 17 566 9 23 5 5 155t 1
Nov. 6 Nov. 13 Nov. 20 Nov. 20 Nov. 27 Nov. 20	CHICAGO 47-0 W 47-228 al Country 1-10 Agrows 1-10 Agro	Nov.   Common   Com	155t 27 21 21 71t 17 17 566 9 23 5 5 155t 1
Nov. 13 at 1 Nov. 20 at 1 Nov. 20 at 1 Nov. 27 KA Dec. 4 Dec. 11 at 1 Dec. 11 at 1 Dec. 11 at 1 Dec. 13 CII Overtime  Fotal First Down Rushing Passing Penaltly 3rd Down: N 4rd Down: N 4r	al Oakland al Seattle 22-10 W 61-57   KANSAS CITY 34-20 W 42-934   MELORINARI 12-16 W 46-212   MELORINARI 22-16 W 46-212   MELORINARI 32-16	Nov.   0	25t 27 21 21 71t 17 17 56 9 23 5 5 15t 1
Nov. 13 at 1 Nov. 20 at 1 Nov. 20 at 1 Nov. 21 Nov. 27	al Oakland al Seattle 22-10 W 61-57   KANSAS CITY 34-20 W 42-934   MELORINARI 12-16 W 46-212   MELORINARI 22-16 W 46-212   MELORINARI 32-16	Nov. 13   at Oakland   29-34   L   53,667   Carpenter   23   156   6.8   27	27 21 71t 17 17 17 56 9 23 5 15t 1 19t 1
Nov. 20 at 1 Nov. 27 KA Nov. 27 KA Dec. 4 Dec. 4 A Dec. 18 CII Dec. 18 CII Dec. 18 CII Nov. 27 KA Dec. 4 CII Dec. 18 CII Nov. 27 KA Dec. 18 CII Nov. 28 CII Nov. 28 CII Nov. 28 CII Nov. 37 CII Nov. 37 CII Nov. 10 A Avg. Per Ga Total Plays Avg. Per Ga Total Rushe Nov. 28 CII Nov. 38	at Seattle (22-10 W 61,519) (Coleman 22 115 5.20 Mark (ANSAS CITY 34-20 W 42,944 DENVER 14-24 L 46,875 W 30,886 CINCINNATI 21-16 W 46,212 Wilson 20 107 5.4	Nov. 27 KANSAS CITY 4-20 W 61,519 Coleman 22 115 5.2 21 Nov. 27 KANSAS CITY 4-20 W 61,519 Cole. 1 at Cleveland 19-15 W 30,888 Check 1 at C	21 71t 17 17 56 9 23 <u>5</u> 85t 1 99t 1
Nov. 27 KA Dec. 4 Dec. 4 Dec. 14 Dec. 11 at 1 Dec. 18 CII Dec. 18	MANSAS CITY	Nov. 27   KANSAS CITY   34-20   W   42-934   Leq. 4   DeVER   Leq. 4   Leq. 46,875   Leq. 41   al Cleveland   19-15   W   30,886   Leq. 4   Leq. 46,875	71t 17 17 56 9 23 <u>5</u> 85t 1 99t 1
Dec. 4 Dec. 14 Dec. 11 Dec. 11 Dec. 18 Overtime  Total First Down Rushing Passing Penalty 3rd Down: N 3rd Down: N 3rd Down: N 4th Down: N	DENVER al Cleveland 19-15 W 30,886 CINCINNATI 21-16 W 46,212 Foster 15 208 13.9 Hardeman 11 47 8.6 Foster 15 208 13.9 Hardeman 11 47 4.3 Barber 9 9 44 10.4 4.3 Colores 181 2107 11.4 4.5 Colores 181 2107 11.4 11.4 5.5 Col	Dec. 1   act Cleveland   19-15   W   30,898   19-16   W   46,212   Cleveland   19-15   W   30,898   19-16   W   46,212   Cleveland   19-15   W   30,898   19-16   W   46,212   Cleveland   19-15   W   30,898   Triveland   19-16   W   46,212   Cleveland   19-15   W   30,898   Triveland   19-16   W   46,212   Cleveland   19-16   W   47,223   Cleveland   19-16   W	17 17 56 9 23 5 55t 1 19t 1
Dec. 11 at 0 Dec. 18 CII Dec. 18 CII Dec. 18 CII Total First Down Rushing Passing Penalty 3rd Down: N 3rd Down: N 3rd Down: N 3rd Down: N 4th Down: N 4th Down P Possession Avg Total Net Yards Avg. Per Ga Total Plays Avg. Per Ga Total Rushe Net Yards Rush Avg. Per Ga Gross Yards Att./Comp. Completion Had Intercee Punts/Average Net Punting Avg Penalties/Yards Fumbles/Ball L Touchdowns Rushing Passing Returns BY PERIODS Oilers Opponents  SCORING T Fritsch Burrough B. Johnson Coleman Dempsey Hardeman Wilson Pastorini Alexander Barber Bingham Carpenter Hadl Moore Stemrick Young Buttler Kennard Oilers Opponents 2 RUSHING Coleman Coleman Carpenter Hadl Moore Stemrick Young Buttler Kennard Oilers Opponents 2 RUSHING Coleman Coleman Coleman Carpenter Kennard Oilers Opponents 2	at Cloveland   19-15   W   30,898   Clinc   TITANS   W   46,212   Foster   15   208   3.9   4.04   4	Dec. 11   al Cleveland   19-15   W   30,888   Clies   17   147   8.6   17   147   8.6   17   147   8.6   17   147   8.6   17   147   8.6   17   147   8.6   17   147   8.6   17   147   8.6   17   147   8.6   17   147   8.6   17   147   8.6   17   147   8.6   17   147   8.6   17   147   8.6   17   147   8.6   17   14	17 56 9 23 <u>5</u> 85t 1 99t 1
Total First Downer Rushing Passing Penalty 3rd Down: Nard Downer Penalties/Yards Rushing Passing Returns Rushing Passing Returns Rushing Passing Returns Bay Period Downer D	CINCINNATI	Dec. 18	56 9 23 <u>5</u> 85t 1 99t 1
Total First Down Rushing Passing Penalty 3rd Down: N 4th Down: N 4th Down P 4th Down: N 4th Down P 4th Down: N 4th Down P 10 Avg. Per Ga Total Plays Avg. Per Ga Total Plays Avg. Per Ga Total Rushe Net Yards Rush Avg. Per Ga Total Rushe Net Yards Per Ga Sacked/Yard Gross Yards Att./Comp. Completion Had Interce Punts/Average Net Punting Ay Penalties/Yards Fumbles/Ball Le Touchdowns Rushing Passing Returns BY PERIODS Dilers Opponents  SCORING T Fritsch Burrough B. Johnson Coleman Doempsey Hardeman Wilson Pastorini Alexander Barber Bingham Carpenter Hadl Woore Stemrick Young Butter Coleman Carpenter Carpenter Carpenter Vilson  RUSHING Coleman Coleman Carpenter Carpenter Vilson	TITANS	Dec. 18	9 23 5 85t 1 9t 1
Total First Down Rushing Passing Penalty 3rd Down: N 4th Down: N 4th Down P 4th Down: N 4th Down P 4th Down: N 4th Down P 10 Avg. Per Ga Total Plays Avg. Per Ga Total Plays Avg. Per Ga Total Rushe Net Yards Rush Avg. Per Ga Total Rushe Net Yards Per Ga Sacked/Yard Gross Yards Att./Comp. Completion Had Interce Punts/Average Net Punting Ay Penalties/Yards Fumbles/Ball Le Touchdowns Rushing Passing Returns BY PERIODS Dilers Opponents  SCORING T Fritsch Burrough B. Johnson Coleman Doempsey Hardeman Wilson Pastorini Alexander Barber Bingham Carpenter Hadl Woore Stemrick Young Butter Coleman Carpenter Carpenter Carpenter Vilson  RUSHING Coleman Coleman Carpenter Carpenter Vilson	Hardeman	TITANS	9 23 5 85t 1 9t 1
Rushing Passing Penalty 3rd Down: N 3rd Down: N 3rd Down: N 4th Down: N 4th Down: N 4th Down P Possession Avg Total Net Yards Avg. Per Ga Total Plays Avg. Per Ga Total Rushe Net Yards Rush Avg. Per Ga Sacked/Yard Gross Yards Att./Comp. Completion Had Interce, Punts/Average Net Punting Avg Penalties/Yards Funting Avg Penalties/Yards Funt	TITANS	TITANS	23 5 85t 1 9t 1
Rushing Passing Penalty 3rd Down: N 3rd Down: N 3rd Down: N 4th Do	Downs	THANS	5 35t 1 9t 1
Rushing Passing Passing Penalty 3rd Down: M 3rd Down: M 3rd Down P 4th Down: M 4th Down: M 4th Down: M 4th Down: M 5th Down: M 4th Down: M 4th Down: M 5th D	Downs	Total First Downs	35t 1 19t 1 Lg Ti
Rushing Passing Penalty 3rd Down: N 3rd Down: N 3rd Down: N 4th Do	112	Rushing	l9t 1 Lg Ti
Passing Penalty 3rd Down: N 3rd Down: N 4rd Pass Avg. Per Ga 5acked/Yard Gross Yards Att./Comp. Completion Had Interce Putal Interce P	1	Passing	Lg Ti
Passing Penalty 3rd Down: N 3rd Down: N 4rd Pass Avg. Per Ga 5acked/Yard Gross Yards Att./Comp. Completion Had Interce Putal Interce P	1	Peasing	Lg Ti
Penalty 3rd Down: M 3rd Down: M 3rd Down P 4th Down P 4th Down P 4th Down P Possession P R R R R R R R R R R R R R R R R R R R	wir Made/Att	Penally	
3rd Down: M 3rd Down: M 3rd Down P 4th Down: M 4th Comp. Correct Good Seacked/Yard Gross Yards Att./Comp. Completion Had Interce Punts/Average Net Punting Avy Penalties/Yards Fumbles/Ball Li Fouchdowns Rushing Passing Returns  SY PERIODS Dilers Dil	Min Made/Att	Second   Columbia	
3rd Down P 4th Down: N Ard Per Ga Total Plays Avg. Per Ga Total Plays Avg. Per Ga Total Rushe Net Yards Rush Avg. Per Ga Sacked/Yard Gross Yards Att./Comp. Completion Had Interce Punts/Average Net Punting Ave Penalties/Yards Completion Had Interce Punts/Average Net Punting Ave Penalties/Yards Completion Had Interce Pounts/Average Net Punting Ave Penalties/Yards Completion Had Interce Pounts/Average Net Punting Ave Penalties/Yards Counting Aushing Passing Returns SY PERIODS Dillers Dillers Dillers Dillers Sacorini Alexander Hadi Moore Stemrick Forum Carpenter Hadi Moore Stemrick Forum Carpenter Hadi Dillers Japonents  RUSHING Coleman Carpenter Agrapenter Kilson	MP Pct.   33.5   35.6   Alexander   3   111   37.0   Moore   3   58   18.0   Alexander   3   111   37.0   Moore   3   58   58   18.0   Alexander   3   111   37.0   Moore   3   58   58   18.0   Alexander   3   111   37.0   Moore   3   58   58   18.0   Alexander   3   111   37.0   Moore   3   58   58   18.0   Alexander   3   111   37.0   Moore   3   58   58   18.0   Alexander   3   111   37.0   Moore   3   58   58   18.0   Alexander   3   111   37.0   Moore   3   58   58   18.0   Alexander   3   111   37.0   Moore   3   58   58   18.0   Alexander   3   58   58   18.0   Alexander   3   58   58   58   58   58   58   58	33.5   35.6   Alexander   3   111   37.0   95   Moore   7.0   3.56   Alexander   3   111   37.0   95   Moore   3.56   Alexander   3   3   4   4   4   4   4   4   4   4	3()
4th Down: Nath Down: Nath Down: Nath Down Per Ossession Avg. Per Garotal Net Yards Avg. Per Garotal Plays Avg. Per Garotal Rushe Avg. Per Garotal Rushe Net Yards Passa Avg. Per Gasacked/Yard Gross Yards Att./Comp. Completion Had Intercellunts/Average Net Punting Avg. Per Garotal Rushe Net Punting Avg. Per Garotal Rushe Net Punting Avg. Per Garotal Rushing Passing Returns Passing Returns Per Venalties/Yards Passing Returns Per Venalties/Yards	win Made/Akt	4th Down Made/Alt 4th Down Pct.	
4th Down Prossession Avg. Per Section 14 Per Section 14 Per Section 15 Per Section 15 Per Section 16 Per Sectio	March   Marc	Ath Down Pct.	95t
4th Down Prossession Avg. Per Section 14 Per Section 14 Per Section 15 Per Section 15 Per Section 16 Per Sectio	March   Marc	Ath Down Pct.	34
Possession Avg. Fotal Net Yards Avg. Per Ga Total Plays Avg. Per Plays Avg. Per Plays Avg. Per Plays Avg. Per Ga Total Rushe Net Yards Rush Net Yards Pass Avg. Per Ga Sacked/Yard Gross Yards Att./Comp. Completion Had Interce Punts/Average Net Punting Avg Penalties/Yards Fumbles/Ball Lifo Touchdowns Rushing Passing Returns SY PERIODS Dillers Dipponents SCORING T Fritisch Burrough 3. Johnson Coleman Dempsey Hardeman Wilson Pastorini Alexander Barber Bingham Carpenter Hadl Moore Stemnick Found Carpenter Hadl Moore Stemnick Found Carpenter Cennard Dilers Dipponents 2 RUSHING Coleman Carpenter Agreeman Carpenter Agreeman Carpenter Cennard Dilers Dipponents 2 RUSHING Coleman Carpenter Agreeman Carpenter Agreeman Carpenter Cennard Dilers Dipponents 2 RUSHING Coleman Carpenter Milson	n Avg.	Variety   Vari	
Total Net Yards Avg. Per Ga Avg. Per Ga Total Plays Avg. Per Pla Net Yards Rush Avg. Per Ga Total Rushe Net Yards Pass Avg. Per Ga Sacked/Yard Gross Yards Att./Comp. Completion Had Interce Punts/Average Net Punting Avg Penalties/Yards Fumbles/Ball Le Touchdowns Rushing Passing Returns BY PERIODS Dillers Dopponents  GCORING T Fritsch Burrough B. Johnson Coleman Dempsey Hardeman Wilson Pastorini Alexander Barber Bingham Carpenter Hadl Woore Stemrick Young Buttler Gennard Dillers Opponents 2 RUSHING Coleman Carpenter Add Dillers Coleman Carpenter Cennard Dillers Coleman Carpenter Milson	ards ards   3864   3957   Singlam   2 36 18.0   Currier   2 0 0.0   Culp   1 25 25.0   Cu	Total Net Yards	
Avg. Per Ga Total Plays Avg. Per Ga Total Plays Avg. Per Ga Total Rushe Avg. Per Ga Total Rushe Net Yards Pass Avg. Per Ga Sacked/Yard Gross Yards Att./Comp. Completion Had Interce Punts/Average Net Punting Ay Penalties/Yards Fumbles/Ball Le Touchdowns Rushing Passing Returns BY PERIODS Dilers Opponents  SCORING T Fritsch Baurrough B. Johnson Coleman Doempsey Hardeman Wilson Pastorini Alexander Barber Bingham Carpenter Hadl Woore Stemrick Young Butter Stemrick Young Butter Carpenter Carpenter Carpenter Vilison	ar Game ays 879 933 Curier 2 0 0 0.0 ard Play 4.4 4.2 Stringer 1 20 20.0 Stringer 1 20.0 Stringer 1 20 20 30 30 30 30 30 30 30 30 30 30 30 30 30	Avg. Per Game Total Plays 879 933 Currier 2 0 0.0 0 0 0 0 0 0 0 0 0 0 0 0 0 0 0 0	
Total Plays Avg. Per Pla Net Yards Rush Avg. Per Ga Total Rushe Net Yards Pass Avg. Per Ga Sacked/Yard Gross Yards Att./Comp. Completion Had Interce Punts/Average Net Punting Avg Penalties/Yards Fumbles/Ball L Fouchdowns Rushing Passing Returns  SY PERIODS Dillers Dipponents  SCORING Tritisch Burrough 3. Johnson Coleman Dempsey Hardeman Wilson Pastorini Alexander Barber Binigham Carpenter Hadl Moore Stemrick Found Carpenter Cennard Dillers Dipponents 2  RUSHING Coleman Carpenter Agrand Carpenter Agrand Carpenter Cennard Dillers 2  RUSHING Coleman Carpenter Agrand Carpenter Agrand Carpenter Cennard Dillers 2  RUSHING Coleman Carpenter Vilson	ays   879   933   Culp   1   25   25.0   20   20   20   20   20   20   20	Total Plays	
Avg. Per Plate Yards Rushing Avg. Per Gar Total Rushe Net Yards Pass Avg. Per Gar Sacked/Yard Gross Yards Att./Comp. Completion Had Interce; Punts/Average Net Punting Avg. Per Gar Sacked/Yard Gross Yards Att./Comp. Completion Had Interce; Punts/Average Net Punting Avg. Penalties/Yards Funbles/Ball Lifouchdowns Rushing Passing Returns Say PERIODS Dilers Sarber Singham Dempsey Hardeman Wilson Pastorini Nexander Sarber Sa	Second	Avg. Per Game	0
Avg. Per Pla  Ver Yards Rush Avg. Per Ga Total Rushe Net Yards Pass Avg. Per Ga Sacked/Yard Gross Yards Att./Comp. Completion Had Interce Punts/Average Net Punting Avy Penalties/Yards Funbles/Ball Lef Fouchdowns Rushing Passing Returns  SY PERIODS  Dilers Dilers Coleman Dempsey Hardeman Wilson Alexander Barber Bingham Carpenter Hadl Woore Stemnick Found Carpenter Cennard  Dilers Dipponents  2  RUSHING  Coleman Carpenter Cennard  Carpenter Cennard  Carpenter Cennard  Carpenter Carpe	Second	Avg. Per Game	25
Net Yards Rush Avg. Per Ga Total Rushe Avg. Per Ga Total Rushe Net Yards Pass Avg. Per Ga Sacked/Yard Gross Yards Att./Comp. Completion Had Interce Punts/Average Net Punting Avg. Penalties/Yards Funbles/Ball Li Touchdowns Rushing Passing Returns BY PERIODS Dilers Dipponents CORING Touchdowns CORING Touchdowns Signature Signa	Rushing or Game	Seleminck	
Avg. Per Gar Total Rushe Net Yards Pass Avg. Per Ga Sacked/Yard Sass Avg. Per Ga Sacked/Yard Gross Yards Att./Comp. Completion Had Interce Punts/Average Net Punting Avgenalties/Yards Fumbles/Ball Life Limites/Ball Life Life Life Life Life Life Life Life	A	Avg. Per Game Total Rushes 509 Socked Yards Passing Avg. Per Game Sacked/Yards Lost Gross Yards Ards. Corp. 133.9 153.0 Ards. Per Game Sacked/Yards Lost Gross Yards Ards. Corp. 1347181 1379/192 Completion Pct. 152.2 50.7 1431 Att./Comp. 1347181 379/192 Completion Pct. 143184 77/40.8 Art Punting Avg. Penaltites/Yards I 106/837 Passing 15 Rushing 15 Rushing 15 Rushing 15 Rushing 15 Rushing 16 Rushing 17 Returns 17 18 Returns 18 Returns 19 18 Returns 10 19 10 10 10 10 10 10 10 10 10 10 10 10 10	
Total Rushe Net Yards Pass Avg. Per Ga Sacked/Yard Pass Avg. Per Ga Sacked/Yard Gross Yards Att./Comp. Completion Had Interce Punts/Average Net Punting Avg Penalties/Yards Fumbles/Ball Life Touchdowns Rushing Passing Passi	Jushes   509   522   20   20   20   20   20   20   2	Total Rushes (	
Net Yards Pass Avg. Per Gas Avg. Per Gas Sacked/Yard Gross Yards Att./Comp. Completion Had Interce; Punts/Average Net Punting Avg. Penalties/Yards Fumbles/Ball Le Touchdowns Rushing Passing Returns BY PERIODS Dillers Opponents SCORING T Fritsch Burrough 3. Johnson Coleman Dempsey Hardeman Wilson Pastorini Alexander Barber Bingham Carpenter Hadl Woore Stemrick Young Buttler Kennard Dillers Opponents 2 RUSHING Coleman Carpenter Cennard Coleman Carpenter Carpenter Wilson	Parsing and Gardame 133.9 153.0 arr Game 23/232 32/289 fards 2107 2431 arr Gamp. 34/1181 379/192 bition Pct. 52.2 50.7 are geg 79/38.4 77/40.8 ards 106/837 97/791 all Lost 30/17 39/28 all Lost 30/17	Net Yards Passing	
Avg. Per Ga Sacked/Yarr Gross Yards Att./Comp. Completion Had Interce; Punts/Average Net Punting Avg. Penalties/Yards Fumbles/Ball La Touchdowns Rushing Passing Returns BY PERIODS Dilers Diponents  SCORING T Fritsch Burrough Burrough Burrough Burrough Burrough Burrough Burrough Coleman Dempsey Hardeman Dilers Diponents	Part	Avg. Per Game Sacked/Yards Lost Sacked/Yards Lost Sacked/Yards Lost Gross Yards Sacked/Yards Lost Gross Yards Sacked/Yards Lost Sacked/Yards Lost Sacked/Yards Lost Sacked/Yards Sacked/Yar	
Sacked/Yard Gross Yards Att./Comp. Completion Had Intercep Punts/Average Net Punting Avy Penalties/Yards Fumbles/Ball Lifouchdowns Rushing Passing Returns BY PERIODS Dilers Dipponents  SCORING T Fritsch Burrough 3. Johnson Dempsey Hardeman Wilson Pastorini Alexander Barber Bingham Carpenter Hadl Woore Stemrick Young Buttler Kennard Dilers Opponents 2  RUSHING Coleman Carpenter Wilson	Wards Lost   23/232   32/289   2431   379/392   2431   379/392   2431   379/392   2431   256   269   279/38.4   371/40.8   379/39.4   371/40.8   371/40.8   379/39.4   371/40.8   371/40.	Sacked/Yards Lost   Composition   Composit	)5t
Gross Yards Att./Comp. Completion Had Interce; Punts/Average Net Punting Av; Penalties/Yards Fumbles/Ball La Touchdowns Rushing Passing Returns BY PERIODS Dillers Opponents SCORING T Fritsch Burrough 3. Johnson Coleman Dempsey Hardeman Wilson Pastorini Alexander Barber Bingham Carpenter Hadl Woore Stemrick Young Buttler Kennard Dillers Opponents 2 RUSHING Coleman Carpenter Kennard Colleman Carpenter Cennard Colleman Carpenter Cennard Colleman Carpenter Cennard Colleman Carpenter Cennard Colleman Carpenter Milson		Sacked/Yards Lost   Composition   Composit	57
Gross Yards Att./Comp. Completion Had Interce; Punts/Average Net Punting Av; Penalties/Yards Fumbles/Ball La Touchdowns Rushing Passing Returns BY PERIODS Dillers Opponents SCORING T Fritsch Burrough 3. Johnson Coleman Dempsey Hardeman Wilson Pastorini Alexander Barber Bingham Carpenter Hadl Woore Stemrick Young Buttler Kennard Dillers Opponents 2 RUSHING Coleman Carpenter Kennard Colleman Carpenter Cennard Colleman Carpenter Cennard Colleman Carpenter Cennard Colleman Carpenter Cennard Colleman Carpenter Milson	Yeards	Att./Comp.   347/181   379/192   79/38.4   77/30.3   39.4   31.8   9   12	
Att./Comp. Completion Had Interce, Punts/Average Net Punting Ay. Penalties/Yards Fumbles/Ball Li Touchdowns Rushing Passing Returns  BY PERIODS  Dilers Opponents  SCORING Tritsch Burrough B. Johnson Coleman Dempsey Hardeman Wilson Pastorini Alexander Barber Bingham Carpenter Hadl Woore Stemrick Young Butter Kennard Dilers Opponents 2  RUSHING Coleman Carpenter Wilson	Parallel	Att/Comp. Completion Pct. 52.2 50.7 Completion Pct. 52.2 50.7 Completion Pct. 52.2 50.7 Completion Pct. 430.8 4 31.8 9 12 Components 77 3143 40.8 32.3 6 22 Components 77 3143 40.8 32.3 Compon	Lg E
Completion Had Interce Punts/Average Net Punting Average Net Punti	String Pct	Completion Pet.	
Had Interce;  Punts/Average  Punts/Average  Ret Punting Av;  Penalties/Yards  Funbles/Ball Lef  Fouchdowns  Rushing  Passing  Returns  BY PERIODS  Dilers  Coleman  Dempsey  Hardeman  Alexander  Barber  Bingham  Carpenter  Hadl  Woore  Stemnick  Found  Carpenter  Coleman  Carpenter  Carpenter  Coleman  Carpenter  Carpenter  Coleman  Carpenter  Coleman  Carpenter  Carpenter  Coleman  Col	Properties   Pro	Pute	55 2
Punts/Average Net Punting Au Penalties/Yards Fumbles/Ball Le Fouchdowns Rushing Passing Returns  BY PERIODS  Dilers Opponents  SCORING T  Fritsch Burrough B. Johnson Coleman Dempsey Hardeman Wilson Pastorini Alexander Barber Bingham Carpenter Hadl Woore Stemrick Young Butter Kennard  Dilers  Opponents  2  RUSHING Coleman Carpenter Wilson	geverage	Punts Average	55
Punts/Average Net Punting Au Penalties/Yards Fumbles/Ball Le Fouchdowns Rushing Passing Returns  BY PERIODS  Dilers Opponents  SCORING T  Fritsch Burrough B. Johnson Coleman Dempsey Hardeman Wilson Pastorini Alexander Barber Bingham Carpenter Hadl Woore Stemrick Young Butter Kennard  Dilers  Opponents  2  RUSHING Coleman Carpenter Wilson	geverage	Punts Average	60
Net Punting Aver Penalties/Yards Fumbles/Ball Lt Touchdowns Rushing Passing Returns Personal Lt Touchdowns Rushing Passing Returns Personal Lt Touchdowns Rushing Passing Returns Personal Lt Touchdowns Rushing Passing Personal Lt Touchdowns Personal Lt Touchdowns Penalties Pen	Part	Not Punting Avg.   79/31.8   77/32.3   Penalties/Yards   106/837   97/791   37/791   39/28   1.0   0	
Penalties/Yards Fumbles/Ball Lt Fouchdowns Rushing Passing Returns BY PERIODS Dilers Dilers Dipponents SCORING T Fritsch Burrough 3. Johnson Dempsey Hardeman Wilson Pastorini Alexander Barber Bingham Carpenter Hadl Woore Stemrick Young Buttler Kennard Dillers Dipponents 2 RUSHING Carpenter Wilson	Second	Penalties/Vards	Lg Ti
Fumbles/Ball Lot Touchdowns Rushing Passing Returns  BY PERIODS Oilers Opponents  SCORING T Fritsch Burrough B. Johnson Coleman Dempsey Hardeman Wilson Pastorini Alexander Barber Bingham Carpenter Hadl Moore Stemrick Young Butler Stemrick Young Butler Rennand Oilers Opponents 2  RUSHING Carpenter Wilson	Stemrick   1 0 0 0 0.0	Stemrick   1	
Touchdowns Rushing Passing Returns  BY PERIODS  Oilers Opponents  SCORING T  Fritsch Burrough B. Johnson Coleman Dempsey Hardeman Wilson Pastorini Alexander Barber Bingham Carpenter Hadl Moore Stemrick Young Butler Kennard Oilers 3 Opponents 2  RUSHING Coleman Carpenter Wilson	S	Columbia	
Rushing Passing Returns  BY PERIODS  Oilers Opponents  SCORING T  Fritsch Burrough B. Johnson Coleman Dempsey Hardeman Wilson Pastorini Alexander Barber Bingham Carpenter Hadl Moore Stemrick Young Butler Kennard Oilers 3 Opponents 2  RUSHING Coleman Carpenter Wilson	15	Rushing Passing Returns	
Passing Returns  BY PERIODS  Oilers Opponents  SCORING T  Fritsch Burrough B. Johnson Coleman Dempsey Hardeman Wilson Pastorini Alexander Barber Bingham Carpenter Hadl Moore Stemrick Young Burlough Kennard  Oilers Opponents  2  RUSHING Coleman Carpenter Wilson	14	Passing Returns	7t
Passing Returns  BY PERIODS  Oilers Opponents  SCORING T  Fritsch Burrough B. Johnson Coleman Dempsey Hardeman Wilson Pastorini Alexander Barber Bingham Carpenter Hadl Moore Stemrick Young Buttler Kennard  Oilers Opponents  2  RUSHING Coleman Carpenter Wilson	14	Passing Returns	31
Returns  BY PERIODS  Oilers Opponents  SCORING T  Fritsch Burrough B. Johnson Coleman Dempsey Hardeman Wilson Pastorini Alexander Barber Bingham Carpenter Hadl Moore Stemrick Young Butter Kennard Oilers 3 Opponents 2  RUSHING Coleman Carpenter Wilson	No	Returns   File	
BY PERIODS Oilers Opponents  SCORING T Fritsch Burrough B. Johnson Coleman Dempsey Hardeman Wilson Pastorini Alexander Barber Bingham Carpenter Hadl Moore Stemrick Young Butler Kennard Oilers 3 Opponents 2  RUSHING Coleman Carpenter Wilson	DS	By Periods   1	т.
Oilers Opponents  SCORING T Fritsch Burrough B. Johnson Coleman Dempsey Hardeman Wilson Pastorini Alexander Barber Bingham Carpenter Hadl Moore Stemrick Young Butler Kennard Oilers 3 Opponents 2  RUSHING Coleman Carpenter Wilson	Anderson	Anderson   B   1   2   3   4   OT   PTS   Voight   B   156   19.5   34   38   38   34   37   38   38   38   38   38   38   38	
Oilers Opponents  SCORING T Fritsch Burrough B. Johnson Coleman Dempsey Hardeman Wilson Pastorini Alexander Barber Bingham Carpenter Hadl Moore Stemrick Young Butler Kennard Oilers 3 Opponents 2  RUSHING Coleman Carpenter Wilson	No	Oilers   37	
Opponents  SCORING T  Fritsch Burrough 3. Johnson Coleman Dempsey Hardeman Wilson Pastorini Alexander Barber Bingham Carpenter Hadl Woore Stemrick Young Butter Kennard Dillers 3 Opponents  2  RUSHING Coleman Carpenter Wilson	TD RU PA RT PAT FG S TP   Stringer 1 15 15.0   Stringer 1 15 15.0   Stringer 1 15 15.0   Stringer 1 1 1 1 1 1 1 1 1 1 1 1 1 1 1 1 1 1 1	Secoring   TD   RU   PA   RT   PAT   FG   S   TP   Stringer   1   15   15.0   15   Thompson   1   9   9.0   9.0   9   9.0   9.0   9   9.0   9.0   9.0   9.0   9.0   9.0   9.0   9.0   9.	
SCORING T Fritsch Burrough B. Johnson Coleman Dempsey Hardeman Wilson Pastorini Alexander Barber Bingham Carpenter Hadl Moore Stemrick Young Butler Kennard Oilers 3 Opponents 2 RUSHING Carpenter Wilson	TD RU PA RT PAT FG S TP   Stringer	SCORING TD RU PA RT PAT FG S TP Fritsch 0 0 0 0 19/20 12/16 0 55 Burrough 8 0 8 0 0 42 B. Johnson 7 1 3 3 3 0 442 Opponents 0 5 1 0 0 8/11 4/6 0 20 Hardeman 6 5 1 0 0 8/11 4/6 0 20 Hardeman 3 2 1 1 0 0 18 Pastorini 2 2 0 0 0 0/1 0/0 0 12 Alexander 1 0 0 1 1 0 0 6 Barber 1 0 1 0 0 1 0 6 Carpenter 1 1 0 0 0 1 0 6 Carpenter 1 1 0 0 0 1 0 6 Stemrick 1 0 0 0 1 0 0 0 0 0 0 0 0 0 0 0 0 0 0	34
SCORING T Fritsch Burrough B. Johnson Coleman Dempsey Hardeman Wilson Pastorini Alexander Barber Bingham Carpenter Hadl Moore Stemrick Young Butler Kennard Oilers 3 Opponents 2 RUSHING Carpenter Wilson	TD RU PA RT PAT FG S TP   Stringer	SCORING TD RU PA RT PAT FG S TP Fritsch 0 0 0 0 19/20 12/16 0 55 Burrough 8 0 8 0 0 42 B. Johnson 7 1 3 3 3 0 442 Opponents 0 5 1 0 0 8/11 4/6 0 20 Hardeman 6 5 1 0 0 8/11 4/6 0 20 Hardeman 3 2 1 1 0 0 18 Pastorini 2 2 0 0 0 0/1 0/0 0 12 Alexander 1 0 0 1 1 0 0 6 Barber 1 0 1 0 0 1 0 6 Carpenter 1 1 0 0 0 1 0 6 Carpenter 1 1 0 0 0 1 0 6 Stemrick 1 0 0 0 1 0 0 0 0 0 0 0 0 0 0 0 0 0 0	18
Fritsch Burrough Burrough B. Johnson Coleman Dempsey Hardeman Wilson Pastorini Alexander Barber Bingham Carpenter Hadl Moore Stemrick Young Butler Kennard Oilers 3 Opponents 2 RUSHING Coleman Carpenter Wilson	Stringer	SCORING         TD         RU         PA         RT         PAT         FG         S         TP           Fritsch         0         0         0         19/20         12/16         0         55           Burrough         8         0         8         0         48         0         46         1056         23.0         76           Burrough         8         0         8         0         46         1056         23.0         76           Coleman         6         5         1         0         0         36         1331         21.1         43           Dempsey         0         0         0         8/11         4/6         0         20           Hardeman         3         2         1         0         0         18         11/1         5/6         5/6         1/2           Wilson         3         3         0         0         0         18         11/1         5/16         5/6         1/2         0/1         0/1         0/0         0         12         0         0         0         0         0         0         0         0         0         0         0         <	31
Fritsch Burrough Burrough B. Johnson Coleman Dempsey Hardeman Wilson Pastorini Alexander Barber Bingham Carpenter Hadl Moore Stemrick Young Butler Kennard Oilers 3 Opponents 2 RUSHING Coleman Carpenter Wilson	Thompson	Fritsch 0 0 0 19/20 12/16 0 55 Burrough 8 0 8 0 0 0 48 0 48 Coleman 6 5 1 0 0 48 Dempsey 0 0 0 0 0 8/11 4/6 0 20 Hardeman 3 2 1 0 0 18 Pastorini 2 2 0 0 0 0/1 0/0 0 12 Alexander 1 0 0 1 0 0 1 0 0 6 Barrough 1 0 0 0 1 0 0 6 Barrough 2 0 0 0 0 0 8/11 4/6 0 20 Fitsch 1/1 5/6 5/6 1/2 Dempsey 0/0 3/3 1/2 0/1 Pastorini 2 2 0 0 0 0/1 0/0 0 12 Alexander 1 0 0 1 0 0 6 Barrough 3 0 0 0 0 0 18 Barber 1 0 0 1 0 0 6 Barrough 4 0 0 0 0 0 0 0 0 0 0 0 0 0 0 0 0 0 0	
Burrough B. Johnson Coleman Dempsey Hardeman Wilson Pastorini Alexander Barber Bingham Carpenter Hadl Moore Stemrick Young Butler Kennard Oilers 3 Opponents 2 RUSHING Coleman Carpenter Wilson	Second Science   Color   Col	Burrough 8 0 8 0 8 0 0 48 0 48 0 Oilers 46 1056 23.0 76t Opponents 65 1 33 1 21.1 43 Opponents 65 1 331 21.1 43 Opponents 65 1 321 Opponents 65 1 12 Opponents 65 1 1	
B. Johnson Coleman Coleman Dempsey Hardeman Wilson Pastorini Alexander Barber Bingham Carpenter Hadl Woore Stemrick Young Butler Kennard Dilers Jopponents Carpenter 2 RUSHING Coleman Carpenter Wilson	7 1 3 3 3 0 0 42 0 36 0 0 0 8/11 4/6 0 20 36 36 3 3 3 3 0 0 0 0 18 Fritsch 1/1 5/6 5/6 5/6 3 3 3 0 0 0 0 18 Elter 0/0 0/1 5/6 5/6 5/6 5/6 5/6 5/6 5/6 5/6 5/6 5/6	3. Johnson	
Coleman Dempsey Hardeman Wilson Pastorini Alexander Barber Bingham Carpenter Hadl Moore Stemrick Young Butler Kennard Oilers 3 Opponents 2 RUSHING Coleman Carpenter Wilson	6 5 1 0 0 8/11 4/6 0 20 36 0 0 0 0 8/11 4/6 0 20 37 2 1 0 0 0 18 37 2 1 0 0 0 18 38 2 1 0 0 0 18 39 2 1 0 0 0 18 40 0 0 18 50 0 0 0 0/1 0/0 0 12 50 0 0 0 1 0/1 0/0 0 12 50 0 0 0 1 0 0 0 0 0 0 50 0 0 0 0 0 0 0 0 0 50 0 0 0	Coleman 6 5 1 0 0 8/11 4/6 0 20 Dempsey 0 0 0 0 0 8/11 4/6 0 20 Hardeman 3 2 1 0 0 18 Wilson 3 3 0 0 0 18 Dempsey 0/0 3/3 1/2 0/1 Pastorini 2 2 2 0 0 0 0/1 0/0 0 12 Alexander 1 0 0 1 0 6 Bingham 1 0 0 1 0 6 Bingham 1 0 0 1 0 6 Bingham 1 0 0 0 1 0 6 Carpenter 1 1 0 0 0 0 0 6 Bingham 1 0 0 0 1 0 0 6 Carpenter 1 1 0 0 0 0 0 0 0 0 0 0 0 0 0 0 0 0 0	'6t
Coleman Dempsey Hardeman Wilson Pastorini Alexander Barber Bingham Carpenter Hadl Moore Stemrick Young Butler Kennard Oilers 3 Opponents 2 RUSHING Coleman Carpenter Wilson	6 5 1 0 0 8/11 4/6 0 20 36 0 0 0 0 8/11 4/6 0 20 37 2 1 0 0 0 18 37 2 1 0 0 0 18 38 2 1 0 0 0 18 39 2 1 0 0 0 18 40 0 0 18 50 0 0 0 0/1 0/0 0 12 50 0 0 0 1 0/1 0/0 0 12 50 0 0 0 1 0 0 0 0 0 0 50 0 0 0 0 0 0 0 0 0 50 0 0 0	Coleman 6 5 1 0 0 8/11 4/6 0 20 Dempsey 0 0 0 0 0 8/11 4/6 0 20 Hardeman 3 2 1 0 0 18 Wilson 3 3 0 0 0 18 Dempsey 0/0 3/3 1/2 0/1 Pastorini 2 2 2 0 0 0 0/1 0/0 0 12 Alexander 1 0 0 1 0 6 Bingham 1 0 0 1 0 6 Bingham 1 0 0 1 0 6 Bingham 1 0 0 0 1 0 6 Carpenter 1 1 0 0 0 0 0 6 Bingham 1 0 0 0 1 0 0 6 Carpenter 1 1 0 0 0 0 0 0 0 0 0 0 0 0 0 0 0 0 0	43
Dempsey Hardeman Wilson Pastorini Alexander Barber Bingham Carpenter Hadl Moore Stemrick Young Butler Kennard Oilers 3 Opponents 2  RUSHING Coleman Carpenter Wilson	FIELD GOALS	Dempsey 0 0 0 0 8/11 4/6 0 20 FIELD GOALS 1-19 20-29 30-39 40-49 Firstech 1/1 5/6 5/6 1/2 Pastorini 2 2 0 0 0 0/1 0/0 0 12 Dather 1 0 0 1 1 0 0 6 Dather 1 1 0 0 0 1 0 0 6 Dather 1 1 0 0 0 1 0 0 6 Dather 1 1 0 0 0 1 0 0 6 Dather 1 1 0 0 0 1 0 0 6 Dather 1 1 0 0 0 1 0 0 0 0 0 0 0 0 0 0 0 0 0	
Hardeman Wilson Pastorini Alexander Barber Bingham Carpenter Hadl Moore Stemrick Young Burler Kennard Oilers 3 Opponents 2 RUSHING Carpenter Wilson	Second	Hardeman 3 2 1 0 0 0 18   Fritsch 1/1 5/6 5/6 1/2   Dempsey 0/0 3/3 1/2 0/1   Dempsey 0/0 0/2   Demp	49 50
Wilson Pastorini Alexander Barber Bingham Carpenter Hadl Moore Stemrick Young Butler Kennard Oilers 3 Opponents 2 RUSHING Carpenter Wilson	3 3 0 0 0 0 18   Dempsey 0/0 3/3 1/2   Butler 0/0 0/1 0/0 0/1 0/0   1 0 0 1 0 0 6   Oilers 1/1 8/10 6/8   1 0 0 1 0 0 6   Opponents 0/0 9/9 3/5   1 1 0 0 1 0 0 0 6   Oilers 1/1 8/10 6/8   1 1 0 0 1 0 0 6   Oilers 1/1 8/10 6/8   Opponents 0/0 9/9 3/5   Fritsch: () (42N, 32G) () (52N, 27G, 18G) (25G, 37N, 46G) (27N, 22G) (29G) (28G, 39G, 32G) () 1 0 0 1 0 0 6   Oilers 1/1 8/10 (37N, 46G) (27N, 22G) (29G) (28G, 39G, 32G) () 0 0 0 0 0 0 2/3 0/3 0 2   Oilers 1/1 8/10 (0/1 0/1 0/1 0/1 0/1 0/1 0/1 0/1 0/1 0/1	Wilson 3 3 0 0 0 18 Pastorini 2 2 0 0 0 0/1 0/0 0 12 Butler 0/0 0/1 0/0 0/2 Alexander 1 0 0 1 0 0 6 Barber 1 0 1 0 0 0 1 0 6 Bingham 1 0 0 1 0 0 6 Carpenter 1 1 0 0 0 1 0 0 6 Carpenter 1 1 0 0 0 1 0 0 6 Carpenter 1 1 0 0 0 1 0 0 6 Carpenter 1 1 0 0 0 1 0 0 6 Carpenter 1 1 0 0 0 1 0 0 6 Carpenter 1 1 0 0 0 1 0 0 6 Carpenter 1 1 0 0 0 1 0 0 6 Carpenter 1 0 0 0 1 0 0 6 Carpenter 1 1 0 0 0 1 0 0 6 Carpenter 1 0 0 0 1 0 0 6 Carpenter 1 0 0 0 1 0 0 6 Carpenter 1 1 0 0 0 1 0 0 6 Carpenter 1 0 0 0 1 0 0 0 0 0 0 0 0 0 0 0 0 0 0	
Pastorini Alexander Barber Bingham Carpenter Hadl Moore Stemrick Young Butler Kennard Oilers 3 Opponents 2 RUSHING Coleman Carpenter Wilson	2	Pastorini 2 2 2 0 0 0 0/1 0/0 0 12 Alexander 1 0 0 1 0 0 6 Barber 1 0 0 1 0 0 6 Bingham 1 0 0 1 0 0 6 Carpenter 1 1 0 0 0 1 0 6 Carpenter 1 1 0 0 0 1 0 6 Stemrick 1 0 0 1 0 0 6 Stemrick 1 0 0 0 1 0 0 6 Stemrick 1 0 0 0 1 0 0 6 Stemrick 1 0 0 0 1 0 0 6 Stemrick 1 0 0 0 1 0 0 6 Stemrick 1 0 0 0 1 0 0 0 0 0 0 0 0 0 0 0 0 0 0	
Pastorini Alexander Barber Bingham Carpenter Hadl Moore Stemrick Young Butler Kennard Oilers 3 Opponents 2 RUSHING Coleman Carpenter Wilson	2	Pastorini 2 2 2 0 0 0 0/1 0/0 0 12 Alexander 1 0 0 1 0 0 6 Barber 1 0 0 1 0 0 6 Bingham 1 0 0 1 0 0 6 Carpenter 1 1 0 0 0 1 0 6 Carpenter 1 1 0 0 0 1 0 6 Stemrick 1 0 0 1 0 0 6 Stemrick 1 0 0 0 1 0 0 6 Stemrick 1 0 0 0 1 0 0 6 Stemrick 1 0 0 0 1 0 0 6 Stemrick 1 0 0 0 1 0 0 6 Stemrick 1 0 0 0 1 0 0 0 0 0 0 0 0 0 0 0 0 0 0	0/1 0/
Alexander Barber Bingham Carpenter Hadl Moore Stemrick Young Butler Kennard Oilers 3 Opponents 2  RUSHING Coleman Carpenter Wilson	1	Alexander 1 0 0 1 0 1 0 6 6 Barber 1 0 0 1 0 0 6 6 Bingham 1 0 0 0 1 0 0 6 6 Carpenter 1 1 0 0 0 0 0 0 6 6 Carpenter 1 1 1 0 0 0 0 0 6 6 6 Carpenter 1 1 1 0 0 0 0 0 6 6 6 Carpenter 1 1 1 0 0 0 0 0 6 6 6 Carpenter 1 1 1 0 0 0 0 0 6 6 6 Carpenter 1 1 1 0 0 0 0 0 6 6 6 Carpenter 1 1 0 0 0 1 0 0 6 6 Carpenter 1 0 0 0 1 0 0 6 Carpenter 1 0 0 0 1 0 0 6 Carpenter 1 0 0 0 1 0 0 6 Carpenter 1 0 0 0 1 0 0 6 Carpenter 1 0 0 0 0 0 0 0 0 0 0 0 0 0 0 0 0 0 0	
Barber Bingham Carpenter Hadl Woore Stemrick Young Butler Kennard Dillers 3 Opponents 2  RUSHING Carpenter Wilson	1 0 1 0 0 0 0 0 6 1 1 0 0 6 6 1 1 0 0 0 0	Barber 1 0 1 0 0 0 0 6 6 1 0 0 0 6 6 1 0 0 0 0	
Bingham Carpenter Hadl Moore Stemrick Young Butler Kennard Dillers 3 Dpponents 2 RUSHING Coleman Carpenter Wilson	1 0 0 0 1 0 0 6 1 1 0 0 0 0 0 6 1 1 0 0 0 0 0 6 1 1 0 0 0 1 0 0 6 1 0 0 0 1 0 0 6 1 0 0 0 1 0 0 6 1 0 0 0 1 0 0 6 1 0 0 0 1 0 0 6 1 0 0 0 0 0 2/3 0/3 0 2 0 0 0 0 0 0 1 2 2 4 0 0 0 0 0 0 0 1 2 2 36 15 14 7 29/36 16/25 3 299 26 11 12 3 24/26 16/22 1 230  No Yds Avg Lg TD 185 660 3.6 22 5 144 652 4.5 77 1 99 343 3.5 16 3 42 162 3.9 18 2 2 6 102 17.0 61t 1  Fritsch: () (42N, 32G) () (52N, 27G, 18G) (25G, 36G, 39G, 32G) () Dempsey: () () () () () () () () () () () () ()	Singham	
Carpenter Hadl Moore Stemrick Young Butler Kennard Oilers 3 Opponents 2 RUSHING Coleman Carpenter Wilson	1	Carpenter 1 1 0 0 0 0 6 6 14adl 1 1 0 0 0 0 6 6 6 15de	,,, 1/
Hadl Moore Stemrick Young Butler Kennard Oilers 3 Opponents 2 RUSHING Coleman Carpenter Wilson	1 1 0 0 0 0 0 6 0 6 1 0 0 6 1 0 0 6 1 0 0 6 1 0 0 0 0	Hadl 1 1 0 0 0 0 6 (37N, 46G) (27N, 22G) (29G) (28G, 39G, 32G) () () () () Moore 1 0 0 1 0 6 (27G, 26G) (29G) (29G) (29G, 39G, 32G) () () () () () Stemrick 1 0 0 0 1 0 6 (27G, 26G) (39G, 32G) () () () () () () () () () () () () ()	
Moore Stemrick Young Butler Kennard Dillers 3 Opponents 2 RUSHING Coleman Carpenter Wilson	1 0 0 1 0 0 6 1 0 0 6 0 0 0 0 0 0 0 0 0	Moore         1         0         0         1         0         6         Dempsey: () () () () () () () () () () () () ()	
Stemrick Young Butler Kennard Dilers 3 Dpponents 2 RUSHING Coleman Carpenter Wilson	1 0 0 1 1 0 6 6 1 0 0 6 6 1 0 0 0 0 0 0	Moore 1 0 0 1 0 6 Stemrick 1 0 0 0 1 0 6 (27G, 26G)  Noung 0 0 0 0 0 2/3 0/3 0 2 6 Stemrick 1 0 0 0 0 0 0 0 0 0 0 0 0 0 0 0 0 0 0	() ()
Stemrick Young Butler Kennard Dilers 3 Dpponents 2 RUSHING Coleman Carpenter Wilson	1 0 0 1 0 0 2 4 Butler: (27N, 41N, 41N) () () () () () () () () () () () () ()	Carpenter   Carp	
Young Butler Kennard Dillers 3 Opponents 2 RUSHING Coleman Carpenter Wilson	0 0 0 0 0 2/3 0/3 0 2 2 4 Opponents: () (34G) (52N, 41B) (27G) (30G) () () 0 0 0 0 0 1 2 2 2 3 6 15 14 7 29/36 16/25 3 299 26 11 12 3 24/26 16/22 1 230	Young         0         0         0         0         2         4           Butler:         0         0         0         0         2         4           Gennard         0         0         0         0         2         4           Dillers         36         15         14         7         29/36         16/25         3         299           Opponents         26         11         12         3         24/26         16/22         1         230           RUSHING         No         Yds         Avg         Lg         TD         5ACKS           Coleman         185         660         3.6         22         5         77         1           Wilson         99         343         3.5         16         3         TACKLES (Solo-Assists-Total)	
Butler Kennard Dilers 3 Dpponents 2 RUSHING Coleman Carpenter Wilson	0 0 0 0 0 2/3 0/3 0 2 2 2 0 0 0 0 0 0 2/3 0/3 0 2 2 2 2 5 1 1 12 3 24/26 16/22 1 230  No Yds Avg Lg TD  185 660 3.6 22 5 144 652 4.5 77 1 99 343 3.5 16 3 42 162 3.9 9 18 2 6 102 17.0 61t 1 1 2 6 6 102 17.0 61t 1 1 2 6 100 1 2 2 1 2 3 1 2 3 1 2 3 1 2 3 1 2 3 1 2 3 1 2 3 1 2 3 1 2 3 1 2 3 1 2 3 1 2 3 1 2 3 1 2 3 1 2 3 1 2 3 1 3 1	Butler 0 0 0 0 0 2/3 0/3 0 2 Cennard 0 0 0 0 0 0 1 1 2 2 22G) (44N) (42G, 25G) (51G) (30G, 36N, 26G) (42G, 45D) (22G, 44D) (42G, 25G) (51G) (30G, 36N, 26G) (42G, 45D) (42G, 45D	
Kennard  Oilers 3  Opponents 2  RUSHING  Coleman  Carpenter  Wilson	0 0 0 0 1 1 2 36 15 14 7 29/36 16/25 3 299 26 11 12 3 24/26 16/22 1 230 No Yds Avg Lg TD 185 660 3.6 22 5 144 652 4.5 77 1 99 343 3.5 16 3 42 162 3.9 18 2 6 102 17.0 61t 1	Kennard         0         0         0         0         1         2           Dilers         36         15         14         7         29/36         16/25         3         299           Opponents         26         11         12         3         24/26         16/22         1         230           RUSHING         No         Yds         Avg         Lg         TD           Coleman         185         660         3.6         22         5           Carpenter         144         652         4.5         77         1           Wilson         99         343         3.5         16         3	001
Oilers 3 Opponents 2  RUSHING Coleman Carpenter Wilson	36 15 14 7 29/36 16/25 3 299 26 11 12 3 24/26 16/22 1 230  No Yds Avg Lg TD 185 660 3.6 22 5 144 652 4.5 777 1 99 343 3.5 16 3 42 162 3.9 18 2 6 102 17.0 61t 1  (26G, 40G) (28G, 27G, 24G)  SACKS records not available Oilers 32.0, Opponents 23.0  TACKLES (Solo-Assists-Total) records not available	Oilers         36         15         14         7         29/36         16/25         3         299           Opponents         26         11         12         3         24/26         16/22         1         230           RUSHING         No         Yds         Avg         Lg         TD           Coleman         185         660         3.6         22         5           Carpenter         144         652         4.5         77         1           Wilson         99         343         3.5         16         3    TACKLES (Solo-Assists-Total)	
Oilers 3 Opponents 2 RUSHING Coleman Carpenter Wilson	36 15 14 7 29/36 16/25 3 299 26 11 12 3 24/26 16/22 1 230  No Yds Avg Lg TD 185 660 3.6 22 5 144 652 4.5 777 1 99 343 3.5 16 3 42 162 3.9 18 2 6 102 17.0 61t 1  (26G, 40G) (28G, 27G, 24G)  SACKS records not available Oilers 32.0, Opponents 23.0  TACKLES (Solo-Assists-Total) records not available	Dilers         36         15         14         7         29/36         16/25         3         299           Opponents         26         11         12         3         24/26         16/22         1         230         230         230         24/26         24/26         16/22         1         230         230         24/26         24/26         16/22         1         230         230         24/26         24/26         24/26         16/22         1         230         230         24/26         24/26         16/22         1         230         230         24/26         24/26         1         230         24/26         24/26         1         230         24/26         1         230         24/26         1         230         24/26         1         230         29         2         24/26         24/26         2         2         2         24/26         2 <th< td=""><td>45N)</td></th<>	45N)
Opponents 2  RUSHING  Coleman  Carpenter  Wilson	No   Yds   Avg   Lg   TD	Description   Column   Colum	
RUSHING Coleman Carpenter Wilson	No	RUSHING         No         Yds         Avg         Lg         TD           Coleman         185         660         3.6         22         5           Carpenter         144         652         4.5         77         1           Wilson         99         343         3.5         16         3           TACKLES (Solo-Assists-Total)	
Coleman Carpenter Wilson	No	RUSHING         No         Yds         Avg         Lg         TD           Coleman         185         660         3.6         22         5           Carpenter         144         652         4.5         77         1           Milson         99         343         3.5         16         3    Tackles (Solo-Assists-Total)	
Coleman Carpenter Wilson	185 660 3.6 22 5 144 652 4.5 77 1 99 343 3.5 16 3 42 162 3.9 18 2 6 102 17.0 61t 1	Coleman       185       660       3.6       22       5         Carpenter       144       652       4.5       77       1         Wilson       99       343       3.5       16       3             TACKLES (Solo-Assists-Total)	
Carpenter Wilson	144 652 4.5 77 1 99 343 3.5 16 3 42 162 3.9 18 2 6 102 17.0 61t 1	Carpenter         144         652         4.5         77         1           Wilson         99         343         3.5         16         3         TACKLES (Solo-Assists-Total)	
Nilson	99 343 3.5 16 3 TACKLES (Solo-Assists-Total) 42 162 3.9 18 2 6 102 17.0 61t 1	Nilson         99         343         3.5         16         3         TACKLES (Solo-Assists-Total)	
Wilson	99 343 3.5 16 3 TACKLES (Solo-Assists-Total) 42 162 3.9 18 2 6 102 17.0 61t 1	Wilson 99 343 3.5 16 3 <u>TACKLES (Solo-Assists-Total)</u>	
	42 162 3.9 18 2 records not available 6 102 17.0 61t 1		
	6 102 17.0 61t 1		
B. Johnson	18 39 2.2 15 2		
Pastorini	•	Pastorini 18 39 2.2 15 2	
PASSING	Att Cmp Pct Yards Yds/Att TD Int Lg Sk/Yds	PASSING Att Cmn Pct Yards Vds/Att TD Int La St/Vds Ps	Rating
Pastorini	319 169 53.0 1987 6.23 13 18 85t 20/198		62.3
Hadl	24 11 45.8 76 3.17 0 3 18 2/26		13.9
Coleman	3 1 33.3 44 14.67 1 0 0 0/0		121.5
		Coleman 3 1 33.3 44 14.67 1 0 0 0/0 1	
			39.6
Dilers		Burrough 1 0 0.0 0 0.00 0 0 0/0	39.6

Opponents

379

192

50.7

2431

6.41

12

	USUAL STARTING LINEUP
OFFEN	
WR	Ken Burrough (00)
LT	Greg Sampson (73)
LG	George Reihner (64)
С	Carl Mauck (55)
RG	Elbert Drungo (75)
RT	Kevin Hunt (72)
TE	Mike Barber (86)
NA/ID	Jimmie Giles (88)
WR	Eddie Foster (89)
QB	Dan Pastorini (7)
RB	Ronnie Coleman (47)
FB	Tim Wilson (45)
	Rob Carpenter (26)
DEFEN	NSE
LE	James Young (77)
	Ken Kennard (71)
NT	Curley Culp (78)
RE	Elvin Bethea (65)
OLB	Ted Washington (59)
ILB	Steve Kiner (57)
ILB	Gregg Bingham (54)
OLB	Robert Brazile (52)
LCB	Willie Alexander (19)
RCB	Zeke Moore (22)
SS	Bill Currier (20)
FS	Mike Reinfeldt (37)
SPECI	ALISTS
K	Toni Fritsch (16)
P	Cliff Parsley (18)
ADDIT KR	IONAL PRO BOWL / ALL-PRO Billy Johnson (84)
Pro Bo All-Pro	
Asst. ( coord.)	ad Coach: Bum Phillips Coaches: Ken Shipp (off. coord.), Ed Biles (def. , Andy Bourgeois (off. backs), Joe Bugel (off. line), ill (WR), Richie Petitbon (DB), Wade Phillips (DL)

FC EAST	w	L	т	PCT.
Baltimore	10	4	0	.714
Miami	10	4	0	.714
New England	9	5	Ō	.643
N.Y. Jets	3	11	0	.214
Buffalo	3	11	0	.214
FC CENTRAL	W	L	Т	PCT.
Pittsburgh	9	5	0	.643
Houston	8	6	0	.571
Cincinnati	8	6	0	.571
Cleveland	6	8	0	.429
FC WEST	W	L	Т	PCT.
Denver	12	2	0	.857
* Oakland	11	3	0	.786
San Diego	7	7	0	.500
Seattle	5	9	0	.357
Kansas City	2	12	0	.143
NATIONAL FOOT	DALL O	ONITERE	NCE 31	AITDIIT
	w	I	T	
				PCT.
FC EAST	w	L	т	PCT.
IFC EAST Dallas	<b>W</b> 12	<b>L</b> 2	<b>T</b> 0	<b>PCT</b> .
FC EAST Dallas Washington	<b>W</b> 12 9	<b>L</b> 2 5	<b>T</b> 0 0	PCT. .857 .643
FC EAST Dallas Washington St. Louis	<b>W</b> 12 9 7	<b>L</b> 2 5 7	<b>T</b> 0 0 0	PCT. .857 .643 .500
FC EAST Dallas Washington St. Louis Philadelphia N.Y. Giants	<b>W</b> 12 9 7 5	<b>L</b> 2 5 7	<b>T</b> 0 0 0 0	PCT. .857 .643 .500
FC EAST Dallas Washington St. Louis Philadelphia N.Y. Giants	<b>W</b> 12 9 7 5	<b>L</b> 2 5 7 9	<b>T</b> 0 0 0 0 0	PCT. .857 .643 .500 .357
FC EAST Dallas Washington St. Louis Philadelphia N.Y. Giants FC CENTRAL	<b>W</b> 12 9 7 5 <b>W</b>	L 2 5 7 9 L	T 0 0 0 0 0 T	PCT. .857 .643 .500 .357 .357
PFC EAST Dallas Washington St. Louis Philadelphia N.Y. Giants FC CENTRAL Minnesota	<b>W</b> 12 9 7 5 <b>W</b> 9	<b>L</b> 2 5 7 9 <b>L</b> 5	T 0 0 0 0 0 T 0	PCT. .857 .643 .500 .357 .357 PCT.
FC EAST Dallas Washington St. Louis Philadelphia N.Y. Giants FC CENTRAL Minnesota * Chicago	<b>W</b> 12 9 7 5 <b>W</b> 9	<b>L</b> 2 5 7 9 <b>L</b> 5 5	T 0 0 0 0 T 0 0	PCT. .857 .643 .500 .357 .357 PCT. .643
FC EAST Dallas Washington St. Louis Philadelphia N.Y. Giants FC CENTRAL Minnesota Chicago Detroit Green Bay Tampa Bay	<b>W</b> 12 9 7 5 <b>W</b> 9 9 6	L 2 5 7 9 L 5 5 8	T 0 0 0 0 T 0 0 0	PCT857 .643 .500 .357 .357 PCT643 .643 .429 .286
FC EAST Dallas Washington St. Louis Philadelphia N.Y. Giants FC CENTRAL Minnesota Chicago Detroit Green Bay Tampa Bay FC WEST	W 12 9 7 5 W 9 9 6 4	L 2 5 7 9 L 5 5 8 10	T 0 0 0 0 T 0 0 0 0 0	PCT857 .643 .500 .357 .357 PCT643 .429
FC EAST Dallas Washington St. Louis Philadelphia N.Y. Giants FC CENTRAL Minnesota Chicago Detroit Green Bay Tampa Bay	W 12 9 7 5 5 W 9 6 4 2	L 2 5 7 9 9 L 5 5 8 10 12	T 0 0 0 0 T 0 0 0 0 0 0 0 0 0 0 0 0 0 0	PCT857 .643 .500 .357 .357 PCT643 .429 .286 .143 PCT.
FC EAST Dallas Washington St. Louis Philadelphia N.Y. Giants FC CENTRAL Minnesota Chicago Detroit Green Bay Tampa Bay FC WEST	W 12 9 7 5 5 W 9 9 6 4 2 W	L 2 5 7 9 9 L 5 5 8 10 12 L	T 0 0 0 0 0 T 0 0 0 T	PCT857 .643 .500 .357 .357 PCT643 .429 .286 .143 PCT.
FC EAST Dallas Washington St. Louis Philadelphia N.Y. Giants FC CENTRAL Minnesota * Chicago Detroit Green Bay Tampa Bay FC WEST Los Angeles	W 12 9 7 5 5 W 9 9 6 4 2 W	L 2 5 7 9 9 L 5 5 8 10 12 L 4	T 0 0 0 0 0 T 0 0 0 T 0 0	PCT857 .643 .500 .357 .357 PCT643 .429 .286 .143 PCT.

49t 32/289

53.0

26

# 1976 SEASON (5-9 REGULAR SEASON, 0-0 PLAYOFFS) • 4TH PLACE AFC CENTRAL

	OPP	ONEN	т .	SCO	ORE	W/L	ATT	RECEIVING	No	Yds	Avg	Lg	TD
DATE Sep. 12		PA BA			20-0	W	42,228	Burrough	51	932	18.3	69t	7
			I			W			47	495			4
Sep. 19	at Bu				13-3		61,364	B. Johnson			10.5	40t	3
Sep. 26		LAND			3-14	L	42,338	Coleman	40	247	6.2	19	
Oct. 3		w Orle	eans		1-26	W	51,973	Willis	32	255	8.0	42	1
Oct. 10	DEN'				17-3	W	47,928	Alston	19	174	9.2	29	1
Oct. 17		n Dieg			7-30	L	31,565	Sawyer	18	208	11.6	53	1
Oct. 24		INNAT			7-27	L	45,499	Hardeman	7	25	3.6	11	0
Nov. 1		ltimore			4-38	L	60,020	Thomas	4	15	3.8	14	0
Nov. 7		/ELAN			7-21	L	39,828	Baker	3	32	10.7	14	0
Nov. 14		ncinna			7-31	L	53,243	Dawkins	3	21	7.0	14	0
Nov. 21		tsburg	h		6-32	L	47,947	Taylor	2	15	7.5	8	0
Nov. 28	ATLA				0-14	W	25,838	Stemrick	1	10	10.0	10	0
Dec. 5		evelan			0-13	L	56,025	Oilers	227	2429	10.7	69t	17
Dec. 11	PITT	SBUR	GH	(	0-21	L	44,743	Opponents	173	2259	13.1	81t	17
					TITANS		OPP	INTERCEPTIONS	No	Yds	Avg	Lg	TD
Total First I		;			199		226	Whittington	5	103	20.6	50	0
Rushin					71		117	Bingham	2	18	9.0	15	0
Passino	g				110		90	Moore	1	28	28.0	28	0
Penalty					18		19	Reinfeldt	1	19	19.0	19	0
3rd Dov	vn: Ma	de/Att			65/210		77/220	Brazile	1	8	8.0	8	0
3rd Dov					31.0		35.0	Stemrick	1	0	0.0	0	0
4th Dov							2/2	Oilers	11	176	16.0	50	0
4th Dov	vn Pct.						100.0	Opponents	19	197	10.4	39	0
Possession	n Avg.				25:43		30:00						
Total Net Ya	ards				3570		3987		ds Av	g Net	TB	In	Lg B
Avg. Pe		е			255.0		284.8		571 36.		4	12	74 0
Total PI					878		935		849 37.		7	8	57 2
Avg. Pe					4.1		4.3		221 31.		0	0	38 1
Net Yards F					1498		2072		370 33.		0	0	39 0
Avg. Pe		е			107.0		148.0		335 33.		0	0	47 0
Total R	ushes				416		540	Sawyer 1	32 32.	35.0	0	1	32 0
Net Yards F	assin	g			2072		1915	Oilers 100 3	529 35.	3 27.9	4	13	74 1
Avg. Pe	er Gam	е			148.0		136.8	Opponents 96 3	717 38.	7 31.8	8	13	78 1
Sacked	l/Yards	Lost			39/357		50/344						
Gross \	/ards				2429		2259	PUNT RETURNS No	FC	Yds	Avg	Lg	TD
Att./Cor	mp.				423/227		345/173	B. Johnson 38	9	403	10.6	46	0
Comple	etion Po	ct.			53.7		50.1	Coleman 7	2	91	13.0	69t	1
Had Int	ercepte	ed			19		11	Whittington 3	0	10	3.3	7	0
Punts/Aver	age			1	00/35.3		96/38.7	Moore 0	1	0	0.0	0	0
Net Punting	g Avg.			1	00/27.9		96/31.8	Oilers 48	12	504	10.5	69t	1
Penalties/Y	ards				99/776		107/963	Opponents 60	13	659	11.0	67	0
Fumbles/Ba	all Los	t			25/14		33/17						
Touchdown					25		31	KICKOFF RETURNS	No	Yds	Avg	Lg	TD
Rushin					6		13	B. Johnson	26	579	22.3	53	0
Passino					17		17	Taylor	15	302	20.1	32	0
Returns	3				2		1	A. Johnson	8	150	18.8	25	0
								Hardeman	7	171	24.4	40	0
BY PERIOD	S	1	2	3				Baker TM	1	15	15.0	15	0
Oilers		22	57	54	1 89	0	222	Beirne	1	12	12.0	12	0
Opponents		35	79	64	95	0	273	Oilers	58	1229	21.2	53	0
								Opponents	53	1125	21.2	41	0
SCORING	TD	RU	PA	RT	PAT	FG	S TP						
Butler	0	0	0	0	24/24	16/27	0 72	FIELD GOALS	1-19	20-29	30-39	40-49	50+
Burrough			7	0			0 42	Butler	4.74	4/4			1/4
Coleman	7	0	- /				0 36		1/1	4/4	7/10	3/8	1/4
Colonian	7 6	0 2	3	1			0 30	Oilers	1/1	4/4	7/10 7/10	3/8 3/8	1/4
B. Johnson							0 24	Oilers Opponents					
	6	2	3	1					1/1	4/4	7/10	3/8	1/4
B. Johnson	6 4	2	3 4	1 0			0 24		1/1 1/1	4/4 7/8	7/10 6/9	3/8 3/9	1/4 1/2
B. Johnson Willis	6 4 3	2 0 2	3 4 1	1 0 0			0 24 0 18	Opponents	1/1 1/1 G) (54G, 4	<b>4/4</b> <b>7/8</b> 4B, 28G)	<b>7/10 6/9</b> (22G,	<b>3/8</b> <b>3/9</b> 40G, 46	1/4 1/2 6N, 55N)
B. Johnson Willis Alston Dawkins Hardeman	6 4 3 1	2 0 2 0	3 4 1 1	1 0 0 0			0 24 0 18 0 6 0 6 0 6	Opponents  Butler: (33G, 45N, 440 (31G) (44N, 18G, 36N) 29G) (43G) (22G, 32N,	1/1 1/1 G) (54G, 4 (31G, 50l 32G) (31	4/4 7/8 4B, 28G) N, 36G) ( G) (55N)	<b>7/10</b> <b>6/9</b> (22G, ) (44N)	3/8 3/9 40G, 46 ) (36N) (	1/4 1/2 6N, 55N) 39G,
B. Johnson Willis Alston Dawkins Hardeman Sawyer	6 4 3 1 1 1	2 0 2 0 1 1 0	3 4 1 1 0 0	1 0 0 0 0 0			0 24 0 18 0 6 0 6 0 6 0 6	Opponents  Butler: (33G, 45N, 44C (31G) (44N, 18G, 36N) 29G) (43G) (22G, 32N, Opponents: (39N) (50	1/1 1/1 6) (54G, 4 (31G, 50l , 32G) (31 N, 27G, 2	4/4 7/8 4B, 28G) N, 36G) ( G) (55N) 7N) (42N	7/10 6/9 (22G, ) (44N)	3/8 3/9 40G, 46 ) (36N) ( , 26G, 4	1/4 1/2 6N, 55N) (39G, 3G,
B. Johnson Willis Alston Dawkins Hardeman Sawyer Whittington	6 4 3 1 1 1 1	2 0 2 0 1 1 0 0	3 4 1 1 0 0 1	1 0 0 0 0 0 0			0 24 0 18 0 6 0 6 0 6 0 6 0 6	Opponents  Butler: (33G, 45N, 44C (31G) (44N, 18G, 36N) 29G) (43G) (22G, 32N, Opponents: (39N) (50 26G) (31G, 49N) (30G)	1/1 1/1 6) (54G, 4 (31G, 50l (32G) (31 N, 27G, 2 ) (34G, 46	4/4 7/8 4B, 28G) N, 36G) ( G) (55N) 7N) (42N N, 28G) (	7/10 6/9 (22G, ) (44N) ) (20G, (45N, 2	3/8 3/9 40G, 46 ) (36N) ( , 26G, 4 25G) (30	1/4 1/2 6N, 55N) (39G, 3G, G, 40G)
B. Johnson Willis Alston Dawkins Hardeman Sawyer Whittington Oilers	6 4 3 1 1 1 1 1 25	2 0 2 0 1 1 0 0	3 4 1 1 0 0 1 0	1 0 0 0 0 0 0 0 1	24/24	16/27	0 24 0 18 0 6 0 6 0 6 0 6 0 6 0 6	Opponents  Butler: (33G, 45N, 44C (31G) (44N, 18G, 36N) 29G) (43G) (22G, 32N, Opponents: (39N) (50	1/1 1/1 6) (54G, 4 (31G, 50l (32G) (31 N, 27G, 2 ) (34G, 46	4/4 7/8 4B, 28G) N, 36G) ( G) (55N) 7N) (42N N, 28G) (	7/10 6/9 (22G, ) (44N) ) (20G, (45N, 2	3/8 3/9 40G, 46 ) (36N) ( , 26G, 4 25G) (30	1/4 1/2 6N, 55N) (39G, 3G, G, 40G)
B. Johnson Willis Alston Dawkins Hardeman Sawyer Whittington	6 4 3 1 1 1 1 1 25	2 0 2 0 1 1 0 0	3 4 1 1 0 0 1	1 0 0 0 0 0 0	24/24 29/31	16/27 18/29	0 24 0 18 0 6 0 6 0 6 0 6 0 6	Opponents  Butler: (33G, 45N, 44C (31G) (44N, 18G, 36N) 29G) (43G) (22G, 32N, Opponents: (39N) (50 26G) (31G, 49N) (30G) (50G) (37G, 36N, 35G,	1/1 1/1 6) (54G, 4 (31G, 50l (32G) (31 N, 27G, 2 ) (34G, 46	4/4 7/8 4B, 28G) N, 36G) ( G) (55N) 7N) (42N N, 28G) (	7/10 6/9 (22G, ) (44N) ) (20G, (45N, 2	3/8 3/9 40G, 46 ) (36N) ( , 26G, 4 25G) (30	1/4 1/2 6N, 55N) (39G, 3G, G, 40G)
B. Johnson Willis Alston Dawkins Hardeman Sawyer Whittington Oilers Opponents	6 4 3 1 1 1 1 1 25	2 0 2 0 1 1 0 0	3 4 1 1 0 0 1 0 1 7	1 0 0 0 0 0 0 1 2	29/31	18/29	0 24 0 18 0 6 0 6 0 6 0 6 0 6 0 6 222 2 273	Opponents  Butler: (33G, 45N, 44C (31G) (44N, 18G, 36N) 29G) (43G) (22G, 32N, Opponents: (39N) (50 26G) (31G, 49N) (30G) (50G) (37G, 36N, 35G, SACKS	1/1 1/1 6) (54G, 4 (31G, 50l (32G) (31 N, 27G, 2 ) (34G, 46	4/4 7/8 4B, 28G) N, 36G) ( G) (55N) 7N) (42N N, 28G) (	7/10 6/9 (22G, ) (44N) ) (20G, (45N, 2	3/8 3/9 40G, 46 ) (36N) ( , 26G, 4 25G) (30	1/4 1/2 6N, 55N) (39G, 3G, G, 40G)
B. Johnson Willis Alston Dawkins Hardeman Sawyer Whittington Oilers Opponents	6 4 3 1 1 1 1 1 25	2 0 2 0 1 1 0 0	3 4 1 1 0 0 1 0 17 17	1 0 0 0 0 0 0 1 <b>2</b> 1	29/31 S Avg	18/29 Lg	0 24 0 18 0 6 0 6 0 6 0 6 0 6 0 222 2 273	Opponents  Butler: (33G, 45N, 44C (31G) (44N, 18G, 36N) 29G) (43G) (22G, 32N, Opponents: (39N) (50 (31G, 49N) (30G) (50G) (37G, 36N, 35G, SACKS records not available	1/1 1/1 3) (54G, 4 (31G, 50I , 32G) (31 N, 27G, 2' ) (34G, 46 18G) (47I	4/4 7/8 4B, 28G) N, 36G) ( G) (55N) 7N) (42N N, 28G) (	7/10 6/9 (22G, ) (44N) ) (20G, (45N, 2	3/8 3/9 40G, 46 ) (36N) ( , 26G, 4 25G) (30	1/4 1/2 6N, 55N) (39G, 3G, G, 40G)
B. Johnson Willis Alston Dawkins Hardeman Sawyer Whittington Oilers Opponents RUSHING Coleman	6 4 3 1 1 1 1 1 25	2 0 2 0 1 1 0 0	3 4 1 1 0 0 1 0 1 7 17 17 No	1 0 0 0 0 0 0 1 2 1	29/31 S Avg 4 4.0	<b>18/29 Lg</b> 39	0 24 0 18 0 6 0 6 0 6 0 6 0 6 0 6 0 222 2 273	Opponents  Butler: (33G, 45N, 44C (31G) (44N, 18G, 36N) 29G) (43G) (22G, 32N, Opponents: (39N) (50 26G) (31G, 49N) (30G) (50G) (37G, 36N, 35G, SACKS	1/1 1/1 3) (54G, 4 (31G, 50I , 32G) (31 N, 27G, 2' ) (34G, 46 18G) (47I	4/4 7/8 4B, 28G) N, 36G) ( G) (55N) 7N) (42N N, 28G) (	7/10 6/9 (22G, ) (44N) ) (20G, (45N, 2	3/8 3/9 40G, 46 ) (36N) ( , 26G, 4 25G) (30	1/4 1/2 6N, 55N) (39G, 3G, G, 40G)
B. Johnson Willis Alston Dawkins Hardeman Sawyer Whittington Oilers Opponents RUSHING Coleman Willis	6 4 3 1 1 1 1 1 25	2 0 2 0 1 1 0 0	3 4 1 1 0 0 1 0 17 17 17 No 171 148	1 0 0 0 0 0 0 1 2 1 Yds 684 542	29/31 Avg 4 4.0 2 3.7	18/29 Lg 39 44	0 24 0 18 0 6 0 6 0 6 0 6 0 6 0 222 2 273 TD	Opponents  Butler: (33G, 45N, 44C (31G) (44N, 18G, 36N) 29G) (43G) (22G, 32N, Opponents: (39N) (50 (50G) (37G, 36N, 35G, SACKS records not available Oilers 50.0, Opponent	1/1 1/1 6) (54G, 4 (31G, 50I , 32G) (31 N, 27G, 2 ) (34G, 46 18G) (47I ts 39.0	4/4 7/8 4B, 28G) N, 36G) ( G) (55N) 7N) (42N N, 28G) (	7/10 6/9 (22G, ) (44N) ) (20G, (45N, 2	3/8 3/9 40G, 46 ) (36N) ( , 26G, 4 25G) (30	1/4 1/2 6N, 55N) (39G, 3G, G, 40G)
B. Johnson Willis Alston Dawkins Hardeman Sawyer Whittington Oilers Opponents RUSHING Coleman Willis Hardeman	6 4 3 1 1 1 1 1 25	2 0 2 0 1 1 0 0	3 4 1 1 0 0 1 0 17 17 17 171 148 32	1 0 0 0 0 0 0 1 2 1 Yds 684 542 114	29/31 Avg 4 4.0 2 3.7 4 3.6	18/29 Lg 39 44 21	0 24 0 18 0 6 0 6 0 6 0 6 0 6 0 222 2 273 TD	Opponents  Butler: (33G, 45N, 44C (31G) (44N, 18G, 36N) 29G) (43G) (22G, 32N, Opponents: (39N) (50 (31G, 49N) (30G) (50G) (37G, 36N, 35G, SACKS records not available Oilers 50.0, Opponent TACKLES (Solo-Assis	1/1 1/1 6) (54G, 4 (31G, 50I , 32G) (31 N, 27G, 2 ) (34G, 46 18G) (47I ts 39.0	4/4 7/8 4B, 28G) N, 36G) ( G) (55N) 7N) (42N N, 28G) (	7/10 6/9 (22G, ) (44N) ) (20G, (45N, 2	3/8 3/9 40G, 46 ) (36N) ( , 26G, 4 25G) (30	1/4 1/2 6N, 55N) (39G, 3G, G, 40G)
B. Johnson Willis Alston Dawkins Hardeman Sawyer Whittington Oilers Opponents  RUSHING Coleman Willis Hardeman Dawkins	6 4 3 1 1 1 1 1 25	2 0 2 0 1 1 0 0	3 4 1 0 0 1 0 17 17 17 171 148 32 31	1 0 0 0 0 0 0 1 2 1 1 Yds 684 542 114 61	29/31 8 Avg 4 4.0 2 3.7 4 3.6 1 2.0	18/29 39 44 21 7	0 24 0 18 0 6 0 6 0 6 0 6 0 222 2 273 TD 2 2 1 1	Opponents  Butler: (33G, 45N, 44C (31G) (44N, 18G, 36N) 29G) (43G) (22G, 32N, Opponents: (39N) (50 (50G) (37G, 36N, 35G, SACKS records not available Oilers 50.0, Opponent	1/1 1/1 6) (54G, 4 (31G, 50I , 32G) (31 N, 27G, 2 ) (34G, 46 18G) (47I ts 39.0	4/4 7/8 4B, 28G) N, 36G) ( G) (55N) 7N) (42N N, 28G) (	7/10 6/9 (22G, ) (44N) ) (20G, (45N, 2	3/8 3/9 40G, 46 ) (36N) ( , 26G, 4 25G) (30	1/4 1/2 6N, 55N) (39G, 3G, G, 40G)
B. Johnson Willis Alston Dawkins Hardeman Sawyer Whittington Oilers Opponents  RUSHING Coleman Willis Hardeman Dawkins Pastorini	6 4 3 1 1 1 1 1 25	2 0 2 0 1 1 0 0	3 4 1 1 0 0 1 0 17 17 17 No 171 148 32 31 11	1 0 0 0 0 0 0 1 2 1 1 Yds 684 542 114 61 45	29/31 6 Avg 4 4.0 2 3.7 4 3.6 1 2.0 5 4.1	18/29 Lg 39 44 21 7 11	0 24 0 18 0 6 0 6 0 6 0 6 0 6 222 2 273 TD 2 2 1 1	Opponents  Butler: (33G, 45N, 44C (31G) (44N, 18G, 36N) 29G) (43G) (22G, 32N, Opponents: (39N) (50 (31G, 49N) (30G) (50G) (37G, 36N, 35G, SACKS records not available Oilers 50.0, Opponent TACKLES (Solo-Assis	1/1 1/1 6) (54G, 4 (31G, 50I , 32G) (31 N, 27G, 2 ) (34G, 46 18G) (47I ts 39.0	4/4 7/8 4B, 28G) N, 36G) ( G) (55N) 7N) (42N N, 28G) (	7/10 6/9 (22G, ) (44N) ) (20G, (45N, 2	3/8 3/9 40G, 46 ) (36N) ( , 26G, 4 25G) (30	1/4 1/2 6N, 55N) (39G, 3G, G, 40G)
B. Johnson Willis Alston Dawkins Hardeman Sawyer Whittington Oilers Opponents RUSHING Coleman Willis Hardeman Dawkins Pastorini Burrough	6 4 3 1 1 1 1 1 25	2 0 2 0 1 1 0 0	3 4 1 0 0 1 0 17 17 17 No 171 148 32 31 11 3	1 0 0 0 0 0 0 1 2 1 Yds 684 542 114 61 64 522	29/31 6 Avg 4 4.0 2 3.7 4 3.6 1 2.0 5 4.1 2 7.3	18/29  Lg 39 44 21 7 11 12	0 24 0 18 0 6 0 6 0 6 0 6 0 222 2 273 TD 2 2 1 1 0 0	Opponents  Butler: (33G, 45N, 44C (31G) (44N, 18G, 36N) 29G) (43G) (22G, 32N, Opponents: (39N) (50 (31G, 49N) (30G) (50G) (37G, 36N, 35G, SACKS records not available Oilers 50.0, Opponent TACKLES (Solo-Assis	1/1 1/1 6) (54G, 4 (31G, 50I , 32G) (31 N, 27G, 2 ) (34G, 46 18G) (47I ts 39.0	4/4 7/8 4B, 28G) N, 36G) ( G) (55N) 7N) (42N N, 28G) (	7/10 6/9 (22G, ) (44N) ) (20G, (45N, 2	3/8 3/9 40G, 46 ) (36N) ( , 26G, 4 25G) (30	1/4 1/2 6N, 55N) (39G, 3G, G, 40G)
B. Johnson Willis Alston Dawkins Hardeman Sawyer Whittington Oilers Opponents  RUSHING Coleman Willis Hardeman Dawkins Pastorini Burrough Hadl	6 4 3 1 1 1 1 1 25	2 0 2 0 1 1 0 0	3 4 1 1 0 0 17 17 17 171 148 32 31 111 3 7	1 0 0 0 0 0 0 1 2 1 Yds 6844 542 114 651 45 22 11	29/31 6 Avg 4 4.0 2 3.7 4 3.6 1 2.0 6 4.1 2 7.3 1 1.6	18/29  Lg 39 44 21 7 11 12 8	0 24 0 18 0 6 0 6 0 6 0 6 0 6 0 222 2 273 TD 2 2 2 1 1 0 0	Opponents  Butler: (33G, 45N, 44C (31G) (44N, 18G, 36N) 29G) (43G) (22G, 32N, Opponents: (39N) (50 (31G, 49N) (30G) (50G) (37G, 36N, 35G, SACKS records not available Oilers 50.0, Opponent TACKLES (Solo-Assis	1/1 1/1 6) (54G, 4 (31G, 50I , 32G) (31 N, 27G, 2 ) (34G, 46 18G) (47I ts 39.0	4/4 7/8 4B, 28G) N, 36G) ( G) (55N) 7N) (42N N, 28G) (	7/10 6/9 (22G, ) (44N) ) (20G, (45N, 2	3/8 3/9 40G, 46 ) (36N) ( , 26G, 4 25G) (30	1/4 1/2 6N, 55N) (39G, 3G, G, 40G)
B. Johnson Willis Alston Dawkins Hardeman Sawyer Whittington Oilers Opponents  RUSHING Coleman Willis Hardeman Dawkins Pastorini Burrough Hadl Taylor	6 4 3 1 1 1 1 1 25	2 0 2 0 1 1 0 0	3 4 1 1 0 0 17 17 17 171 148 32 31 111 3 7 5	1 0 0 0 0 0 0 1 2 1 Yds 684 542 114 61 45 22 11 11	29/31 6 Avg 4 4.0 2 3.7 4 3.6 1 2.0 5 4.1 2 7.3 1 1.6 1 2.2	18/29  Lg 39 44 21 7 11 12 8	0 24 0 18 0 6 0 6 0 6 0 6 0 222 2 273 TD 2 2 1 1 0 0 0 0	Opponents  Butler: (33G, 45N, 44C (31G) (44N, 18G, 36N) 29G) (43G) (22G, 32N, Opponents: (39N) (50 (31G, 49N) (30G) (50G) (37G, 36N, 35G, SACKS records not available Oilers 50.0, Opponent TACKLES (Solo-Assis	1/1 1/1 6) (54G, 4 (31G, 50I , 32G) (31 N, 27G, 2 ) (34G, 46 18G) (47I ts 39.0	4/4 7/8 4B, 28G) N, 36G) ( G) (55N) 7N) (42N N, 28G) (	7/10 6/9 (22G, ) (44N) ) (20G, (45N, 2	3/8 3/9 40G, 46 ) (36N) ( , 26G, 4 25G) (30	1/4 1/2 6N, 55N) (39G, 3G, G, 40G)
B. Johnson Willis Alston Dawkins Hardeman Sawyer Whittington Oilers Opponents  RUSHING Coleman Willis Hardeman Dawkins Pastorini Burrough Hadl Taylor Hoopes LG	6 4 3 1 1 1 1 1 25	2 0 2 0 1 1 0 0	3 4 1 0 0 1 0 17 17 17 148 32 31 11 3 7 5 2	1 0 0 0 0 0 0 1 2 1 1 45 684 61 45 22 11 1 10 0 0 0 0 0 0 0 0 0 0 0 0 0 0	29/31  S Avg 4 4.0 2 3.7 4 3.6 1 2.0 5 4.1 2 7.3 1 1.6 1 2.2 0 5.0	18/29  Lg 39 44 21 7 11 12 8 8 10	0 24 0 18 0 6 0 6 0 6 0 6 0 222 2 273 TD 2 2 2 1 1 1 0 0 0 0 0 0 0 0 0 0 0 0 0 0	Opponents  Butler: (33G, 45N, 44C (31G) (44N, 18G, 36N) 29G) (43G) (22G, 32N, Opponents: (39N) (50 (31G, 49N) (30G) (50G) (37G, 36N, 35G, SACKS records not available Oilers 50.0, Opponent TACKLES (Solo-Assis	1/1 1/1 6) (54G, 4 (31G, 50I , 32G) (31 N, 27G, 2 ) (34G, 46 18G) (47I ts 39.0	4/4 7/8 4B, 28G) N, 36G) ( G) (55N) 7N) (42N N, 28G) (	7/10 6/9 (22G, ) (44N) ) (20G, (45N, 2	3/8 3/9 40G, 46 ) (36N) ( , 26G, 4 25G) (30	1/4 1/2 6N, 55N) (39G, 3G, G, 40G)
B. Johnson Willis Alston Dawkins Hardeman Sawyer Whittington Oilers Opponents  RUSHING Coleman Willis Hardeman Dawkins Pastorini Burrough Hadl Taylor Hoopes LG B. Johnson	6 4 3 1 1 1 1 1 25	2 0 2 0 1 1 0 0	3 4 1 0 0 1 7 17 17 171 148 32 31 11 3 7 5 2 6	1 0 0 0 0 0 0 1 2 1 1	29/31  8 Avg 4 4.0 2 3.7 4 3.6 6 2.0 5 4.1 2 7.3 6 1.6 6 2.0 6 1.0	18/29  Lg 39 44 21 7 11 12 8 8 10 10	0 24 0 18 0 6 0 6 0 6 0 6 0 6 0 222 2 273 TD 2 2 1 1 0 0 0 0 0 0 0 0 0 0 0 0 0 0 0 0 0 0	Opponents  Butler: (33G, 45N, 44C (31G) (44N, 18G, 36N) 29G) (43G) (22G, 32N, Opponents: (39N) (50 (31G, 49N) (30G) (50G) (37G, 36N, 35G, SACKS records not available Oilers 50.0, Opponent TACKLES (Solo-Assis	1/1 1/1 6) (54G, 4 (31G, 50I , 32G) (31 N, 27G, 2 ) (34G, 46 18G) (47I ts 39.0	4/4 7/8 4B, 28G) N, 36G) ( G) (55N) 7N) (42N N, 28G) (	7/10 6/9 (22G, ) (44N) ) (20G, (45N, 2	3/8 3/9 40G, 46 ) (36N) ( , 26G, 4 25G) (30	1/4 1/2 6N, 55N) (39G, 3G, G, 40G)
B. Johnson Willis Alston Dawkins Hardeman Sawyer Whittington Oilers Opponents  RUSHING Coleman Willis Hardeman Dawkins Pastorini Burrough Hadl Taylor Hoopes LG B. Johnson Baker TM	6 4 3 1 1 1 1 1 25	2 0 2 0 1 1 0 0	3 4 1 1 0 0 1 17 17 17 17 148 32 31 11 13 7 5 2 6 6 1	1 0 0 0 0 0 0 1 1 2 1 1 1 4 5 4 2 2 1 1 1 1 1 1 0 6 2 2 1 1 1 1 1 1 1 1 1 1 1 1 1 1 1 1 1	29/31 6 Avg 4 4.0 2 3.7 4 3.6 6 2.0 6 4.1 1.6 1.2 2.7 3.6 4.1 2.0 5.0 6.1 1.0 6.1 2.0 6.1 2.0 6.1 2.0 6.1 2.0 6.0 6.0 6.0 6.0 6.0 6.0 6.0 6	18/29 Lg 39 44 21 7 11 12 8 8 10 10 2	0 24 0 18 0 6 0 6 0 6 0 6 0 6 222 2 273 TD 2 2 2 1 1 0 0 0 0 0 0 0 0 0 0 0 0 0 0 0 0 0 0	Opponents  Butler: (33G, 45N, 44C (31G) (44N, 18G, 36N) 29G) (43G) (22G, 32N, Opponents: (39N) (50 (31G, 49N) (30G) (50G) (37G, 36N, 35G, SACKS records not available Oilers 50.0, Opponent TACKLES (Solo-Assis	1/1 1/1 6) (54G, 4 (31G, 50I , 32G) (31 N, 27G, 2 ) (34G, 46 18G) (47I ts 39.0	4/4 7/8 4B, 28G) N, 36G) ( G) (55N) 7N) (42N N, 28G) (	7/10 6/9 (22G, ) (44N) ) (20G, (45N, 2	3/8 3/9 40G, 46 ) (36N) ( , 26G, 4 25G) (30	1/4 1/2 6N, 55N) (39G, 3G, G, 40G)
B. Johnson Willis Alston Dawkins Hardeman Sawyer Whittington Oilers Opponents  RUSHING Coleman Willis Hardeman Dawkins Pastorini Burrough Hadl Taylor Hoopes LG B. Johnson Baker TM Butter	6 4 3 1 1 1 1 1 25	2 0 2 0 1 1 0 0	3 4 1 1 0 0 17 17 17 No 171 148 32 31 111 3 7 5 2 6 6 1 1	1 0 0 0 0 0 0 0 1 1 2 1 1 Ydsd 5445 114 61 45 222 111 110 6 2 2 0 0 0 0 0 0 0 0 0 0 0 0 0 0 0 0	29/31  8 Avg 4 4.0 2 3.7 4 3.6 6 2.0 6 1.6 6 1.0 6 1.0 6 2 20 0 0	18/29  Lg 39 44 21 7 11 12 8 8 10 10 20	0 24 0 18 0 6 0 6 0 6 0 6 0 222 2 273 TD 2 2 2 1 1 1 0 0 0 0 0 0 0 0 0 0 0 0 0 0	Opponents  Butler: (33G, 45N, 44C (31G) (44N, 18G, 36N) 29G) (43G) (22G, 32N, Opponents: (39N) (50 (31G, 49N) (30G) (50G) (37G, 36N, 35G, SACKS records not available Oilers 50.0, Opponent TACKLES (Solo-Assis	1/1 1/1 6) (54G, 4 (31G, 50I , 32G) (31 N, 27G, 2 ) (34G, 46 18G) (47I ts 39.0	4/4 7/8 4B, 28G) N, 36G) ( G) (55N) 7N) (42N N, 28G) (	7/10 6/9 (22G, ) (44N) ) (20G, (45N, 2	3/8 3/9 40G, 46 ) (36N) ( , 26G, 4 25G) (30	1/4 1/2 6N, 55N) (39G, 3G, G, 40G)
B. Johnson Willis Alston Dawkins Hardeman Sawyer Whittington Oilers Opponents  RUSHING Coleman Willis Hardeman Dawkins Pastorini Burrough Hadl Taylor Hoopes LG B. Johnson Baker TM Butter Oilers	6 4 4 3 3 1 1 1 1 1 1 25 3 31	2 0 2 0 1 1 0 0	3 4 1 1 0 0 0 1 17 17 17 17 148 32 31 111 3 7 5 2 6 6 1 1 1	1 0 0 0 0 0 0 1 2 1 1 Yds 5444 61 45 222 111 110 6 6 2 2 1 11 110 6 1 1 1 1 1 1 1 1 1 1 1 1 1 1	29/31  8 Avg 4 4.0 2 3.7 4 2.0 6 4.1 2 7.3 6 1.6 6 2.2 7 2.0 6 1.0 7 3.6 8 3.6 8 3.6	18/29  39 44 21 71 11 12 8 8 10 10 20 44	0 24 0 18 0 6 0 6 0 6 0 6 0 6 0 222 2 273 TD 2 2 1 1 0 0 0 0 0 0 0 0 6 0 6 0 6 0 6 0 6 0 6 0	Opponents  Butler: (33G, 45N, 44C (31G) (44N, 18G, 36N) 29G) (43G) (22G, 32N, Opponents: (39N) (50 (31G, 49N) (30G) (50G) (37G, 36N, 35G, SACKS records not available Oilers 50.0, Opponent TACKLES (Solo-Assis	1/1 1/1 6) (54G, 4 (31G, 50I , 32G) (31 N, 27G, 2 ) (34G, 46 18G) (47I ts 39.0	4/4 7/8 4B, 28G) N, 36G) ( G) (55N) 7N) (42N N, 28G) (	7/10 6/9 (22G, ) (44N) ) (20G, (45N, 2	3/8 3/9 40G, 46 ) (36N) ( , 26G, 4 25G) (30	1/4 1/2 6N, 55N) (39G, 3G, G, 40G)
B. Johnson Willis Alston Dawkins Hardeman Sawyer Whittington Oilers Opponents  RUSHING Coleman Willis Hardeman Dawkins Pastorini Burrough Hadl Taylor Hoopes LG B. Johnson Baker TM Butter	6 4 4 3 3 1 1 1 1 1 1 25 3 31	2 0 2 0 1 1 0 0	3 4 1 1 0 0 17 17 17 No 171 148 32 31 111 3 7 5 2 6 6 1 1	1 0 0 0 0 0 0 0 1 1 2 1 1 Ydsd 5445 114 61 45 222 111 110 6 2 2 0 0 0 0 0 0 0 0 0 0 0 0 0 0 0 0	29/31  8 Avg 4 4.0 2 3.7 4 2.0 6 4.1 2 7.3 6 1.6 6 2.2 7 2.0 6 1.0 7 3.6 8 3.6 8 3.6	18/29  39 44 21 71 11 12 8 8 10 10 20 44	0 24 0 18 0 6 0 6 0 6 0 6 0 6 0 222 2 273 TD 2 2 1 1 0 0 0 0 0 0 0 0 6 0 6 0 6 0 6 0 6 0 6 0	Opponents  Butler: (33G, 45N, 44C (31G) (44N, 18G, 36N) 29G) (43G) (22G, 32N, Opponents: (39N) (50 (31G, 49N) (30G) (50G) (37G, 36N, 35G, SACKS records not available Oilers 50.0, Opponent TACKLES (Solo-Assis	1/1 1/1 6) (54G, 4 (31G, 50I , 32G) (31 N, 27G, 2 ) (34G, 46 18G) (47I	4/4 7/8 4B, 28G) N, 36G) ( G) (55N) 7N) (42N N, 28G) (	7/10 6/9 (22G, ) (44N) ) (20G, (45N, 2	3/8 3/9 40G, 46 ) (36N) ( , 26G, 4 25G) (30	1/4 1/2 6N, 55N) (39G, 3G, G, 40G)
B. Johnson Willis Alston Dawkins Hardeman Sawyer Whittington Oilers Opponents  RUSHING Coleman Willis Hardeman Dawkins Pastorini Burrough Hadl Taylor Hoopes LG B. Johnson Baker TM Butter Oilers Opponents	6 4 4 3 3 1 1 1 1 1 1 25 3 31	2 0 2 0 1 1 1 0 0 6 13	3 4 1 1 0 0 0 1 1 7 1 7 1 7 1 7 1 1 4 8 3 2 2 6 6 1 1 1 4 1 6 5 4 0	1 0 0 0 0 0 0 0 1 1 2 1 1 1 1 1 1 1 1 1	29/31  5 Avg 4 4.00 2 3.7 4 3.6 6 2.0 6 1.6 6 1.0 6 1.0 6 2 20 6 0 0 7 3.6 7 3.6 7 4.1 7 5.0 7 5	18/29  Lg 39 34 21 7 11 12 8 8 10 10 2 0 444 69t	0 24 0 18 0 6 0 6 0 6 0 6 0 6 0 222 2 273 TD 2 2 2 1 1 1 0 0 0 0 0 0 6 0 6 0 6 6 0 6 6 0 6 0 6 0	Opponents  Butler: (33G, 45N, 44C (31G) (44N, 18G, 36N) 29G) (43G) (22G, 32N, Opponents: (39N) (50 26G) (31G, 49N) (30G) (50G) (37G, 36N, 35G, SACKS records not available Oilers 50.0, Opponent TACKLES (Solo-Assis records not available	1/1 1/1 3) (54G, 4 (31G, 50I 32G) (31I N, 27G, 2 I) (34G, 46 18G) (47I ts 39.0	4/4 7/8 4B, 28G) N, 36G) (G) (55N) TN) (42N N, 28G) (N) (29G,	7/10 6/9 (22G, ) (44N) ) (20G, 45N, 2 46G, 4	3/8 3/9 40G, 46 ( (36N) () , 26G, 4 (55G) (30	1/4 1/2 6N, 55N) 39G, 3G, 40G) N)
B. Johnson Willis Alston Dawkins Hardeman Sawyer Whittington Oilers Opponents  RUSHING Coleman Willis Hardeman Dawkins Pastorini Burrough Hadl Taylor Hoopes LG B. Johnson Baker TM Butter Oilers Opponents  PASSING	6 4 4 3 3 1 1 1 1 1 1 25 3 31	2 0 2 0 1 1 1 0 0 0 6 13	3 4 1 1 0 0 0 1 1 7 1 7 1 7 1 7 1 1 4 8 3 2 2 6 6 1 1 1 4 1 6 5 4 0	1 0 0 0 0 0 0 1 1 2 1 1 1 1 1 1 1 1 1 1	29/31  5 Avg 4 4.02  3.74  3.66  4.16  2.27  7.36  1.62  7.36  1.00  5.00  0.0	18/29  Lg 39 44 21 7 11 12 8 8 10 10 10 44 69t	0 24 0 18 0 6 0 6 0 6 0 6 0 6 0 222 2 273 TD 2 2 2 1 1 0 0 0 0 0 0 0 0 6 13	Opponents  Butler: (33G, 45N, 44C (31G) (44N, 18G, 36N) 29G) (43G) (22G, 32N, Opponents: (39N) (50 (50G) (37G, 36N, 35G, SACKS records not available Oilers 50.0, Opponent TACKLES (Solo-Assis records not available	1/1 1/1 3) (54G, 4 (31G, 50l 32G) (31. N, 27G, 2 (34G, 46 18G) (47l	4/4 7/8 4B, 28G) N, 36G) (G) (55N) 7N) (42N) N, 28G) (N) (29G,	7/10 6/9 (22G, ) (44N) ) (20G (45N, 2 46G, 4	3/8 3/9 40G, 46(36N) () , 26G, 4 (36N) (36N) (37N) (39N) (3N) (3N) (3N) (3N) (3N) (3N) (3N) (3	1/4 1/2 6N, 55N) 39G, 3G, 40G) N)
B. Johnson Willis Alston Dawkins Hardeman Sawyer Whittington Oilers Opponents  RUSHING Coleman Willis Hardeman Dawkins Pastorini Burrough Hadl Taylor Hoopes LG B. Johnson Baker TM Butler Oilers Opponents	6 4 4 3 3 1 1 1 1 1 1 25 3 31	2 0 2 0 1 1 1 0 0 0 6 13 Att 3309	3 4 1 1 0 0 0 1 7 17 17 17 148 32 31 1 11 3 7 7 5 2 6 6 1 1 416 540	1 0 0 0 0 0 0 0 1 1 2 1 1 4 5 4 2 2 2 1 1 1 1 1 1 1 1 1 1 1 1 1 1 1 1	29/31  S Avg 4 4.0  2 3.7  4 3.6  5 4.1  1.6  1.6  1.0  5 1.0  5 3.8  Pcc  54.0  54.0	18/29  Lg 39 44 21 7 11 12 8 8 10 10 10 44 69t  t Ya	0 24 0 18 0 6 0 6 0 6 0 6 0 6 222 2 273 TD 2 2 2 1 1 0 0 0 0 0 0 0 0 13	Opponents  Butler: (33G, 45N, 44C (31G) (44N, 18G, 36N) 29G) (43G) (22G, 32N, Opponents; (39N) (50 (50G) (37G, 36N, 35G, SACKS records not available Oilers 50.0, Opponent TACKLES (Solo-Assis records not available oilers 51.0, Opponent of the total of the	1/1 1/1 3) (54G, 4 (31G, 50l 32G) (31l N, 27G, 2 (34G, 46 18G) (47l ts 39.0 sts-Total)	4/4 7/8 4B, 28G) N, 36G) (6 5) (55N) 7N) (42N) N, 28G) (N) (29G,	7/10 6/9 (22G, ) (44N) ) (20G, 45N, 2 46G, 4	3/8 3/9 40G, 46 (36N) () , 26G, 4 (11N) (39	1/4 1/2 6N, 55N) 39G, 3G, 40G) N)
B. Johnson Willis Alston Dawkins Hardeman Sawyer Whittington Oilers Opponents  RUSHING Coleman Willis Hardeman Dawkins Pastorini Burrough Hadl Taylor Hoopes LG B. Johnson Baker TM Butter Oilers Opponents  PASSING Pastorini Hadl	6 4 4 3 3 1 1 1 1 1 1 25 3 31	2 0 2 0 1 1 1 0 0 0 6 13 3 309 113	3 4 1 1 0 0 0 1 7 17 17 17 148 32 31 1 11 3 7 7 5 2 6 6 1 1 416 540	1 0 0 0 0 0 0 0 1 1 2 1 1 1 1 1 1 1 1 1	29/31  5 Avg 4 4.0 2 3.7 4 3.6 6 2.1 6 4.1 2 7.3 6 1.0 6 2.0 6 0.0 6 2.0 7 0.0	18/29  Lg 39 44 21 7 11 12 8 8 10 10 2 0 44 69t  Ya	0 24 0 18 0 6 0 6 0 6 0 6 0 6 0 222 2 273 TD 2 2 2 1 1 1 0 0 0 0 0 0 0 0 0 0 0 0 13	Opponents	1/1 1/1 3) (54G, 4 (31G, 50I 32G) (31I N, 27G, 2 I) (34G, 46 18G) (47I ts 39.0	4/4 7/8 4B, 28G) N, 36G) (55N) 7N) (42N N, 28G) (N) (29G,	7/10 6/9 (22G, ) (44N) ) (20G (45N, 2 46G, 4 46G, 4	3/8 3/9 40G, 46 ( (36N) () , 26G, 4 ( (11N) (39) ( (11N) (39)	1/4 1/2 6N, 55N) 39G, 3G, 40G) N)
B. Johnson Willis Alston Dawkins Hardeman Sawyer Whittington Oilers Opponents  RUSHING Coleman Willis Hardeman Dawkins Pastorini Burrough Hadl Taylor Hoopes LG B. Johnson Baker TM Butler Oilers Opponents  PASSING Pastorini Hadl Coleman	6 4 4 3 3 1 1 1 1 1 1 25 3 31	2 0 2 0 1 1 1 0 0 0 6 13 3 1 1 1	3 4 1 1 0 0 0 1 7 17 17 17 148 32 31 1 11 3 7 7 5 2 6 6 1 1 416 540	1 0 0 0 0 0 0 0 1 1 2 1 1 2 2 2 2 2 2 2	29/31  S Avg 4 4.0 2 3.7 3.6 5 4.1 6 1.6 6 1.0 6 1.0 6 3.8 7 8 3.6 8 2 3.8 8 Pct 54.0 53.1	18/29  Lg 399 444 211 77 111 122 88 100 100 200 444 69t  TYA	0 24 0 18 0 6 0 6 0 6 0 6 0 6 0 222 2 273 TD 2 2 2 1 1 1 0 0 0 0 0 0 0 0 0 0 0 0 13	Opponents  Butler: (33G, 45N, 44C (31G) (44N, 18G, 36N) 29G) (43G) (22G, 32N, Opponents: (39N) (50 (31G, 49N) (30G) (50G) (37G, 36N, 35G, SACKS records not available Oilers 50.0, Opponent TACKLES (Solo-Assis records not available oilers 5.81 10 5.81 10 5.81 7 0.00 0	1/1 1/1 3) (54G, 4 (31G, 50l 32G) (31.1 N, 27G, 2 (34G, 46 18G) (47l ts 39.0 sts-Total)	4/4 7/8 4B, 28G) N, 36G) (G) (55N) TN) (42N) N, 28G) (N) (29G, N) (29G, T) (29G, T) (69t) 67t 69t	7/10 6/9 (22G, ) (44N) ) (20G, 45N, 2 46G, 4 15/123 0/0	3/8 3/9 40G, 46(36N) () , 26G, 4 (36N) () , 26G, 4 (36N) (30N) (3N) (3N) (3N) (3N) (3N) (3N) (3N) (3	1/4 1/2 6N, 55N) 39G, 3G, 40G) N) ting 68.6 60.9 0.0
B. Johnson Willis Alston Dawkins Hardeman Sawyer Whittington Oilers Opponents  RUSHING Coleman Willis Hardeman Dawkins Pastorini Burrough Hadl Taylor Hoopes LG B. Johnson Baker TM Butter Oilers Opponents  PASSING Pastorini Hadl Coleman Oilers	6 4 4 3 3 1 1 1 1 1 1 2 5 3 3 1	2 0 2 0 1 1 1 0 0 0 6 13	3 4 1 1 0 0 0 1 7 17 17 17 148 32 31 1 11 3 7 7 5 2 6 6 1 1 416 540	1 0 0 0 0 0 0 0 1 1 2 1 1 45 684 542 114 61 61 62 20 20 72 Cmp 167 60 0 0 227	29/31  S Avg 4 4.0 2 3.7 4 1.2 5 4.1 5 2 7.3 6 1.2 6 1.2 6 1.2 6 2 20 7 0 0 8 3.6 7 3.8  Pcc 53.1 0.0 53.7	18/29  Lg 39 44 21 7 11 12 18 8 8 10 10 0 44 69t  Ya	0 24 0 18 0 6 0 6 0 6 0 6 0 6 0 222 2 273 TD 2 2 2 1 1 0 0 0 0 0 0 0 0 0 13	Opponents	1/1 1/1 1/1 3) (54G, 4 (31G, 50l 32G) (31I) N, 27G, 2 (34G, 46 18G) (47l ts 39.0 sts-Total)	4/4 7/8  4B, 28G) N, 36G) (6  G) (55N)  TN) (42N) N, 28G) (1  N) (29G,  1  67t 69t 0  69t	7/10 6/9 (22G, ) (44N) ) (20G, 45N, 2 46G, 4 15/123 15/123 15/123 10/3 39/357	3/8 3/9 40G, 46 (36N) (1 , 26G, 4 11N) (39	1/4 1/2 6N, 55N) 39G, 3G, 40G) N) ting 68.6 60.9 0.0 65.4
B. Johnson Willis Alston Dawkins Hardeman Sawyer Whittington Oilers Opponents  RUSHING Coleman Willis Hardeman Dawkins Pastorini Burrough Hadl Taylor Hoopes LG B. Johnson Baker TM Butler Oilers Opponents  PASSING Pastorini Hadl Coleman	6 4 4 3 3 1 1 1 1 1 1 2 5 3 3 1	2 0 2 0 1 1 1 0 0 0 6 13 3 1 1 1	3 4 1 1 0 0 0 1 7 17 17 17 148 32 31 1 11 3 7 7 5 2 6 6 1 1 416 540	1 0 0 0 0 0 0 0 1 1 2 1 1 2 2 2 2 2 2 2	29/31  S Avg 4 4.0 2 3.7 3.6 5 4.1 6 1.6 6 1.0 6 1.0 6 3.8 7 8 3.6 8 2 3.8 8 Pct 54.0 53.1	18/29  Lg 39 44 21 7 11 12 18 8 8 10 10 0 44 69t  Ya	0 24 0 18 0 6 0 6 0 6 0 6 0 6 0 222 2 273 TD 2 2 2 1 1 1 0 0 0 0 0 0 0 0 0 0 0 0 13	Opponents	1/1 1/1 3) (54G, 4 (31G, 50l 32G) (31.1 N, 27G, 2 (34G, 46 18G) (47l ts 39.0 sts-Total)	4/4 7/8  4B, 28G) N, 36G) (6  G) (55N)  TN) (42N) N, 28G) (1  N) (29G,  1  67t 69t 0  69t	7/10 6/9 (22G, ) (44N) ) (20G, 45N, 2 46G, 4 15/123 0/0	3/8 3/9 40G, 46 (36N) (1 , 26G, 4 11N) (39	1/4 1/2 6N, 55N) 39G, 3G, 40G) N) ting 68.6 60.9 0.0

#### **USUAL STARTING LINEUP** OFFENSE Ken Burrough (00) WR Greg Sampson (73) Kevin Hunt (72) LT LG Conway Hayman (70) Carl Mauck (55) C RG Ed Fisher (60) RT TE WR Elbert Drungo (75) Mack Alston (82) Billy Johnson (84) Dan Pastorini (7) John Hadl (21) RB Ronnie Coleman (47) Fred Willis (44) FB **DEFENSE** Tody Smith (85) LE Al Burton (68) Curley Culp (78) Elvin Bethea (65) Ted Washington (59) NT RE OLB ILB Steve Kiner (57) Gregg Bingham (54) Robert Brazile (52) Willie Alexander (19) ILB OLB LCB RCB Zeke Moore (22) SS FS Mike Reinfeldt (37) C.L. Whittington (38) **SPECIALISTS** Skip Butler (2) Dan Pastorini (7) Pro Bowl GM/Head Coach: Bum Phillips Asst. Coaches: King Hill (off. coord./QB), Ed Biles (def.

coord.), Andy Bourgeois (off. backs), Ken McCullough (OL), Richie Petitbon (DB), Wade Phillips (LB), Fran Polsfoot (WR), George Rice (DL), Walt Schlinkman (ST)

FC EAST	w	L	Т	PCT.
Baltimore	11	3	0	.786
* New England	11	3	0	.786
Miami	6	8	0	.429
N.Y. Jets	3	11	0	.214
Buffalo	2	12	0	.143
FC CENTRAL	w	L	T	PCT.
Pittsburgh	10	4	0	.714
Cincinnati	10	4	0	.714
Cleveland	9	5	0	.643
Houston	5	9	0	.357
C WEST	W	L	Т	PCT.
Oakland	13	1	0	.929
Denver	9	5	0	.643
San Diego	6	8	0	.429
Kansas City	5	9	0	.357
Tampa Bay	0	14	0	.000
NATIONAL FOOT	BALL C	ONFERE	NCE ST	ANDING
	BALL C	ONFERE	NCE ST	ANDING
C EAST Dallas	w	L	т	PCT.
C EAST Dallas	<b>W</b> 11	<b>L</b> 3	<b>T</b> 0	<b>PCT.</b> .786
C EAST Dallas Washington	<b>W</b> 11 10	L 3 4	<b>T</b> 0 0	PCT. .786 .714
C EAST Dallas Washington St. Louis	<b>W</b> 11 10	L 3 4 4	<b>T</b> 0 0 0	PCT. .786 .714 .714
C EAST Dallas Washington St. Louis Philadelphia N.Y. Giants	W 11 10 10	L 3 4 4	<b>T</b> 0 0 0 0	PCT. .786 .714 .714
C EAST Dallas Washington St. Louis Philadelphia N.Y. Giants	W 11 10 10 4 3	L 3 4 4 10	T 0 0 0 0 0 0 0	PCT. .786 .714 .714 .286 .214
C EAST Dallas Washington St. Louis Philadelphia N.Y. Giants C CENTRAL	W 11 10 10 4 3 W	L 3 4 4 10 11 L	T 0 0 0 0 0	PCT. .786 .714 .714 .286 .214 PCT.
C EAST Dallas Washington St. Louis Philadelphia N.Y. Giants C CENTRAL Minnesota Chicago Detroit	W 11 10 10 4 3 W	L 3 4 4 10 11 L 2	T 0 0 0 0 0 T 1	PCT. .786 .714 .714 .286 .214 PCT.
Washington St. Louis Philadelphia N.Y. Giants C CENTRAL Minnesota Chicago Detroit Green Bay	W 11 10 10 4 3 W 11 7	L 3 4 4 10 11 L 2	T 0 0 0 0 0 T 1 0	PCT786 .714 .714 .286 .214 PCT821 .500 .429
C EAST Dallas Washington St. Louis Philadelphia N.Y. Giants C CENTRAL Minnesota Chicago Detroit Green Bay	W 11 10 10 4 3 W 11 7	L 3 4 4 10 11 L 2 7 8	T 0 0 0 0 T 1 0 0	PCT786 .714 .714 .286 .214 PCT821 .500 .429
C EAST Dallas Washington St. Louis Philadelphia N.Y. Giants C CENTRAL Minnesota Chicago Detroit Green Bay C WEST Los Angeles	W 11 10 10 4 3 W 11 7 6 5	L 3 4 4 10 11 L 2 7 8 9	T 0 0 0 0 T 1 0 0 T 1	PCT786 .714 .714 .286 .214 PCT821 .500 .429
C EAST Dallas Washington St. Louis Philadelphia N.Y. Giants C CENTRAL Minnesota Chicago Detroit Green Bay C WEST	W 11 10 10 4 3 W 11 7 6 5	L 3 4 4 10 11 L 2 7 8 9 L	T 0 0 0 0 T 1 0 0 T T	PCT786 .714 .714 .286 .214 PCT821 .500 .429 .357
C EAST Dallas Washington St. Louis Philadelphia N.Y. Giants C CENTRAL Minnesota Chicago Detroit Green Bay C WEST Los Angeles	W 11 10 10 4 3 W 11 7 6 5 W	L 3 4 4 10 11 L 2 7 8 9 L 3	T 0 0 0 0 T 1 0 0 T 1	PCT786 .714 .714 .286 .214 PCT821 .500 .429 .357 PCT.
C EAST Dallas Washington St. Louis Philadelphia N.Y. Giants C CENTRAL Minnesota Chicago Detroit Green Bay C WEST Los Angeles San Francisco	W 11 10 10 4 3 W 11 7 6 5 W 10 8	L 3 4 4 10 11 L 2 7 8 9 L 3 6	T 0 0 0 0 0 T 1 0 0 T 1 0 0	PCT786 .714 .714 .286 .214 PCT821 .500 .429 .357 PCT750

# 1975 SEASON (10-4 REGULAR SEASON, 0-0 PLAYOFFS) • 3RD PLACE AFC CENTRAL

					10	,	OL	~	SO
DATE	OPPO	ONEN	т	sc	ORE		W/L		ATT
Sep. 21	at Nev				7-0		W	Ę	51,934
Sep. 28	SAN I			(	33-17		W		33,765
Oct. 5	CINC	INNAT	П		19-21		L		12,412
Oct. 12	at Cle				40-10		W		16,531
Oct. 19	WASH				13-10		W		19,566
Oct. 26	DETR				24-8		W		16,904
Nov. 2	at Kar		`itv		17-13		W		52,989
Nov. 9	at Pitt				17-13 17-24		Ľ		19,460
Nov. 16	MIAM				20-19		w		
			011	4					18,892
Nov. 24	PITTS				9-32		L		19,947
Nov. 30	at Cin				19-23		L		16,128
Dec. 7	at Sar		ICISCO		27-13		W		14,015
Dec. 14	at Oal				27-26		W		50,719
Dec. 21	CLEV	ELAN	ID	2	21-10		W	4	13,770
					TITA	NS			OPP
Total First [	Downs					234			264
Rushing	g					121			104
Passing	1					90			137
Penalty						23			23
3rd Dov		le/Att			72/	203		7	78/205
3rd Dov						35.5			38.0
4th Dov		le/Att							
4th Dov									
Possession					2/	:17			21:26
Total Net Ya						937			4137
Avg. Pe		7				31.2			295.5
Total Pl						900			952
Avg. Pe						4.4			4.3
Net Yards F						068			1680
Avg. Pe	er Game	9			14	17.7			120.0
Total Ru	ushes					526			498
Net Yards F	assing	ı			1	869			2457
Avg. Pe	er Game	•			13	3.5			175.5
Sacked					27/	230		4	15/343
Gross Y						099			2800
					347/			40	09/235
Λ# /Cor									
Att./Cor		4						-10	
Comple	tion Pc					7.6		-10	57.5
Comple Had Into	etion Pc ercepte				4	17.6 17			57.5 24
Comple Had Inte Punts/Aver	etion Po ercepte <b>age</b>				74/3	17.6 17 <b>19.3</b>		7	57.5 24 <b>3/41.0</b>
Comple Had Into	etion Po ercepte <b>age</b>				4	17.6 17 <b>19.3</b>		7	57.5 24
Comple Had Inte Punts/Aver	etion Po ercepte age g Avg.				74/3	17.6 17 19.3 12.3		7	57.5 24 <b>3/41.0</b>
Comple Had Inte Punts/Avera Net Punting	etion Por ercepte age g Avg. ards	d			74/3 74/3 100/	17.6 17 19.3 12.3		7	57.5 24 <b>3/41.0</b> <b>3/30.5</b>
Comple Had Into Punts/Avera Net Punting Penalties/Y	etion Po ercepte age g Avg. ards all Lost	d			74/3 74/3 100/	17.6 17 19.3 12.3 1849		7	57.5 24 <b>3/41.0</b> <b>3/30.5</b> <b>90/871</b>
Comple Had Inte Punts/Avers Net Punting Penalties/Y Fumbles/Ba	etion Po ercepte age g Avg. ards all Lost	d			74/3 74/3 100/	17.6 17 <b>89.3</b> <b>82.3</b> <b>849</b> <b>8/17</b>		7	57.5 24 <b>3/41.0</b> <b>3/30.5</b> <b>90/871</b> <b>38/19</b>
Comple Had Into Punts/Avera Net Punting Penalties/Y. Fumbles/Ba Touchdown Rushing	etion Po ercepte age g Avg. ards all Lost as	d			74/3 74/3 100/	17.6 17 89.3 82.3 849 8/17 34		7	57.5 24 <b>3/41.0</b> <b>3/30.5</b> <b>90/871</b> <b>38/19</b> <b>27</b>
Comple Had Into Punts/Avera Net Punting Penalties/Y Fumbles/Ba Touchdown	etion Po ercepte age g Avg. ards all Lost as	d			74/3 74/3 100/	17.6 17 19.3 12.3 1849 18/17 34 14		7	57.5 24 <b>3/41.0</b> <b>3/30.5</b> <b>90/871</b> <b>38/19</b> <b>27</b>
Comple Had Int Punts/Aver Net Punting Penalties/Y Fumbles/Ba Touchdowr Rushing Passing Returns	etion Poercepte age g Avg. ards all Lost as	d :			74/3 74/3 100/ 28	17.6 17 39.3 32.3 849 8/17 34 14 14 6		7 7 9	57.5 24 <b>3/41.0</b> <b>3/30.5</b> <b>90/871</b> <b>38/19</b> <b>27</b> 13 14
Comple Had Int Punts/Aver Net Punting Penalties/Y Fumbles/Ba Touchdowr Rushing Passing Returns	etion Poercepte age g Avg. ards all Lost as	d	2 84	8	74/3 74/3 100/	17.6 17 89.3 82.3 849 8/17 34 14	c	7	57.5 24 <b>3/41.0</b> <b>3/30.5</b> <b>90/871</b> <b>38/19</b> <b>27</b> 13 14
Comple Had Int Punts/Aver. Net Punting Penalties/Y Fumbles/Ba Touchdowr Rushing Passing Returns BY PERIOD Oilers	etion Pc ercepte age g Avg. ards all Lost ns g	d :			74/3 74/3 100/ 28	17.6 17 39.3 32.3 849 8/17 34 14 14 6	C	7 7 9	57.5 24 <b>3/41.0</b> <b>3/30.5</b> <b>90/871</b> <b>38/19</b> <b>27</b> 13 14 0
Comple Had Int Punts/Aver. Net Punting Penalties/Y Fumbles/Ba Touchdowr Rushing Passing Returns  BY PERIOD Oilers Opponents	etion Pc ercepte age g Avg. ards all Lost ns g	d	84		74/3 74/3 100/ 28	17.6 17 189.3 12.3 1849 177 34 14 14 6	FG	7 7 9 9	57.5 24 3/41.0 3/30.5 90/871 38/19 27 13 14 0 PTS 293 226
Comple Had Interpretation Punts/Aver- Net Punting Penalties/Y Fumbles/Ba Touchdowr Rushing Passing Returns BY PERIOD Oilers Opponents SCORING	etion Pc ercepte age g Avg. ards all Lost as g	1 49 37	84 100	2	74/3 74/3 100/ 28 3 31	17.6 17 19.3 12.3 1849 14 14 6 79 64		77 77 9	57.5 24 3/41.0 3/30.5 90/871 38/19 27 13 14 0 PTS 293 226
Comple Had Int Punts/Aver. Net Punting Penalties/Y Fumbles/Ba Touchdown Rushing Passing Returns BY PERIOD Oilers Opponents SCORING Butler	etion Poercepte age g Avg. cards all Lost is S	1 49 37 RU	84 100 PA 0	<b>RT</b> 0	74/3 74/3 100/3 28 3 3 125	17.6 17 19.3 12.3 1849 14 14 6 79 64	FG	77 77 99 99 99 99 99 99 99 99 99 99 99 9	57.5 24 3/41.0 3/30.5 90/871 38/19 27 13 14 0 PTS 293 226 TP 85
Comple Had Int Punts/Aver Net Punting Penalties/Y Fumbles/Ba Touchdowr Rushing Passing Passing Passing Opponents SCORING Butler Burrough	etion Poercepte age g Avg. ards alls SS	1 49 37 RU 0 0	84 100 PA 0 8	<b>RT</b> 0 0	74/3 74/3 100/3 28 3 3 125	17.6 17 19.3 12.3 1849 14 14 6 79 64	FG	77 77 9 9 9 9 9 9 9 9 9 9 9 9 9 9 9 9 9	57.5 24 3/41.0 3/30.5 90/871 38/19 27 13 14 0 PTS 293 226 FP 85 48
Comple Had Int Punts/Aver Net Punting Penalties/Y Fumbles/Bi Touchdowr Rushing Passing Returns BY PERIOD Oilers Opponents SCORING Butler Burrough Coleman	etion Poercepte age g Avg. ards all Lost s S S TD 0 8 5	1 49 37 RU 0 0 5	84 100 PA 0 8 0	RT 0 0 0 0	74/3 74/3 100/3 28 3 3 125	17.6 17 19.3 12.3 1849 14 14 6 79 64	FG	77 77 99 0 0 0 S	57.5 24 3/41.0 3/30.5 90/871 38/19 27 13 14 0 PTS 293 226 FP 85 48 3 30
Comple Had Interpretation Punts/Aver Net Punting Penalties/Y Fumbles/Ba Touchdowr Rushing Passing Returns By PERIOD Oilers Opponents Burrough Coleman Hardeman	etion Poercepte age g Avg. ards all Lost as g g g g S S S S S S S S S S S S S S S	1 49 37 RU 0 0 5 5	84 100 PA 0 8 0 0	RT 0 0 0 0 0 0	74/3 74/3 100/3 28 3 3 125	17.6 17 19.3 12.3 1849 14 14 6 79 64	FG	77 77 99 00 00 00 00 00 00 00 00 00 00 00 00	57.5 24 3/41.0 3/30.5 90/871 38/19 27 13 14 0 PTS 293 226 5 TP 85 48 0 30 30
Comple Had Interpretation Punts/Aver Net Punting Penalties/Y Fumbles/Ba Touchdowr Rushing Passing Returns  BY PERIOD Oillers Opponents Burrough Coleman Hardeman Johnson	etion Poercepte age gg Avg. ards all Lost as gg gs S	1 49 37 RU 0 0 5 5	84 100 PA 0 8 0 0	RT 0 0 0 0 0 4	74/3 74/3 100/3 28 3 3 125	17.6 17 19.3 12.3 1849 14 14 6 79 64	FG	77 77 9 9 9 9 9 9 9 9 9 9 9 9 9 9 9 9 9	57.5 24 3/41.0 3/30.5 90/871 38/19 27 13 14 0 PTS 293 226 TP 0 85 0 30 0 30 0 30
Comple Had Int Punts/Aver Net Punting Penalties/Y Fumbles/Ba Touchdown Rushing Passing Passing Passing Opponents SCORING Butter Burrough Coleman Hardeman Johnson Alston	etion Poercepte age g Avg. ards ards g S S TD 0 8 5 5 4	1 49 37 RU 0 0 5 5 0 0	84 100 PA 0 8 0 0 1 4	RT 0 0 0 0 0 4 0 0	74/3 74/3 100/3 28 3 3 125	17.6 17 19.3 12.3 1849 14 14 6 79 64	FG	77 77 9 9 9 9 9 9 9 9 9 9 9 9 9 9 9 9 9	57.5 24 3/41.0 3/30.5 500/8711 38/19 27 13 144 0 0 PTS 293 226 5 TP 85 4 48 8 3 0 3 0 0 3 0 0 2 4
Comple Had Int Punts/Aver Net Punting Penalties/Y Fumbles/Ba Touchdown Rushing Passing Passing Passing Opponents SCORING Butter Burrough Coleman Hardeman Johnson Alston	etion Poercepte age gg Avg. ards all Lost ss gg SS  TD 0 8 5 5 5 4 2	1 49 37 RU 0 0 5 5 0 0 0 2	84 100 PA 0 8 0 0	RT 0 0 0 0 0 4	74/3 74/3 100/3 28 3 3 125	17.6 17 19.3 12.3 1849 14 14 6 79 64	FG	77 77 9 9 9 9 9 9 9 9 9 9 9 9 9 9 9 9 9	57.5 24 3/41.0 3/30.5 500/8711 38/19 27 13 144 0 0 PTS 293 226 5 TP 85 4 48 8 3 0 3 0 0 3 0 0 2 4
Comple Had Intellement Punts/Aver Net Punting Penalties/Y Fumbles/B Touchdowr Rushing Passing Returns BY PERIOD Oilers Opponents Burrough Coleman Hardeman Johnson Alston Willis	etion Poercepte age g Avg. ards ards g S S TD 0 8 5 5 4	1 49 37 RU 0 0 5 5 0 0	84 100 PA 0 8 0 0 1 4	RT 0 0 0 0 0 4 0 0	74/3 74/3 100/3 28 3 3 125	17.6 17 19.3 12.3 1849 14 14 6 79 64	FG	77 77 9 9 9 9 9 9 9 9 9 9 9 9 9 9 9 9 9	57.5 244 3/41.0 3/30.5 500/871 38/19 27 13 14 0  PTS 293 226 TP 85 48 30 30 30 30 30 24 12
Comple Had Interpretation Punts/Aver Net Punting Penalties/Y Fumbles/Bi Touchdowr Rushing Passing Returns BY PERIOD Oilers Opponents SCORING Burler Burrough Coleman Hardeman Johnson Alston Willis Rodgers	etion Poercepte age gg Avg. ards all Lost ss gg SS  TD 0 8 5 5 5 4 2	1 49 37 RU 0 0 5 5 0 0 0 2	84 100 PA 0 8 0 0 1 4 0	RT 0 0 0 0 4 0 0 0 0	74/3 74/3 100/3 28 3 3 125	17.6 17 19.3 12.3 1849 14 14 6 79 64	FG	77 77 9 9 9 9 9 9 9 9 9 9 9 9 9 9 9 9 9	57.5 244 3/41.0 3/30.5 5 293 226 5 TP 8 85 4 48 3 0 3 0 3 0 3 0 3 0 3 0 3 0 3 0 3 0 3 0
Comple Had Intel Punts/Aver. Net Punting Penalties/Y Fumbles/Ba Touchdowr Rushing Passing Returns  BY PERIOD Oilers Opponents  SCORING Butler Burrough Coleman Hardeman Johnson Alston Willis Rodgers Culp	tition Pc errecepte age g y Avg. ards ards ards ards ards ards ards ards	1 49 37 RU 0 0 5 5 0 0 2 1 0	84 100 PA 0 8 0 0 1 4 0 0	PT 0 0 0 0 4 0 0 0 1	74/3 74/3 100/3 28 3 3 125	17.6 17 19.3 12.3 1849 14 14 6 79 64	FG	77 77 9 9 9 9 9 9 9 9 9 9 9 9 9 9 9 9 9	57.5 24 3/41.0 3/41.0 5 24 3/41.0 6 27 13 38/19 27 13 14 0  PTS 293 226 5 TP 85 488 63 30 30 30 30 40 11 24 11 28 86 66
Comple Had Intel Punts/Aver. Net Punting Penalties/Y Fumbles/Ba Touchdowr Rushing Passing Returns BY PERIOD Oilers Opponents SCORING Butler Burrough Coleman Hardeman Johnson Alston Willis Rodgers Culp Germany	tition Poerceptie age g Avg. ards large g Avg. ards ss  TD  0  8  5  5  4  2  1  1	1 49 37 RU 0 0 5 5 0 0 0 2 1 1 0 0	84 100 PA 0 8 0 0 1 4 0 0 0 0	PT 0 0 0 0 0 4 0 0 0 1 1 1	74/3 74/3 100/3 28 3 3 125	17.6 17 19.3 12.3 1849 14 14 6 79 64	FG	77 77 9 9 9 9 9 9 9 9 9 9 9 9 9 9 9 9 9	57.5 24 37 36 37 38 37 37 38 37 38 37 38 37 38 37 38 37 38 37 38 37 38 37 38 37 38 37 38 37 38 37 38 37 38 37 38 37 38 37 38 37 38 37 37 37 37 37 37 37 37 37 37 37 37 37
Comple Had Intellement Punts/Aver. Net Punting Penalties/Y Fumbles/Bas Touchdown Rushing Passing Returns Person Pe	tition Poerceptie agge g Avg. ards g Avg. ards g SS  TD 0 8 5 5 4 2 1 1 1	1 49 37 RU 0 0 5 5 0 0 2 1 1 0 0 1	84 100 PA 0 8 0 0 1 4 0 0 0 0 0	RT 0 0 0 0 4 0 0 0 1 1 0 0 0 0 0 0 0 0 0 0	74/3 74/3 100/3 28 3 3 125	17.6 17 19.3 12.3 1849 14 14 6 79 64	FG	77 77 9 9 0 0 0 0 0 0 0 0 0 0 0 0 0 0 0	57.5 24 37 33 30 5 30 87 1 38 1 9 8 5 8 1 9 8 1
Comple Had Int Punts/Aver. Net Punting Penalties/Y Fumbles/Ba Touchdown Rushing Passing Returns  BY PERIOD Oilers Opponents  SCORING Butler Burrough Coleman Hardeman Johnson Alston Willis Rodgers Culp Germany Pastorini Sawyer	tition Poerceptie agge  j Avg. ards j Avg. ards s s s TD 0 8 5 5 4 2 1 1 1 1	1 49 37 RU 0 0 5 5 5 0 0 2 1 0 0 1 0	84 100 PA 0 8 0 0 1 1 4 0 0 0 0 0 0	RT 0 0 0 0 4 0 0 0 1 1 0 0 0 0	74/3 74/3 100/3 28 3 3 125	17.6 17 19.3 12.3 1849 14 14 6 79 64	FG	77 77 9 9 0 0 0 0 0 0 0 0 0 0 0 0 0 0 0	57.5 24 3/41.0 3/3/30.5 500/871 38/19 27 1338/19 27 293 226 5 TP 85 488 30 30 30 30 244 122 86 66 66 66 66
Comple Had Interpretation Punts/Avers Net Punting Penalties/Y Fumbles/Ba Touchdowr Rushing Passing Returns  BY PERIOD Oilers Opponents SCORING Butler Burrough Coleman Hardeman Johnson Alston Willis Reodgers Culp Germany Pastorini Sawyer Bethea	tition Poerceptie age 3 Avg. ards ards ards b 3 S  TD 0 0 8 5 5 5 4 2 1 1 1 1 0	1 49 37 RU 0 0 5 5 0 0 0 2 1 0 0 0 0	84 100 PA 0 8 0 0 1 4 0 0 0 0 0 0 0	RT 0 0 0 0 4 0 0 0 1 1 0 0 0 0 0 0 0	74/3 74/3 1000/2 28 3 3 3 3 3 3/5 55	17.6 17 189.3 12.3 1849 18/17 34 14 14 6 79 64	<b>FG</b> 18/30	777799 O O O O O O O O O O O O O O O O O	57.5 42.4 43/41.0 3/30.5 50/671 1 38/19 27 1 3 38/19 27 1 3 38/19 27 1 3 3 226 5 5 7 1 4 4 5 5 6 5 6 5 7 1 4 5 6 6 6 6 6 6 6 6 6 6 6 6 6 6 6 6 6 6
Comple Had Intellement Punts/Aver. Net Punting Penalties/Y Fumbles/Bas Touchdown Rushing Passing Returns Person Pe	tition Poerceptie agge g Avg. ards g Avg. ards s g g 0 8 5 5 1 1 1 1 1 0 34	1 49 37 RU 0 0 5 5 0 0 0 2 1 1 0 0 0 1 1 1 1 1 1 1 1 1 1 1	84 100 PA 0 8 0 0 1 4 0 0 0 0 0 0 1 1 4 0 0 0 1 1 0 0 0 0	RT 0 0 0 0 4 0 0 1 1 0 0 0 0 6	74/3 74/3 100// 28 3 3 3 3 3 3 3 3 3 3 3 3 3 3 3 3 3 3	17.6 17 19.3 12.3 1849 14 14 6 4 79 64 T 134	FG 18/30	77 77 9 9 9 9 9 9 9 9 9 9 9 9 9 9 9 9 9	57.5 24 3/41.0 3/3/30.5 5 293 206 38/19 27 13 14 0 293 226 5 19 85 48 80 30 30 30 30 30 30 30 66 66 66 66 66 66 66 66 66 66 66 66 66
Comple Had Intellement Punts/Aver. Net Punting Penalties/Y Fumbles/Bas Touchdown Rushing Passing Returns Person Pe	tition Poerceptie agge g Avg. ards g Avg. ards s g g 0 8 5 5 1 1 1 1 1 0 34	1 49 37 RU 0 0 5 5 0 0 0 2 1 0 0 0 0	84 100 PA 0 8 0 0 1 4 0 0 0 0 0 1 0 0 1 1 4 0 0 0 1 1 1 1	RT 0 0 0 0 4 0 0 0 1 1 0 0 0 0 0 0 0	74/3 74/3 1000/2 28 3 3 3 3 3 3/5 55	17.6 17 19.3 12.3 1849 14 14 6 4 79 64 T 134	<b>FG</b> 18/30	77 77 9 9 9 9 9 9 9 9 9 9 9 9 9 9 9 9 9	57.5 42.0 43.43.0 57.5 67.5 67.5 67.5 67.5 67.5 67.5 67.5
Comple Had Intellectual Punts/Aver. Net Punting Penalties/Y Fumbles/Bas Touchdown Rushing Passing Returns  BY PERIOD Oilers Opponents  SCORING Butler Burrough Coleman Hardeman Johnson Alston Willis Rodgers Culp Germany Pastorini Sawyer Bethea Oilers Opponents  RUSHING	tition Poerceptie agge g Avg. ards g Avg. ards s g g 0 8 5 5 1 1 1 1 1 0 34	1 49 37 RU 0 0 5 5 0 0 0 2 1 1 0 0 0 1 1 1 1 1 1 1 1 1 1 1	84 100 PA 0 8 0 0 1 4 0 0 0 0 0 1 0 0 1 1 4 0 0 0 1 1 1 0 0 0 1 1 0 0 0 1 0 0 0 1 0	RT 0 0 0 0 4 0 0 0 1 1 1 0 0 0 0 0 0 0 0 0	74/3 74/3 100/ 28 3 3 11 25 PA 31/3	17.6 17.89.3 12.3 12.3 12.3 14.1 14.6 14.7 14.6 14.7 14.6 14.7 15.4 14.6 14.7 15.4 16.4 16.4 16.4 16.4 16.4 16.4 16.4 16	FG 18/30	77 77 9 9 0 0 0 0 0 0 0 0 0 0 0 0 0 0 0	57.5 43.41.0 57.5 57.5 57.5 57.5 57.5 57.5 57.5 57
Comple Had Intellement Punts/Aver. Net Punting Penalties/Y Fumbles/Bat Touchdown Rushing Returns Penalties/Y Getwin Passing Returns Opponents  SCORING Butler Burrough Coleman Hardeman Johnson Alston Willis Rodgers Culp Germany Pastorini Sawyer Bethea Oilers Opponents  RUSHING Coleman	tition Poerceptie agge g Avg. ards g Avg. ards s g g 0 8 5 5 1 1 1 1 1 0 34	1 49 37 RU 0 0 5 5 0 0 0 2 1 1 0 0 0 1 1 1 1 1 1 1 1 1 1 1	84 100 PA 0 8 0 0 1 4 0 0 0 0 0 1 0 0 1 1 4 1 0 0 1 1 1 1	22 RT 0 0 0 0 0 4 0 0 0 0 1 1 1 0 0 0 0 0 0 0	74/3 74/3 100// 28 3 3 3 11/3 31/3 21/2	17.6 17 19.3 12.3 12.3 12.3 14.1 14.1 6 4 79 64 1 1 34 1 1 1 1 1 1 1 1 1 1 1 1 1 1 1 1	FG 18/30 18/30 13/23 L 4	77 7 9 9 9 9 9 9 9 9 9 9 9 9 9 9 9 9 9	57.5   57.5   3/41.0   3/41.0   3/43.0   57.5   3/41.0   3/41.0   7   7   7   7   7   7   7   7   7
Comple Had Inter Punts/Aver. Net Punting Penalties/Y Fumbles/Ba Touchdown Rushing Passing Returns  BY PERIOD Oilers Opponents  SCORING Butler Burrough Coleman Hardeman Johnson Alston Willis Rodgers Culp Germany Pastorini Sawyer Bethea Oilers Opponents  RUSHING Coleman Hardeman Hardeman	tition Poerceptie agge g Avg. ards g Avg. ards s g g 0 8 5 5 1 1 1 1 1 0 34	1 49 37 RU 0 0 5 5 0 0 0 2 1 1 0 0 0 1 1 1 1 1 1 1 1 1 1 1	84 100 PA 0 8 0 0 1 4 0 0 0 0 0 1 0 1 1 4 0 0 0 1 1 1 0 0 1 1 0 1 1 1 1	2 RT 0 0 0 0 0 4 0 0 0 0 1 1 1 0 0 0 0 0 6 0 0 Ydd 79 64	74/3 74/3 100/0 28 3 3 3 3 3 3 3 3 3 3 3 3 3 3 3 3 3 3	17.6 17.8 19.3 18.49 19.1 14.1 14.6 17.7 18.4 19.6 19.6 19.6 19.6 19.6 19.6 19.6 19.6	FG 18/30 18/30 13/23 L	77 77 9 9 9 9 9 9 9 9 9 9 9 9 9 9 9 9 9	57.5
Comple Had Intellement of the August Part of the August Passing Penalties/Y Fumbles/Bat Touchdown Rushing Returns Passing Pass	tition Poerceptie agge g Avg. ards g Avg. ards s g g 0 8 5 5 1 1 1 1 1 0 34	1 49 37 RU 0 0 5 5 0 0 0 2 1 1 0 0 0 1 1 1 1 1 1 1 1 1 1 1	84 100 PA 0 8 0 0 1 4 0 0 0 0 0 1 0 0 1 1 4 1 0 0 1 1 1 1	22 RT 0 0 0 0 0 4 0 0 0 0 1 1 1 0 0 0 0 0 0 0	74/3 74/3 100/0 28 3 3 3 3 3 3 3 3 3 3 3 3 3 3 3 3 3 3	17.6 17 19.3 12.3 12.3 12.3 14.1 14.1 6 4 79 64 1 1 34 1 1 1 1 1 1 1 1 1 1 1 1 1 1 1 1	FG 18/30 18/30 13/23 L	77 7 9 9 9 9 9 9 9 9 9 9 9 9 9 9 9 9 9	57.5 43.3 43.0 5.5 6.5 6.5 6.5 6.5 6.5 6.5 6.5 6.5 6.5
Comple Had Interpretation Punts/Aver Net Punting Penalties/Y Fumbles/Ba Touchdowr Rushing Passing Returns Opponents SCORING Butler Burrough Coleman Hardeman Johnson Alston Willis Rodgers Culp Germany Pastorini Sawyer Bethea Oilers Opponents RUSHING Coleman Hardeman Millis Rodgers Culp Returns Rodgers Rodge	tition Poerceptie agge g Avg. ards g Avg. ards s g g 0 8 5 5 1 1 1 1 1 0 34	1 49 37 RU 0 0 5 5 0 0 0 2 1 1 0 0 0 1 1 1 1 1 1 1 1 1 1 1	84 100 PA 0 8 0 0 1 4 0 0 0 0 0 1 0 1 1 4 0 0 0 1 1 1 0 0 1 1 0 1 1 1 1	2 RT 0 0 0 0 0 4 0 0 0 0 1 1 1 0 0 0 0 0 6 6 0 79 64 42	74/3 74/3 100/0 28 3 3 3 3 3 3 3 3 3 3 3 3 3 3 3 3 3 3	17.6 17.8 19.3 18.49 19.1 14.1 14.6 17.7 18.4 19.6 19.6 19.6 19.6 19.6 19.6 19.6 19.6	FG 18/30 18/30 13/23 L	77 77 9 9 9 9 9 9 9 9 9 9 9 9 9 9 9 9 9	57.5
Comple Had Intellement of the American Coleman Hardeman Villis Pastorini Pas	tition Poerceptie agge g Avg. ards g Avg. ards s g g 0 8 5 5 1 1 1 1 1 0 34	1 49 37 RU 0 0 5 5 0 0 0 2 1 1 0 0 0 1 1 1 1 1 1 1 1 1 1 1	84 100 PA 0 8 0 0 0 1 4 0 0 0 0 0 1 1 0 0 1 1 0 0 1 1 0 0 1 1 0 1	2 RT 0 0 0 0 0 4 0 0 0 0 1 1 1 0 0 0 0 0 0 0	74/3 74/3 1000/2 28 31/3 21/3 31/3 31/3 31/3	47.6 17 19.3 18.4 19.3 19.4 10.4 10.4 10.4 10.4 10.4 10.4 10.4 10	FG 18/30 18/30 13/23 L	77 7 9 9 9 9 9 9 9 9 9 9 9 9 9 9 9 9 9	57.5 43.3 43.0 5.5 6.5 6.5 6.5 6.5 6.5 6.5 6.5 6.5 6.5
Comple Had Interpretation Punts/Aver Net Punting Penalties/Y Fumbles/Ba Touchdowr Rushing Passing Returns  BY PERIOD Oilers Opponents Burrough Coleman Hardeman Johnson Alston Willis Rodgers Culp Germany Pastorini Sawyer Bethea Oilers Opponents RUSHING Coleman Hardeman Hardeman Hardeman Rodgers Culp Rodgers RUSHING Rodgers RUSHING Rodgers ROGGERS RUSHING Rodgers ROGGERS ROGGER	tition Poerceptie agge g Avg. ards g Avg. ards s g g 0 8 5 5 1 1 1 1 1 0 34	1 49 37 RU 0 0 5 5 0 0 0 2 1 1 0 0 0 1 1 1 1 1 1 1 1 1 1 1	84 100 PA 0 8 0 0 1 4 0 0 0 0 0 1 1 0 0 0 1 1 1 0 0 0 1 1 0 0 1 0 1 0 1 0 1 0 1 0 1 0 1	2 RT 0 0 0 0 0 0 4 0 0 0 0 1 1 1 0 0 0 0 0 0	74/3 74/3 100/0 28 3 3 3 3 3 3 3 3 3 3 3 3 3 3 3 3 3 3	47.6 17.8 19.3 19.3 1849 14.1 14.6 4.7 79 64 79 4.5 3.9 3.6 4.2 3.1	18/30 18/30 18/30 13/23	77 79 9 9 9 9 9 9 9 9 9 9 9 9 9 9 9 9 9	57.5   3/41.0   3/43.0   57.5   3/41.0   3/41.0   3/41.0   3/41.0   2/4   3/41.0   3/4   3/41.0   2/4   3/4
Comple Had Inti Punts/Aver. Net Punting Penalties/Y Fumbles/Bat Touchdowr Rushing Passing Returns By PERIOD Oilers Opponents SCORING Butler Burrough Coleman Hardeman Johnson Alston Willis Rodgers Culp Germany Pastorini Sawyer Bethea Oilers Opponents RUSHING Coleman Hardeman Willis Pastorini Rodgers Holmes Pastorini Rodgers Holmes Pastorini Rodgers Holmes	tition Poerceptie agge g Avg. ards g Avg. ards s g g 0 8 5 5 1 1 1 1 1 0 34	1 49 37 RU 0 0 5 5 0 0 0 2 1 1 0 0 0 1 1 1 1 1 1 1 1 1 1 1	84 100 PA 0 8 0 0 0 1 4 4 0 0 0 0 1 0 1 0 1 1 4 1 1 1 1	2 RT 0 0 0 0 4 0 0 0 1 1 0 0 0 6 0 79 64 422 9 5 44	74/3 74/3 1000/2 28 3 3 3 11 25 PA 31/3 21/2 18 80 90 97 75 55 12 2	47.6 17.8 19.3 19.3 1849 14.1 14.1 6 4.7 64.7 134 4.5 3.3 4.5 3.6 4.2 3.1 3.6 4.2 3.1 3.6 4.2 3.1 3.6 4.2 3.1 3.6 4.2 3.1 3.6 4.2 3.1 3.6 4.2 3.6 4.2 3.6 4.2 3.6 4.2 3.6 4.2 3.6 4.2 3.6 4.2 3.6 4.2 3.6 4.2 4.2 4.2 4.2 4.2 4.2 4.2 4.2 4.2 4.2	18/30 18/30 13/23	77779900000000000000000000000000000000	57.5 43/41.0 57.5 57.5 57.5 57.5 57.5 57.5 57.5 57
Comple Had Intellement of the In	tition Poerceptie agge g Avg. ards g Avg. ards s g g 0 8 5 5 1 1 1 1 1 0 34	1 49 37 RU 0 0 5 5 0 0 0 2 1 1 0 0 0 1 1 1 1 1 1 1 1 1 1 1	84 100 0 8 0 0 1 4 0 0 0 0 0 1 1 4 0 0 0 0 1 1 4 1 1 1 1	2 RT 0 0 0 0 4 0 0 0 1 1 0 0 0 6 0 79 64 422 9 5 44	74/3 74/3 1000/2 28 31/3 21/3 31/3 31/3 21/3 21/3	17.6 17.6 19.3 19.3 19.3 19.3 19.3 19.3 19.3 19.3	18/30 18/30 13/23	77799000000000000000000000000000000000	57.5 42.3 3/41.0 3/3/30.5 5/2 2/2 6/2 1 1 0 0 0
Comple Had Interpretation Punts/Aver Net Punting Penalties/Y Fumbles/Bi Touchdowr Rushing Passing Returns  BY PERIOD Oilers Opponents  SCORING Butler Burrough Coleman Hardeman Willis Rodgers Culp Germany Pastorini Sawyer Bethea Oilers Opponents  RUSHING Coleman Hardeman Willis Rodgers Culp Pastorini Sawyer Bethea Oilers Opponents  RUSHING Coleman Hardeman Willis Pastorini Rodgers Holmes Johnson Dickey	tition Poerceptie agge g Avg. ards g Avg. ards s g g 0 8 5 5 1 1 1 1 1 0 34	1 49 37 RU 0 0 5 5 0 0 0 2 1 1 0 0 0 1 1 1 1 0 1 1 1 1 1 1	84 100 PA 0 8 0 0 1 4 0 0 0 0 0 1 1 0 0 1 1 1 1 1 1 1	2 RT 0 0 0 0 0 4 0 0 0 0 1 1 0 0 0 0 0 0 0 0 0 0 0 0 0	74/3 74/3 100/0 28 3 3 3 3 3 3 3 3 3 3 3 3 3 3 3 3 3 3	87.6 17.6 19.3 89.3 849 849 14 14 6 4 79 64 79 4.5 3.4 4.2 7 3.4 4.5 3.4 4.2 3.4 4.5 3.4 4.5 3.4 4.5 3.4 4.5 3.4 4.5 3.4 4.5 3.6 4.5 4.5 4.5 4.5 4.5 4.5 4.5 4.5 4.5 4.5	FG 18/30 18/30 18/30 13/23	77799 000000000000000000000000000000000	57.5
Comple Had Interpretation Punts/Aver Net Puntin/Punts/Aver Net Puntin/Penalties/Y Fumbles/B Touchdowr Rushin/Passin/R Returns BY PERIOD Oilers Opponents Burrough Coleman Hardeman Johnson Alston Willis Rodgers Culp Germany Pastorini Sawyer Bethea Oilers Opponents RUSHING Coleman Hardeman Willis Rodgers Culp Bethea Oilers Opponents RUSHING Coleman Hardeman Willis Pastorini Sawyer Bethea Oilers Opponents Coleman Hardeman Willis Poponents Coleman Hardeman Willis Pastorini Coleman Hordeman Willis Poponents Hordeman Willis	tition Poerceptie agge g Avg. ards g Avg. ards s g g 0 8 5 5 1 1 1 1 1 0 34	1 49 37 RU 0 0 5 5 0 0 0 2 1 1 0 0 0 1 1 1 1 0 1 1 1 1 1 1	84 100 0 8 0 0 1 4 0 0 0 0 0 1 1 0 0 1 1 1 1 1 1 1	2 RT 0 0 0 0 0 1 1 0 0 0 7 9 64 422 9 5 44 1	74/3 74/3 100/0 28 31/3 31/3 31/3 31/3 31/3 31/3 31/3 31/	87.6 17.6 17.6 19.3 19.3 19.3 1849 19.7 14 14 6 4 79 64 17 34 18 18 18 18 18 18 18 18 18 18 18 18 18	FG 18/30 18/30 13/23 L	77799000000000000000000000000000000000	57.5 43/41.0 57.5 57.5 57.5 57.5 57.5 57.5 57.5 57
Comple Had Interpretation Punts/Aver Net Puntin/Punts/Punts/Puntin/Punti	tition Poerceptie agge g Avg. ards g Avg. ards s g g 0 8 5 5 1 1 1 1 1 0 34	1 49 37 RU 0 0 5 5 0 0 0 2 1 1 0 0 0 1 1 1 1 0 1 1 1 1 1 1	84 100 PA 0 8 0 0 1 4 0 0 0 0 0 1 1 0 0 1 1 1 1 1 1 1	2 RT 0 0 0 0 0 4 0 0 0 0 1 1 0 0 0 0 0 0 0 0 0 0 0 0 0	74/3 74/3 1000/2 28 3 3 3 11/3 31/3 31/3 31/3 31/3 21/3 21/	87.6 17.6 19.3 89.3 849 849 14 14 6 4 79 64 79 4.5 3.4 4.2 7 3.4 4.5 3.4 4.2 3.4 4.5 3.4 4.5 3.4 4.5 3.4 4.5 3.4 4.5 3.4 4.5 3.6 4.5 4.5 4.5 4.5 4.5 4.5 4.5 4.5 4.5 4.5	FG 18/30 18/30 18/30 18/30 13/23	77799 000000000000000000000000000000000	57.5

		TIT OL	ASU	IN, U-U	FLA	YOFFS	• 3R
RECEIVING			No	Yds	Avg	Lg	TD
Burrough			53	1063	20.1	77t	8
Johnson			37	393	10.6	30	1
Willis			20	104	5.2	20	0
Alston			18	165	9.2	26	4
Coleman			18	129	7.2	24	0
Sawyer			7	144	20.6	51	1
Hardeman			5	10	2.0	9	0
Edwards			2	22	11.0	18	0
Hawkins			1	32	32.0	32	0
Beirne			1	15	15.0	15	0
Frazier			1	9	9.0	9	0
Parks			1	8	8.0	8	0
Holmes			1	5	5.0	5	0
Oilers			165	2099	12.7	77t	14
Opponents			235	2800	11.9	64	14
INTERCEPTION	ONS		No	Yds	Avg	Lg	TD
Moore	0110		5	137	27.4	74	0
Atkins			4	133	33.3	70	0
Bingham			4	57	14.3	26	0
Alexander			3	41	13.7	32	0
Washington			3	30	10.0	23	0
Germany			2	15	7.5	15	0
Kiner			2	7	3.5	7	0
Wittington			1	5	5.0	5	0
Oilers			24	425	17.7	74	<del></del> 0
Opponents			17	186	10.9	47	Ô
PUNTING	No	Yds	Avg	Net	ТВ	In Lg	В
Pastorini	62	2447	39.5		7	0 68	
Beverly TM	12	459	38.3		1	0 45	
Oilers			39.3		8	0 68	
Ollers	74	2906					1
Opponents	74 73	2906 2990	41.0	30.5	7	0 62	•
	73		41.0 FC	30.5 Yds			TD
Opponents	73	2990			Avg 15.3	0 62 Lg 83t	
Opponents  PUNT RETUR	73	2990 No	FC	Yds	Avg	Lg	TD
Opponents  PUNT RETUR Johnson	73	2990 No 40 2 1	FC 1 1 0	<b>Yds</b> 612 8 0	<b>Avg</b> 15.3	<b>Lg</b> 83t 5	<b>TD</b> 3
Opponents  PUNT RETUR Johnson Cotney	73	2990 No 40 2	FC 1 1	<b>Yds</b> 612 8	Avg 15.3 4.0	<b>Lg</b> 83t 5	<b>TD</b> 3 0
Opponents  PUNT RETUR Johnson Cotney Coleman	73	2990 No 40 2 1	FC 1 1 0	<b>Yds</b> 612 8 0	Avg 15.3 4.0 0.0	<b>Lg</b> 83t 5	3 0 0
PUNT RETUR Johnson Cotney Coleman Oilers Opponents	73 RNS	2990 No 40 2 1 43 47	FC 1 1 0 2 6	Yds 612 8 0 620 356	15.3 4.0 0.0 14.4 7.6	Lg 83t 5 0 83t 52	3 0 0 3 0
PUNT RETUR Johnson Cotney Coleman Oilers Opponents	73 RNS	2990 No 40 2 1 43 47	FC 1 1 0 2	Yds 612 8 0 620 356 Yds	15.3 4.0 0.0 14.4 7.6	Lg 83t 5 0	3 0 0 3
PUNT RETUR Johnson Cotney Coleman Oilers Opponents KICKOFF RE Johnson	73 RNS	2990 No 40 2 1 43 47	FC 1 1 0 2 6 No	Yds 612 8 0 620 356	Avg 15.3 4.0 0.0 14.4 7.6 Avg 24.2	83t 5 0 83t 52 Lg	3 0 0 3 0 TD
Opponents  PUNT RETUR Johnson Cotney Coleman Oilers Opponents  KICKOFF RE Johnson Cotney	73 RNS	2990 No 40 2 1 43 47	FC 1 1 0 2 6 No 33 10	Yds 612 8 0 620 356 Yds 798 189	Avg 15.3 4.0 0.0 14.4 7.6 Avg 24.2 18.9	Lg 83t 5 0 83t 52 Lg 81t 28	3 0 0 3 0 TD
PUNT RETUR Johnson Cotney Coleman Oilers Opponents KICKOFF RE Johnson Cotney Coleman	73 RNS	2990 No 40 2 1 43 47	FC 1 1 0 0 2 6 No 33	Yds 612 8 0 620 356 Yds 798 189 149	15.3 4.0 0.0 14.4 7.6 Avg 24.2 18.9 18.6	Lg 83t 5 0 83t 52 Lg 81t 28 27	TD 3 0 0 0 TD 1 0 0 0
PUNT RETUR Johnson Cotney Cotney Opponents MICKOFF RE Johnson Cotney Coleman Rodgers	73 RNS	2990 No 40 2 1 43 47	FC 1 1 0 2 6 No 33 10 8 1	Yds 612 8 0 620 356 Yds 798 189 149 13	Avg 15.3 4.0 0.0 14.4 7.6 Avg 24.2 18.9 18.6 13.0	Lg 83t 5 0 83t 52 Lg 81t 28 27	TD 3 0 0 0 TD 1 0 0 0 0
Opponents  PUNT RETUR Johnson Cotney Coleman Oilers Opponents  KICKOFF RE Johnson Cotney Coleman Rodgers Thompson	73 RNS	2990 No 40 2 1 43 47	FC 1 1 0 0 2 6 No 33 10 8 1 1	Yds 612 8 0 620 356 Yds 798 189 149 13 -5	Avg 15.3 4.0 0.0 14.4 7.6 Avg 24.2 18.9 18.6 13.0 -5.0	Lg 83t 5 0 83t 52 Lg 81t 28 27 13 -5	TD 3 0 0 3 0 TD 1 0 0 0 0 0 0 0
PUNT RETUR Johnson Cotney Coleman Oilers Opponents KICKOFF RE Johnson Cotney Coleman Rodgers Thompson Whittington	73 RNS	2990 No 40 2 1 43 47	FC 1 1 0 2 6 No 33 10 8 1	Yds 612 8 0 620 356 Yds 798 189 149 13	Avg 15.3 4.0 0.0 14.4 7.6 Avg 24.2 18.9 18.6 13.0 -5.0 0.0	Lg 83t 5 0 83t 52 Lg 81t 28 27	TD 3 0 0 0 TD 1 0 0 0 0
Opponents  PUNT RETUR Johnson Cotney Coleman Oilers Opponents  KICKOFF RE Johnson Cotney Coleman Rodgers Thompson	73 RNS	2990 No 40 2 1 43 47	FC 1 1 0 2 6 No 33 10 8 1 1 1 1	Yds 612 8 0 620 356 Yds 798 189 149 13 -5 0	Avg 15.3 4.0 0.0 14.4 7.6 Avg 24.2 18.9 18.6 13.0 -5.0	Lg 83t 5 0 83t 52 Lg 81t 28 27 13 -5 0	TD 3 0 0 3 0 TD 1 0 0 0 0 0 0 0 0
PUNT RETUR Johnson Cotney Coleman Oilers Opponents  KICKOFF RE Johnson Cotney Coleman Rodgers Thompson Whittington Oilers Opponents	73	2990 No 40 2 1 43 47 NS	FC 1 1 0 2 6 No 33 10 8 1 1 1 54 61	Yds 612 8 0 620 356 Yds 798 189 149 13 -5 0 1144 1355	Avg 15.3 4.0 0.0 14.4 7.6 Avg 24.2 18.9 18.6 13.0 -5.0 0.0 21.2 22.2	Lg 83t 5 0 83t 52 Lg 81t 28 27 13 -5 0 81t 52	TD 3 0 0 0 0 0 0 0 0 0 0 0 0 0 0 0 0 0 0
PUNT RETUR Johnson Cotney Coleman Oilers Opponents KICKOFF RE Johnson Cotney Coleman Rodgers Thompson Whittington Oilers Opponents	73	2990 No 40 2 1 43 47 NS	FC 1 1 0 2 6 8 1 1 1 54 61 1-19	Yds 612 8 0 620 356 Yds 798 189 149 13 -5 0 1144 1355	Avg 15.3 4.0 0.0 14.4 7.6 Avg 24.2 18.9 18.6 13.0 -5.0 0.0 21.2 22.2	Lg 83t 5 0 83t 52 Lg 81t 28 27 13 -5 0 81t 52	TD 3 0 0 3 0 TD 1 0 0 0 0 0 0 0 0 0 0 50+
PUNT RETUR Johnson Cotney Coleman Oilers Opponents  KICKOFF RE Johnson Cotney Coleman Rodgers Thompson Whittington Oilers Opponents  FIELD GOAL: Butler	73	2990 No 40 2 1 43 47 NS	FC 1 1 0 2 6 No 33 10 8 1 1 1 54 61 1-19 0/0	Yds 612 8 0 620 356  Yds 798 189 149 13 -5 0 1144 1355 20-29 8/9	Avg 15.3 4.0 0.0 14.4 7.6 Avg 24.2 18.9 18.6 13.0 -5.0 0.0 21.2 22.2	Lg 83t 5 0 83t 52 Lg 81t 28 27 13 -5 0 81t 52 40-49	TD 3 0 0 3 0 TD 1 0 0 0 0 1 0 50+
PUNT RETUR Johnson Cotney Coleman Oilers Opponents  KICKOFF RE Johnson Cotney Coleman Rodgers Thompson Whittington Oilers Opponents  FIELD GOALS Butler Oilers	73	2990 No 40 2 1 43 47 NS	FC 1 1 0 2 6 No 33 10 8 1 1 1 54 61 1-19 0/0 0/0	Yds 612 8 0 620 356 Yds 798 189 149 13 -5 0 1144 1355 20-29 8/9	Avg 15.3 4.0 0.0 14.4 7.6 Avg 24.2 18.9 18.6 13.0 -5.0 0.0 21.2 22.2 30-39 4/8 4/8	Lg 83t 5 0 83t 52 Lg 81t 28 27 13 -5 0 81t 52 40-49 6/12	TD 3 0 0 3 0 TD 1 0 0 0 0 1 0 50+ 0/1 0/1
PUNT RETUR Johnson Cotney Coleman Oilers Opponents  KICKOFF RE Johnson Cotney Coleman Rodgers Thompson Whittington Oilers Opponents  FIELD GOAL: Butler	73	2990 No 40 2 1 43 47 NS	FC 1 1 0 2 6 No 33 10 8 1 1 1 54 61 1-19 0/0	Yds 612 8 0 620 356  Yds 798 189 149 13 -5 0 1144 1355 20-29 8/9	Avg 15.3 4.0 0.0 14.4 7.6 Avg 24.2 18.9 18.6 13.0 -5.0 0.0 21.2 22.2	Lg 83t 5 0 83t 52 Lg 81t 28 27 13 -5 0 81t 52 40-49	TD 3 0 0 3 0 TD 1 0 0 0 0 1 0 50+

Butler: (36N) (29G, 24N, 48N, 38G) (37G) (43N, 46G, 33G, 25G, 21G, 50N) (39N) (42G, 37N) (43N, 44G, 46N) (48N, 48G) (43G, 25G) (44N, 27G) (22G) (27G, 30B, 30G) (23G, 47G) ()

Opponents: (44N, 46N) (53N, 29G) () (39G) (32G, 47N) (34G, 37G, 36B) (37G, 37G) (22G, 39N) () (30G) (33G) (42G, 51N, 37G, 36B) (37G, 37G) (22G, 39N) () (30G) (33G) (42G, 51N, 37G, 37G) (33G) (33G) (42G, 51N, 37G, 37G) (33G) (33G) (33G) (33G) (33G) 41G, 50N) (27N) (51N, 42G)

#### SACKS

records not available

Oilers 45.0, Opponents 27.0

TACKLES (Solo-Assists-Total)

records not available

PASSING	Att	Cmp	Pct	Yards	Yds/Att	TD	Int	Lg	Sk/Yds	Rating
Pastorini	342	163	47.7	2053	6.00	14	16	77t	24/210	61.0
Dickey	4	2	50.0	46	11.50	0	1	28	3/20	52.1
Coleman	1	0	0.0	0	0.00	0	0	0	0/0	39.6
Oilers	347	165	47.6	2099	6.05	14	17	77t	27/230	59.9
Opponents	409	235	57.5	2800	6.85	14	24	64	45/343	65.4

#### **USUAL STARTING LINEUP**

#### **OFFENSE** Ken Burrough (00) WR Greg Sampson (73) Ron Saul (64) Carl Mauck (55)

C RG Ed Fisher (60) RT Elbert Drungo (75) ΤE Mack Alston (82) Billy Johnson (84) Dan Pastorini (7) WR QB Ronnie Coleman (47) FΒ Don Hardeman (30)

#### DEFENSE

LT

Tody Smith (85) NT RE Curley Culp (78) Elvin Bethea (65) Ted Washington (59) OLB ILB Steve Kiner (57) ILB Gregg Bingham (54) Robert Brazile (52) OLB LCB Willie Alexander (19) RCB Zeke Moore (22) Willie Germany (29) SS FS Bob Atkins (48) C.L.Whittington (38)

#### **SPECIALISTS**

Skip Butler (2) Dan Pastorini (7)

Pro Bowl All-Pro

**GM/Head Coach:** Bum Phillips **Asst. Coaches:** King Hill (off. coord./QB), Ed Biles (def. coord.), Sam Boghosian (OL), Andy Bourgeois (off. backs), Larry Peccatiello (LB), Richie Petitbon (DB), Fran Polsfoot (WR), George Rice (DL), Joe Woolley (ST)

AMERICAN FOO	TBALL C	ONFERE	NCE ST	ANDINGS
AFC EAST	w	L	Т	PCT.
Baltimore	10	4	0	.714
Miami	10	4	0	.714
Buffalo	8	6	0	.571
New England	3	11	0	.214
N.Y. Jets	3	11	0	.214
AFC CENTRAL	W	L	Т	PCT.
Pittsburgh	12	2	0	.857
* Cincinnati	11	3	0	.786
Houston	10	4	0	.714
Cleveland	3	11	0	.214
AFC WEST	W	L	Т	PCT.
Oakland	11	3	0	.786
Denver	6	8	0	.429
Kansas City	5	9	0	.357
San Diego	2	12	0	.143

### NATIONAL FOOTBALL CONFERENCE STANDINGS

NFC EAST	VV	L		PCI.
St. Louis	11	3	0	.786
* Dallas	10	4	0	.714
Washington	8	6	0	.571
N.Y. Giants	5	9	0	.357
Philadelphia	4	10	0	.286
NFC CENTRAL	W	L	Т	PCT.
Minnesota	12	2	0	.857
Detroit	7	7	0	.500
Chicago	4	10	0	.286
Green Bay	4	10	0	.286
NFC WEST	W	L	Т	PCT.
Los Angeles	12	2	0	.857
San Francisco	5	9	0	.357
Atlanta	4	10	0	.286
New Orleans	2	12	0	.143

## 1974 SEASON (7-7 REGULAR SEASON, 0-0 PLAYOFFS) • 2ND PLACE AFC CENTRAL (TIED)

				13	74	_			)N(
DATE	OPP	ONEN	т	SC	ORE	1	W/L		ATT
Sep. 15		DIEGO		2	21-14		W		5,317
Sep. 22		evelan			7-20		L		5,242
Sep. 29		SAS C			7-17		Ļ		3,538
Oct. 6		SBUR			7-13		L		0,049
Oct. 13		nnesot	ta		10-51		L		3,006
Oct. 20 Oct. 27	ST. L		4:		27-31		L W		5,371
Nov. 3	at NY	ncinna	U		34-21 27-22		W		5,434 7,218
Nov. 3	at Bu			4	21-9		W		9,144
Nov. 10		INNAT	гі		20-3		W		1,054
Nov. 17	DALL				0-10		L		9,775
Dec. 1		tsburg	h	1	13-10		W		1,195
Dec. 1 Dec. 8	at De	_			14-37		Ľ		5,942
Dec. 15		/ELAN	ID		28-24		W		3,299
					TITA	NS			OPP
Total First Rushir					2	2 <b>00</b> 76			<b>268</b> 124
Passir					1	03			129
Penalt	-					21			15
	own: Ma	de/Att			44/1			52	2/151
	own Pct.	,				9.9		-	34.4
	wn: Ma	de/Att				1/1			1/2
4th Do	wn Pct.				10	0.0			50.0
Possessio						26		2	23:34
Total Net	Yards				33	38			4425
	er Gam	е			23	8.4			316.1
Total F					8	317			919
Avg. F	er Play					4.1			4.8
Net Yards	Rushin	g			13	861			2050
	er Gam	е				7.2		1	146.4
	Rushes					121			474
Net Yards	•	-				77			2375
	er Gam					1.2			169.6
	d/Yards	Lost			33/2				0/349
Gross						275			2724
Att./Co					363/2			405	5/231
	letion Po				5	5.9			57.0
	tercepte	ea			70/0	19		70	21
Punts/Ave					79/3 79/3				/39.1 /30.0
Net Puntir									
Penalties/	Yards				90/7	49		94	1/872
Penalties/ Fumbles/E	Yards Ball Los	t			90/7	′49 /14		94	1/872 26/15
Penalties/ Fumbles/E Touchdow	Yards Ball Los ns	t			90/7	749 /14 30		94	1/872 26/15 34
Penalties/ Fumbles/E Touchdow Rushir	Yards Ball Los ns	t			90/7	749 /14 30 16		94	1/872 26/15 34 15
Penalties/ Fumbles/E Touchdow	Yards Ball Los Ins ng	t			90/7	749 /14 30		94	1/872 26/15 34
Penalties/ Fumbles/E Touchdow Rushir Passir Return	Yards Ball Los vns ng ng	t 1	2		90/7	749 /14 30 16 12	0	94	1/872 26/15 34 15 19 0
Penalties/ Fumbles/E Touchdow Rushir Passir Returr	Yards Ball Los vns ng ng		2 37		90/7 26	749 /14 30 16 12 2	o	94	1/872 26/15 34 15 19
Penalties/ Fumbles/E Touchdow Rushin Passir Returr BY PERIO Oilers	Yards Ball Los vns ng ng ns	1	2 37 81	6	90/7 26	749 /14 30 16 12 2	o	94 2	1/872 26/15 34 15 19 0
Penalties/ Fumbles/E Touchdow Rushin Passir Returr BY PERIO Oilers Opponent	Yards Ball Los vns ng ng ns	1 72		6	90/7 26	749 /14 30 16 12 2 4 65 80	O	94 2 T 0	1/872 26/15 34 15 19 0 PTS 236
Penalties/ Fumbles/E Touchdow Rushir Passir Returr BY PERIO Oilers Opponent SCORING	Yards Ball Los Ins Ing Ing Ins	1 72 66	81	6 5	90/7 26. 3 2 5	749 /14 30 16 12 2 4 65 80		94 2 7 0 0	1/872 26/15 34 15 19 0 PTS 236 282
Penalties/ Fumbles/E Touchdow Rushin Passir Return BY PERIO Oilers Opponent SCORING Butler	Yards Sall Los Ins Ing Ing Ins	1 72 66 RU	81 PA	6 5 RT	90/7 26, 3 2 5	749 /14 30 16 12 2 4 65 80	FG	94 2 0 0 0	1/872 26/15 34 15 19 0 PTS 236 282
Penalties/ Fumbles/E Touchdow Rushin Passin Returr BY PERIO Oilers Opponent SCORING Butler Amudson Rodgers	Yards 3all Los Ins Ing Ing Ing Ins Ing Ins	1 72 66 RU 0 4 5	<b>PA</b> 0 1 0	6 5 RT 0 0 0	90/7 26, 3 2 5	749 /14 30 16 12 2 4 65 80	FG	94 2 0 0 0 0	M872 26/15 34 15 19 0 PTS 236 282 TP 56 30 30
Penalties/ Fumbles/E Touchdow Rushin Passir Returr BY PERIO Oilers Opponent SCORING Butler Amudson Rodgers	Yards 3all Los ns ng ng ng s  DS  TD  0  5  4	1 72 66 RU 0 4 5 3	81 PA 0 1 0 1	6 5 RT 0 0 0	90/7 26, 3 2 5	749 /14 30 16 12 2 4 65 80	FG	94 2 0 0 0 0 0	M872 26/15 34 15 19 0 PTS 236 282 TP 56 30 30 24
Penalties/ Fumbles/E Touchdow Rushin Passir Returr BY PERIO Oilers Opponent SCORING Butler Amudson Rodgers Willis	Yards 3all Los Ins Ins Ins Ins Ins Ins Ins Ins Ins In	1 72 66 RU 0 4 5 3 0	81 PA 0 1 0 1 3	6 5 RT 0 0 0 0	90/7 26, 3 2 5	749 /14 30 16 12 2 4 65 80	FG	94 2 2 2 2 2 2 2 2 2 2 2 2 2 2 2 2 2 2 2	M/872 26/15 34 15 19 0 PTS 236 282 TP 56 30 30 24 18
Penalties/ Fumbles/E Touchdow Rushii Passir Returr BY PERIO Oilers Opponent SCORING Butler Amudson Rodgers Willis Alston	Yards 3all Los ns ng ng ng ns  DS s	1 72 66 RU 0 4 5 3	81 PA 0 1 0 1 3 2	6 5 RT 0 0 0	90/7 26, 3 2 5	749 /14 30 16 12 2 4 65 80	FG	94 2 0 0 0 0 0	M/872 26/15 34 15 19 0 PTS 236 282 TP 56 30 30 24 18 18
Penalties/ Fumbles/E Touchdow Rushin Passir Returr BY PERIO Oilers Opponent SCORING Butler Amudson Rodgers Willis Alston B. Johnsor Burrough	Yards Ball Los Ins Ing Ing Ing Ins Ing Ing Ins Ing	1 72 66 RU 0 4 5 3 0 1 0	81 PA 0 1 0 1 3 2 2	6 5 RT 0 0 0 0 0 0	90/7 26, 3 2 5	749 /14 30 16 12 2 4 65 80	FG	94 2 2 TT 0 0 0 0 0 0 0 0 0 0 0 0 0 0 0 0	M/872 26/15 34 15 19 0 PTS 236 282 TP 56 30 30 24 18 18
Penalties/ Fumbles/E Touchdow Rushin Passir Passir Opilers Opponent SCORING Butler Amudson Rodgers Willis Alston B. Johnsor Burrough	Yards Ball Los Ins Ing Ing Ing Ins Ing Ing Ins Ing	1 72 66 RU 0 4 5 3 0	81 PA 0 1 0 1 3 2	6 5 RT 0 0 0 0 0	90/7 26, 3 2 5	749 /14 30 16 12 2 4 65 80	FG	94 2 2 TT 0 0 0 0 0 0 0 0 0 0 0 0 0 0 0 0	M/872 26/15 34 15 19 0 PTS 236 282 TP 56 30 30 24 18 18
Penalties/ Fumbles/E Touchdow Rushin Passir Passir Opilers Opponent SCORING Butler Amudson Rodgers Willis Alston B. Johnsor Burrough	Yards Ball Los Ins Ing Ing Ing Ins Ing Ing Ins Ing	1 72 66 RU 0 4 5 3 0 1 0	81 PA 0 1 0 1 3 2 2	6 5 RT 0 0 0 0 0 0	90/7 26, 3 2 5	749 /14 30 16 12 2 4 65 80	FG	94 2 2 TT 0 0 0 0 0 0 0 0 0 0 0 0 0 0 0 0	M/872 26/15 34 15 19 0 PTS 236 282 TP 56 30 30 24 18 18
Penalties/ Fumbles/E Touchdow Rushin Passir Return By PERIO Oilers Opponent SCORING Butler Amudson Rodgers Willis Alston B. Johnsor Burrough V, Washing Bethea	Yards 3all Los yns ng	1 72 66 RU 0 4 5 3 0 1 0 2	81 PA 0 1 0 1 3 2 2 0 0 0	6 5 RT 0 0 0 0 0 0 0	90/7 26, 3 2 5	749 /14 30 16 12 2 4 65 80	FG	94 2 2 TT 0 0 0 0 0 0 0 0 0 0 0 0 0 0 0 0	#/872 26/15 34 15 19 0 PTS 236 282 TP 56 30 30 24 18 12 12
Penalties/ Fumbles/E Touchdow Rushin Passir Returr BY PERIO Oilers Opponent SCORING Butler Amudson Rodgers Willis Alston B. Johnsor Burrough V. Washing Bethea Coleman	Yards 3all Los yards yards 3all Los yards	1 72 66 RU 0 4 5 3 0 1 0 2 0	81 PA 0 1 0 1 3 2 2 0 0	65 RT 0 0 0 0 0 0 0 0 0 0 0 0 1	90/7 26, 3 2 5	749 /14 30 16 12 2 4 65 80	FG	94 2 2 T T O O O O O O O O O O O O O O O O	#/872 26/15 34 15 19 0 PTS 236 282 TP 56 30 30 24 18 18 12 12 6
Penalties/ Fumbles/E Touchdow Rushin Passir Returr BY PERIO Oilers Opponent SCORING Butler Amudson Rodgers Willis Alston son B. Johnson B. Johnson Burrough V. Washing Bethea Coleman Montgome	Yards 3all Los yns ng ng ng ns	1 72 66 RU 0 4 5 3 0 1 0 2 0	81 PA 0 1 0 1 3 2 2 0 0 0	65 RT 0 0 0 0 0 0 0 0 0 0 0 0 1 0 0 0 0 0 0	90/7 26, 3 2 5	749 /14 30 16 12 2 4 65 80	FG	94 2 2 T T O O O O O O O O O O O O O O O O	#872 26/15 34 15 19 0 PTS 236 282 TP 56 30 24 18 18 12 6 6
Penalties/ Fumbles/E Touchdow Rushin Passir Passir Penalties Opponent SCORING Butler Amudson Rodgers Willis Alston B. Johnsor Burrough V. Washing Bethea Coleman Montgome Moore	Yards 3all Los yns ng ng ng ns	1 72 66 RU 0 4 5 3 0 1 0 2 0 1	81 PA 0 1 0 1 3 2 2 0 0 0 1	65 RT 0 0 0 0 0 0 0 0 0 0 0 0 1 0 0 0 0 0 0	90/7 26, 3 2 5	749 /14 30 16 12 2 4 65 80	FG	94 2 2 TT 0 0 0 0 0 0 0 0 0 0 0 0 0 0 0 0	W872 26/15 34 15 19 0 PTS 236 282 TP 566 30 30 30 24 18 18 12 12 66 66
Penalties/ Fumbles/E Touchdow Rushin Passir Returr  BY PERIO Oilers Opponent SCORING Butler Amudson Rodgers Willis Alston B. Johnsor Burrough V. Washing Bethea Coleman Montgome Moore Parks	Yards 3all Los yns ng ng ng ns	1 72 66 RU 0 4 5 3 0 1 1 0 2 0 0 1	81 PA 0 1 0 1 3 2 2 0 0 0 1 0	65 RT 0 0 0 0 0 0 0 0 0 0 0 1 0 0 0 1 1 0 0 0 1 1	90/7 26, 3 2 5	749 /14 30 16 12 2 4 65 80	FG	94 2 2 TT 0 0 0 0 0 0 0 0 0 0 0 0 0 0 0 0	W872 26/15 34 15 19 0 PTS 236 282 TP 56 30 30 24 18 12 12 6 6 6 6
Penalties/ Fumbles/E Touchdow Rushin Passir	Yards 3all Los yns ng ng ng ng s  TD  5 5 4 3 1 2 gton 2 2 gton 2 1 1 1 7 1 1 30	1 72 66 RU 0 4 5 3 0 0 1 1 0 0 0 0 0 0 0 16	81 PA 0 1 0 1 3 2 2 0 0 0 1 1 1 1 1 1 1 1 1 1 1 1 1	65 RT 0 0 0 0 0 0 0 0 0 0 0 0 0 0 0 0 0 0 0	90/7 26, 3 2 2 5 5 PAT 29/2	749 /14 30 16 12 2 4 65 80	FG 9/19	94 2 2 TT 0 0 0 S S 0 0 0 0 0 0 0 0 0 0 0 0 0	W872 26/15 34 15 19 0 PTS 236 282 TP 566 30 24 18 12 12 6 6 6 6 6 6 6 6 236
Penalties/ Fumbles/E Touchdow Rushin Passir Returr  BY PERIO Oilers Opponent SCORING Butler Amudson Rodgers Willis Alston B. Johnsor Burrough V. Washing Bethea Coleman Montgome Moore Parks Queen Oilers Opponent	Yards 3all Los yns ng ng ng ng s  TD  5 5 4 3 1 2 gton 2 2 gton 2 1 1 1 7 1 1 30	1 72 66 RU 0 4 5 3 0 1 1 0 2 0 0 1 0 0 0 0 0 0 0 0 0 0 0 0	81 PA 0 1 0 1 3 2 2 0 0 0 1 0 1 1 1 1 1 1 1 1 1 1 1 1 1	655 RT 0 0 0 0 0 0 0 1 0 0 1 0 0 2 0	90/7 26. 3 2 2 5 PAT 29/2	749 /14 30 16 12 2 4 65 80 9	FG 9/19	94 2 2 3 3 3 3 3 3 3 3 3 3 3 3 3 3 3 3 3	W872 156/15 34 15 19 0 PTS 236 282 TP 56 6 6 6 6 6 6 282 282
Penalties/ Fumbles/E Touchdow Rushin Passir	Yards 3all Los yns ng ng ng ng s  TD  5 5 4 3 1 2 gton 2 2 gton 2 1 1 1 7 1 1 30	1 72 66 RU 0 4 5 3 0 0 1 1 0 0 0 0 0 0 0 16	81 PA 0 1 0 1 3 2 2 0 0 0 1 0 1 1 1 1 1 1 1 1 1 1 1 1 1	655 RT 0 0 0 0 0 0 0 1 1 0 0 2 0 Yd	90/7 26 3 22 5 PAT 29/2 29/2	749 /14 30 16 12 2 4 65 80 F 9	9/19 9/19	94 2 2 TT	W872 266/15 34 15 19 0
Penalties/Fumbles/ETOuchdow Rushin Passir Return Passir Re	Yards 3all Los yns ng ng ng ng s  TD  0  5  5  4  3  1  1  1  1  1  1  30  s  34	1 72 66 RU 0 4 5 3 0 0 1 1 0 0 0 0 0 0 0 16	81 PA 0 1 0 1 3 2 2 0 0 0 1 1 1 1 1 1 1 1 1 1 1 1 1	655 RT 0 0 0 0 0 0 0 1 0 0 1 0 0 2 0 Ydd 41	90/7 26.  3 3 2 2 5 5 PAT 29/2 30/3 8 3 3	749 /14 30 16 12 2 4 65 80 7 9	9/19 9/19 16/23	94 2 2 T T O O O O O O O O O O O O O O O O	W872 156/15 34 15 19 0 0 PTS 236 282 TP 15 6 6 6 6 6 6 6 282 TD 5 5
Penalties/ Fumbles/E Touchdow Rushin Passir Returr  BY PERIO Oilers Opponent SCORING Butler Amudson Rodgers Willis Alston B. Johnsor Burrough V. Washing Bethea Coleman Montgome Moore Parks Queen Oilers Opponent  RUSHING Rodgers V. Washing V. Washing Rodgers V. Washing V. Washing Rodgers V. Washing Rodgers V. Washing	Yards 3all Los yns ng ng ng ng s  TD  0  5  5  4  3  1  1  1  1  1  1  30  s  34	1 72 66 RU 0 4 5 3 0 0 1 1 0 0 0 0 0 0 0 16	81 PA 0 1 0 1 3 2 2 0 0 1 1 1 1 12 19 No 122 74	655 RT 0000000000000000000000000000000000	90/7 26 3 2 2 5 5 PAT 29/2 30/3 3 3	749 /14 30 16 12 2 4 65 80 7 9 9 4 Avg 3.4 3.8	9/19 9/19 16/23 L 2/2 2/2	94 2 2 3 3 3 3 3 3 3 3 3 3 3 3 3 3 3 3 3	W872 156/15 34 15 19 0 PTS 236 282 TD 5 5 2
Penalties/Fumbles/ET Touchdow Rushin Passir Return Passir	Yards 3all Los yns ng ng ng ng s  TD  0  5  5  4  3  1  1  1  1  1  1  30  s  34	1 72 66 RU 0 4 5 3 0 0 1 1 0 0 0 0 0 0 0 16	81 PA 0 1 0 1 1 0 1 1 3 2 2 0 0 0 1 1 1 1 1 1 1 1 1 1 1 1 1 1 1	655 RT 0000000000000000000000000000000000	90/7 26 3 2 5 5 PAT 29/2 29/2 30/3 1 9	749 /14 30 16 12 2 4 65 80 9 9 4 Avg 3.4 3.8 3.2	9/19 9/19 16/23 L	94 2	W872 156/15 34 15 19 0
Penalties/ Fumbles/E Touchdow Rushin Passir Passir Rourn Oilers Opponent SCORING Butler Amudson Rodgers Willis Alston B. Johnsor Burrough V. Washing Bethea Coleman Montgome Moore Parks Queen Oilers Opponent RUSHING Rodgers V. Washing Washing Rodgers V. Washing Coleman	Yards 3all Los yns ng ng ng ng s  TD  0  5  5  4  3  1  1  1  1  1  1  30  s  34	1 72 66 RU 0 4 5 3 0 0 1 1 0 0 0 0 0 0 0 16	81 PA 0 1 0 1 3 2 2 0 0 1 1 1 1 1 12 19 No 122 74 74 52	655 RT 0000000000000000000000000000000000	99/7 26 3 2 5 5 PAT 29/2 30/3 3 1 9 3	749 /14 30 16 12 2 4 65 80 9 9 4 Avg 3.4 3.3 3.2 3.7	9/19 9/19 16/23 L 2/2 2 1 3 3	94 2 2 3 3 3 3 5 7 5 7 5 7 5 7 5 7 5 7 5 7 5 7	W872 156/15 34 15 19 0 0 0 0 0 0 0 0 0 0 0 0 0 0 0 0 0 0
Penalties/ Fumbles/E Touchdow Rushin Passir Returr  BY PERIO Oilers Opponent SCORING Butler Amudson Rodgers Willis Alston B. Johnsor Burrough V. Washing Bethea Coleman Montgome Moore Parks Queen Oilers Opponent  RUSHING Rodgers V. Washing Coleman Rodgers V. Washing	Yards 3all Los yns ng ng ng ng s  TD  0  5  4  3  1  2  2  1  1  1  1  30  s  34	1 72 66 RU 0 4 5 3 0 0 1 1 0 0 0 0 0 0 0 16	81 PA 0 1 0 1 3 2 2 0 0 0 1 1 1 1 1 12 19 No 122 74 74 52 59	655 RT 0000000000000000000000000000000000	90/7 26 3 2 5 5 PAT 29/2 30/3 1 9 3 3 8 8	749 /14 30 16 12 2 4 65 80 7 9 4 Avg 3.4 3.8 3.2 3.3 7 2.3	9/19 9/19 16/23 L 20 22 11 31	94 2 T T O O O O O O O O O O O O O O O O O	W872 156/15 34 15 19 0 PTS 236 282 TP 56 6 6 6 6 6 6 6 6 6 236 282 TD 5 5 2 3 1 1 4
Penalties/Fumbles/ET Touchdow Rushin Passir Return Passir Passir Return Passir	Yards 3all Los yns ng ng ng ng s  TD  0  5  4  3  1  2  2  1  1  1  1  30  s  34	1 72 66 RU 0 4 5 3 0 0 1 1 0 0 0 0 0 0 0 16	81 PA 0 1 0 1 3 2 2 2 0 0 0 1 1 1 1 1 1 1 1 1 1 1 1 1	655 RT 0000000000000000000000000000000000	99/7 26 3 2 2 5 5 PAT 29/2 30/3 (s. // 1, // 9, 3, 8, 8, 2, 1, 1, 1, 1, 1, 1, 1, 1, 1, 1, 1, 1, 1,	749 /144 30 16 12 2 4 65 80 7 9 9 4 Avg 3.4 3.8 3.2 3.7 16.4	9/19 9/19 16/23 L 2/2 2 1 3 3	94 2 2 T T O O O O O O O O O O O O O O O O	W872 156/15 34 15 19 0 0 15 15 15 15 15 15 15 15 15 15 15 15 15
Penalties/ Fumbles/E Touchdow Rushin Passir Roushin Passir Roushin Passir Roushin Passir Roushin Passir Roushin Passir Roushin Butler Amudson Rodgers Willis Alston B. Johnsor Burrough V. Washin Montgome Moore Parks Queen Oilers Opponent RUSHING Rodgers V. Washin Willis Coleman Amudson B. Johnsor	Yards 3all Los yns ng ng ng ng s  TD  0  5  4  3  1  2  2  1  1  1  1  30  s  34	1 72 66 RU 0 4 5 3 0 0 1 1 0 0 0 0 0 0 0 16	81 PA 0 1 1 0 1 1 3 3 2 2 0 0 0 0 1 1 0 1 1 1 1 1 1 1 1 1 1 1	655 RT 0 0 0 0 0 0 0 0 0 0 0 0 0 0 0 0 0 0 0	99/7 26 3 2 2 5 5 PAT 29/2 30/3 3 1 9 3 8 8 2 7	749 /14 30 16 12 2 4 65 80 9 9 4 Avg 3.4 3.8 3.2 3.7 3.6.4 2.3	9/19 9/19 16/23 L 20 22 11 31	94 2 1 T O O O O O O O O O O O O O O O O O O	W872 156/15 34 15 19 0
Penalties/ Fumbles/E Touchdow Rushin Passir Return  BY PERIO Oilers Opponent SCORING Butler Amudson Rodgers Willis Butler Amudson B. Johnsor Burrough V. Washing Bethea Coleman Montgome Moore Parks Queen Collers Opponent  RUSHING Rodgers V. Washing Willis Coleman Amudson B. Johnsor Dilers Opponent  RUSHING Coleman Amudson B. Johnsor Dickey Queen	Yards 3all Los yns ng ng ng ng s  TD  0  5  4  3  1  2  2  1  1  1  1  30  s  34	1 72 66 RU 0 4 5 3 0 0 1 1 0 0 0 0 0 0 0 16	81 PA 0 1 1 0 1 1 3 2 2 2 0 0 0 0 1 1 0 1 1 1 1 1 1 1 1 1 1	655 RT 0 0 0 0 0 0 0 0 0 0 0 0 0 0 0 0 0 0 0	99/7 26 3 2 5 5 PAT 29/2 30/3 3 1 1 9 3 8 2 7 7	749 /144 30 116 112 2 4 65 80 7 9 9 4 4 Avg 3.4 3.3 3.7 2.3 3.7 2.3 3.6 2.3 3.7 2.3 3.6 3.3 3.6 3.6 3.6 3.7 3.7 3.7 3.7 3.7 3.7 3.7 3.7 3.7 3.7	9/19 9/19 16/23 L 20 22 11 31	94 2 1 T O O O S S O O O O O O O O O O O O O O	W872 156/15 34 15 19 0 0 PTS 236 282 TP 56 30 30 24 18 12 6 6 6 6 6 6 282 TD 5 2 3 1 4 1 0 0 0 0
Penalties/ Fumbles/E Touchdow Rushin Passir Returr  BY PERIO Oilers Opponent SCORING Butler Amudson Rodgers Willis Alston B- Johnsor Borponent Morre Moore Parks Queen Oilers Opponent RUSHING Redgers V. Washing Willis Coleman Amudson B. Johnsor Dickey Queen Gresham	Yards 3all Los yns ng ng ng ng s  TD  0  5  4  3  1  2  2  1  1  1  1  30  s  34	1 72 66 RU 0 4 5 3 0 0 1 1 0 0 0 0 0 0 0 16	81 PA 0 1 1 0 1 1 3 3 2 2 0 0 0 0 1 1 1 1 1 1 1 1 1 1 1 1 1 1	655 RT 0000000000000000000000000000000000	99/7 26 3 2 2 5 5 PAT 29/2 30/3 8 3 1 1 9 3 8 8 2 7 7 6 6	749 /144 30 16 12 2 4 65 80 9 9 4 4 Avg 3.4 3.2 3.7 2.3 16.4 2.3 5.2 2.0	9/19 9/19 16/23 L 20 22 11 31	94 2 1 T O O O O O O O O O O O O O O O O O O	W872 156 15 19 0 0 15 15 16 16 16 16 16 16 16 16 16 16 16 16 16
Penalties/ Fumbles/E Touchdow Rushin Passir	Yards 3all Los yns ng ng ng ng s  TD  0  5  4  3  1  2  2  1  1  1  1  30  s  34	1 72 66 RU 0 4 5 3 0 0 1 1 0 0 0 0 0 0 0 16	81 PA 0 1 1 3 3 2 2 0 0 0 1 1 0 1 1 1 1 1 1 1 1 1 1 1 1	655 RT 0 0 0 0 0 0 0 0 0 0 0 0 0 0 0 0 0 0 0	99/7 26/3 3 29/2 29/2 30/3 3 1 9 3 8 8 7 7 7 6 4	749 714 30 112 2 4 65 80 9 9 4 Avg 3.4 3.2 3.2 3.2 3.2 3.2 3.2 3.2 3.2	9/19 9/19 16/23 L 20 22 11 31	94 2 2 3 3 3 4 4 4 4 5 5 6 6 7 7 4 4 3 3 4 4	W872 156 34 15 19 0 0 0 0 0 0 15 15 19 15 15 19 15 15 19 15 15 19 15 15 15 19 15 15 15 15 15 15 15 15 15 15 15 15 15
Penalties/Fumbles/ETouchdow Rushin Passir Return Passir Re	Yards 3all Los yns ng ng ng ng s  TD  0  5  4  3  1  2  2  1  1  1  1  30  s  34	1 72 66 RU 0 4 5 3 0 0 1 1 0 0 0 0 0 0 0 16	81 PA 0 1 1 0 1 1 3 3 2 2 2 0 0 0 0 1 1 1 1 1 1 1 1 1 1 1 1 1	655 RT 0 0 0 0 0 0 0 0 0 0 0 0 0 0 0 0 0 0 0	99/7 26 3 2 5 5 PAT 29/2 30/3 3 1 9 3 8 2 7 7 6 4 0 0	749 714 30 16 12 2 4 65 80 9 9 4 Avg 3.4 3.5 2.3 3.5 2.0 0.0 0.0	9/19 9/19 16/23 L 2 2 1 1 4	94 2 2 TT	W872 156/15 34 15 19 0 0 15 15 15 15 15 15 15 15 15 15 15 15 15
Penalties/ Fumbles/E Touchdow Rushin Passir Returr  BY PERIO Oilers Opponent  SCORING Butler Amudson Rodgers Willis Alston B. Johnsor Borrough V. Washing Bethea Coleman Montgome Moore Parks Queen Oilers Opponent  RUSHING Rodgers V. Washing Willis Coleman Amudson B. Johnsor Dickey Queen Gresham Beverly Burrough Alston	Yards 3all Los yns ng ng ng ng s  TD  0  5  4  3  1  2  2  1  1  1  1  30  s  34	1 72 66 RU 0 4 5 3 0 0 1 1 0 0 0 0 0 0 0 16	81 PA 0 1 1 0 1 1 3 3 2 2 0 0 0 0 1 1 1 1 1 1 1 1 1 1 1 1 1 1	655 RT 0 0 0 0 0 0 0 0 0 0 0 0 0 0 0 0 0 0 0	90/7 26 3 29/2 29/2 29/2 30/3 3 1 9 3 8 2 7 7 6 4 0 0 3	749 714 30 16 12 2 4 65 80 9 9 4 4 3.4 3.8 3.7 2.3 3.6 2.3 3.5 2.0 4.0 0.0 0.0 0.0 0.0 0.0 0.0 0	9/19 9/19 16/23 L 2 2 1 1 4	94 2 1 T	W872 15 15 19 0 0 PTS 236 230 30 30 30 30 18 18 12 12 6 6 6 6 6 6 282 TD 5 2 3 3 1 4 4 1 0 0 0 0 0 0 0 0 0 0 0 0 0 0 0 0
Penalties/ Fumbles/E Touchdow Rushin Passir Returr  BY PERIO Oilers Opponent SCORING Butler Amudson Rodgers Willis Alston B. Johnsor Burrough V. Washing Willis Coleman Montgome Moore Parks Opponent RUSHING Rodgers Willis Coleman Montgome Gueen Oilers Opponent RUSHING Rodgers Willis Coleman Amudson B. Johnsor Dickey Willis Coleman Amudson B. Johnsor	Yards 3all Los yns ng ng ng ng s  TD  0  5  4  3  1  2  2  1  1  1  1  30  s  34	1 72 66 RU 0 4 5 3 0 0 1 1 0 0 0 0 0 0 0 16	81 PA 0 1 1 0 1 1 3 3 2 2 0 0 0 0 1 1 0 1 1 1 1 1 1 1 1 1 1 1	655 RT 0 0 0 0 0 0 0 0 0 0 0 0 0 0 0 0 0 0 0	99/7 26/3 3 29/2 5 PAT 29/2 30/3 3 3 1 9 3 8 8 2 7 7 7 6 6 4 0 0 3 6 6 6	749 714 30 16 12 2 4 65 80 9 9 4 Avg 3.8 3.2 3.2 3.2 3.2 3.2 3.2 4.0 0.0 0.0 0.0 0.0 0.0 0.0 0.0	9/19 9/19 9/19 16/23 L 2/2 2/3 3 4	94 2 2 3 3 4 4 0 0 3 3 7	W872 156 34 15 19 0 0 15 15 15 15 15 15 15 15 15 15 15 15 15
Penalties/ Fumbles/E Touchdow Rushir Passir Returr BY PERIO Oilers Opponent	Yards 3all Los yns ng ng ng ng s  TD  0  5  5  4  3  1  1  1  1  1  1  1  30  s  34  gton	1 72 66 RU 0 4 5 3 0 0 1 1 0 0 0 0 0 0 0 16	81 PA 0 1 1 0 1 1 3 3 2 2 0 0 0 0 1 1 1 1 1 1 1 1 1 1 1 1 1 1	655 RT 0 0 0 0 0 0 0 0 0 0 0 0 0 0 0 0 0 0 0	99/7 26 3 2 5 5 PAT 29/2 30/3 3 1 9 3 8 2 7 7 7 6 4 4 0 3 6 1 1	749 714 30 16 12 2 4 65 80 9 9 4 4 3.4 3.8 3.7 2.3 3.6 2.3 3.5 2.0 4.0 0.0 0.0 0.0 0.0 0.0 0.0 0	9/19 9/19 16/23 L 22 2 1 3 3 3 1 4 4	94 2 2 3 3 4 4 0 0 3 3 7	W872 15 15 19 0 0 PTS 236 230 30 30 30 30 18 18 12 12 6 6 6 6 6 6 282 TD 5 2 3 3 1 4 4 1 0 0 0 0 0 0 0 0 0 0 0 0 0 0 0 0

		EAS	DIN, U	-U FL	וטוה	FS) • 2	NUF
RECEIVING			No	Yds	Avg	Lg	TD
Burrough			36	492	13.7	51	2
B. Johnson			29	388	13.4	44	2
Willis			25	130	5.2	21	1
Rodgers			24	153	6.4	24	0
Parks			20	330	16.5	59	1
Amudson			18	152	8.4	29	1
Alston			17	249	14.6	33	3
V. Washington	1		13	92	7.1	15	0
Montgomery			9	179	19.9	65	1
Coleman			4	9	2.3	7	0
Broadnax			3	69	23.0	42	0
			3	19		9	0
Gresham					6.3	-	
Wells			1	9	9.0	9	0
Queen			1	4	4.0	4t	1
Oilers			203	2275	11.2	65	12
Opponents			231	2724	11.8	80t	19
INTERCEPTION	SNC		No	Yds	Avg	Lq	TD
Atkins			6	85	14.2	36	0
Bingham			4	36	9.0	18	0
			2	56		29	0
Alexander					28.0		
Moore			2	38	19.0	22t	1
Maxwell			2	30	15.0	15	0
Benson			2	0	0.0	5	0
Kiner			1	34	34.0	34	0
T. Smith			1	34	34.0	34	0
Severson			1	0	0.0	0	0
Oilers			21	313	14.9	36	<u>_</u>
Opponents			19	238	12.5	33	Ö
Opponents			19	230	12.3	33	U
PUNTING	No	Yds	Avg			In Lg	
Beverly	79	3100	39.2			0 69	
Oilers	79	3100	39.2			0 69	
Opponents	70	2738	39.1	30.0	7	0 64	1 1
PUNT RETUR	RNS	No	FC	Yds	Avg	Lg	TD
B. Johnson		30	3	409	13.6	49	0
Severson		11	2	86	7.8	24	0
Oilers		41	5	495	12.1	49	
					8.9		
Opponents		56	10	500			
					0.9	42	0
KICKOFF RE	TURI	VS.	No	Yds	Avg	Lg	TD
B. Johnson	TURI	NS	<b>No</b> 29				
	TURI	NS		Yds	Avg	Lg	TD
B. Johnson Gresham		NS	29	<b>Yds</b> 785	<b>Avg</b> 27.1	<b>Lg</b> 67	<b>TD</b> 0
B. Johnson Gresham V. Washington		NS	29 9 7	<b>Yds</b> 785 180 177	Avg 27.1 20.0 25.3	<b>Lg</b> 67 40 40	TD 0 0 0
B. Johnson Gresham V. Washington Severson		NS	29 9 7 6	785 180 177 108	27.1 20.0 25.3 18.0	67 40 40 28	TD 0 0 0
B. Johnson Gresham V. Washington Severson Coleman		NS	29 9 7 6 3	Yds 785 180 177 108 91	27.1 20.0 25.3 18.0 30.3	67 40 40 28 39	TD 0 0 0 0
B. Johnson Gresham V. Washington Severson Coleman Whittington		NS	29 9 7 6 3	Yds 785 180 177 108 91 37	27.1 20.0 25.3 18.0 30.3 12.3	Lg 67 40 40 28 39 19	TD 0 0 0 0 0
B. Johnson Gresham V. Washington Severson Coleman Whittington Amundson		NS	29 9 7 6 3 3	Yds 785 180 177 108 91 37 17	Avg 27.1 20.0 25.3 18.0 30.3 12.3 8.5	Lg 67 40 40 28 39 19	TD 0 0 0 0 0 0
B. Johnson Gresham V. Washington Severson Coleman Whittington Amundson A. Johnson		NS .	29 9 7 6 3 3 2	Yds 785 180 177 108 91 37 17	Avg 27.1 20.0 25.3 18.0 30.3 12.3 8.5 14.0	Lg 67 40 40 28 39 19 13	TD 0 0 0 0 0 0 0 0 0 0 0 0 0 0 0 0 0 0 0
B. Johnson Gresham V. Washingtor Severson Coleman Whittington Amundson A. Johnson Jones		NS .	29 9 7 6 3 3 2 1	Yds 785 180 177 108 91 37 17 14 0	27.1 20.0 25.3 18.0 30.3 12.3 8.5 14.0	Lg 67 40 40 28 39 19 13 14	TD 0 0 0 0 0 0 0 0 0 0 0 0 0 0 0 0 0 0 0
B. Johnson Gresham V. Washington Severson Coleman Whittington Amundson A. Johnson		NS	29 9 7 6 3 3 2	Yds 785 180 177 108 91 37 17	Avg 27.1 20.0 25.3 18.0 30.3 12.3 8.5 14.0	Lg 67 40 40 28 39 19 13	TD 0 0 0 0 0 0 0 0 0 0 0 0 0 0 0 0 0 0 0
B. Johnson Gresham V. Washingtor Severson Coleman Whittington Amundson A. Johnson Jones		NS	29 9 7 6 3 3 2 1	Yds 785 180 177 108 91 37 17 14 0	27.1 20.0 25.3 18.0 30.3 12.3 8.5 14.0	Lg 67 40 40 28 39 19 13 14	TD 0 0 0 0 0 0 0 0 0 0 0 0 0 0 0 0 0 0 0
B. Johnson Gresham V. Washingtor Severson Coleman Whittington Amundson A. Johnson Jones Saul		NS	29 9 7 6 3 3 2 1 1	Yds 785 180 177 108 91 37 17 14 0	27.1 20.0 25.3 18.0 30.3 12.3 8.5 14.0 0.0	Lg 67 40 40 28 39 19 13 14 0	TD 0 0 0 0 0 0 0 0 0 0 0 0 0 0 0 0 0 0 0
B. Johnson Gresham V. Washingtor Severson Coleman Whittington Amundson A. Johnson Jones Saul Oilers Opponents	1		29 9 7 6 3 3 2 1 1 1 6 2 51	Yds 785 180 177 108 91 37 17 14 0 10 1419 1111	Avg 27.1 20.0 25.3 18.0 30.3 12.3 8.5 14.0 0.0 10.0 22.9 21.8	Lg 67 40 28 39 19 13 14 0 10 67 61	TD 0 0 0 0 0 0 0 0 0 0 0 0 0 0 0 0 0 0 0
B. Johnson Gresham V. Washingtor Severson Coleman Whittington A. Johnson Jones Saul Oilers Opponents	1		29 9 7 6 3 3 2 1 1 1 62 51	Yds 785 180 177 108 91 37 17 14 0 0 10 1419 1111	Avg 27.1 20.0 25.3 18.0 30.3 12.3 8.5 14.0 0.0 10.0 22.9 21.8	Lg 67 40 28 39 19 13 14 0 10 67 61	TD 0 0 0 0 0 0 0 0 0 0 0 0 0 0 0 0 0 0 0
B. Johnson Gresham V. Washingtor Severson Coleman Whittington A. Johnson Jones Saul Oilers Opponents FIELD GOAL: Butler	1		29 9 7 6 3 3 2 1 1 1 <b>62</b> 51	Yds 785 180 177 108 91 37 17 14 0 10 1419 1111 20-29 4/7	Avg 27.1 20.0 25.3 18.0 30.3 12.3 8.5 14.0 0.0 10.0 22.9 21.8 30-39	Lg 67 40 28 39 19 13 14 0 10 67 61	TD 0 0 0 0 0 0 0 0 0 0 0 0 0 0 0 0 0 0 0
B. Johnson Gresham V. Washingtor Severson Coleman Whittington A. Johnson Jones Saul Oilers Opponents	1		29 9 7 6 3 3 2 1 1 1 62 51	Yds 785 180 177 108 91 37 17 14 0 0 10 1419 1111	Avg 27.1 20.0 25.3 18.0 30.3 12.3 8.5 14.0 0.0 10.0 22.9 21.8	Lg 67 40 28 39 19 13 14 0 10 67 61	TD 0 0 0 0 0 0 0 0 0 0 0 0 0 0 0 0 0 0 0
B. Johnson Gresham V. Washingtor Severson Coleman Whittington Amundson A. Johnson Jones Saul Oilers Opponents FIELD GOAL: Butler	37N, 6N, 4	28N) () 15G, 46l 38N, 41	29 9 7 6 3 3 2 1 1 62 51 1-19 0/0 0/0 0/0 0/0 (26B) N, 46G DN) (27	Yds 785 180 177 108 91 17 14 0 10 1419 1111 20-29 4/7 4/7 7/7 (26N) (2 0 (3) (G, 41G)	Avg 27.1 20.0 25.3 18.0 30.3 12.3 8.5 14.0 0.0 10.0 22.9 21.8 30-39 2/4 2/4 2/4 5/9S), (426)	Lg 67 40 40 28 39 19 13 14 0 10 67 61 40-49 3/7 3/7 4/9 N) (28G, 2 G, 34G) ((37G, 27G	TD 0 0 0 0 0 0 0 0 0 0 0 0 0 0 0 0 0 0 0

(25G) (44G) (43G, 45N) (37G)

#### **SACKS**

records not available

Oilers 40.0, Opponents 33.0

TACKLES (Solo-Assists-Total)

records not available

PASSING	Att	Cmp	Pct	Yards	Yds/Att	TD	Int	Lg	Sk/Yds	Rating
Pastorini	247	140	56.7	1571	6.36	10	10	65	23/225	72.4
Dickey	113	63	55.8	704	6.23	2	8	59	10/73	50.9
Coleman	2	0	0.0	0	0	0	0	0	0/0	39.6
Amundson	1	0	0.0	0	0	0	1	0	0/0	0.0
Oilers	363	203	55.9	2275	6.27	12	19	65	33/298	64.0
Opponents	405	231	57.0	2724	6.73	19	21	80t	40/349	71.7

#### **USUAL STARTING LINEUP**

OI I LIV	OL .
WR	Ken Burrough (00)
LT	Greg Sampson (73)
LG	Harris Jones (61)
	Ron Saul (64)
С	Sid Smith (77)
	Fred Hoaglin (53)
RG	Brian Goodman (68)

Elbert Drungo (75) Mack Alston (82) RT TE Billy Parks (20) QB Dan Pastorini (7) Lynn Dickey (10) Vic Washington (23) RB

Fred Willis (44) FΒ Willie Rodgers (34)

#### DEFENSE

OFFENSE

Tody Smith (85) LT Curley Culp (78) Elvin Bethea (65) RT Al Cowlings (76) Duane Benson (52) LLB Gregg Bingham (54) Steve Kiner (57) MLB Ted Washington (59) RLB Willie Alexander (19) Zeke Moore (22) Al Johnson (25) LCB RCB SS FS Bob Atkins (48)

#### **SPECIALISTS**

Skip Butler (2) David Beverly (4)

Pro Bowl

GM/Head Coach: Sid Gillman Asst. Coaches: Bum Phillips (def. coord./DL), Ed Biles (def. asst.), Sam Boghosian (ST), Andy Bourgeois (off. backs), Lew Carpenter (WR), King Hill (QB), Joe Madro (QL), Jerry Meins (strength), Larry Peccatiello (LB), Richie Petitbon (DB), Joe Woolley (off. asst.)

### AMERICAN FOOTBALL CONFERENCE STANDINGS AEC EAST

AFC EAST	VV	L	- 1	PCI.
Miami	11	3	0	.786
* Buffalo	9	5	0	.643
New England	7	7	0	.500
N.Y. Jets	7	7	0	.500
Baltimore	2	12	0	.143
AFC CENTRAL	W	L	Т	PCT.
Pittsburgh	10	3	1	.750
Cincinnati	7	7	0	.500
Houston	7	7	0	.500
Cleveland	4	10	0	.286
AFC WEST	W	L	Т	PCT.
Oakland	12	2	0	.857
Denver	7	6	1	.536
Kansas City	5	9	0	.357
San Diego	5	9	0	.357

### NATIONAL FOOTBALL CONFERENCE STANDINGS

NFC EAST	W	L	Т	PCT.
St. Louis	10	4	0	.714
* Washington	10	4	0	.714
Dallas	8	6	0	.571
Philadelphia	7	7	0	.500
N.Y. Giants	2	12	0	.143
NFC CENTRAL	W	L	Т	PCT.
Minnesota	10	4	0	.714
Detroit	7	7	0	.500
Green Bay	6	8	0	.429
Chicago	4	10	0	.286
NFC WEST	W	L	Т	PCT.
Los Angeles	10	4	0	.714
San Francisco	6	8	0	.429
New Orleans	5	9	0	.357
Atlanta	3	11	0	.214

# 1973 SEASON (1-13 REGULAR SEASON, 0-0 PLAYOFFS) • 4TH PLACE AFC CENTRAL

Dec. 2 OAKLAN Dec. 9 at Pittsbu Dec. 16 CINCINN  Total First Downs Rushing Passing Penalty 3rd Down: Made/A 3rd Down: Made/A 4th Down: Made/A 4th Down Pct. 4th Down Pct. Possession Avg. Total Net Yards Avg. Per Game Total Plays Avg. Per Game Total Rushes Net Yards Rushing Avg. Per Game Sacked/Yards Los Gross Yards Att./Comp. Completion Pct. Had Intercepted Punts/Average Net Punting Avg. Penalties/Yards Fumbles/Ball Lost Touchdowns Rushing Passing Returns  BY PERIODS 1 Oilers 37 Opponents 87  SCORING TD RU Butler Willis 5 4 Alston 4 6 Gresham 4 2 Burrough 3 1 Robinson 2 2 Eaglin 1 0 D. Parks 1 0 Dickey 0 0 Oilers 22	Y Giants incinnati
Sep. 16	Y Giants incinnati
Sep. 23 at Cincing Sep. 30 PITTSBU Oct. 7 LA RAMS Oct. 14 DENVER Oct. 21 at Clevels Oct. 21 at Clevels Oct. 28 at Chicage Nov. 4 at Baltims Nov. 11 CLEVELJ Nov. 18 at Kansas. Nov. 25 NEW EN Dec. 2 OAKLAN Dec. 9 at Pittsbu Dec. 16 CINCINN Dec. 16 CINCINN Dec. 16 CINCINN Own Pot. 4th Down: Made/A 3rd Down Pct. 4th Down: Made/A 3rd Down Pct. 4th Down: Made/A 4th Down Pct. Possession Avg. Total Net Yards Avg. Per Game Total Plays Avg. Per Game Total Rushes Net Yards Passing Avg. Per Game Total Rushes Net Yards Rushing Avg. Per Game Sacked/Yards Los Gross Yards Att./Comp. Completion Pct. Had Intercepted Punts/Average Net Punting Avg. Penalties/Yards Fumbles/Ball Lost Touchdowns Rushing Passing Returns  BY PERIODS 1 Oilers 37 Opponents 37 Opponents 4 Completion Pct. Burrough 3 Alston 4 Completion Pct. Burrough 3 Alston 4 Completion Pct. Burrough 3 Alston Dickey 0 Completion Pct. Burrough 3 Alston Dickey 1 Completion Pct. Burrough Alston Dickey Jolley Hinton A. Johnson Oilers Oilers Oilers Dickey Jolley Hinton A. Johnson Oilers Oil	incinnati
Sep. 30 PITTSBL Oct. 7 LA RAMS Oct. 14 DENVER Oct. 21 at Clevele Oct. 28 at Chicage Nov. 4 at Baltime Nov. 11 CLEVELI Nov. 18 at Kansa: Nov. 25 NEW EN Dec. 2 OAKLAN Dec. 9 at Pittsbu Dec. 16 CINCINN  Total First Downs Rushing Passing Penalty 3rd Down: Made/A 3rd Down Pct. 4th Down: Made/A 4th Down Pct. Possession Avg. Total Net Yards Avg. Per Game Total Plays Avg. Per Game Total Plays Avg. Per Game Total Rushes Net Yards Rushing Avg. Per Game Total Rushes Net Yards Passing Avg. Per Game Total Rushes Net Yards Passing Avg. Per Game Sacked/Yards Los Gross Yards Att./Comp. Completion Pct. Had Intercepted Punts/Average Net Punting Avg. Penalties/Yards Fumbles/Ball Lost Touchdowns Rushing Passing Returns  BY PERIODS 1 Oilers 37 Opponents 5 Alston United State Burrough Aston Dickey Jolley Hinton A. Johnson Oilers Votal Rather Oilers Oilers Parks Dickey Jolley Hinton A. Johnson Oilers	
Oct. 7	
Oct. 14 DENVER Oct. 21 at Clevele. Oct. 22 at Clevele. Nov. 4 at Baltim Nov. 11 CLEVEL. Nov. 18 at Kansac Nov. 25 NEW EN Dec. 2 OAKLAN Dec. 9 at Pittsbu Dec. 16 CINCINN  Total First Downs Rushing Passing Penalty 3rd Down: Made/A 3rd Down Pct. 4th Down: Made/A 4th Down Pct. Possession Avg. Total Net Yards Avg. Per Game Total Plays Avg. Per Game Total Plays Avg. Per Game Sacked/Yards Los Gross Yards Att./Comp. Completion Pct. Had Intercepted Punts/Average Net Yards Passing Rushing Avg. Per Game Sacked/Yards Los Gross Yards Att./Comp. Completion Pct. Had Intercepted Punts/Average Net Punting Avg. Penalties/Yards Fumbles/Ball Lost Touchdowns Rushing Passing Returns  BY PERIODS 1 Oilers 37 Opponents 1 Oilers 1 Oilers 1 Oilers 1 Oilers 2 Opponents 5 1 Oilers 2 Opponents 5 1 Oilers 7 Opponents 8 RUSHING Willis Gresham A 2 Dilers Oilers	SBURGH
Oct. 14 DENVER Oct. 21 at Clevele. Oct. 22 at Clevele. Nov. 4 at Baltim Nov. 11 CLEVEL. Nov. 18 at Kansac Nov. 25 NEW EN Dec. 2 OAKLAN Dec. 9 at Pittsbu Dec. 16 CINCINN  Total First Downs Rushing Passing Penalty 3rd Down: Made/A 3rd Down Pct. 4th Down: Made/A 4th Down Pct. Possession Avg. Total Net Yards Avg. Per Game Total Plays Avg. Per Game Total Plays Avg. Per Game Sacked/Yards Los Gross Yards Att./Comp. Completion Pct. Had Intercepted Punts/Average Net Yards Passing Rushing Avg. Per Game Sacked/Yards Los Gross Yards Att./Comp. Completion Pct. Had Intercepted Punts/Average Net Punting Avg. Penalties/Yards Fumbles/Ball Lost Touchdowns Rushing Passing Returns  BY PERIODS 1 Oilers 37 Opponents 1 Oilers 1 Oilers 1 Oilers 1 Oilers 2 Opponents 5 1 Oilers 2 Opponents 5 1 Oilers 7 Opponents 8 RUSHING Willis Gresham A 2 Dilers Oilers	RAMS
Oct. 21 at Clevela Oct. 28 at Chicage Nov. 4 at Baltim Nov. 11 CLEVEL Nov. 18 at Kansan Nov. 25 NEW EN Dec. 2 OAKLAN Dec. 2 OAKLAN Dec. 9 at Pittsbu Dec. 16 CINCINN  Total First Downs Rushing Passing Penalty 3rd Down: Made/A 3rd Down Pct. 4th Down: Made/A 4th Down Pct. Possession Avg. Total Net Yards Avg. Per Game Total Plays Avg. Per Play Net Yards Rushing Avg. Per Game Total Rushes Net Yards Passing Avg. Per Game Sacked/Yards Los Gross Yards Att./Comp. Completion Pct. Had Intercepted Punts/Average Net Punting Avg. Penalties/Yards Fumbles/Ball Lost Touchdowns Rushing Passing Returns  BY PERIODS 1 Oilers Opponents 5 CORING TD RU Bulter 0 0 Gresham A 0 Gresham Robinson Pastorini Amundson Thomas Burrough Alston Dickey Jolley Hinton L. Johnson Oilers Oilers Oilers Oplers Ore Possession Pastorini Amundson Thomas Burrough Alston Dickey Jolley Hinton L. Johnson Oilers Oilers Oilers Oilers Oplers Oilers	
Oct. 28 at Chicago Nov. 4 at Baltimm Nov. 11 CLEVELL Nov. 18 at Kansar Nov. 25 NEW EN Dec. 2 OAKLAN Dec. 9 at Pitisbu Dec. 16 CINCINN DEC. 16	
Nov. 4 at Baltimo Nov. 11 CLEVEL Nov. 18 at Kansa Nov. 25 NEW EN Dec. 2 OAKLAN Dec. 9 at Pittsbu Dec. 16 CINCINN  Total First Downs Rushing Passing Penalty 3rd Down: Made/A 3rd Down Pct. 4th Down Pct. 4th Down Pct. Possession Avg. Total Net Yards Avg. Per Game Total Plays Avg. Per Game Total Plays Avg. Per Game Sacked/Yards Los Gross Yards Att./Comp. Completion Pct. Had Intercepted Punts/Average Net Punting Avg. Penalties/Yards Fumbles/Ball Lost Touchdowns Rushing Passing Returns  BY PERIODS 1 Oilers 37 Opponents 1 Oilers 1 Oilers 1 Oilers 1 Oilers 2 Opponents 1 Oilers 1 Oilers 1 Oilers 1 Oilers 2 Opponents 1 Oilers 1 Oilers 1 Oilers 1 Oilers 1 Oilers 2 Opponents 1 Oilers 1 Oilers 1 Oilers 1 Oilers 2 Opponents 1 Oilers	
Nov. 11 CLEVELA Nov. 18 at Kansas Nov. 25 NEW EN Dec. 2 OAKLAN Dec. 9 at Pittsbu Dec. 16 CINCINN  Total First Downs Rushing Passing Penalty 3rd Down: Made/A 3rd Down: Made/A 3rd Down Pct. 4th Down: Made/A 4th Down Pct. Possession Avg. Total Net Yards Avg. Per Game Total Plays Avg. Per Play Net Yards Rushing Avg. Per Game Total Rushes Net Yards Passing Avg. Per Game Total Rushes Net Yards Passing Avg. Per Game Sacked/Yards Los Gross Yards Att./Comp. Completion Pct. Had Intercepted Punts/Average Net Punting Avg. Penalties/Yards Fumbles/Ball Lost Touchdowns Rushing Passing Returns  BY PERIODS 1 Oilers Opponents 5 CORING TD RU Bulter 0 Willis 5 Alston Dickey 0 Oilers Cresham Robinson Pastorini Amundson Thomas Burrough Alston Dickey Jolley Hinton L. Johnson Oilers	hicago
Nov. 11 CLEVELA Nov. 18 at Kansa: Nov. 25 NEW EN Dec. 2 OAKLAN Dec. 9 at Pittsbu Dec. 16 CINCINN  Total First Downs Rushing Passing Penalty 3rd Down: Made/A 3rd Down: Made/A 4rd Down: Made/A 4r	altimore
Nov. 18 at Kansar Nov. 25 NEW EN Dec. 2 OAKLAN Dec. 9 at Pittsbu Dec. 16 CINCINN  Total First Downs Rushing Passing Penalty 3rd Down: Made/A 3rd Down Pct. 4th Down: Made/A 4th Down Pct. Possession Avg. Total Net Yards Avg. Per Game Total Plays Avg. Per Game Total Plays Avg. Per Game Total Rushes Net Yards Rushing Avg. Per Game Sacked/Yards Los Gross Yards Att./Comp. Completion Pct. Had Intercepted Punts/Average Net Punting Avg. Penalties/Yards Fumbles/Ball Lost Touchdowns Rushing Passing Returns  BY PERIODS 1 Oilers 37 Opponents 52 Alston Hinton D. Parks D. Parks D. Parks D. Completion Pct. Burrough Alston Dickey Jolley Hinton A. Johnson Oilers Dilers Ookland Oilers Passional Rushing Passing Returns Passing Passing Returns Passing Passing Passing Passing Returns Passing P	
Nov. 25 Dec. 2 Dec. 2 OAKLAN Dec. 3 at Pittsbu Dec. 16 CINCINN  Total First Downs Rushing Passing Penalty 3rd Down: Made/A 3rd Down: Made/A 3rd Down Pct. 4th Down Pct. Possession Avg. Total Net Yards Avg. Per Game Total Plays Avg. Per Game Total Plays Avg. Per Game Total Rushes Net Yards Rushing Avg. Per Game Sacked/Yards Los Gross Yards Att./Comp. Completion Pct. Had Intercepted Punts/Average Net Punting Avg. Penalties/Yards Fumbles/Ball Lost Touchdowns Rushing Passing Returns  BY PERIODS 1 Dilers 37 Opponents 1 Dilers 37 Opponents	
Dec. 2 OAKLAN Dec. 9 at Pittsbu Dec. 16 CINCINN  Total First Downs Rushing Passing Penalty 3rd Down: Made/A 3rd Down: Made/A 4rd Passing Avg. Per Game Total Rushes Net Yards Passing Avg. Per Game Sacked/Yards Los Gross Yards Att./Comp. Completion Pct. Had Intercepted Punts/Average Net Punting Avg. Penalties/Yards Fumbles/Ball Lost Touchdowns Rushing Passing Returns  BY PERIODS 1 Oilers Opponents 5 1 Oilers Cresham 4 6 Gresham 8 Burrough 8 Robinson Pastorini Amundson Thomas Burrough Alston Dickey Jolley Hinton L. Johnson Oilers	
Dec. 9 at Pittsbu Dec. 16 CINCINN  Total First Downs Rushing Passing Penalty 3rd Down: Made/A 3rd Down Pct. 4th Down: Made/A 4th Down Pct. Possession Avg. Total Net Yards Avg. Per Game Total Plays Avg. Per Play Net Yards Rushing Avg. Per Game Total Rushes Net Yards Passing Avg. Per Game Sacked/Yards Los Gross Yards Att./Comp. Completion Pct. Had Intercepted Punts/Average Net Punting Avg. Penalties/Yards Fumbles/Ball Lost Touchdowns Rushing Passing Returns  BY PERIODS 1 Oilers 37 Opponents 57 SCORING TD RU Butler Willis 5 4 Alston Dickey Oilers Cresham Robinson Pastorini Amundson Thomas Burrough Alston Dickey Jolley Hinton L. Johnson Oilers Oilers Oilers Oilers Oplonson Oilers Oilers Oilers Oilers Oplonson Oilers	V ENGLAI
Dec. 9 at Pittsbu Dec. 16 CINCINN  Total First Downs Rushing Passing Penalty 3rd Down: Made/A 3rd Down Pct. 4th Down: Made/A 4th Down Pct. Possession Avg. Total Net Yards Avg. Per Game Total Plays Avg. Per Play Net Yards Rushing Avg. Per Game Total Rushes Net Yards Passing Avg. Per Game Sacked/Yards Los Gross Yards Att./Comp. Completion Pct. Had Intercepted Punts/Average Net Punting Avg. Penalties/Yards Fumbles/Ball Lost Touchdowns Rushing Passing Returns  BY PERIODS 1 Oilers 37 Opponents 57 SCORING TD RU Butler Willis 5 4 Alston Dickey Oilers Cresham Robinson Pastorini Amundson Thomas Burrough Alston Dickey Jolley Hinton L. Johnson Oilers Oilers Oilers Oilers Oplonson Oilers Oilers Oilers Oilers Oplonson Oilers	(LAND
Total First Downs Rushing Passing Penalty 3rd Down: Made/A 3rd Down Pct. 4th Down Pct. 4th Down Pct. Possession Avg. Total Net Yards Avg. Per Game Total Plays Avg. Per Game Total Rushes Net Yards Rushing Avg. Per Game Sacked/Yards Los Gross Yards Att./Comp. Completion Pct. Had Intercepted Punts/Average Net Punting Avg. Penalties/Yards Enables/Ball Lost Touchdowns Rushing Passing Returns  BY PERIODS 1 Oilers 37 Opponents 1 Oilers 37 Opponents 1 Oilers 37 Opponents 1 Oilers 0 Oilers	
Total First Downs Rushing Passing Penalty 3rd Down: Made/A 3rd Down Pct. 4th Down: Made/A 4th Down Pct. Possession Avg. Total Net Yards Avg. Per Game Total Plays Avg. Per Game Total Rushes Net Yards Passing Avg. Per Game Sacked/Yards Los Gross Yards Att./Comp. Completion Pct. Had Intercepted Punts/Average Net Punting Avg. Penalties/Yards Fumbles/Ball Lost Touchdowns Rushing Passing Returns BY PERIODS 1 Oilers 37 Opponents 87 SCORING BUtler 0 Willis 5 4 Alston 4 Gresham 4 2 Burrough 3 Robinson 2 2 Eaglin 1 1 0 1 0 1 1 0 1 1 0 1 1 0 1 1 0 1 1 0 1	
Rushing Passing Penalty 3rd Down: Made/A 3rd Down Pct. 4th Down: Made/A 4th Down: Made/A 4th Down Pct. Possession Avg. Total Net Yards Avg. Per Game Total Plays Avg. Per Game Total Plays Avg. Per Game Total Rushes Net Yards Passing Avg. Per Game Sacked/Yards Los Gross Yards Att./Comp. Completion Pct. Had Intercepted Punts/Average Net Punting Avg. Penalties/Yards Fumbles/Ball Lost Touchdowns Rushing Passing Returns  BY PERIODS 1 Oilers 37 Opponents 87 SCORING TD RL Butler 0 (Willis 5 4 Alston 4 (Gresham Robinson 2 2 Burrough 3 1 Robinson 1 0 D. Parks 1 0 Dickey 0 0 Oilers 22 5 Opponents 53 15  RUSHING Willis Gresham Robinson Pastorini Amundson Thomas Burrough Alston Dickey Jolley Hinton L. Johnson Oilers Oilers Oilers Oilers	SINNATI
Rushing Passing Penalty 3rd Down: Made/A 3rd Down Pct. 4th Down: Made/A 4th Down: Made/A 4th Down Pct. Possession Avg. Total Net Yards Avg. Per Game Total Plays Avg. Per Game Total Plays Avg. Per Game Total Rushes Net Yards Passing Avg. Per Game Sacked/Yards Los Gross Yards Att./Comp. Completion Pct. Had Intercepted Punts/Average Net Punting Avg. Penalties/Yards Fumbles/Ball Lost Touchdowns Rushing Passing Returns  BY PERIODS 1 Oilers 37 Opponents 87 SCORING TD RL Butler 0 (Willis 5 4 Alston 4 (Gresham Robinson 2 2 Burrough 3 1 Robinson 1 0 D. Parks 1 0 Dickey 0 0 Oilers 22 5 Opponents 53 15  RUSHING Willis Gresham Robinson Pastorini Amundson Thomas Burrough Alston Dickey Jolley Hinton L. Johnson Oilers Oilers Oilers Oilers	
Rushing Passing Penalty 3rd Down: Made/A 3rd Down Pct. 4th Down: Made/A 4th Down Pct. 4th Down Pct. 4th Down: Made/A 4th Down Pct. Possession Avg. Total Net Yards Avg. Per Game Total Plays Avg. Per Game Total Rushes Net Yards Passing Avg. Per Game Sacked/Yards Los Gross Yards Att./Comp. Completion Pct. Had Intercepted Punts/Average Net Punting Avg. Penalties/Yards Fumbles/Ball Lost Touchdowns Rushing Passing Returns BY PERIODS 10ilers 37 Opponents 87 SCORING TD RL Butler 0 (Willis 5 4 Alston 4 (Gresham Robinson 2 2 Eaglin 1 1 (Gresham Robinson Pastorini Amundson Thomas Burrough Alston Dickey Jolley Hinton L. Johnson Oilers Varian Oilers Parks Jolley Jollers Jard Johnson Oilers Jard Johnson Oilers Oilers Johnson Oilers Oi	
Rushing Passing Penalty 3rd Down: Made/A 3rd Down Pct. 4th Down: Made/A 4th Down Pct. 4th Down Pct. 4th Down Pct. 4th Down Pct. Possession Avg. Total Net Yards Avg. Per Game Total Plays Avg. Per Play Net Yards Rushing Avg. Per Game Total Rushes Net Yards Passing Avg. Per Game Sacked/Yards Los Gross Yards Att./Comp. Completion Pct. Had Intercepted Punts/Average Net Punting Avg. Penalties/Yards Fumbles/Ball Lost Touchdowns Rushing Passing Returns BY PERIODS 10ilers 37 Opponents 87 SCORING TD RL Butler 0 (Willis 5 4 Alston 4 (Gresham Robinson 2 2 Eaglin 1 1 (Gresham Robinson Pastorini Amundson Thomas Burrough Alston Dickey Jolley Hinton L. Johnson Oilers Varianter Varian	
Passing Penalty 3rd Down: Made/A 3rd Down Pct. 4th Down: Made/A 4th Down: Made/A 4th Down Pct. Possession Avg. Total Net Yards Avg. Per Game Total Plays Avg. Per Play Net Yards Rushing Avg. Per Game Total Rushes Net Yards Passing Avg. Per Game Sacked/Yards Los Gross Yards Att./Comp. Completion Pct. Had Intercepted Punts/Average Net Punting Avg. Penalties/Yards Fumbles/Ball Lost Touchdowns Rushing Passing Returns  BY PERIODS 1 Oilers 37 Opponents 5 CORING TD RU Burlough Alston Line Sacked Line	3
Penalty 3rd Down: Made/A 3rd Down Pct. 4th Down Pct. Possession Avg. Total Net Yards Avg. Per Game Total Plays Avg. Per Play Net Yards Rushing Avg. Per Game Sacked/Yards Los Gross Yards Att./Comp. Completion Pct. Had Intercepted Punts/Average Net Punting Avg. Penalties/Yards Fumbles/Ball Lost Touchdowns Rushing Passing Returns  BY PERIODS 1 Oilers 37 Opponents 52 Alston 4 Gresham 4 Gresham 54 Completion Pct. 64 Completion Pct. 65 Completion Pct. 66 Completion Pct. 67 Completion Pct. 67 Completion Pct. 68 Com	
3rd Down: Made/A 3rd Down Pct. 4th Down: Made/A 4th Down Pct. 4th Down: Made/A 4th Down Pct. Possession Avg. Total Net Yards Avg. Per Game Total Plays Avg. Per Game Total Rushes Net Yards Rushing Avg. Per Game Sacked/Yards Los Gross Yards Att./Comp. Completion Pct. Had Intercepted Punts/Average Net Punting Avg. Penalties/Yards Fumbles/Ball Lost Touchdowns Rushing Passing Returns  BY PERIODS 1 Oilers 37 Opponents 87 SCORING TD RU Butler 0 0 Willis S 4 Alston 4 0 Gresham 4 2 Burrough 3 1 Robinson 2 2 Eaglin 1 0 D. Parks 1 0 D. Parks 1 0 Dickey 0 0 Oilers Pastorini Amundson Thomas Burrough Alston Pastorini Amundson Thomas Burrough Alston Poickey Jolley Hinton A, Johnson Oilers	
3rd Down: Made/A 3rd Down Pct. 4th Down: Made/A 4th Down Pct. 4th Down: Made/A 4th Down Pct. Possession Avg. Total Net Yards Avg. Per Game Total Plays Avg. Per Game Total Rushes Net Yards Rushing Avg. Per Game Sacked/Yards Los Gross Yards Att./Comp. Completion Pct. Had Intercepted Punts/Average Net Punting Avg. Penalties/Yards Fumbles/Ball Lost Touchdowns Rushing Passing Returns  BY PERIODS 1 Oilers 37 Opponents 87 SCORING TD RU Butler 0 0 Willis S 4 Alston 4 0 Gresham 4 2 Burrough 3 1 Robinson 2 2 Eaglin 1 0 D. Parks 1 0 D. Parks 1 0 Dickey 0 0 Oilers Pastorini Amundson Thomas Burrough Alston Pastorini Amundson Thomas Burrough Alston Poickey Jolley Hinton A, Johnson Oilers	
3rd Down Pct. 4th Down: Made/A 4th Down Pct. Vards Avg. Per Game Total Plays Avg. Per Game Total Plays Avg. Per Game Total Rushing Avg. Per Game Total Rushes Net Yards Rushing Avg. Per Game Sacked/Yards Los Gross Yards Att./Comp. Completion Pct. Had Intercepted Punts/Average Net Punting Avg. Penalties/Yards Fumbles/Ball Lost Touchdowns Rushing Passing Returns  BY PERIODS  1 Oilers 37 Oilers Opponents  52 Butler 0 Willis 5 4 Alston 4 Cresham 4 Coresham 4 Coresham 6 Coresham 7 Conjers 9 Coresham Robinson Pastorini Amundson Thomas Burrough Alston Dickey Jolley Hinton A. Johnson Oilers	ada/Att
4th Down: Made/A th Down Pct.  Possession Avg. Possession Avg. Total Net Yards	
4th Down Pct. Possession Avg. Total Net Yards Avg. Per Game Total Plays Avg. Per Play Net Yards Rushing Avg. Per Game Total Rushes Net Yards Passing Avg. Per Game Sacked/Yards Los Gross Yards Att./Comp. Completion Pct. Had Intercepted Punts/Average Net Punting Avg. Penalties/Yards Fumbles/Ball Lost Touchdowns Rushing Passing Returns  BY PERIODS 1 Oilers 37 Opponents 87 SCORING TD RU Butler 0 0 Willis S1 Alston 4 0 Gresham 4 2 Burrough 3 1 Robinson 2 22 Eaglin 1 0 D. Parks 1 0 Dickey 0 0 Oilers 22 Opponents 53 1s  RUSHING Willis Gresham Robinson Pastorini Amundson Thomas Burrough Alston Dickey Jolley Hinton A. Johnson Oilers Oilers Oilers Oilers Oilers Oilers Oiley Jolley Hinton A. Johnson Oilers	
Possession Avg. Total Net Yards Avg. Per Game Total Plays Avg. Per Play Net Yards Rushing Avg. Per Game Total Rushes Net Yards Rushing Avg. Per Game Sacked/Yards Los Gross Yards Att./Comp. Completion Pct. Had Intercepted Punts/Average Net Punting Avg. Penalties/Yards Fumbles/Ball Lost Touchdowns Rushing Passing Returns  BY PERIODS  TOURD Ollers  SCORING TD RU Butler 0 Willis 5 Alston 4 Gresham 4 Coresham 1 Copponents 7 Rushing Passing Returns  BY PERIODS 1 Rushing Passing Returns 1 Robinson 2 Rushing Robinson 2 Rushing Robinson Pastorini Amundson Thomas Burrough Alston Dickey Jolley Hinton A. Johnson Ollers	ade/Att
Possession Avg. Total Net Yards Avg. Per Game Total Plays Avg. Per Play Net Yards Rushing Avg. Per Game Total Rushes Net Yards Rushing Avg. Per Game Sacked/Yards Los Gross Yards Att./Comp. Completion Pct. Had Intercepted Punts/Average Net Punting Avg. Penalties/Yards Fumbles/Ball Lost Touchdowns Rushing Passing Returns  BY PERIODS  TOURD Ollers  SCORING TD RU Butler 0 Willis 5 Alston 4 Gresham 4 Coresham 1 Copponents 7 Rushing Passing Returns  BY PERIODS 1 Rushing Passing Returns 1 Robinson 2 Rushing Robinson 2 Rushing Robinson Pastorini Amundson Thomas Burrough Alston Dickey Jolley Hinton A. Johnson Ollers	r
Total Net Yards	
Avg. Per Game Total Plays Avg. Per Play Net Yards Rushing Avg. Per Game Total Rushes Net Yards Passing Avg. Per Game Sacked/Yards Att./Comp. Completion Pct. Had Intercepted Punts/Average Net Punting Avg. Penalties/Yards Fumbles/Ball Lost Touchdowns Rushing Passing Returns  BY PERIODS 1 Oilers 37 Opponents 87  SCORING TD RU Butler 0 0 0 Willis S 4 2 Alston 4 0 Greshan 4 2 Burrough 3 1 0 Coreshan 1 0 D. Parks 1 0 Dickey 0 0 Oilers 22 5 Opponents 53 15  RUSHING Willis Gresham Robinson Pastorini Amundson Thomas Burrough Alston Dickey Jolley Hinton A. Johnson Oilers	
Total Plays Avg. Per Play Net Yards Rushing Avg. Per Game Total Rushes Net Yards Passing Avg. Per Game Sacked/Yards Los Gross Yards Att./Comp. Completion Pct. Had Intercepted Punts/Average Net Punting Avg. Penalties/Yards Fumbles/Ball Lost Touchdowns Rushing Passing Returns  BY PERIODS 1 Oilers	
Total Plays Avg. Per Play Net Yards Rushing Avg. Per Game Total Rushes Net Yards Passing Avg. Per Game Sacked/Yards Los Gross Yards Att./Comp. Completion Pct. Had Intercepted Punts/Average Net Punting Avg. Penalties/Yards Fumbles/Ball Lost Touchdowns Rushing Passing Returns  BY PERIODS 1 Oilers	ne
Avg. Per Play Net Yards Rushing Avg. Per Game Total Rushes Net Yards Passing Avg. Per Game Sacked/Yards Los Gross Yards Att./Comp. Completion Pct. Had Intercepted Punts/Average Net Punting Avg. Penalties/Yards Fumbles/Ball Lost Touchdowns Rushing Passing Returns  BY PERIODS  TOURHOWN  SCORING TD RU Butler 0 Willis 5 4 Alston 4 Cresham 4 Cresham 4 Burrough Auston Dickey Jolley Hinton Aundson Thomas Burrough Alston Dickey Jolley Hinton A. Johnson Ollers	•
Net Yards Rushing	
Avg. Per Game Total Rushes  Net Yards Passing Avg. Per Game Sacked/Yards Los Gross Yards Att./Comp. Completion Pct. Had Intercepted Punts/Average Net Punting Avg. Penalties/Yards Fumbles/Ball Lost Touchdowns Rushing Passing Returns  BY PERIODS 1  Oilers 37  Opponents 37  Opponents 4  SCORING TD RU Butler 0 0 (Willis 5 4  Alston 4 0  Oilers 2 2  Burrough 3 1  Cresham 4 0  Cresham 4 0  Collers 1 0  D. Parks 1 0  Collers 2 2  Opponents 53 15  RUSHING  Willis Gresham  Robinson Pastorini Amundson Thomas  Burrough  Alston Dickey Jolley  Hinton A. Johnson  Oilers	
Avg. Per Game Total Rushes  Net Yards Passing Avg. Per Game Sacked/Yards Los Gross Yards Att./Comp. Completion Pct. Had Intercepted Punts/Average Net Punting Avg. Penalties/Yards Fumbles/Ball Lost Touchdowns Rushing Passing Returns  BY PERIODS 1  Oilers 37  Opponents 37  Opponents 4  SCORING TD RU Butler 0 0 (Willis 5 4  Alston 4 0  Oilers 2 2  Burrough 3 1  Cresham 4 0  Cresham 4 0  Collers 1 0  D. Parks 1 0  Collers 2 2  Opponents 53 15  RUSHING  Willis Gresham  Robinson Pastorini Amundson Thomas  Burrough  Alston Dickey Jolley  Hinton A. Johnson  Oilers	ng
Total Rushes Net Yards Passing Avg. Per Game Sacked/Yards Los Gross Yards Att./Comp. Completion Pct. Had Intercepted Punts/Average Net Punting Avg. Penalties/Yards Fumbles/Ball Lost Touchdowns Rushing Passing Returns  BY PERIODS  Tollers Opponents  SCORING TD RU Butler 0 (Willis 5 4 Alston 4 Gresham 4 Coresham Robinson 2 Eaglin Hinton 1 Coresham Robinson Pastorini Amundson Thomas Burrough Alston Dickey Jolley Hinton Alston Dickey Jolley Jolley Hinton Alston Dickey Jolley Jo	
Net Yards Passing Avg. Per Game Sacked/Yards Los Gross Yards Att./Comp. Completion Pct. Had Intercepted Punts/Average Net Punting Avg. Penalties/Yards Fumbles/Ball Lost Touchdowns Rushing Passing Returns  BY PERIODS 1 Oilers 37 Opponents 87  SCORING TD RL Butler 0 0 0 Willis 5 4 Alston 4 0 Gresham 4 0 Gresham 4 0 Gresham 1 0 D. Parks 1 0 Diickey 0 0 Oilers 22 0 Opponents 53 15  RUSHING Willis Gresham Robinson Pastorini Amundson Thomas Burrough Alston Dickey Jolley Hinton A. Johnson Oilers	
Avg. Per Game Sacked/Yards Los Gross Yards Att./Comp. Completion Pct. Had Intercepted Punts/Average Net Punting Avg. Penalties/Yards Fumbles/Ball Lost Touchdowns Rushing Passing Returns  BY PERIODS 1 Oilers 37 Opponents 37 Opponents 4 Completion 1 Oilers 37 Opponents 37 Opponents 4 Completion 1 Oilers 5 Coresham 4 Completion 1 Oilers 6 Coresham 4 Completion 1 Oilers 7 Opponents 7 Opponents 8 Coresham 4 Oilers 8 Coresham 4 Oilers 9 Coresham 5 Oilers 9 Coresham 1 Oilers 9 Coresham 1 Oilers 9 Coresham Robinson 1 Oilers 0 Oilers 0 Oilers	
Sacked/Yards Los Gross Yards Att./Comp. Completion Pct. Had Intercepted Punts/Average Net Punting Avg. Penalties/Yards Fumbles/Ball Lost Touchdowns Rushing Passing Returns  BY PERIODS  TOILERS  SCORING  Willis  SCORING  Butler  Uwillis  SCORING  SCORING  SCORING  Butler  Uwillis  SCORING  SCORING  SCORING  SCORING  Uwillis  SCORING  S	ig
Sacked/Yards Los Gross Yards Att./Comp. Completion Pct. Had Intercepted Punts/Average Net Punting Avg. Penalties/Yards Fumbles/Ball Lost Touchdowns Rushing Passing Returns  BY PERIODS  TOILERS  SCORING  Willis  SCORING  Butler  Uwillis  SCORING	ne
Gross Yards Att./Comp. Completion Pct. Had Intercepted Punts/Average Net Punting Avg. Penalties/Yards Fumbles/Ball Lost Touchdowns Rushing Passing Returns  BY PERIODS 1 Oilers 37 Opponents 87 SCORING TD RL Butler 0 0 4 Gresham 4 2 Gresham 4 2 Burrough 3 1 Robinson 2 2 Eaglin 1 0 D. Parks 1 0 Dickey 0 0 Oilers 22 5 Opponents 53 15  RUSHING Willis Gresham Robinson Pastorini Amundson Thomas Burrough Alston Dickey Jolley Hinton A. Johnson Oilers	
Att./Comp. Completion Pct. Had Intercepted Punts/Average Net Punting Avg. Penalties/Yards Fumbles/Ball Lost Touchdowns Rushing Passing Returns  BY PERIODS  1 Oilers 37 Opponents  SCORING TD RL Butler 0 0 Willis 5 4 Alston 4 0 Gresham 4 0 Gresham 4 0 Gresham 1 0 D. Parks 1 10 Dickey 0 10 Dickey Uillis Gresham Robinson Pastorini Amundson Thomas Burrough Alston Dickey Jolley Hinton A. Johnson Oilers	LUSI
Completion Pct. Had Intercepted Punts/Average Net Punting Avg. Penalties/Yards Fumbles/Ball Lost Touchdowns Rushing Passing Returns Personal Passing Passin	
Had Intercepted Punts/Average Net Punting Avg. Penalties/Yards Fumbles/Ball Lost Touchdowns Rushing Passing Returns  BY PERIODS 1 Oilers 37 Opponents 87  SCORING TD RL Butler 0 0 0 0 0 0 0 0 0 0 0 0 0 0 0 0 0 0 0	
Had Intercepted Punts/Average Net Punting Avg. Penalties/Yards Fumbles/Ball Lost Touchdowns Rushing Passing Returns  BY PERIODS 1 Oilers 37 Opponents 87  SCORING TD RL Butler 0 0 0 0 0 0 0 0 0 0 0 0 0 0 0 0 0 0 0	ct
Punts/Average Net Punting Avg. Penalties/Yards Fumbles/Ball Lost Touchdowns Rushing Passing Returns  BY PERIODS 1 Oilers 37 Opponents 87  SCORING TD RU Butler 0 0 Willis 5 4 Alston 4 0 Gresham 4 2 Burrough 3 1 Robinson 2 2 Eaglin 1 0 D. Parks 1 0 D. Parks 1 0 D. Parks 1 0 D. Parks 1 0 Dickey 0 0 Oilers 22 5 Opponents 53 15  RUSHING Willis Gresham Robinson Pastorini Amundson Thomas Burrough Alston Dickey Jolley Hinton L. Jolley Jolley Hinton A. Johnson Oilers	
Net Punting Āvg. Penalties/Yard's Fumbles/Ball Lost Touchdowns Rushing Passing Returns  BY PERIODS 1 Oilers 37 Opponents 87  SCORING TD RL Butler 0 0 Willis 5 4 Alston 4 0 Gresham 4 2 Burrough 3 1 Robinson 2 2 Eaglin 1 0 D. Parks 1 0 Dickey 0 0 Oilers 22 5 Opponents 53 15  RUSHING Willis Gresham Robinson Pastorini Amundson Thomas Burrough Alston Dickey Jolley Hinton Dickey Jolley Hinton A. Johnson Oilers	.ea
Penalties/Yards Fumbles/Ball Lost Touchdowns Rushing Passing Returns  BY PERIODS  Oilers  SCORING  SCORING  Utler  Oilers  Offesham  Alston  D. Parks  Dickey  Oilers  Opponents  Touchdowns  Rushing Passing Returns  1  Oilers  Opponents  Touchdowns  Alston  Collers  Coresham  Collers  Copponents  Copponents  Coresham  Collers  Copponents	
Penalties/Yards Fumbles/Ball Lost Touchdowns Rushing Passing Returns  BY PERIODS  Oilers  SCORING  SCORING  Utler  Oilers  Offesham  Alston  D. Parks  Dickey  Oilers  Opponents  Touchdowns  Rushing Passing Returns  1  Oilers  Opponents  Touchdowns  Alston  Collers  Coresham  Collers  Copponents  Copponents  Coresham  Collers  Copponents	
Fumbles/Ball Lost   Touchdowns   Rushing   Passing   Returns   BY PERIODS   1   Oilers   37   Opponents   87   SCORING   TD   RU   Butler   0   0   0   0   0   0   0   0   0	
Touchdowns Rushing Passing Returns  BY PERIODS  Oilers  SCORING  Butler  Willis  Gresham  Alston  Leaglin  Hinton  D. Parks  Dickey  Oilers  Oilers  Opponents  Touchdown  Touch	
Rushing Passing Returns  BY PERIODS 1  Oilers 37  Opponents 87  SCORING TD RU Butler 0 0  Willis 5 4  Alston 4 0  Gresham 4 0  Burrough 3 1  Robinson 2 2  Eaglin 1 0  D. Parks 1 0  D. Parks 1 0  Dickey 0 0  Oilers 22 5  Opponents 53 15  RUSHING  Willis  RUSHING  Willis  Gresham Robinson Pastorini  Amundson Thomas  Burrough Alston Dickey  Jolley Hinton Dickey  Jolley Hinton A. Johnson Oilers	δt
Passing Returns  BY PERIODS  Oilers  Opponents  SCORING  Butler  Office Service Servic	
Passing Returns  BY PERIODS  Oilers  Opponents  SCORING  Butler  Office Service Servic	
Returns   Retu	
BY PERIODS	
Oilers	
Oilers	
Oilers	1
SCORING	
SCORING	
Butler	87 ′
Butler	
Butler	RU F
Willis 5 4 Alston 4 0 Gresham 4 2 Burrough 3 1 Robinson 2 2 Eaglin 1 0 D. Parks 1 0 D. Parks 1 0 Dickey 0 0 Oilers 22 5 Opponents 53 15  RUSHING Willis Gresham Robinson Pastorini Amundson Thomas Burrough Alston Dickey Jolley Hinton A. Johnson Oilers	
Alston 4 0 Gresham 4 2 Gresham 4 2 Burrough 3 1 Robinson 2 2 Eaglin 1 0 Hinton 1 0 D. Parks 1 0 Dickey 0 0 Gresham 53 15  RUSHING Willis Gresham Robinson Pastorini Amundson Thomas Burrough Alston Dickey Jolley Hinton A. Johnson Oilers	
Gresham 4 2 Burrough 3 1 Robinson 2 2 Eaglin 1 0 Hinton 1 0 D. Parks 1 0 Dickey 0 0 Oilers 22 9 Opponents 53 15  RUSHING Willis Gresham Robinson Pastorini Amundson Thomas Burrough Alston Dickey Jolley Hinton A. Johnson Oilers	
Burrough 3 Robinson 2 Eaglin 1 Control of the contr	0
Burrough 3 Robinson 2 Eaglin 1 Control of the contr	2
Robinson   2   2   2   2   2   2   3   3   3   3	
Eaglin 1 0 Hinton 1 0 D. Parks 1 0 D. Parks 1 0 Dickey 0 0 Oilers 22 5 Opponents 53 15  RUSHING Willis Gresham Robinson Pastorini Amundson Thomas Burrough Alston Dickey Jolley Hinton Oilers	
Hinton 1 0 D. Parks 1 0 D. Parks 1 0 Dickey 0 0 Oilers 22 5 Opponents 53 15  RUSHING Willis Gresham Robinson Pastorini Amundson Thomas Burrough Alston Dickey Jolley Hinton A. Johnson Oilers	
Hinton 1 0. D. Parks 1 0. D. Parks 1 0. D. Parks 1 0. Dickey 0 0. C. Oilers 22 5. Opponents 53 15. RUSHING Willis Gresham Robinson Pastorini Amundson Thomas Burrough Alston Dickey Jolley Hinton Oilers	0
D. Parks 1 0 0 0 0 0 0 0 0 0 0 0 0 0 0 0 0 0 0	0
B. Parks 1 0 0 1 1 1 1 1 1 1 1 1 1 1 1 1 1 1 1	
Dickey 0 0 Oilers 22 S Opponents 53 15  RUSHING Willis Gresham Robinson Pastorini Amundson Thomas Burrough Alston Dickey Jolley Hinton A. Johnson Oilers	
Oilers 22 5 Opponents 53 15  RUSHING Willis Gresham Robinson Pastorini Amundson Thomas Burrough Alston Dickey Jolley Hinton A. Johnson Oilers	
Opponents 53 19  RUSHING Willis Gresham Robinson Pastorini Amundson Thomas Burrough Alston Dickey Jolley Hollindon A. Johnson Oilers	0
Opponents 53 19  RUSHING Willis Gresham Robinson Pastorini Amundson Thomas Burrough Alston Dickey Jolley Hollindon A. Johnson Oilers	9
RUSHING Willis Gresham Robinson Pastorini Amundson Thomas Burrough Alston Dickey Jolley Hinton A. Johnson Oilers	
Willis Gresham Robinson Pastorini Amundson Thomas Burrough Alston Dickey Jolley Hinton A. Johnson Oilers	
Willis Gresham Robinson Pastorini Amundson Thomas Burrough Alston Dickey Jolley Hinton A. Johnson Oilers	
Gresham Robinson Pastorini Amundson Thomas Burrough Alston Dickey Jolley Hinton A. Johnson Oilers	
Gresham Robinson Pastorini Amundson Thomas Burrough Alston Dickey Jolley Hinton A. Johnson Oilers	•
Robinson Pastorini Amundson Thomas Burrough Alston Dickey Jolley Hinton A. Johnson Oilers	
Pastorini Amundson Thomas Burrough Alston Dickey Jolley Hinton A. Johnson Ollers	
Amundson Thomas Burrough Alston Dickey Jolley Hinton A. Johnson Oilers	
Thomas Burrough Alston Dickey Jolley Hinton A. Johnson Oilers	
Thomas Burrough Alston Dickey Jolley Hinton A. Johnson Oilers	
Burrough Alston Dickey Jolley Hinton A. Johnson Oilers	
Alston Dickey Jolley Hinton A. Johnson Oilers	
Dickey Jolley Hinton A. Johnson Oilers	
Jolley Hinton A. Johnson Oilers	
Jolley Hinton A. Johnson Oilers	
Hinton A. Johnson Oilers	
A. Johnson Oilers	
Oilers	
Oilers	
Opponents	
PASSING A	
	;
	Att
	Att 290
Willis	Att
	Att 290
Opponents 32	Att 290 120

	USUAL STARTING LINEUP
OFFEN	NSE
WR	Ken Burrough (00)
LT	Tom Funchess (66)
LG	Solomon Freelon (69)
С	Sam Gruneisen (57)
RG	Al Jenkins (60)
RT	Elbert Drungo (75)
	Levert Carr (63)
TE	Mack Alston (82)
WR	Billy Parks (20)
QB	Dan Pastorini (7)
	Lynn Dickey (10)
RB	Bob Gresham (36)
FB	Fred Willis (44)
DEFEN	NSE
LE	Tody Smith (10)
LT	Al Cowlings (76)
RT	John Matuszak (78)
RE	Elvin Bethea (65)
LLB	Floyd Rice (85)
	Ralph Cindrich (55)
MLB	Gregg Bingham (54)
RLB	Guy Roberts (56)
LCB	Zeke Moore (22)
RCB	Willie Alexander (19)
SS	Jeff Severson (37)
FS	Bob Atkins (48)
	Joe Blahak (27)
CDECL	ALISTS
K	Skip Butler (2)
P	Skip Butler (2)
г	Dan Pastorini (7)
	Dan Pasionini (7)
Pro Bo	pwl
GM: Si	d Gillman; Head Coach: Bill Peterson (first five
	), Sid Gillman (last nine games)
	Coaches: Bruce Beatty (DL), Andy Bourgeois (ST),
	d Boyette (special assignments), Lew Carpenter
	Earnel Durden (off. backs), King Hill (QB), Joe Madro
	Burnie Miller (DB), Larry Peccatiello (LB)
` ''	. ,, ,

AFC EAST	W	L	Т	PCT.
Miami	12	2	0	.857
Buffalo	9	5	0	.643
New England	5	9	0	.357
Baltimore	4	10	0	.286
N.Y. Jets	4	10	0	.286
AFC CENTRAL	W	L	Т	PCT.
Cincinnati	10	4	0	.714
* Pittsburgh	10	4	0	.714
Cleveland	7	5	2	.571
Houston	1	13	0	.071
FC WEST	W	L	Т	PCT.
Oakland	9	4	1	.679
Denver	7	5	2	.571
Kansas City	7	5	2	.571
San Diego	2	11	1	.179
IFC EAST	W	L	Т	PCT.
Dallas	10	4	0	.714
<ul> <li>* Washington</li> </ul>	10	4	0	.714
Philadelphia	5	8	1	.393
St. Louis	4	9	1	.321
N.Y. Giants	2	11	1	.179
IFC CENTRAL	W	L	Т	PCT.
	12	2	0	.857
Minnesota			1	.464
Detroit	6	7		
Detroit Green Bay	5	7	2	.429
Detroit Green Bay Chicago	5	7 11	2	.214
Detroit Green Bay Chicago IFC WEST	5 3 <b>W</b>	7 11 <b>L</b>	2 0 <b>T</b>	.214 PCT.
Detroit Green Bay Chicago IFC WEST Los Angeles	5 3 <b>W</b> 12	7 11 <b>L</b> 2	2 0 <b>T</b> 0	.214 <b>PCT.</b> .857
Detroit Green Bay Chicago IFC WEST Los Angeles Atlanta	5 3 <b>W</b> 12 9	7 11 <b>L</b> 2 5	2 0 <b>T</b> 0	.214 <b>PCT.</b> .857 .643
Detroit Green Bay Chicago IFC WEST Los Angeles	5 3 <b>W</b> 12	7 11 <b>L</b> 2	2 0 <b>T</b> 0	.214 <b>PCT.</b> .857

#### **1972 SEASON** H PLACE AFC CENTRAL

DATE	OPPO	ONENT	-	sc	ORE	W/L		ATT
Sep. 17	at De				17-30	L		,656
Sep. 24	at Mia				13-34	L		,821
Oct. 1	NY J				26-20	W		,423
Oct. 9	OAKI	_AND			0-34	L	51	,378
Oct. 15	at Pit	tsburgh	า		7-24	L	42	,929
Oct. 22	CLEV	/ELAN	D		17-23	L	38	,113
Oct. 29	at Cir	ncinnat	i		7-30	L	59	,409
Nov. 5	at Cle	eveland	i		0-20	L	61	,985
Nov. 12	PHIL	ADELF	AIH		17-18	L	34	,175
Nov. 19	GRE	EN BA	Y		10-23	L	41	,752
Nov. 26	at Sa	n Dieg	0	2	20-34	L	46	,289
Dec. 3	at Atla	anta			10-20	L	58	,850
Dec. 10	PITTS	SBURG	ЭΗ		3-9	L	36	,528
Dec. 17	CINC	INNAT	1		17-61	L	32	,482
					TITANS		(	OPP
Total First I					18			263
Rushin					8			147
Passing					8			100
Penalty					1:			16
3rd Dov		de/Att			49/18			/185
3rd Dov					26.			40.5
4th Dov		de/Att			1/-			
4th Dov					25.			
Possessior					42:5			7:09
Total Net Ya					319			1734
Avg. Pe		е			227.		3	38.1
Total PI					81			894
Avg. Pe					3.			5.3
Net Yards F					151			2591
Avg. Pe		е			108.		1	85.1
Total R					39			546
Net Yards F					167			2143
Avg. Pe					119.			53.1
Sacked	/Yards	Lost			45/37	2	24,	/172
Gross \					204			2315
Att./Cor	mp.				375/18	1	324	/174
Comple	tion Po	t.			48.	3		53.7
Had Int	ercepte	ed			2	3		6
Punts/Aver	age				85/41.	0	61/	42.1
Net Punting	g Avg.				85/36.	6	61/	36.8
Penalties/Y	ards				66/58	1	79	/741
Fumbles/Ba	all Los	t			30/1	0	2	9/18
Touchdown	ıs				18	8		40
Rushing						7		23
Passing	j				1	0		12
Returns	3					1		5
BY PERIOD	s	1	2		3	4 0	Т	PTS
Oilers		17	47	4				164
Opponents		81	99	7	3 12	27	0	380
SCORING	TD	RU	PA	RT	PAT	FG	s	TP
S. Butler	0	0	0	0	15/16	12/19	0	
Burrough							U	51
Robinson Lo	4	0	4	0			0	51 24
		0 3	4 0	0				
	G 3						0	24
Robinson TI	G 3 M 3 2	3 3 0	0	0			0	24 18
Robinson TI Joiner TM	G 3 M 3	3 3	0	0			0 0	24 18 18
Robinson TI Joiner TM Pastorini	G 3 M 3 2	3 3 0	0 0 2	0 0 0			0 0 0 0	24 18 18 12
Robinson Tl Joiner TM Pastorini Rodgers	G 3 M 3 2 2	3 3 0 2	0 0 2 0	0 0 0			0 0 0 0	24 18 18 12 12
Robinson TI Joiner TM Pastorini Rodgers Willis LG	G 3 M 3 2 2 2	3 0 2 2	0 0 2 0 0	0 0 0 0			0 0 0 0 0	24 18 18 12 12
Robinson TI Joiner TM Pastorini Rodgers Willis LG Willis TM	G 3 M 3 2 2 2 2	3 0 2 2 0	0 0 2 0 0 2	0 0 0 0 0			0 0 0 0 0 0	24 18 18 12 12 12 12 12
Robinson TI Joiner TM Pastorini Rodgers Willis LG Willis TM Beirne	G 3 M 3 2 2 2 2 2	3 0 2 2 0	0 0 2 0 0 2 2	0 0 0 0 0 0			0 0 0 0 0	24 18 18 12 12 12 12
Robinson TI Joiner TM Pastorini Rodgers Willis LG Willis TM Beirne Dawson	G 3 M 3 2 2 2 2 2 2	3 0 2 2 0 0 0	0 0 2 0 0 2 2 1 1	0 0 0 0 0 0			0 0 0 0 0 0 0	24 18 18 12 12 12 12 12 6 6
Robinson TI Joiner TM Pastorini Rodgers Willis LG Willis TM Beirne Dawson Walsh TM	G 3 M 3 2 2 2 2 2 2 1 1	3 3 0 2 2 0 0 0	0 0 2 0 0 2 2 1 1	0 0 0 0 0 0 0 0	2/2	1/2	0 0 0 0 0 0 0	24 18 18 12 12 12 12 12 6 6
Robinson TI Joiner TM Pastorini Rodgers Willis LG Willis TM Beirne Dawson Walsh TM Moseley	G 3 M 3 2 2 2 2 2 2 2 1 1 1	3 3 0 2 2 0 0 0 0	0 0 2 0 0 2 2 1 1 0	0 0 0 0 0 0 0 0	2/2 17/18	1/2 13/21	0 0 0 0 0 0 0 0	24 18 18 12 12 12 12 12 6 6 6 5
Robinson TI Joiner TM Pastorini Rodgers Willis LG Willis TM Beirne Dawson Walsh TM Moseley Dilers	G 3 M 3 2 2 2 2 2 2 1 1 1 0	3 3 0 2 2 0 0 0	0 0 2 0 0 2 2 1 1	0 0 0 0 0 0 0 0	2/2 17/18 39/40	1/2 13/21 33/40	0 0 0 0 0 0 0	24 18 18 12 12 12 12 12 6 6
Robinson TI Joiner TM Pastorini Rodgers Willis LG Willis TM Beirne Dawson Walsh TM Moseley Oilers Opponents	G 3 M 3 2 2 2 2 2 2 1 1 1 0	3 3 0 2 2 2 0 0 0 0 0	0 0 2 0 0 2 2 1 1 0 0	0 0 0 0 0 0 0 0 0 1 0	17/18 39/40	13/21 33/40	0 0 0 0 0 0 0 0 0 0 0	24 18 18 12 12 12 12 12 16 6 6 6 5 164 380
Robinson TI Joiner TM Pastorini Rodgers Willis LG Willis TM Beirne Dawson Walsh TM Moseley Oilers Opponents	G 3 M 3 2 2 2 2 2 2 1 1 1 0	3 3 0 2 2 2 0 0 0 0 0	0 0 2 0 0 2 2 1 1 0 0	0 0 0 0 0 0 0 0 0 1 0	17/18 39/40 s Av	13/21 33/40 /g L	0 0 0 0 0 0 0 0 0 0 0	24 18 18 12 12 12 12 12 6 6 6 5 164 380
Robinson TI Joiner TM Pastorini Rodgers Willis LG Willis TM Beirne Dawson Walsh TM Moseley Oilers Opponents RUSHING Willis LG	G 3 M 3 2 2 2 2 2 2 1 1 1 0	3 3 0 2 2 2 0 0 0 0 0	0 0 2 0 0 2 2 1 1 0 0 10 12 No 134	0 0 0 0 0 0 0 0 0 1 0	17/18 39/40 s Av	13/21 33/40 /g L	0 0 0 0 0 0 0 0 0 0 0 0 0 0 0	24 18 18 12 12 12 12 12 6 6 6 5 164 380
Robinson TI Joiner TM Pastorini Rodgers Willis LG Willis TM Beirne Dawson Walsh TM Moseley Oilers Opponents  RUSHING Willis LG Willis TM	G 3 M 3 2 2 2 2 2 2 1 1 1 1 0	3 3 0 2 2 2 0 0 0 0 0	0 0 2 0 0 2 2 1 1 0 0 10 12 No 134 92	0 0 0 0 0 0 0 0 0 1 0 1 5	17/18 39/40 s Av 1 3 4 3	13/21 33/40 /g L .4 4	0 0 0 0 0 0 0 0 0 0 0 0 0 0 0 0	24 18 18 12 12 12 12 12 6 6 6 5 164 380
Robinson TI Joiner TM Pastorini Rodgers Willis LG Willis TM Beirne Dawson Walsh TM Moseley Oilers Opponents RUSHING Willis LG Willis TM Robinson LG	G 3 M 3 2 2 2 2 2 2 1 1 1 1 0 18 40 G	3 3 0 2 2 2 0 0 0 0 0	0 0 2 0 0 2 2 1 1 0 0 10 12 No 134 92 107	0 0 0 0 0 0 0 0 1 0 <b>1</b> 5 <b>Yd</b>	17/18 39/40 s Av 1 3 4 3 9 4	13/21 33/40 /g L .4 4 .6 4 .2 30	0 0 0 0 0 0 0 0 0 0 0 0 0 0 0 0 0 0	24 18 18 12 12 12 12 12 12 6 6 6 5 5 164 380
Robinson TI Joiner TM Pastorini Rodgers Willis LG Willis TM Beirne Dawson Walsh TM Moseley Ollers Opponents RUSHING Willis LG Willis LG Kobinson TI	G 3 M 3 2 2 2 2 2 2 1 1 1 1 0 18 40 G	3 3 0 2 2 2 0 0 0 0 0	0 0 2 0 0 2 2 1 1 0 0 10 12 No 134 92 107 86	0 0 0 0 0 0 0 0 0 0 1 0 0 5 5 7 4 4 3 3 4 4 4 3 5 4 4 4 5 5 7 8 7 8 7 8 7 8 7 8 7 8 7 8 7 8 7 8	17/18 39/40 s Av 1 3 4 3 9 4 5 4	13/21 33/40 29 L .4 4 .6 4 .2 30 .1 30	0 0 0 0 0 0 0 0 0 0 0 0 0 0 0 0 0 0 0	24 18 18 12 12 12 12 12 12 6 6 6 5 5 164 380 TD 0 0 3 3
Robinson TI Joiner TM Pastorini Rodgers Willis LG Willis TM Beirne Dawson Walsh TM Moseley Oilers Opponents RUSHING Willis LG Willis TM Robinson LG Robinson LG Robinson TI Pastorini	G 3 M 3 2 2 2 2 2 2 1 1 1 1 0 18 40 G	3 3 0 2 2 2 0 0 0 0 0	0 0 2 0 0 2 2 1 1 0 0 12 No 12 No 12 10 13 14 9 15 16 17 18 18 18 18 18 18 18 18 18 18 18 18 18	0 0 0 0 0 0 0 0 0 0 0 1 1 5 Yd 46 33 44 35 20	17/18 39/40 s Av 1 3 4 3 9 4 5 4 5 5	13/21 33/40 29 L .4 4 .6 4 .2 30 .1 30 .4 1	0 0 0 0 0 0 0 0 0 0 0 0 0 0 0 0 0 0 0	24 18 18 12 12 12 12 12 12 6 6 6 5 164 380 TD 0 0 3 3 2
Robinson Ti Joiner TM Pastorini Rodgers Willis LG Willis LG Willis TM Beirne Dawson Walsh TM Moseley Oilers Opponents RUSHING Willis LG Willis LG Robinson LI Robinson Ti Pastorini Rodgers	G 3 M 3 2 2 2 2 2 2 1 1 1 1 0 18 40 G	3 3 0 2 2 2 0 0 0 0 0	0 0 2 0 0 2 2 1 1 0 0 10 12 No 12 10 10 12 10 10 10 10 10 10 10 10 10 10 10 10 10	0 0 0 0 0 0 0 0 0 0 0 1 0 1 5 Yd 46 334 44 35 20 20 20 20 20 20 20 20 20 20 20 20 20	17/18 39/40 s Av 1 3 4 3 9 4 5 4 5 5 4 2	13/21 33/40 /g L .4 4 .6 4 .2 30 .1 30 .4 1	0 0 0 0 0 0 0 0 0 0 0 0 0 0 0 0 0 0 0	24 18 18 12 12 12 12 12 12 16 6 6 5 5 164 380 TD 0 0 3 3 2 2 2
Robinson TI Joiner TM Pastorini Rodgers Willis LG Willis LG Willis TM Beirne Dawson Walsh TM Moseley Oilers Opponents RUSHING Willis TM Robinson TI Pastorini Rodgers Granger	G 3 M 3 2 2 2 2 2 2 1 1 1 1 0 18 40 G	3 3 0 2 2 2 0 0 0 0 0	0 0 2 0 0 2 2 1 1 1 0 0 10 112 No 134 92 107 86 38 71 42	0 0 0 0 0 0 0 0 0 0 0 1 0 1 5 Yd 46 33 44 43 52 20 20 20 20 20 20 20 20 20 20 20 20 20	17/18 39/40 s Av 1 3 4 3 9 4 5 4 5 5 4 2 5 4	13/21 33/40 /g L .4 4 .6 4 .2 30 .1 30 .4 1 .9 1 .2 1	0 0 0 0 0 0 0 0 0 0 0 0 0 0 0 0 0 0 0	24 18 18 12 12 12 12 12 12 6 6 6 5 5 164 380 TD 0 0 3 3 2 2 0
Robinson TI Joiner TM Pastorini Rodgers Willis LG Willis TM Beirne Dawson Walsh TM Moseley Oilers Opponents RUSHING Willis TM Robinson LG Robinson LG Robinson LG Robinson LG Rodgers Granger R. Holmes	G 3 M 3 2 2 2 2 2 2 1 1 1 1 0 18 40 G	3 3 0 2 2 2 0 0 0 0 0	0 0 0 2 0 0 2 2 1 1 0 0 10 12 No 134 92 107 86 38 71 42 43	0 0 0 0 0 0 0 0 0 0 1 5 7 46 33 44 35 20 20 17 17	17/18 39/40 s Av 1 3 4 3 9 4 5 4 5 5 4 2 5 4 2 4	13/21 33/40 29 L .4 4 .6 4 .2 30 .1 30 .4 1 .9 1 .2 1	0 0 0 0 0 0 0 0 0 0 0 0 0 1 1 gg	24 18 18 12 12 12 12 12 16 6 6 5 5 164 380 TD 0 0 0
Robinson TI Joiner TM Pastorini Rodgers Willis LG Willis LG Willis TM Beirne Dawson Walsh TM Moseley Oilers Opponents RUSHING Willis LG Willis LG Willis TM Robinson LI Robinson IT Pastorini Rodgers Granger R. Holmes Walsh TM	G 3 M 3 2 2 2 2 2 2 1 1 1 1 0 18 40 G	3 3 0 2 2 2 0 0 0 0 0	0 0 0 2 0 0 2 2 1 1 0 0 10 12 No 134 92 107 86 38 71 42 43 8	0 0 0 0 0 0 0 0 0 0 1 5 7 44 33 44 35 20 20 17 17 17 17 17 17 17 17 17 17 17 17 17	17/18 39/40 1 3 4 3 9 4 5 4 5 5 4 2 5 4 2 4 6 4	13/21 33/40 19 L .4 4 .6 4 .2 30 .1 30 .4 1 .9 1 .2 1 .0 1 .5 1	0 0 0 0 0 0 0 0 0 0 0 0 1 1 9 3 3 3 3 0 b b b b c 1 4 4 4 8 8 4 4	24 18 18 12 12 12 12 12 12 6 6 6 6 5 5 5 0 0 0 0 0
Robinson TI Joiner TM Pastorini Rodgers Willis LG Willis LG Willis TM Beirne Dawson Walsh TM Moseley Oilers Opponents RUSHING Willis LG Willis LG Willis LG Willis LG Robinson LI Robinson TI Pastorini Rodgers Granger R. Holmes Walsh TM A. Johnson	G 3 M 3 2 2 2 2 2 2 1 1 1 1 0 18 40 G	3 3 0 2 2 2 0 0 0 0 0	0 0 2 2 0 0 0 2 2 2 1 1 0 0 0 112 No 134 92 107 42 43 8 11	0 0 0 0 0 0 0 0 0 0 0 1 0 5 5 7 46 33 44 35 20 20 17 17 17 17 17 17 17 17 17 17 17 17 17	17/18 39/40 1 3 4 3 9 4 5 4 5 5 4 2 5 4 2 4 6 4 3 1	13/21 33/40 79 L .4 4 4 .6 4 .2 30 .1 30 .4 1 .9 1 .0 1 .5 1	0 0 0 0 0 0 0 0 0 0 0 0 0 0 0 0 0 0 0	24 18 18 12 12 12 12 6 6 5 164 380 TD 0 0 3 3 2 2 0 0 0 0
Robinson TI Joiner TM Pastorini Rodgers Willis LG Willis LG Willis TM Beirne Dawson Walsh TM Moseley Oilers Opponents RUSHING Willis LG Willis LG Willis TM Robinson TI Pastorini Rodgers Granger R. Holmes Walsh TM A. Johnson Joiner TM	G 3 M 3 2 2 2 2 2 2 1 1 1 1 0 18 40 G	3 3 0 2 2 2 0 0 0 0 0	0 0 0 2 0 0 0 2 2 1 1 0 0 0 10 12 No 134 92 107 86 8 71 42 43 8 8 11 2	0 0 0 0 0 0 0 0 0 0 0 1 0 5 5 7 46 33 44 35 20 20 17 17 17 17 17 17 17 17 17 17 17 17 17	17/18 39/40 1 3 4 3 9 4 5 5 4 2 5 4 2 4 6 4 3 1 2 6	13/21 33/40 79 L .4 4 .6 4 .2 30 .1 30 .4 1 .9 1 .2 1 .0 1 .5 1	0 0 0 0 0 0 0 0 0 0 0 0 0 0 0 0 0 0 0	24 18 18 12 12 12 12 12 6 6 6 5 5 164 380 0 0 0 0 0 0 0
Robinson TI Joiner TM Pastorini Rodgers Willis LG Willis TM Beirne Dawson Walsh TM Moseley Oilers Opponents Willis LG Willis TM Robinson L( Robinson L( Robinson TI Pastorini Rodgers Granger R. Holmes Walsh TM	G 3 M 3 2 2 2 2 2 2 1 1 1 1 0 18 40 G	3 3 0 2 2 2 0 0 0 0 0	0 0 0 2 2 2 1 1 1 0 0 0 112 No 134 43 8 8 11 1 2 1 1	0 0 0 0 0 0 0 0 0 0 0 1 0 5 5 7 46 33 44 35 20 20 17 17 17 17 17 17 17 17 17 17 17 17 17	17/18 39/40 11 3 4 3 9 4 5 5 4 2 5 4 2 2 4 4 6 4 3 1 2 6 9 9	13/21 33/40 7g L .4 4 4 .6 4 .2 30 .1 30 .4 1 .9 1 .2 1 .0 1 .5 1 .2 .0	0 0 0 0 0 0 0 0 0 0 0 0 0 0 0 0 0 0 0	24 18 18 12 12 12 12 12 6 6 6 5 5 TD 0 0 0 0 0 0 0 0 0 0 0
Robinson Ti Joiner TM Pastorini Rodgers Willis LG Willis LG Willis TM Beirne Dawson Walsh TM Moseley Oilers Opponents RUSHING Willis LG Willis LG Willis LG Robinson LI Robinson Ti Pastorini Rodgers Granger R. Holmes Walsh TM A. Johnson Joiner TM Baker Nix	G 3 M 3 2 2 2 2 2 2 1 1 1 1 0 18 40 G	3 3 0 2 2 2 0 0 0 0 0	0 0 0 2 0 0 0 2 2 1 1 1 0 0 10 112 107 866 38 71 42 43 8 8 111 2 1 1 3	0 0 0 0 0 0 0 0 0 1 5 7 46 33 34 43 5 20 20 17 17 17 17 17 17 17 17 17 17 17 17 17	17/18 39/40 1 3 4 3 9 4 5 4 5 5 4 2 5 4 2 4 6 4 3 1 2 6 9 9 3 1	13/21 33/40 4.4 4 4.6 4.2 30.1 30.4 1 1.9 1 1.5 1 1.5 1 1.5 1 1.0 1.0	0 0 0 0 0 0 0 0 0 0 0 0 0 0 0 0 0 0 0	24 18 18 12 12 12 12 16 6 6 6 5 5 164 380 TD 0 0 0 0 0 0 0 0 0 0 0 0 0 0 0 0 0 0
Robinson Ti Joiner TM Pastorini Rodgers Willis LG Willis LG Willis TM Beirne Dawson Walsh TM Moseley Oilers Opponents RUSHING Willis LG Willis TM Robinson Ti Pastorini Rodgers Granger R. Holmes Walsh TM A. Johnson Joiner TM Baker Nix Oilers	3 3 3 3 4 3 2 2 2 2 2 2 2 2 1 1 1 0 1 18 4 40	3 3 0 2 2 2 0 0 0 0 0	0 0 0 2 0 0 0 2 2 1 1 1 0 0 112 107 86 38 71 42 43 8 11 2 1 1 3 3 3 7 1 4 1 1 1 1 1 1 1 1 1 1 1 1 1 1 1 1 1	0 0 0 0 0 0 0 0 1 0 0 1 5 5 Yd 46 33 34 44 35 20 20 177 177 3 1 1 1	17/18 39/40 s Av 11 33 44 33 9 44 5 5 5 44 22 5 44 2 46 6 44 3 1 2 6 9 9 9 9 9 3 1 8 3	13/21 33/40 19 L 1.4 4 1.6 4 1.2 30 1.1 30 1.4 1 1.9 1 1.0 1 1.5 1 1.0 1 1.5 1 1.0 1 1.5 1	0 0 0 0 0 0 0 0 0 0 0 0 0 1 1 9 9 9 5 5 3 3	24 18 18 12 12 12 12 15 5 164 380 TD 0 0 0 0 0 0 0 7
Robinson Ti Joiner TM Pastorini Rodgers Willis LG Willis LG Willis TM Beirne Dawson Walsh TM Moseley Oilers Opponents RUSHING Willis LG Willis LG Willis TM Robinson TI Pastorini Rodgers Granger R. Holmes Walsh TM A. Johnson Joiner TM Baker Nix Oilers	3 3 3 3 4 3 2 2 2 2 2 2 2 2 1 1 1 0 1 18 4 40	3 3 0 2 2 2 0 0 0 0 0	0 0 0 2 0 0 0 2 2 1 1 1 0 0 10 112 107 866 38 71 42 43 8 8 111 2 1 1 3	0 0 0 0 0 0 0 0 0 1 5 7 46 33 34 43 5 20 20 17 17 17 17 17 17 17 17 17 17 17 17 17	17/18 39/40 s Av 11 33 44 33 9 44 5 5 5 44 22 5 44 2 46 6 44 3 1 2 6 9 9 9 9 9 3 1 8 3	13/21 33/40 4.4 4 4.6 4.2 30.1 30.4 1 1.9 1 1.5 1 1.5 1 1.5 1 1.0 1.0	0 0 0 0 0 0 0 0 0 0 0 0 0 1 1 9 9 9 5 5 3 3	24 18 18 12 12 12 12 12 16 6 6 6 5 5 164 380 7 0 0 0 0 0 0 0 0 0 0 0 0 0 0 0 0 0 0
Robinson TI Joiner TM Pastorini Rodgers Willis LG Willis TM Beirne Dawson Walsh TM Moseley Oilers Opponents  RUSHING Willis LG Willis TM Robinson LG Robinson LG Robinson LG Robinson LG Robinson LG Robinson TI Pastorini Pastorini Pastorini Pastorini Rodgers Granger R. Holmes Walsh TM A. Johnson Joiner TM Baker	3 3 3 3 4 3 2 2 2 2 2 2 2 2 1 1 1 0 1 18 4 40	3 3 0 2 2 2 0 0 0 0 0	0 0 0 2 0 0 0 2 2 1 1 1 0 0 134 92 107 86 38 71 42 43 8 11 2 1 2 1 3 5 7 5 5 6 8 7 7 5 7 5 7 5 7 5 7 5 7 5 7 5 7 5 7 5	0 0 0 0 0 0 0 0 1 0 0 1 5 5 Yd 46 33 34 44 35 20 20 177 177 3 1 1 1	17/18 39/40 1 3 4 3 4 3 4 5 5 4 4 5 5 4 4 2 2 4 4 6 6 4 4 3 1 2 9 9 9 9 3 3 1 1 8 3 4	13/21 33/40 14.4 4 4.6 4.2 3(.1 3(.4 1.1 1.2 1.2 1.2 1.2 1.2 1.2 1.2 1.2 1.2	0 0 0 0 0 0 0 0 0 0 0 0 0 1 1 9 9 9 5 5 3 3	24 18 18 12 12 12 12 12 6 6 5 5 164 380 0 0 0 0 0 0 0 0 7

<u> </u>	ULA	AR SE	ASO	N, 0-0	PLA	YOFFS)	• 4Th
RECEIVING			No	Yds	Avg	Lg	TD
Willis LG			45	297	6.6	27	2
Willis TM			36	251	7.0	27	2
Smith G			30	316	10.5	25	0
Smith TM			20	218	10.9	24	0
Burrough			26	521	20.0	80t	4
Reed			19	251	13.2	29	0
Joiner TM			16	306	19.1	82t	2
Granger			15	74	4.9	20	0
Robinson LG			14	112	8.0	24	0
Robinson TM			14	112	8.0	24	0
Beirne			7	95	13.6	19	1
Dawson			6	78	13.0	20	1
Rodgers			6	61	10.2	15	0
R. Holmes			6	32	5.3	13	0
A. Johnson			6	24	4.0	16	0
Walsh TM			4	22	5.5	16	0
Oilers			181	2045	11.3	82t	10
Opponents			174	2315	13.3	68t	12
INTERCEPTION	ONS		No	Yds	Avg	Lg	TD
Atkins			2	37	18.5	34	0
Charles			2	6	3.0	6	0
B. Johnson			1	34	34.0	34	0
Alexander			1	16	16.0	16	0
Oilers			6	93	15.5	34	0
Opponents			23	319	13.9	63t	3
PUNTING	No	Yds	Avg	Net	ТВ	In Lg	В
Pastorini	82	3381	41.2	36.6	4	0 63	1
S. Butler	3	105	35.0	34.0		0 47	0
Oilers	85	3486	41.0	36.6	4	0 63	1
Opponents	61	2569	42.1	36.8	8	0 60	2
PUNT RETUR	NS	No	FC	Yds	Avg	Lg	TD
Houston		25	7	148	5.9	33	0
Moore		7	2	15	2.1	19	0
A. Johnson		2	1	0	0.0	0	0
		34	10	163	4.8	33	0
Oilers			07				
Opponents		31	27	299	9.6	85t	1
_	TURI	31	27 No	299 Yds	9.6 Avg	85t Lg	1 <u>TD</u>
Opponents	ruri	31			<b>Avg</b> 19.7		
Opponents  KICKOFF RET	<u>ruri</u>	31	No 17 13	Yds	Avg	<b>Lg</b> 32 29	<b>TD</b> 0 0
Opponents  KICKOFF RET Rodgers	<u>ruri</u>	31	<b>No</b> 17	<b>Yds</b> 335	<b>Avg</b> 19.7	<b>Lg</b> 32	<b>TD</b> 0
Opponents  KICKOFF RET Rodgers B. Johnson	<u>ruri</u>	31	No 17 13 11 7	Yds 335 230 267 154	<b>Avg</b> 19.7 17.7	<b>Lg</b> 32 29	TD 0 0 0 0
Copponents  KICKOFF RET  Rodgers  B. Johnson  Jolley	<u>ruri</u>	31	No 17 13 11 7 2	Yds 335 230 267	Avg 19.7 17.7 24.3	29 43 28 21	TD 0 0 0 0
KICKOFF RET Rodgers B. Johnson Jolley A. Johnson Cole TM R. Holmes	<u>ruri</u>	31	No 17 13 11 7 2	Yds 335 230 267 154 41 39	19.7 17.7 24.3 22.0 20.5 19.5	Lg 32 29 43 28 21 21	TD 0 0 0 0 0
KICKOFF RET Rodgers B. Johnson Jolley A. Johnson Cole TM R. Holmes Granger	<u>ruri</u>	31	No 17 13 11 7 2 2	Yds 335 230 267 154 41 39 5	19.7 17.7 24.3 22.0 20.5 19.5 5.0	Lg 32 29 43 28 21 21 5	TD 0 0 0 0 0 0
KICKOFF RET Rodgers B. Johnson Jolley A. Johnson Cole TM R. Holmes Granger Moore	<u>ruri</u>	31	No 17 13 11 7 2 2 1	Yds 335 230 267 154 41 39 5	Avg 19.7 17.7 24.3 22.0 20.5 19.5 5.0 22.0	Lg 32 29 43 28 21 21 5	TD 0 0 0 0 0 0 0
MICKOFF RET Rodgers B. Johnson Jolley A. Johnson Cole TM R. Holmes Granger Moore	ΓURI	31	No 17 13 11 7 2 2 1 1	Yds 335 230 267 154 41 39 5 22 1093	19.7 17.7 24.3 22.0 20.5 19.5 5.0 22.0 20.2	Lg 32 29 43 28 21 21 5 22 43	TD 0 0 0 0 0 0 0 0 0 0 0 0 0 0 0 0 0 0 0
KICKOFF RET Rodgers B. Johnson Jolley A. Johnson Cole TM R. Holmes Granger Moore	<u>ruri</u>	31	No 17 13 11 7 2 2 1	Yds 335 230 267 154 41 39 5	Avg 19.7 17.7 24.3 22.0 20.5 19.5 5.0 22.0	Lg 32 29 43 28 21 21 5	TD 0 0 0 0 0 0 0
KICKOFF RET Rodgers B. Johnson Jolley A. Johnson Cole TM R. Holmes Granger Moore Oilers Opponents		31 NS	No 17 13 11 7 2 2 1 1 54 28	Yds 335 230 267 154 41 39 5 22 1093 547	19.7 17.7 24.3 22.0 20.5 19.5 5.0 22.0 20.2 19.5	Lg 32 29 43 28 21 21 5 22 43 78	TD 0 0 0 0 0 0 0 0 0 0 0 0 0 0 0 0 0 0 0
MICKOFF RETROGGERS B. Johnson Jolley A. Johnson Cole TM R. Holmes Granger Moore Oilers Opponents FIELD GOALS S. Butler		31 NS	No 17 13 11 7 2 2 1 1 54 28	Yds 335 230 267 154 41 39 5 22 1093 547 20-29	19.7 17.7 24.3 22.0 20.5 19.5 5.0 22.0 20.2 19.5 30-39	Lg 32 29 43 28 21 21 5 22 43 78 40-49 3/6	TD 0 0 0 0 0 0 0 0 0 0 0 0 0 0 0 0 0 0 0
KICKOFF RET Rodgers B. Johnson Jolley A. Johnson Cole TM R. Holmes Granger Moore Oilers Opponents FIELD GOALS S. Butler Moseley		31 NS	No 17 13 11 7 2 2 1 1 54 28	Yds 335 230 267 154 41 39 5 22 1093 547 20-29 3/5 1/1	19.7 17.7 24.3 22.0 20.5 19.5 5.0 22.0 20.2 19.5 30-39 3/4 0/0	Lg 32 29 43 28 21 21 5 5 22 43 78 40-49 3/6 0/1	TD 0 0 0 0 0 0 0 0 0 0 0 0 0 0 0 0 0 0 0
KICKOFF RET Rodgers B. Johnson Jolley A. Johnson Cole TM R. Holmes Granger Moore Oilers Opponents FIELD GOALS S. Butler Moseley Oilers		31 NS	No 17 13 11 7 2 2 1 1 54 28 1-19 3/3 0/0 3/3	Yds 335 230 267 154 41 39 5 22 1093 547 20-29 3/5 1/1 4/6	19.7 17.7 24.3 22.0 20.5 19.5 5.0 22.0 20.2 19.5 30-39 3/4 0/0	Lg 32 29 43 28 21 21 5 22 43 78 40-49 3/6 0/1 3/7	TD 0 0 0 0 0 0 0 0 0 0 0 0 0 0 0 0 0 0 0
KICKOFF RET Rodgers B. Johnson Jolley A. Johnson Cole TM R. Holmes Granger Moore Oilers Opponents FIELD GOALS S. Butler Moseley		31 NS	No 17 13 11 7 2 2 1 1 54 28	Yds 335 230 267 154 41 39 5 22 1093 547 20-29 3/5 1/1	19.7 17.7 24.3 22.0 20.5 19.5 5.0 22.0 20.2 19.5 30-39 3/4 0/0	Lg 32 29 43 28 21 21 5 5 22 43 78 40-49 3/6 0/1	TD 0 0 0 0 0 0 0 0 0 0 0 0 0 0 0 0 0 0 0
KICKOFF RET Rodgers B. Johnson Jolley A. Johnson Cole TM R. Holmes Granger Moore Oilers Opponents FIELD GOALS S. Butler Moseley Oilers Opponents S. Butler: () () () (43N, 38G) ((27G) Moseley: (41N Opponents: ('35N, 28G) (42 (35N, 28G) (42 (32G) (22N, 33	(120 (36N V, 20 115G, 36 G, 52	31 NS 33, 20G, 13G) (/ (/ ) 29G, 4/ 29G, 32G	No 17 13 11 17 2 2 1 1 1 54 28 1-19 3/3 3/3 8/8 20G, 1: 49G, 47 0 0 0 0 0 0	Yds 335 230 267 154 41 39 5 22 1093 547 20-29 3/5 1/1 4/6 8/9 (24) (7G) (37( 0 () () () 86 (336, 20)	Avg 19.7 17.7 24.3 22.0 19.5 5.0 22.0 22.0 22.0 23.3 4 0/0 3/4 11/13 8, 428) 6) (25B 0) (0) (0) (0) (3) (49N, 6) (3) (49N, 6) (3) (49N, 6) (3) (49N, 6) (3) (49N, 6) (4) (4) (4) (4) (4) (4) (4) (4) (4) (4)	Lg 32 29 43 28 21 21 5 22 43 78 40-49 3/6 0/1 3/7 4/8 () (46G) (4, 53N, 34G) 46G, 35G 6) (46N, 1 18N, 31G, 1	TD 0 0 0 0 0 0 0 0 0 0 0 0 0 0 0 0 0 0 0
KICKOFF RET Rodgers B. Johnson Jolley A. Johnson Cole TM R. Holmes Granger Moore Oilers Opponents FIELD GOALS S. Butler Moseley Oilers Opponents S. Butler: () () () (43N, 38G) (27G) Moseley: (41N Opponents: ('(35N, 28G) (42, 32G) (22N, 33 (32N, 27G, 16)	(120 (36N V, 20 115G, 36 G, 52	31 NS 33, 20G, 13G) (/ (/ ) 29G, 4/ 29G, 32G	No 17 13 11 17 2 2 1 1 1 54 28 1-19 3/3 3/3 8/8 20G, 1: 49G, 47 0 0 0 0 0 0	Yds 335 230 267 154 41 39 5 22 1093 547 20-29 3/5 1/1 4/6 8/9 (24) (7G) (37( 0 () () () 86 (336, 20)	Avg 19.7 17.7 24.3 22.0 19.5 5.0 22.0 22.0 22.0 23.3 4 0/0 3/4 11/13 8, 428) 6) (25B 0) (0) (0) (0) (3) (49N, 6) (3) (49N, 6) (3) (49N, 6) (3) (49N, 6) (3) (49N, 6) (4) (4) (4) (4) (4) (4) (4) (4) (4) (4)	Lg 32 29 43 28 21 21 5 22 43 78 40-49 3/6 0/1 3/7 4/8 () (46G) (4, 53N, 34G) 46G, 35G 6) (46N, 1 18N, 31G, 1	TD 0 0 0 0 0 0 0 0 0 0 0 0 0 0 0 0 0 0 0
KICKOFF RET Rodgers B. Johnson Jolley A. Johnson Cole TM R. Holmes Granger Moore Oilers Opponents FIELD GOALS S. Butler Moseley Oilers Opponents S. Butler: () () () (43N, 38G) ((27G) Moseley: (41N Opponents; (27G) Moseley: (41N Opponents; (35N, 28G) (42S) (35N, 28G) (42N, 33 (32N, 27G, 16) SACKS	(120 (36N N, 20 115G, 2N, 3 G, 52 G) (2	31 NS 33, 20G, 13G) (() 29G, 41G, 39G, 33G, 33G, 33G, 33G, 33G, 33G, 33G,	No 17 13 11 17 2 2 1 1 1 54 28 1-19 3/3 3/3 8/8 20G, 1: 49G, 47 0 0 0 0 0 0	Yds 335 230 267 154 41 39 5 22 1093 547 20-29 3/5 1/1 4/6 8/9 (24) (7G) (37( 0 () () () 86 (336, 20)	Avg 19.7 17.7 24.3 22.0 19.5 5.0 22.0 22.0 22.0 23.3 4 0/0 3/4 11/13 8, 428) 6) (25B 0) (0) (0) (0) (3) (49N, 6) (3) (49N, 6) (3) (49N, 6) (3) (49N, 6) (3) (49N, 6) (4) (4) (4) (4) (4) (4) (4) (4) (4) (4)	Lg 32 29 43 28 21 21 5 22 43 78 40-49 3/6 0/1 3/7 4/8 () (46G) (4, 53N, 34G) 46G, 35G 6) (46N, 1 18N, 31G, 1	TD 0 0 0 0 0 0 0 0 0 0 0 0 0 0 0 0 0 0 0
KICKOFF RET Rodgers B. Johnson Jolley A. Johnson Cole TM R. Holmes Granger Moore Oilers Opponents FIELD GOALS S. Butler Moseley Oilers Opponents S. Butler: () () () (43N, 38G) (27G) Moseley: (41N Opponents: ('(35N, 28G) (42, 32G) (22N, 33 (32N, 27G, 16)	(120 (36N N, 20 15G, 2N, 3 G, 52 G) (2	31 NS 3, 20G, 13G) (() 29G, 4)( 33G, 33G 33G, 34G 44G, 39G	No 17 13 11 7 2 2 1 1 54 28 1-19 3/3 3/3 8/8 220G, 1: 49G, 47 49G, 47 (1) (1) (1) (1) (1) (1) (2) (3) (3) (3) (3) (4) (4) (4) (4) (4) (4) (4) (4) (4) (4	Yds 335 230 267 154 41 39 5 22 1093 547 20-29 3/5 1/1 4/6 8/9 (24) (7G) (37( 0 () () () 86 (336, 20)	Avg 19.7 17.7 24.3 22.0 19.5 5.0 22.0 22.0 22.0 23.3 4 0/0 3/4 11/13 8, 428) 6) (25B 0) (0) (0) (0) (3) (49N, 6) (3) (49N, 6) (3) (49N, 6) (3) (49N, 6) (3) (49N, 6) (4) (4) (4) (4) (4) (4) (4) (4) (4) (4)	Lg 32 29 43 28 21 21 5 22 43 78 40-49 3/6 0/1 3/7 4/8 () (46G) (4, 53N, 34G) 46G, 35G 6) (46N, 1 18N, 31G, 1	TD 0 0 0 0 0 0 0 0 0 0 0 0 0 0 0 0 0 0 0

TACKLES (Solo-Assists-Total)

records not available

PASSING	Att	Cmp	Pct	Yards	Yds/Att	TD	Int	Lg	Sk/Yds	Rating
Pastorini	299	144	48.2	1711	5.72	7	12	82t	37/310	57.1
Nix	63	33	52.4	287	4.56	3	6	19	6/45	41.0
Baker	10	4	40.0	47	4.70	0	4	18	2/17	15.4
Willis LG	4	1	25.0	16	4.00	0	1	16	0/0	4.2
Willis TM	3	0	0.0	0	0.00	0	1	0	0/0	0.0
Oilers	375	181	48.3	2045	5.45	10	23	82t	45/372	48.4
Opponents	324	174	53.7	2315	7.15	12	6	68t	24/172	81.2

#### **USUAL STARTING LINEUP**

OFFENSE Charlie Joiner (18) WR Dave Smith (87) Tom Funchess (66) LG Tom Regner (60) С Calvin Hunt (51)

RG Ron Saul (64) RT Levert Carr (63) Alvin Reed (89) Ken Burrough (00) Dan Pastorini (7) TE WR Paul Robinson (18) RB

Fred Willis (44) Hoyle Granger (30) FΒ

#### **DEFENSE**

Pat Holmes (79) LE Mike Tilleman (78) LT RT Leo Brooks (73) Elvin Bethea (65) Floyd Rice (85) RE LLB MLB Ron Pritchard (58) Garland Boyette (52) RLB Phil Croyle (59) George Webster (90) Willie Alexander (19) LCB RCB Benny Johnson (33) Ken Houston (29) John Charles (25) SS

#### **SPECIALISTS**

Skip Butler (2) Dan Pastorini (7)

#### Pro Bowl

FS

GM: John Breen; Head Coach: Bill Peterson

Asst. Coaches: Don Breaux (off. backs), Dan Henning (QB/WR), King Hill (special assignments), Joe Madro (OL), Larry Peccatiello (LB), Jackie Simpson (DB), Jerry Smith (DL)

#### AMERICAN FOOTBALL CONFERENCE STANDINGS w AFC EAST L PCT.

Miami	14	0	0	1.000
N.Y. Jets	7	7	0	.500
Baltimore	5	9	0	.357
Buffalo	4	9	1	.321
New England	3	11	0	.214
AFC CENTRAL	W	L	Т	PCT.
Pittsburgh	11	3	0	.786
* Cleveland	10	4	0	.714
Cincinnati	8	6	0	.571
Houston	1	13	0	.071
AFC WEST	W	L	Т	PCT.
Oakland	10	3	1	.750
Kansas City	8	6	0	.571
Denver	5	9	0	.357
San Diego	4	9	1	.321

### NATIONAL FOOTBALL CONFERENCE STANDINGS

NFC EAST	W	L	Т	PCT.
Washington	11	3	0	.786
* Dallas	10	4	0	.714
N.Y. Giants	8	6	0	.571
St. Louis	4	9	1	.321
Philadelphia	2	11	1	.179
NFC CENTRAL	W	L	Т	PCT.
Green Bay	10	4	0	.714
Detroit	8	5	1	.607
Minnesota	7	7	0	.500
Chicago	4	9	1	.321
NFC WEST	W	L	Т	PCT.
San Francisco	8	5	1	.607
Atlanta	7	7	0	.500
Los Angeles	6	7	1	.464
New Orleans	2	11	1	.179

## 1971 SEASON (4-9-1 REGULAR SEASON, 0-0 PLAYOFFS) • 3RD PLACE AFC CENTRAL

Pastorini   3   3   0   0   0   12   0   0   12   12   0   0   0   12   12					<i>31</i> 1	OL,	700	IN (4-9-1 RE	GULAR SI	EAS	אי, ט-נ	JPLF	(IOFF3	) • 3r
Sep. 19   ACCEPHING   0-31   L   73,387														
Sign														TD
0.ci. 3														1
Dec. 1														7
Cat 1   Cat   Ca														1
Oct. 2   a Philisburgh			ion											1
Oct 31 CINCINNATI   10-6   W   37,947   R. Hollmes TM   7   138   8.1   22   24   Nov. 14   at Oakband   21-41   L. 54,765   Poet TM   5   66   13.2   23   24   28   Nov. 24   CLEVELAND   22-37   L. 54,765   Nov. 14   at Oakband   21-41   L. 54,765   Poet TM   5   66   13.2   23   24   28   Nov. 28   CLEVELAND   22-37   L. 54,765   Nov. 28   CLEVELAND   22-37   L. 54,765   Nov. 28   CLEVELAND   22-37   L. 54,765   Nov. 29   CLEVELAND   22-37   Nov. 29   Nov. 29   CLEVELAND   22-37   Nov. 29								0					0	
Nov. 1   1   Nove England   20-28   L   53,156   Nov. 14   at Chicarrant   13-28   L   59,300   Dawkins This   1   50,000   Nov. 21   at Chicarrant   13-28   L   59,300   Dawkins This   1   50,000   Nov. 21   at Chicarrant   13-28   L   59,300   Nov. 21   Nov														0
Nov. 1 at Consistant   1.5									IVI					1
Nov. 28   CLEVELAND   19-247   L. 37,775   Nov. 28   CLEVELAND   24-37   L. 37,775   Nov. 29   CLEVELAND   24-37   Nov. 29   Nov. 29   CLEVELAND   24-37   Nov. 29   Nov. 29   CLEVELAND   24-37   Nov. 29   N			lariu											0
No. 28   CLEVELAND   24-37   C. 37.321   Pace   T. 28   T. 38   T. 3			fi											0
Dec. 12   at part   P														0
Dac. 19														1
Dec.   9   SAN DIEGO			OII											1
TITIANS			)											0
Total First Downs	200. 10	0,				••	00,000							12
Total First Downs				1	TITANS		OPF							11
Passing	Total First Do	owns												
Pensaling									IONS	No	Yds	Ava	La	TD
Pensahy														4
Art   Down Pict					22		23	3 Charles		5	94	18.8	51	0
4th Down Macke/Mt         2/4         2/4         Athins         1         25         25         25         25           Possession Avgner Game         250.0         300.00         300.00         300.00         300.00         1         26         1         1         12.5         25.0         25           Avg. Per Game         251.1         271.1         271.1         271.1         272.1         1         26         9         1         2.0         30.0         30.00 <th< td=""><td></td><td>n: Made/Att</td><td></td><td></td><td></td><td></td><td>65/194</td><td>1 Alexander</td><td></td><td></td><td>74</td><td></td><td></td><td>0</td></th<>		n: Made/Att					65/194	1 Alexander			74			0
Math Down Pict   Solid							33.5	5 Moore		3	29	9.7	26	0
Possession Avg.   Suppose   Suppos	4th Down	: Made/Att			2/4		2/4	1 Atkins		1	25	25.0	25t	1
Total Net Yards	4th Down	Pct.			50.0		50.0	) Brooks		1	14	14.0	14	0
Avg. Per Game	Possession A	Avg.			30:00		30:00	Oilers		23	456	19.8	51	5
Total Plays	Total Net Yard	ds			3515		3795	5 Opponents		37	505	13.6	59t	3
Net Yards Rushing														
Net Yards Rushing														
Avg. Per Game														
Total Rushes   Sacked Yashesing   2409   2072   Avg. Per Game   172.1   148.0   Sacked Yashesing   2409   2072   Avg. Per Game   172.1   148.0   Cole   16   4   91   5.7   15   Sacked Yashesing   2409   25416   Att./Comp.   423/194   354/180   Completion Pct.   45.9   50.8   Att./Comp.   423/194   354/180   Completion Pct.   45.9   50.8   Att./Comp.   423/194   354/180   Completion Pct.   45.9   50.8   Att./Completion Pct.   45.9   Att./Completion Pct.   4														
Net Yards Passing									76 3210	42.	2 37.0	10	0 63	3 0
Avg. Per Game														
Sacked/Yards Lost														TD
Completion   Pct.   Att.   A														0
Completion Pct.														0
Completion   Pct.   Had Interverted   1														0
Hald Intercepted   Punts/Alverage   T5/40.6   T6/437.0   T6/37.0				4										0
Numbris   Numb														0
Net Punting Åvg.														0
Penalties/Narror   Penalties/N									39	12	304	7.8	34	0
Fumbles/Ball Lost									ETUDNE	Na	Vala	A	1	TD
Rushing									ETURNS					<u>TD</u>
Rushing									G					0
Passing Returns		'												0
Returns									IVI					0
Symbol   S														0
Bergey LG	Retuins				,									0
Diliers   29	BY PERIODS	. 1	2	3	4	ОТ	PTS							0
Components														0
SCORING         TD         RU         PA         RT         PAT         FG         S         TP         Moseley         0         0         0         25/27         f6/26         0         73         Joiner         7         0         7         0         0         25/27         f6/26         0         73         Joiner         7         0         7         0         0         25/28         0         0         30         Mollens TM         4         4         0         0         0         24         PELD GOALS         1-19         20-29         30-39         40-49         9-24         6/10         9-24         6/10         22-29         30-49         4/2         6/10         9-24         6/10         8/9         2/4         6/10         8/9         2/4         6/10         8/9         2/4         6/10         8/9         2/4         6/10         8/9         2/4         6/10         8/9         2/4         6/10         8/9         2/4         6/10         8/9         2/4         6/10         8/9         2/4         6/10         8/9         2/4         6/10         8/9         2/4         6/10         8/9         2/2         6/10         8/9														0
SCORING   TO   RU   PA   RT   PAT   FG   S   TP   Moseley   0   0   0   0   25/27   16/26   0   73   0   0   42   14   862   21   0   7   14   14   862   21   0   7   14   14   1862   21   0   7   14   14   1862   21   0   7   14   1862   21   0   14   14   14   14   14   14   14	орроненко					•	, ,							0
Moseley	SCORING	TD RU	PA	RT	PAT	FG	S TE							0
Joinet														0
Houston														0
Pastorini			0											
Pastorini   3   3   0   0   0   12   0   18   Beck   1/1   0/0   8/9   2/4   6/10   10   10   10   10   10   10   10	R. Holmes TM	1 4 4	0	0			0 24	FIELD GOA	LS	1-19	20-29	30-39	40-49	50+
Atkins	Pastorini	3 3	0	0			0 18			0/0	8/9	2/4	6/10	0/3
Beime	Dawkins TM	2 2	0	0			0 12	2 Beck		1/1	0/0	0/1	0/0	0/0
Boyette	Atkins	1 0	0	1			0 6	Oilers		1/1	8/9	2/5	6/10	0/3
Burrough	Beirne	1 0	1	0			0 6	Opponents		9/9	4/7	6/9	4/8	1/2
Campbell	Boyette	1 0	0	1			0 6	3						
Post LG	Burrough	1 0	1	0			0 6	Moseley: ()	() (60N, 22G,	44G) (	54N, 420	3, 25G)	(27N) (47	Β,
Reed	Campbell	1 1	0	0			0 6	6 24G) (47N, 4	I2G) (37N, 25	G, 410	3) () (37G	6, 26G)	(27G) (44	N,
Sledge	Post LG	1 0	1	0			0 6	48N, 25G, 3	7G, 25G) (38N	۱, 52N,	44G, 44	IG) ()		
Walsh								,						
Beck														
Oilers   29   10   12   7   26/29   17/28   0   251														
RUSHING         No         Yds         Avg         Lg         TD           R. Holmes LG         112         323         2.9         31         4           R. Holmes TM         91         288         3.2         31         4           Campbell         96         259         2.7         18         1         Tackles (Solo-Assists-Total)         Tecords not available           Pastorini         26         140         5.4         27         3         3         1         4         Tackles (Solo-Assists-Total)         Tecords not available         Tackles (Solo-Assists-Total)         Tackles (Solo-Assists-Total)         Tackles (Solo-Assists-Total)         Tackles (Solo-Assists-Total)         14         44         48         4         4         4         4								_ / \ '				10G, 33	3G) () (40G	<b>3</b> ,
RUSHING									5G) () (42B, 5	0G, 20	IG)			
RUSHING	Opponents	37 22	11	4	36/37	24/35	0 330							
R. Holmes LG R. Holmes TM Pastorini Pastorini Post TM Post LG Post TM Post TM Post TM Post LG Post TM Post LG Post TM Post LG Post TM Post TM Post LG Post TM Post TM Post LG Post TM Post LG Post TM	DUGUING		NI-	V-I-		1.0								
R. Holmes TM										1.0				
Campbell									Opponents 3	1.0				
Pastorini		n .							Solo-Assists	Totall				
Dawkins TM										rotal)				
Walsh         38         129         3.4         19         0           Post LG         40         86         2.2         16         0           Post TM         22         42         1.9         10         0           Sledge         24         74         3.1         19         0           Richardson         17         33         1.9         13         0           Dickey         1         4         4.0         4         0           Hopkins         2         2         1.0         2         0           C. Johnson         2         0         0.0         0         0           Opponents         489         1723         3.5         30t         22           PASSING         Att         Cmp         Pct         Yards         Yds/Att         TD         Int         Lg         Sk/Yds         Rating           Pastorini         270         127         47.0         1702         6.30         7         21         62t         20/152         43.8           C. Johnson         94         46         48.9         592         6.30         3         7         70t         8/61									avaliable					
Post LG         40         86         2.2         16         0           Post TM         22         42         1.9         10         0           Sledge         24         74         3.1         19         0           Richardson         17         33         1.9         13         0           Dickey         1         4         4.0         4         0           Hopkins         2         2         1.0         2         0           C. Johnson         2         0         0.0         0           Oilers         361         1106         3.1         31         10           Opponents         489         1723         3.5         30t         22           PASSING         Att         Cmp         Pct         Yards         Yds/Att         TD         Int         Lg         Sk/Yds         Rating           Pastorini         270         127         47.0         1702         6.30         7         21         62t         20/152         43.8           C. Johnson         94         46         48.9         592         6.30         3         7         70t         8/61         48														
Post TM 22 42 1.9 10 0   Sledge 24 74 3.1 19 0   Sledge 24 74 4.0   Sledge 24 74 4.0   Sledge 24 74   Sledge 24 74   Sledge 24 74   Sledge 24   Sledge														
Sledge														
Richardson 17 33 1.9 13 0 Dickey 1 4 4.0 4 0 Hopkins 2 2 1.0 2 0 C. Johnson 2 0 0.0 0 0 Oilers 361 1106 3.1 31 10 Opponents 489 1723 3.5 30t 22  PASSING Att Cmp Pct Yards Yds/Att TD Int Lg Sk/Yds Rating Pastorini 270 127 47.0 1702 6.30 7 21 62t 20/152 43.8 C. Johnson 94 46 48.9 592 6.30 3 7 70t 8/61 48.7 Dickey 57 19 33.3 315 5.53 0 9 42 3/21 13.3 Campbell 2 2 100.0 34 17.00 2 0 20t 0/0 158.3														
Dickey         1         4         4.0         4         0           Hopkins         2         2         1.0         2         0           C. Johnson         2         0         0.0         0         0           Oilers         361         1106         3.1         31         10           Opponents         489         1723         3.5         30t         22           PASSING         Att         Cmp         Pct         Yards         Yds/Att         TD         Int         Lg         Sk/Yds         Rating           Pastorini         270         127         47.0         1702         6.30         7         21         62t         20/152         43.8           C. Johnson         94         46         48.9         592         6.30         3         7         70t         8/61         48.7           Dickey         57         19         33.3         315         5.53         0         9         42         3/21         13.3           Campbell         2         2         100.0         34         17.00         2         0         20t         0/0         158.3														
Hopkins   2   2   1.0   2   0														
C. Johnson         2         0         0.0         0         0           Oilers         361         1106         3.1         31         10           Opponents         489         1723         3.5         30t         22           PASSING         Att         Cmp         Pct         Yards         Yds/Att         TD         Int         Lg         Sk/Yds         Rating           Pastorini         270         127         47.0         1702         6.30         7         21         62t         20/152         43.8           C. Johnson         94         46         48.9         592         6.30         3         7         70t         8/61         48.7           Dickey         57         19         33.3         315         5.53         0         9         42         3/21         13.3           Campbell         2         2         100.0         34         17.00         2         0         20t         0/0         158.3														
Oilers Opponents         361 489         1106 1723         3.1 3.5         301 30t         22           PASSING         Att         Cmp         Pct         Yards         Yds/Att         TD         Int         Lg         Sk/Yds         Rating           Pastorini         270         127         47.0         1702         6.30         7         21         62t         20/152         43.8           C. Johnson         94         46         48.9         592         6.30         3         7         70t         8/61         48.7           Dickey         57         19         33.3         315         5.53         0         9         42         3/21         13.3           Campbell         2         2         100.0         34         17.00         2         0         20t         0/0         158.3														
Opponents         489         1723         3.5         30t         22           PASSING         Att         Cmp         Pct         Yards         Yds/Att         TD         Int         Lg         Sk/Yds         Rating           Pastorini         270         127         47.0         1702         6.30         7         21         62t         20/152         43.8           C. Johnson         94         46         48.9         592         6.30         3         7         70t         8/61         48.7           Dickey         57         19         33.3         315         5.53         0         9         42         3/21         13.3           Campbell         2         2         100.0         34         17.00         2         0         20t         0/0         158.3														
PASSING         Att         Cmp         Pct         Yards         Yds/Att         TD         Int         Lg         Sk/Yds         Rating           Pastorini         270         127         47.0         1702         6.30         7         21         62t         20/152         43.8           C. Johnson         94         46         48.9         592         6.30         3         7         70t         8/61         48.7           Dickey         57         19         33.3         315         5.53         0         9         42         3/21         13.3           Campbell         2         2         100.0         34         17.00         2         0         20t         0/0         158.3														
Pastorini         270         127         47.0         1702         6.30         7         21         62t         20/152         43.8           C. Johnson         94         46         48.9         592         6.30         3         7         70t         8/61         48.7           Dickey         57         19         33.3         315         5.53         0         9         42         3/21         13.3           Campbell         2         2         100.0         34         17.00         2         0         20t         0/0         158.3			469	1/23	3.5			. 1						
Pastorini         270         127         47.0         1702         6.30         7         21         62t         20/152         43.8           C. Johnson         94         46         48.9         592         6.30         3         7         70t         8/61         48.7           Dickey         57         19         33.3         315         5.53         0         9         42         3/21         13.3           Campbell         2         2         100.0         34         17.00         2         0         20t         0/0         158.3				Cmp			ards '							g
Dickey         57         19         33.3         315         5.53         0         9         42         3/21         13.3           Campbell         2         2         100.0         34         17.00         2         0         20t         0/0         158.3	Pastorini	270			47.0	1	702				62t	20/152	43	.8
Dickey         57         19         33.3         315         5.53         0         9         42         3/21         13.3           Campbell         2         2         100.0         34         17.00         2         0         20t         0/0         158.3	C. Johnson	94		46	48.9		592	6.30	3 7		70t	8/61	48	.7
<u>Campbell</u> 2 2 100.0 34 17.00 2 0 20t 0/0 158.3								5.53	0 9					
	Campbell	2		2	100.0		34	17.00	2 0		20t			
Oilers 423 194 45.9 2643 6.25 12 37 70t 31/234 39.3	Oilers	423		194	45.9		2643				70t	31/234		
Opponents 354 180 50.8 2416 6.82 11 23 64 37/344 56.2	Opponents	354		180					1 23		64			

#### **USUAL STARTING LINEUP** OFFENSE Jim Beirne (81) WR Gene Ferguson (74) LT Bob Young (56) С Walt Suggs (76) Jerry Sturm (62) RG Elbert Drungo (75) Sam Walton (77) ΤE Alvin Reed (89) Willie Frazier (83) WR Charlie Joiner (18) QB Dan Pastorini (7) Charley Johnson (12) Woody Campbell (35) RB Robert Holmes (39) Joe Dawkins (34) DEFENSE Pat Holmes (79) Mike Tilleman (78) Ron Billingsley (82) LT RT Elvin Bethea (65) LLB George Webster (90) Garland Boyette (52) Ron Pritchard (58) MLB RLB Zeke Moore (22) Willie Alexander (19) Benny Johnson (33) **Ken Houston (29)** RCB SS FS John Charles (25) **SPECIALISTS** Mark Moseley (11) Dan Pastorini (7) Pro Bowl GM: John Breen; Head Coach: Ed Hughes Asst. Coaches: George Dickson (LB/ST), Burnie Miller (DB), Fran Polsfoot (WR), Walt Schlinkman (off. backs),

AMERICAN FOOTBALL CONFERENCE STANDINGS

AFC EAST W L T PCT.

.769

.714

10

10

Walt Yowarsky (DL), Ernie Zwahlen (OL)

Miami
\* Baltimore

New England	6	8	0	.429	
N.Y. Jets	6	8	0	.429	
Buffalo	1	13	0	.071	
AFC CENTRAL	W	L	Т	PCT.	
Cleveland	9	5	0	.643	
Pittsburgh	6	8	0	.429	
Houston	4	9	1	.308	
Cincinnati	4	10	0	.286	
AFC WEST	W	L	Т	PCT.	
Kansas City	10	3	1	.769	
Oakland	8	4	2	.667	
San Diego	6	8	0	.429	
Denver	4	9	1	.308	
NATIONAL FOOT	BALL C	ONFERE	NCE ST	ANDINGS	
NFC EAST	W	L	Т	PCT.	
Dallas	11	3	0	.786	
Dallas * Washington	11 9	3	0	.786 .692	
Dallas * Washington Philadelphia	11 9 6	3 4 7	0 1 1	.786 .692 .462	
Dallas * Washington Philadelphia St. Louis	11 9 6 4	3 4 7 9	0	.786 .692 .462 .308	
Dallas * Washington Philadelphia St. Louis N.Y. Giants	11 9 6 4	3 4 7	0 1 1 1 0	.786 .692 .462 .308 .286	
Dallas  * Washington Philadelphia St. Louis N.Y. Giants  NFC CENTRAL	11 9 6 4 4 <b>W</b>	3 4 7 9 10 <b>L</b>	0 1 1	.786 .692 .462 .308 .286 <b>PCT.</b>	
Dallas * Washington Philadelphia St. Louis N.Y. Giants	11 9 6 4 4 <b>W</b> 11	3 4 7 9 10 <b>L</b> 3	0 1 1 1 0 <b>T</b>	.786 .692 .462 .308 .286 <b>PCT.</b> .786	
Dallas * Washington Philadelphia St. Louis N.Y. Giants NFC CENTRAL Minnesota Detroit	11 9 6 4 4 <b>W</b> 11 7	3 4 7 9 10 <b>L</b> 3	0 1 1 1 0 <b>T</b> 0	.786 .692 .462 .308 .286 <b>PCT.</b> .786 .538	
Dallas * Washington Philadelphia St. Louis N.Y. Giants NFC CENTRAL Minnesota	11 9 6 4 4 <b>W</b> 11	3 4 7 9 10 <b>L</b> 3	0 1 1 1 0 <b>T</b>	.786 .692 .462 .308 .286 <b>PCT.</b> .786	
Dallas * Washington Philadelphia St. Louis N.Y. Giants NFC CENTRAL Minnesota Detroit Chicago Green Bay	11 9 6 4 4 <b>W</b> 11 7	3 4 7 9 10 <b>L</b> 3	0 1 1 1 0 <b>T</b> 0 1 0	.786 .692 .462 .308 .286 <b>PCT.</b> .786 .538	
Dallas  * Washington Philadelphia St. Louis N.Y. Giants NFC CENTRAL Minnesota Detroit Chicago	11 9 6 4 4 <b>W</b> 11 7	3 4 7 9 10 <b>L</b> 3 6	0 1 1 1 0 <b>T</b> 0 1	.786 .692 .462 .308 .286 <b>PCT.</b> .786 .538	
Dallas  * Washington Philadelphia St. Louis N.Y. Giants NFC CENTRAL Minnesota Detroit Chicago Green Bay NFC WEST San Francisco	11 9 6 4 <b>W</b> 11 7 6 4 <b>W</b>	3 4 7 9 10 <b>L</b> 3 6 8 <b>L</b> 5	0 1 1 1 0 <b>T</b> 0 1 0 2 <b>T</b>	.786 .692 .462 .308 .286 <b>PCT.</b> .786 .538 .429 .333 <b>PCT.</b>	
Dallas  * Washington Philadelphia St. Louis N.Y. Giants NFC CENTRAL Minnesota Detroit Chicago Green Bay NFC WEST San Francisco Los Angeles	11 9 6 4 <b>W</b> 11 7 6 4 <b>W</b> 9	3 4 7 9 10 L 3 6 8 8 L 5 5	0 1 1 1 0 <b>T</b> 0 1 0 2 <b>T</b> 0	.786 .692 .462 .308 .286 <b>PCT.</b> .786 .538 .429 .333 <b>PCT.</b>	
Dallas  * Washington Philadelphia St. Louis N.Y. Giants NFC CENTRAL Minnesota Detroit Chicago Green Bay NFC WEST San Francisco	11 9 6 4 <b>W</b> 11 7 6 4 <b>W</b>	3 4 7 9 10 <b>L</b> 3 6 8 <b>L</b> 5	0 1 1 1 0 <b>T</b> 0 1 0 2 <b>T</b>	.786 .692 .462 .308 .286 <b>PCT.</b> .786 .538 .429 .333 <b>PCT.</b>	
Dallas  * Washington Philadelphia St. Louis N.Y. Giants NFC CENTRAL Minnesota Detroit Chicago Green Bay NFC WEST San Francisco Los Angeles	11 9 6 4 <b>W</b> 11 7 6 4 <b>W</b> 9	3 4 7 9 10 L 3 6 8 8 L 5 5	0 1 1 1 0 <b>T</b> 0 1 0 2 <b>T</b> 0	.786 .692 .462 .308 .286 <b>PCT.</b> .786 .538 .429 .333 <b>PCT.</b> .643 .615	

## 1970 SEASON (3-10-1 REGULAR SEASON, 0-0 PLAYOFFS) • 4TH PLACE AFC CENTRAL

							<u> </u>						•
DATE	OPPONEN'	T	SCOF		N/L	ATT	RECEIVING		No	Yds	Avg	Lg	TD
Sep. 20	at Pittsburgl	h	19	-7	W	45,538	Reed		47	604	12.9	34	2
Sep. 27	MIAMI		10-2	20	L	39,840	LeVias		41	529	12.9	63t	5
Oct. 4	at Cincinnat	ti	20-	13	W	55,094	Richardson		34	381	11.2	67	1
Oct. 11	BALTIMORI	E	20-2	24	L	48,050	Joiner		28	416	14.9	87t	3
Oct. 18	PITTSBURG	GΗ	3	-7	L	42,799	Haik		17	190	11.2	35	0
Oct. 25	at San Dieg	0	31-	31	Т	41,427	Beirne		16	216	13.5	25	1
Nov. 1	at St. Louis		0-4	44	L	47,911	Dawkins		15	94	6.3	17	0
Nov. 8	at Kansas C	City	9-2	24	L	49,810	Campbell		15	78	5.2	10	0
Nov. 15	SAN FRAN	CISCO	20-	30	L	43,040	Hopkins		14	142	10.1	43	0
Nov. 22	at Cleveland	d	14-	28	L	74,723	Granger		11	118	10.7	22	0
Nov. 29	DENVER		31-	21	W	35,733	Oilers		238	2768	11.6	87t	12
Dec. 7	CLEVELAN	D	10-2	21	L	50,582	Opponents		164	2851	17.4	80t	25
Dec. 13	CINCINNAT	1	20-	30	L	34,435							
Dec. 20	at Dallas		10-	52	L	50,504	INTERCEPTION	IS	No	Yds	Avg	Lg	TD
							Moore		6	85	14.2	32	0
			TI	TANS		OPP	Houston		3	32	10.7	9	0
Total First	Downs			232		227	Peacock		3	24	8.0	12	0
Rushin	g			88		85	Mitchell		2	35	17.5	35	0
Passing	9			126		115	Pritchard		2	28	14.0	17	0
Penalty	,			18		27	Boyette		1	18	18.0	18	0
3rd Do	wn: Made/Att		9	1/225		78/200	Atkins		1	7	7.0	7	0
3rd Do	wn Pct.			40.4		39.0	Domres		0	13		13	0
4th Dov	vn: Made/Att			2/6		2/3	Oilers		18	242	13.4	35	0
4th Dov	vn Pct.			33.3		66.7	Opponents		23	334	14.5	45t	2
Possession	n Ava.			38:34		17:09							
Total Net Ya				4062		4398	PUNTING N	lo Yds	Av	g Net	TB	In Lg	В
	er Game			290.1		314.1		34 3559	42.	4 35.7	6	0 73	
Total Pl				922		840		34 3559	42.		6	0 73	
Avg. Pe				4.4		5.2		77 3419	44.		6	0 71	
Net Yards F				1556		1793					-		-
	er Game			111.1		128.1	PUNT RETURN	S No	FC	Yds	Avg	Lg	TD
Total R				419		466	LeVias	25	8	213	8.5	33	0
Net Yards F				2506		2605	Richardson	10	7	30	3.0	11	Ö
	er Game			179.0		186.1	Houston	4	1	13	3.3	6	0
	/Yards Lost		2	3/262		30/246	Beirne	1	0	1	1.0	1	0
Gross \				2768		2851	Dawkins	1	0	Ó	0.0	Ö	0
Att./Co			47	0/238		344/164	Oilers	41	16	257	6.3	33	<u>_</u>
	etion Pct.		71	50.6		47.7	Opponents	52	16	441	8.5	38	0
	ercepted			23		18	Орроненка	32	10	771	0.5	30	U
Punts/Aver			0	4/42.4		77/44.4	KICKOFF RETU	IDNIC	No	Yds	Avg	Lg	TD
Net Punting				4/35.7		77/39.5	LeVias	IKNO	26	598	23.0	37	0
Penalties/Y				8/833		76/833	B. Johnson		15	320	21.3	40	0
Fumbles/B				26/15		22/8	Moore		7	190	27.1	45	0
Touchdown				23		44	Davis		2	0	0.0	0	0
Rushin				10		16	Drungo		1	25	25.0	25	0
Passing				12		25			1	0	0.0	0	0
				1		3	Granger		1	20	20.0	20	0
Returns	•			,		3	Hopkins Lewis		1	15	15.0	15	0
BY PERIOD	OS 1	2	3	4	ОТ	PTS			1	0	0.0	0	0
	49		50			217	Reed						
Oilers Opponents		57 92	89	61 120	0	352	Oilers		55 32	1168 741	21.2 23.2	45 35	0
Opponents	31	32	03	120	U	332	Opponents		32	741	23.2	33	U
SCORING	TD RU	PA	RT F	PAT	FG	S TP	FIELD GOALS		1-19	20-29	30-39	40-49	<b>50</b> +
Gerela	0 0	0			18/32	0 77	Gerela		5/5	4/5	6/8	3/14	0/0
LeVias	5 0	5	0			0 30	Oilers		5/5	4/5	6/8	3/14	0/0
Hopkins	3 3	Ö	0			0 18	Opponents		1/1	2/6	7/9	3/10	1/4
Joiner	3 0	3	0			0 18	оррононо		.,.	_, _	.,,	0, . 0	., .
Richardson	3 2	1	0			0 18	Gerela: (46N, 8	G) (10G) (2	28G 3	R7G) (42N	J 40B	48N 27G	9G)
Dawkins	2 2	0	Ō			0 12	(40N, 34G) (46N						
Reed	2 0	2	0			0 12	48G) (26G, 26G						
Beirne	1 0	1	0			0 6	(37G)	, (, ( , c	,,,,	.00) (	1, 0. 5,	.00,0.0	,
Campbell	1 1	0	Ō			0 6	Opponents: (27	N) (40N. 3	1G. 4	2G) (23B	. 51G. :	36G) (34N	
Granger	1 1	Ō	Ō			0 6	45N, 43G) (57N)						
Peacock	1 0	Ō	1			0 6	39G) (52B, 52N)						
Rhome	1 1	0	0			0 6	, (===, ===, ,	. , , =	, ,	, , <b>,</b> ,	, -	-,,	/
Pritchard	0 0	0	0			1 2	SACKS						
Oilers	23 10	12		3/23	18/32	1 217	records not avai	lable					
Opponents		25			14/30	1 352	Oilers 30.0, Op		3.0				
							, , , ,						
RUSHING		No	Yds	Avg	Lg	TD	TACKLES (Sold	-Assists-	Total)				
Dawkins		124	517	4.2	49	2	records not avai	lable					
Richardson		103	368	3.6	34	2							
Hopkins		57	207	3.6	12								
Campbell		59	189	3.2	28	1							
Granger		51	169	3.3	15	1							
Rhome		9	54	6.0	11	1							
LeVias		7	37	5.3	24	0							
Naponic		3	12	4.0	11	0							
C. Johnson		5	3	0.6	9	0							
Smiley		1	0	0.0	0								
Oilers		419	1556	3.7	49								
Opponents	;	466	1793	3.8	35								
PASSING	Att	c	Cmp	Pct	Ya	rds Y	ds/Att TD	Int		Lq S	Sk/Yds	Ratin	q
C. Johnson			144	51.2		652	5.88 7	12			15/124		
Rhome	168		88	52.4		031	6.14 5	8		87t	10/85		
Naponic	20		6	30.0		85	4.25 0	2		21	8/53		
LeVias	1		Ö	0.0		0	0.00 0	1		0	0/0		
Oilers	470		238	50.6		768	5.89 12	23			33/262		
Opponents	344		164	47.7		851	8.29 25	18			30/246		

**USUAL STARTING LINEUP** OFFENSE Charlie Joiner (18) Jim Beirne (81) Walt Suggs (76) WR Ken Gray (62) Bobby Maples (50) Elbert Drungo (75) LG С RG RT TE WR Glen Ray Hines (78) Alvin Reed (89) Jerry LeVias (23) Charley Johnson (12) Jerry Rhome (17) RB Mike Richardson (24) Woody Campbell (35) FΒ Joe Dawkins (34) Hoyle Granger (32) DEFENSE LE LT RT Pat Holmes (79) Willie Parker (74) Tom Domres (71) Elvin Bethea (65) Olen Underwood (56) George Webster (90) Garland Boyette (52) LLB MLB Ron Pritchard (58) Leroy Mitchell (41) Zeke Moore (22) LCB **RCB** SS Ken Houston (29) FS Johnny Peacock (44) **SPECIALISTS** Roy Gerela (3) Spike Jones (11) Pro Bowl GM: (none); Head Coach: Wally Lemm Asst. Coaches: Joe Childress (off. backs), Hugh Devore (LB), F.A. Dry (OL), Bud McFadin (DL), Fran Polsfoot (WR), Walt Schlinkman (DB)

AMERICAN FOOTBALL CONFERENCE STANDINGS								
AFC EAST	w	L	т	PCT.				
Baltimore	11	2	1	.846				
* Miami	10	4	0	.714				
N.Y. Jets	4	10	0	.286				
Buffalo	3	10	1	.231				
Boston Patriots	2	12	0	.143				
AFC CENTRAL	W	L	Т	PCT.				
Cincinnati	8	6	0	.571				
Cleveland	7	7	0	.500				
Pittsburgh	5	9	0	.357				
Houston	3	10	1	.231				
AFC WEST	W	L	Т	PCT.				
Oakland	8	4	2	.667				
Kansas City	7	5	2	.583				
San Diego	5	6	3	.455				
Denver	5	8	1	.385				
NATIONAL FOOT	BALL C	ONFERE	NCE ST	ANDINGS				
NFC EAST	w	L	т	PCT.				
Dallas	10	4	0	.714				
N.Y. Giants	9	5	0	.643				
St. Louis	8	5	1	.615				
Washington	6	8	0	.429				
Philadelphia	3	10	1	.231				
NFC CENTRAL	W	L	Т	PCT.				
Minnesota	12	2	0	.857				
* Detroit	10	4	0	.714				
Chicago	6	8	0	.429				
Green Bay	6	8	0	.429				
NFC WEST	W	L	Т	PCT.				
San Francisco	10	3	1	.769				
Los Angeles	9	4	1	.692				
Atlanta	4	8	2	.333				
New Orleans	2	11	1	.154				

## 1969 SEASON (6-6-2 REGULAR SEASON, 0-1 PLAYOFFS) • 2ND PLACE AFL EAST

DATE	OPPONENT	SCORE	W/L	ATT		
Sep. 14	at Oakland	17-21	L	49,361		
Sep. 21	at Buffalo	17-3	W	40,146		
Sep. 28	MIAMI	22-10	W	41,086		
Oct. 5	BUFFALO	28-14	W	46,485		
Oct. 12	at Kansas City	0-24	L	45,805		
Oct. 19	at New York	17-26	L	63,841		
Oct. 26	DENVER	24-21	W	45,348		
Nov. 2	at Boston	0-24	L	19,006		
Nov. 9	CINCINNATI	31-31	Т	45,298		
Nov. 16	at Denver	20-20	Т	45,002		
Nov. 23	at Miami	32-7	W	27,218		
Nov. 27	SAN DIEGO	17-21	L	40,065		
Dec. 6	NEW YORK	26-34	L	51,923		
Dec. 14	BOSTON	27-23	W	39,215		
Dec. 21	at Oakland	7-56	L	53,539		
		TITAN	S	OPP		
Total First	Downs	25	256			
Rushi	ng	9	77			

		TITAN	IS		OPP
Total First Downs		2	56		183
Rushing		(	95		77
Passing		14	46		93
Penalty		•	15		13
3rd Down: Made/Att					
4th Down: Made/Att					
Possession Avg.		25:4	43		34:17
Total Net Yards		453	31		3773
Avg. Per Game		323	.6		269.5
Total Plays		96	35		833
Avg. Per Play		4	.7		4.5
Net Yards Rushing		170	06		1556
Avg. Per Game		121	.9		111.1
Total Rushes		44	40		430
Net Yards Passing		282	25		2217
Avg. Per Game		201	.8		158.4
Sacked/Yards Lost		36/32	22		32/278
Gross Yards		314	17		2495
Att./Comp.		489/23	39	3	71/167
Completion Pct.		48			45.0
Had Intercepted			31		23
Punts/Average		70/38			85/43.1
Net Punting Avg.		70/35	.8		85/36.8
Penalties/Yards		70/73			61/592
Fumbles/Ball Lost		24/	17		27/17
Touchdowns			31		33
Rushing		•	12		10
Passing		•	15		18
Returns			4		5
BY PERIODS 1	2	3	4	ОТ	PTS

DI FERIODS						+ 0		FIG
Oilers		28	84	5	8 10	8	)	278
Opponents		92	82	5	1 5	4 (	)	279
SCORING	TD	RU	PA	RT	PAT	FG	S	TP
Gerela	0	0	0	0	29/29	19/40	0	86
Hopkins	5	4	1	0			0	30
LeVias	5	0	5	0			0	30
Beirne	4	0	4	0			0	26
Granger	4	3	1	0			0	24
Beathard	2	2	0	0			0	12
Reed	2	0	2	0			0	12
Trull	2	2	0	0			0	12
Campbell	1	1	0	0			0	6
Domres	1	0	0	1			0	6
Haik	1	0	1	0			0	6
Houston	1	0	0	1			0	6
Johnson	1	0	1	0			0	6
Moore	1	0	0	1			0	6
Peacock	1	0	0	1			0	6
Bethea	0	0	0	0			1	2
Richardson	0	0	0	0			0	2
Oilers	31	12	15	0	29/29	19/40	1	278
Opponents	33	10	18	5	33/33	16/30	0	279

2-Pt Conversions: Beirne, Richardson Oilers 2-2, Opponents 0-0

RUSHING	No	Yds	Avg	Lg	TD
Granger	186	740	4.0	23	3
Hopkins	131	473	3.6	43t	4
Burrell	41	147	3.6	19	0

PASSING	Att	Cmp	Pct	Yards	Yds/Att	TD	Int	Lg	Sk/Yds	Rating
Beathard	370	180	48.6	2455	6.64	10	21	86t	22/205	55.6
Trull	75	34	45.3	469	6.25	3	6	57	11/85	45.9
Davis	42	25	59.5	223	5.31	2	4	22	3/32	50.1
LeVias	2	0	0.0	0	0.00	0	0	0	0/0	39.6
Oilers	489	239	48.9	3147	6.44	15	31	86t	36/322	53.4
Opponents	371	167	45.0	2495	6.73	18	23	79t	32/278	58.0

N (6-6-2 REGULA	R SEA	SON,	0-1 P	LAYO	-FS) •
Campbell	28	98	3.5	10	1
Beathard	19	89	4.7	16	2
Richardson	5	51	10.2	28	0
Johnson	11	42	3.8	9	0
Trull	8	25	3.1	7	2
Haik	2	21	10.5	11	0
LeVias	6	18	3.0	10	0
Davis	3	2	0.7	4	0
Oilers	440	1706	3.9	43t	12
Opponents	430	1556	3.6	56	10
RECEIVING	No	Yds	Avg	Lg	TD
Reed	51	664	13.0	43t	2
LeVias	42	696	16.6	86t	5
Beirne	42	540	12.9	37t	4
Hopkins	29	338	11.7	56	1
Haik	27	375	13.9	42	1
Granger	27	330	12.2	53	1
Campbell	7	82	11.7	37	0
Joiner	7	77	11.0	16	0
Burrell	5	28	5.6	8	0
Johnson	2	17	8.5	16	1
Oilers	239	3147	13.2	86t	15
Opponents	167	2495	14.9	79t	18
INTERCEPTIONS	No	Yds	Avg	Lg	TD
Farr	6	48	8.0	35	0
Houston	4	87	21.8	51t	1
Moore	4	71	17.8	51t	1
Hicks	4	36	9.0	20	0
Peacock	2	56	28.0	39	0
Webster	2	35	17.5	26	0
Underwood	1_	2	2.0	2	0
Oilers	23	335	14.6	51t	2

PUNTING	No	Yds	Avg	Net	TB	In	Lg	В
Gerela	41	1656	40.4	37.0	0	0	70	0
Burrell	29	1066	36.8	34.1	1	0	56	0
Oilers	70	2722	38.9	35.8	1	0	70	0
Opponents	85	3660	43.1	36.8	7	0	78	0

441

14.2

57t

3

PUNT RETURNS	No	FC	Yds	Avg	Lg	טו
LeVias	35	11	292	8.3	46	0
Richardson	7	7	93	13.3	27	0
Burrell	1	0	6	6.0	6	0
Oilers	43	18	391	9.1	46	0
Opponents	37	14	196	5.3	34	0

KICKUFF KETUKNS	NO	ras	Avg	Lg	שו
LeVias	38	940	24.7	87	0
Burrell	5	101	20.2	32	0
Joiner	3	73	24.3	28	0
Reed	3	0	0.0	0	0
Houston	0	27		20	0
Oilers	49	1141	23.3	87	0
Opponents	38	792	20.8	51	0

FIELD GOALS	1-19	20-29	30-39	40-49	50+
Gerela	9/9	5/6	3/12	1/8	1/5
Oilers	9/9	5/6	3/12	1/8	1/5
Opponents	8/9	3/7	3/5	2/9	0/0

Gerela: (59N, 51N, 28G) (23N, 21G) (38G, 17G, 17G, 31G, 30G) (45N, 42N, 54N, 39N) (35N, 41N) (35N, 12G) (44N, 39N, 22G) (35N) (37B, 30B, 60N, 50G) (38N, 47N, 46N, 18G, 19G) (21G, 10G, 18G) (42G) (24G) (48N, 30N, 13G, 19G) Opponents: (47N, 37N, 27N) (14G) (42B, 17G) (44N) (22N, 30G) (45N, 17G, 48G, 45G, 21G) (40N, 21N) (30N, 41N, 30G) (18G) (47N, 27G, 9G) () (25B) (10N, 10G, 38G) (10G, 19G,

# 27G) SACKS

Opponents

records not available

Oilers 32.0, Opponents 36.0

TACKLES (Solo-Assists-Total) records not available

**USUAL STARTING LINEUP** 

OFFENSE WR Jim

Jim Beirne (81) Walt Suggs (76) Tom Regner (60) LT LG C RG Bobby Maples (50) Sonny Bishop (66) Glen Ray Hines (78) RT ΤE Alvin Reed (89) WR Mac Haik (86) Jerry LeVias (23) QB Pete Beathard (11) RB Roy Hopkins (36)

Hoyle Granger (32)

DEFENSE

FΒ

Pat Holmes (79) Carel Stith (70) LE LT RT Tom Domres (71) RE Elvin Bethea (65) LLB MLB George Webster (90) Garland Boyette (52) RLB Olen Underwood (56) LCB Miller Farr (20) Zeke Moore (22) Ken Houston (29) RCB SS W.K. Hicks (33) Johnny Peacock (44)

**SPECIALISTS** 

K Roy Gerela (3) P Roy Gerela (3) Ode Burrell (25)

AFL AII-Star Game

All-AFL

GM: Don Klosterman; Head Coach: Wally Lemm Asst. Coaches: Joe Childress (off. backs), Hugh Devore (LB), F.A. Dry (OL), Bud McFadin (DL), Fran Polsfoot (WR), Walt Schlinkman (DB)

### AMERICAN FOOTBALL LEAGUE STANDINGS

EASTERN DIVISION	w	L	Т	PCT.
N.Y. Jets	10	4	0	.714
Houston	6	6	2	.500
Boston Patriots	4	10	0	.286
Buffalo	4	10	0	.286
Miami	3	10	1	.231
WESTERN DIVISION	w	L	Т	PCT.
WESTERN DIVISION Oakland	<b>W</b> 12	<b>L</b> 1	<b>T</b>	PCT. .923
		L 1 3	<b>T</b> 1 0	
Oakland	12	•	<b>T</b> 1 0	.923
Oakland Kansas City	12 11	3	<b>T</b> 1 0 1	.923 .786

#### **DIVISIONAL PLAYOFFS**

Kansas City 13, N.Y. JETS 6; OAKLAND 56, Houston 7

### AFL CHAMPIONSHIP

Kansas City 17, OAKLAND 7

### 1968 SEASON (7-7 REGULAR SEASON, 0-0 PLAYOFFS) • 2ND PLACE AFL EAST

DATE	OPPO	ONEN	т	sc	ORE	W/L		ATT
Sep. 9		SAS C			21-26	L	45	5,083
Sep. 14	at Mia			:	24-10	W	40	0,067
Sep. 21		n Dieg	jo		14-30	L	46	3,217
Sep. 29	OAKL	DAKLAND			15-24	L	46	5,098
Oct. 6	MIAN	11			7-24	L		6,109
ct. 13	at Bo				16-0	W		2,502
ct. 20		YORK	<		14-20	L		1,710
ct. 27	at Bu				30-7	W		1,339
ov. 3	at Cir	ncinna	ti	:	27-17	W	24	1,012
lov. 10		w York	<		7-26	L		),242
ov. 17	DEN\				38-17	W		3,075
ov. 28		nsas (	City		10-24	L		3,493
ec. 7	BUFF				35-6	W		4,110
ec. 15	BOST	ΓON		•	45-17	W	34	1,198
					TITAN	S		OPP
otal First D	owns				24			198
Rushing					9	9		89
Passing					12	8		96
Penalty					1	3		13
3rd Dow	n: Ma	de/Att						
4th Dow		de/Att						
ossession					34:1			25:43
otal Net Ya					435			3375
Avg. Per		е			310.		2	241.1
Total Pla					90			854
Avg. Per					4.			4.0
let Yards R				1804				1704
Avg. Per		е			128.		1	121.7
Total Ru					46			462
et Yards P					254			1671
Avg. Per					182.			119.4
Sacked/		LOSI			29/31		3/332	
Gross Y					286 414/19		2003	
Att./Com						358	9/158	
Complet Had Inte					46.	. i :5		44.0 20
Punts/Avera		u			73/41.		99	/44.1
let Punting					73/34.			/37.9
Penalties/Ya					61/64			1/526
Fumbles/Ba					28/1			17/10
Touchdown:		•				8		26
Rushing						6		9
Passing						7		13
Returns						5		4
	_						_	
BY PERIOD: Dilers	5	65	81	-	3 55 10	<u>4 0</u> 02	0	PTS 303
Opponents		37	75			78	0	248
CORING	TD	RU	PA	RT	PAT	FG	s	TP
Valker	0	0	0	Νī	26/26	8/16	0	50
laik	8	0	8	0	20/20	0/10	0	48
ranger	7	7	0	0			0	42
Campbell	6	6	0	0			0	36
Reed	5	0	5	0			0	30
Reeu Beirne	4	0	4	0			0	24
Vittenborn	0	0	0	0	11/11	4/13	0	23
Beathard	2	2	0	0	11/11	7/13	0	12
arr	2	0	0	2			0	12
louston	2	0	0	2			0	12
Carwell	1	0	0	1			0	6
Davis	1	1	0	0			0	6
Inderwood	0	0	0	0			1	2
Dilers	38	16	17	5	37/37	12/29	1	303
1010	50			9	0.707	. 2123		000

2-Pt Conversions:	Oilare 0-1	Oppopents 1-1
2-Pt Conversions.	Ollers U-1,	Opponents 1-1

9 13

26

Opponents

RUSHING	No	Yds	Avg	Lg	TD
Granger	202	848	4.2	47t	7
Campbell	115	436	3.8	37	6
Blanks	63	169	2.7	10	0
Hopkins	31	104	3.4	18	0
Davis	15	91	6.1	20	1
Beathard	18	79	4.4	20	2
Trull	14	47	3.4	15	0
Norton	1	20	20.0	20	0
Haik	2	7	3.5	5	0
Beirne	1	3	3.0	3	0
Oilers	462	1804	3.9	47t	16
Opponents	462	1704	3.7	38	9

4 25/25 21/30 1 248

/IN (/-/ RE	:GU	LAR	SEAS	ON, U	-0 PL	AYO	FF	<u>, (</u>
RECEIVING			No	Yds	Avg	Lg		TD
Reed			46	747	16.2	60		5
Haik			32	584	18.3	59t		8
Beirne			31	474	15.3	66t		4
Granger			26	361	13.9	55		0
Campbell			21	234	11.1	39		0
Blanks			13	184	14.2	61		0
Frazier			9	123	13.7	19		0
Taylor			6	90	15.0	35		0
Hopkins			4	40	10.0	26		0
Burrell			2	35	17.5	33		0
Wittenborn			1	-8	-8.0	-8		0
Oilers			191	2864	15.0	66t		17
Opponents			158	2003	12.7	80t		13
INTERCEPTI	IONS		No	Yds	Avg	Lq		TD
Houston	0.10		5	160	32.0	66t		2
Carwell			4	81	20.3	41		1
Farr			3	104	34.7	52t		2
Hicks			3	42	14.0	28		0
Norton			2	0	0.0	0		0
Webster			1	9	9.0	9		0
Boyette			1	0	0.0	0		0
Underwood			1	0	0.0	0		0
Oilers			20	396	19.8	66t		5
Opponents			25	326	13.0	36		2
Opponents			23	320	13.0	30		
PUNTING	No	Yds				<u>In</u>	Lg	В
Norton	73	3008			7	0	64	2
Oilers	73	3008			7	0	64	2
Opponents	88	3882	44.1	37.9	5	0	70	0
PUNT RETU	RNS	No	FC	Yds	Avg	Lg		TD
Carwell		27	2	227	8.4	32		0
Blanks		22	6	179	8.1	39		0
Burrell		2	2	26	13.0	15		0
Moore		1	0	11	11.0	11		0
Oilers		52	10	443	8.5	39		0
Opponents		40	7	379	9.5	67t		1
KICKOFF RE	ETUR	NS	No	Yds	Avg	Lg		TD
Moore			32	787	24.6	45		0
Carwell			15	335	22.3	38		0
Burrell			2	70	35.0	40		0
Robertson			2	9	4.5	9		0
Hopkins			1	21	21.0	21		0
Houston			1	13	13.0	13		0
Oilers			53	1235	23.3	45		0

FIELD GOALS	1-19	20-29	30-39	40-49	<b>50</b> +
Walker	3/3	2/3	2/3	1/6	0/1
Wittenborn	1/2	1/2	1/3	1/4	0/2
Oilers	4/5	3/5	3/6	2/10	0/3
Opponents	4/5	8/10	7/8	2/6	0/1

Walker: () () () () () (21N) (44B, 42N, 39G, 22G, 19G) (27G, 41G) () (18G) (45N, 39G) (37N, 47N) (54N, 42N, 16G) Wittenborn: (47N) (52N, 32N, 34G) (36N) (40N) (53N, 22N) (13B, 40B, 44G, 15G, 25G) () () () () () () () () Opponents: (27G, 33G, 26G, 32G) (22G) (35G, 23G, 48G) (34G) (29N, 31G) (49N) (12G) (45N) (16N, 42N, 28G (20N, 14G, 32G, 28G, 21G) (34N, 12G) (50N, 17G) (40N, 28G, 36G) (42G)

#### **SACKS**

records not available

Oilers 33.0, Opponents 29.0

### TACKLES (Solo-Assists-Total)

records not available

#### **USUAL STARTING LINEUP**

#### **OFFENSE** Jim Beirne (81)

Walt Suggs (76) Tom Regner (60) LT C RG Bobby Maples (50) Sonny Bishop (66) Glen Ray Hines (78) RT Alvin Reed (89) WR Mac Haik (86) Pete Beathard (11) QB Don Trull (10) RB Sid Blanks (42) Woody Campbell (35) Hoyle Granger (32)

#### **DEFENSE**

FΒ

WR

Pat Holmes (79) LE LT Willie Parker (74) RT George Rice (72) Elvin Bethea (65) George Webster (90) Garland Boyette (52) RE RLB Olen Underwood (56) LCB RCB Miller Farr (20) Larry Carwell (41) SS Ken Houston (29) FS W.K. Hicks (33)

#### **SPECIALISTS**

Wayne Walker (15) John Wittenborn (67) Jim Norton (43)

### AFL All-Star Game

All-AFL

GM: Don Klosterman; Head Coach: Wally Lemm Asst. Coaches: Joe Childress (off. backs), Hugh Devore (general coaching), F.A. Dry (OL), Bud McFadin (DL), Fran Polsfoot (WR), Walt Schlinkman (DB)

### AMERICAN FOOTBALL LEAGUE STANDINGS

EASTERN DIVISION	W	L	Т	PCT.
N.Y. Jets	11	3	0	.786
Houston	7	7	0	.500
Miami	5	8	1	.385
Boston Patriots	4	10	0	.286
Buffalo	1	12	1	.077
WESTERN DIVISION	w		т	PCT.
		_		
Oakland	12	2	0	.857
Kansas City	12	2	0	.857
San Diego	9	5	0	.643
Denver	5	9	0	.357
Cincinnati	3	11	Λ	21/

### WESTERN DIVISION PLAYOFF

OAKLAND 41, Kansas City 6

#### AFL CHAMPIONSHIP

N.Y. JETS 27, Oakland 23

PASSING	Att	Cmp	Pct	Yards	Yds/Att	TD	Int	Lg	Sk/Yds	Rating
Beathard	223	105	47.1	1559	6.99	7	16	66t	14/150	51.0
Trull	105	53	50.5	864	8.23	10	3	60	9/94	98.3
Davis	86	33	38.4	441	5.13	0	6	55	6/72	26.4
Oilers	414	191	46.1	2864	6.92	17	25	66t	29/316	57.9
Opponents	359	158	44.0	2003	5.58	13	20	80t	33/332	50.9

## 1967 SEASON (9-4-1 REGULAR SEASON, 0-1 PLAYOFFS) • 1ST PLACE AFL EAST

DATE	OPPONENT	SCORE	W/L	ATT
Sep. 9	KANSAS CITY	20-25	L	28,003
Sep. 17	at Buffalo	20-3	W	41,384
Sep. 24	at San Diego	3-13	L	36,032
Oct. 1	DENVER	10-6	W	21,798
Oct. 15	at New York	28-28	Т	62,729
Oct. 22	at Kansas City	24-19	W	46,365
Oct. 29	BUFFALO	10-3	W	30,060
Nov. 5	at Boston	7-18	L	19,422
Nov. 12	at Denver	20-18	W	30,392
Nov. 26	BOSTON	27-6	W	28,044
Dec. 3	MIAMI	17-14	W	20,979
Dec. 10	OAKLAND	7-19	L	36,375
Dec. 16	SAN DIEGO	24-17	W	19,870
Dec. 23	at Miami	41-10	W	25,982
Dec. 31	at Oakland	7-40	L	53,330
		TITAN	s	OPP

		TIT	ANS		OPP
Total First Downs			207		233
Rushing			111		86
Passing			86		126
Penalty			10		21
3rd Down: Made/Att					
4th Down: Made/Att					
Possession Avg.		3	4:17		25:43
Total Net Yards		;	3503		4055
Avg. Per Game		2	50.2		289.6
Total Plays			828		910
Avg. Per Play			4.2		4.5
Net Yards Rushing		:	2122		1637
Avg. Per Game		1	51.6		116.9
Total Rushes			476		424
Net Yards Passing			1381		2418
Avg. Per Game			98.6		172.7
Sacked/Yards Lost		20	/151		25/201
Gross Yards			1532		2619
Att./Comp.		332	/145	4	61/228
Completion Pct.			43.1		49.5
Had Intercepted			20		26
Punts/Average		71/	42.6		63/41.0
Net Punting Avg.		71/	35.5		63/35.0
Penalties/Yards		61	/698		59/614
Fumbles/Ball Lost			17/7		29/13
Touchdowns			31		18
Rushing			12		7
Passing			11		10
Returns			8		1
BY PERIODS 1	2	3	4	ОТ	PTS

Oilers		40	89	6	5 6	4	0	258
Opponents		28	56	4	2 7	3	0	199
SCORING	TD	RU	PA	RT	PAT	FG	s	TP
Wittenborn	0	0	0	0	30/30	14/28	0	72
Granger	9	6	3	0			0	54
Campbell	6	4	2	0			0	36
Farr	3	0	0	3			0	18
Houston	3	0	0	3			0	18
Blanks	2	1	1	0			0	12
Bass	1	0	1	0			0	6
Beathard TM	1	1	0	0			0	6
Frazier	1	0	1	0			0	6
Ledbetter TM	1	0	1	0			0	6
Moore	1	0	0	1			0	6
Norton	1	0	0	1			0	6
Reed	1	0	1	0			0	6
Taylor	1	0	1	0			0	6
Oilers	31	12	11	8	30/30	14/28	0	258
Opponents	18	7	10	1	14/14	23/42	1	199

2-Pt Conversions: Oilers 0-1, Opponents 3-4

RUSHING	No	Yds	Avg	Lg	TD
Granger	236	1194	5.1	67	6
Campbell	110	511	4.6	42	4
Blanks	66	206	3.1	16	1
Beathard LG	32	133	4.2	23	1
Beathard TM	32	133	4.2	23	1
Hopkins	13	42	3.2	19	0
Davis	5	23	6.4	10	0
Elkins	2	19	9.5	14	0
Lee TM	5	0	0.0	7	0
Burrell	3	-3	-1.0	2	0
Trull TM	3	-5	-1.7	7	0
Norton	1	-7	-7.0	-7	0
Oilers	476	2122	4.5	67	12
Opponents	424	1637	3.9	35	7

RECEIVING	No	Yds	Avg	Lg	TD
Granger	31	300	9.7	43t	3
Frazier	23	253	11.0	53	1
Taylor	18	233	12.9	23	1
Campbell	17	136	8.0	32	2
Burrell	12	193	16.1	39	0
Reed	11	144	13.1	20	1
Blanks	11	93	8.5	39t	1
Bass	5	42	8.4	15	1
Poole	4	55	13.8	18	0
Ledbetter TM	4	43	10.8	16	1
Elkins	3	32	10.7	16	0
Hopkins	3	9	3.0	7	0
Lee TM	1	-1	-1.0	-1	0
Oilers	143	1532	10.7	53	11
Opponents	228	2619	11.5	44t	10
INTEROFRIONO	NI-	V-I-	A	1.0	TD

INTERCEPTIONS		No	Yds	Avg	Lg	TD
Farr		10	264	26.4	67	3
Norton		6	73	12.2	26	1
Houston		4	151	37.8	78	2
Hicks		3	122	40.7	62	0
Webster		1	23	23.0	23	0
Underwood		1	8	8.0	8	0
Jancik		1	4	4.0	4	0
Carwell		0	31		31	0
Oilers		26	676	26.0	78	6
Opponents		20	156	7.8	32t	1
PUNTING No.	Yds	Ava	Net	TB	In La	В

PUNTING	No	Yds	Avg	Net	тв	In	Lg	В
Norton	71	3025	42.6	35.5	6	0	58	1
Oilers	71	3025	42.6	35.5	6	0	58	1
Opponents	63	2583	41.0	35.0	6	0	71	1

PUNT RETURNS	No	FC	Yds	Avg	Lg	TD
Carwell	9	4	154	17.1	54	
Jancik	6	2	19	3.2	19	0
Moore	5	1	82	16.4	46	0
Blanks	0	2	0			0
Burrell	0	5	0			0
Oilers	20	14	255	12.8	54	0
Opponents	41	12	383	9.3	52	0
KICKOFF RETUR	NS	No	Vde	Δνα	La	TD

KICKOFF RETURNS	No	Yds	Avg	Lg	TD
Jancik	16	349	21.8	49	0
Moore	14	405	28.9	92t	1
Carwell	8	164	20.5	27	0
Houston	2	40	20.0	24	0
Campbell	1	19	19.0	19	0
Farr	1	17	17.0	17	0
Hopkins	1	26	26.0	26	0
Reed	1	0	0.0	0	0
Oilers	44	1020	23.2	92t	1
Opponents	51	950	18.6	37	0

FIELD GOALS	1-19	20-29	30-39	40-49	50+
Wittenborn	2/2	5/5	3/6	4/11	0/4
Oilers	2/2	5/5	3/6	4/11	0/4
Opponents	7/8	1/5	5/9	9/15	1/5

Wittenborn: () (22G, 42G) (31G, 52N) (31N, 46N, 16G) (42N, 52N) (45G) (25G) () (41G, 15G, 51N, 44B, 57N) (47G, 44N, 23G) (32N, 41N, 20G) (46N) (31G) (29G, 38N, 48N, 38G) Opponents: (54G, 25B) (47G, 40N) (14G, 42G, 38N) (46N, 41B, 41N, 38G, 31G) (10G, 27G, 34B, 44N) (40G, 13G, 39B) (47G, 22N) (40G, 12G, 18G, 13B, 50N) (36N, 29N, 43G) (40G, 30G, 50N, 51N) (51N, 24N) (12G, 46N, 32G, 31G, 45G) (18G) (48G)

### SACKS

records not available
Oilers 25.0, Opponents 20.0

TACKLES (Solo-Assists-Total)

records not available

#### **USUAL STARTING LINEUP**

#### **OFFENSE** Charles Frazier (28) WR LT Walt Suggs (76) Bob Talamini (61) LG C RG Bobby Maples (50) Sonny Bishop (66) Glen Ray Hines (78) RT Alvin Reed (89) WR QB Ode Burrell (25) Pete Beathard (11)

Woody Campbell (35) Hoyle Granger (32)

#### DEFENSE

DEFEN	5E
LE	Pat Holmes (79)
LT	Willie Parker (74)
RT	George Rice (72)
RE	Don Floyd (75)
LLB	George Webster (90)
MLB	Garland Boyette (52)
RLB	Olen Underwood (56)
LCB	Miller Farr (20)
RCB	W.K. Hicks (33)
SS	Ken Houston (29)
FS	Jim Norton (43)

#### **SPECIALISTS**

John Wittenborn (67) Jim Norton (43)

AFL All-Star Game

All-AFL

GM: Don Klosterman; Head Coach: Wally Lemm Asst. Coaches: Joe Childress (off. backs), Hugh Devore (WR), F.A. Dry (OL), Bud McFadin (DL), Wayne Robinson (LB), Walt Schlinkman (DB)

### AMERICAN FOOTBALL LEAGUE STANDINGS

692
315
286
286
231
CT.
<b>CT.</b>
929

## AFL CHAMPIONSHIP

OAKLAND 40, Houston 7

PASSING	Att	Cmp	Pct	Yards	Yds/Att	TD	Int	Lg	Sk/Yds	Rating
Beathard LG	231	94	40.7	1114	4.82	9	14	43t	15/125	43.8
Beathard TM	229	94	41.0	1114	4.86	9	14	43t	14/111	44.2
Lee TM	72	36	50.0	309	4.29	2	4	53	2/12	47.7
Davis	19	9	47.4	71	3.74	0	2	17	2/10	17.5
Trull TM	11	4	36.4	38	3.45	0	0	16	2/18	46.8
Campbell	1	0	0.0	0	0.00	0	0	0	0/0	39.6
Oilers	332	143	43.1	1532	4.61	11	20	53	20/151	43.1
Opponents	461	228	49.5	2619	5.68	10	26	44t	25/201	50.7

#### 1966 SEASON (3-11 REGULAR SEASON, 0-0 PLAYOFFS) 4TH PLACE AFL EAST

DATE	OPPONE	NT	SCOR	E W/L	ATT
Sep. 3	DENVER		45-	7 W	30,156
Sep. 10	OAKLAN	D	31-	0 W	31,763
Sep. 18	at New Yo	ork	13-5	2 L	54,681
Sep. 25	at Buffalo		20-2	7 L	42,526
Oct. 2	at Denve	r	38-4	0 L	27,203
Oct. 16	NEW YO	RK	24-	0 W	30,823
Oct. 23	MIAMI		13-2	0 L	23,173
Oct. 30	at Kansas	s City	23-4	8 L	
Nov. 6	at Oaklan	ıd	23-3	8 L	34,102
Nov. 13	at Boston	ı	21-2	7 L	
Nov. 20	BUFFALO	)	20-4	2 L	27,312
Dec. 4	SAN DIE	GO	22-2	8 L	
Dec. 11	BOSTON		14-3	8 L	
Dec. 18	at Miami		28-2		
			тіт	ANS	OPP
Total First				246	244
Rushir				76	88
Passir				144	131
Penalt				26	25
	wn: Made/A				
	wn: Made/A	.tt			
Possessio					
Total Net \				4412	4995
	er Game		3	315.1	356.8
Total F				926	881
	er Play			4.8	5.7
Net Yards				1515	1833
Avg. F	er Game		1	108.2	130.9
	Rushes			413	422
<b>Net Yards</b>	Passing			2897	3162
Avg. F	er Game		2	206.9	225.9
Sacke	d/Yards Los	t	28	3/271	21/228
Gross	Yards			3168	3390
Att./Co	mp.		485	5/226	438/209
Comp	etion Pct.			46.6	47.7
Had İr	tercepted			28	18
Punts/Ave	rage		69	/42.1	68/40.0
<b>Net Puntir</b>	ıg Avg.		69	/37.4	68/35.3
Penalties/			71	/682	69/725
Fumbles/E	Ball Lost		1	9/12	25/13
Touchdow				41	50
Rushir				11	10
Passir				29	35
Return	0			1	5
BY PERIO	DS 1	2	3	4	OT PTS
Oilers	51	107	56	121	0 335
Opponent		156	93	93	0 396
SCORING	TD RU	I PA	RT P.	AT FO	S TP
Blanda	0 0			/40 16/3	
Erozior	12 0		0		0 72

Onnonente		54	156		3 9	-	0	396
Opponents		54	156	9	3 9.	3	U	396
SCORING	TD	RU	PA	RT	PAT	FG	s	TP
Blanda	0	0	0	0	39/40	16/30	0	87
Frazier	12	0	12	0			0	72
Trull	7	7	0	0			0	42
Burrell	5	0	5	0			0	30
Elkins	3	0	3	0			0	18
Hennigan	3	0	3	0			0	18
Johnson	3	3	0	0			0	18
McLeod	3	0	3	0			0	18
Blanks	2	0	2	0			0	12
Granger	2	1	1	0			0	12
Cline TM	1	0	0	1			0	6
Oilers	41	11	29	1	39/40	16/30	1	335
Opponents	50	10	35	5	49/49	15/30	0	396

2-Pt Conversions: Oilers 0-0, Opponents 1-1

RUSHING	No	Yds	Avg	Lg	TD
Burrell	122	406	3.3	45	0
Granger	56	388	6.9	69t	1
Blanks	71	235	3.3	30	0
Johnson	70	226	3.2	28t	3
Trull	38	139	3.7	23t	7
Tolar	46	105	2.3	17	0
Stone	6	18	3.0	12	0
Blanda	3	1	0.3	1	0
Lee	1	-3	-3.0	-3	0
Oilers	413	1515	3.7	69t	11
Onnonents	122	1833	13	77t	10

RECEIVING	<b>/IN</b> (3-11 R	EGL	JLAR -	SEAS	SON,	0-0 PI	_AYO	FF	S) •
Frazier	DECEIVING			No	Vdo	Ava	La		TD
Burrell									
Hennigan									
McLeod									
Elkins									
Blanks									
Tolar									
Poole									
Granger         12         104         8.7         27t         1           Johnson         8         150         18.8         53         30           Stone         1         17         17.0         17         0           Oilers         226         3168         14.0         79t         29           Opponents         209         3390         16.2         80t         35           INTERCEPTIONS         No         Yds         Avg         Lg         TD           Norton         4         125         31.3         56         0           Glick         4         57         14.3         41         0           Hicks         3         12         4.0         12         0           Jancik         2         36         18.0         35         0           Parrish         2         0         0.0         0         0         0           Caveness         1         6         6.0         3         0         6         0           Baker         1         0         0.0         0         0         0         0           Opponents         28         4									
Dohnson   8									
Stone									
Oilers         226         3168         14.0         79t         29           Opponents         209         3390         16.2         80t         35           INTERCEPTIONS         No         Yds         Avg         Lg         TD           Norton         4         125         31.3         56         0           Glick         4         57         14.3         41         0           Hicks         3         12         4.0         12         0           Jancik         2         36         18.0         35         0           Parrish         2         0         0.0         0         0         0           Caveness         1         6         6.0         6         0         0           Baker         1         0         0.0         0         0         0           Oilers         18         259         14.4         56         0         0           Opponents         28         448         16.0         66t         3           PUNTING         No         Yds         Avg         No         15         0           Opponents         69									
NTERCEPTIONS									
INTERCEPTIONS									
Norton         4         125         31.3         56         0           Glick         4         57         14.3         41         0           Hicks         3         12         4.0         12         0           Jancik         2         36         18.0         35         0           Parrish         2         0         0.0         0         0         0           Cline TM         1         23         23.0         23         0         0           Caveness         1         6         6.0         6         0 <td< td=""><td>Opponents</td><td></td><td></td><td>209</td><td>3390</td><td>16.2</td><td>80t</td><td></td><td>35</td></td<>	Opponents			209	3390	16.2	80t		35
Norton         4         125         31.3         56         0           Glick         4         57         14.3         41         0           Hicks         3         12         4.0         12         0           Jancik         2         36         18.0         35         0           Parrish         2         0         0.0         0         0         0           Cline TM         1         23         23.0         23         0         0           Caveness         1         6         6.0         6         0 <td< td=""><td>INTERCEPTI</td><td>IONS</td><td></td><td>No</td><td>Yds</td><td>Ava</td><td>La</td><td></td><td>TD</td></td<>	INTERCEPTI	IONS		No	Yds	Ava	La		TD
Glick									
Hicks				4					
Jancik   2   36   18.0   35   0     Parrish   2   0   0.0   0   0   0     Cline TM   1   23   23.0   23   0     Caveness   1   6   6.0   6   0     Baker   1   0   0.0   0   0   0     Oilers   18   259   14.4   56   0     Opponents   28   448   16.0   66t   3     PUNTING   No   Yds   Avg   Net   TB   In   Lg   B     Norton   69   2908   42.1   37.4   3   0   65   0     Oilers   69   2908   42.1   37.4   3   0   65   0     Oilers   69   2908   42.1   37.4   3   0   65   0     Opponents   68   2720   40.0   35.3   8   0   65   0     PUNT RETURNS   No   FC   Yds   Avg   Lg   TD     Jancik   10   6   62   6.2   28   0     Burell   8   7   78   9.8   29   0     Oilers   23   16   159   6.9   29   0     Oilers   23   16   159   6.9   29   0     Opponents   37   10   269   7.3   42   0     KICKOFF RETURNS   No   Yds   Avg   Lg   TD     Jancik   34   875   25.7   53   0     Blanks   21   487   23.2   37   0     Hayes   2   31   15.5   16   0     Oilers   64   1514   23.7   53   0     Opponents   60   1385   23.1   100t   2     FIELD GOALS   1-19   20-29   30-39   40-49   50+									
Parrish         2         0         0.0         0         0           Cline TM         1         23         23.0         23         0           Caveness         1         6         6.0         6         0           Baker         1         0         0.0         0         0           Oliers         18         259         14.4         56         0           Opponents         28         448         16.0         66t         3           PUNTING         No         Yds         Avg         Net         TB         In         Lg         B           Norton         69         2908         42.1         37.4         3         0         65         0           Opponents         68         2720         40.0         35.3         8         0         65         0           PUNT RETURNS         No         FC         Yds         Avg         Lg         TD           Jancik         10         6         62         6.2         28         0           Burell         8         7         78         9.8         29         0           Opponents         37 <td< td=""><td></td><td></td><td></td><td></td><td></td><td></td><td></td><td></td><td></td></td<>									
Cline TM									
Caveness Baker         1         6         6.0         6         0           Oilers Oilers         18         259         14.4         56         0           Opponents         28         448         16.0         66t         3           PUNTING No         Yds         Avg         Net         TB         In         Lg         B           Norton         69         2908         42.1         37.4         3         0         65         0           Oilers         69         2908         42.1         37.4         3         0         65         0           Opponents         68         2720         40.0         35.3         8         0         65         0           PUNT RETURNS         No         FC         Yds         Avg         Lg         TD           Jancik         10         6         62         6.2         28         0           Burell         8         7         78         9.8         29         0           Oilers         23         16         159         6.9         29         0           Opponents         37         10         269         7.3									
Baker									
Oilers Opponents         18 28         259 448         14.4 16.0         56 66t         0 3           PUNTING Norton         No         Yds 92908         Avg 42.1         Net 37.4         TB 3         In 65         D 0           Ollers Opponents         69 68         2908 2908         42.1 42.1         37.4 37.4         3 3 3 3 3 3 3 3 3 3 3 3 3 3 3 3 3 3 3									
Opponents         28         448         16.0         66t         3           PUNTING         No         Yds         Avg         Net         TB         In         Lg         B           Norton         69         2908         42.1         37.4         3         0         65         0           Oilers         69         2908         42.1         37.4         3         0         65         0           Opponents         68         2720         40.0         35.3         8         0         65         0           PUNT RETURNS         No         FC         Yds         Avg         Lg         TD           Jancik         10         6         62         6.2         28         0           Burell         8         7         78         9.8         29         0           Oilers         23         16         159         6.9         29         0           Opponents         37         10         269         7.3         42         0           KICKOFF RETURNS         No         Yds         Avg         Lg         TD           Jancik         34         875         25.									
PUNTING         No         Yds         Avg         Net         TB         In         Lg         B           Norton         69         2908         42.1         37.4         3         0         65         0           Oilers         69         2908         42.1         37.4         3         0         65         0           Opponents         68         2720         40.0         35.3         8         0         65         0           PUNT RETURNS         No         FC         Yds         Avg         Lg         TD           Jancik         10         6         62         6.2         28         0           Burell         8         7         78         9.8         29         0           Oilers         23         16         159         6.9         29         0           Opponents         37         10         269         7.3         42         0           KICKOFF RETURNS         No         Yds         Avg         Lg         TD           Jancik         34         875         25.7         53         0           Blanks         21         487         23.2 <td></td> <td></td> <td></td> <td></td> <td></td> <td></td> <td></td> <td></td> <td></td>									
Norton   69   2908   42.1   37.4   3   0   65   0	Орроненко				440		001		Ū
Oilers         69         2908         42.1         37.4         3         0         65         0           Opponents         68         2720         40.0         35.3         8         0         65         0           PUNT RETURNS         No         FC         Yds         Avg         Lg         TD           Jancik         10         6         62         6.2         28         0           Burell         8         7         78         9.8         29         0           Oilers         23         16         159         6.9         29         0           Opponents         37         10         269         7.3         42         0           KICKOFF RETURNS         No         Yds         Avg         Lg         TD           Jancik         34         875         25.7         53         0           Blanks         21         487         23.2         37         0           Boyette         3         42         14.0         18         0           Trammel         3         63         21.0         26         0           Hayes         2         31		_							
Opponents         68         2720         40.0         35.3         8         0         65         0           PUNT RETURNS         No         FC         Yds         Avg         Lg         TD           Jancik         10         6         62         6.2         28         0           Burell         8         7         78         9.8         29         0           Trammel         5         3         19         3.8         8         0           Oilers         23         16         159         6.9         29         0           Opponents         37         10         269         7.3         42         0           KICKOFF RETURNS         No         Yds         Avg         Lg         TD           Jancik         34         875         25.7         53         0           Blanks         21         487         23.2         37         0           Boyette         3         42         14.0         18         0           Trammel         3         63         21.0         26         0           Hayes         2         31         15.5         16									
PUNT RETURNS         No         FC         Yds         Avg         Lg         TD           Jancik         10         6         62         6.2         28         0           Burell         8         7         78         9.8         29         0           Trammel         5         3         19         3.8         8         0           Oliers         23         16         159         6.9         29         0           Opponents         37         10         269         7.3         42         0           KICKOFF RETURNS         No         Yds         Avg         Lg         TD           Jancik         34         875         25.7         53         0           Blanks         21         487         23.2         37         0           Boyette         3         42         14.0         18         0           Trammel         3         63         21.0         26         0           Hayes         2         31         15.5         16         0           Burrell         1         16         16.0         16         0           Opponents									
Jancik         10         6         62         6.2         28         0           Burell         8         7         78         9.8         29         0           Trammel         5         3         19         3.8         8         0           Oilers         23         16         159         6.9         29         0           Opponents         37         10         269         7.3         42         0           KICKOFF RETURNS         No         Yds         Avg         Lg         TD           Jancik         34         875         25.7         53         0           Blanks         21         487         23.2         37         0           Boyette         3         42         14.0         18         0           Trammel         3         63         21.0         26         0           Hayes         2         31         15.5         16         0           Burrell         1         16         16.0         16         0           Opponents         64         1514         23.7         53         0           Opponents         60	Opponents	68	2720	40.0	35.3	8	0	65	0
Burell         8         7         78         9.8         29         0           Trammel         5         3         19         3.8         8         0           Oilers         23         16         159         6.9         29         0           Opponents         37         10         269         7.3         42         0           KICKOFF RETURNS         No         Yds         Avg         Lg         TD           Jancik         34         875         25.7         53         0           Blanks         21         487         23.2         37         0           Boyette         3         42         14.0         18         0           Trammel         3         63         21.0         26         0           Hayes         2         31         15.5         16         0           Burrell         1         16         16.0         16         0           Oilers         64         1514         23.7         53         0           Opponents         60         1385         23.1         100t         2	PUNT RETU	RNS	No	FC	Yds	Avg	Lg		TD
Trammel         5         3         19         3.8         8         0           Oliers         23         16         159         6.9         29         0           Opponents         37         10         269         7.3         42         0           KICKOFF RETURNS         No         Yds         Avg         Lg         TD           Jancik         34         875         25.7         53         0           Blanks         21         487         23.2         37         0           Boyette         3         42         14.0         18         0           Trammel         3         63         21.0         26         0           Hayes         2         31         15.5         16         0           Burrell         1         16         16.0         16         0           Oliers         64         1514         23.7         53         0           Opponents         60         1385         23.1         100t         2			10			6.2	28		
Oilers         23         16         159         6.9         29         0           Opponents         37         10         269         7.3         42         0           KICKOFF RETURNS         No         Yds         Avg         Lg         TD           Jancik         34         875         25.7         53         0           Blanks         21         487         23.2         37         0           Boyette         3         42         14.0         18         0           Trammel         3         63         21.0         26         0           Hayes         2         31         15.5         16         0           Burrell         1         16         16.0         16         0           Opponents         64         1514         23.7         53         0           Opponents         60         1385         23.1         100t         2	Burell		8	7	78	9.8	29		0
Opponents         37         10         269         7.3         42         0           KICKOFF RETURNS         No         Yds         Avg         Lg         TD           Jancik         34         875         25.7         53         0           Blanks         21         487         23.2         37         0           Boyette         3         42         14.0         18         0           Trammel         3         63         21.0         26         0           Hayes         2         31         15.5         16         0           Burrell         1         16         16.0         16         0           Oilers         64         1514         23.7         53         0           Opponents         60         1385         23.1         100t         2           FIELD GOALS         1-19         20-29         30-39         40-49         50+	Trammel		5	3	19	3.8	8		0
KICKOFF RETURNS         No         Yds         Avg         Lg         TD           Jancik         34         875         25.7         53         0           Blanks         21         487         23.2         37         0           Boyette         3         42         14.0         18         0           Trammel         3         63         21.0         26         0           Hayes         2         31         15.5         16         0           Burrell         1         16         16.0         16         0           Oilers         64         1514         23.7         53         0           Opponents         60         1385         23.1         100t         2           FIELD GOALS         1-19         20-29         30-39         40-49         50+	Oilers		23			6.9			
Jancik         34         875         25.7         53         0           Blanks         21         487         23.2         37         0           Boyette         3         42         14.0         18         0           Trammel         3         63         21.0         26         0           Hayes         2         31         15.5         16         0           Burrell         1         16         16.0         16         0           Oilers         64         1514         23.7         53         0           Opponents         60         1385         23.1         100t         2           FIELD GOALS         1-19         20-29         30-39         40-49         50+	Opponents		37	10	269	7.3	42		0
Jancik         34         875         25.7         53         0           Blanks         21         487         23.2         37         0           Boyette         3         42         14.0         18         0           Trammel         3         63         21.0         26         0           Hayes         2         31         15.5         16         0           Burrell         1         16         16.0         16         0           Oilers         64         1514         23.7         53         0           Opponents         60         1385         23.1         100t         2           FIELD GOALS         1-19         20-29         30-39         40-49         50+	KICKOFF RE	ETUR	NS	No	Yds	Avg	Lg		TD
Blanks         21         487         23.2         37         0           Boyette         3         42         14.0         18         0           Trammel         3         63         21.0         26         0           Hayes         2         31         15.5         16         0           Burrell         1         16         16.0         16         0           Oilers         64         1514         23.7         53         0           Opponents         60         1385         23.1         100t         2           FIELD GOALS         1-19         20-29         30-39         40-49         50+	Jancik			34	875	25.7			0
Trammel         3         63         21.0         26         0           Hayes         2         31         15.5         16         0           Burrell         1         16         16.0         16         0           Oilers         64         1514         23.7         53         0           Opponents         60         1385         23.1         100t         2           FIELD GOALS         1-19         20-29         30-39         40-49         50+	Blanks			21	487		37		0
Trammel         3         63         21.0         26         0           Hayes         2         31         15.5         16         0           Burrell         1         16         16.0         16         0           Oilers         64         1514         23.7         53         0           Opponents         60         1385         23.1         100t         2           FIELD GOALS         1-19         20-29         30-39         40-49         50+					42	14.0	18		
Hayes         2         31         15.5         16         0           Burrell         1         16         16.0         16         0           Oilers         64         1514         23.7         53         0           Opponents         60         1385         23.1         100t         2           FIELD GOALS         1-19         20-29         30-39         40-49         50+									
Burrell         1         16         16.0         16         0           Oilers         64         1514         23.7         53         0           Opponents         60         1385         23.1         100t         2           FIELD GOALS         1-19         20-29         30-39         40-49         50+									
Oilers         64         1514         23.7         53         0           Opponents         60         1385         23.1         100t         2           FIELD GOALS         1-19         20-29         30-39         40-49         50+									
FIELD GOALS 1-19 20-29 30-39 40-49 50+				64	1514		53		
	Opponents			60	1385	23.1	100t		2
	FIFI D GOAL	s		1-19	20-29	30-39	40-49		50+

Blanda: (12N, 45N, 38G, 39G, 38N) (49N, 47G) (48G, 50G) (55N, 47G, 35G) (49G) (8G) (44N, 16G, 43G) (48G, 50N) (44G) (34N, 48N) (49G, 35G) (50N, 35N, 51G, 23B, 9G) () (53N) Opponents: () (41N, 48G) (32G) (50N, 47G, 32G) (35G, 31G, 25N, 46G, 52N, 46G) (27N, 49N) (49N, 43G, 42G) (29G, 47G) (48N, 24G) (28G, 44G, 29N) (47B, 50N) (33N) (13G, 35N) (50N)

3/4

1/1

0/1

3/6

3/7

4/6 7/13

8/12

2/6

0/4

### SACKS

Oilers

Opponents

records not available
Oilers 21.0, Opponents 28.0

### TACKLES (Solo-Assists-Total)

records not available

#### **USUAL STARTING LINEUP**

#### **OFFENSE** Charles Frazier (28) WR

Walt Suggs (76) Bob Talamini (61) LG C RG Bobby Maples (50) Sonny Bishop (66) Glen Ray Hines (78) RT ΤE Bob McLeod (81) Bob Poole (88) Charlie Hennigan (87) WR George Blanda (16)

RB Ode Burrell (25) Sid Blanks (42) Charles Tolar (44) FΒ

#### **DEFENSE**

LE

FS

Gary Cutsinger (80) LT Pat Holmes (79) RT Ernie Ladd (99) RE Don Floyd (75) Johnny Baker (84) LLB Doug Cline (31) Ron Caveness (51) RI B John Meyer (54) Theo Viltz (34) LCB RCB W.K. Hicks (33) SS Fred Glick (27)

**SPECIALISTS** 

George Blanda (16) Jim Norton (43)

Jim Norton (43)

#### AFL All-Star Game

GM: Don Klosterman; Head Coach: Wally Lemm Asst. Coaches: Joe Childress (off. backs), Hugh Devore (WR), F.A. Dry (OL), Bud McFadin (DL), Wayne Robinson (LB), Walt Schlinkman (DB)

### AMERICAN FOOTBALL LEAGUE STANDINGS

EASTERN DIVISION Buffalo Boston Patriots N.Y. Jets	<b>W</b> 9 8 6	<b>L</b> 4 4 6	<b>T</b> 1 2 2	.692 .677 .500
Houston	3	11	0	.214
Miami	3	11	0	.214
WESTERN DIVISION	W	L	Т	PCT.
Kansas City	11	2	1	.846
Oakland	8	5	1	.615
San Diego	7	6	1	.538
Denver	4	10	0	.286

#### AFL CHAMPIONSHIP

Kansas City 31, BUFFALO 7

PASSING	Att	Cmp	Pct	Yards	Yds/Att	TD	Int	Lg	Sk/Yds	Rating
Blanda	271	122	45.0	1764	6.51	17	21	79t		55.3
Trull	172	84	48.8	1200	6.98	10	5	62		79.1
Humphrey	32	15	46.9	168	5.25	2	1	32t		70.8
Lee	8	4	50.0	27	3.38	0	1	10		18.2
Burrell	1	1	100.0	9	9.00	0	0	9		104.2
Tolar	1	0	0.0	0	0.00	0	0	0		39.6
Oilers	485	226	46.6	3168	6.53	29	28	79t	28/271	64.0
Opponents	438	209	47.7	3390	7.74	35	18	80t	21/228	83.6

#### 1965 **SEASO** 4TH PLACE AFL EAST

					19	65 S	E	48
DATE		ONEN			ORE	W/L		ATT
Sep. 12		YORK	<		27-21	W		2,680
Sep. 19	BOS				31-10	W		2,445
Sep. 26	at Oa				17-21	L		3,166
Oct. 3		n Dieg	lo		14-31	L		3,190
Oct. 17	at De				17-28	L	32	2,492
Oct. 24	KANS	SAS C	ITY	3	38-36	W	34	1,670
Oct. 31	at Bu	ffalo		•	19-17	W	44	1,267
Nov. 7	OAKI	AND		2	21-33	L	35	,729
Nov. 14	DEN'	/ER		2	21-31	L		3,126
Nov. 21	at Ne	w York	<		14-41	L	55	,312
Nov. 28	at Ka	nsas (	City	2	21-52	L		,459
Dec. 5	BUFF		,		18-29	L		3,087
Dec. 12		DIEGO	)		26-37	Ē		1,120
Dec. 18	at Bo		-		14-42	Ĺ		,508
					TITANS			OPP
Total First D	owns				227			266
Rushing					63	3		128
Passing					140	)		110
Penalty					24	1		28
3rd Dow	n: Ma	de/Att			_	-		
4th Dow	n: Ma				-	-		
Possession					30:00			
Total Net Ya					3991			
Avg. Per Total Pla		e			285.1 904			-
Avg. Pe					4.4			-
Net Yards R		n			1178			
Avg. Per					84.1			
Total Ru					323			
Net Yards Pa					2813			
Avg. Per					200.9			
Sacked/					31/257			
Gross Ya		LUSI			3070			
Att./Com					550/224			
Complet		+			40.7			
Had Inte					35			
Punts/Avera		·u			85/43.7			_
Net Punting					85/37.8			_
Penalties/Ya					76/841			-
Fumbles/Ba					22/11			-
		ı.			37			
Touchdowns	5							-
Rushing					10			
Passing					25			
Returns					2	2		
BY PERIODS Dilers	3	1 51	2 57	7	<mark>3</mark> 7 11	4 O	T 0	PTS 298
Opponents		88	115		5 16		0	429
SCORING	TD	RU	PA	RT	PAT	FG	s	TP
Blanda	0	0	0	0	28/28	11/21	0	61
Vi. Frazier	8	0	8	0			0	48
Burrell	7	3	4	0			0	46
C. Frazier	6	0	6	0			0	36
Spikes	3	3	ō	0	6/6	1/2	0	27
Hennigan	4	0	4	0			0	24
	2	0	2	0			0	12
	2	2	0	0			0	12
Compton			0	0			0	12
Compton Jackson				U				
Compton Jackson Trull	2	2		1				1
Compton Jackson Trull N. Evans	2 1	0	0	1			0	
Compton Jackson Trull N. Evans McLeod	2 1 1	0	0	0			0	6
Compton Jackson Trull N. Evans McLeod Onesti	2 1 1 1	0 0 0	0 1 0	0 1	24/24	40/00	0	6 6
Compton Jackson Trull N. Evans McLeod	2 1 1	0	0	0	34/34	12/23	0	6

RUSHING	No	Yds	Avg	Lg	TD
Burrell	130	528	4.1	63t	3
Tolar	73	230	3.2	18	0
Spikes	47	173	3.7	20	3
Trull	29	145	5.0	18	2
Jackson	37	85	2.3	7	2
Hoffman	1	11	11.0	11	0
C. Frazier	1	10	10.0	8	0
Compton	1	2	2.0	2	0
Blanda	4	-6	-1.5	0	0
Oilers	323	1178	3.6	63t	10

	EGU	LAK	SEAS	SON,	0-0 PI	LAYOFI	FS) •
RECEIVING			No	Yds	Avg	Lg	TD
Burrell			55	650	11.8	52t	4
			41	578	14.1	53	4
Hennigan C. Frazier			38	717	18.9	64t	6
Wi. Frazier			37	521	14.1	57t	8
Tolar			25	138	5.5	21	0
McLeod			15	226	15.1	49	1
Spikes			8	57	7.1	17	0
Compton			3	140	46.7	95t	2
Jackson			1	31	31.0	31	0
Weir			1	12	12.0	12	0
Oilers			224	3070	13.7	95t	25
INTERCEPTI	ONS		No	Yds	Avg	Lg	TD
Hicks			9	156	17.3	31	0
Norton			7	52	7.4	18	0
Jancik			4	90	22.5	36	0
Banfield			3	28	9.3	28	0
Glick			2	18	9.0	18	0
Cutsinger			1	72	72.0	72	0
Maples			1	0	0.0	0	0
Oilers			27	416	15.4	72	0
PUNTING	No	Yds	Avg	Net	тв	In Lg	В
Norton	85	3711	43.7			0 65	
Oilers	85	3711	43.7	43.7	0	0 65	1
PUNT RETU	PNS	No	FC	Yds	Avg	Lg	TD
Jancik	NI40			Tua	Avg		
		12	Λ	25	7 1		
		12	0	85	7.1	25	0
Glick		7	0	44	6.3	25 13	0
Glick Jaquess		7	0	44 17	6.3 4.3	25 13 11	0
Glick Jaquess Burrell		7 4 3	0 0 0	44 17 39	6.3 4.3 13.0	25 13 11 33	0 0
Glick Jaquess Burrell Hicks		7 4 3 1	0 0 0 0	44 17 39 4	6.3 4.3 13.0 4.0	25 13 11 33 4	0 0 0 0
Glick Jaquess Burrell Hicks Weir		7 4 3 1	0 0 0 0	44 17 39 4 0	6.3 4.3 13.0 4.0 0.0	25 13 11 33 4 0	0 0 0 0
Glick Jaquess Burrell Hicks		7 4 3 1	0 0 0 0	44 17 39 4	6.3 4.3 13.0 4.0	25 13 11 33 4	0 0 0 0
Glick Jaquess Burrell Hicks Weir Oilers	ETURN	7 4 3 1 1 28	0 0 0 0 0 0	44 17 39 4 0 189	6.3 4.3 13.0 4.0 0.0 <b>6.8</b>	25 13 11 33 4 0 33	0 0 0 0 0 0
Glick Jaquess Burrell Hicks Weir Oilers  KICKOFF RE Jancik	ETURN	7 4 3 1 1 28	0 0 0 0 0 0 <b>0</b> <b>0</b>	44 17 39 4 0 189 Yds 430	6.3 4.3 13.0 4.0 0.0 <b>6.8</b> <b>Avg</b> 23.9	25 13 11 33 4 0 33 Lg	0 0 0 0 0 0 <b>TD</b>
Glick Jaquess Burrell Hicks Weir Oilers  KICKOFF RE Jancik Jaquess	ETURN	7 4 3 1 1 28	0 0 0 0 0 0 0 0	44 17 39 4 0 189 Yds 430 280	6.3 4.3 13.0 4.0 0.0 <b>6.8</b> <b>Avg</b> 23.9 21.5	25 13 11 33 4 0 <b>33</b> <b>Lg</b> 43 69	0 0 0 0 0 0 <b>TD</b>
Glick Jaquess Burrell Hicks Weir Oilers  KICKOFF RE Jancik	ETURN	7 4 3 1 1 28	0 0 0 0 0 0 <b>0</b> <b>0</b>	44 17 39 4 0 189 Yds 430	6.3 4.3 13.0 4.0 0.0 <b>6.8</b> <b>Avg</b> 23.9	25 13 11 33 4 0 33 Lg	0 0 0 0 0 0 <b>TD</b>
Glick Jaquess Burrell Hicks Weir Oilers  KICKOFF RE Jancik Jaquess	ETURN	7 4 3 1 1 28	0 0 0 0 0 0 0 0	44 17 39 4 0 189 Yds 430 280	6.3 4.3 13.0 4.0 0.0 <b>6.8</b> <b>Avg</b> 23.9 21.5	25 13 11 33 4 0 <b>33</b> <b>Lg</b> 43 69	0 0 0 0 0 0 <b>TD</b>
Glick Jaquess Burrell Hicks Weir Oilers  KICKOFF RE Jancik Jaquess Weir	ETURN	7 4 3 1 1 28	0 0 0 0 0 0 0 0 0 0 0 0 0	44 17 39 4 0 189 Yds 430 280 215	6.3 4.3 13.0 4.0 0.0 <b>6.8</b> <b>Avg</b> 23.9 21.5 21.5	25 13 11 33 4 0 <b>33</b> <b>Lg</b> 43 69 33	0 0 0 0 0 0 <b>TD</b> 0
Glick Jaquess Burrell Hicks Weir Oilers  KICKOFF RE Jancik Jaquess Weir Burrell	ETURN	7 4 3 1 1 28	0 0 0 0 0 0 0 0 0 0 0 0 0 0 0 0 0 0 0	44 17 39 4 0 189 Yds 430 280 215 202	6.3 4.3 13.0 4.0 0.0 <b>6.8</b> <b>Avg</b> 23.9 21.5 21.5 25.3	25 13 11 33 4 0 <b>33</b> <b>Lg</b> 43 69 33 38	0 0 0 0 0 0 <b>TD</b> 0 0
Glick Jaquess Burrell Hicks Weir Oilers  KICKOFF RE Jancik Jaquess Weir Burrell Hicks	ETURN	7 4 3 1 1 28	0 0 0 0 0 0 0 0 0 0 0 0 0 0 0 0 0 0 0	44 17 39 4 0 189 Yds 430 280 215 202 181	6.3 4.3 13.0 4.0 0.0 <b>6.8</b> <b>Avg</b> 23.9 21.5 21.5 25.3 25.9	25 13 11 33 4 0 <b>33</b> <b>Lg</b> 43 69 33 38 40	0 0 0 0 0 0 0 0 0
Glick Jaquess Burrell Hicks Weir Oilers  KICKOFF RE Jancik Jaquess Weir Burrell Hicks Compton	ETURN	7 4 3 1 1 28	0 0 0 0 0 0 0 0 0 0 0 0 0 0 0 0 0 0 0	44 17 39 4 0 189 Yds 430 280 215 202 181 68	6.3 4.3 13.0 4.0 0.0 <b>6.8</b> <b>Avg</b> 23.9 21.5 21.5 25.3 25.9 17.0	25 13 11 33 4 0 33 <b>Lg</b> 43 69 33 38 40 30	0 0 0 0 0 0 0 0 0
Glick Jaquess Burrell Hicks Weir Oilers  KICKOFF RE Jancik Jaquess Weir Burrell Hicks Compton Glick Kinderman	ETURN	7 4 3 1 1 28	0 0 0 0 0 0 0 0 0 0 0 18 13 10 8 7 4 4	44 17 39 4 0 189 Yds 430 280 215 202 181 68 84	6.3 4.3 13.0 4.0 0.0 6.8 Avg 23.9 21.5 21.5 25.3 25.9 17.0 21.0	25 13 11 33 4 0 33 4 0 33 4 69 33 38 40 30 24	0 0 0 0 0 0 0 0 0 0 0 0 0
Glick Jaquess Burrell Hicks Weir Oilers KICKOFF RE Jancik Jaquess Weir Burrell Hicks Compton Glick	ETURN	7 4 3 1 1 28	0 0 0 0 0 0 0 0 0 18 13 10 8 7 4 4 4	44 17 39 4 0 189 Yds 430 280 215 202 181 68 84 72	6.3 4.3 13.0 4.0 0.0 6.8 Avg 23.9 21.5 25.3 25.9 17.0 21.0 18.0	25 13 11 33 4 0 33 4 0 33 49 33 38 40 30 24 29	0 0 0 0 0 0 0 0 0 0 0 0 0
Glick Jaquess Burrell Hicks Weir Oilers  KICKOFF RE Jancik Jaquess Weir Burrell Hicks Compton Glick Kinderman Spikes	ETURN	7 4 3 1 1 28	0 0 0 0 0 0 0 18 13 10 8 7 4 4 4	44 17 39 4 0 189 Yds 430 280 215 202 181 68 84 72 41	6.3 4.3 13.0 4.0 0.0 6.8 23.9 21.5 21.5 25.3 25.9 17.0 21.0 18.0 10.3	25 13 11 33 4 0 33 <b>Lg</b> 43 69 33 38 40 30 24 29 15	0 0 0 0 0 0 0 0 0 0 0 0 0 0
Glick Jaquess Burrell Hicks Weir Oilers  KICKOFF RE Jancik Jaquess Weir Burrell Hicks Compton Glick Kinderman Spikes Jackson Cheeks	ETURN	7 4 3 1 1 28	0 0 0 0 0 0 0 18 13 10 8 7 4 4 4 4 4 2	44 17 39 4 0 189 Yds 430 280 215 202 181 68 84 72 41 39	6.3 4.3 13.0 4.0 0.0 6.8 23.9 21.5 25.3 25.9 17.0 21.0 18.0 10.3 19.5	25 13 11 33 4 0 33 4 0 33 4 69 9 33 38 40 24 29 15 25	0 0 0 0 0 0 0 0 0 0 0 0 0 0
Glick Jaquess Burrell Hicks Weir Oilers  KICKOFF RE Jancik Jaquess Weir Burrell Hicks Compton Glick Kinderman Spikes Jackson	ETURN	7 4 3 1 1 28	0 0 0 0 0 0 0 0 0 0 0 0 0 0 18 13 10 8 7 4 4 4 4 4 2 1	44 17 39 4 0 189 430 280 215 202 181 68 84 72 41 39 19	6.3 4.3 13.0 4.0 0.0 6.8 23.9 21.5 25.3 25.9 17.0 21.0 18.0 10.3 19.5 19.0	25 13 11 33 4 0 33 43 69 33 38 40 30 24 29 15 25 19	0 0 0 0 0 0 0 0 0 0 0 0 0 0
Glick Jaquess Burrell Hicks Weir Oilers  KICKOFF RE Jancik Jaquess Weir Burrell Hicks Compton Glick Kinderman Spikes Jackson Cheeks Maples	ETURN	7 4 3 1 1 28	0 0 0 0 0 0 0 0 0 0 0 0 0 18 13 10 8 7 4 4 4 4 4 1	44 17 39 4 0 189 Yds 430 280 215 202 181 68 84 72 41 39 19 15	6.3 4.3 13.0 4.0 0.0 6.8 23.9 21.5 25.3 25.9 17.0 21.0 18.0 10.3 19.5 19.0 15.0	25 13 11 33 4 0 33 4 0 33 Lg 43 69 33 38 40 30 24 15 25 19 15	0 0 0 0 0 0 0 0 0 0 0 0 0 0
Glick Jaquess Burrell Hicks Weir Oilers  KICKOFF RE Jancik Jaquess Weir Burrell Hicks Compton Glick Kinderman Spikes Jackson Cheeks Maples Williams Oilers		7 4 3 1 1 28 IS	0 0 0 0 0 0 0 0 0 0 0 0 0 0 0 0 0 0 0	44 17 39 4 0 189 Yds 430 280 215 202 181 68 84 72 41 39 19 15 23 1699	6.3 4.3 13.0 0.0 6.8 Avg 23.9 21.5 25.9 17.0 21.0 18.0 19.5 19.0 15.0 23.0	25 13 4 0 33 4 0 33 4 4 0 33 4 4 0 33 4 5 43 69 33 38 40 30 24 29 15 25 19 15 23 69	0 0 0 0 0 0 0 0 0 0 0 0 0 0 0 0 0 0 0
Glick Jaquess Burrell Hicks Weir Oilers  KICKOFF RE Jancik Jaquess Weir Burrell Hicks Compton Glick Kinderman Spikes Jackson Cheeks Maples Williams		7 4 3 1 1 28 IS	0 0 0 0 0 0 0 0 0 0 0 0 0 0 0 0 0 0 0	44 17 39 4 0 189 Yds 430 280 215 202 181 68 84 72 41 39 19 15 23	6.3 4.3 13.0 6.8 Avg 23.9 21.5 25.3 25.9 17.0 21.0 18.0 10.3 19.5 19.0 23.0	25 13 11 33 4 0 33 4 0 33 43 69 33 38 40 30 24 29 15 25 19 15 25	0 0 0 0 0 0 0 0 0 0 0 0 0 0 0 0

Blanda: (39G, 8G) (36N, 36B, 45G) (44B, 10G) () (37G) (40N) (31G, 30G, 13G, 8G) () () (23N) (46N, 48N) (31B, 41G, 52N) (51N, 40G) ()

Spikes: () () () () () (15G) (16N) () () () () () ()

Opponents: records not available

#### SACKS

records not available
Oilers 22.0 Opponents 31.0

### TACKLES (Solo-Assists-Total)

records not available

#### **OFFENSE** Charles Frazier (28) WR Walt Suggs (76) LT Bob Talamini (61) John Frongillo (55) Wayne Frazier (56) RG Sonny Bishop (66) Norm Evans (73) Willie Frazier (83) Charlie Hennigan (87) George Blanda (16) TE WR QB RB Ode Burrell (25) FΒ Charles Tolar (44) Gary Cutsinger (80) Bud McFadin (64) LE LT Scott Appleton (70) RT Ed Husmann Don Floyd (75) Johnny Baker (84) Bobby Maples (50) RE LLB Doug Cline (31) Danny Brabham (85) Tony Banfield (40) RLB LCB RCB W.K. Hicks (33) Jim Norton (43) Fred Glick (27) Bobby Jancik (23) SS FS **SPECIALISTS** George Blanda (16) Jim Norton (43) AFL All-Star Game All-AFL **GM:** Carroll Martin; **Head Coach:** Hugh "Bones" Taylor **Asst. Coaches:** Sammy Baugh (off. backs), Lou Rymkus (OL), Walt Schlinkman (defense), Joe Spencer (DL)

**USUAL STARTING LINEUP** 

TE III	ESIAN	LEAGU	IDALI	AMERICAN FOO
PCT.	Т	L	W	EASTERN DIVISION
.769	1	3	10	Buffalo
.385	1	8	5	N.Y. Jets
.333	2	8	4	Boston Patriots
.286	0	10	4	Houston
PCT.	Т	L	w	WESTERN DIVISION
.818	3	2	9	San Diego
.615	1	5	8	Oakland
.583	2	5	7	Kansas City
.286	0	10	4	Denver

PASSING	Att	Cmp	Pct	Yards	Yds/Att	TD	Int	Lg	Sk/Yds	Rating
Blanda	442	186	42.1	2542	5.75	20	30	95t		47.9
Trull	107	38	35.5	528	4.93	5	5	57t		48.3
Tolar	1	0	0.0	0	0.00	0	0	0	0	39.6
Oilers	550	224	40.7	3070	5.58	25	35	95t	31/257	47.9

## 1964 SEASON (4-10 REGULAR SEASON, 0-0 PLAYOFFS) • 4TH PLACE AFL EAST

DATE	OPPO				ORE	W			ATT
Sep. 12	at Sa	n Dieg	jo	2	21-27		L	22	,632
Sep. 19	OAKL	LAND		4	12-28		W	26	,482
Sep. 27	at De	nver		(	38-17		W	22	,651
Oct. 4	at Ka	nsas (	City		7-28		L	22	,727
Oct. 11	BUFF	ALO			17-48		L	26	,218
Oct. 17	at Ne	w York	<	- 2	21-24		L		,840
Oct. 25	SAN	DIEGO	O		17-20		L		,671
Nov. 1	at But				10-24		L		),119
Nov. 6	at Bo				24-25		L		,161
Nov. 15		kland			10-20		Ĺ		,375
Nov. 22		SAS C	ITV		19-28		Ĺ		,782
	BOS1		111				Ĺ		
Nov. 29			,		17-34				,560
Dec. 13		YORK	`		33-17		W W		,225
Dec. 20	DEN\	/EK		,	34-15		vv	10	5,839
Total First D	owns				TITAI	NS 84			<u>OPP</u> 274
Rushing	011110					80			102
Passing						86			155
Penalty						18			17
3rd Dow	n· Mac	dα/Λ#							
4th Dow									
		Je/All							
Possession A					48				
Total Net Yaı Avg. Per		۵			348				
Total Pla		5				42			
Avg. Per						5.2			
Net Yards Ru						47			
Avg. Per		е			96	5.2			
Total Rus						27			
Net Yards Pa					35	27			
Avg. Per	Game	е			251	1.9			
Sacked/	Yards	Lost			23/2	07			
Gross Ya	ards				37	34			
Att./Com	p.				592/2	99			
Completi	ion Po	t.			50	0.5			
Had Inte						29			
Punts/Avera					55/41				
Net Punting					55/35				
Penalties/Ya					70/6				
Fumbles/Bal		٠			24/				
Touchdowns		•				39			
Rushing	•					14			
Passing						19			
						6			
Returns									
	•	4	2		2		OT		DTC
BY PERIODS	8	1 96	2 80	7	3	61	OT		PTS 310
	8	96 73	80 130		3 3 62	61 90	0T 0 0		310 355
BY PERIODS Oilers	S TD	96	80		'3	61 90	0	s	310
BY PERIODS Oilers Opponents SCORING		96 73	80 130	6	'3 62	61 90	0		310 355
BY PERIODS Oilers Opponents SCORING Blanda	TD	96 73 RU	80 130 PA	RT	3 2 PAT	61 90	0 0 FG	s	310 355 TP
BY PERIODS Oilers Opponents SCORING Blanda Hennigan	<b>TD</b> 0	96 73 RU	80 130 PA 0	<b>RT</b> 0	3 2 PAT	61 90	0 0 FG	<b>S</b> 0	310 355 TP 76
BY PERIODS Oilers Opponents SCORING Blanda Hennigan Blanks	<b>TD</b> 0 8	96 73 RU 0 0	80 130 PA 0 8	<b>RT</b> 0 0	3 2 PAT	61 90	0 0 FG	<b>S</b> 0 0	310 355 TP 76 48
Oilers Opponents SCORING Blanda Hennigan Blanks Dewveall	TD 0 8 7	96 73 RU 0 0 6	80 130 PA 0 8 1	0 0 0	3 2 PAT	61 90	0 0 FG	<b>S</b> 0 0 0	310 355 TP 76 48 42
BY PERIODS Oilers Opponents SCORING Blanda Hennigan Blanks Dewveall Tolar	TD 0 8 7 4	96 73 RU 0 0 6 0 4	80 130 PA 0 8 1 4 0	RT 0 0 0 0 0 0 0 0 0 0 0 0 0 0 0 0 0 0 0	3 2 PAT	61 90	0 0 FG	\$ 0 0 0 0	310 355 TP 76 48 42 24 24
BY PERIODS Oilers Opponents SCORING Blanda Hennigan Blanks Dewveall Tolar Jackson TM	TD 0 8 7 4 4 3	96 73 RU 0 0 6 0 4 3	80 130 PA 0 8 1 4 0 0	RT 0 0 0 0 0 0 0 0 0 0 0 0 0 0 0 0 0 0 0	3 2 PAT	61 90	0 0 FG	<b>S</b> 0 0 0 0 0 0 0	310 355 TP 76 48 42 24 24 18
BY PERIODS Oilers Opponents SCORING Blanda Hennigan Blanks Dewveall Tolar Jackson TM W. Frazier	TD 0 8 7 4 4 3 2	96 73 RU 0 0 6 0 4 3 0	80 130 PA 0 8 1 4 0 0 2	RT 0 0 0 0 0 0 0 0 0 0 0 0 0 0 0 0 0 0 0	3 2 PAT	61 90	0 0 FG	\$ 0 0 0 0 0	310 355 TP 76 48 42 24 24 18 12
BY PERIODS Oilers Opponents SCORING Blanda Hennigan Blanks Dewveall Tolar Jackson TM W. Frazier McLeod	TD 0 8 7 4 4 3 2 2	96 73 RU 0 0 6 0 4 3 0 0	80 130 PA 0 8 1 4 0 0 2 2	RT 0 0 0 0 0 0 0 0 0 0 0 0 0 0 0 0 0 0 0	3 2 PAT	61 90	0 0 FG	\$ 0 0 0 0 0 0	310 355 TP 76 48 42 24 24 18 12 12
BY PERIODS Oilers Opponents SCORING Blanda Hennigan Blanks Dewveall Tolar Jackson TM W. Frazier McLeod Baker	TD 0 8 7 4 4 3 2 2 1	96 73 RU 0 0 6 0 4 3 0 0 0	80 130 PA 0 8 1 4 0 0 2 2 0	0 0 0 0 0 0 0 0	3 2 PAT	61 90	0 0 FG	\$ 0 0 0 0 0 0 0 0 0 0 0 0 0 0 0 0 0 0 0	310 355 TP 76 48 42 24 18 12 12 6
BY PERIODS Oilers Opponents SCORING Blanda Hennigan Blanks Dewveall Tolar Jackson TM W. Frazier McLeod Baker Burrell	TD 0 8 7 4 4 3 2 2 1 1	96 73 RU 0 0 6 0 4 3 0 0 0 0	80 130 PA 0 8 1 4 0 0 2 2 0 0	0 0 0 0 0 0 0 0 0	3 2 PAT	61 90	0 0 FG	\$ 0 0 0 0 0 0 0 0	310 355 TP 76 48 42 24 24 18 12 12 6 6
BY PERIODS Oilers Opponents SCORING Blanda Hennigan Blanks Dewveall Tolar Jackson TM W. Frazier McLeod Baker Burrell Craig	TD 0 8 7 4 4 3 2 2 1 1 1	96 73 RU 0 0 6 0 4 3 0 0 0 0	80 130 PA 0 8 1 4 0 0 2 2 0 0 1	0 0 0 0 0 0 0 0 0 1 1	3 2 PAT	61 90	0 0 FG	S 0 0 0 0 0 0 0 0 0	310 355 TP 76 48 42 24 24 18 12 12 6 6 6
BY PERIODS Oilers Opponents SCORING Blanda Hennigan Blanks Dewveall Tolar Jackson TM W. Frazier McLeod Baker Burrell Craig Floyd	TD 0 8 7 4 4 3 2 1 1 1 1	96 73 RU 0 0 6 0 4 3 0 0 0 0 0	80 130 PA 0 8 1 4 0 0 2 2 2 0 0 1 0	0 0 0 0 0 0 0 0 0 1 1 0	3 2 PAT	61 90	0 0 FG	\$ 0 0 0 0 0 0 0 0 0 0 0 0 0 0 0 0 0 0 0	310 355 TP 76 48 42 24 28 12 12 6 6 6 6
BY PERIODS Oilers Opponents SCORING Blanda Hennigan Blanks Dewveall Tolar Jackson TM W. Frazier McLeod Baker Burrell Craig Floyd C. Frazier	TD 0 8 7 4 4 3 2 1 1 1 1	96 73 RU 0 0 6 0 4 3 0 0 0 0 0 0 0 0 0 0 0 0 0 0 0 0 0	80 130 PA 0 8 1 4 0 0 2 2 2 0 0 1 0	RT 0 0 0 0 0 0 0 0 1 1 0 1 0 0 1 0 0	3 2 PAT	61 90	0 0 FG	\$ 0 0 0 0 0 0 0 0 0 0 0 0 0 0 0 0 0 0 0	310 355 TP 76 48 42 24 18 12 12 6 6 6 6 6
BY PERIODS Oilers Opponents SCORING Blanda Hennigan Blanks Dewveall Tolar Jackson TM W. Frazier McLeod Baker Burrell Craig Floyd C. Frazier Hoffman	TD 0 8 7 4 4 3 2 1 1 1 1 1	96 73 RU 0 0 6 0 4 3 0 0 0 0 0 0 0 0 1	80 130 PA 0 8 1 4 0 0 2 2 2 0 0 1 1 0 1	8T 0 0 0 0 0 0 0 0 1 1 0 0 1 0 0 0 0 0 0	3 2 PAT	61 90	0 0 FG	\$ 0 0 0 0 0 0 0 0 0 0 0 0 0 0 0 0 0 0 0	310 355 TP 76 48 42 24 18 12 12 6 6 6 6 6
BY PERIODS Oilers Opponents SCORING Blanda Hennigan Blanks Dewveall Tolar Jackson TM W. Frazier McLeod Baker Burrell Craig Floyd C. Frazier Hoffman Jancik	TD 0 8 7 4 4 3 2 1 1 1 1 1 1	96 73 RU 0 0 6 0 4 3 0 0 0 0 0 0 0 0 1 0 0 0 0 0 0 0 0 0 0	80 130 PA 0 8 1 4 0 0 2 2 2 0 0 1 1 0 1 0 0 0 0 0 0 0 0 0	RT 0 0 0 0 0 0 0 0 1 1 0 0 0 1 1	3 2 PAT	61 90	0 0 FG	S 0 0 0 0 0 0 0 0 0 0 0 0 0 0 0 0 0 0	310 355 TP 76 48 42 24 18 12 12 6 6 6 6 6 6 6
BY PERIODS Oilers Opponents SCORING Blanda Hennigan Blanks Dewveall Tolar Jackson TM W. Frazier McLeod Baker Burrell Craig Floyd C. Frazier Hoffman Jancik Janquess	TD 0 8 7 4 4 3 2 2 1 1 1 1 1 1 1 1	96 73 0 0 0 6 0 4 4 3 0 0 0 0 0 0 0 0 0 0 0 0 0 0 0 0	80 130 PA 0 8 1 4 0 0 2 2 2 0 0 1 0 1 0 0 1 0 0 0 0 0 0 0	RT 0 0 0 0 0 0 0 0 0 0 1 1 0 0 0 1 1 1 0 0 1 1 1 0 0 1	3 2 PAT	61 90	0 0 FG	S 0 0 0 0 0 0 0 0 0 0 0 0 0 0 0 0 0 0 0	310 355 TP 76 48 42 24 21 12 6 6 6 6 6 6 6 6
BY PERIODS Oilers Opponents SCORING Blanda Hennigan Blanks Dewveall Tolar Jackson TM W. Frazier McLeod Baker Burrell Craig Floyd C. Frazier Hoffman Jancik Jaquess Nelson	TD 0 8 7 4 4 4 3 2 2 1 1 1 1 1 1 1 1 1 1 1 1 1 1 1 1 1	96 73 RU 0 0 0 6 6 0 4 3 0 0 0 0 0 0 0 0 0 0 0 0 0 0 0 0 0	80 130 PA 0 8 1 4 0 0 2 2 2 0 0 1 0 1 0 1 0 0 0 0 0 0 0 0	RT 0 0 0 0 0 0 0 0 1 1 1 0 0 0 1 1 1 1 1	73 62 PAT 37/36	<b>61 90</b> .	0 0 FG 3/29	S 0 0 0 0 0 0 0 0 0 0 0 0 0 0 0 0 0 0 0	310 355 TP 76 48 42 24 24 18 12 6 6 6 6 6 6 6 6 6
BY PERIODS Oilers Opponents SCORING Blanda Hennigan Blanks Dewveall Tolar Jackson TM W. Frazier McLeod Baker Burrell Craig Floyd C. Frazier Hoffman Jancik Jaquess Nelson Oilers	TD 0 8 7 4 4 4 3 3 2 2 1 1 1 1 1 1 1 1 1 1 1 3 3 9	96 73 RU 0 0 0 6 0 4 4 3 0 0 0 0 0 0 0 0 0 0 0 0 0 0 0 0	80 130 PA 0 8 1 4 0 0 2 2 2 0 0 1 1 0 0 1 0 0 1 1 0 0 0 0	8 RT 0 0 0 0 0 0 0 0 0 1 1 1 0 0 0 1 1 1 1	3 2 PAT	<b>61 90</b> .	0 0 FG	\$ 0 0 0 0 0 0 0 0 0 0 0 0 0 0 0 0 0 0 0	310 355 TP 76 48 42 24 18 12 12 6 6 6 6 6 6 6 6 6 6
BY PERIODS Oilers Opponents SCORING Blanda Hennigan Blanks Dewveall Tolar Jackson TM W. Frazier McLeod Baker Burrell Craig Floyd C. Frazier Hoffman Jancik Jaquess Nelson Oilers Opponents	TD 0 8 7 4 4 3 2 2 1 1 1 1 1 1 3 9 45	96 73 RU 0 0 6 0 0 4 4 3 3 0 0 0 0 0 0 0 0 0 0 0 0 0 0	80 130 PA 0 8 1 4 0 0 0 2 2 2 0 0 0 1 1 0 0 0 1 0 0 0 0 0	RT 0 0 0 0 0 0 0 0 0 1 1 1 0 0 1 1 1 1 1	PAT 37/36	61 90	0 0 FG 3/29	S 0 0 0 0 0 0 0 0 0 0 0 0 0 0 0 0 0 0 0	310 355 TP 76 48 42 24 24 18 12 6 6 6 6 6 6 6 6 6
BY PERIODS Oilers Opponents SCORING Blanda Hennigan Blanks Dewveall Tolar Jackson TM W. Frazier McLeod Baker Burrell Craig Floyd C. Frazier Hoffman Jancik Jaquess Nelson Oilers Opponents	TD 0 8 7 4 4 3 2 2 1 1 1 1 1 1 3 9 45	96 73 RU 0 0 6 0 0 4 4 3 3 0 0 0 0 0 0 0 0 0 0 0 0 0 0	80 130 PA 0 8 1 4 0 0 0 2 2 2 0 0 0 1 1 0 0 0 1 1 0 0 0 0	0 0 0 0 0 0 0 0 1 1 0 0 0 1 1 1 1 6 3 3 Oppon	97/3(2) PAT 37/3(2) 37/3(2) 37/3(2)	61 90 8 1	0 0 0 FG 33/29	\$ 0 0 0 0 0 0 0 0 0 0 0 0 0 0 0 0 0 0 0	310 355 76 48 42 24 24 18 12 6 6 6 6 6 6 6 6 6 310 355
BY PERIODS Oilers Opponents SCORING Blanda Hennigan Blanks Dewveall Tolar Jackson TM W. Frazier McLeod Baker Burrell Craig Floyd C. Frazier Hoffman Jancik Jaquess Nelson Oilers Opponents 2-Pt Convers	TD 0 8 7 4 4 3 2 2 1 1 1 1 1 1 3 9 45	96 73 RU 0 0 6 0 0 4 4 3 3 0 0 0 0 0 0 0 0 0 0 0 0 0 0	80 130 PA 0 8 1 4 0 0 0 2 2 0 0 0 1 0 0 0 1 0 0 0 1 0 0 0 0	0 0 0 0 0 0 0 0 0 1 1 0 0 1 1 1 1 1 6 3 Dppon	37/31 37/31 37/31	61 90	0 0 0 0 0 0 0 0 0 0 0 0 0 0 0 0 0 0 0	\$ 0 0 0 0 0 0 0 0 0 0 0 0 0 0 0 0 0 0 0	310 355 TP 76 48 42 24 18 12 12 16 6 6 6 6 6 6 6 6 310 355
BY PERIODS Oilers Oilers Opponents SCORING Blanda Hennigan Blanks Dewveall Tolar Jackson TM W. Frazier McLeod Baker Burrell Craig Floyd C. Frazier Hoffman Jancik Jaquess Nelson Oilers Opponents 2-Pt Convers RUSHING Blanks	TD 0 8 7 4 4 3 2 2 1 1 1 1 1 1 3 9 45	96 73 RU 0 0 6 0 0 4 4 3 3 0 0 0 0 0 0 0 0 0 0 0 0 0 0	80 130 0 8 1 4 0 0 2 2 2 0 0 1 1 0 0 0 1 0 0 1 0 0 0 0	RT 0 0 0 0 0 0 0 0 0 0 1 1 1 0 0 1 1 1 1	37/3i 37/3i 37/3i	61 90 8 1	0 0 0 FG 33/29 	\$ 0 0 0 0 0 0 0 0 0 0 0 0 0 0 0 0 0 0 0	310 355 TP 76 48 42 24 24 18 12 6 6 6 6 6 6 6 6 6 6 7 7 7 8 7 8 7 8 7 8
BY PERIODS Oilers Opponents SCORING Blanda Hennigan Blanks Dewveall Tolar Jackson TM W. Frazier McLeod Baker Burrell Craig Floyd C. Frazier Hoffman Jancik Jaquess Nelson Oilers Opponents 2-Pt Convers RUSHING Blanks Tolar	TD 0 8 7 4 4 3 2 2 1 1 1 1 1 1 3 9 45	96 73 RU 0 0 6 0 0 4 4 3 3 0 0 0 0 0 0 0 0 0 0 0 0 0 0	80 130 0 8 1 1 4 0 0 2 2 2 0 0 1 1 0 0 0 0 1 1 0 0 0 0 0	RT 0 0 0 0 0 0 0 0 0 0 1 1 1 0 0 0 1 1 1 1 6 3 3 Dppon	37/3i 37/3i 37/3i  ents 0	61 90 8 1 7-0 85.2 3.7	0 0 0 3/29 3/29 	\$ 0 0 0 0 0 0 0 0 0 0 0 0 0 0 0 0 0 0 0	310 3355 TP 76 48 42 24 24 12 12 6 6 6 6 6 6 6 6 6 6 6 6 6 6 6 6 6
BY PERIODS Oilers Opponents SCORING Blanda Hennigan Blanks Dewveall Tolar Jackson TM W. Frazier McLeod Baker Burrell Craig Floyd C. Frazier Hoffman Jancik Jaquess Nelson Oilers Opponents 2-Pt Convers RUSHING Blanks Tolar Trull	TD 0 8 7 4 4 3 2 2 1 1 1 1 1 1 3 9 45	96 73 RU 0 0 6 0 0 4 4 3 3 0 0 0 0 0 0 0 0 0 0 0 0 0 0	80 130 0 8 8 1 4 0 0 2 2 2 0 0 1 1 0 0 0 1 0 0 0 1 0 0 0 0	RT 0 0 0 0 0 0 0 0 0 0 1 1 0 0 1 1 1 6 3 Dppon	37/3( PAT 37/3( 37/3( 37/3( 	61 90  8 1 1 -0 Avg 5.2 3.7 3.5	0 0 0 0 0 0 0 0 0 0 0 0 0 0 0 0 0 0 0	\$ 0 0 0 0 0 0 0 0 0 0 0 0 0 0 0 0 0 0 0	310 3355 TP 76 48 42 24 12 12 6 6 6 6 6 6 6 6 6 6 6 7 7 8 7 8 7 8 7 8
BY PERIODS Oilers Oilers Opponents  SCORING Blanda Hennigan Blanks Dewveall Tolar Jackson TM W. Frazier McLeod Baker Burrell Craig Floyd C. Frazier Hoffman Jancik Jaquess Nelson Oilers Opponents 2-Pt Convers  RUSHING Blanks Tolar Trull Smith	TD 0 8 7 4 4 3 2 2 1 1 1 1 1 1 3 9 45	96 73 RU 0 0 6 0 0 4 4 3 3 0 0 0 0 0 0 0 0 0 0 0 0 0 0	80 130 0 8 1 4 0 0 2 2 2 0 0 0 1 1 0 0 0 0 1 0 0 0 0 0	RT 0 0 0 0 0 0 0 0 0 0 1 1 1 0 0 1 1 1 6 3 Dppon Yd 75 51 4 1 1	37/31 37/31 37/31 	<b>61 90 .</b>	0 0 0 3/29    91t 40t 15 8	\$ 0 0 0 0 0 0 0 0 0 0 0 0 0 0 0 0 0 0 0	310 355 TP 76 48 42 24 24 12 12 6 6 6 6 6 6 6 6 6 6 6 6 6 6 6 6 6
BY PERIODS Oilers Opponents SCORING Blanda Hennigan Blanks Dewveall Tolar Jackson TM W. Frazier McLeod Baker Burrell Craig Floyd C. Frazier Hoffman Jancik Jaquess Nelson Oilers Opponents 2-Pt Convers RUSHING Blanks Tolar	TD 0 8 7 4 4 3 2 2 1 1 1 1 1 1 3 9 45	96 73 RU 0 0 6 0 0 4 4 3 3 0 0 0 0 0 0 0 0 0 0 0 0 0 0	80 130 0 8 8 1 4 0 0 2 2 2 0 0 1 1 0 0 0 1 0 0 0 1 0 0 0 0	RT 0 0 0 0 0 0 0 0 0 0 1 1 1 0 0 1 1 1 6 3 Dppon Yd 75 51 4 1 1	37/3( PAT 37/3( 37/3( 37/3( 	61 90  8 1 1 -0 Avg 5.2 3.7 3.5	0 0 0 0 0 0 0 0 0 0 0 0 0 0 0 0 0 0 0	\$ 0 0 0 0 0 0 0 0 0 0 0 0 0 0 0 0 0 0 0	310 3355 TP 76 48 42 24 112 12 12 12 12 13 6 6 6 6 6 6 6 6 6 6 6 6 6 6 6 6 6 6

Burrell

Hoffman

Blanda

C. Fraz Oilers Frazier OPPONENT

SCORE

<u> </u>				<u> </u>				<u> </u>
RECEIVING			No	Yds	Avg	Lg		TD
Hennigan			101	1546	15.3	53		8
Blanks			56	497	8.9	45		1
Dewveall			38	552	15.5	60		4
				244			-	
Tolar			35		7.0	52		0
C. Frazier			29	404	13.9	46		1
W. Frazier			11	227	20.6	80	-	2
McLeod			8	81	10.1	20		2
Smith			7	38	5.4	15		0
Burrell			5	73	14.6	36	6	0
Craig			4	46	11.5	25	5	1
Baker			2	18	9.0	10	)	0
Jancik			1	14	14.0	14	1	0
Hoffman			1	1	1.0	1		0
Bishop			1	0	0.0	(	)	0
Blanda			0	-7		-7	7	0
Oilers			299	3734	12.5	80		19
0							•	
INTERCEPTION	ONS		No	Yds	Avg	Lo	1	TD
Jaquess	0.10		8	141	17.6	98		1
Hicks			5	89	17.8	62		0
Glick			5	54	10.8	27	_	0
Jancik			3	16	5.3	16	-	0
Norton			2	31	15.5	31		0
Odom			2	22	11.0	22		0
Appleton			2	11	5.5	11		0
Nelson			1	45	45.0	45		1
Baker			1	17	17.0	17	t	1
Rieves			1	3	3.0	3	3	0
Floyd			0	8		8	3	0
Oilers			30	437	14.6	98	t	3
PUNTING	No	Yds	Avg	Net	TB	In	Lg	В
Norton	55	2267	41.2	41.2	0	0	79	2
Oilers	55	2267	41.2	35.9	0	0	79	2
PUNT RETUR	RNS	No	FC	Yds	Avg	Lg	1	TD
Jancik		12	0	220	18.3	82		1
Glick		6	Ö	32	5.3	12		0
Burrell		1	Ö	0	0.0			0
Oilers		19	0	252	13.3	82		<u></u>
Ollers		19	U	232	13.3	02		'
KICKOFF RE	THE	ue	No	Yds	Ava	Lg		TD
	IUKI	NO	21	488	Avg 23.2	42		0
Jancik								
Burrell			17	449	26.4	93		1
Nelson			13	304	23.4	47		0
Blanks			9	207	23.0	32		0
Hoffman			2	52	26.0	30		0
Jackson TM			2	32	16.0	18	-	0
W. Frazier			1	0	0.0	(	)	0
Glick			1	27	27.0	27	7	0
Olick								
Oilers			66	1559	23.6	93	t	1
						93	t	1
	s	1	66			40-49	)	50+
Oilers	S	1	66	1559	23.6		)	-

**Blanda:** (45B) () (43G) () (16N, 47G) () (26N, 27N, 36G) (49N, 50N, 37N, 49G) (46N, 23N, 10G) (49N, 21N, 40B, 11G) (21G, 31G) (49N, 41N, 49G) (49N, 20G, 31G) (51N, 26G, 18G) Opponents: records not available

#### SACKS

records not available
Oilers 25.0 Opponents 23.0

TACKLES (Solo-Assists-Total)

records not available

#### **USUAL STARTING LINEUP OFFENSE** Charles Frazier (28) WR Walt Suggs (76) Bob Talamini (61) LT LG C RG Tom Goode (68) John Wittenborn (67) RT Sonny Bishop (66) ΤE Willard Dewveall (88) Willie Frazier (83) Charlie Hennigan (87) George Blanda (16) WR QB RB Sid Blanks (42) FΒ Charles Tolar (44) Scott Appleton (70) Bud McFadin (64) LE LT RT Ed Husmann (82) Scott Appleton (70) RE Don Floyd (75) Danny Brabham (85) LLB Doug Cline (31) Larry Onesti (45) Johnny Baker (84) Pete Jaquess (47) RI B LCB Bobby Jancik (23) W.K. Hicks (33) Fred Glick (27) SS FS **SPECIALISTS** George Blanda (16) Jim Norton (43) AFL All-Star Game All-AFL GM: Carroll Martin; Head Coach: Sammy Baugh Asst. Coaches: W.F. "Red" Conkright (ends), Joe Spencer (DL), John Steber (OL), Hugh "Bones" Taylor (DB)

EASTERN DIVISION	W	L	Т	PCT
Buffalo	12	2	0	.857
Boston Patriots	10	3	1	.769
N.Y. Jets	5	8	1	.385
Houston	4	10	0	.286
WESTERN DIVISION	w	L	Т	PCT
San Diego	8	5	1	.615
Kansas City	7	7	0	.500
Oakland	5	7	2	.417
Denver	2	11	1	.154

PASSING	Att	Cmp	Pct	Yards	Yds/Att	TD	Int	Lg	Sk/Yds	Rating
Blanda	505	262	51.9	3287	6.51	17	27	80t		61.4
Trull	86	36	41.9	439	5.10	1	2	36		52.4
Blanks	1	1	1.00	8	8.00	1	0	8t		139.6
Oilers	592	299	50.5	3734	6.31	19	29	80t	23/207	60.7

0

0

14

6

91t

1.3

1.5

-0.5

4.1

10

3

1347

8

## 1963 SEASON (6-8 REGULAR SEASON, 0-0 PLAYOFFS) • 3RD PLACE AFL EAST

DATE	OPPO	ONEN.	Т	sc	ORE	W/L	ATT
		AND			13-24	L	24,749
	DEN\	/ER		2	20-14	W	22,855
	at Ne	w York	(		17-24	L	9,336
	at Bu	ffalo		3	31-20	W	32,340
		nsas C	City		7-28	L	27,801
	at De		,	2	33-24	w	24,087
	BUFF				28-14	W	23,948
		SAS C	ITV	-	28-7	W	26,331
	at Bo				3-45	Ľ	31,185
		YORK	,	,	31-27	W	23,615
		n Dieg	0		0-27	L	31,713
	BOST				28-46	L	23,462
		DIEGO	)		14-20	L	18,540
Dec. 22	at Oa	kland		2	19-52	L	17,401
					TITAI	NS	OPP
Total First Do	wns				2	54	256
Rushing						68	117
Passing					1	69	121
Penalty						17	18
3rd Down	: Mad	de/Att					
4th Down							
Possession A		20// 111					
Total Net Yar					11	32	
Avg. Per		_			316		
Total Play		B				70	
						70 5.1	
Avg. Per							
Net Yards Ru						10	
Avg. Per		е				5.4	
Total Rus						41	
Net Yards Pa						22	
Avg. Per					230	0.1	
Sacked/Y	ards	Lost			28/2	56	
Gross Ya	rds				34	78	
Att./Comp	).				501/2	61	
Completion	on Po	t.			52	2.1	
Had Inter						33	
Punts/Average					65/43		
Net Punting A					65/43		
Penalties/Yar					58/5		
Fumbles/Ball					35/		  
Touchdowns	LUS					39	
						11	
Rushing							
Passing						26	
Returns						2	
BY PERIODS		1	2		3	4 (	OT PTS
Oilers		72	102		2	56	0 302
Opponents		79	138	6	1	94	0 372
SCORING	TD	RU	PA	RT	PAT	FG	S TP
Blanda	0	0	0	0	39/39		0 66
Hennigan	10	0	10	0			0 60
Dewveall	7	0	7	0			0 42
McLeod	5	0	5	0			0 30
Smith	5	3	2	0			0 30
Tobin	5 5	3 4	1	0			0 30
	3	3					
Tolar			0	0			0 18
Dickinson LG	1	1	0	0			0 6
Dickinson TM	1	1	0	0			0 6
Frazier	1	0	1	0			0 6
Glick	1	0	0	1			0 6
Johnston	1	0	0	1			0 6
Oilers	39	11	26	2	39/3	9 9/24	1 302
Opponents	47	12	24	11			1 372

2-Pt Conversions: Oilers 0-0, Opponents 0-0

				·	
RUSHING	No	Yds	Avg	Lg	TD
Tolar	194	659	3.4	33	3
Tobin	75	271	3.6	32	4
Smith	50	202	4.0	16	3
Cannon	13	45	3.5	12	0
Dickinson LG	6	32	5.3	13	1
Dickinson TM	1	1	1.0	1t	1
Norton	1	15	15.0	15	0
Lee	2	9	4.5	8	0
Babb	1	7	7.0	7	0
Blanda	4	1	0.3	7	0
Oilers	341	1210	3.5	33	11
RECEIVING	No	Yds	Avg	Lg	TD
Hennigan	61	1051	17.2	68	10
Dewveall	58	752	13.0	35	7
Tolar	41	275	6.7	33	0
McLeod	33	530	16.1	38	5
Smith	24	270	11.3	36	2
Frazier	16	279	17.4	80t	1
Tobin	13	173	13.3	33t	1
Dickinson LG	6	57	9.5	18	0
Dickinson TM	5	48	9.6	18	0
Kerbow	5	61	12.2	30	0
Cannon	5	30	7.8	12	Λ

Cannon		5	39	7.8	1:	2	0_
Oilers	- :	261	3478	13.3	80	t	26
INTERCEPTIONS		No	Yds	Avg	Lg	g	TD
Glick		12	180	15.0	4	5	1
Banfield		7	21	3.0	1-	4	0
Norton		6	86	14.3	3	7	0
Jancik		3	31	10.3	19	9	0
Cline		3	16	5.3	!	9	0
Babb		2	24	12.0	18	8	0
Johnston		1	90	90.0	90	)t	1
Dukes		1	4	4.0		4	0
Brabham		1	1	1.0		1	0
Oilers		36	453	12.6	90	t	2
PUNTING No	Yds	Avg	Net	TB	In	Lg	В

Norton	65	2792	43.0	43.0	0	0	68	0
Oilers	65	2792	43.0	43.0	0	0	68	0
PUNT RETU	RNS	No	FC	Yds	Avg	L	g	TD
Glick		19	0	171	9.0	2	2	0
Jancik		13	0	145	11.2	5	6	0
Oilers		32	0	316	9.9	5	6	0
KICKOFF RI	FTIIR	NS	No	Vde	Δνα	1.	n	TD

KICKOFF RETURNS	No	Yds	Avg	Lg	TD
Jancik	45	1317	29.3	53	0
Glick	20	451	22.6	43	0
Cannon	2	39	19.5	20	0
Michael	1	3	3.0	3	0
Tobin	1	10	10.0	10	0
Tolar	1	4	4.0	4	0
Oilers	70	1824	26.1	53	0
FIELD GOALS	1-19	20-29	30-39	40-49	50+
Oilers	1/2	1/3	4/8	3/8	0/3

**Blanda:** (30G, 46G, 32N, 42N) (18G, 48G, 52N, 51N, 28N, 52N) (44N, 37G) (28G) (37N) (38G, 48B, 12N) () (26N) (46G) (47N,

32G) (48B, 37N) () (35N) () Opponents: records not available

SACKS

records not available

TACKLES (Solo-Assists-Total) records not available

PASSING	Att	Cmp	Pct	Yards	Yds/Att	TD	Int	Lg	Sk/Yds	Rating
Blanda	423	224	53.0	3003	7.10	24	25	80t		70.1
Lee	75	37	49.3	475	6.33	2	8	38		38.9
Smith	2	0	0.0	0	0.0	0	0	0		39.6
Cannon	1	0	0.0	0	0.0	0	0	0		39.6
Oilers	501	261	52.1	3478	6.94	26	33	80t	28/256	64.3

	USUAL STARTING LINEUP
OFFEN	
WR	Willard Dewveall (88)
LT	Walt Suggs (76)
LG	Bob Talamini (61)
С	Bob Schmidt (52)
RG	Hogan Wharton (63)
RT	Rich Michael (77)
TE	Bob McLeod (81)
WR	Charlie Hennigan (87)
QB	George Blanda (16)
RB	Billy Cannon (20)
FB	Charles Tolar (44)
DEFEN	ISE
LE	Gary Cutsinger (80)
LT	Dudley Meredith (74)
RT	Ed Husmann (82)
RE	Don Floyd (75)
LLB	Doug Cline (31)
MLB	Gene Babb (33)
RLB	Mike Dukes (30)
LCB	Tony Banfield (40)
RCB	Bobby Jancik (23)
SS	Jim Norton (43)
FS	Fred Glick (27)
SPECI	ALISTS
K	George Blanda (16)
Р	Jim Norton (43)
AFL AI All-AFL	I-Star Game :

GM/Head Coach: Frank "Pop" lvy Asst. Coaches: Neill Armstrong (defense), W.F. "Red" Conkright (ends), Walt Schlinkman (offense), Joe Spencer

		L LEAGU		
EASTERN DIVISION	w	L	Т	PCT.
Boston	7	6	1	.538
Buffalo	7	6	1	.538
Houston	6	8	0	.429
N.Y. Jets	5	8	1	.385
WESTERN DIVISION	w	L	Т	PCT.
San Diego	11	3	0	.786
Oakland	10	4	0	.714
Kansas City	5	7	2	.417
Denver	2	11	1	.154

Boston Patriots 26, BUFFALO 8

AFL CHAMPIONSHIP

SAN DIEGO 51, Boston Patriots 10

## 1962 SEASON (11-3 REGULAR SEASON, 0-1 PLAYOFFS) • 1ST PLACE AFL EAST

DATE	OPPONENT	SCORE	W/L	ATT
Sep. 9	at Buffalo	28-23	W	31,236
Sep. 16	at Boston	21-34	L	32,276
Sep. 23	at San Diego	42-17	W	28,061
Oct. 7	BUFFALO	17-14	W	26,350
Oct. 14	<b>NEW YORK</b>	56-17	W	20,650
Oct. 21	at Denver	10-20	L	34,496
Oct. 28	DALLAS	7-31	L	31,750
Nov. 4	at Dallas	14-6	W	29,017
Nov. 11	at Oakland	28-20	W	11,000
Nov. 18	BOSTON	21-17	W	35,250
Nov. 25	SAN DIEGO	33-27	W	28,235
Dec. 2	DENVER	34-17	W	30,650
Dec. 9	OAKLAND	32-17	W	27,400
Dec. 15	at New York	44-10	W	8,167
Dec. 23	DALLAS	17-20*	L	37,981
* Overtime				

			TIT	ANS		OPP
Total First Down	าร			266		217
Rushing				95		75
Passing				157		126
Penalty				14		16
3rd Down: N	lade/Att					
4th Down: M	lade/Att					
Possession Avg	J.					
<b>Total Net Yards</b>				4971		
Avg. Per Ga	me		3	355.1		
Total Plays				943		
Avg. Per Pla	y			5.3		
Net Yards Rush	ing			1742		
Avg. Per Ga				124.4		
Total Rushes	3			457		
Net Yards Passi	ng			3229		
Avg. Per Ga	me		2	230.6		
Sacked/Yard				11/94		
Gross Yards				3323		
Att./Comp.			475	5/227		
Completion				47.8		
Had Intercep	oted			48		
Punts/Average				/41.0		
Net Punting Avo				/41.0		
Penalties/Yards			63	3/633		
Fumbles/Ball Lo	ost			17/9		
Touchdowns				50		
Rushing				15		
Passing				32		
Returns				3		
BY PERIODS	1	2	3	4	ОТ	PTS
Oilers	93	119	98	77	0	387
Opponents	79	87	47	57	0	270

SCORING	TD	RU	PA	RT	PAT	FG	S	TP
Blanda	0	0	0	0	48/49	11/26	0	81
Cannon	13	7	6	0			0	80
Hennigan	8	0	8	0			0	48
Tolar	8	7	1	0			0	48
McLeod	6	0	6	0			0	36
Dewveall	5	0	5	0			0	30
Groman	3	0	3	0			0	18
Smith	3	1	2	0			0	18
Babb	1	0	0	1			0	6
Banfield	1	0	0	1			0	6
Floyd	1	0	0	1			0	6
Frazier	1	0	1	0			0	6
Oilers	50	15	32	3	48/49	11/26	2	387
Opponents	33	10	18	5	N/A	N/A	0	270

197

26

47.1

52.0

66.7

66.7

0.0

2810

433

46

34

0

0.0

2-Pt Conversions: Oilers 0-0, Opponents 0-0

418

50

3

PASSING Blanda

Cannon

Smith Tolar

Oilers

Lee

IA (11-2 KEGOL	_AN S	EAS	ON,	V-1 F	LAIC	113)*
RUSHING		No	Yds	Avg	Lg	
Tolar	2	244	1012	4.1	25	7
Cannon	1	47	474	3.2	64t	7
Smith		56	249	4.4	41	1
Blanda		3	6	2.0	10	0
Lee		4	1	0.3	4	0
Babb		3	0	0.0	2	
Oilers	4	157	1742	3.8	64t	15
RECEIVING		No	Yds	Avg	Lg	TD
Hennigan		54	867	16.1	78t	8
McLeod		33	578	17.5	55t	6
Dewveall		33	576	17.5	98t	5
Cannon		32	451	14.1	60t	6
Tolar		30	251	8.4	35t	1
Groman		21	328	15.6	54t	
Smith		17	117	6.9	29	2
Frazier		7	155	22.1	73t	
Oilers	2	227	3323	14.6	98t	32
INTERCEPTIONS		No	Yds	Avg	Lg	TD
Norton		8	75	9.4	36	0
Banfield		6	17	2.8	11	0
Floyd		4	50	12.5	28t	1
Johnston		4	31	7.8	27	0
Glick		3	53	17.7	31	0
Jancik		2	33	16.5	33	0
Babb		2	31	15.5	31t	0
Cline		2	14	7.0	14	0
Dukes		2	11	5.5	6	0
Suci		1	22	22.0	22	0
Cutsinger		1	3	3.0	3	
Oilers		35	340	9.7	36	2
PUNTING No	Yds	Avg	Net	t TB	In	Lg B

Norton	56	2298	41.0	41.0	0	0	64	1
Oilers	56	2298	41.0	41.0	0	0	64	1
PUNT RETU	RNS	No	FC	Yds	Avg	Lg	g	TD
Jancik		14	0	116	8.3	2	1	0
Click		12	0	79	6.6	1	7	0
Banfield		2	0	71	35.5	50	)t	1
Oilers		28	0	266	9.5	50	t	1
KICKOFF RI	ETUR	NS	No	Yds	Avg	L	g	TD
lonoik			24	726	20.2	6	4	_

KICKOFF RETURNS	No	Yds	Avg	Lg	TD
Jancik	24	726	30.3	61	0
Cannon	18	442	24.6	38	0
Smith	2	37	18.5	23	0
Tolar	2	18	9.0	18	0
Glick	1	22	22.0	22	0
McLeod	1	0	0.0	0	0
Oilers	48	1245	25.9	61	0

Glick						
Olick		1	22	22.0	22	C
McLeo	d	1	0	0.0	0	C
Oilers		48	1245	25.9	61	0
FIELD	GOALS	1-19	20-29	30-39	40-49	50+
Oilers		5/7	2/4	2/4	1/7	1/4
(18G) ( 20G) (5	) (34N, 47I 54G, 14G,	N, 48N) (51N, B) (50N) () (50 11G) (30G, 46 rds not availab	N, 42Ġ, N)			
SACKS	8					
Oppon	ents 11.0					
		Assists-Total	)			
	not availa	ible				
records						
records						
records						
records						
records						
records						
records	TD	Int	Lg	Sk/Yds	Ratin	<u>ıg</u>
	<b>TD</b> 27	Int 42	<b>Lg</b> 78t	Sk/Yds 	Ratin 51	
utt 72				Sk/Yds  		.3
Att	27	42	78t	Sk/Yds   	51	.3 .6

0

0.0

#### **USUAL STARTING LINEUP**

OFFENS	SE .
WR	Willard Dewveall (88)
LT	Al Jamison (70)
LG	Bob Talamini (61)
С	Bob Schmidt (52)
RG	Hogan Wharton (63)
RT	Rich Michael (77)
TE	Bob McLeod (81)
WR	Charlie Hennigan (87)
QB	George Blanda (16)
RB	Billy Cannon (20)

Charles Tolar (44)

### DEFENSE

FΒ

LE	Gary Cutsinger (80)
LT	Ed Culpepper (78)
RT	Ed Husmann (82)
RE	Don Floyd (75)
LLB	Doug Cline (31)
MLB	Gene Babb (33)
RLB	Mike Dukes (30)
LCB	Tony Banfield (40)
RCB	Mark Johnston (41)
	Bobby Jancik (23)
SS	Jim Norton (43)
FS	Fred Glick (27)

#### **SPECIALISTS**

K George Blanda (16) P Jim Norton (43)

AFL All-Star Game

GM: Don Suman; Head Coach: Frank "Pop" lvy Asst. Coaches: Neill Armstrong (defense), Walt Schlinkman (offense), Joe Spencer (line)

### AMERICAN FOOTBALL LEAGUE STANDINGS

EASTERN DIVISION Houston Boston Buffalo N.Y. Titans	<b>W</b> 11 9 7 5	<b>L</b> <b>3</b> 4 6	<b>T 0</b> 1 1 0	PCT. .786 .692 .538 .357
WESTERN DIVISION	w	L	Т	PCT.
Dallas	11	3	0	.786
Denver	7	7	0	.500
San Diego	4	10	0	.286
Oakland	1	13	0	.071

### AFL CHAMPIONSHIP

Dallas Texans 20, HOUSTON 17 (OT)

## 1961 SEASON (10-3-1 REGULAR SEASON, 1-0 PLAYOFFS) • 1ST PLACE AFL EAST

DATE	OPPONENT	SCORE	W/L	ATT
Sep. 9	OAKLAND	55-0	W	16,231
Sep. 24	at San Diego	24-34	L	29,210
Oct. 1	at Dallas	21-26	L	28,000
Oct. 8	BUFFALO	12-22	L	22.761
Oct. 13	at Boston	31-31	Т	15,070
Oct. 22	DALLAS	38-7	W	21,237
Oct. 29	at Buffalo	28-16	W	23,228
Nov. 5	at Denver	55-14	W	11,564
Nov. 12	BOSTON	27-15	W	35,649
Nov. 19	NEW YORK	49-13	W	33,428
Nov. 26	DENVER	45-14	W	27,864
Dec. 3	SAN DIEGO	33-13	W	37,845
Dec. 10	at New York	48-21	W	9,462
Dec. 17	at Oakland	47-16	W	4,821
Dec. 24	at San Diego	10-3	W	29,556
		TITAN	e	OPP

		TIT	TANS		OPP		
Total First Downs			293		235		
Rushing		97					
Passing			182		126		
Penalty			14		22		
3rd Down: Made/Att							
4th Down: Made/Att							
Possession Avg.							
Total Net Yards			6288				
Avg. Per Game			449.1				
Total Plays			964				
Avg. Per Play			6.5				
Net Yards Rushing			1896				
Avg. Per Game			135.4				
Total Rushes							
Net Yards Passing			4392				
Avg. Per Game		;	313.7				
Sacked/Yards Lost		1-	4/176				
Gross Yards			4568				
Att./Comp.		49	3/254				
Completion Pct.			51.0				
Had Intercepted			29				
Punts/Average		56	/39.1				
Net Punting Avg.		56	/39.1				
Penalties/Yards		83/889					
Fumbles/Ball Lost							
Touchdowns			66				
Rushing			15				
Passing		48 -					
Returns		3					
BY PERIODS 1	2	3	4	ОТ	PTS		
Oilers 85	180	92	156	0	513		

Opponents			70	-	.0 /	• '	U	242
SCORING	TD	RU	PA	RT	PAT	FG	s	TP
Blanda	0	0	0	0	64/65	16/29	0	112
Groman	18	1	17	0			0	108
Cannon	15	6	9	0			0	90
Hennigan	12	0	12	0			0	72
Tolar	5	4	1	0			0	30
Dewveall	3	0	3	0			0	18
King	3	2	1	0			0	18
Smith	3	2	1	0			0	18
Cline	2	0	0	2			1	14
McLeod	2	0	2	0			0	12
Hall	1	0	1	0			0	6
Johnston	1	0	0	1			0	6
White	1	0	1	0			0	6
Milstead	0	0	0	0	1/1	0/0	0	1
Oilers	66	15	48	3	65/66	16/29	2	513
Opponents	33	17	13	3	0/0	0/0	0	242

2-Pt Conversions: Oilers 0-0, Opponents 0-0

RUSHING	No	Yds	Avg	Lg	TD
Cannon	200	948	4.7	61t	6
Tolar	157	577	3.7	28	4
Smith	60	258	4.3	21	2
King	12	50	4.2	17t	2
Lee	8	36	4.5	9	0
Hall	7	13	1.9	9	0
Blanda	7	12	1.7	7	0
Groman	1	2	2.0	2t	1_
Oiloro	452	1006	4.2	614	15

RECEIVING	No	Yds	Avg	Lg	TD
Hennigan	82	1746	21.3	80t	12
Groman	50	1175	23.5	80t	17
Cannon	43	586	13.6	78t	9
Tolar	24	219	9.1	32	1
McLeod	14	172	12.3	18	2
White	13	238	18.3	49	1
Dewveall	12	200	16.7	66t	3
Smith	10	131	13.1	37	1
King	3	83	27.7	44t	1
Hall	1	20	20.0	20t	1
Spence	1	14	14.0	14	0
Blanda	1	-16	-16.0	-16	0
Oilers	254	4568	18.0	80t	48
INTERCEPTIONS	No	Vde	Δνα	La	TD

INTERCEPT	IONS		No	Yds	Avg	Lg	TD
Norton			9	150	16.7	36	0
Banfield			8	136	17.0	58	0
Johnston			4	59	14.8	27	0
Glick			4	28	7.0	11	0
Milstead			2	25	12.5	22	0
Morris			1	31	31.0	31	0
Laraway			1	30	30.0	30	0
Cline			1	24	24.0	24	0
Spence			1	23	23.0	23	0
Trask			1	17	17.0	17	0
Dukes			1	5	5.0	5	0
Oilers			33	528	16.0	58	0
PUNTING	No	Yds	Ava	Net	TB	In L	а В

Norton	48	1952	40.7	40.7	0	0	63	0	
Hall	8	238	29.8	29.8	0	0	50	0	
Oilers	56	2190	39.1	39.1	0	0	63	0	
<b>PUNT RETU</b>	JRNS	No	FC	Yds	Avg	L	q	TD	

Cannon	9	0	70	7.8	20	0
King	7	0	32	4.6	10	0
Hall	2	0	1	0.5	1	0
Smith	1	0	15	15.0	15	0
Oilers	19	0	118	6.2	20	0

KICKOFF RETURNS	No	Yds	Avg	Lg	TD
Cannon	18	439	24.4	47	0
King	8	190	23.8	41	0
Hall	6	140	23.3	33	0
Dukes	4	57	14.3	23	0
Tolar	2	42	21.0	22	0
Cline	1	24	24.0	24	0
Laraway	1	22	22.0	22	0
McLeod	1	13	13.0	13	0
Smith	1	5	5.0	5	0
Wharton	1	8	8.0	8	0
Oilore	13	040	21 0	47	

FIELD GOALS	1-19	20-29	30-39	40-49	50+
Oilers	6/7	6/8	1/2	1/6	2/6

Blanda: (27G, 14G) (28G) () (41N, 48N, 14G, 46N, 54N) (36N, 51N, 24G) (54N, 53G, 47N) (24N, 45N) (48G, 33G) (25G, 19G) (N) (9G) (55G, 23G, 27N) (16G, 27G, 51N) (12G)

Opponents: records not available

SACKS

513 242

records not available

TACKLES (Solo-Assists-Total)

records not available

#### **USUAL STARTING LINEUP**

WR	Bill Groman (89)
LT	Al Jamison (70)
LG	Bob Talamini (61)
С	Bob Schmidt (52)
RG	Hogan Wharton (63)
RT	Rich Michael (77)
TE	John White (86)
	Bob McLeod (81)
WR	Charlie Hennigan (87)
QB	George Blanda (16)
RB	Billy Cannon (20)

Charles Tolar (44)

FB

OFFENSE

LE	Dalva Allen (80)
LT	Orville Trask (79)
RT	Ed Husmann (82)
RE	Don Floyd (75)
LLB	Doug Cline (31)
MLB	Dennit Morris (50)
RLB	Mike Dukes (30)
LCB	Tony Banfield (40)
RCB	Mark Johnston (41)
SS	Jim Norton (43)
FS	Fred Glick (27)

#### **SPECIALISTS**

George Blanda (16) Jim Norton (43)

AFL All-Star Game All-AFL

**GM:** Don Suman; **Head Coach:** Lou Rymkus (five games), Wally Lemm (final nine games)

Asst. Coaches: Walt Schlinkman (off. backs), Mac Speedie (ends), Joe Spencer (line), Fred Wallner (defense)

### AMERICAN FOOTBALL LEAGUE STANDINGS

EASTERN DIVISION	W	L	T	PCT.
Houston	10	3	1	.769
Boston	9	4	1	.692
N.Y. Titans	7	7	0	.500
Buffalo	6	8	0	.429
WESTERN DIVISION	W	L	Т	PCT.
San Diego	12	2	0	.857
Dallas Texans	6	8	0	.429
Denver	3	11	0	.214
Oakland	2	12	0	.143

### AFL CHAMPIONSHIP

Houston 10, SAN DIEGO 3

PASSING	Att	Cmp	Pct	Yards	Yds/Att	TD	Int	Lg	Sk/Yds	Rating
Blanda	362	187	51.7	3330	9.20	36	22	80t		91.3
Lee	127	66	52.0	1205	9.49	12	6	80t		96.7
Cannon	5	0	0.0	0	0.0	0	1	0		0.0
Smith	2	1	50.0	33	16.50	0	0	33		95.8
Groman	1	0	0.0	0	0.0	0	0	0		39.6
Tolar	1	0	0.0	0	0.0	0	0	0		39.6
Oilers	498	254	51.0	4568	9.17	48	29	80t	14/176	90.7

## 1960 SEASON (10-4 REGULAR SEASON, 1-0 PLAYOFFS) • 1ST PLACE AFL EAST

DATE	OPPONENT	SCORE	W/L	ATT
Sep. 11	at Oakland	37-22	W	12,703
Sep. 18	LOS ANGELES	38-28	W	20,156
Sep. 25	OAKLAND	13-14	L	16,421
Oct. 9	NEW YORK	27-21	W	16,151
Oct. 16	DALLAS	20-10	W	19,026
Oct. 23	at New York	42-28	W	21,000
Oct. 30	at Buffalo	24-25	L	23,001
Nov. 6	at Denver	45-25	W	14,489
Nov. 13	at Los Angeles	21-24	L	21,805
Nov. 20	DENVER	20-10	W	20,778
Nov. 25	at Boston	24-10	W	27,123
Dec. 4	at Dallas	0-24	L	20,000
Dec. 11	BUFFALO	31-23	W	25,247
Dec. 18	BOSTON	37-21	W	22,352
Jan. 1	LOS ANGELES	24-16	W	32,183
		TITAN	s	OPP

		TIT	TANS		OPP	
Total First Downs			262		282	
Rushing			83		90	
Passing			153		164	
Penalty			26		28	
3rd Down: Made/Att						
4th Down: Made/Att						
Possession Avg.						
Total Net Yards			4936			
Avg. Per Game		;	352.6			
Total Plays			930			
Avg. Per Play			5.3			
Net Yards Rushing			1733			
Avg. Per Game			123.8			
Total Rushes			452			
Net Yards Passing			3203			
Avg. Per Game			228.8			
Sacked/Yards Lost		2:	2/168			
Gross Yards			3371			
Att./Comp.		45	6/218			
Completion Pct.			47.8			
Had Intercepted			28			
Punts/Average		72	2/35.8			
Net Punting Avg.		72	/35.8			
Penalties/Yards		7	5/750			
Fumbes/Ball Lost		;	36/17			
Touchdowns			48			
Rushing			15			
Passing	31					
Returns						
BY PERIODS 1	2	3	4	ОТ	PTS	

BT PERIODS		1			3	4 01		PIS
Oilers		93	106	9	1 8	9 (	)	379
Opponents		64	94	7	2 5	5 (	)	285
SCORING	TD	RU	PA	RT	PAT	FG	S	TP
Blanda	4	4	0	0	46/47	15/33	0	115
Groman	12	0	12	0			0	72
Cannon	7	1	5	1			0	42
Smith	7	5	2	0			0	42
Hennigan	6	0	6	0			0	36
Carson	4	0	4	0			0	24
Tolar	3	3	0	0			0	18
Cline	2	2	0	0			0	12
Atchason LG	1	0	1	0			0	6
Atchason TM	1	0	1	0			0	6
Hall	1	0	0	1			0	6
Witcher	1	0	1	0			0	6
Oilers	48	15	31	2	46/47	15/33	0	379
Opponents	36	6	28	2	0/0	0/0	0	285

2-Pt Conversions: Oilers 0-0, Opponents 0-0

RUSHING	No	Yds	Avg	Lg	TD
Cannon	152	644	4.2	39	1
Smith	154	643	4.2	65	5
Tolar	54	179	3.3	40t	3
Hall	30	118	3.9	16	0
Cline	37	105	2.8	19	2
Blanda	16	16	1.0	9	4
Talamini	0	14		14	0
Lee	6	11	1.8	10	0
Milstead	3	3	10.	7	0
Oilers	452	1733	3.8	65	15

RECEIVING	No	Yds	Avg	Lg	TD
Groman	72	1473	20.5	92t	12
Carson	45	604	13.4	47	4
Hennigan	44	722	16.4	73t	6
Smith	22	216	9.8	40t	2
Cannon	15	187	12.5	53t	5
Tolar	7	71	10.1	21	0
Atchason LG	5	48	9.6	14	1
Atchason TM	3	26	8.7	12	1
Witcher	4	34	8.5	13	1
Cline	4	15	3.8	10	0
J. White	1	18	18.0	18	0
Norton	1	5	5.0	5	0
Oilers	218	3371	15.5	92t	31
INTERCEPTIONS	No	Yds	Avg	Lg	TD
lohnoton	1	40	40 E	22	0

INTERCEPTIONS	No	Yds	Avg	Lg	TD
Johnston	4	42	10.5	33	0
Morris	4	32	8.0	26	0
Spence	4	5	1.3	5	0
Gordon	3	45	15.0	20	0
Banfield	3	22	7.3	22	0
Dukes	2	34	17.0	29	0
Kendall	2	10	5.0	10	0
Allen	1	0	0.0	0	0
Norton	1	0	0.0	0	0
Witcher	1	0	0.0	0	0
Oilers	25	190	7.6	33	0

PUNTING	No	Yds	Avg	Net	TB	In	Lg	В
Milstead	66	2365	35.8	35.8	0	0	54	0
Hall	6	210	35.0	35.0	0	0	41	0
Oilers	72	2575	35.8	35.8	0	0	54	0

PUNT RETURNS	No	FC	Yds	Avg	Lg	TD
Hall	6	0	72	12.0	26	0
Tolar	5	0	40	8.0	15	0
Cannon	4	0	96	24.0	51	0
Oilers	15	0	208	13.9	51	0

KICKOFF RETURNS	No	Yds	Avg	Lg	ıυ
Hall	19	594	31.3	104t	1
Tolar	13	249	19.2	35	0
Cannon	8	266	33.3	88t	1
Dukes	4	58	14.5	20	0
Cline	3	42	14.0	16	0
Jamison	1	5	5.0	5	0
J. White	0	11		11	0
Oilers	48	1225	25.5	104t	2

FIELD GOALS	1-19	20-29	30-39	40-49	50+
Oilers	6/14	3/5	3/5	1/6	2/3

**Blanda:** (18G,) (13G) (36G, 17N, 10G, 28N) (N, N, N, N, 22G, 36G) (19G, 40N, 23G, 47N) (N) (50G) (45N, 44G, 40N) (52N) (40N) (35N, 20N, 32N, 16G) (18N) (53G) (32G, 26G, 10G) Opponents: records not available

### SACKS

records not available

# TACKLES (Solo-Assists-Total) records not available

	USUAL STARTING LINEUP
OFFEN	
WR	Bill Groman (89)
LT	Al Jamison (70)
LG	Bob Talamini (61)
С	George Belotti (57)
	Hugh Pitts (53)
RG	Hogan Wharton (63)
RT	Rich Michael (77)
TE	John Carson (82)
1 -	John White (86)
WR	Charlie Hennigan (87)
QB	George Blanda (16)
RB	Billy Cannon (20)
FB	Dave Smith (32)
DEFEN	ISE
LE	Dalva Allen (80)
LT	Orville Trask (79)
RT	Jerry Helluin (72)
KI	George Shirkey (74)
RE	
	Don Floyd (75)
LLB	Doug Cline (31)
MLB	Dennit Morris (50)
RLB	Mike Dukes (30)
LCB	Jim Norton (43)
RCB	Mark Johnston (41)
SS	Bobby Gordon (47)
	Charles Kendall (34)
FS	Julian Spence (24)
	ALISTS Cooper Plands (4C)
K	George Blanda (16)
Р	Charles Milstead (12)
All-AFL	
Asst. C	one); <b>Head Coach</b> : Lou Rymkus <b>Coaches:</b> Wally Lemm, Walt Schlinkman, Mac e, Fred Wallner

|--|

EASTERN DIVISION	w	L	Т	PCT.
Houston	10	4	0	.714
N.Y. Titans	7	7	0	.500
Buffalo	5	8	1	.385
Boston	5	9	0	.357
WESTERN DIVISION	W	L	Т	PCT.
L.A. Chargers	10	4	0	.714
Dallas Texans	8	6	0	.571
Oakland	6	8	0	.429
Denver	4	q	1	308

AFL CHAMPIONSHIP HOUSTON 24, L.A. Chargers 16

PASSING	Att	Cmp	Pct	Yards	Yds/Att	TD	Int	Lg	Sk/Yds	Rating
Blanda	363	169	46.6	2413	6.65	24	22	75	0/0	65.4
Lee	77	41	53.2	842	10.94	5	6	92t	0/0	81.2
Milstead	7	4	57.1	43	6.14	0	0	30	0/0	75.3
Smith	5	3	60.0	70	14.00	1	0	31	0/0	143.8
Cannon	3	0	0.0	0	0.00	0	0	0	0/0	39.6
Groman	1	1	100.0	3	3.00	1	0	3t	0/0	118.8
Oilers	456	218	47.8	3371	7.39	31	28	92t	22/168	69.8

PRESEASON SUMMARY	(1960-2013)
-------------------	-------------

OPPONENT	WON	LOST	TIED
Titans vs. Arizona	4	3	0
Titans vs. Atlanta	4	4	0
Titans vs. Buffalo	10	3	0
Titans vs. Carolina	0	1	0
Titans vs. Chicago	7	4	0
Titans vs. Cincinnati	1	1	0
Titans vs. Cleveland	2	1	0
Titans vs. Dallas	13	21	0
Titans vs. Denver	5	5	0
Titans vs. Detroit	2	3	0

OPPONENT	WON	LOST	TIED
Titans vs. Green Bay	7	3	0
Titans vs. Indianapolis	2	5	0
Titans vs. Kansas City	3	10	0
Titans vs. Miami	1	1	0
Titans vs. Minnesota	1	5	0
Titans vs. New England	6	0	0
Titans vs. New Orleans	14	14	1
Titans vs. N.Y. Giants	2	3	0
Titans vs. N.Y. Jets	8	6	0
Titans vs. Oakland	5	5	0

OPPONENT	WON	LOST	TIED
Titans vs. Philadelphia	3	3	0
Titans vs. St. Louis	7	4	0
Titans vs. San Diego	2	7	0
Titans vs. San Francisco	1	1	0
Titans vs. Seattle	0	3	0
Titans vs. Tampa Bay	3	6	0
Titans vs. Washington	3	5	0
TOTALS:	116	127	1

## YEAR-BY-YEAR PRESEASON RESULTS

1960 (2-3)			
SITE	OPPONENT	<b>OILERS</b>	OPP
Tulsa, Okla.	Dallas	10	27
Los Angeles	Los Angeles	13	22
Houston	Denver	42	3
Mobile, Ala.	N.Y. Titans	30	14
Dallas	Dallas	3	24

### 1961 (3-2)

SHE	OPPONENT	OILERS	OPP
San Diego	San Diego	14	27
Honolulu, Hawaii	Oakland	35	17
Honolulu, Hawaii	San Diego	28	42
Greenville, S.C.	N.Y. Titans	30	20
Mobile, Ala.	Denver	42	20

#### 1962 (4-1) SITE

SITE	OPPONENT	<b>OILERS</b>	OPP
Houston	N.Y. Titans	33	27
Atlanta	Denver	33	17
New Orleans	Boston	20	10
Mobile, Ala.	Buffalo	14	21
Miami	Dallas	34	31

#### 1963 (3-2) SITE

SITE	OPPONENT	<b>OILERS</b>	OPP
Denver	Denver	10	27
Shreveport, La.	N.Y. Jets	17	0
Lowell, Mass.	Boston	21	20
Houston	San Diego	3	21
Wichita, Kan.	Kansas City	23	17

### 1964 (1-4)

SHE	OPPONENT	OILERS	UPF
Boston	Boston	38	7
Little Rock, Ark.	San Diego	36	44
Houston	Denver	20	32
Las Vegas, Nev.	Oakland	20	34
Houston	Kansas City	17	27

## 1965 (5-0)

SHE	OPPONENT	OILERS	OPP
Alexandria, Va.	N.Y. Jets	21	16
Buffalo	Buffalo	29	7
Houston	Boston	27	6
San Antonio, Texas	Denver	25	3
Little Rock Ark	San Diego	13	10

### 1966 (1-3)

SITE	OPPONENT	<b>OILERS</b>	OPP
Houston	Oakland	26	17
Birmingham, Ala.	N.Y. Jets	10	16
Little Rock, Ark.	Buffalo	16	2
Kansas City	Kansas City	20	31

1967 (0-4)			
SITE	OPPONENT	<b>OILERS</b>	OPP
Houston	Kansas City	9	34
Oakland	Oakland	7	24
Charlotte, N.C.	N.Y. Jets	7	13
Houston	Dallas	17	30

## 1968 (4-1)

SITE	OPPONENT	OILERS	OPP
Houston	Washington	9	3
Houston	N.Y. Jets	28	14
Houston	New Orleans	24	23
Tulsa, Okla.	Buffalo	37	7
Houston	Dallas	19	33

#### 1969 (3-2) SITE

SITE	OPPONENT	<b>OILERS</b>	OPP
Houston	Buffalo	24	7
Houston	Baltimore	29	33
Houston	Chicago	19	17
Houston	Dallas	11	14
New Orlea	ns New Orleans	30	14

### 1970 (2-4)

SITE	OPPONENT	<b>OILERS</b>	OPP
Houston	Chicago	13	23
Houston	New Orleans	10	19
Houston	Minnesota	7	14
Houston	Dallas	37	21
Los Angeles	Los Angeles	3	20
Miami	Philadelphia	27	7

#### 1971 (4-3) SITE

SITE	OPPONENT	<b>OILERS</b>	OPP
Canton, Ohio	Los Angeles	6	17
Houston	N.Y. Giants	35	6
St. Louis	St. Louis	14	16
Houston	Philadelphia	21	17
Houston	Dallas	20	28
Houston	Chicago	37	17
New Orleans	New Orleans	24	17

## 1972 (2-3-1)

SITE	OPPONENT	OILERS	OPP
Dallas	Dallas	24	25
Chicago	Chicago	17	20
Houston	Green Bay	20	3
Houston	St. Louis	33	24
Minnesota	Minnesota	14	26
Houston	New Orleans	14	14

1973	(2-4)
SITE	

SITE	OPPONENT	<b>OILERS</b>	OPP
Houston	N.Y. Jets	13	16
Houston	Chicago	7	34
Green Bay	Green Bay	14	33
Houston	Dallas	27	24
Houston	Baltimore	20	9
New Orleans	New Orleans	10	16

#### 1974 (3-3) SITE

SITE `	OPPONENT	<b>OILERS</b>	OPP
Houston	N.Y. Giants	16	7
Washington	Washington	48	3
Dallas	Dallas	13	19
Houston	Atlanta	6	10
Houston	Chicago	37	20
Houston	New Orleans	16	24

#### 1975 (3-3) SITE

.0.0 (0 0)			
SITE	OPPONENT	<b>OILERS</b>	OPP
New Orleans	New Orleans	13	7
Houston	Washington	24	13
Denver	Denver	21	27
Houston	Dallas	14	17
Houston	Baltimore	21	26
Chicago	Chicago	24	13

#### 1976 (0-6) CITE

( /			
SITE	OPPONENT	<b>OILERS</b>	OPP
Kansas City	Kansas City (C	OT) 3	9
Houston	New Orleans	10	13
Houston	N.Y. Giants	14	30
Houston	N.Y. Jets	24	27
Houston	Miami	6	10
Dallas	Dallas (OT)	20	26

#### 1977 (2-4) SITE

SITE	OPPONENT	<b>OILERS</b>	OPP
Oakland	Oakland	0	40
Houston	Baltimore	7	14
Houston	Chicago	10	14
Houston	San Francisco	17	3
Houston	Dallas	23	14
New Orleans	New Orleans	16	20

### 1978 (1-3)

SITE	OPPONENT	OILERS	OPP
Houston	Denver	12	17
Houston	Philadelphia	10	28
Dallas	Dallas	27	13
Houston	New Orleans	3	17

				PRESE	EASON RI	ESULT	S				
1979 (1-3)				1989 (2-2)				1999 (1-3)			
SITE	OPPONENT	<b>OILERS</b>	OPP	SITE	<b>OPPONENT</b>	<b>OILERS</b>	OPP	SITE	OPPONENT	<b>TITANS</b>	OPP
Houston	N.Y. Jets	14	21	Tampa Bay	Tampa Bay	23	41	Kansas City	Kansas City	20	22
Houston	St. Louis	9	7	Jacksonville, Fla.	Miami	26	10	Phoenix	Arizona	17	27
Dallas	Dallas	13	16	Oakland	L.A. Raiders	23	21	Nashville	Atlanta	17	3
New Orleans	New Orleans	7	10	Dallas	Dallas	28	30	Nashville	New Orleans	11	12
1980 (2-2)				1990 (1-3)				2000 (3-1)			
SITE	OPPONENT	OILERS	OPP	SITE	OPPONENT	OILERS	OPP	SITE	OPPONENT	TITANS	OPP
Houston	Tampa Bay	7	21	Houston	Detroit	10	34	Nashville	Kansas City	14	10
Houston	New Orleans	20	17	Houston	N.Y. Giants	10	13	Nashville	St. Louis	30	3
Dallas	Dallas	13	20	Minnesota	Minnesota	21	22	Philadelphia	Philadelphia	32	34
Houston	Buffalo	24	7	Dallas	Dallas	27	6	Chicago	Chicago	34	28
1981 (1-3)				1991 (2-2)				2001 (3-1)			
SITE	OPPONENT			SITE	OPPONENT			SITE	OPPONENT	TITANS	
Houston	Philadelphia	13	10	San Diego	San Diego	29	31	Nashville	Chicago	27	24
New Orleans	New Orleans	7	27	Houston	Atlanta	7	36	St. Louis	St. Louis	23	10
Tampa Bay	Tampa Bay	17	27	Houston	Dallas	30	20	Nashville	Philadelphia	14	20
Dallas	Dallas	20	28	Memphis, Tenn.	L.A. Rams	16	13	Detroit	Detroit	28	25
1982 (2-2)				1992 (4-1)				2002 (2-2)			
SITE	OPPONENT			SITE	OPPONENT			SITE	OPPONENT		
Houston	New Orleans	22	20	Tokyo, Japan	Dallas	34	23	Nashville	St. Louis	28	26
Houston	N.Y. Jets	16	33	Detroit	Detroit	17	7	Nashville	Oakland	24	14
Houston	Tampa Bay	21	6	Dallas	Dallas	17	16	Minnesota	Minnesota	10	14
Dallas	Dallas	14	20	New Orleans Los Angeles	New Orleans L.A. Raiders	33 26	3 30	Green Bay	Green Bay	20	21
1983 (0-4)					E., t. Haldolo	20	00	2003 (4-0)			
SITE	OPPONENT			1993 (1-3)				SITE	OPPONENT		
Houston	Baltimore	0	15	SITE	OPPONENT			Nashville	Cleveland	10	6
Houston	Tampa Bay	17	23	San Antonio, Texas		28	37	Nashville	Buffalo	37	24
New Orleans	New Orleans	13	20	Houston	Detroit	20	24	Cincinnati	Cincinnati	23	15
Dallas	Dallas	31	34	San Antonio, Texas Houston	s Dallas Seattle	23 10	20 20	Green Bay	Green Bay	27	3
1984 (1-3)								2004 (3-1)			
SITE	OPPONENT	OILERS	OPP	1994 (2-3)				SITE	OPPONENT	TITANS	OPP
Tampa Bay	Tampa Bay	17	30	SITE	OPPONENT	OILERS	OPP	Nashville	Cleveland	24	3
Houston	N.Y. Jets	36	17	Kansas City	Kansas City	17	24	Buffalo	Buffalo	16	15
Houston	New Orleans	19	31	San Antonio, Texas		31	3	Dallas	Dallas	17	20
Dallas	Dallas	24	31	Mexico City, Mexic		Dallas	6	Nashville	Green Bay	27	7
1985 (1-4)				0 San Antonio, Texas	s Buffalo	16	18	2005 (1-3)			
SITE	OPPONENT	OII FRS	OPP	Houston	L.A. Raiders	23	24	SITE	OPPONENT	TITANS	OPP
Canton, Ohio								Nashville	Tampa Bay (C		
Los Angeles	L.A. Rams	3	7	1995 (0-3)				Atlanta	Atlanta	24	21
New Orleans	New Orleans	23	20	SITE	OPPONENT	OII FRS	OPP	San Francisco	San Francisco		13
Houston	Kansas City	19	24	Houston	Arizona	13	16	16	Carrinanologo	(01)	
Dallas	Dallas	10	20	Knoxville, Tenn.	Washington (	OT) 13	16	Nashville	Green Bay	17	21
1986 (4-0)				Houston San Antonio, Texas	San Diego s Dallas	canceled 0	1 10	2006 (1-3)			
SITE	OPPONENT	<b>OILERS</b>	OPP	Carr untorno, roxa	o <b>2</b> aao	ŭ		SITE	OPPONENT	TITANS	OPP
Los Angeles	L.A. Rams	17	14	1996 (2-2)				Nashville	New Orleans	16	19
Houston	Buffalo	23	20	SITE	OPPONENT	OILERS	OPP	Denver	Denver	10	35
Houston	New Orleans	24	13	Jackson, Miss.	N.Y. Jets	31	13	Nashville	Atlanta	6	20
Dallas	Dallas	17	14	Houston	Indianapolis	16	12	Green Bay	Green Bay	35	21
	Danas	.,		Houston	Detroit	23	34	,	Green Bay	00	21
1987 (2-2)				Orlando, Fla.	Dallas	19	24	2007 (3-1)			
SITE	OPPONENT	OILERS	OPP					SITE	OPPONENT	TITANS	<u>OPP</u>
Houston	Kansas City	20	32	1997 (0-4)				Nashville	Washington	6	14
New Orleans	New Orleans	16	13	SITE	OPPONENT	OILERS	OPP	New England	New England	27	24
Indianapolis	Indianapolis	6	17	Memphis, Tenn.	New Orleans	12	21	Buffalo	Buffalo	28	17
Dallas	Dallas	18	13	Nashville	Washington	12	18	Nashville	Green Bay	30	14
				Nashville	San Diego	7	21		·		
1988 (4-0)				Dallas	Dallas	10	34	2008 (3-1)			
SITE	OPPONENT	<b>OILERS</b>	OPP					SITE	OPPONENT	TITANS	OPP
Houston	Buffalo	13	9	1998 (3-1)				Nashville	St. Louis	34	13
Memphis, Tenn.	New England	27	14	SITE	OPPONENT	OILERS	OPP	Nashville	Oakland	17	16
Los Angeles	L.A. Rams	20	17	Atlanta	Atlanta	31	16	Atlanta	Atlanta	3	17
Dallas	Dallas	54	10	Nashville	Washington	24	27	Green Bay	Green Bay	23	21
_ 41140	241140	<b>5</b> -7		New Orleans	New Orleans	26	24	J. Solii Bay	Ciccii Day	20	
				Nashville	Denver	16	13				
				7 TOOT VIIIC	2011401	10	13				

# PRESEASON RESULTS

2009 (3-2)			
SITE	OPPONENT	TITANS	OPP
Canton, Ohio	Buffalo	21	18
Nashville	Tampa Bay	27	20
Dallas	Dallas	10	30
Cleveland	Cleveland	17	23
Nashville	Green Bay	27	13

2010 (2-2)			
SITE	OPPONENT	<b>TITANS</b>	OPP
Seattle	Seattle	18	20
Nashville	Arizona	24	10
Carolina	Carolina	7	15

Nashville

New Orleans 27

2011 (3-1)			
SITE	OPPONENT	<b>TITANS</b>	OPP
Nashville	Minnesota	14	13
St. Louis	St. Louis	16	17
Nashville	Chicago	14	13
New Orleans	New Orleans	32	9

2012 (3-1)			
SITE	OPPONENT	<b>TITANS</b>	OPP
Seattle	Seattle	17	27
Tampa Bay	Tampa Bay	30	7
Nashville	Arizona	32	27
Nashville	New Orleans	10	6
Tampa Bay Nashville	Tampa Bay Arizona	30 32	27

OPPONENT	<b>TITANS</b>	OPP
Washington	21	22
Cincinnati	19	27
Atlanta	27	16
Minnesota	23	24
	Washington Cincinnati Atlanta	Washington 21 Cincinnati 19 Atlanta 27

## TITANS vs. THE NFL

All-time regular season and playoff records versus 31 current NFL opponents

OPPONENT	FIRST MEETING	REGI HOME	ULAR SEA	ASON TOTAL	POSTSEASON HOME AWAY TOTAL			HOME	COMBINE	D TOTAL	STREAK	LAST TIME		
Arizona Cardinals	1970	2-4-0	2-2-0	4-6-0	0-0	0-0	0-0	2-4-0	2-2-0	4-6-0	L1	12/15/13 at Ten, L 34-37 (OT)		
Atlanta Falcons	1972	5-1-0	2-5-0	7-6-0	0-0	0-0	0-0	5-1-0	2-5-0	7-6-0	L1	11/20/11 at Atl, L 17-23		
Baltimore Ravens	1996	5-4-0	4-4-0	9-8-0	0-2	1-0	1-2	5-6-0	5-4-0	10-10-0	W1	9/18/11 at Ten, W 26-13		
Buffalo Bills	1960	13-6-0	14-8-0	27-14-0	1-0	0-2	1-2	14-6-0	14-10-0	28-16-0	W5	10/21/12 at Buf, W 35-34		
Carolina Panthers	1996	1-1-0	2-0-0	3-1-0	0-0	0-0	0-0	1-1-0	2-0-0	3-1-0	W3	11/13/11 at Car, W 30-3		
Chicago Bears	1973	2-4-0	3-2-0	5-6-0	0-0	0-0	0-0	2-4-0	3-2-0	5-6-0	L1	11/4/12 at Ten, L 20-51		
Cincinnati Bengals	1968	22-13-1	17-19-0	39-32-1	0-0	0-1	0-1	22-13-1	13-1 17-20-0 39-33-1		L1	11/6/11 at Ten, L 17-24		
Cleveland Browns	1970	13-18-0	15-15-0	28-33-0	0-0	1-0	1-0	13-18-0 16-15-0 29-33		29-33-0	W2	10/2/11 at Cle, W 31-13		
Dallas Cowboys	1970	2-4-0	4-3-0	6-7-0	0-0	0-0	0-0	2-4-0	4-3-0	6-7-0	W1	10/10/10 at Dal, W 34-27		
Denver Broncos	1960	14-6-0	7-9-1	21-15-1	1-0	0-2	1-2	15-6-0	7-11-1	22-17-1	L1	12/8/13 at Den, L 28-51		
Detroit Lions	1971	5-2-0	3-1-0	8-3-0	0-0	0-0	0-0	5-2-0	3-1-0	8-3-0	W4	9/23/12 at Ten, W 44-41 (OT)		
Green Bay Packers	1972	2-3-0	4-2-0	6-5-0	0-0	0-0	0-0	2-3-0	4-2-0	6-5-0	L1	12/23/12 at GB, L 7-55		
<b>Houston Texans</b>	2002	8-4-0	7-5-0	15-9-0	0-0	0-0	0-0	8-4-0	7-5-0	15-9-0	W1	12/29/13 at Ten, W 16-10		
Indianapolis Colts	1970	7-10-0	6-15-0	13-25-0	0-0	1-0	1-0	7-10-0	7-15-0	14-25-0	L5	12/1/13 at Ind, L 14-22		
Jacksonville Jaguars	1995	10-9-0	11-8-0	21-17-0	0-0	1-0	1-0	10-9-0	12-8-0	22-17-0	W1	12/22/13 at Jax, W 20-16		
Kansas City Chiefs	1960	12-10-0	8-17-0	20-27-0	0-2	0-0	0-2	12-12-0	8-17-0	20-29-0	L2	10/6/13 at Ten, L 17-26		
Miami Dolphins	1966	8-7-0	7-11-0	15-18-0	0-0	1-0	1-0	8-7-0	8-11-0	16-18-0	W1	11/11/12 at Mia, W 37-3		
Minnesota Vikings	1974	3-1-0	1-7-0	4-8-0	0-0	0-0	0-0	3-1-0	1-7-0	4-8-0	L1	10/7/12 at Min, L 7-30		
New England Patriots	1960	10-7-0	5-15-1	15-22-1	0-0	1-1	1-1	10-7-0	6-16-1	16-23-1	L5	9/9/12 at Ten, L 13-34		
New Orleans Saints	1971	2-3-1	5-2-0	7-5-1	0-0	0-0	0-0	2-3-1	5-2-0	7-5-1	L1	12/11/11 at Ten, L 17-22		
New York Giants	1973	3-2-0	2-3-0	5-5-0	0-0	0-0	0-0	3-2-0	2-3-0	5-5-0	W5	9/26/10 at NYG, W 29-10		
New York Jets	1960	17-5-0	6-12-1	23-17-1	1-0	0-0	1-0	18-6-0	6-11-1	24-17-1	W2	9/29/13 at Ten, W 38-13		
Oakland Raiders	1960	15-11-0	5-12-0	20-23-0	0-0	0-4	0-4	15-11-0	5-16-0	20-27-0	W3	11/24/13 at Oak, W 23-19		
Philadelphia Eagles	1972	2-3-0	2-3-0	4-6-0	0-0	0-0	0-0	2-3-0	2-3-0	4-6-0	W4	10/24/10 at Ten, W 37-19		
Pittsburgh Steelers	1970	19-17-0	12-24-0	31-41-0	1-1	0-2	1-3	20-18-0	12-26-0	32-44-0	W2	9/8/13 at Pit, W 16-9		
St. Louis Rams	1973	3-3-0	2-3-0	5-6-0	0-0	0-0	0-1*	3-3-0	2-3-0	5-7-0*	W2	11/3/13 at StL, W 28-21		
San Diego Chargers	1960	11-9-0	3-16-1	14-25-1	1-0	2-1	3-1	12-9-0	5-17-1	17-26-1	W1	9/22/13 at Ten, W 20-17		
San Francisco 49ers	1970	2-5-0	3-3-0	5-8-0	0-0	0-0	0-0	2-5-0	3-3-0	5-8-0	L1	10/20/13 at Ten, L 17-31		
Seattle Seahawks	1977	3-3-0	2-7-0	5-10-0	1-0	0-0	1-0	4-3-0 2-7-0 6-		6-10-0	L1	10/13/13 at Sea, L 13-20		
Tampa Bay Buccaneers	1976	7-0-0	1-2-0	8-2-0	0-0	0-0	0-0	7-0-0	1-2-0	8-2-0	W1	11/27/11 at Ten, W 23-17		
Washington Redskins	1971	3-2-0	3-3-0	6-5-0	0-0	0-0	0-0	3-2-0	3-3-0	6-5-0	L1	11/21/10 at Ten, L 16-19 (OT)		

<sup>\*</sup> Series vs. St. Louis includes Super Bowl XXXIV loss in Atlanta, Ga.

**Notes:** The Cardinals were previously the Phoenix Cardinals (1988-93), St. Louis Cardinals (1960-87) and Chicago Cardinals (1920-59). The Bears were previously the Decatur Staleys (1920) and Chicago Staleys (1921). The Browns did not play from 1996-98 and rejoined league as expansion team in 1999. The Colts were previously the Baltimore Colts (1953-83). The Chiefs were previously the Dallas Texans (1960-62). The Patriots were previously the Boston Patriots (1960-70). The Jets were previously the New York Titans (1960-62). The Raiders (Oakland Raiders from 1960-81 and 1995-present) were previously the Los Angeles Raiders (1982-94). The Rams were previously the Cleveland Rams (1937-42, 1944-45) and Los Angeles Rams (1946-94).

### **TEAM-BY-TEAM RESULTS**

#### Oilers/Titans Home Stadium Dates

1960-64: Jeppesen Stadium, Houston 1965-67: Rice Stadium, Houston 1968-96: Astrodome, Houston 1997: Liberty Bowl, Memphis

1998: Vanderbilt Stadium, Nashville 1999-Present: LP Field, Nashville **Abbreviations** 

AFL Champ - AFL Championship game AFL Div - AFL Divisional playoff game WC - first round playoff game (Wild Card)

Div - Divisional playoff game Champ - AFC Championship game SB - Super Bowl XXXIV

|--|

### vs. ARIZONA CARDINALS

### Regular Season: 4-6 (Home 2-4, Away 2-2) • Playoffs: 0-0

Date	Site	W/L	Score	Date	Site	W/L	Score
11-1-70	St.L	L	0-44	11-29-09	Tenn	W	20-17
10-20-74	Hou	L	27-31	12-15-13	Tenn	L	34-37 OT
10-7-79	Hou	L	17-24				
10-27-85	St.L	W	20-10	Points: T	itans 2	19, C	ardinals 247
11-20-88	Hou	W	38-20	Longest 1	Win St	reak:	2 (1985-88)
12-4-94	Hou	L	12-30	Longest	Losing	Stre	ak: 3 (1970-79)
10-26-97	Ariz	W	41-14	At LP Fie	ld: 1-1		
10-23-05	Ariz	L	10-20	At Univ. o	of Pho	enix S	Stadium: 0-0



### vs. ATLANTA FALCONS

### Regular Season: 7-6 (Home 5-1, Away 2-5) • Playoffs: 0-0

Date	Site	W/L	Score	Date	Site	W/L	Score	Date	Site	W/L	Score	Points: Titans 306, Falcons 321
12-3-72	Atl	L	10-20	9-9-90	Atl	L	27-47	11-20-11	Atl	L	17-23	Longest Win Streak: 5 (1993-2007)
11-28-76	Hou	W	20-14	12-5-93	Hou	W	33-17					Longest Losing Streak: 3 (1978-84)
9-3-78	Atl	L	14-20	10-13-96	Atl	W	23-13					At LP Field: 2-0
11-29-81	Hou	L	27-31	12-19-99	Tenn	W	30-17					At Georgia Dome: 2-1
9-23-84	Atl	L	10-42	11-23-03	Atl	W	38-31					
10-25-87	Hou	W	37-33	10-7-07	Tenn	W	20-13					



### vs. BALTIMORE RAVENS

#### Regular Season: 9-8 (Home 5-4, Away 4-4) • Playoffs: 1-2 (Home 0-2, Away 1-0)

W				أنطنانا						,,	-, -, -, -, -, -, -, -, -, -, -, -, -, -			
Date	Site	W/L	Score	Date	Site	W/L	Score	Date	Site	W/L	Score	Points: Titans 334, Ravens 364		
9-15-96	Hou	W	29-13	12-5-99	Balt	L	14-41	1-3-04	Balt	W	20-17 (WC)	Longest Win Streak: 3 (1998-99)		
12-22-96	Balt	W	24-21 OT	10-22-00	Balt	W	14-6	9-18-05	Tenn	W	25-10	Longest Losing Streak: 5 (2000-02)		
9-21-97	Tenn	L	10-36	11-12-00	Tenn	L	23-24	11-12-06	Tenn	L	26-27	At LP Field: 3-5		
12-14-97	Balt	L	19-21	1-7-01	Tenn	L	10-24 (Div)	10-05-08	Balt	W	13-10	At M&T Bank Stadium: 4-3		
10-11-98	Balt	W	12-8	10-7-01	Balt	L	7-26	1-10-09	Tenn	L	10-13 (Div)	Series Sweeps: Titans (1996, 98);		
12-6-98	Tenn	W	16-14	11-12-01	Tenn	L	10-16	9-18-11	Tenn	W	26-13	Ravens (1997, 2001)		
10-10-99	Tenn	W	14-11	11-24-02	Balt	L	12-13							



### vs. BUFFALO BILLS

### Regular Season: 27-14 (Home 13-6, Away 14-8) • Playoffs: 1-2 (Home 1-0, Away 0-2)

Date	Site	W/L	Score	Date	Site	W/L	Score	Date	Site	W/L	Score
10-30-60	Buff	L	24-25	9-17-67	Buff	W	20-3	1-1-89	Buff	L	10-17 (Div)
12-11-60	Hou	W	31-23	10-29-67	Hou	W	10-3	9-24-89	Hou	L	41-47 OT
10-8-61	Hou	L	12-22	10-27-68	Buff	W	30-7	11-26-90	Hou	W	27-24
10-29-61	Buff	W	28-16	12-7-68	Hou	W	35-6	12-27-92	Hou	W	27-3
9-9-62	Buff	W	28-23	9-21-69	Buff	W	17-3	1-3-93	Buff	L	38-41 OT (WC)
10-7-62	Hou	W	17-14	10-5-69	Hou	W	28-14	10-11-93	Buff	L	7-35
9-28-63	Buff	W	31-20	12-12-71	Buff	W	20-14	9-18-94	Hou	L	7-15
10-20-63	Hou	W	28-14	11-10-74	Buff	W	21-9	12-24-95	Buff	W	28-17
10-11-64	Hou	L	17-48	9-19-76	Buff	W	13-3	11-23-97	Tenn	W	31-14
11-1-64	Buff	L	10-24	10-15-78	Hou	W	17-10	1-8-00	Tenn	W	22-16 (WC)
10-31-65	Buff	W	19-17	9-25-83	Buff	L	13-30	9-3-00	Buff	L	13-16
12-5-65	Hou	L	18-29	11-10-85	Buff	L	0-20	12-14-03	Tenn	W	28-26
9-25-66	Buff	L	20-27	12-21-86	Hou	W	16-7	12-24-06	Buff	W	30-29
11-20-66	Hou	L	20-42	9-20-87	Buff	L	30-34	11-15-09	Tenn	W	41-17

12-4-11 Buff W 23-17 10-21-12 Buff W 35-34 Points: Titans 981, Bills 875 Longest Win Streak: 10 (1967-78) Longest Losing Streak: 3 (last 1993-94)

Date

Site W/L Score

At LP Field: 3-0 overall (1-0 post) At Ralph Wilson Stadium: 6-7 overall (0-2 postseason)

**Series Sweeps:** Titans (1962, 63, 67, 68, 69); Bills (1964, 66)



### vs. CAROLINA PANTHERS

### Regular Season: 3-1 (Home 1-1, Away 2-0) • Playoffs: 0-0

Date	Site	W/L	Score	Total Points: Titans 93, Panthers 58
11-24-96	Hou	L	6-31	Longest Win Streak: 3 (2003-11)
10-19-03	Car	W	37-17	Longest Losing Streak: 1 (1996)
11-4-07	Tenn	W	20-7	At LP Field: 1-0
11-13-11	Car	W	30-3	At Bank of America Stadium: 2-0



### vs. CHICAGO BEARS

### Regular Season: 5-6 (Home 2-4, Away 3-2) • Playoffs: 0-0

Date	Site	W/L	Score	Date	Site	W/L	Score	Date	Site \
10-28-73	Chi	L	14-35	12-7-92	Hou	W	24-7	11-4-12	Tenn
11-6-77	Hou	W	47-0	10-22-95	Chi	L	32-35		
11-16-80	Chi	W	10-6	10-25-98	Tenn	L	20-23		
10-12-86	Hou	L	7-20	11-14-04	Tenn	L	17-19 OT		
10-15-89	Chi	W	33-28	11-9-08	Chi	W	21-14		

 ate
 Site
 W/L
 Score
 Tot

 -4-12
 Tenn
 L
 20-51
 Loi

Total Points: Titans 245, Bears 238 Longest Win Streak: 2 (last 1989-92) Longest Losing Streak: 3 (1995-04) At LP Field: 0-2 At Soldier Field: 3-2



### vs. CINCINNATI BENGALS Regular Season: 39-32-1 (Home 22-13-1, Away 17-19) • Playoffs: 0-1 (Home 0-0, Away 0-1)

Date S	Site	W/L	Score	Date	Site	W/L	Score	Date	Site	W/L	Score	Date	Site	W/L	Score
11-3-68	Cin	W	27-17	11-18-79	Hou	W	42-21	10-14-90	Hou	W	48-17	10-8-00	Cin	W	23-14
11-9-69 F	Hou	Τ	31-31	9-28-80	Cin	W	13-10	12-23-90	Cin	L	20-40	12-10-00	Tenn	W	35-3
10-4-70	Cin	W	20-13	10-26-80	Hou	W	23-3	1-6-91	Cin	L	14-41 (WC)	11-18-01	Cin	W	20-7
12-13-70 H	Hou	L	20-30	10-4-81	Hou	W	17-10	9-8-91	Cin	W	30-7	1-6-02	Tenn	L	21-23
10-31-71 H	Hou	W	10-6	11-1-81	Cin	L	21-34	10-27-91	Hou	W	35-3	10-27-02	Cin	W	30-24
11-21-71	Cin	L	13-28	9-12-82	Cin	L	6-27	10-11-92	Cin	W	38-24	10-31-04	Tenn	W	27-20
10-29-72 (	Cin	L	7-30	1-2-83	Hou	L	27-35	10-25-92	Hou	W	26-10	10-16-05	Tenn	L	23-31
12-17-72 H	Hou	L	17-61	11-6-83	Hou	L	14-55	10-24-93	Hou	W	28-12	11-25-07	Cin	L	6-35
9-23-73	Cin	L	10-24	11-20-83	Cin	L	10-38	11-14-93	Cin	W	38-3	9-14-08	Cin	W	24-7
12-16-73 H	Hou	L	24-27	10-7-84	Cin	L	3-13	9-25-94	Hou	W	20-13	11-6-11	Ten	L	17-24
10-27-74	Cin	W	21-34	10-28-84	Hou	L	13-31	11-13-94	Cin	L	31-34				
11-17-74 F	Hou	W	20-3	10-20-85	Hou	W	27-44	9-24-95	Cin	W	38-28	Total Poi	nts: Ti	tans 1	1,694, Bengals
10-5-75 H	Hou	L	19-21	12-1-85	Cin	L	27-45	11-12-95	Hou	L	25-32	1,701			
11-30-75	Cin	L	19-23	10-19-86	Cin	L	28-31	10-6-96	Cin	W	30-27 OT	Longest 1	Win St	treak:	7 (last 1998-01)
10-24-76 H	Hou	L	7-27	11-9-86	Hou	W	32-28	12-15-96	Hou	L	13-21	Longest	Losing	g Stre	eak: 7 (1981-84)
11-14-76	Cin	L	27-31	11-1-87	Cin	W	31-29	10-12-97	Tenn	W	30-7	At LP Fie	ld: 3-3	3	
10-30-77	Cin	L	10-13 OT	12-27-87	Hou	W	21-17	12-4-97	Cin	L	14-41	At Paul B	rown	Stadi	um: 4-1
12-18-77 H	Hou	W	21-16	10-23-88	Cin	L	21-44	9-6-98	Cin	W	23-14	Series Sv	veeps	: Titar	ns (1974, 79, 80,
10-29-78	Cin	L	13-28	12-11-88	Hou	W	41-6	10-18-98	Tenn	W	44-14	87, 91, 92	2, 93, 9	8, 99	, 00); Bengals
11-26-78 H	Hou	W	17-10	11-13-89	Hou	W	26-24	9-12-99	Tenn	W	36-35	(1972, 73	, 75, 7	6, 82,	83, 84)
9-23-79	Cin	W	30-27 OT	12-17-89	Cin	L	7-61	11-14-99	Cin	W	24-14				



### vs. CLEVELAND BROWNS Regular Season: 28-33 (Home 13-18, Away 15-15) • Playoffs: 1-0 (Home 0-0, Away 1-0)

Date	Site	W/L	Score	Date	Site	W/L	Score	Date	Site	W/L	Score	Date	Site	W/L	Score
11-22-70	Clev	L	14-28	9-30-79	Hou	W	31-10	12-18-88	Clev	L	23-28	11-19-00	Tenn	W	24-10
12-7-70	Hou	L	10-21	12-2-79	Clev	L	7-14	12-24-88	Clev	W	24-23 (WC)	12-17-00	Clev	W	24-0
9-19-71	Clev	L	0-31	9-15-80	Clev	W	7-16	10-29-89	Clev	L	17-28	12-2-01	Clev	W	31-15
11-28-71	Hou	L	24-27	11-30-80	Hou	L	14-17	12-23-89	Hou	L	20-24	12-30-01	Tenn	L	38-41
10-22-72	Hou	L	17-23	9-13-81	Clev	W	9-3	11-18-90	Clev	W	35-23	9-22-02	Tenn	L	28-31 OT
11-5-72	Clev	L	0-20	12-3-81	Hou	W	17-13	12-9-90	Hou	W	58-14	11-6-05	Clev	L	14-20
10-21-73	Clev	L	13-42	12-26-82	Hou	L	14-20	11-17-91	Hou	W	28-24	12-7-08	Tenn	W	28-9
11-11-73	Hou	L	13-23	10-30-83	Clev	L	19-25 OT	12-15-91	Clev	W	17-14	10-2-11	Clev	W	31-13
9-22-74	Clev	L	7-20	12-11-83	Hou	W	27-34	11-8-92	Hou	L	14-24				
12-15-74	Hou	W	24-28	11-25-84	Clev	L	10-27	12-20-92	Clev	W	17-14	Total Poi	nts: Ti	tans 1	,208, Browns
10-12-75	Clev	W	10-40	12-16-84	Hou	L	20-27	11-21-93	Clev	W	27-20	1,218			
12-21-75	Hou	W	10-21	10-13-85	Hou	L	6-21	12-12-93	Hou	W	19-17	Longest	Win S	treak:	6 (1995-01)
11-7-76	Hou	L	7-21	12-15-85	Clev	L	21-28	10-13-94	Hou	L	8-11	Longest	Losing	g Stre	ak: 9 (1970-74)
12-5-76	Clev	L	10-13	9-14-86	Hou	L	20-23	11-27-94	Clev	L	10-34	At LP Fie	ld: 3-2	2	
10-16-77	Hou	L	23-24	11-30-86	Clev	L	10-13 OT	9-17-95	Hou	L	7-14	At Clevel	and B	rown	s Stadium: 4-1
12-11-77	Clev	W	15-19	10-11-87	Clev	W	15-10	11-5-95	Clev	W	37-10	Series Sv	veeps	: Titar	ns (1975, 78, 81,
10-1-78	Clev	W	13-16	11-22-87	Hou	L	7-40	9-19-99	Tenn	W	26-9	90, 91, 93	3, 99, 0	00); Br	owns (1970, 71,
11-5-78	Hou	W	10-14	11-7-88	Hou	W	24-17	11-28-99	Clev	W	33-21	72, 73, 76	8, 84, 8	35, 86	, 89, 94)



## vs. DALLAS COWBOYS

### Regular Season: 6-7 (Home 2-4, Away 4-3) • Playoffs: 0-0

Date	Site	W/L	Score	Date	Site	W/L	Score	
12-20-70	Dal	L	10-52	9-11-94	Dal	L	17-20	
11-24-74	Hou	L	0-10	11-27-97	Dal	W	27-14	
11-22-79	Dal	W	30-24	12-25-00	Tenn	W	31-0	
12-13-82	Hou	L	7-37	9-15-02	Dal	L	13-21	
9-29-85	Hou	L	10-17	10-1-06	Tenn	L	14-45	
11-24-88	Dal	W	25-17	10-10-10	Dal	W	34-27	
11-10-91	Hou	W	26-23 OT					

Total Points: Titans 244, Cowboys 307 Longest Win Streak: 2 (last 1997-00) Longest Losing Streak: 2 (last 2002-06)

At LP Field: 1-1 At Cowboys Stadium: 1-0



### vs. DENVER BRONCOS Regular Season: 21-15-1 (Home 14-6, Away 7-9-1) • Playoffs: 1-2 (Home 1-0, Away 0-2)

Date	Site	W/L	Score	Date	Site	W/L	Score	Date	Site	W/L	Score
11-6-60	Den	W	45-25	10-2-66	Den	L	38-40	11-2-80	Den	W	20-16
11-20-60	Hou	W	20-10	10-1-67	Hou	W	10-6	10-9-83	Hou	L	14-26
11-5-61	Den	W	55-13	11-12-67	Den	W	20-18	10-6-85	Den	L	20-31
11-26-61	Hou	W	45-14	11-17-68	Hou	W	38-17	10-4-87	Den	W	40-10
10-21-62	Den	L	10-20	10-26-69	Hou	W	24-21	1-10-87	Den	L	10-34 (Div)
12-2-62	Hou	W	34-17	11-16-69	Den	Τ	20-20	10-6-91	Hou	W	42-14
9-14-63	Hou	W	14-20	11-29-70	Hou	W	31-21	1-4-92	Den	L	24-26 (Div)
10-13-63	Den	W	33-24	9-17-72	Den	L	17-30	10-18-92	Den	L	21-27
9-27-64	Den	W	38-17	10-14-73	Hou	L	20-48	11-26-95	Hou	W	42-33
12-20-64	Hou	W	34-15	12-8-74	Den	L	14-38	12-25-04	Tenn	L	16-37
10-17-65	Den	L	17-28	10-10-76	Hou	W	17-3	11-19-07	Den	L	20-34
11-14-65	Hou	L	21-31	12-4-77	Hou	L	14-24	10-3-10	Tenn	L	20-26
9-3-66	Hou	W	45-7	12-23-79	Hou	W	13-7 (WC)	9-25-11	Tenn	W	17-14

12-8-13 Den L 28-51 **Total Points:** Titans 1,027, Broncos 907

Site W/L Score

Longest Win Streak: 5 (1962-65) Longest Losing Streak: 3 (1972-74,

2004-10) At LP Field: 1-2 At Invesco Field: 0-2

**Series Sweeps:** Titans (1960, 61, 63, 64, 67, 68); Broncos (1965)



### vs. DETROIT LIONS

### Regular Season: 8-3 (Home 5-2, Away 3-1) • Playoffs: 0-0

Date	Site	W/L	Score	
10-17-71	Hou	L	7-31	
10-26-75	Hou	W	24-8	
11-13-83	Hou	W	27-17	
10-5-86	Det	L	13-24	
11-5-89	Hou	W	35-31	
11-26-92	Det	W	24-21	

	Date	Site	W/L	Score
-	12-10-95	Hou	L	17-24
	10-21-01	Det	W	27-24
	1-2-05	Tenn	W	24-19
	11-27-08	Det	W	47-10
(	9-23-12	Tenn	W	44-41 OT

Total Points: Titans 289, Lions 250 Longest Win Streak: 4 (2001-12) Longest Losing Streak: 1 (last 1995)

At LP Field: 2-0 At Ford Field: 1-0



### vs. GREEN BAY PACKERS

### Regular Season: 6-5 (Home 2-3, Away 4-2) • Playoffs: 0-0

Date	Site	W/L	Score
11-19-72	Hou	L	10-23
9-25-77	GB	W	16-10
12-14-80	GB	W	22-3
9-4-83	Hou	L	38-41 OT
9-7-86	GB	W	31-3
12-13-92	Hou	L	14-16

Date	Site	W/L	Score
12-20-98	GB	L	22-30
12-16-01	Tenn	W	26-20
10-11-04	GB	W	48-27
11-02-08	Tenn	W	19-16 OT
12-23-12	GB	L	7-55

Total Points: Titans 253, Packers

244

Longest Win Streak: 3 (last 2001-08) Longest Losing Streak: 2 (1992-98)

At LP Field: 2-0 At Lambeau Field: 4-2



### vs. HOUSTON TEXANS

### Regular Season: 15-9 (Home 8-4, Away 7-5) • Playoffs: 0-0

Date	Site	VV/L	Score	
11-10-02	Tenn	W	17-10	
12-29-02	Hou	W	13-3	
10-12-03	Tenn	W	38-17	
12-21-03	Hou	W	27-24	
10-17-04	Tenn	L	10-20	
11-28-04	Hou	L	21-31	
10-9-05	Hou	W	34-20	
12-11-05	Tenn	W	13-10	

Cita W/I Coore

Date	Site	W/L	Score
10-29-06	Tenn	W	28-22
12-10-06	Hou	W	26-20 OT
10-21-07	Hou	W	38-36
12-2-07	Tenn	W	28-20
9-21-08	Tenn	W	31-12
12-14-08	Hou	L	12-13
9-20-09	Tenn	L	31-34
11-23-09	Hou	W	20-17

Date	Site	W/L	Score
11-28-10	Hou	L	0-20
12-19-10	Tenn	W	31-17
10-23-11	Tenn	L	7-41
1-1-12	Hou	W	23-22
9-30-12	Hou	L	14-38
12-2-12	Tenn	L	10-24
9-15-13	Hou	L	24-30 OT
12-29-13	Tenn	W	16-10

Total Points: Titans 512, Texans 511 Longest Win Streak: 7 (2005-08) Longest Losing Streak: 3 (2012-13) At LP Field: 8-4 At Reliant Stadium: 7-5 Series Sweeps: Titans (2002, 03, 05,

06, 07); Texans (2004, 12)



### vs. INDIANAPOLIS COLTS

### Regular Season: 13-25 (Home 7-10, Away 6-15) • Playoffs: 1-0 (Home 0-0, Away 1-0)

Date	Site	W/L	Score
10-11-70	Hou	L	20-24
11-4-73	Balt	W	31-27
11-1-76	Balt	L	14-38
10-14-79	Balt	W	28-16
9-21-80	Hou	W	21-16
12-18-83	Balt	L	10-20
9-9-84	Hou	L	21-35
12-22-85	Ind	L	16-34
11-23-86	Hou	W	31-17
11-29-87	Ind	L	27-51
9-4-88	Ind	W	17-14 OT
9-23-90	Hou	W	24-10
9-13-92	Ind	W	20-10

Date	Site	W/L	Score
9-4-94	Ind	L	21-45
1-16-00	Ind	W	19-16 (Div)
11-3-02	Ind	W	23-15
12-8-02	Tenn	W	27-17
9-14-03	Ind	L	7-33
12-7-03	Tenn	L	27-29
9-19-04	Tenn	L	17-31
12-5-04	Ind	L	24-51
10-2-05	Tenn	L	10-31
12-4-05	Ind	L	3-35
10-8-06	Ind	L	13-14
12-3-06	Tenn	W	20-17
9-16-07	Tenn	L	20-22

Date	Site	W/L	Score
12-30-07	Ind	W	16-10
10-27-08	Tenn	W	31-21
12-28-08	Ind	L	0-23
10-11-09	Tenn	L	9-31
12-06-09	Ind	L	17-27
12-9-10	Tenn	L	28-30
1-2-11	Ind	L	20-23
10-30-11	Tenn	W	27-10
12-18-11	Ind	L	13-27
10-28-12	Tenn	L	13-19 OT
12-9-12	Ind	L	23-27
11-14-13	Tenn	L	27-30
12-1-13	Ind	L	14-22

Total Points: Titans 749, Colts 968 Longest Win Streak: 3 (last 1999-02) Longest Losing Streak: 7 (2003-06) At LP Field: 4-8 At RCA Dome: 5-8 At Lucas Oil Stadium: 0-6 Series Sweeps: Titans (2002); Colts (2003, 04, 05, 09, 10, 12, 13)



### vs. JACKSONVILLE JAGUARS

Date

### Regular Season: 21-17 (Home 10-9, Away 11-8) • Playoffs: 1-0 (Home 0-0, Away 1-0)

Date	Site	W/L	Score
9-3-95	Jax	W	10-3
10-1-95	Hou	L	17-16
9-8-96	Jax	W	34-27
12-8-96	Hou	L	17-23
11-2-97	Tenn	L	24-30
11-16-97	Jax	L	9-17
9-27-98	Tenn	L	22-27
12-13-98	Jax	W	16-13
9-26-99	Jax	W	20-19
12-26-99	Tenn	W	41-14
1-23-00	Jax	W	33-14 (Champ)
10-16-00	Tenn	W	27-13

11-26-00	Jax	L	13-16	
9-23-01	Jax	L	6-13	
11-4-01	Tenn	W	28-24	
10-13-02	Tenn	W	23-14	
12-22-02	Jax	W	28-10	
10-28-03	Jax	W	30-17	
11-16-03	Tenn	W	10-3	
9-26-04	Tenn	L	15-12	
11-21-04	Jax	W	18-15	
11-20-05	Tenn	L	28-31	
1-1-06	Jax	L	13-40	
11-5-06	Jax	L	7-37	

Site W/L Score

Date	Site	W/L	Score
12-17-06	Tenn	W	24-17
9-9-07	Jax	W	13-10
11-11-07	Tenn	L	13-28
9-7-08	Tenn	W	17-10
11-16-08	Jax	W	24-14
10-4-09	Jax	L	17-37
11-1-09	Tenn	W	30-13
10-18-10	Jax	W	30-3
12-5-10	Tenn	L	6-17
9-11-11	Jax	L	14-16
12-24-11	Tenn	W	23-17
11-25-12	Jax	L	19-24

Date	Site	W/L	Score	
12-30-12	Tenn	W	38-20	
11-10-13	Tenn	L	27-29	
12-22-13	Jax	W	20-16	

Longest Win Streak: 5 (last 2001-03) Longest Losing Streak: 4 (1996-98) At LP Field: 10-5 At EverBank Field: 12-8 Series Sweeps: Titans (1999, 02, 08); Jaguars (1997, 05)

Total Points: Titans 800, Jaguars 723



### vs. KANSAS CITY CHIEFS

Regular Season: 20-27 (Home 12-10, Away 8-17) • Playoffs: 0-2 (Home 0-2, Away 0-0)

Date	Site	W/L	Score	Date	Site	W/L	Score	Date	Site	W/L	Score	Date	Site	W/L	Score
10-16-60	Hou	W	20-10	10-30-66	KC	L	23-48	10-12-80	KC	L	20-21	11-19-95	KC	L	13-20
12-04-60	Dal	L	0-24	9-09-67	Hou	L	20-25	11-15-81	KC	L	10-23	9-01-96	Hou	L	19-20
10-01-61	Dal	L	21-26	10-22-67	KC	W	24-19	10-23-83	Hou	L	10-13	9-10-00	Ten	W	17-14
10-22-61	Hou	W	38-7	9-09-68	Hou	L	21-26	11-11-84	KC	W	17-16	12-13-04	Ten	L	38-49
10-28-62	Hou	L	7-31	11-28-68	KC	L	10-24	11-03-85	Hou	W	23-20	12-16-07	KC	W	26-17
11-04-62	Dal	W	14-6	10-12-69	KC	L	0-24	9-21-86	KC	L	13-27	10-19-08	KC	W	34-10
12-23-62	Hou	L	17-20 (AFL	11-08-70	KC	L	9-24	10-09-88	Hou	W	7-6	12-26-10	KC	L	14-34
			Champ)	9-26-71	Hou	L	16-20	11-26-89	KC	L	0-34	10-6-13	Tenn	L	17-26
10-06-63	KC	L	7-28	11-18-73	KC	L	14-38	12-16-90	KC	W	27-10				
10-27-63	Hou	W	28-7	9-29-74	Hou	L	7-17	9-16-91	Hou	W	17-7	Total Poi	nts: Ti	tans 8	376, Chiefs 1,07
10-04-64	KC	L	7-28	11-02-75	KC	W	17-13	9-20-92	Hou	W	23-20	Longest	Win S	treak:	4 (last 1990-93
11-22-64	Hou	L	19-28	11-27-77	Hou	W	34-20	9-12-93	Hou	W	30-0	Longest	Losin	g Stre	ak: 7 (1968-74
10-24-65	Hou	W	38-36	9-10-78	KC	W	20-17	1-16-94	Hou	L	20-28 (Div)	At LP Fie	ld: 1-2	2	
11-28-65	KC	L	21-52	9-16-79	Hou	W	20-6	12-18-94	KC	L	9-31	At Arrow	head	Stadio	u <b>m:</b> 6-8



### vs. MIAMI DOLPHINS

### Regular Season: 15-18 (Home 8-7, Away 7-11) • Playoffs: 1-0 (Home 0-0, Away 1-0)

Date	Site	W/L	Score	Date	Site	W/L	Score	Date	Site	W/L	Score	Total Points: Titans 642, Dolphins
10-23-66	Hou	L	13-20	11-20-78	Hou	W	35-30	9-7-97	Mia	L	13-16 OT	621
12-18-66	Mia	L	28-29	12-24-78	Mia	W	17-9 (WC)	11-7-99	Mia	L	0-17	Longest Win Streak: 3 (1967-68,
12-3-67	Hou	W	17-14	11-5-79	Mia	W	9-6	9-9-01	Tenn	L	23-31	78-79)
12-23-67	Mia	W	41-10	9-20-81	Hou	L	10-16	11-9-03	Tenn	W	31-7	Longest Losing Streak: 5 (1992-01)
9-14-68	Mia	W	24-10	12-4-83	Hou	L	17-24	9-11-04	Mia	W	17-7	At LP Field: 2-1
10-6-68	Hou	L	7-24	10-14-84	Mia	L	10-28	12-24-05	Mia	L	10-24	At Dolphin Stadium: 3-6
9-28-69	Hou	W	22-10	9-8-85	Hou	W	26-23	9-24-06	Mia	L	10-13	Series Sweeps: Titans (1967, 69);
11-23-69	Mia	W	32-7	11-2-86	Mia	L	7-28	12-20-09	Tenn	W	27-24 OT	Dolphins (1966)
9-27-70	Hou	L	10-20	10-1-89	Hou	W	39-7	11-14-10	Mia	L	17-29	
9-24-72	Mia	L	13-34	10-20-91	Mia	W	17-13	11-11-12	Mia	W	37-3	
11-16-75	Hou	W	20-19	11-22-92	Mia	L	16-19					
10-2-77	Mia	L	7-27	11-17-96	Hou	L	20-23					



### vs. MINNESOTA VIKINGS

### Regular Season: 4-8 (Home 3-1, Away 1-7) • Playoffs: 0-0

Date	Site	W/L	Score	Date	Site	W/L	Score	Total Points: Titans 188, Vikings 320
10-13-74	Min	L	10-51	10-8-95	Min	L	17-23	Longest Win Streak: 1 (last 2008)
12-21-80	Hou	W	20-16	12-26-98	Tenn	L	16-26	Longest Losing Streak: 4 (1995-04)
10-16-83	Min	L	14-34	12-9-01	Min	L	24-42	At LP Field: 1-0
12-14-86	Hou	W	23-10	10-24-04	Min	L	3-20	At Metrodome: 1-6
9-10-89	Min	L	7-38	9-28-08	Tenn	W	30-17	
11-15-92	Min	W	17-13	10-7-12	Min	L	7-30	



### vs. NEW ENGLAND PATRIOTS Regular Season: 15-22-1 (Home 10-7, Away 5-15-1) • Playoffs: 1-1 (Home 0-0, Away 1-1)

Date	Site	W/L	Score	Date	Site	W/L	Score	Date	Site	W/L	Score	Date	Site \	N/L	Score
11-25-60	NE	W	24-10	11-13-66	Hou	L	14-38	10-18-81	NE	L	10-38	9-9-12	Tenn	L	13-34
12-18-60	Hou	W	37-21	11-5-67	NE	L	7-18	11-28-82	NE	L	21-29				
10-13-61	NE	Т	31-31	11-26-67	Hou	W	27-6	10-18-87	Hou	L	7-21	Total Po	ints: Tita	ans 8	07, Patriots 991
11-12-61	Hou	W	27-15	10-13-68	NE	W	16-0	9-25-88	Hou	W	31-6	Longest	Win Str	eak:	4 (1975-80)
9-16-62	NE	L	21-34	12-15-68	Hou	W	45-17	10-8-89	NE	L	13-23	Longest	Losing	Stre	ak: 5 (2003-12)
11-18-62	Hou	W	21-17	11-2-69	NE	L	0-24	9-22-91	NE	L	20-24	At LP Fi	eld: 1-2		
11-1-63	NE	L	3-45	12-14-69	Hou	W	23-27	10-17-93	NE	W	28-14	At Gillet	te Stadiı	um: (	0-3
12-8-63	Hou	L	28-46	11-7-71	NE	L	20-28	9-20-98	NE	L	16-27	Series S	weeps:	Titan	s (1960, 68);
11-6-64	NE	L	24-25	11-25-73	Hou	L	0-32	12-16-02	Tenn	W	24-7	Patriots (	1963, 64	1, 66)	)
11-29-64	Hou	L	17-34	9-21-75	NE	W	7-0	10-5-03	NE	L	30-38				
9-19-65	Hou	W	10-31	11-12-78	NE	W	26-23	1-10-04	NE	L	14-17 (Div)				
12-18-65	NE	L	14-42	12-31-78	NE	W	31-14 (Div)	12-31-06	Tenn	L	23-40				
9-25-66	NE	L	21-27	11-10-80	Hou	W	38-34	10-18-09	NE	L	0-59				



### vs. NEW ORLEANS SAINTS

### Regular Season: 7-5-1 (Home 2-3-1, Away 5-2) • Playoffs: 0-0

7,00												
Date	Site	W/L	Score	Date	Site	W/L	Score	Date	Site W	//L	Score	Total Points: Titans 279, Sain
10-3-71	Hou	Т	13-13	10-21-90	Hou	W	23-10	12-11-11	Tenn I	L	17-22	Longest Win Streak: 4 (1996
10-3-76	NO	W	31-26	9-5-93	NO	L	21-33					Longest Losing Streak: 3 (1
12-10-78	NO	W	17-12	11-10-96	NO	W	31-14					At LP Field: 1-1
11-22-81	Hou	L	24-27	10-17-99	NO	W	24-21					At Superdome: 5-2
9-30-84	Hou	L	10-27	9-21-03	Tenn	W	27-12					
12-13-87	NO	- 1	10-24	9-24-07	NO	\//	31-14					



### vs. NEW YORK GIANTS

### Regular Season: 5-5 (Home 3-2, Away 2-3) • Playoffs: 0-0

Date	Site	W/L	Score	Date	Site	W/L	Score	
9-16-73	NY	L	14-34	11-9-97	Tenn	W	10-6	
12-5-82	NY	L	14-17	10-1-00	Tenn	W	28-14	
12-8-85	Hou	L	14-35	12-1-02	NY	W	32-29 OT	
12-21-91	NY	L	20-24	11-26-06	Tenn	W	24-21	
11-21-94	Hou	L	10-13	9-26-10	NY	W	29-10	

Total Points: Titans 195, Giants 203 Longest Win Streak: 5 (1997-10) Longest Losing Streak: 5 (1973-94)

At LP Field: 2-0 At Giants Stadium: 1-2 At MetLife Stadium: 1-0



### vs. NEW YORK JETS

### Regular Season: 23-17-1 (Home 17-5, Away 6-12-1) • Playoffs: 1-0 (Home 1-0, Away 0-0)

Date	Site	W/L	Score	Date	Site	W/L	Score	Date	Site	W/L	Score	Total Points:
10-9-60	Hou	W	27-21	10-15-67	NY	Т	28-28	10-13-91	NY	W	23-20	Longest Win S
10-23-60	NY	W	42-28	10-20-68	Hou	L	14-20	12-29-91	Hou	W	17-10 (WC)	96)
11-19-61	Hou	W	49-13	11-10-68	NY	L	7-26	1-2-94	Hou	W	24-0	Longest Losir
12-10-61	NY	W	48-21	10-20-69	NY	L	17-26	12-24-94	Hou	W	24-10	At LP Field: 3-
10-14-62	Hou	W	56-17	12-6-69	Hou	L	26-34	12-17-95	Hou	W	23-6	At Giants Stac
12-15-62	NY	W	44-10	10-1-72	Hou	W	26-20	12-1-96	NY	W	35-10	At MetLife Sta
9-22-63	NY	L	17-24	11-3-74	NY	W	27-22	11-22-98	Tenn	L	3-24	Series Sweeps
11-10-63	Hou	W	31-27	9-18-77	Hou	W	20-0	12-1-03	NY	L	17-24	62); Jets (1968
10-17-64	NY	L	21-24	10-28-79	Hou	W	27-24	9-10-06	Tenn	L	16-23	
12-13-64	Hou	W	33-17	11-23-80	NY	L	28-31 OT	12-23-07	Tenn	W	10-6	
9-12-65	Hou	W	27-21	9-27-81	NY	L	17-33	11-23-08	Tenn	L	13-34	
11-21-65	NY	L	14-41	11-18-84	Hou	W	31-20	9-27-09	NY	L	17-24	
9-18-66	NY	L	13-52	9-18-88	NY	L	3-45	12-17-12	Tenn	W	14-10	
10-16-66	Hou	W	24-0	10-28-90	Hou	L	12-17	10-6-13	Tenn	W	38-13	

Titans 1,003, Jets 876 Streak: 6 (last 1991sing Streak: 4 (1968-69) adium: 2-3 tadium: 0-0 ps: Titans (1960, 61,

68, 69)



### vs. OAKLAND RAIDERS

### Regular Season: 20-23 (Home 15-11, Away 5-12) • Playoffs: 0-4 (Home 0-0, Away 0-4)

Date	Site	W/L	Score	Date	Site	W/L	Score	Date	Site	W/L	Score	Date	Site	W/L	Score
9-11-60	Oak	W	37-22	12-31-67	Oak	L	7-40 (AFL	9-11-83	LA	L	6-20	10-28-07	Tenn	W	13-9
9-25-60	Hou	L	13-14				Champ)	9-2-84	Hou	L	14-24	9-12-10	Tenn	W	38-13
9-9-61	Hou	W	55-0	9-29-68	Hou	L	15-24	10-26-86	Hou	L	17-28	11-24-13	Oak	W	23-19
12-17-61	Oak	W	47-16	9-14-69	Oak	L	17-21	9-11-88	Hou	W	38-35				
11-11-62	Oak	W	28-20	12-21-69	Oak	L	7-56 (AFL Div)	11-19-89	Hou	W	23-7	Total Poi	nts: Ti	tans 1	1,064, Raiders
12-9-62	Hou	W	32-17	11-14-71	Oak	L	21-41	9-1-91	Hou	W	47-17	1,133			
9-7-63	Hou	L	13-24	10-9-72	Hou	L	0-34	10-30-94	LA	L	14-17	Longest	Win S	treak:	4 (1961-62)
12-22-63	Oak	L	49-52	12-2-73	Hou	L	6-17	8-31-97	Tenn	W	24-21 OT	Longest	Losing	Stre	ak: 9 (1966-73)
9-19-64	Hou	W	42-28	12-14-75	Hou	W	27-26	12-9-99	Tenn	W	21-14	At LP Fie	eld: 4-1		,
11-15-64	Oak	L	10-20	9-26-76	Hou	L	13-14	12-22-01	Oak	W	13-10	At Oakla	nd-Ala	meda	a County Coli-
9-26-65	Oak	L	17-21	11-13-77	Oak	L	29-34	9-29-02	Oak	L	25-52	seum: 2-	11		-
11-7-65	Hou	L	21-33	10-8-78	Oak	L	17-21	1-19-03	Oak	L	24-41 (Champ)	Series S	weeps	: Titar	ns (1961,62);
9-10-66	Hou	W	31-0	11-11-79	Hou	W	31-17	9-7-03	Tenn	W	25-20	Raiders (	1963, 6	35)	,
11-6-66	Oak	L	23-38	12-28-80	Oak	L	7-27 (WC)	12-19-04	Oak	L	35-40	`			
12-10-67	Hou	- 1	7-19	11-8-81	Hou	W	17-16	10-30-05	Tenn	- 1	25-34				



### vs. PHILADELPHIA EAGLES

### Regular Season: 4-6 (Home 2-3, Away 2-3) • Playoffs: 0-0

Date	Site	W/L	Score	Date	Site	W/L	Score	
11-12-72	Hou	L	17-18	10-24-94	Phil	L	6-21	
12-16-79	Hou	L	20-26	12-3-00	Phil	W	15-13	
12-19-82	Phil	L	14-35	9-8-02	Tenn	W	27-24	
10-2-88	Phil	L	23-32	11-19-06	Phil	W	31-13	
12-2-91	Hou	L	6-13	10-24-10	Tenn	W	37-19	

Total Points: Titans 196, Eagles 214 Longest Win Streak: 4 (2000-10) Longest Losing Streak: 6 (1972-94) At LP Field: 2-0

At Lincoln Financial Field: 1-0



#### vs. PITTSBURGH STEELERS Regular Season: 31-41 (Home 19-17, Away 12-24) • Playoffs: 1-3 (Home 1-1, Away 0-2)

Date	Site	W/L	Score	Date	Site	W/L	Score	Date	Site	W/L	Score	Date	Site	W/L	Score
9-20-70	Pitt	W	19-7	9-7-80	Pitt	L	17-31	11-24-91	Pitt	L	14-26	11-17-02	Tenn	W	31-23
10-18-70	Hou	L	3-7	12-4-80	Hou	W	6-0	12-8-91	Hou	W	31-6	1-11-03	Tenn	W	34-31 OT (Div)
10-24-71	Pitt	L	16-23	10-26-81	Pitt	L	13-26	9-6-92	Hou	L	24-29	9-28-03	Pitt	W	30-13
12-5-71	Hou	W	29-3	12-20-81	Hou	W	21-20	11-1-92	Pitt	L	20-21	9-11-05	Pitt	L	7-34
10-15-72	Pitt	L	7-24	11-21-82	Hou	L	10-24	11-28-93	Hou	W	23-3	12-21-08	Tenn	W	31-14
12-10-72	Hou	L	3-9	9-18-83	Hou	L	28-40	12-19-93	Pitt	W	26-17	9-10-09	Pitt	L	10-13 OT
9-30-73	Hou	L	7-36	10-2-83	Pitt	L	10-17	10-3-94	Pitt	L	14-30	9-19-10	Tenn	L	11-19
12-9-73	Pitt	L	7-33	11-4-84	Pitt	L	7-35	11-6-94	Hou	L	9-12 OT	10-9-11	Pitt	L	17-38
10-6-74	Hou	L	7-13	12-2-84	Hou	W	23-20 OT	9-10-95	Hou	L	17-34	10-11-12	Tenn	W	26-23
12-1-74	Pitt	W	13-10	9-22-85	Pitt	L	0-20	12-3-95	Pitt	L	7-21	9-8-13	Pit	W	16-9
11-9-75	Pitt	L	17-24	11-17-85	Hou	L	7-30	9-29-96	Pitt	L	16-30				
11-24-75	Hou	L	9-32	9-28-86	Hou	L	16-22 OT	10-20-96	Hou	W	23-13	Total Poi	nts: Ti	ans 1	1,328, Steelers
11-21-76	Pitt	L	16-32	11-16-86	Pitt	L	10-21	9-28-97	Pitt	L	24-37	1,597			
12-11-76	Hou	L	0-21	11-15-87	Pitt	W	23-3	12-21-97	Tenn	W	16-6	Longest	Win St	reak:	7 (1997-00)
10-9-77	Hou	W	27-10	12-20-87	Hou	W	24-16	11-1-98	Pitt	W	41-31	Longest	Losing	y Stre	ak: 5 (last
10-23-77	Pitt	L	10-27	10-16-88	Pitt	W	34-14	11-15-98	Tenn	W	23-14	1994-96)			
10-23-78	Pitt	W	24-17	12-4-88	Hou	L	34-37	11-21-99	Tenn	W	16-10	At LP Fie	ld: 6-2		
12-3-78	Hou	L	3-13	10-22-89	Hou	W	27-0	1-2-00	Pitt	W	47-36	At Heinz	Field:	2-4	
1-7-79	Pitt	L	5-34 (Champ)	12-3-89	Pitt	W	23-16	9-24-00	Pitt	W	23-20	Series S	veeps:	Titar	ns (1987, 89, 93,
9-9-79	Pitt	L	7-38	12-31-89	Hou	L	26-23 OT (WC)	11-5-00	Tenn	W	9-7	98, 99, 00	); Stee	elers (	1972, 73, 75,
12-10-79	Hou	W	20-17	9-16-90	Pitt	L	9-20	10-29-01	Pitt	L	7-34	76, 83, 85	5, 86, 9	2, 94	, 95, 01)
1-6-80	Pitt	L	13-27 (Champ)	12-30-90	Hou	W	34-14	11-25-01	Tenn	L	24-34				



### vs. ST. LOUIS RAMS

### Regular Season: 5-6 (Home 3-3, Away 2-3) • Playoffs: 0-1 (Neutral Site 0-1)

Date	Site	W/L	Score	Date	Site	W/L	Score
10-7-73	Hou	L	26-31	9-26-93	Hou	L	28-13
9-24-78	Hou	L	6-10	10-31-99	Tenn	W	24-21
9-6-81	LA	W	27-20	1-30-00	Atl	L	16-23 (SB 34)
12-9-84	LA	L	16-27	9-25-05	St.L	L	27-31
9-13-87	Hou	W	20-16	12-13-09	Tenn	W	47-7
11-4-90	LA	L	13-17	11-3-13	StL	W	28-21

Total Points: Titans 263, Rams 252 Longest Win Streak: 2 (2009-13) Longest Losing Streak: 2 (last

2000-05) **At LP Field:** 2-0

At Edward Jones Dome: 1-1



## vs. SAN DIEGO CHARGERS Regular Season: 14-25-1 (Home 11-9, Away 3-16-1) • Playoffs: 3-1 (Home 1-0, Away 2-1)

Date	Site	W/L	Score	Date	Site	W/L	Score	Date	Site	W/L	Score	Date	Site W/L Score
9-18-60	Hou	W	38-28	12-12-65	Hou	L	26-37	11-24-85	Hou	W	37-35	9-22-13	Tenn W 20-17
11-13-60	LA	L	21-24	12-4-66	Hou	L	22-28	12-7-86	SD	L	0-27		
1-1-61	Hou	W	24-16 (AFL	9-24-67	SD	L	3-13	12-6-87	Hou	W	33-18	Total Po	ints: Titans 924, Chargers
			Champ)	12-16-67	Hou	W	17-24	9-17-89	SD	W	34-27	1,075	
9-24-61	SD	L	24-34	9-21-68	SD	L	14-30	9-30-90	SD	W	17-7	Longest	Win Streak: 4 (1961-62,
12-3-61	Hou	W	33-13	11-27-69	Hou	L	17-21	9-27-92	Hou	W	27-0	1987-92)	
12-24-61	SD	W	10-3 (AFL	10-25-70	SD	Τ	31-31	9-19-93	SD	L	17-18	Longest	Losing Streak: 9 (1993-
			Champ)	12-19-71	Hou	W	49-33	9-13-98	Tenn	L	7-13	2012)	
9-23-62	SD	W	42-17	11-26-72	SD	L	20-34	10-3-04	SD	L	17-38	At LP Fie	eld: 1-2
11-25-62	Hou	W	33-27	9-15-74	Hou	W	21-14	9-17-06	SD	L	7-40	At Qualo	omm Stadium: 3-12-1
12-1-63	SD	L	0-27	9-28-75	Hou	W	33-17	12-9-07	Tenn	L	17-23 OT	Series S	weeps: Titans (1962); Char-
12-15-63	Hou	L	14-20	10-17-76	SD	L	27-30	1-6-08	SD	L	6-17 (WC)	gers (196	63, 64, 65)
9-12-64	SD	L	21-27	12-17-78	Hou	L	24-45	12-25-09	Tenn	L	17-42		
10-25-64	Hou	L	17-20	12-29-79	SD	W	17-14 (Div)	10-31-10	SD	L	25-33		
10-3-65	SD	L	14-31	9-16-84	SD	L	14-31	9-16-12	SD	L	10-38		



### vs. SAN FRANCISCO 49ERS

### Regular Season: 5-8 (Home 2-5, Away 3-3) • Playoffs: 0-0

Date	Site	W/L	Score	Date	Site	W/L	Score	ī	Date	Site	W/L	Score	Total Points: Titans 260, 49ers 296
11-15-70	Hou	L	20-30	10-7-90	Hou	L	21-24		10-20-13	Tenn	L	17-31	Longest Win Streak: 2 (1975-78,
12-7-75	SF	W	27-13	12-25-93	SF	W	10-7						2005-09)
9-17-78	Hou	W	20-19	10-27-96	Hou	L	9-10						Longest Losing Streak: 4 (1981-9
12-13-81	SF	L	6-28	10-3-99	SF	L	22-24						At LP Field: 1-1
10-21-84	Hou	L	21-34	11-27-05	Tenn	W	33-22						At Candlestick Park: 3-3
11-8-87	SF	L	20-27	11-8-09	SF	W	34-27						



### vs. SEATTLE SEAHAWKS

### Regular Season: 5-10 (Home 3-3, Away 2-7) • Playoffs: 1-0 (Home 1-0, Away 0-0)

Date	Site	W/L	Score	Date	Site	W/L	Score	Date	Site	W/L	Score	Total Points: Titans 297, Seahawks
11-20-77	Sea	W	22-10	11-13-88	Sea	L	24-27	11-29-98	Sea	L	18-20	318
10-21-79	Sea	L	14-34	12-2-90	Sea	L	10-13 OT	12-18-05	Tenn	L	24-28	Longest Win Streak: 3 (1981-87)
10-5-80	Hou	L	7-26	11-7-93	Hou	W	24-14	1-3-10	Sea	W	17-13	Longest Losing Streak: 5 (1994-05)
10-11-81	Hou	W	35-17	12-11-94	Hou	L	14-16	10-13-13	Sea	L	13-20	At LP Field: 0-1
9-19-82	Hou	W	23-21	11-3-96	Sea	L	16-23					At Qwest Field: 1-1
1-3-88	Hou	W	23-20 OT (WC)	10-5-97	Sea	L	13-16					



### vs. TAMPA BAY BUCCANEERS

### Regular Season: 8-2 (Home 7-0, Away 1-2) • Playoffs: 0-0

Date	Site	W/L	Score	Date	Site	W/L	Score
9-12-76	Hou	W	20-0	10-14-01	Tenn	W	31-28 OT
10-19-80	Hou	W	20-14	12-28-03	Tenn	W	33-13
11-27-83	TB	L	24-33	10-14-07	TB	L	10-13
12-10-89	Hou	W	20-17	11-27-11	Tenn	W	23-17
10-29-95	Hou	W	19-7				
11-8-98	TB	W	31-22				



### vs. WASHINGTON REDSKINS

### Regular Season: 6-5 (Home 3-2, Away 3-3) • Playoffs: 0-0

Date	Site	W/L	Score	Date	Site	W/L	Score	Total Points: Titans 216, Redskins
10-10-71	Wash	L	13-22	10-19-97	Tenn	W	28-14	196
10-19-75	Hou	W	13-10	10-30-00	Wash	W	27-21	Longest Win Streak: 2 (last 1997-00)
9-2-79	Wash	W	29-27	10-6-02	Tenn	L	14-31	Longest Losing Streak: 1 (last 2002)
9-15-85	Wash	L	16-13	10-15-06	Wash	W	25-22	At LP Field: 0-2
10-30-88	Hou	W	41-17	11-21-10	Tenn	L	16-19 OT	At Fedex Field: 2-0
11-3-91	Wash	L	13-16 OT					

### TITANS ALL-TIME FIRST-ROUND DRAFT PICKS

<u>Year</u>	Pick	Player	Pos.	College	<u>Year</u>	Pick	Player	Pos.	College
2014	11	Taylor Lewan	Т	Michigan	1984	2	Dean Steinkuhler	Т	Nebraska
2013	10	Chance Warmack	G	Alabama	1983	9	Bruce Matthews	G	USC
2012	20	Kendall Wright	WR	Baylor	1982	8	Mike Munchak	G	Penn State
2011	8	Jake Locker	QB	Washington	1981		(none)		
2010	16	Derrick Morgan	DE	Georgia Tech	1980		(none)		
2009	30	Kenny Britt	WR	Rutgers	1979		(none)		
2008	24	Chris Johnson	RB	East Carolina	1978	1	Earl Campbell	RB	Texas
2007	19	Michael Griffin	DB	Texas	1977	11	Morris Towns	Т	Missouri
2006	3	Vince Young	QB	Texas	1976		(none)		
2005	6	Pacman Jones	СВ	West Virginia	1975	6	Robert Brazile	LB	Jackson State
2004		(none)				15	Don Hardeman	RB	Tex.A&M-Kingsville
2003	28	Andre Woolfolk	СВ	Oklahoma	1974		(none)		
2002	15	Albert Haynesworth	DT	Tennessee	1973	1	John Matuszak	DE	Tampa
2001		(none)				14	George Amundson	RB	Iowa State
2000	30	Keith Bulluck	LB	Syracuse	1972	6	Greg Sampson	DE	Stanford
1999	16	Jevon Kearse	DE	Florida	1971	3	Dan Pastorini	QB	Santa Clara
1998	16	Kevin Dyson	WR	Utah	1970	14	Doug Wilkerson	G	NC Central
1997	18	Kenny Holmes	DE	Miami (Fla.)	1969	15	Ron Pritchard	LB	Arizona State
1996	14	Eddie George	RB	Ohio State	1968		(none)		
1995	3	Steve McNair	QB	Alcorn State	1967	5	George Webster	LB	Michigan St.
1994	26	Henry Ford	DE	Arkansas		23	Tom Regner	G	Notre Dame
1993	13	Brad Hopkins	Т	Illinois	1966		Tommy Nobis	LB	Texas
1992		(none)			1965		Lawrence Elkins	TE	Baylor
1991		(none)			1964		Scott Appleton	DT	Texas
1990	15	Lamar Lathon	LB	Houston	1963		Danny Brabham	LB	Arkansas
1989	23	David Williams	Т	Florida	1962		Ray Jacobs	DT	Howard Payne
1988	22	Lorenzo White	RB	Michigan State	1961		Mlke Ditka	TE	Pittsburgh
1987	3	Alonzo Highsmith	RB	Miami (Fla.)	1960		Billy Cannon	HB	LSU
	20	Haywood Jeffires	WR	NC State					
1986	3	Jim Everett	QB	Purdue					
1985	3	Ray Childress	DE	Texas A&M					
	11	Richard Johnson	DB	Wisconsin					

### **ALL-TIME DRAFT SELECTIONS**

### 2014

2014				
Rd.	Pick	Player	Pos.	College
1	11	Taylor Lewan	Т	Michigan
2a	42	(traded to Philadelphia)		
2b	54	Bishop Sankey	RB	Washington
3	77	(traded to San Francisco)		
4a	112	DaQuan Jones	DL	Penn State
4b	122	Marqueston Huff	DB	Wyoming
5	151	Avery Williamson	LB	Kentucky
6a	178	Zach Mettenberger	QB	Louisiana State
6b	186	(traded to Washington)		
7	228	(traded to Washington)		

### **Draft Notes**

- $\bullet$  2b, 4b Picks acquired in trade with Philadelphia for 2a.
- 3 Pick traded to San Francisco during 2013 draft (see 2013, 2a).
- 6a Pick aquired in trade with Washington for 6b and 7.

### 2013

Rd.	Pick	Player	Pos.	College
1	10	Chance Warmack	G	Alabama
2a	34	Justin Hunter	WR	Tennessee
2b	40	(traded to San Francisco)		
3a	70	Blidi Wreh-Wilson	CB	Connecticut
3b	97	Zaviar Gooden	LB	Missouri
4	107	Brian Schwenke	С	California
5	142	Lavar Edwards	DE	Louisiana State
6a	176	(traded to Minnesota)		
6b	202	Khalid Wooten	CB	Nevada

7a	216	(traded to San Francisc	co)	
7b	248	Daimion Stafford	S	Nebraska

### Draft Notes

- 2a Pick acquired in trade with San Francisco for 2b, 7a and a third-round pick in 2014.
- 6a Pick traded to Minnesota in 2012 for a seventh-round pick in 2012.
- 3b, 6b, 7b Awarded as compensatory selections

### 2012

Rd.	Pick	Player	Pos.	College
1	20	Kendall Wright	WR	Baylor
2	52	Zach Brown	LB	North Carolina
3	82	Mike Martin	DT	Michigan
4	115	Coty Sensabaugh	CB	Clemson
5a	145	Taylor Thompson	TE	Southern Methodist
5b	155	(traded to Miami)		
6	190	Markelle Martin	S	Oklahoma State
7a	211	Scott Solomon	DE	Rice
7b	227	(traded to Miami)		

### **Draft Notes**

- 5a Pick acquired in trade with Miami for 5b and 7b
- 7a Pick acquired in trade with Minnesota for a sixth-round choice in 2013

## **ALL-TIME DRAFT SELECTIONS**

#### 2011

Rd.	Pick	Player	Pos.	College
1	8	Jake Locker	QB	Washington
2	39	Akeem Ayers	LB	UCLA
3	77	Jurrell Casey	DT	Southern California
4a	109	Colin McCarthy	LB	Miami (Fla.)
4b	130	Jamie Harper	RB	Clemson
5	142	Karl Klug	DL	lowa
6	175	Byron Stingily	Т	Louisville
7a	212	Zach Clayton	DT	Auburn
7b	251	Tommie Campbell	DB	California (Pa.)

#### **Draft Notes**

• 4b, 7b – Awarded as compensatory selections

### 2010

Rd.	Pick	Player	Pos.	College
1	16	Derrick Morgan	DE	Georgia Tech
2	47	(traded to New England)		
3a	77	Damian Williams	WR	Southern California
3b	97	Rennie Curran	LB	Georgia
4a	104	Alterraun Verner	CB	UCLA
4b	111	(traded to Seattle)		
5	148	Robert Johnson	S	Utah
6a	176	Rusty Smith	QB	Florida Atlantic
6b	185	(traded to Seattle)		
6c	207	Myron Rolle	S	Florida State
7a	222	Marc Mariani	WR	Montana
7b	241	David Howard	DT	Brown

#### **Draft Notes**

- 3b, 6c, 7b Awarded as compensatory selections
- 2 Traded to New England in 2009 (see 2009 3a)
- 4a, 6a Picks acquired in trade with Seattle for RB LenDale White, DT Kevin Vickerson, 4b and 6b

### 2009

Rd.	Pick	Player	Pos.	College
1	30	Kenny Britt	WR	Rutgers
2	62	Sen'Derrick Marks	DT	Auburn
3a	89	Jared Cook	TE	South Carolina
3b	94	Ryan Mouton	CB	Hawaii
4a	130	Gerald McRath	LB	Southern Mississippi
4b	135	Troy Kropog	T/G	Tulane
5a	166	(Traded to Dallas)		
5b	173	Javon Ringer	RB	Michigan State
6a	203	Jason McCourty	CB	Rutgers
6b	206	Dominique Edison	WR	Stephen F. Austin
7a	239	Ryan Durand	G	Syracuse
7b	242	Nick Schommer	S	North Dakota State

### **Draft Notes**

- 4b, 5b, 6b, 7b Awarded as compensatory selections
- 3a Pick acquired in trade with New England for second round pick in
- 5a Pick traded to Dallas (see 2008 4c)

### 2008

Pick	Player	Pos.	College
24	Chris Johnson	RB	East Carolina
54	Jason Jones	DL	Eastern Michigan
85	Craig Stevens	TE	California
103	William Hayes	DE	Winston-Salem State
124	(Traded to Washington)		
126	Lavelle Hawkins	WR	California
134	Stanford Keglar	LB	Purdue
157	(Traded to Washington)		
189	(Traded to Seattle)		
229	Cary Williams	CB	Washburn
	24 54 85 103 124 126 134 157 189	24 Chris Johnson 54 Jason Jones 85 Craig Stevens 103 William Hayes 124 (Traded to Washington) 126 Lavelle Hawkins 134 Stanford Keglar 157 (Traded to Washington) 189 (Traded to Seattle)	24 Chris Johnson RB 54 Jason Jones DL 85 Craig Stevens TE 103 William Hayes DE 124 (Traded to Washington) 126 Lavelle Hawkins WR 134 Stanford Keglar LB 157 (Traded to Washington) 189 (Traded to Seattle)

### **Draft Notes**

- 4d Awarded as compensatory selection
- 4a Pick acquired in trade with Washington for fourth round pick (#124 overall) and fifth round pick (#157 overall).
- 4b Traded to Washington (see 4a)
- 4c Pick acquired in trade with Dallas for Pacman Jones
- 5 Pick traded to Washington (see 4a)
- 6 Pick traded to Seattle for Bryce Fisher

#### 2007

Rd.	Pick	Player	Pos.	College
1	19	Michael Griffin	S	Texas
2	50	Chris Henry	RB	Arizona
3	80	Paul Williams	WR	Fresno State
4a	115	Leroy Harris	G/C	N.C. State
4b	128	Chris Davis	WR	Florida State
5	152	Antonio Johnson	DT	Mississippi State
6a	188	Joel Filani	WR	Texas Tech
6b	204	Jacob Ford	DE	Central Arkansas
6c	206	Ryan Smith	CB	Florida
7	223	Mike Otto	Т	Purdue

#### **Draft Notes**

- 4b Pick acquired in trade with Baltimore for Steve McNair in 2006.
- 6b Pick acquired in trade with San Diego for Billy Volek in 2006.
- 6c Pick acquired in trade with Indianapolis for seventh round pick (#238 overall) in 2006. That selection was originally obtained from Indianapolis for Rocky Calmus.

### 2006

Rd.	Pick	Player	Pos.	College
1	3	Vince Young	QB	Texas
2a	39	(Traded to Philadelphia)		
2b	45	LenDale White	RB	Southern California
3	70	(Traded to Buffalo)		
4a	102	Calvin Lowry	S	Penn State
4b	116	Stephen Tulloch	LB	N.C. State
5a	137	Terna Nande	LB	Miami (Ohio)
5b	169	Jesse Mahelona	DT	Tennessee
6	172	Jonathan Orr	WR	Wisconsin
7a	215	Cortland Finnegan	CB	Samford
7b	238	(Traded to Indianapolis)		
7c	245	Spencer Toone	LB	Utah
7d	246	Quinton Ganther	RB	Utah

### **Draft Notes**

- 5b, 7c and 7d awarded as compensatory selections
- 2a Pick traded to Philadelphia (see 2b)
- 2b Pick acquired from Philadelphia along with 2006 fourth round pick (116 overall) for the Titans second round pick (39 overall)
- 3 Pick traded to Buffalo for RB Travis Henry in 2005
- 7b Pick acquired from Indianapolis for LB Rocky Calmus in 2005 and traded back to Indianapolis for sixth round selection in 2007

2005				
Rd.	Pick	Player	Pos.	College
1	6	Adam Jones	CB	West Virginia
2a	37	(Traded to Detroit)		
2b	41	Michael Roos	Τ	Eastern Washington
3a	68	Courtney Roby	WR	Indiana
3b	96	Brandon Jones	WR	Oklahoma
4a	108	Vincent Fuller	S	Virginia Tech
4b	113	David Stewart	Τ	Mississippi State
4c	136	Roydell Williams	WR	Tulane
5a	142	Damien Nash	RB	Missouri
5b	150	Daniel Loper	Τ	Texas Tech
6	179	Bo Scaife	TE	Texas
7	218	Reynaldo Hill	CB	Florida

### **Draft Notes**

- 3b and 4c awarded as compensatory selections
- 2a Pick traded to Detroit (see 2b)
- 2b Pick acquired from Detroit along with 2005 fourth round pick (113

### **ALL-TIME DRAFT SELECTIONS**

overall) for the Titans second round pick (37 overall)

- 4b Pick acquired from Detroit (see 2b)
- 5b Pick acquired from Kansas City for DE Carlos Hall

#### 2004

Rd.	Pick	Player	Pos.	College
1	27	(Traded to Houston)		_
2a	40	Ben Troupe	TE	Florida
2b	42	Travis LaBoy	DE	Hawaii
2c	57	Antwan Odom	DE	Alabama
3a	71	Randy Starks	DT	Maryland
3b	92	Rich Gardner	CB	Penn State
4a	103	Bo Schobel	DE	TCU
4b	124	Michael Waddell	CB	North Carolina
5a	138	Jacob Bell	G	Miami (Ohio)
5b	159	(Traded to Houston)		
5c	165	Robert Reynolds	LB	Ohio State
6	191	Troy Fleming	RB	Tennessee
7a	230	Jared Clauss	DT	lowa
7b	239	Eugene Amano	С	S.E. Missouri State
7c	241	Sean McHugh	TE	Penn State

#### **Draft Notes**

- 5c, 7b, 7c awarded as compensatory selections
- 1 Pick traded to Houston (see 2a)
- 2a Pick acquired from Houston along with 2004 third round pick (71 overall), fourth round pick (103 overall) and fifth round pick (138 overall) for the Titans 2004 first round pick (27 overall) and fifth round pick (159 overall)
- 2b Pick acquired from New York Jets for WR Justin McCariens
- 3a Pick acquired in Houston trade (see 2a)
- 4a Pick acquired in Houston trade (see 2a)
- 5a Pick acquired in Houston trade (see 2a)
- 5b Pick traded to Houston (see 2a)

### 2003

Rd.	Pick	Player	Pos.	College
1	28	Andre Woolfolk	CB	Oklahoma
2	60	Tyrone Calico	WR	Middle Tennessee State
3	93	Chris Brown	RB	Colorado
4	126	Rien Long	DT	Washington State
5a	154	Donnie Nickey	S	Ohio State
5b	164	(Traded to New England)		
6	201	(Traded to New England)		
7a	225	Todd Williams	Т	Florida State
7b	243	(Traded to New England)		

### **Draft Notes**

- 5a Pick acquired from New England along with 2003 seventh round pick (225 overall) for the Titans 2003 fifth round pick (164 overall), sixth round pick (201 overall) and seventh round pick (243 overall)
- 5b Pick traded to New England (see 5a)
- 6 Pick traded to New England (see 5a)
- 7a Pick acquired in New England trade (see 5a)
- 7b Pick traded to New England (see 5a)

#### 2002

Rd.	Pick	Player	Pos.	College
1a	14	(Traded to N.Y. Giants)		<del>-</del>
1b	15	Albert Haynesworth	DT	Tennessee
2	45	Tank Williams	S	Stanford
3	77	Rocky Calmus	LB	Oklahoma
4a	110	Mike Echols	CB	Wisconsin
4b	115	Tony Beckham	CB	Wisconsin-Stout
4c	133	Rocky Boiman	LB	Notre Dame
5	151	Jake Schifino	WR	Akron
6	187	Justin Hartwig	G	Kansas
7a	225	Darrell Hill	WR	Northern Illinois
7b	240	Carlos Hall	DE	Arkansas

### Draft Notes

• 4c - awarded as compensatory selection

- 1a Pick traded to N.Y. Giants (see 1b)
- 1b Pick acquired from the New York Giants along with 2002 fourth round pick (115 overall) for the Titans 2002 first round pick (14 overall)
- 4b Pick acquired in Giants trade (see 1b)
- 7b Pick acquired from Green Bay for DT Rod Walker

#### 2001

Rd.	Pick	Player	Pos.	College
1	29	(Traded to St. Louis)		
2	60	Andre Dyson	CB	Utah
3	90	Shad Meier	TE	Kansas State
4	124	Justin McCareins	WR	Northern Illinois
5	159	Eddie Berlin	WR	Northern Iowa
6a	192	Dan Alexander	RB	Nebraska
6b	199	Adam Haayer	Т	Minnesota
7a	229	(Traded to Oakland)		
7b	232	Keith Adams	LB	Clemson

#### **Draft Notes**

- 6b, 7b awarded as compensatory selections
- 1 Pick traded to St. Louis for DE Kevin Carter
- 7a Pick traded to Oakland for C Gennaro DiNapoli

#### 2000

Rd.	Pick	Player	Pos.	College
1	30	Keith Bulluck	LB	Syracuse
3a	68	Erron Kinney	TE	Florida
3b	93	Byron Frisch	DE	Brigham Young
4a	124	Bobby Myers	S	Wisconsin
4b	128	Peter Sirmon	LB	Oregon
5a	135	Aric Morris	S	Michigan State
5b	160	Frank Chamberlin	LB	Boston College
6	197	Robaire Smith	DE	Michigan State
7a	213	Mike Green	RB	Houston
7b	237	Wes Shivers	Т	Mississippi State

#### Draft Notes

- 4b awarded as compensatory selection
- 7a Pick acquired from Chicago for LB Lemanski Hall

### 1999

Rd.	Pick	Player	Pos.	College
1	16	Jevon Kearse	DE	Florida
2a	46	(Traded to New England)		
2b	52	John Thornton	DT	West Virginia
3	81	Zach Piller	G	Florida
4a	114	Brad Ware	S	Auburn
4b	117	Donald Mitchell	CB	Southern Methodist
5	151	Kevin Daft	QB	California-Davis
6	186	Darran Hall	WR	Colorado State
7	222	Phil Glover	LB	Utah

#### **Draft Notes**

- 2a Pick traded to New England (see 2b)
- 2b Pick acquired from New England along with 1999 fourth round pick (117 overall) for Titans 1999 second round pick (46 overall)
- 4b Pick acquired in New England trade (see 2b)

#### 1998

Rd.	Pick	Player	Pos.	College
1	16	Kevin Dyson	WR	Utah
2	46	Samari Rolle	CB	Florida State
3	77	Dainon Sidney	CB	Alabama-Birmingham
4	107	Joe Salave'a	DT	Arizona
5	139	Benji Olson	G	Washington
6	168	Lee Wiggins	DB	South Carolina
7a	205	Jimmy Sprotte	LB	Arizona
7b	229	Kevin Long	С	Florida State

#### Draft Notes

• 7b – awarded as a compensatory selection

### ALL-TIME DRAFT SELECTIONS

#### 1997

Pick	Player	Pos.	College
13	(Traded to Kansas City)		_
18	Kenny Holmes	DE	Miami (Fla.)
46	Joey Kent	WR	Tennessee
75	Denard Walker	CB	LSU
81	Scott Sanderson	Т	Washington State
98	Derrick Mason	WR	Michigan State
107	Pratt Lyons	DE	Troy State
110	(Traded to Kansas City)		
116	(Traded to New Orleans)		
132	(Traded to Washington)		
143	George McCullough	DB	Baylor
165	(Traded to New Orleans)		
179	(Traded to St. Louis)		
181	Dennis Stallings	LB	Illinois
216	Armon Williams	DB	Arizona
	13 18 46 75 81 98 107 110 116 132 143 165 179 181	13 (Traded to Kansas City) 18 Kenny Holmes 46 Joey Kent 75 Denard Walker 81 Scott Sanderson 98 Derrick Mason 107 Pratt Lyons 110 (Traded to Kansas City) 116 (Traded to New Orleans) 132 (Traded to Washington) 143 George McCullough 165 (Traded to New Orleans) 179 (Traded to St. Louis) 181 Dennis Stallings	13 (Traded to Kansas City) 18 Kenny Holmes DE 46 Joey Kent WR 75 Denard Walker CB 81 Scott Sanderson T 98 Derrick Mason WR 107 Pratt Lyons DE 110 (Traded to Kansas City) 116 (Traded to New Orleans) 132 (Traded to Washington) 143 George McCullough DB 165 (Traded to New Orleans) 179 (Traded to St. Louis) 181 Dennis Stallings LB

#### **Draft Notes**

- 1a Pick traded to Kansas City (see 1b)
- 1b Pick acquired from Kansas City along with 1997 third round pick (81 overall), fourth round pick (116 overall) and sixth round pick (181 overall) for Oilers 1997 first round pick (13 overall) and fourth round pick (110 overall)
- 3b Pick acquired from Kansas City (see 1b)
- 4a Pick acquired from Atlanta along with 1997 sixth round pick (165 overall) for QB Chris Chandler
- 4b Pick acquired from New Orleans for Oilers 1997 fourth round pick (116 overall) and sixth round pick (165 overall)
- 4c Pick traded to Kansas City (see 1b)
- 4d Pick acquired from Kansas City (see 1b) and traded to New Orleans (see 4b)
- 5a Pick traded to Washington
- 6a Pick acquired from Atlanta (see 4a) and traded to New Orleans (see 4b)
- 6b Pick traded to St. Louis for DE Robert Young
- 6c Pick acquired from Kansas City (see 1b)

#### 1996

Rd.	Pick	Player	Pos.	College
1a	9	(Traded to Oakland)		
1b	14	Eddie George	RB	Ohio State
1c	17	(Traded to Seattle)		
2a	38	Bryant Mix	DE	Alcorn State
2b	48	Jason Layman	G	Tennessee
3	74	Terry Killens	LB	Penn State
4a	107	Kendrick Burton	DE	Alabama
4b	109	Jon Runyan	Т	Michigan
5	143	Rayna Stewart	DB	Northern Arizona
6	177	Anthony Dorsett	LB	Pittsburgh
7	218	Mike Archie	RB	Penn State

### **Draft Notes**

- 1a Pick traded to Oakland for Raiders 1996 first round pick (17 overall), second round pick (48 overall) and fourth round pick (109 overall)
- 1b Pick acquired from Seattle for Oilers 1996 first round pick (17 overall) and Oilers DT Glenn Montgomery
- 1c Pick acquired from Oakland (see 1a) and traded to Seattle (see 1b)
- 2b Pick acquired in Oakland trade (see 1a)
- 4b Pick acquired in Oakland trade (see 1a)

### 1995

Rd.	Pick	Player	Pos.	College
1	3	Steve McNair	QB	Alcorn State
2	35	Anthony Cook	DT	South Carolina State
3a	67	Chris Sanders	WR	Ohio State
3b	89	Rodney Thomas	RB	Texas A&M
3c	95	Torey Hunter	DB	Washington State
4	101	Michael Roan	TE	Wisconsin
5a	137	(Awarded to Washington)		
5b	159	Gary Walker	DE	Auburn
6	174	Hicham El-Mashtoub	С	Arizona

7 211 C.J. Richardson DB Miami (Fla.)

#### **Draft Notes**

- 3c awarded as a compensatory selection
- 3b Pick acquired from Minnesota along with 1994 fourth round pick (119 overall) for QB Warren Moon
- 5a Pick to Washington in Wilbur Marshall ruling
- 5b Pick awarded as compensation from New England for restricted free agent DE Tim Roberts

#### 1994

Rd.	Pick	Player	Pos.	College
1	26	Henry Ford	DE	Arkansas
2	60	Jeremy Nunley	DE	Alabama
3a	97	(Awarded to Washington)		
3b	101	Malcolm Floyd (Seabron)	WR	Fresno State
4a	119	Mike Davis	DB	Cincinnati
4b	129	Sean Jackson	RB	Florida State
5a	157	Roderick Lewis	TE	Arizona
5b	161	Jim Reid	Т	Virginia
6a	187	Lee Gissendaner	WR	Northwestern
6b	194	Barron Wortham	LB	Texas El-Paso
7	220	Lemanski Hall	LB	Alabama

#### **Draft Notes**

- 3b awarded as a compensatory selection
- 3a Pick to Washington in Wilber Marshall ruling
- 4a Pick acquired from Minnesota along with 1995 third round pick (89 overall) for QB Warren Moon

### 1993

Rd.	Pick	Player	Pos.	College
1a	13	Brad Hopkins	Т	Illinois
1b	19	(Traded to Philadelphia)		
2	47	Mike Barrow	LB	Miami (Fla.)
3	75	(Traded to Philadelphia)		
4	102	Travis Hannah	WR	Southern California
5	131	John Henry Mills	TE	Wake Forest
6	158	Chuck Bradley	Т	Kentucky
7	187	Patrick Robinson	WR	Tennessee State
8	214	Blaine Bishop	DB	Ball State

#### **Draft Notes**

- 1a Pick acquired from Philadelphia for Oilers 1993 first round pick (19 overall) and third round pick (75 overall)
- 1b Pick traded to Philadelphia (see 1a)
- 3 Pick traded to Philadelphia (see 1a)

### 1992

Rd.	Pick	Player	Pos.	College
1	23	(Traded to San Diego)		
2	50	Eddie Robinson	LB	Alabama State
3	77	Corey Harris	WR	Vanderbilt
4	108	Mike Mooney	Т	Georgia Tech
5a	133	Joe Bowden	LB	Oklahoma
5b	135	Tony Brown	DB	Fresno State
5c	136	Tim Roberts	DT	Southern Mississippi
6	162	Mario Bailey	WR	Washington
7	189	Elbert Turner	WR	Illinois
8	220	Bucky Richardson	QB	Texas A&M
9	247	Bernard Dafney	Т	Tennessee
10	274	Dion Johnson	WR	East Carolina
11	301	Anthony Davis	LB	Utah
12	332	Joe Wood	K	Air Force

#### Draft Notes

- 1 Pick traded to San Diego along with WR Shawn Jefferson for Chargers DE Lee Williams in August of 1991
- 5a Pick acquired from New Orleans for Oilers RB Allen Pinkett
- 5c Pick acquired from Dallas along with 1991 second round pick (Minnesota's pick, 38 overall) for RB Alonzo Highsmith

### **ALL-TIME DRAFT SELECTIONS**

#### 1991

Pick	Player	Pos.	College
17	(Traded to New England)		-
28	Mike Dumas	DB	Indiana
38	Darryll Lewis	DB	Arizona
44	John Flannery	С	Syracuse
71	Steve Jackson	DB	Purdue
79	Kevin Donnalley	Т	North Carolina
101	David Rocker	DT	Auburn
102	Marcus Robertson	DB	Iowa State
129	Gary Wellman	WR	Southern California
157	(Pick traded to Philadelph	ia)	
183	Kyle Freeman	LB	Angelo State
214	Gary Brown	RB	Penn State
240	Shawn Jefferson	WR	Central Florida
267	Curtis Moore	LB	Kansas
294	James Smith	DB	Richmond
325	Alex Johnson	WR	Miami (Fla.)
	17 28 38 44 71 79 101 102 129 157 183 214 240 267 294	17 (Traded to New England) 28 Mike Dumas 38 Darryll Lewis 44 John Flannery 71 Steve Jackson 79 Kevin Donnalley 101 David Rocker 102 Marcus Robertson 129 Gary Wellman 157 (Pick traded to Philadelph 183 Kyle Freeman 214 Gary Brown 240 Shawn Jefferson 267 Curtis Moore 294 James Smith	17 (Traded to New England) 28 Mike Dumas DB 38 Darryll Lewis DB 44 John Flannery C 71 Steve Jackson DB 79 Kevin Donnalley T 101 David Rocker DT 102 Marcus Robertson DB 129 Gary Wellman WR 157 (Pick traded to Philadelphia) 183 Kyle Freeman LB 214 Gary Brown RB 240 Shawn Jefferson WR 267 Curtis Moore LB 294 James Smith DB

#### **Draft Notes**

- 1 Pick traded to New England for 1991 second round pick (28 overall) and fourth round pick (101 overall)
- 2a Pick acquired in New England trade (see 1)
- 2b Pick acquired from Dallas (originally Minnesota's selection) along with 1992 fourth round pick (136 overall) for RB Alonzo Highsmith
- 3b Pick acquired from Miami for LB John Grimsley
- 4a Pick acquired in New England trade (see 1)
- 6 Pick traded to Philadelphia for QB Don McPherson in 1990

#### 1990

1000				
Rd.	Pick	Player	Pos.	College
1	15	Lamar Lathon	LB	Houston
2	41	Jeff Alm	DT	Notre Dame
3	72	Willis Peguese	DE	Miami (Fla.)
4	99	Eric Still	G	Tennessee
5	126	Richard Newbill	LB	Miami (Fla.)
6	153	Tony Jones	WR	Texas
7	184	Andy Murray	RB	Kentucky
8	211	Brett Tucker	DB	Northern Illinois
9	237	Pat Coleman	WR	Mississippi
10	264	Dee Thomas	DB	Nicholls State
11	295	Joey Banes	Т	Houston
12	321	Reggie Slack	QB	Auburn

### **Draft Notes**

none

### 1989

.000					
Rd.	Pick	Player	Pos.	College	
1	23	David Williams	Т	Florida	
2	50	Scott Kozak	LB	Oregon	
3	77	Bubba McDowell	S	Miami (Fla.)	
4	104	Rod Harris	WR	Texas A&M	
5	131	Glenn Montgomery	DT	Houston	
6	157	Bo Orlando	S	West Virginia	
7	190	Tracy Rogers	LB	Fresno State	
8	217	Alvoid Mays	CB	West Virginia	
9	244	Bob Mrosko	TE	Penn State	
10	271	Tracy Johnson	RB	Clemson	
11	298	Brian Smider	Т	West Virginia	
12	325	Chuck Hartlieb	QB	lowa	

### Draft Notes

none

### 1988

Rd.	Pick	Player	Pos.	College
1a	9	(Traded to Raiders)		<del>-</del>
1b	22	Lorenzo White	RB	Michigan State
2	48	Quintin Jones	DB	Pittsburgh
3a	72	Greg Montgomery	Р	Michigan State

3b 4	74 102	(Traded to Raiders) (Traded to Raiders)		
5a	125	Cris Dishman	DB	Purdue
5b	130	Chris Verhulst	TE	Cal State-Chico
6	157	Kurt Crain	LB	Auburn
7	187	Tracey Eaton	DB	Portland State
8	214	David Viaene	С	Minnesota-Duluth
9	241	David Spradlin	LB	Texas Christian
10	271	Marco Johnson	WR	Hawaii
11	298	Jethro Franklin	DE	Fresno State
12	325	John Brantley	LB	Georgia

#### **Draft Notes**

- 1a Pick traded (originally L.A. Rams pick from 1987 trade) to L.A. Raiders along with 1988 third round pick (74 overall) and fourth round pick (102 Overall) for DE Sean Jones, 1988 second round pick (48 overall, Oilers original pick) and third round pick (60 overall)
- 2 Pick reacquired from L.A. Raiders in trade (see 1a)
- 3a Pick acquired from S.D. along with fifth round pick (125 overall) for the Oilers third round pick (60 overall)
- 3b Pick traded to L.A. Raiders (see 1a)
- 4 Pick traded to Raiders (see 1a)
- 5a Pick acquired in San Diego trade (see 3a)

#### 1987

Rd.	Pick	Player	Pos.	College
1a	3	Alonzo Highsmith	RB	Miami (Fla.)
1b	8	(Traded to Buffalo)		
1c	20	Haywood Jeffires	WR	N.C. State
2a	36	(Traded to Buffalo)		
2b	46	Walter Johnson	LB	Louisiana Tech
3	64	Cody Carlson	QB	Baylor
4a	91	(Traded to L.A. Rams)		
4b	105	Mark Dusbabek	LB	Minnesota
5a	120	(Traded to Washington)		
5b	133	Spencer Tillman	RB	Oklahoma
6a	147	Al Smith	LB	Utah State
6b	159	Toby Caston	LB	Louisiana State
7	176	Robert Banks	DT	Notre Dame
8	202	Michel James	WR	Washington State
9	231	Wes Neighbors	С	Alabama
10	258	Curtis Duncan	WR	Northwestern
11	287	John Davis	G	Georgia Tech
12	314	Ira Valentine	RB	Texas A&M

### **Draft Notes**

- 1a Pick acquired from Buffalo for Oilers 1987 first round pick (8 overall) and second round pick (36 overall)
- 1b Pick traded to Buffalo (see 1a)
- 1c Pick acquired from L.A. Rams along with G Kent Hill, DE William Fuller, 1987 fifth round pick (133 overall) and 1988 first round pick (9 overall) for QB Jim Everett
- 2a Pick acquired from Detroit for T Harvey Salem and traded to Buffalo (see 1a)
- 2b Pick acquired from Kansas City along with 1987 fourth round pick (105 overall) for the Oilers second round pick (35 overall)
- 4a Pick traded to L.A. Rams along with 1986 seventh round pick (172 overall) for WR Drew Hill in 1986.
- 4b Pick acquired in Kansas City trade (see 2b)
- 5a Pick traded to Washington (eventually to Chicago) for PK Tony Zendejas
- 5b Pick acquired in L.A. Rams trade (see 1c)
- 6b Pick acquired from Kansas City for RB Larry Moriarity

Rd.	Pick	Player	Pos.	College
1	3	Jim Everett	QB	Purdue
2	34	Ernest Givins	WR	Louisville
3	61	Allen Pinkett	RB	Notre Dame
4	87	(Traded to Kansas City)		
5	114	Jeff Parks	TE	Auburn
6	145	Ray Wallace	RB	Purdue

### **ALL-TIME DRAFT SELECTIONS**

7	172	(Traded to L.A. Rams)		
8	199	Larry Griffin	DB	North Carolina
9	225	Bob Sebring	LB	Illinois
10	256	Don Sommer	G	Texas El-Paso
11	283	Mark Cochran	Т	Baylor
12	310	Chuck Banks	RB	West Virginia Tech

#### Draft Notes

- 4 Pick traded to Kansas City (see 1985, 5b)
- 7 Pick traded to L.A. Rams along with 1987 fourth round pick (91 overall) for WR Drew Hill

#### 1985

Rd.	Pick	Player	Pos.	College
1a	2	(Traded to Minnesota)		_
1b	3	Ray Childress	DE	Texas A&M
1c	11	Richard Johnson	DB	Wisconsin
2a	31	(Traded to Denver)		
2b	36	Richard Byrd	DE	Southern Mississippi
3a	58	(Traded to N.Y. Giants)		
3b	80	(Traded to L.A. Raiders)		
3c	82	Mike Kelley	С	Notre Dame
4	87	Tom Briehl	LB	Stanford
5a	114	(Traded to Dallas)		
5b	133	Frank Bush	LB	N.C. State
5c	138	Lee Johnson	K	Brigham Young
6a	143	(Traded to L.A. Raiders)		
6b	153	Joe Krakoski	LB	Washington
7	170	Mike Akiu	WR	Hawaii
8	199	Chuck Thomas	С	Oklahoma
9	226	Steve Tasker	KR	Northwestern
10	255	Mike Golic	DL	Notre Dame
11	281	Willie Drewrey	WR	West Virginia
12	311	Mark Vonderhaar	DT	Minnesota

### Draft Notes

- 1a Pick traded to Minnesota
- 1b Pick acquired from Minnesota
- 1c Pick acquired from New Orleans for RB Earl Campbell
- 2a Pick traded to Denver for second round pick (from Tampa Bay, 36 overall) and fifth round pick (138 overall)
- 2b Pick acquired from Denver (see 2a)
- 3a Pick traded to New York Giants for RB Butch Woolfolk
- 3b Pick traded to L.A. Raiders along with sixth round pick (143 overall) for C Jim Romano
- 3c Pick acquired from Denver for WR Butch Johnson
- 5a Pick traded to Dallas (see 1984, 2b)
- 5b Pick acquired from Kansas City along with sixth round pick (153 overall) for DE Bob Hamm and 1986 fourth round pick (87 overall)
- 5c Pick acquired from Denver (see 2a)
- 6a Pick traded to L.A. Raiders (see 3b)
- 6b Pick acquired from Kansas City (see 5b)

### 1984

Rd.	Pick	Player	Pos.	College
1	2	Dean Steinkuhler	Т	Nebraska
2a	29	Doug Smith	DE	Auburn
2b	40	(Traded to Dallas)		
2c	54	Bo Eason	DB	California-Davis
3	58	Johnny Meads	LB	Nicholls State
4a	85	Mark Studaway	DE	Tennessee
4b	100	Patrick Allen	DB	Utah State
4c	102	(Traded to Washington)		
5	114	Robert Lyles	LB	Texas Christian
6a	141	John Grimsley	LB	Kentucky
6b	161	Eric Mullins	WR	Stanford
7	170	Willie Joyner	RB	Maryland
8	197	Kevin Baugh	WR	Penn State
9a	226	Jeff Donaldson	DB	Colorado
9b	227	Mike Johnson	DE	Illinois
9c	252	Mike Russell	LB	Toledo
10	253	(Traded to L.A. Rams)		

11	282	(Traded to L.A. Raiders)
12	309	(Traded to L.A. Rams)

#### **Draft Notes**

- 2b Pick acquired from Minnesota (see 4b) and traded to Dallas along with 1985 fifth round pick (114 overall) and WR Mike Renfro for second round pick (54 overall) and WR Butch Johnson
- 2c Pick acquired from Dallas (see 2b)
- 4b Pick acquired from Minnesota along with second round pick (40 overall) for QB Archie Manning and TE Dave Casper
- 4c Pick acquired from L.A. Rams and traded to Washington for 1985 third round pick (80 overall)
- 6b Pick acquired from L.A. Rams (see 1983, 1a) and traded to Washington
- 9b Pick acquired from N.Y. Giants (see 1983, 11)
- 9c Pick acquired from L.A. Raiders for past considerations involving RB Tim Wilson for 11th round pick (282 overall)
- 10 Pick traded to L.A. Rams for T Doug France
- 11 Pick traded to L.A. Raiders (9c)
- 12 Pick traded to L.A. Rams for past considerations

#### 1983

ı	1903				
I	Rd.	Pick	Player	Pos.	College
I	1a	2	(Pick traded to L.A. Rams	s)	
I	1b	9	Bruce Matthews	G	Southern California
I	2a	30	Harvey Salem	Т	California
I	2b	42	Keith Bostic	DB	Michigan
I	3a	58	Tim Joiner	LB	Louisiana State
I	3b	69	Chris Dressel	TE	Stanford
I	3c	76	(Traded to Miami)		
I	3d	83	Steve Brown	DB	Oregon
I	4a	86	Greg Hill	DB	Oklahoma State
I	4b	88	Mike McCloskey	TE	Penn State
I	5a	114	Larry Moriarty	RB	Notre Dame
I	5b	139	Jerome Foster	DT	Ohio State
I	6	142	Steve Haworth	DB	Oklahoma
I	7	170	Herkie Walls	WR	Texas
I	8	198	Robert Thompson	LB	Michigan
I	9	226	Kevin Potter	DB	Missouri
I	10	253	(Traded to Green Bay)		
۱	11	281	(Traded to N.Y. Giants)		
۱	12	309	(Traded to N.Y. Giants)		
۱					

### **Draft Notes**

- 1a Pick traded to L.A. Rams for first round pick (3 overall), fourth round pick (88 overall) and 1984 fourth round pick (102 overall)
- 1b Pick acquired from Seattle along with second round pick (42 overall) and third round pick (69 overall) for Oilers first round pick (3 overall from L.A. Rams)
- 2b Pick acquired from Seattle (see 1b)
- 3b Pick acquired from Seattle (see 1b)
- 3c Pick acquired from Green Bay and traded to Miami (see 3d)
- 3d Pick acquired from Miami along with fifth round pick (139 overall) for third round pick (76 overall)
- 4b Pick acquired from L.A. Rams (see 1a)
- 5b Pick acquired from Miami (see 3d)
- 10 Pick traded to Green Bay for T Mark Koncar
- 11 Pick traded to N.Y. Giants along with 12th round pick (309 overall) for 1984 ninth round pick (228 overall)
- 12 Pick traded to N.Y. Giants (see 11)

Rd.	Pick	Player	Pos.	College
1	8	Mike Munchak	G	Penn State
2a	35	(Pick traded to Oakland)		
2b	44	Oliver Luck	QB	West Virginia
3a	67	(Pick traded to L.A. Rams)	)	
3b	72	Stan Edwards	RB	Michigan
3c	77	Robert Abraham	LB	N.C. State
4	94	Steve Bryant	WR	Purdue
5	121	Malcolm Taylor	DE	Tennessee State
6	148	Gary Allen	RB	Hawaii

### **ALL-TIME DRAFT SELECTIONS**

7	175	(Traded to Detroit)			
8	207	(Traded to L.A. Rams)			
9	234	Matt Bradley	DB	Penn State	
10	261	Ron Reeves	QB	Texas Tech	
11	287	Jim Campbell	TE	Kentucky	
12	314	Donnie Craft	RB	Louisville	

#### Draft Notes

- 2a Pick traded to Oakland (see 1981, 1)
- 2b Pick acquired from L.A. Rams along with 1982 third round pick (77 overall) for TE Mike Barber and 1982 third round pick (67 overall)
- 3a Pick traded to L.A. Rams (see 2b)
- 3b Pick acquired from N.Y. Giants for RB Rob Carpenter
- 7 Pick traded to Detroit for CB Luther Bradley
- 8 Pick traded to L.A. Rams TE Lewis Gilbert

### 1981

1981				
Rd.	Pick	Player	Pos.	College
1	21	(Traded to Oakland)		
2	48	(Traded to Oakland)		
3	79	Mike Holston	WR	Morgan State
4	106	Nick Eyre	Т	Brigham Young
5	133	Delbert Fowler	LB	West Virginia
6	159	Bill Kay	DB	Purdue
7a	186	(Traded to Seattle)		
7b	193	Don Washington	DB	Texas A&M-Kingsville
8	217	Willie Tullis	WR	Troy State
9	243	Avon Riley	LB	UCLA
10	270	Larry Jones	RB	Colorado State
11	297	Claude Mathews	G	Auburn
12	324	Bill Capece	K	Florida State

#### **Draft Notes**

- 1 Pick traded to Oakland along with 1981 second round pick (48 overall) and 1982 second round pick (35 overall) for TE Dave Casper
- 2 Pick traded to Oakland (see 1)
- 7a Pick traded to Seattle along with 1980 10th round pick (274 overall) for LB Sammy Green
- 7b Pick acquired from Oakland (see 1980, 7a)

### 1980

Rd.	Pick	Player	Pos.	College
1	25	(Traded to New England)		-
2a	38	Angelo Fields	Т	Michigan State
2b	52	Daryle Skaugstad	DT	California
3	79	Tim Smith	WR	Nebraska
4	106	Chris Combs	TE	New Mexico
5	134	John Corker	LB	Oklahoma State
6	160	(Traded to New England)		
7a	182	Craig Bradshaw	QB	Utah State
7b	190	(Traded to N.Y. Jets)		
8	217	Harold Bailey	QB/TE	Oklahoma State
9	244	Ed Harris	RB	Bishop
10	274	(Traded to Seattle)		
11	301	Eddie Preston	WR	Western Kentucky
12	328	Wiley Pitts	WR	Temple

- 1 Pick traded to New England along with sixth round pick (160 overall) for T Leon Gray
- 2a Pick acquired from Kansas City for QB Steve Fuller
- 6 Pick traded to New England (see 1)
- 7a Pick acquired from Oakland along with 1981 seventh round pick (193 overall) for DB Jack Tatum
- 7b Pick traded to N.Y. Jets for WR Rich Caster
- 10 Pick traded to Seattle along with 1981 seventh round pick (186 overall) for LB Sammy Green

#### 1979

	•				
Rd.	Pick	Player	Pos.	College	
1	23	(Traded to Kansas City)		-	
2a	31	Mike Stensrud	DF	Iowa State	

2b	50	Jesse Baker	DE	Jacksonville State
3a	69	(Traded to Baltimore)		
3b	72	Kenny King	RB	Oklahoma
3c	78	(Traded to Tampa Bay)		
4	104	(Traded to San Diego)		
5	133	(Traded to Tampa Bay)		
6a	143	Daryl Hunt	LB	Oklahoma
6b	159	Mike Murphy	LB	S.W. Missouri
7	171	Tim Ries	DB	S.W. Missouri
8	214	Carter Hartwig	DB	Southern California
9	243	Rich Ellender	WR	McNeese State
10	(Pick u	sed in 1978 supplemental d	Iraft)	
11	298	Mike Taylor	Τ	Georgia Tech
12	324	Wayne Wilson	RB	Shepherd

#### **Draft Notes**

- 1 Pick traded to Kansas City for 1979 second round pick (31 overall) and 1980 second round pick (38 overall)
- 2a Pick acquired in Kansas City trade (see 1)
- 3a Pick traded to Baltimore for 1979 third round pick (72 overall) and seventh round pick (171 overall)
- 3b Pick acquired in Baltimore trade (see 3a)
- 3c Pick traded to Tampa Bay (see 1978, 1a)
- 4 Pick traded to San Diego for QB Neal Jeffrey
- 5 Pick traded to Tampa Bay (see 1978, 1a)
- 6a Pick acquired from Buffalo for T Elbert Drungo
- 7 Pick acquired in Baltimore trade (see 3a)
- 10 Pick used on WR Johnnie Dirden (Sam Houston State) in 1978 supplemental draft

### 1978

Rd.	Pick	Player	Pos.	College
1a	1	Earl Campbell	RB	Texas
1b	17	(Traded to Tampa Bay)		
2	44	(Traded to Tampa Bay)		
3	73	Gifford Nielsen	QB	Brigham Young
4	98	Mike Renfro	WR	Texas Christian
5	127	(Traded to Kansas City)		
6	154	Conrad Rucker	TE	Southern
7	183	(Traded to Buffalo)		
8	210	J.C. Wilson	DB	Pittsburgh
9	239	Jim Mol	DE	Morningside
10	266	Steve Young	TE	Wake Forest
11	295	Willie Thicklen	WR	Alabama State
12	322	John Schuhmacher	G	Southern California

#### **Draft Notes**

- 1a Pick acquired from Tampa Bay for 1978 first round pick (17 overall) and second round pick (44 overall), 1979 third round pick (78 overall) and fifth round pick (133 overall) and TE Jimmie Giles
- 1b Pick traded to Tampa Bay (see 1a)
- 5 Pick traded to Kansas City for WR Otis Taylor
- 7 Pick traded to Buffalo for DE Jimmy Dean

Rd.	Pick	Player	Pos.	College
1	11	Morris Towns	Т	Missouri
2	38	George Reihner	G	Penn State
3a	65	(Traded to San Francisco	)	
3b	66	Tim Wilson	RB	Maryland
3c	70	Jimmie Giles	TE	Alcorn State
3d	84	Rob Carpenter	RB	Miami (Ohio)
4a	95	(Traded to Kansas City)		
4b	98	Warren Anderson	WR	West Virginia State
5		(Choice forfeited)		
6a	148	Gary Woolford	DB	Florida State
6b	165	David Carter	С	Western Kentucky
7	178	(Traded to New York Giar	nts)	
8a	198	Steve Davis	WR	Georgia
8b	205	Eddie Foster	WR	Houston
9	232	Bill Currier	DB	South Carolina
10	262	Harvey Hull	LB	Mississippi State

### **ALL-TIME DRAFT SELECTIONS**

11	289	Al Romano	LB	Pittsburgh
12	316	Ove Johansson	K	Abilene Christian

#### **Draft Notes**

- 3a Pick traded to San Francisco along with 1976 first round pick (21 overall) for RB Vic Washington
- 3b Pick acquired from Green Bay along QB John Hadl and DB Ken Ellis for QB Lynn Dickey
- 3c Pick acquired from Miami along with fourth round pick (98 overall) for CB Ken Ellis
- 3d Pick acquired from Oakland for WR Emmett Edwards
- 4a Pick traded to Kansas City along with 1976 fifth round pick (144 overall) for WR Elmo Wright
- 4b Pick acquired in Miami trade (see 3c)
- 6b Pick acquired from New England
- 7 Pick traded to N.Y. Giants for RB Joe Dawkins
- 8a Pick acquired from Seattle for WR Steve Largent

#### 1976

Rd.	Pick	Player	Pos.	College
1	21	(Traded to San Francisco)	)	_
2	48	Mike Barber	TE	Louisiana Tech
3	79	(Traded to Kansas City)		
4a	113	(Traded to Oakland)		
4b	117	Steve Largent	WR	Tulsa
5	144	(Traded to Kansas City)		
6	173	Todd Simonsen	Τ	South Dakota State
7a	197	Larry Harris	DT	Oklahoma State
7b	202	(Traded to New England)		
8	229	Bobby Simon	Τ	Grambling State
9	256	Art Stringer	LB	Ball State
10	284	Steve Kincannon	QB	Humboldt State
11	311	Skip Walker	RB	Texas A&M
12a	324	Larry Bell	Τ	East Texas State
12b	337	(Traded to San Diego)		
13	368	Dan O'Rourke	WR	Colorado State
14	395	John Reimer	Т	Wisconsin
15	422	Bobby Byars	DT	Cheyney
16	452	Claude Johnson	LB	Florida A&M
17	479	Allen Misher	WR	LSU

#### **Draft Notes**

- 1 Pick traded to San Francisco along with 1977 third round pick (65 overall) for RB Vic Washington
- 3 Pick traded to Kansas City
- 4a Pick traded to Oakland along with 1975 fifth round pick (115 overall) for S Tommy Maxwell
- 4b Pick acquired from L.A. Rams
- $\bullet$  5 Pick traded to Kansas City along with 1977 fourth round pick (95 overall) for WR Elmo Wright
- 7a Pick acquired from Denver for DB Jeff Severson
- 7b Pick traded to New England for TE Bob Adams
- 12a Pick acquired from Cleveland for WR Willie Miller
- 12b Pick traded to San Diego for WR Jerry LeVias

#### 1975

Rd.	Pick	Player	Pos.	College
1a	6	Robert Brazile	LB	Jackson State
1b	15	Don Hardeman	RB	Texas A&M-Kingsville
2	40	Emmett Edwards	WR	Kansas
3	65	(Traded to Atlanta)		
4	90	(Traded to Dallas)		
5	115	(Traded to Oakland)		
6	146	Jesse O'Neal	DE	Grambling State
7a	162	Mike Biehle	Т	Miami (Ohio)
7b	171	Mark Cotney	DB	Cameron
8	196	Jerry Lawrence	DT	South Dakota State
9	221	Bob Bruer	TE	Minn StMankato
10	246	Alan Pringle	K	Rice
11	271	John Sawyer	TE	Southern Mississippi
12	302	Willie Miller	WR	Colorado State
13	327	Ricky Scales	WR	Virginia Tech

14	352	Jody Medford	G	Rice
15	377	Jack Holmes	RB	Texas Southern
16	402	Ken Lambert	DB	Virginia Tech
17	427	Ricky Seeker	С	Texas A&M

#### **Draft Notes**

- 1a Pick acquired from Kansas City along with DT Curley Culp for DE John Matuszak
- 3 Pick traded to Atlanta for LB Buane Benson
- 4 Pick traded to Dallas for WR Mike Montgomery
- 5 Pick traded to Oakland along with 1976 fourth round pick (113 overall) for S Tommy Maxwell
- 7a Pick acquired from Kansas City for RB Bill Thomas

#### 1974

1317				
Rd.	Pick	Player	Pos.	College
1	1	(Traded to Dallas)		_
2	27	(Traded to Buffalo)		
3	53	(Traded to Dallas)		
4	79	Steve Manstedt	LB	Nebraska
5	105	(Traded to Washington)		
6a	131	(Traded to New Orleans)		
6b	154	Booker Brown	G	Southern California
7	157	Leonard Fairley	DB	Alcorn State
8	183	Mike McCoy	DB	Western Kentucky
9	209	(Traded to New England)		
10	235	(Traded to New Orleans)		
11	261	Steve Taylor	С	Auburn
12	287	Ricky Browne	LB	Florida
13	313	Dan Dixon	G	Boise State
14	339	(Traded to Buffalo)		
15	365	Billy Johnson	WR	Widener
16	391	Matthew Williams	RB	N.E. Louisiana
17	417	Bill Hedge	Т	N.W. Missouri State

### Draft Notes

- 1 Pick traded to Dallas along with 1974 third round pick (53 overall) for DE Tody Smith and WR Billy Parks
- 2 Pick traded to Buffalo for LB Al Cowlings
- 3 Pick traded to Dallas (see 1)
- 5 Pick traded to Washington for S Alvin Haymond
- 6a Pick traded to New Orleans along with 10th round pick (235 overall) for RB James Ford
- 6b Pick acquired from L.A. Rams for DE Bob Crum
- 9 Pick traded to New England for LB Steve Kiner
- 10 Pick traded to New Orleans (see 6a)
- 14 Pick traded to Buffalo for T Levert Carr

### 1973

Rd.	Pick	Player	Pos.	College
1a	1	John Matuszak	DE	Tampa
1b	14	George Amundson	RB	Iowa State
2	27	(Traded to Kansas City)		
3a	53	(Traded to New Orleans)		
3b	61	(Traded to Baltimore)		
4	79	Gregg Bingham	LB	Purdue
5	105	Edesel Garrison	WR	Southern California
6	131	Ron Mayo	TE	Morgan State
7	157	Shelby Jordan	Т	Washington (Mo.)
8	183	Joe Blahak	DB	Nebraska
9	209	Mark Williams	K	Rice
10	235	Darrell Vaughn	DT	Northern Colorado
11	261	Larry Eaglin	DB	Stephen F. Austin
12	287	Brad Lyman	WR	UCLA
13	313	Willie Martin	G	N.E. Oklahoma
14	339	Ron Lou	С	Arizona State
15	365	Roger Goree	LB	Baylor
16	391	Tim Dameron	WR	East Carolina
17	417	Randy Braband	LB	Texas

#### **Draft Notes**

• 1b - Pick acquired from Atlanta for DT Mike Tilleman

## **ALL-TIME DRAFT SELECTIONS**

- 2 Pick traded to Kansas City
- 3a Pick traded along with 1972 second round pick (31 overall) for DT Mike Tilleman
- 3b Pick acquired from Denver for QB Charley Johnson; Pick traded to Baltimore for C Bill Curry

#### 1972

Rd.	Pick	Player	Pos.	College
1	6	Greg Sampson	DE	Stanford
2	31	(Traded to New Orleans)		
3a	56	Lewis Jolley	RB	North Carolina
3b	75	Solomon Freelon	G	Grambling State
4	84	(Traded to St. Louis)		
5	109	(Traded to Denver)		
6a	134	Joe Bullard	DB	Tulane
6b	136	Elmer Allen	LB	Mississippi
7	162	Eric Hutchinson	DB	Northwestern
8	187	Guy Roberts	LB	Maryland
9	212	Willie Postler	Т	Montana
10a	240	Rhett Dawson	WR	Florida State
10b	259	Jimmy Butler	TE	Tulsa
11	264	Ron Evans	Т	Baylor
12	290	Willie Rodgers	RB	Jackson State
13	318	Willie Roberts	DB	Houston
14	343	Gary Crockett	С	Lamar
15	368	(Traded to Pittsburgh)		
16	396	Guy Murdock	С	Michigan
17	421	Kelly Cochrane	QB	Miami (Fla.)

#### **Draft Notes**

- $\bullet$  2 Pick traded along with 1973 third round pick (53 overall) for DT Mike Tilleman
- 3b Pick acquired from Kansas City
- 4 Pick traded to St. Louis for LB Dave Olerich
- 5 Pick traded to Denver for Cleo Johnson
- 6b Pick acquired from Denver
- 15 Pick traded to Pittsburgh for Worthy McClure

### 1971

Rd.	Pick	Player	Pos.	College
1	3	Dan Pastorini	QB	Santa Clara
2	31	(Traded to New Orleans)		
3	56	Lynn Dickey	QB	Kansas State
4	81	Larron Jackson	Т	Missouri
5	109	Willie Armstrong	RB	Grambling State
6	134	Willie Alexander	DB	Alcorn State
7a	159	Phil Croyle	LB	California
7b	174	Larry Watson	Т	Morgan State
8	187	(Traded to Denver)		
9	212	Floyd Rice	TE	Alcorn State
10	237	Russ Price	DE	North Carolina Central
11	265	Macon Hughes	WR	Rice
12	290	John Thompson	G	Minnesota
13	315	Joe Hoing	G	Arkansas Tech
14	343	Dick Adams	DB	Miami (Ohio)
15	368	Andy Hopkins	RB	Stephen F. Austin
16	393	Moses Denson	RB	Maryland-E. Shore
17	421	Calvin Fox	LB	Michigan State

### **Draft Notes**

- 2 Pick traded to New Orleans
- 7b Pick acquired from New York Giants
- 8 Pick traded to Denver

### 1970

Rd.	Pick	Player	Pos.	College
1	14	Doug Wilkerson	G	North Carolina Central
2a	31	Leo Brooks	DT	Texas
2b	40	Bill Dusenberry	RB	Johnson Smith
3	66	(Traded to Cleveland)		
4	92	Spike Jones	Р	Georgia
5a	110	Ron Saul	G	Michigan State

5b 6 7	118 144 170	Ed Duley Benny Johnson Charles Olson	DT DB DB	Northern Arizona Johnson Smith Concordia College
8	196	Mike McClish	Т	Wisconsin
9	222	Charles Blossom	DE	Texas Southern
10	248	Joe Dawkins	RB	Wisconsin
11	274	Robert Morris	С	Duke
12	300	Richard Dawkins	TE	Johnson Smith
13	326	Jess Lewis	LB	Oregon State
14	352	Claire Rasmussen	G	Wisconsin-Oshkosh
15	378	Dave Sharp	Т	Stanford
16		No choice		
17	430	Julian Fagan	Р	Mississippi

#### **Draft Notes**

- 2a Pick acquired from Boston
- 3 Pick traded to Cleveland
- 5a Pick acquired from Cincinnati
- 16 Pick used on underclassman (WR Chris Myers, Kenyon)

#### 1969

Pick	Player	Pos.	College
15	Ron Pritchard	LB	Arizona State
40	Jerry LeVias	WR	Southern Methodist
65	Elbert Drungo	Т	Tennessee State
78	Rich Johnson	RB	Illinois
93	Charlie Joiner	WR	Grambling
96	Roy Gerela	K	New Mexico State
118	Johnny Peacock	S	Houston
143	Willie Grate	WR	South Carolina State
171	Mike Richardson	RB	Southern Methodist
196	Glenn Woods	DT	Prairie View
221	Ed Watson	LB	Grambling
249	Joe Pryor	TE	Boston College
256	Bob Naponic	QB	Illinois
274	Terry May	DE	Southern Methodist
299	George Resley	DT	Texas A&M
327	Richard Pickens	RB	Tennessee
352	Roy Don Reeves	DB	South Carolina
377	John Tyszkiewicz	G	Chattanooga
405	Lloyd Wainscott	LB	Texas
430	Hank Autry	С	Southern Mississippi
	15 40 65 78 93 96 118 143 171 196 221 249 256 274 299 327 352 377 405	15 Ron Pritchard 40 Jerry LeVias 65 Elbert Drungo 78 Rich Johnson 93 Charlie Joiner 96 Roy Gerela 118 Johnny Peacock 143 Willie Grate 171 Mike Richardson 196 Glenn Woods 221 Ed Watson 249 Joe Pryor 256 Bob Naponic 274 Terry May 299 George Resley 327 Richard Pickens 352 Roy Don Reeves 377 John Tyszkiewicz 405 Lloyd Wainscott	15 Ron Pritchard LB 40 Jerry LeVias WR 65 Elbert Drungo T 78 Rich Johnson RB 93 Charlie Joiner WR 96 Roy Gerela K 118 Johnny Peacock S 143 Willie Grate WR 171 Mike Richardson RB 196 Glenn Woods DT 221 Ed Watson LB 249 Joe Pryor TE 256 Bob Naponic QB 274 Terry May DE 299 George Resley DT 327 Richard Pickens RB 352 Roy Don Reeves DB 377 John Tyszkiewicz 405 Lloyd Wainscott LB

### **Draft Notes**

- 3b Pick acquired from New York Jets
- 4b Pick acquired from San Diego
- 10b Pick acquired from Oakland

### 1968

Rd.	Pick	Player	Pos.	College
1	22	(Traded to Kansas City)		
2	49	Mac Haik	WR	Mississippi
3	77	Elvin Bethea	DE	North Carolina A&T
4	105	Jim Beirne	WR	Purdue
5	133	Bob Longo	TE	Pittsburgh
6	160	(Traded to Cincinnati)		
7	187	Paul Toscano	DB	Wyoming
8	214	(Traded to New York)		
9a	224	Bob Robertson	Т	Illinois
9b	240	(Traded to Miami)		
10a	263	Joe Peace	LB	Louisiana Tech
10b	268	Tom Domres	DT	Wisconsin
11	295	Bill Halley	TE	La Verne
12	322	Barry Lischner	RB	Missouri
13	349	Jim Dousay	RB	Louisiana State
14	376	Rich Stotter	LB	Houston
15	403	(Traded to San Diego)		
16	430	Bob Smith	S	Miami (Ohio)
17	457	Billy Alsbrooks	DB	North Carolina Central

### **Draft Notes**

• 1 - Pick traded to Kansas City along with QB Jacky Lee and DT Ernie

## **ALL-TIME DRAFT SELECTIONS**

Ladd for QB Pete Beathard

- 6 Pick traded to Cincinnati
- 8 Pick traded to New York Jets
- 9a Pick acquired from Boston
- 9b Pick traded to Miami
- 10a Pick acquired from San Diego
- 15 Pick traded to San Diego

### 1967

Rd.	Pick	Player	Pos.	College
1a	5	George Webster	LB	Michigan State
1b	23	Tom Regner	G	Notre Dame
2a	30	Bob Davis	QB	Virginia
2b	49	Roy Hopkins	RB	Texas Southern
3	56	Larry Carwell	CB	Iowa State
4	86	Carel Stith	DT	Nebraska
5a	111	Pete Johns	S	Tulane
5b	118	Willie Parker	DT	Arkansas AM&N
5c	127	Zeke Moore	CB	Lincoln
6	136	Pete Barnes	LB	Southern
7	164	Ed Carrington	TE	Virginia
8a	189	Johnny Brunson	RB	Benedict
8b	201	Sharon Washington	WR	N.E. Missouri
9	214	Ken Houston	S	Prairie View
10a	242	Woody Campbell	RB	Northwestern
10b	261	Tim Sheehan	С	Stanford
11	267	Harold Decker	DE	Kalamazoo
12	292	(Traded to Buffalo)		
13	319	(Traded to Buffalo)		
14	345	Henry Hailstock	G	Lincoln
15	370	Marvin McQueen	LB	Mississippi
16	398	Rex Keeling	K	Samford
17	423	Larry Lee	WR	Texas A&M

### **Draft Notes**

- 1b Pick acquired from Dallas along with second round pick (49 overall) and two fifth round picks (118 and 127 overall) for T Ralph Neely
- 2b Pick acquired from Dallas (see 1b)
- 5b Pick acquired from Dallas (see 1b)
- 5c Pick acquired from Dallas (see 1b)
- 8b Pick acquired from Oakland
- 10b Pick acquired from Kansas City for C Wayne Frazier in 1966
- 12 Pick traded to Buffalo
- 13 Pick traded to Buffalo

#### 1966 Redshirt Draft

Rd.	Pick	Player	Pos.	College
1		Tom Fisher	LB	Tennessee
2		Tim Van Galder	QB	Iowa State
3		Ralph Dunlop	T	Baylor
4		Bill Davis	QB	Lamar Tech
5		Richard Gover	T	Virginia State
6		John Gary	T	Grambling
7		Clyde Pettaway	Τ	North Carolina A&T
8		Roger Marshall	QB	Baylor
9		Lee Garner	LB	Mississippi
10		Dan Goich	Τ	California
11		Charles Arkwright	Т	Georgia

### 1966

Rd.	Pick	Player	Pos.	College
1	5	Tommy Nobis	LB	Texas
2	12	Stan Hindman	G	Mississippi
3	21	George Rice	DT	Louisiana State
4	28	George Allen	Т	West Texas State
5	37	Hoyle Granger	FB	Mississippi State
6	45	Dave Long	E	Iowa
7	54	Hartwell Menefee	DB	New Mexico State
8	67	Dan Bland	DB	Mississippi State
9	77	Dick Suffell	DB	S.W. Texas State
10	86	Wilbur Aylor	G	S.W. Texas State
11	95	Monte Ledbetter	E	N.W. Louisiana

12	104	Harry Day	Е	Memphis State
13	113	Fred Zimmerman	LB	Toledo
14	122	Butch Lince	Т	North Dakota
15	131	Tommy Dillard	Т	Austin Peay
16	140	Steve Smith	E	Michigan
17	149	Lyle Loebach	Т	Simpson
18	158	Ed Buzzell	QB	Ottawa
19	167	Frank Fuller	Т	Drake
20	176	Dave Odegaard	Т	Bemidji State

### 1965 Redshirt Draft

Rd.	Pick	Player	Pos.	College
1		Donny Anderson	HB	Texas Tech
2		Glen Ray Hines	Т	Arkansas
3		Mike Shinn	E	Kansas
4		Ollie Cordill	QB	Memphis State
5		Jerry Crumpler	Т	Missouri
6		(Pick to Oakland)		
7		Leo Lowery	FB	Texas Tech
8		Len Sears	Т	South Carolina
9		Tom Bleick	HB	Georgia Tech
10		George Hafner	QB	McNeese State
11		Bill Anderson	QB	Tulsa
12		Harlan Lane	Е	Baylor

#### 1965

1303				
Rd.	Pick	Player	Pos.	College
1	2	Lawrence Elkins	Е	Baylor
2a	10	Malcolm Walker	С	Rice
2b	15	Ralph Neely	Τ	Oklahoma
3	18	Ernie Koy	HB	Texas
4	26	Bobby Maples	LB	Baylor
5	34	Frank Molden	Τ	Jackson State
6	42	Dennis Murphy	Т	Florida State
7		(Pick to Kansas City)		
8a	58	Ray Ogden	HB	Alabama
8b	59	Roy Hilton	LB	Jackson State
9	66	George Kinney	DT	Wiley
10	74	Maxie Williams	G	S.E. Louisiana
11		(Pick to Oakland)		
12	90	Bob Reed	G	Tennessee State
13	98	Bob Felts	HB	Florida A&M
14	106	Norman Evans	Τ	Texas Christian
15	114	Tony Guillory	LB	Lamar Tech
16	122	Junior Coffey	RB	Washington
17	130	Jim Grisham	FB	Oklahoma
18a	138	Russ Mundy	FB	West Texas State
18b	143	Russell Wayt	LB	Rice
19	146	Frank Fox	Т	Sam Houston State
20	154	Gus Brezina	G	Houston

#### **Draft Notes**

- 2b Pick acquired from Boston
- 7 Pick traded to Kansas City
- 8b Pick acquired from Oakland
- 11 Pick traded to Oakland

Pick	Player	Pos.	College
6	Scott Appleton	DT	Texas
9	Charley Taylor	HB	Arizona State
14	Billy Truax	Е	Louisiana State
22	Bobby Crenshaw	G	Baylor
30	Ode Burrell	HB	Mississippi State
33	John Varnell	DT	West Texas State
38	Sid Blanks	HB	Texas A&I
46	Dave Wilcox	DE	Oregon
54	(Traded to Denver)		
62	Ezell Seals	HB	Prairie View
70	Jerry Burton	HB	N.W. Louisiana
78	Sammy Odeom	LB	N.W. Louisiana
86	Owen Dejanovich	G	Arizona State
	6 9 14 22 30 33 38 46 54 62 70 78	6 Scott Appleton 9 Charley Taylor 14 Billy Truax 22 Bobby Crenshaw 30 Ode Burrell 33 John Varnell 38 Sid Blanks 46 Dave Wilcox 54 (Traded to Denver) 62 Ezell Seals 70 Jerry Burton 78 Sammy Odeom	6 Scott Appleton DT 9 Charley Taylor HB 14 Billy Truax E 22 Bobby Crenshaw G 30 Ode Burrell HB 33 John Varnell DT 38 Sid Blanks HB 46 Dave Wilcox DE 54 (Traded to Denver) 62 Ezell Seals HB 70 Jerry Burton HB 78 Sammy Odeom LB

# **ALL-TIME DRAFT SELECTIONS**

12	94	Benny Nelson	DB	Alabama
13	102	(Traded to Kansas City)		
14	110	Ken Henson	С	Texas Christian
15	118	Pat Crain	FB	Clemson
16	126	Bill Munson	QB	Utah State
17	134	Dick Leeuwenburg	Τ	Stanford
18	142	Bob Nichols	Т	Stanford
19	150	Carl Robinson	Τ	Prairie View
20	158	Pete Jaquess	DB	Eastern New Mexico
21	166	Jerry Cole	Е	S.W. Texas State
22	174	Ed Kessler	FB	North Carolina
23	182	Jim Whitehead	Т	Georgia
24	190	John Garrett	LB	Oklahoma
25	198	Dick Bowe	Т	Rice
26	206	Alex Zenko	Т	Kent State

#### **Draft Notes**

- 2a Pick acquired from Denver
- 5a Pick acquired from Denver
- 7 Pick traded to Denver
- 13 Pick traded to Kansas City

## 1963

Rd.	Pick	Player	Pos.	College
1	6	Danny Brabham	LB	Arkansas
2	15	Don Estes	Т	Louisiana State
3	22	Jerry Cook	HB	Texas
4a	25	Lee Roy Caffey	LB	Texas A&M
4b	31	Jerry Hopkins	С	Texas A&M
5a	33	Homer Jones	RB	Texas Southern
5b	38	Don Chuy	Т	Clemson
6	47	Lionel Aldridge	DE	Utah State
7	54	Johnny Baker	LB	Mississippi State
8	63	Jim Burson	HB	Auburn
9	70	Ed Burke	Т	Notre Dame
10	78	(Traded to Denver)		
11a	84	Tom Brown	G	Pittsburgh
11b	86	(Traded to Boston)		
12	95	(Traded to Oakland)		
13	102	(Traded to Oakland)		
14	111	Don Trull	QB	Baylor
15	118	No choice		
16	127	Rex Benson	Т	Miami
17	134	Jerry Griffin	E	Louisiana Tech
18	143	Paul Lea	HB	Oklahoma
19	150	Bob Hoover	HB	Florida
20	159	Wayne Lee	С	Oklahoma
21	166	Staley Faulkner	Т	Texas
22	175	Sam Byer	LB	Texas A&M
23	182	Gene Raesz	Е	Rice
24	191	Bob Burton	Т	Grambling
25	198	Gary Kaltenbach	Т	Pittsburgh
26	207	Dave Thiesen	HB	Nebraska
27	214	Al Hildebrand	Т	Stanford
28	223	Tim Stein	С	Miami (Ohio)
29	230	Oliver Ross	Т	West Texas State

#### **Draft Notes**

- 4a Pick acquired from Oakland
- 5a Pick acquired from Oakland
- 10 Pick traded to Denver
- 11a Pick acquired from Buffalo
- 11b Pick traded to Boston
- 12 Pick traded to Oakland
- 13 Pick traded to Oakland
- 15 Pick used on underclassman (HB Joe Don Looney, Oklahoma)

## 1962

Rd.	Pick	Player	Pos.	College
1	7	Ray Jacobs	DT	Howard Payne
2	15	Earl Gros	FB	Louisiana State
3	23	Pete Case	T	Georgia

4a	30	Gary Cutsinger	DE	Oklahoma State
4b	31	(Traded to San Diego)		
5	39	Bill Rice	E	Alabama
6	47	Ray Pinion	G	Texas Christian
7	55	Gus Gonzales	G	Tulane
8	63	Clyde Brock	DT	Utah State
9	71	Larry Onesti	LB	Northwestern
10	79	Bob Moses	Е	Texas
11	87	John Thomas	G	McMurry
12	95	Jack Collins	HB	Texas
13	103	Royce Cassell	Е	New Mexico State
14	111	Glynn Griffing	QB	Mississippi
15	119	Ken Shaffer	Т	Marquette
16	127	Bill Ray Adams	FB	Mississippi
17	135	Bill Miller	DT	N.M. Highlands
18	143	Art Perkins	HB	North Texas State
19	151	Bobby Jancik	DB	Lamar Tech
20	159	Joe Bob Isbell	G	Houston
21	167	Roland Jackson	FB	Rice
22	175	Ken Bolin	HB	Houston
23	183	Bill Van Buren	С	lowa
24	191	Boyd Melvin	Т	Northwestern
25	199	Bob Johnson	Т	Rice
26	207	Harold Hays	G	Mississippi Southern
27	215	Roger McFarland	HB	Kansas
28	223	Gary Henson	Е	Colorado
29	231	Ron Osborne	Т	Clemson
30	239	Bob Clemens	HB	Pittsburgh
31	247	Al Kimbrough	HB	Northwestern
32	255	Bernard Wyatt	HB	Iowa
33	263	Al Lerderle	Е	Georgia Tech
34	271	Don Talbert	Т	Texas

## **Draft Notes**

- 4a Pick acquired from Boston
- 4b Pick traded to San Diego

## 1961

1301				
Rd.	Pick	Player	Pos.	College
1	8	Mike Ditka	E	Pittsburgh
2	16	Tom Goode	С	Mississippi State
3	24	Walter Suggs	Т	Mississippi State
4	32	Bobby Walden	HB	Georgia
5	40	Monte Lee	LB	Texas
6	48	Jake Gibbs	QB	Mississippi
7	56	Dick Reynolds	Т	N.C. State
8	64	Houston Antwine	G	Southern Illinois
9	72	Ralph White	Т	Bowling Green
10	80	Charles Lee	С	Iowa
11	88	Robert Bird	G	Bowling Green
12	96	Bob McLeod	E	Abilene Christian
13	104	Gerald Hinton	G	Louisiana Tech
14	112	Jimmy King	Т	Clemson
15	120	Dennis Ferriter	С	Marquette
16	128	Larry Wood	HB	Northwestern
17	136	Sam Fewell	Т	South Carolina
18	144	Ike Grimsley	HB	Michigan State
19	152	Myron Pearson	HB	Colorado
20	160	Lewis Johnson	HB	Florida A&M
21	168	Ron Miller	QB	Wisconsin
22	176	Bob Kelly	Е	New Mexico State
23	184	James Anderson	FB	Mississippi
24	192	Ken Gregory	E	Whittier
25	200	Jack Kreider	HB	Tulsa
26	208	Don Fuell	QB	Mississippi Southern
27	216	Boyd King	С	Rice
28	224	John Frongillo	С	Baylor
29a	229	Tom Lewis	Е	Lake Forest
29b	232	Errol Linden	DE	Houston
30	240	Jim Stroud	Т	Rice

## ALL-TIME DRAFT SELECTIONS

#### **Draft Notes**

• 29a - Pick acquired from N.Y. Titans

#### 1960

#### **First Selections**

**Player** Pos. College Peter Arena G Northwestern Dick Bass HB Pacific West William Bohler Τ St. Ambrose Larry Cadwell Т Louisville Billy Cannon HB Louisiana State Doug Cline LB Clemson DeJustice Coleman НВ Illinois **Bob Crandall** HB New Mexico С Cleatus Drinnon Hardin-Simmons John Gremer G Illinois George Herring Т North Texas State С Don Hitt Oklahoma State Steve Johnson QB Pepperdine John Lands Ε Montana Jacky Lee OB Cincinnati Bruce Maher HB Detroit Don Mattson Τ Southern California G Mike McGee Duke **Hugh McInnis** Ε Mississippi State Max Messner Т Cincinnati George Mulholland Ε New Mexico State Gary O'Steen HB Alabama Gene Prebola Ε **Boston University** Palmer Pyle Т Michigan State Т William Roach Texas Christian **Christian Simms** Ε Rutgers Phillip Snowden QB Missouri Don Underwood Τ McNeese State **Duane Whetstone** FΒ George Washington **Bob White** FΒ Ohio State Maury Youmans Syracuse

#### **Second Selections**

Player	Pos.	College
Clair Branch	RB	Texas
Dave Chamberlain	HB	Miami (Ohio)
Stan Fanning	DE	Idaho
Don Cochran	Τ	Alabama
Jim Glasgow	Т	Jackson State
Dave Graham	E	Virginia
Bob Haas	HB	Missouri
Lowell Hughes	QB	Kent State
Dale Johannson	Τ	Augustana
Jim Marshall	DT	Ohio State
Ron Morrison	Т	New Mexico
Jerry Muennink	С	Texas
Paul Oglesby	Т	UCLA
John Peppercorn	E	Kansas
Bob Peterson	С	Oregon
Bob Talamini	G	Kentucky
Bob Towns	E	Georgia
Bob Wasden	E	Auburn
Jim Welch	HB	Southern Methodist
Jim Wolff	HB	Panhandle A&M

## **FREE AGENCY HISTORY**

## 1989

Plan B

## Players Signed (7)

FB Carl Byrum (Buffalo) DE Mark Garalczyk (Jets) WR Kenny Jackson (Philadelphia) TE Calvin Magee (Tampa Bay) LB Matt Monger (Jets) DE/TE Colin Scotts (Arizona) C/G George Yarno (Atlanta)

#### Players Lost (13)

DE Robert Banks (Cleveland) S Keith Bostic (Indianapolis) LB Toby Caston (Detroit) LB Kurt Crain (Green Bay) T John Davis (Buffalo) WR Willie Drewrey (Tampa Bay) LB Mark Dusbabek (Minnesota) QB Brent Pease (Miami) RB Spencer Tillman (San Francisco) T David Viaene (New England) FB Ray Wallace (Pittsburgh) T Doug Williams (Seattle) TE Jamie Williams (San Francisco)

## 1990

Plan B

#### Players Signed (8)

S David Arnold (Pittsburgh) WR Bernard Ford (Dallas) WR Carl Harry (Washington) DE Ezra Johnson (Indianapolis) S Terry Kinard (Giants) S Leander Knight (Jets) WR Geral McNeil (Cleveland) G Tommy Robinson (Atlanta)

#### Players Lost (7)

S Jeff Donaldson (Chiefs) S Tracey Eaton (Arizona) FB Tracy Johnson (Atlanta) TE Bob Mrosko (Giants) DE Anthony Spears (Dallas) TE Chris Verhulst (Denver) C/G George Yarno (Green Bay)

## 1991

Plan B

## Players Signed (7)

DE Robert Banks (Cleveland)

S Eric Bergeson (Atlanta) LB Rick Graf (Miami) S John Hagy (Buffalo) WR Richard Johnson (Detroit) WR Cedric Jones (New England) RB Kerry Porter (Denver)

#### Players Lost (4)

CB Steve Brown (San Francisco) RB Victor Jones (New England) S Brett Tucker (Buffalo) K Tony Zendejas (Los Angeles)

#### 1992

Plan B

## Players Signed (3)

CB Jerry Gray (Los Angeles) WR Jeff Query (Green Bay) RB Spencer Tillman (San Francisco)

#### Players Lost (4)

LB Eric Fairs (Buffalo) WR Drew Hill (Atlanta) WR Alex Johnson (New England) WR Tony Jones (Atlanta)

## **FREE AGENCY HISTORY**

#### 1993

#### Players Signed (2)

WR Willie Drewrey (Tampa Bay) LB Robert Lyles (Atlanta)

## Players Lost (3)

LB Rick Graf (Washington) CB Jerry Gray (Tampa Bay) T Don Maggs (Denver)

#### 1994

## Players Signed (5)

TE Pat Carter (Rams)
P Rich Camarillo (Arizona)
QB Sean Salisbury (Minnesota)
DE Kenny Davidson (Pittsburgh)
RB Todd McNair (Kansas City)

#### Players Lost (3)

DE William Fuller (Philadelphia) DE Sean Jones (Green Bay) P Greg Montgomery (Detroit)

#### 1995

## Players Signed (5)

QB Chris Chandler (Rams) KR Mel Gray (Detroit) C Mark Stepnoski (Dallas) T Irv Eatman (Atlanta) WR Derek Russell (Denver)

#### Players Lost (5)

LB Lamar Lathon (Carolina) S Bo Orlando (San Diego) DE Tim Roberts (New England) G Bill Schultz (Denver) RB Lorenzo White (Cleveland)

## 1996

## Players Signed (4)

WR Willie Davis (Kansas City) RB Ronnie Harmon (San Diego) S Rafael Robinson (Seattle) P Reggie Roby (Tampa Bay)

#### Players Lost (1)

LB Eddie Robinson (Jacksonville)

## 1997

#### Players Signed (2)

QB Dave Krieg (Chicago) LB Lonnie Marts (Tampa Bay)

#### Players Lost (2)

LB Michael Barrow (Carolina) CB Cris Dishman (Washington)

#### 1998

## Players Signed (3)

TE Jackie Harris (Tampa Bay) P Craig Hentrich (Green Bay) WR Yancey Thigpen (Pittsburgh)

#### Players Lost (1)

G Kevin Donnalley (Miami)

#### 1999

## Players Signed (5)

DT Jason Fisk (Minnesota)

DT Mike Jones (New England) FB Lorenzo Neal (Tampa Bay)

QB Neil O'Donnell (Cincinnati) DE Mike Frederick (Jets)

#### Players Lost (3)

DE Anthony Cook (Washington) C Mark Stepnoksi (Dallas) DT Gary Walker (Jacksonville)

#### 2000

#### Players Signed (2)

LB Randall Godfrey (Dallas) T Fred Miller (St. Louis)

#### Players Lost (5)

LB Joe Bowden (Dallas) LB Doug Colman (Oakland) S Anthony Dorsett (Oakland) TE Jackie Harris (Dallas) T Jon Runyan (Philadelphia)

#### 2001

#### Players Signed (2)

K Joe Nedney (Carolina) CB DeRon Jenkins (San Diego)

#### Players Lost (2)

DE Kenny Holmes (N.Y. Giants) CB Denard Walker (Denver)

#### 2002

#### Players Signed (4)

S Lance Schulters (San Francisco) FB Greg Comella (N.Y. Giants) C Jeff Smith (Jacksonville) RB Robert Holcombe (St. Louis)

## Players Lost (4)

DT Jason Fisk (San Diego) DT Josh Evans (N.Y. Jets) LB Greg Favors (Indianapolis) C Kevin Long (Jacksonville)

#### 2003

#### Players Signed (0)

## Players Lost (5)

WR Kevin Dyson (Carolina) DT John Thornton (Cincinnati) CB Dainon Sidney (Buffalo) CB Donald Mitchell (Dallas) S Rich Coady (Indianapolis)

#### 2004

## Players Signed (0)

#### Players Lost (2)

DE Jevon Kearse (Philadelphia) DT Robaire Smith (Houston)

#### 2005

## Players Signed (1)

DE Kyle Vanden Bosch (Arizona)

#### Players Lost (4)

RB Antowain Smith (New Orleans) WR Eddie Berlin (Chicago) CB Andre Dyson (Seattle) TE Shad Meier (New Orleans)

#### 2006

#### Players Signed (4)

WR David Givens (New England) S Chris Hope (Pittsburgh) C Kevin Mawae (N.Y. Jets) LB David Thornton (Indianapolis)

#### Players Lost (4)

LB Rocky Boiman (Dallas) C Justin Hartwig (Carolina) LB Brad Kassell (N.Y. Jets) S Tank Williams (Minnesota)

#### 2007

## Players Signed (6)

LB Ryan Fowler (RFA-Dallas) WR Justin Gage (Chicago) CB Nick Harper (Indianapolis) CB Kelly Herndon (Seattle) QB Tim Rattay (Tampa Bay) S Bryan Scott (New Orleans)

## Players Lost (3)

WR Drew Bennett (St. Louis) DT Robaire Smith (Cleveland) WR Bobby Wade (Minnesota)

#### 2008

### Players Signed (7)

TE Dwayne Blakley (Atlanta)
CB Chris Carr (RFA-Oakland)
TE Alge Crumpler (Atlanta)
DE Jevon Kearse (Philadelphia)
WR Justin McCareins (N.Y. Jets)
OT Jake Scott (Indianapolis)
LB Josh Stamer (Buffalo)

## Players Lost (8)

RB Chris Brown (Houston)
LB Gilbert Gardner (Detroit)
TE Ben Hartsock (Atlanta)
DE Travis LaBoy (Arizona)
DE Antwan Odom (Cincinnati)
DT Randy Starks (Miami)
TE Ben Troupe (Tampa Bay)

#### 2009

## Players Signed (5)

CB DeMarcus Faggins (Houston) DT Jovan Haye (Tampa Bay) WR Mark Jones (Carolina) QB Patrick Ramsey (Denver) WR Nate Washington (Pittsburgh)

## Players Lost (6)

CB Chris Carr (Baltimore)
DT Albert Haynesworth (Washington)
WR Brandon Jones (San Francisco)
CB Eric King (Detroit)
T Daniel Loper (Detroit)
QB Chris Simms (Denver)

## 2010

#### Players Signed (6)

LB Will Witherspoon (Philadelphia) P/K Ricky Schmitt (San Francisco)

## **FREE AGENCY HISTORY**

DE Jason Babin (Philadelphia) CB Tye Hill (Atlanta) QB Chris Simms (Denver) TE Sean Ryan (Washington)

## Players Lost (2)

DE Kyle Vanden Bosch (Detroit) TE Alge Crumpler (New England)

#### 2011

## Players Signed (11)

QB Matt Hasselbeck (Seattle)
DT Shaun Smith (Kansas City)
TE Daniel Graham (Denver)
LB Barrett Ruud (Tampa Bay)
CB Frank Walker (Minnesota)
S Jordan Babineaux (Seattle)
T Pat McQuistan (Miami)
S Anthony Smith (Green Bay)
T Adam Terry (Jacksonville)
RB Kestahn Moore (Washington)
WR Kevin Curtis (Kansas City)

#### Players Lost (4)

DE Jason Babin (Philadelphia) QB Kerry Collins (Indianapolis) LB Stephen Tulloch (Detroit) TE Bo Scaife (Cincinnati)

#### 2012

#### Players Signed (7)

G Steve Hutchinson (Minnesota)
DE Kamerion Wimbley (Oakland)
DE Leger Douzable (Jacksonville)
LB Zac Diles (Indianapolis)
G Kyle DeVan (Philadelphia)
C Jon Cooper (Minnesota)
S Aaron Francisco (Detroit)

#### Players Lost (6)

WR Donnie Avery (Indianapolis)
CB Cortland Finnegan (St. Louis)
S Chris Hope (Atlanta)
DE William Hayes (St. Louis)
DE Jason Jones (Seattle)
LB Barrett Ruud (Seattle)

#### 2013

#### Players Signed (14)

S George Wilson (Buffalo)
LB Moise Fokou (Indianapolis)
RB Shonn Greene (N.Y. Jets)
DT Sammie Hill (Detroit)
G Andy Levitre (Buffalo)
TE Delanie Walker (San Francisco)
G/C Rob Turner (St. Louis)
QB Ryan Fitzpatrick (Buffalo)
S Bernard Pollard (Baltimore)
DE Ropati Pitoitua (Kansas City)
WR Kevin Walter (Houston)
C/G Chris Spencer (Chicago)
RB Jalen Parmele (Jacksonville)
DT Antonio Johnson (Indianapolis)

#### Players Lost (5)

TE Jared Cook (St. Louis) LB Zac Diles (Kansas City) G Leroy Harris (Detroit) DT Sen'Derrick Marks (Jacksonville) DE Jarius Wynn (San Diego)

## 2014

### Players Signed (8)

RB Dexter McCluster (Kansas City)
DL Al Woods (Pittsburgh)
QB Charlie Whitehurst (San Diego)
LB Wesley Woodyard (Denver)
T Michael Oher (Baltimore)
LB Shaun Phillips (Denver)
G/C Eric Olsen (Pittsburgh)
WR Brian Robiskie (Atlanta)

#### Players Lost (4)

CB Alterraun Verner (Tampa Bay) WR Damian Williams (Miami) WR Kenny Britt (St. Louis) QB Rusty Smith (N.Y. Giants)

# **ALL-TIME COACHES ROSTER**

Andrus, Bart	
# Armstrong, Neill	1962-63
Baggett, Charlie	
Baugh, Sammy	1964-65
Beatty, Bruce	
Beightol, Larry	
Bettis, Tom	. 1986-87. '93-94
# Biles, Ed	1974-80, '81-83
Boghosian, Sam	1974-75
Bourgeois, Andy	
Breaux, Don	
Brown, Greg	
Brown, Steve	
Bugel, Joe	
Burke, Matt	
Bush, Frank1	
Byner, Earnest	2008-09
Callahan, Ray	
Campbell, Hugh	
Carpenter, Lew	
# Cecil, Chuck	
Childress, Joe	
* Chow, Norm	2005-07
Conkright, W.F. "Red"	1963-64
* Coury, Dick	
Croom, Sylvester	
Cunningham, Gunther	2001-03
* Dalton, O. Kay	1983-84
Devlin, John	
Devore, Hugh	
Dickson, George	
Dry, F.A	
Durden, Earnel	
# Eddy, Jim	
Ettinger, John	
* Faragalli, Joe	
#\$ Fisher, Jeff	
Fuller, Curtis	
Gaines, Gene	
Galat, Joe	
Galbraith, Marty	
Gambold, Bob	
Gannon, Jonathan	
Gilbert, O'Neill	1997-99
* Gilbride, Kevin	1989-94
Gillman, Sid	1973-74
# Glanville, Jerry	
Graves, Fred	
# Gray, Jerry1	
Hauck, Tim	
* Heimerdinger, Mike	
Helton, Kim	
Henning, Dan	
rioming, Dan	1312

Henshaw, George	1007.05.2012
* Hill, King	
Hoffman, Steve	
Houston, Ken	
Huff, Gary	
Hughes, Ed	1971
Ivy, Frank "Pop"	
Jackson, Milt	
James, Ned	
* Jamieson, Dick	
Jefferson, Shawn	
Johnson, Craig	2000-10
Jones, June	1987-88
Jones, Ronnie	1993
Kaczor, Nate	
Lemm, Wally1	
Lemmerman, Bruce	1984-85
* Loggains, Dowell	
London, Charles	
Lowry, Alan	
Madro, Joe	
Matthews, Bruce	
Maxie, Brett	2012-13
McCalmon, Miller	
McCullough, Ken	
McFadin, "Bud" Lewis	
McGinnis, Dave	
Millard, Keith	2012-13
Miller, Burnie	
\$ Munchak, Mike	
# Nolan, Dick	1981
Norris, Rex	1995-98
Novak, Frank	1989-94
Padilla, Bob	
* Palmer, Chris199	
Pardee, Jack	
Parlavecchio, Chet	
Peccatiello, Larry	
Pendergast, Clancy	1995
Perry, Rod	1005-06
Peterson, Bill	
Petitbon, Richie	
# Phillips, O.A. "Bum"	
Phillips, Wade	
Pitts, Elijah	
Polsfoot, Fran	
Purnell, Russ	
Ragone, Dave	2011-13
Rapp, Vic	1983
Reese, Floyd	
* Rhome, Jerry	
Rice, George	
Roberts, Al	

5.1	
Robertson, Marcus	
Robinson, Wayne	
Rocker, Tracy	
# Ryan, Buddy	
Rymkus, Lou	
Saban, Nick	1988-89
#* Schlinkman, Walt	1960-63,
	1965-71, 1976
# Schwartz, Jim	1999-08
Selcer, Dick	
Sherman, Ray	
* Shipp, Ken	
Shively, Doug	1986-89
* Shofner, Jim	
# Sidwell, Steve	
Simmons, Warren	
Simpson, Jackie	
Skipper, Jim	
Smith, Arthur	
Smith, Jerry	
Smith, Richard	
Smith, Sherman	
Speedie, Mac	
Spencer, Joe	
Stanley, Jim	
Staub, Ralph	
Steber, John	
* Steckel, Les	
Stewart, Rayna	
# Studley, Chuck	1983
Taylor, Hugh "Bones"	1964-65
Thomas, Pat	1990-92
Valero, Art	2011
Vinklarek, Ronnie	2000
# Wallner, Fred	1960-61
Walsh, Bill	
Walters, Steve	
Washburn, Jim	
Watterson, Steve	
Wessman, Richie	
# Williams, Gregg	
Withers, Everett	
Woolley, Joe	
Young, Bob	
Young, John Paul	
Yowarsky, Walt	
Zernhelt, John	
Zwahlen, Ernie	1971

<sup>\*</sup> Indicates offensive coordinator during tenure # Indicates defensive coordinator during tenure \$ Indicates head coach during tenure

ALL-TIME HEAD COACHES SUMMARY							
COACH	YEARS	WON	LOST	TIED	PCT.	PTS.	ALLOWED
Lou Rymkus*	1960-61	12	7	1	.625	546	414
Wally Lemm	1961, 1966-70	38	40	4	.487	1,785	1,702
Frank "Pop" Ivy	1962-63	17	12	0	.586	706	662
Sammy Baugh	1964	4	10	0	.285	310	355
Hugh "Bones" Taylor	1965	4	10	0	.285	298	429
Ed Hughes	1971	4	9	1	.321	251	330
Bill Peterson**	1972-73	1	18	0	.052	241	553
Sid Gillman	1973-74	8	15	0	.347	358	556
O.A. "Bum" Phillips	1975-80	59	38	0	.608	1,857	1,741
Ed Biles***	1981-83	8	23	0	.258	526	774
Chuck Studley	1983	2	8	0	.200	179	286
Hugh Campbell****	1984-85	8	22	0	.266	487	787
Jerry Glanville	1985-89	35	35	0	.500	1,535	1,637
Jack Pardee#	1990-94	44	35	0	.556	1,771	1,418
Jeff Fisher##	1994-2010	147	126	0	.538	5,872	5,719
Mike Munchak	2011-13	22	26	0	.458	1,017	1,069
Ken Whisenhunt	2014	-	-	-	-	-	-
TOTALS	1960-2014	413	434	6	.488	17,739	18,532
(includes postsocen)							

(includes postseason)

# Released after 10 games in 1994 ## Took over after 10 games in 1994

	Α	18
56	Abraham, Robert, LB, N.C. State, 1982-87	75
67	Ackerman, Tom, G, Eastern Washington, 2002-03	84
58	Adibi, Xavier, LB, Virginia Tech, 2012	12
38	Afalava, Al, S, Oregon State, 2012	99
86	Akiu, Mike, WR, Hawaii, 1985-86	70
95/88	Aldridge, Allen, DE, Prairie View, 1971-72	98
79	Aldridge, Kevin, DE/DT, Southern Methodist, 2002	40
36	Aldridge, Melvin, S, Murray State, 1993	36
38	Alexander, Dan, RB/FB, Nebraska, 2001	97
19	Alexander, Willie, CB, Alcorn A&M, 1971-79	49
76/80	Allen, Dalva, DE, Houston, 1960-61	28
31	Allen, Gary, RB, Hawaii, 1982	81
73	Allen, George, DT, West Texas State, 1966-67	58
29	Allen, Patrick, CB, Utah State, 1985-90	22
56	Allred, Colin, LB, Baylor, 2007-10	56
76	Alm, Jeff, DT, Notre Dame, 1990-93	27
84/82	Alston, Mack, TE, Maryland State, 1973-76	22
54/64	Amano, Eugene, C/G, S.E. Missouri State, 2004-12	63
58	Amato, Ken, LS, Montana State, 2003-11	11
12	Amundson, George, RB, Iowa State, 1973-74	78
14	Anderson, Billy, QB, Tulsa, 1967	17
1	Anderson, Gary, K, Syracuse, 2003-04	24
22	Anderson, Herbie, CB, Texas A&I, 1991	81
83	Anderson, Warren, WR, West Virginia State, 1978	33
70	Appleton, Scott, DT, Texas, 1964-66	60
22	Archie, Mike, RB, Penn State, 1996-98	57
39	Armstrong, Adger, RB, Texas A&M, 1980-82	83
86	Arnold, Walt, TE, New Mexico, 1982-83	52
00	Atchason, Jack, TE, Western Illinois, 1960	82
48	Atkins, Bob, S, Grambling, 1970-75	83
96	Atkins, James, DT, Virginia Union, 2002-03	65
61	Autry, Hank, C, Southern Mississippi, 1969-70	4
82	Avery, Donnie, WR, Houston, 2011	82
42	Avery, Steve, FB, Northern Michigan, 1989	54
56	Ayers, Akeem, LB, UCLA, 2011-13	21
00	Ayoro, Akoom, ED, OOLA, 2011 10	2
		23
	<u>B</u>	66
33	Babb, Gene, LB, Austin College, 1962-63	27
93	Babin, Jason, DE, Western Michigan, 2010	84
26	Babineaux, Jordan, S, Southern Arkansas, 2011-12	16
80/11	Bailey, Harold, WR, Oklahoma State, 1981-83	42
82	Bailey, Mario, WR, Washington, 1992	52
57	Bailey, Patrick, LB, Duke, 2010-13	50
		1

18 75	Baker, Ed, QB, Lafayette, 1972 Baker, Jesse, DE, Jacksonville State (Ala.), 1979-87
84	Baker, Johnny, LB, Mississippi State, 1963-66
12/18	Baker, Melvin, WR, Texas Southern, 1972
99	Bakhtiari, Eric, DE, San Diego, 2009
70	Baldridge, Daniel, T, Marshall, 2012
98	Ball, Dave, DE, UCLA, 2008-12
40	Banfield, Tony, CB, Oklahoma State, 1960-65
36	Banks, Chuck, FB, West Virginia Tech, 1987
97	Banks, Robert, DE, Notre Dame, 1988
49/86	Barber, Mike, TE, Louisiana Tech, 1976-81
28	Barclay, Chris, RB, Wake Forest, 2007
81	Barden, Brandon, TE, Vanderbilt, 2012-13
58	Barnes, Pete, LB, Southern, 1967-68
22/32	Barnes, Tomur, CB, North Texas, 1994-97
56/51	Barrow, Micheal, LB, Miami (Fla.), 1993-96
27	Bass, Glen, WR, East Carolina, 1967-68
22	Battle, Jackie, RB, Houston, 2013
63	Baumgartner, Steve, DE, Purdue, 1977-79
11	Beathard, Pete, QB, Southern California, 1967-69
78	Beams, Byron, DT, Notre Dame, 1961
17	Beck, Braden, K, Stanford, 1971
24	Beckham, Tony, CB, Wisconsin-Stout, 2002-05
81/88	Beirne, Jim, WR, Purdue, 1968-73, 1975-76
33	Bell, Billy, CB, Lamar, 1989
60	Bell, Jacob, G/T, Miami (Ohio), 2004-07
57	Belotti, George, C, Southern California, 1960-61
83/19	Bennett, Drew, WR, UCLA, 2001-06
52/50/51	Benson, Duane, LB, Hamline, 1974-76
82	Berlin, Eddie, WR, Northern Iowa, 2001-04
83	Bergey, Bruce, DT, UCLA, 1971
65	Bethea, Elvin, DE, North Carolina A&T, 1968-83
4	Beverly, David, P, Auburn, 1974
82	Billingsley, Ron, DT, Wyoming, 1971-72
54 21	Bingham, Gregg, LB, Purdue, 1973-84 Birdsong, Craig, S, North Texas State, 1987
2	Bironas, Rob, K, Georgia Southern, 2005-13
23	Bishop, Blaine, S, Ball State, 1993-01
66/63	Bishop, Sonny, G, Fresno State, 1964-69
27	Blahak, Joe, S, Nebraska, 1973
84	Blakley, Dwayne, TE, Missouri, 2008
16	Blanda, George, QB, Kentucky, 1960-66
42	<b>Blanks, Sid,</b> RB, Texas A&I, 1964-68
52	Bockwoldt, Colby, LB, Brigham Young, 2006
50	Boiman, Rocky, LB, Notre Dame, 2002-05
-	, , , , , , , , , , , , , , , , , , , ,

<sup>\*</sup> Released after five games in 1961

<sup>\*\*</sup> Released after five games in 1973

<sup>\*\*\*</sup> Resigned after six games in 1983

<sup>\*\*\*\*</sup> Released after 14 games in 1985

Booker, Michael, CB, Nothraska, 2000-01 Booker, Kehris, S. Michigan, 1853-88 Booker, Kehris, S. Michigan, 1853-88 Booker, Kehris, Can, S. E. Lousianars, 1987 Boucher, Scott, G. N. E. Lousianars, 1987 Boucher, Scott, G. N. E. Lousianars, 1987 Booker, A. Can, J. C. Lousianars, 1987 Booker, Garland, LB, Grambling, 1966-72 Brazila Robert, LE, Jackson, 1987-89 Boyette, Garland, LB, Grambling, 1966-72 Brazila Robert, LE, Jackson, 1987-89 Bradshaw, Craig, GB, Usha State, 1968-87 Bradshaw, Craig, GB, Usha State, 1968-87 Bradshaw, Craig, CB, Usha State, 1968-87 Bradshaw, Craig, CB, Usha State, 1968-87 Bradshaw, Craig, CB, Usha State, 1968-89 Brinkley, Beau, LS, Missouri, 2012-13 Brinkley, Beau, LS, Missouri, 2012-13 Brinkley, Beau, LS, Missouri, 2012-13 Brinkley, Beau, LS, Missouri, 2012-13 Brinkley, Beau, LS, Missouri, 2012-13 Brinkley, Beau, LS, Missouri, 2012-13 Brown, Chris, RB, Colorado, 2003-97 Brown, Chris, RB, Colorado, 2003-97 Brown, Chris, RB, Colorado, 2003-97 Brown, Chris, RB, Colorado, 2003-97 Brown, Stew, CB, Oragon, 1990-90 Brown, Regie, WR, Alabama State, 1990-90 Brown, Regie, WR, Alabama State, 1990-90 Brown, Regie, WR, Alabama State, 1990-90 Brown, Stew, CB, Oragon, 1990-90 Brown, Regie, WR, Alabama, 1996-91 Brown, Carlon, Carlona, 2009-19 Brown, Stew, CB, Oragon, 1990-90 Brown, Stew, CB, Oragon, 1990-90 Brown, Regie, WR, Alabama, 1990-90 Brown, Regie, WR, Alabama, 1990-90 Brown, Regie, WR, Alabama, 1990-90 Brown, Regie, WR, Malabama,				
Botchan, Ron, LB, Ocidental, 1961   57				
Souther, Scott, G. N.E. Louisiana*, 1997   Souther, Scott, G. N.E. Louisiana*, 1997   Souther, Scott, G. N.E. Louisiana*, 1998   Souther, John, J. D. M. Southers, 1998   Souther, John, J. D. M. Southers, 1998   Souther, J. S. Souther, 1998   Brown, Donn, J. B. Andron, 1998-99   Brown, Ton, D. B. Souther, 1974   Souther, S. Souther, 1975   Brown, S. Souther, 1974   Souther, S. Souther, 1974   South	25	Bostic, Keith, S, Michigan, 1983-88		Chandler, Chris, QB, Washington, 1995-96
Section   Sect		Botchan, Ron, LB, Occidental, 1961	25	Charles, John, S, Purdue, 1971-74
Septen		Boucher, Scott, G, N.E. Louisiana*, 1987	57	Cheek, Richard, G, Auburn, 1972
Brabham, Danny, LB, Arkansas, 1993-97   Brantey, John, LB, Georgia, 1989   95   Brazife, Robert, IB, Judoson Sister, 1975-84   97   Brezina, Bobby, RB, Houston, 1883   97   Brathey, John, LB, Georgia, 1989   95   Brazife, Robert, IB, Judoson, 1983   97   Brown, Rangier, Suburban, 1974   95   Brazife, Standar, Jerry, TE, Southern, 1974   95   Brown, Chris, RB, Colorado, 2000-017   97   Brown, Rengie, WR, Alabama State, 1995-94   97   Brown, Rengie, WR, Alabama State, 1995-94   97   Brown, Rome, CB, Oregon, 1983-90   97   Brown, Sonny, S. Okahoma, 1987   97   Brown, Tony, CB, Frenson State, 1992-93   97   Brown, Tony, CB, Frenson State, 1992-93   97   Brown, Tony, CB, Frenson State, 1992-93   97   Brown, Tony, CB, Frenson State, 1992-94   97   Burtos, Edward, G, Notro Dame, 1994   97   Burtos, Edward, G, Notro Dame, 1994   97   Burtos, Edward, G, Notro Dame, 1994   97   Burtos, Kerly, Edward, G, Notro Dame, 1994   97   Burtos, Carlos, Sondon, Sondon, 1995   97   Burtos, Rody, LB, Sudanoma, 2017   97   Caldwell, Bryan, DE, Artson State, 1995-96   97   Burtos, Rody, LB, Sudanoma, 2018   97   Carlos, John, LR, Texas Southern, 1977-91   97   Carlos, John, LR, Texas Southern, 1977-91   97   Carlos, John, LR, Texas Southern, 1977-91   97   Carlos, Lander, Carlos, Carlos, John, LR, Texas Southern, 1977-91   97   Carlos, John, LR, Texas Southern, 1977-91   97   Carlos, John,	58/59	Bowden, Joe, LB, Oklahoma, 1992-99		Cheeks, B.W., RB, Texas Southern, 1965
Bradshaw, Craig, OB, Utah State, 1980   42	52	Boyette, Garland, LB, Grambling, 1966-72	79	Childress, Ray, DL, Texas A&M, 1985-95
Brantley, John, LB, Georgia, 1989	85	Brabham, Danny, LB, Arkansas, 1963-67		Cindrich, Ralph, LB, Pittsburgh, 1973-75
Brazile, Robert, LB, Jackson State, 1975-94   69	10	Bradshaw, Craig, QB, Utah State, 1980	42	Clark, Boobie, RB, Bethune-Cookman, 1979-80
Brezina, Bobby, RB, Houston, 1983   31	58	Brantley, John, LB, Georgia, 1989	96	Clauss, Jared, DT, Iowa, 2004-05
Briehl, Tom, Lis, Stanford, 1985-87  8 Britt, Kenny, WR, Rutgers, 2009-13  8 Brotak, Jean, Lis, Missouni, 2012-13  8 Brotak, Leo, IT, Texas, Path, 2005-10  8 Brooks, Billy, WR. Oklahoma, 1981  9 Brooks, Leo, IT, Texas, Austin, 1970-72  9 Brown, Chris, RB. Colorado, 2005-07  10 Brown, Chris, RB. Colorado, 2005-07  10 Brown, Chris, RB. Colorado, 2005-07  10 Brown, Chris, RB. Colorado, 2005-07  10 Brown, Chris, RB. Colorado, 2005-07  10 Brown, Chris, RB. Colorado, 2005-07  10 Brown, Chris, RB. Colorado, 2005-07  10 Brown, Chris, RB. Colorado, 2005-07  10 Brown, Karsen, Dl. Miami (Fab., 2010  11 Brown, Regele, WR. Alabams State, 1993-94  12 Brown, Stove, CB. Oregon, 1983-90  13 Brown, Tony, CD, Fresno State, 1982-93  14 Brown, Tony, CD, Fresno State, 1982-93  15 Brown, Tony, CD, Fresno State, 1982-93  16 Bryant, Domingo, S, Taxas A&M, 1987-88  17 Bryant, Stew, WR. Putrule, 1982-84  18 Bryant, Stew, WR. Putrule, 1982-84  19 Bulfuck, Keith, LB. Syracuse, 2000-09  10 Burke, Edward, G. Northe Damis, 1896  10 Burnon, A.I. DE, Bethune-Colorana, 1996  10 Burno, A.I. DE, Bethune-Colorana, 1996  11 Bryant, Frank, LB. No. C. State, 1987-89  12 Buttes, Marion, RB. Florida State, 1995-98  13 Bryant, Domingo, S, Taxas A&M, 1987-89  14 Carlson, WR. Rades, 1978-94  15 Campholi, Fari, RB. No. C. State, 1986-89  16 Campholi, Fari, RB. Rosas, 1977-99  17 Caldwell, Bryan, DE, Arizona State, 1996-89  18 Burten, Jim, TE, Tulsa, 1972  20 Burtes, Skip, K, Taxas-Almignon, 1972-77  21 Buttes, Marion, RB. Florida State, 1995-98  22 Burtes, Skip, K, Taxas-Almignon, 1978-94  23 Campbell, Torminic, CC, State, 1986-89  24 Carlor, Yren, WR. Mackella Tennessee State, 2003-95  25 Burtes, Jam, De, Arizona State, 1996-98  26 Carl, Chris, DB, Boise State, 2008-99  27 Carlen, Deli, Roman, Grot, Park, LB. Not, Rade, 1977-73  28 Carlen, John, LB. Reseas, 1978-99  39 Carlen, Land, RB. Fucial State, 1996-99  30 Carrell, John, LB. Reseas, 1978-94  31 Campbell, Torminic, CL, Sam Houssion State, 1984-95  32 Carrell, John, LB, Reseas, 1978-98  33 Carrell, Joh	52	Brazile, Robert, LB, Jackson State, 1975-84	69	Clayton, Zach, DT, Auburn, 2011
8 Brinkley, Beau, LIS, Missoun, 2012-13 8 Britk, Kenny, WR, Rugers, 2009-13 8 Broadnax, Jerry, TE, Southern, 1974 8 Brooks, Billy, WR, Oklahoma, 1981 73 Brooks, Leo, DT, Texas-Austin, 1970-72 9 Brown, Chris, RB, Colorado, 2000-07 9 Brown, Chris, RB, Colorado, 2000-07 9 Brown, Carry, TE, Gouthern, 1970-89 1303 Brown, Marreem, DL, Milami (Fla.), 2010 1409 Brown, Carry, TE, Gorden, 1991-95 1409 Brown, Marreem, DL, Milami (Fla.), 2010 1409 Brown, Carry, TE, Googna, 1993-94 1409 Brown, Karreem, DL, Milami (Fla.), 2010 1409 Brown, Reggie, WR, Alabama State, 1993-94 1409 Brown, Reggie, WR, Alabama State, 1993-94 1409 Brown, Tony, CE, Fresno State, 1992-93 1400 Brown, Tony, DT, Merphis, 2006-10 1501 Brown, Tony, DT, Merphis, 2006-10 1502 Brown, Tony, CE, Fresno State, 1992-93 1503 Bryant, Domingo, ST, Essas A&M, 1993-94 1504 Brown, Carry, LE, Australia, 2011 1505 Brown, Tony, DT, Merphis, 2006-10 1506 Brown, Tony, CE, Fresno State, 1992-93 1507 Brown, Tony, DT, Merphis, 2006-10 1508 Bryant, Domingo, ST, Essas A&M, 1998-98 1509 Bryant, Steve, WR, Purdue, 1982-84 1509 Bryant, Steve, WR, Purdue, 1982-84 151 Bryant, Steve, WR, Purdue, 1982-84 152 Burles, John, E, Garden, 1994-95 153 Burles, Gel, Kr, Gesse, Almen, 1997-99 154 Burlon, Al, DE, Elembrand, 1997-99 155 Burles, Jan, Te, Tuisa, 1972 155 Burles, John, E, Garden, 1997-99 155 Burles, John, LE, Castel, 1985-98 156 Carry, MR, MR, State, 1998-99 157 Brown, Fank, S, Mossas-Arlington, 1973-79 158 Burles, John, LE, Castel, 1985-98 159 Burles, John, LE, Castel, 1985-99 1509 Carr, Chris, DB, Boles State, 2008-10 1509 Carry, Bulk, Castel, 1986-99 1509 Carry, Bulk, Castel, 1986-99 1509 Carry, Bulk, Castel, 1986-99 1509 Carry, Bulk, Castel, 1986-99 1509 Carry, Bulk, Castel, 1986-99 1509 Carry, Bulk, Castel, 1986-99 1509 Carry, Bulk, Castel, 1986-99 1509 Carry, Bulk, Castel, 1986-99 1509 Carry, Bulk, Castel, 1986-99 1509 Carry, Bulk, Castel, 1986-99 1509 Carry, Bulk, Castel, 1986-99 1509 Carry, Bulk, Castel, 1986-99 1509 Carry, Bulk, Castel, 1986-99 1509 Carry, Bulk, Castel, 198	21	Brezina, Bobby, RB, Houston, 1963	31	Cline, Doug, LB, Clemson, 1960-66
Britt, Kanny, WR, Rutgers, 2009-13 B Broaks, Jarry, TE, Southern, 1974 B8 Broaks, Billy, WR, Oklahoma, 1981 Broaks, Leo, DT Texas-Austin, 1970-72 Brown, Chris, RB, Colorado, 2003-07 Brown, Chris, RB, Colorado, 2003-07 Brown, Chris, RB, Colorado, 2003-07 Brown, Chris, RB, Colorado, 2003-07 Brown, Chris, RB, Colorado, 2003-07 Brown, Chris, RB, Colorado, 2003-07 Brown, Chris, RB, Colorado, 2003-07 Brown, Chris, RB, Colorado, 2003-07 Brown, Chris, RB, Colorado, 2003-07 Brown, Chris, RB, Colorado, 2003-07 Brown, Chris, RB, Colorado, 2003-07 Brown, Chris, RB, Colorado, 2003-07 Brown, Chris, RB, Colorado, 2003-07 Brown, Chris, RB, Colorado, 2003-07 Brown, Chris, RB, Colorado, 2003-07 Brown, Chris, RB, Colorado, 2003-07 Brown, Chris, RB, Colorado, 2003-07 Brown, Chris, RB, Colorado, 2003-07 Brown, Regglie, WR, Alabama Stite, 1933-94 Brown, Tony, DT, Memphis, 2006-10 Brown, Tony, DT, Memphis, 2006-10 Brown, Tony, DT, Memphis, 2006-10 Brown, Tony, DT, Memphis, 2006-10 Brown, Tony, DT, Memphis, 2006-10 Brown, Tony, DT, Memphis, 2006-10 Brown, Tony, DT, Memphis, 2006-10 Brown, Tony, DT, Memphis, 2006-10 Brown, Tony, DT, Memphis, 2006-10 Brown, Tony, DT, Memphis, 2006-10 Brown, Tony, DT, Memphis, 2006-10 Brown, Steve, CB, Oregon, 1983-9 Brown, Tony, DT, Memphis, 2006-10 Brown, Tony, CB, Crean State, 1987-88 Bryant, Domingo, S, Taxas A&M, 1997-88 Bryant, Steve, WR, Pruduc, 1982-84 Bryant, Steve, WR, Pruduc, 1982-84 Bryant, Steve, WR, Pruduc, 1982-84 Bryant, Domingo, S, Taxas A&M, 1997-89 Brown, All, EB, Southern California, 1973-74 Brown, All DE, Behruhe, Cockman, 1976 Brown, All DE, Behruhe, Cockman, 1976 Brown, All DE, Behruhe, Cockman, 1976 Brown, All DE, Behruhe, Cockman, 1976 Brown, Regglie, WR, McMuray, 1985 Bryant, Domingo, S, Taxas A&M, 1997-89 Brown, Tony, DE, Freson State, 1986-89 Bryant, Domingo, S, Taxas A&M, 1997-89 Brown, Tony, DE, Freson State, 1986-89 Bryant, Domingo, S, Taxas A&M, 1997-89 Brown, Tony, DE, Freson State, 1986-89 Bryant, State, 1986-89 Bryant, State, 1986-89 Bryant, Domingo, S, Taxas A&M, 1997-	92	Briehl, Tom, LB, Stanford, 1985-87	24	Clinton, Charles, CB, San Jose State*, 1987
Brooks, Ligh, WR, Oklahoma, 1981 Brooks, Ligh, WR, Oklahoma, 1981 Brooks, Leo, DT, Texas-Austin, 1970-72 Brown, Chris, RB, Colorado, 2003-07 Brown, Chris, RB, Colorado, 2003-07 Brown, Chris, RB, Colorado, 2003-07 Brown, Carly, RE, Fenn State, 1994-95 Brown, Larry, TE, Genry, 1989-94 Brown, Larry, TE, Genry, 1989-95 Brown, Larry, TE, Genry, 1989-95 Brown, Larry, TE, Genry, 1989-94 Brown, Larry, TE, Genry, 1989-95 Brown, Larry, TE, Genry, 1989-94 Brown, Tony, CB, Fresno State, 1993-94 Brown, Tony, CB, Fresno State, 1992-93 Brown, Tony, CB, Fresno State, 1992-93 Brown, Tony, CB, Fresno State, 1992-93 Brown, Tony, CB, Fresno State, 1992-93 Brown, Tony, CB, Fresno State, 1992-93 Brown, Tony, CB, Fresno State, 1992-93 Brown, Tony, CB, Fresno State, 1992-93 Brown, Tony, CB, Fresno State, 1992-93 Brown, Tony, CB, Fresno State, 1994-95 Brown, Tony, CB, Fresno State, 1994-9	48	Brinkley, Beau, LS, Missouri, 2012-13	29	Coady, Rich, S, Texas A&M, 2002
Brooks, Billy, WR, Oklahoma, 1981   39	18	Britt, Kenny, WR, Rutgers, 2009-13	35	Cobble, Eric, RB, S.W. Texas State*, 1987
Brooks, Leo, D.T, Texas-Austin, 1970-72   28   Brown, Chris, RR, Colorado, 2003-07   29   Brown, Chris, RR, Colorado, 2003-07   20   Brown, Chris, RR, Colorado, 2003-07   20   Brown, Cary, RP, Fenn State, 1980-95   Brown, Gary, RB, Penn State, 1993-95   Brown, Kareem, DL, Miami (Fial.), 2010   27   Brown, Sary, R. Jenn State, 1993-94   28   Brown, Steve, CB, Oregon, 1989-90   29   Brown, Tony, CB, Fresso State, 1992-93   29   Brown, Tony, DT, Memphis, 2006-10   20   Brown, Tony, CB, Fresso State, 1992-93   30   Brown, Tony, CB, Fresso State, 1992-93   31   Bryant, Domingo, S, Taxas A&M, 1987-88   32   Bryant, Domingo, S, Taxas A&M, 1987-88   33   Bryant, Domingo, S, Taxas A&M, 1987-88   34   Bryant, Steve, WR, Purdue, 1982-84   35   Burlel, Ode, RB, Mississippi State, 1984-89   35   Burlel, Ode, RB, Mississippi State, 1984-89   36   Burton, Al, DE, Behtner-Cookman, 1970   37   Burle, Sulph, Frank, LB, NC, State, 1986-80   38   Bryant, LB, NC, State, 1986-80   39   Bush, Frank, LB, NC, State, 1984-95   30   Burle, Frank, LB, NC, State, 1984-95   31   Campbell, Texas, RB, Caster, Reh, NB, Blassissippi, 1985-89   32   Butts, Marion, RB, Florida State, 1996-98   33   Carrell, John, LB, Toxas Sachusetts, 2007-90   34   Carrell, John, LB, Taxas Sach, 1986-80   35   Carrell, John, LB, Taxas Sach, 1986-80   35   Carrell, John, LB, Taxas Sach, 1986-81   36   Carrell, John, LB, Taxas Sach, 1986-81   37   Campbell, Moorky, RB, Northwestern, 1967-71   38   Carrell, John, LB, Taxas Sach, 1986-81   39   Carrell, John, LB, Taxas Sach, 1986-81   30   Carrell, John, LB, Taxas Sach, 1986-81   31   Carrell, LB, Carrell, John, LB, Taxas Sach, 1986-81   32   Carrell, John, LB, Taxas Sach, 1986-81   33   Carrell, John, LB, Taxas Sach, 1986-81   34   Carrell, LB,	83	Broadnax, Jerry, TE, Southern, 1974	16	Cochrane, Kelly, QB, Miami (Fla.), 1972
Brown, Chris, RB, Colorado, 2003-07   Brown, Don, RB, Houston, 1980   59   Brown, Garge, DL, Miami (Fla.), 2010   47   Brown, Kareem, DL, Miami (Fla.), 2010   47   Brown, Larry, TE, Georgia, 1999-00   57   Brown, Reggie, WR, Alabama State, 1993-94   33   Brown, Seny, Reggie, WR, Alabama State, 1993-94   37   Brown, Tony, D., Memphis, 2006-10   37   Brown, Tony, D., Homphis, 2006-10   38   Bryant, Domingo, S. Toxas AdM, 1987-88   38   Bryant, Domingo, S. Toxas AdM, 1987-88   38   Bryant, Steve, WR, Purdue, 1982-94   57   Brown, Jone, LB, North Carolina, 2012-13   58   Burrell, Ode, RB, Mississippi State, 1964-69   59   Burrell, Ode, RB, Mississippi State, 1964-69   59   Burrell, Del, Bethune-Cookman, 1976   59   Burlet, Jim, TE, Tuisa, 1972   59   Burlet, Jim, TE, Tuisa, 1972   59   Burlet, Jim, TE, Tuisa, 1972   59   Carlor, Jim, LB, Cislanome, 1995-98   57   Calidwell, Bryan, DE, Alabama, 1996-98   57   Carlor, Lin, Termy, FBLS, Massachusetts, 2007   50   Calima, Park, WR, Middle Tennessee State, 2003-05   62   Carlor, Jorone, WR, Middle Tennessee State, 2003-05   62   Carlor, Jorone, WR, Middle Tennessee State, 2003-05   62   Carlor, Land, Rocky, LB, Rothard, Color, Color, Chirk, John, LB, Cislanoma State, 1966-83   77   Carlor, Jonnie, CB, California (Pa.), 2011-13   77   Caldwell, Bryan, DE, Alabama, 1995-98   77   Carlor, Jonnie, CB, California (Pa.), 2011-13   77   Carlor, Jonnie, CB, California (Pa.), 2011-13   77   Carlor, Congo, WR, Middle Tennessee State, 2003-05   77   Carlor, Jonnie, CB, California (Pa.), 2011-13   77   Carlor, J	88	Brooks, Billy, WR, Oklahoma, 1981	39	Cole, Lee, CB, Arizona State, 1996
22	73	Brooks, Leo, DT, Texas-Austin, 1970-72		Cole, Linzy, WR, Texas Christian, 1971
31/33   Brown, Garw, R.B. p. Bern State, 1991-95   87	29	Brown, Chris, RB, Colorado, 2003-07	80	Coleman, Chris, WR, N.C. State, 2000-01
Brown, Kareem, DL, Mismi (Fla.), 2010	22	Brown, Don, RB, Houston, 1960	59	Colman, Doug, LB, Nebraska, 1999
Brown, Larry, TE, Georgia, 1998-00   5	31/33	Brown, Gary, RB, Penn State, 1991-95	87	Coleman, Pat, WR, Mississippi, 1990-94
1778	79	Brown, Kareem, DL, Miami (Fla.), 2010	47	Coleman, Ronnie, RB, Alabama A&M, 1974-81
27	84	Brown, Larry, TE, Georgia, 1999-00	5	Collins, Kerry, QB, Penn State, 2006-10
24 Brown, Tony, CB, Fresno Slate, 1992-93 27 Brown, Tony, DT, Fresno Slate, 1992-93 28 Brown, Tony, DT, Memphis, 2006-10 29 Brown, Tony, DT, Memphis, 2006-10 39 Bryant, Domingo, S, Texas A&M, 1987-88 30 Bryant, Domingo, S, Texas A&M, 1987-88 31 Bryant, Steve, WR, Purdue, 1982-84 31 Bryant, Steve, WR, Purdue, 1982-84 32 Bulluck, Keith, LB, Syracuse, 2000-09 33 Burle, Edward, G, Notre Dame, 1964 34 Burrough, Ken, WR, Texas Southern, 1971-81 35 Burlon, Al, DE, Bethinne-Cookman, 1976 36 Burton, Al, DE, Bethinne-Cookman, 1976 37 Butler, Jim, TE, Tulsa, 1972 38 Butler, Jim, TE, Tulsa, 1972 39 Butler, Skip, K, Texas, Arlington, 1972-77 39 Butler, Skip, K, Texas, Arlington, 1972-77 39 Butls, Marion, RB, Florida State, 1995 40 Cain, Jeremy, FB/LS, Massaschusetts, 2007 51 Caldwell, Bryan, DE, Arizona State, 1984 52 Carline, Rocky, LB, Oklahoma, 2000-09 53 Carry, Lavert, T, No. Central State, 1994 54 Campbell, Tommie, CB, California (Pa), 2011-13 55 Campbell, Tommie, CB, California (Pa), 2011-13 56 Carpbell, Wood, PB, Namissas (1979-84) 63 Carre, Levert, T, No. Central State, 1977-91 64 Carrington, Ed, TE, Virginia, 1968 65 Carter, Patr, T, F, Florida State, 1972-73 67 Carre, Lovert, T, No. Central State, 1972-74 68 Carre, Carre, Lovert, T, No. Central State, 1972-75 68 Carre, Levert, T, No. Central State, 1972-75 69 Carre, Lovert, T, No. Central State, 1972-75 60 Carre, Lovert, T, No. Central State, 1972-75 61 Carre, Lovert, T, No. Central State, 1972-75 62 Carre, Lovert, T, No. Central State, 1972-75 63 Carrel, John, LB, Florida, 2001-04 64 Carre, Lever, Child, De, Robert Carrel, Lover, LB, Layer, LB, Carrell, Lover, LB, Robert Carrell, Lover, LB, Robert Carrell, Lover, LB, Robert Carrell, Lover, LB, Robert Carrell, Lover, LB, Robert Carrell, Lover, LB, Robert Carrell, Lover, LB, Robert Carrell, Lover, LB, Robert Carrell, Laver, CB, Boylor,	17/89	Brown, Reggie, WR, Alabama State, 1993-94	33	Comella, Greg, FB, Stanford, 2002
22   Brown, Tony, CB, Fresno State, 1992-93   78   Cook, Anthony, DE/DT, South Carolina, 2019-15   8   Cook, Jared, TE, South, LB, North Carolina, 2012-13   98   Cooks, Rayford, DE, North Texas State', 1997   78   78   78   78   78   78   78	27	Brown, Sonny, S, Oklahoma, 1987	20	Compton, Dick, WR, McMurray, 1965
Brown, Tonly, DT, Memphis, 2006-10   Septential States   1987-88   8   Cook, Jared, ŤE, South Carolina, 2009-12   8   8   Cook, Jared, ŤE, South Carolina, 2009-12   2   Cook, Jared, ŤE, South Carolina, 2009-12   Cooks, Jared, ŤE, South Carolina, 2009-12   Cordova, Jorge, Jared, ŤE, South Carolina, 2007   Cordova, Jorge, Jared, ŤE, South Carolina, 1907-74   Cordova, Jorge, Jared, ŤE, South Carolina, 1908-75   Cordova, Jorge, Jared, Šared, Šared, Žared, Šared, Žared, Šared, Žared, Šared, Ša	24	Brown, Steve, CB, Oregon, 1983-90	77	Conover, Sean, DE, Bucknell, 2006-07
55         Brown, Zach, I.B. North Carolina, 2012-13         98         Cooks, Rayford, DE. North Texas State', 1987           38         Bryant, Domingo, S. Texas A&M, 1987-88         8         Cooper, Joe, K. Derkerley, 1984           81         Bryant, Steve, WR, Purdue, 1982-84         51         Cordova, Jorge, I.B. Nevada, 2007           53         Burlud, Keith, L.B. Syracuse, 2000-09         57         Corker, John, L.B. Oklahoma State, 1980-82           25         Burrell, Ode, R.B. Mississippi State, 1964-69         76         Cowlings, Al. L.B. Southern California, 1977-74           68         Burton, Al, D.E. Bethune-Cookman, 1976         40         Carito, Nendrick, D.E. Alabama, 1996         40         Carito, Nendrick, D.E. Alabama, 1996         48         Crain, L.B., N.C. State, 1995-86         59         Craig, Doble, WR, Howard Payne, 1994         48         Cramer, Casey, T. Bortinouth, 2006-08         Craig, Doble, WR, Howard Payne, 1994         48         Cramer, Casey, T. Bortinouth, 2006-08         Craig, Doble, WR, Howard Payne, 1994         48         Cramer, Casey, T. Bortinouth, 2006-08         Craig, Doble, WR, Howard Payne, 1994         Craig, Doble, WR, Howard	22	Brown, Tony, CB, Fresno State, 1992-93	78	Cook, Anthony, DE/DT, South Carolina State, 1995-98
Bryant, Domingo, S. Texas A&M, 1987-88   B Pryant, Steve, WR, Purdue, 1982-94   Bursell, Ode, RB, Mississippi State, 1964-69   Burrough, Ken, WR, Texas Southern, 1971-81   Burton, AI, DE, Bethune-Cookman, 1976   Burten, Kendrick, DE, Alabama, 1996   Buster, Jim, TE, Tulsa, 1972   Butler, Jim, TE, Tulsa, 1972   Butler, Skip, K. Texas-Arlington, 1972-77   Butler, Jim, TE, Tulsa, 1972   Butler, Skip, K. Texas-Arlington, 1972-77   Butler, Jim, TE, Tulsa, 1972   Butler, Skip, K. Texas-Arlington, 1972-77   Butler, Jim, TE, Tulsa, 1972   Butler, Skip, K. Texas-Arlington, 1972-79   Byrd, Richard, DT, Southern Mississippi, 1985-89   Byrd, Richard, DT, Southern Mississippi, 1985-89   Cain, Jeremy, FB/LS, Massachusetts, 2007   Caldwell, Bryan, DE, Arizona State, 1984   Cain, Garmillo, Rich, P, Washington, 1994-95   Carmpbell, Tommie, CB, California (Pa), 2011-13   Campbell, Tommie, CB, California (Pa), 2011-13   Campbell, Tommie, CB, California (Pa), 2011-13   Carrell, John, LB, Texas Tech, 1986   Carrell, John, LB, Texas Tech, 1987-80   Casper, Dave, TE, Notre Dame, 1980-83   Casper, Dave, TE, Notre	97	Brown, Tony, DT, Memphis, 2006-10		Cook, Jared, TE, South Carolina, 2009-12
Bryant, Steve, WR, Purdue, 1982-84   51		Brown, Zach, LB, North Carolina, 2012-13	98	Cooks, Rayford, DE, North Texas State*, 1987
Bulluck, Keith, LB. Syracuse, 2000-09   Burrell, Ode, RB. Mississippi State, 1984-69   Burrough, Ken, WR. Picas Southern, 1971-81   Burrough, Ken, WR. Picas Southern, 1971-81   Burton, Al, DE. Bethune-Cookman, 1976   Burrough, Ken, WR. Picas Southern, 1971-81   Burton, Al, DE. Bethune-Cookman, 1976   Burton, Kendrick, DE. Alabama, 1996   Bush, Frank, LB. N. C. State, 1985-86   Butter, Jim, TE, Tulsa, 1972   Butter, Stip, K. Texas-Arlington, 1972-77   Butter, Stip, K. Texas-Arlington, 1972-77   Butter, Stip, K. Neasa, 1979-99   Burts, Marion, RB, Florida State, 1995   Byrd, Richard, DT, Southern Mississippi, 1985-89   Byrd, Richard, DT, Southern Mississippi, 1985-89   Calico, Tyrone, WR, Middle Tennessee State, 2003-05   Calmus, Rocky, LB, Oklahoma, 2002-04   Campbell, Earl, RB, Texas, 1978-84   Carpenter, Rob, RB, Miami (Dhio), 1977-81   Carpenter, Rob, RB, Miami (Dhio), 1977-81   Carrell, John, LB, Texas Tech, 1966   Carrill, John, LB, Texas Tech, 1966   Carroll, Ronnie, GDT, Sam Houston State, 1974-75   Carrell, John, LB, Texas Tech, 1966   Carrell, John, LB, Texas Tech, 1966-68   Carrell, John, LB, Texas Tech, 1967-78   Davis, Milk, NR, Relians State, 1969-98   Casee,	38	Bryant, Domingo, S, Texas A&M, 1987-88	8	Cooper, Joe, K, Cal-Berkeley, 1984
Burke, Edward, G, Notre Dame, 1964  5 Burrell, Ode, RS, Mississippi State, 1984-69  Burrough, Ken, WR, Texas Southern, 1971-81  8 Burton, Ken, C, DE, Alabama, 1996  4 Burton, Kenfick, DE, Alabama, 1996  4 Bush, Frank, LB, N.C. State, 1985-86  7 Butler, Jim, FE, Tuslas, 1972  2 Butler, Jim, FE, Tuslas, 1972  3 Butler, Jim, FE, Tuslas, 1972  3 Butler, Skip, K, Texas-Arlington, 1972-77  8 Burton, R, John, E, Florida State, 1995  8 Burton, R, John, LB, Evas, 1997-99  7 Byrd, Richard, DT, Southern Mississippi, 1985-89  Cairo, Jyrone, WR, Middle Tennessee State, 2003-05  4 Campbell, Earl, RB, Texas, 1978-84  Campbell, Tommie, CB, California (Pa.), 2011-13  Campbell, Tommie, CB, California (Pa.), 2011-13  Campbell, Tommie, CB, California (Pa.), 2011-13  Carpenter, Rob, RB, Mami (Ohio), 1977-81  Carron, Cody, OB, Baylor, 1987-93  Carrell, John, LB, Texas Tech, 1966  Carrell, John, LB, Florida State, 1994  41 Carwell, Larry, CB, Iowas State, 1978-80  Caston, Toby, LB, Louisiana State, 1972-80  51 Casper, Dave, TE, Notre Carolifornia, 2011-13  66 Casper, Dave, TE, Notre Carolifornia, 2011-13  67 Casper, Dave, TE, Notre Carolifornia, 2011-13  68 Carriell, John, LB, Alabama, 1986-68  Carrell, Dohn, LB, Texas Tech, 1966  Carrell, Dohn, LB, Texas Tech, 1966  Casper, Dave, TE, Notre Carolifornia, 2011-13  68 Caster, Rich, WR, Jackson State, 1978-80  Caston, Toby, LB, Louis	81	Bryant, Steve, WR, Purdue, 1982-84		Cordova, Jorge, LB, Nevada, 2007
25   Burreli, Ode, RB, Mississips   State, 1964-69   90   Burrough, Ken, WR, Texas Southern, 1971-81   40   50   Burton, Al, DE, Bethune-Cookman, 1976   89   Burton, Ken, Chen, LB, C, State, 1984-80   89   Burton, Kendrick, DE, Alabama, 1996   48   Burton, Kendrick, DE, Alabama, 1996   48   Burton, Kendrick, DE, Alabama, 1996   48   Burter, Stip, R. LB, N.C. State, 1984-80   59   Culp, Curley, DT, Arizona State, 1975-80   78   Butter, Stip, R. Leas, State, 1974-80   78   Butter, State, State, 1974-75   78   Butter, State, State, 1974-75   78   Butter, State, 1974-75   79   Butter, Sta	53	Bulluck, Keith, LB, Syracuse, 2000-09	1	Corker, John, LB, Oklahoma State, 1980-82
Burton, Aj. De, Eerhune-Cookman, 1971-81		Burke, Edward, G, Notre Dame, 1964	33	Cotney, Mark, S, Cameron State, 1975
68         Burton, Al, DE, Bethune-Cookman, 1976         89         Craig, Dobie, WR, Howard Payne, 1964           94         Burton, Kendrick, DE, Alabama, 1996         48         Craign, Casey, TE, Dartmouth, 2006-08           94         Butter, Skip, K. Frank, LB, N.C. State, 1985-86         59         Croyle, Phil, LB, Cal-Berkeley, 1971-73           87         Butter, Skip, K. Frasa, Arlington, 1972-77         78         Curpler, Alge, TE, North Carolina, 2008-09           28         Butter, Skip, K. Frasa, Arlington, 1972-77         78         Culpepper, Ed, DT, Alabama, 1962-63           38         Byrd, Isaac, WR, Kansas, 1997-99         49         Currier, Bill, DB, South Carolina, 1977-79           79         Caldivell, Bryan, DE, Arizona State, 1984         Calico, Tyrone, WR, Middle Tennessee State, 2003-05         81         Currier, Bill, DB, South Carolina, 1977-79           54         Calmus, Rocky, LB, Oklahoma, 2002-04         Campbell, Earl, RB, Texas, 1978-84         70         Campbell, Formie, CB, California (Pa.), 2011-13         85         Dart, Kevin, OB, California (Pa.), 2011-13         85         Darty, Al, WR, Florida, 1976         86         Darington, Chris, WR, Weber State*, 1987           20         Cannon, Billy, RB, Louisiana State, 1960-63         85         Carr, Chris, DB, Boise State, 1960-63         85         Darvidson, Greg, C, North Texas, 1980-82         Davidson, Greg, C, North Texas, 1980-82		· · · · · · · · · · · · · · · · · · ·		
94         Burton, Kendrick, DE, Alabama, 1996         48         Cramer, Casey, TE, Dartmouth, 2006-08           94         Bush, Frank, LB, N.C. State, 1985-86         59         Croyle, Phill, LB, Cal-Berkeley, 1971-73           87         Buttler, Jim, TE, Tulsa, 1972         83         Crumpler, Alge, TE, North Carolina, 2008-09           2         Buttls, Marion, RB, Florida State, 1995         78         Culp, Curley, D.T. Arizona State, 1974-80           38         Byrd, Isaac, WR, Kansas, 1997-99         49         Cunningham, Dick, LB, Arkansas, 1973           71         Byrd, Richard, DT, Southern Mississippi, 1985-89         53         Curningham, Dick, LB, Arkansas, 1973           60         Cain, Jeremy, FB/LS, Massachusetts, 2007         20         Currier, Bill, DB, South Carolina, 1977-79           79         Caldwell, Bryan, DE, Arizona State, 1984         31         Currier, Bill, DB, South Carolina, 1977-79           87         Calmus, Rocky, LB, Oklahoma, 2002-04         Calmus, Rocky, LB, Oklahoma, 2002-04         Currier, Bill, DB, South Carolina, 1977-79           87         Campbell, Brad, RB, Fexas, 1978-804         31         Daft, Kevin, QB, California-Davis, 1999           34         Campbell, Earl, RB, Fexas, 1978-804         37         Campbell, Lommie, CB, California (Pa), 2011-13         87           35         Carmbell, Fexas, 1978-804         39		— · · · · · · · · · · · · · · · · · · ·	1	
Bush, Frank, LB, N.C. State, 1985-86   59   Croyle, Phil, LB, Cal-Berkeley, 1971-73   87   Sutter, Jim, TE, Tulsa, 1972   83   Crumpler, Alge, TE, North Carolina, 2008-09   Culp, Curley, DT, Arizona State, 1974-80   Culp, Curley, DT, Arizona State, 1975-89   Gulpapper, Ed, DT, Alabama, 1962-63   Curran, Rennie, LB, Georgia, 2010   Curris, Bill, DB, South Carolina, 1977-79   Curry, Bill, C, Georgia Tech, 1973   Curran, Rennie, LB, Georgia, 2010   Curris, Bill, DB, South Carolina, 1977-79   Curry, Bill, C, Georgia Tech, 1973   Curran, Rennie, LB, Georgia, 2010   Curris, Bill, DB, South Carolina, 1977-79   Curry, Bill, C, Georgia Tech, 1973   Curris, Kevin, WR, Utah State, 2011   Curtisnger, Gary, DE, Oklahoma State, 1982-88   Samphell, Earl, RB, Texas, 1978-84   Samphell, Earl, RB, Texas, 1978-84   Samphell, Earl, RB, Texas, 1978-84   Samphell, Woody, RB, Northwestern, 1967-71   Samphell, Woody, RB, Northwestern, 1967-71   Samphell, Woody, RB, Northwestern, 1967-71   Samphell, Woody, RB, Raylor, 1987-94   Samphell, Woody, RB, Raylor, 1987-94   Samphell, Woody, RB, Raylor, 1987-94   Samphell, Woody, RB, Raylor, 1987-95   Davidson, Kenny, DE, Louisiana State, 1994-95   Davidson, Menny, DE, Louisiana State, 199	68			Craig, Dobie, WR, Howard Payne, 1964
Butler, Jim, TE, Tulsa, 1972   Butler, Skip, K, Texas-Arlington, 1972-77   78				
2         Butter, Skip, K, Texas-Arlington, 1972-77         78         Culp, Curley, DT, Arizona State, 1974-80           35         Butts, Marion, RB, Florida State, 1995         78         Culpepper, Ed, DT, Alabama, 1962-63           83         Byrd, Isaac, WR, Kansas, 1997-99         49         Cunningham, Dick, LB, Arkansas, 1973           71         Byrd, Richard, DT, Southern Mississippi, 1985-89         53         Curran, Rennie, LB, Georgia, 2010           40         Cain, Jeremy, FB/LS, Massachusetts, 2007         50         Currer, Bill, DB, South Carolina, 1977-79           79         Caldwell, Bryan, DE, Arizona State, 1984         81         Curry, Bill, C, Georgia Tech, 1973           87         Calcio, Tyrone, WR, Middle Tennessee State, 2003-05         Calmus, Rocky, LB, Oklahoma, 2002-04         Curtis, Kevin, WR, Utah State, 2011           16         Campbell, Roth, P, Washington, 1994-95         41         Campbell, Tommie, CB, California (Pa.), 2011-13         85         Dardy, Al, WR, Florida, 1976         Darby, Al, WR, Florida, 1976         87         Darrington, Chris, WR, Weber State*, 1980         89         Darrington, Chris, WR, Weber State*, 1980-82         89         Darvidson, Kenny, DE, Louisiana State, 1987-89         90         Davidson, Kenny, DE, Louisiana State, 1984-95         90         Davis, Bob, QB, Virginia, 1967-89         90         Davis, Bob, QB, Virginia, 1969         17         Davis, Bob, QB, Virgi				
Butts, Marion, RB, Florida Štate, 1995   89rd, Isaac, WR, Kansas, 1997-99   49   Cuninigham, Dick, LB, Arkansas, 1973   71   Byrd, Richard, DT, Southern Mississispi, 1985-89   49   Currin, Blill, DB, South Carolina, 1977-79   50   Currier, Bill, DB, South Carolina, 1973   Cutrier, Bill, DB, South Carolina, 1978-84   87   Darier, Bold, NR, UR, Plorida, 1976   Darier, Bold, NR, Plorida, 1976   Darier, Bold, NR, Plorida, 1976   Darier, Bold, NR, Plorida, 1976-89   Davis, Boln, NB, WR, Plorida, 1980-89   Davis, Carrier, David, C, Western Hentucky, 1977-84   Southern, 1970   Davis, Marvin, LB, Southern, 1974   Southe				
83 Byrd, Isaac, WR, Kansas, 1997-99 71 Byrd, Richard, DT, Southern Mississippi, 1985-89 72 Cair, Jeremy, FB/LS, Massachusetts, 2007 73 Caldwell, Bryan, DE, Arizona State, 1984 87 Calico, Tyrone, WR, Middle Tennessee State, 2003-05 84 Calmus, Rocky, LB, Oklahoma, 2002-04 87 Calmus, Rocky, LB, Oklahoma, 2002-04 88 Campbell, Tommie, CB, California (Pa.), 2011-13 89 Campbell, Woody, RB, Northwestern, 1967-71 20 Cannon, Billy, RB, Louisiana State, 1980-82 21 Carrenter, Rob, RB, Miami (Ohio), 1977-81 22 Carr, Levert, T, No. Central State, 1972-73 83 Carrell, John, LB, Texas Tech, 1966 84 Carroll, Ronnie, G/DT, Sam Houston State, 1974-75 85 Carter, David, C, Western Kentucky, 1977-84 86 Carter, Kevin, WR, Utah State, 1973 87 Caspet, John, LB, Texas Tech, 1966 88 Carroll, Ronnie, G/DT, Sam Houston State, 1974-75 89 Carter, Pat, TE, Florida State, 1994 80 Care, Carwell, Larry, CB, lowa State, 1967-68 81 Carrell, Aphn, TE, Rosa State, 1994 82 Carson, John, TE, Georgia, 1960 83 Carroll, Ronnie, LB, Forda State, 1994 84 Canpbell State, 2003 85 Carter, David, C, Western Kentucky, 1977-84 86 Carter, Pat, TE, Florida State, 1994 87 Casper, Dave, TE, Notre Dame, 1980-83 88 Caster, Rich, WR, Jackson State, 1978-80 86 Caster, Rich, WR, Jackson State, 1978-80 86 Caster, Rich, WR, Jackson State, 1978-80 86 Caster, Rich, WR, Jackson State, 1978-80 86 Caster, Rich, WR, Jackson State, 1987-88 86 Caster, Rich, WR, Jackson State, 1987-88 87 Darby, Al, WR, Florida State, 1999-93 87 Casper, Dave, TE, Notre Dame, 1980-83 88 Caster, Rich, WR, Jackson State, 1987-88 89 Caster, Rich, WR, Jackson State, 1987-88 80 Caerler, Sp. Dave, TE, Notre Dame, 1980-83 81 Caveness, Ron, LB, Arkansas, 1966-68 80 Carcil, Chuck, S, Arizona, 1995 81 Caveness, Ron, LB, Arkansas, 1966-68 82 Carcell, Alphana State, 1987-89 83 Caerler, Remine, LB, Rotro Bare, 2003-05 84 Carroll, Ronnie, CB, Carroll, Ronnie, CB, Carroll, Ronnie, CB, Carroll, Ronnie, CB, Carroll, Ronnie, CB, Carroll, Ronnie, CB, Carroll, Ronnie, CB, Carroll, Ronnie, CB, Carroll, Ronnie, CB, Carroll		•		
Byrd, Richard, DT, Southern Mississippi, 1985-89			1	
Cain, Jeremy, FB/LS, Massachusetts, 2007 Caldwell, Bryan, DE, Arizona State, 1984 Calico, Tyrone, WR, Middle Tennessee State, 2003-05 Calmus, Rocky, LB, Oklahoma, 2002-04 Campibell, Tennessee, Called, 1960-68 Campibell, Tennessee, Called, 1960-63 Carpibell, Moody, RB, Northwestern, 1967-71 Carpibell, Moody, RB, Northwestern, 1967-71 Carpibell, Tennessee, Called, 1960-63 Carrell, John, LB, Texas, 1972-73 Carrell, John, LB, Texas, 1966-68 Carrell, John, LB, Texas, 1966-68 Carrell, John, LB, Texas, 1966-68 Carter, Pati, TE, Florida State, 1972-80 Caster, Revin, DE, Florida, 2001-04 Caster, Pat, TE, Florida State, 1967-68 Caster, Davis, Chris, WR, Florida State, 1967-68 Caster, North Texas, 1980-82 Davis, Mortin, LB, Texas, 1980-82 Davis, Mille, CR, Ciccinnati, 1994 Davis, Marvin, LB, Southern, 1970-71, 1976 Davis, Marvin, LB, Southern, 1970-71, 1976 Davis, Willie, WR, Central Arkansas, 1996-98 Davis, Willie, WR, Central Arkansas, 1996-98 Davis, Willie, WR, Central Arkansas, 1996-98 Dawson, Neyunta, DE, Texas Tech, 2012-13 Dawson, Neyunta, DE, Texas A&M, 1978 Dempsey, Tom, K, Palomar J.C., 1977			1	
Cain, Jeremy, FB/LS, Massachusetts, 2007 79 Caldwell, Bryan, DE, Arizona State, 1984 87 Calico, Tyrone, WR, Middle Tennessee State, 2003-05 54 Calmus, Rocky, LB, Oklahoma, 2002-04 16 Campfell, Earl, RB, Texas, 1978-84 37 Campbell, Tommie, CB, California (Pa.), 2011-13 38 Carpbell, Woody, RB, Northwestern, 1967-71 20 Cannon, Billy, RB, Louisiana State, 1960-63 40 Carrenter, Rob, RB, Miami (Ohio), 1977-81 21 Carr, Chris, DB, Boise State, 2008 53 Carrell, John, LB, Texas Tech, 1966 54 Carrington, Ed, TE, Virginia, 1969 55 Carrell, Ronnie, G/DT, Sam Houston State, 1974-75 56 Carter, Pat, TE, Florida State, 1994 46/85 Carter, Pat, TE, Florida State, 1994 46/85 Carrell, Larry, CB, lows State, 1967-68 51 Caveness, Ron, LB, Arkansas, 1966-68 51 Caveness, Ron, LB, Arkansas, 1966-68 52 Caveness, Ron, LB, Arkansas, 1966-68 53 Carter, David, C, Western Kentucky, 1977-84 54 Carsen, David, C, Western Kentucky, 1977-84 55 Casper, Dave, TE, Notre Dame, 1980-83 56 Caster, Rich, WR, Jackson State, 1978-80 56 Caster, Rich, WR, Jackson State, 1987-88 56 Caster, Rich, WR, Jackson State, 1987-88 57 Casper, Dave, TE, Notre Dame, 1980-83 58 Caster, Rich, WR, Jackson State, 1978-80 59 Casell, Chuck, S, Arizona, 1995 50 Caveness, Ron, LB, Arkansas, 1966-68 50 Caveness, Ron, LB, Arkansas, 196	71	Byrd, Richard, DT, Southern Mississippi, 1985-89	1	•
Cain, Jeremy, FB/LS, Massachusetts, 2007 Caldwell, Bryan, DE, Arizona State, 1984 Calico, Tyrone, WR, Middle Tennessee State, 2003-05 Calmus, Rocky, LB, Oklahoma, 2002-04 Camarillo, Rich, P, Washington, 1994-95 Campbell, Tommie, CB, California (Pa.), 2011-13 Campbell, Tommie, CB, California (Pa.), 2011-13 Canno, Billy, RB, Louisiana State, 1960-63 Carlon, Ody, QB, Baylor, 1987-94 Carpenter, Rob, RB, Miami (Ohio), 1977-81 Carrell, John, LB, Texas Tech, 1966 Carrell, John, LB, Texas Tech, 1966 Carroll, Ronnie, G/DT, Sam Houston State, 1974-75 Carson, John, TE, Georgia, 1960 Carter, Revin, DE, Florida, 2001-04 Carsell, Larry, CB, lowa State, 1994 Carwell, Larry, CB, lowa State, 1994 Carwell, Larry, CB, lowa State, 1966-68 Caser, Rich, WR, Jackson State, 1978-80 Caser, Rich, WR, Jackson State, 1978-80 Cecil, Chuck, S, Arizona, 1995 Caclidound, Texas Texas, 1980-83 Carlon, Johy, LB, Louisiana State, 1978-80 Cecil, Chuck, S, Arizona, 1995 Caclidound, Texas Texas, 1980-83 Carlon, Johy, LB, Louisiana State, 1978-80 Cecil, Chuck, S, Arizona, 1995 Caclidound, Texas Texas, 1980-83 Carlon, John, KE, Georgia, 1966 Caston, Johy, LB, Louisiana State, 1978-80 Cecil, Chuck, S, Arizona, 1995 Caclidound, Texas Texas, 1990-93 Caclidound, Texas Texas, 1990-93 Caclidound, Texas Texas, 1990-93 Caclidound, Texas Texas, 1991-00 Cecil, Chuck, S, Arizona, 1995 Caclidound, Texas Texas, 1991-00 Caclidound, Texas Texas, 1991-00 Caclidound, Texas Texas, 1991-00 Caclidound, Texas Texas, 1991-00 Caclidound, Texas Texas, 1991-00 Caclidound, Texas Texas, 1991-00 Caclidound, Texas Texas, 1984 Carter, Park, Texas, 1980-68 Caclidound, Texas Texas, 1986-68 Cacl			1	
40 Cain, Jeremy, FB/LS, Massachusetts, 2007 79 Caldwell, Bryan, DE, Arizona State, 1984 87 Calico, Tyrone, WR, Middle Tennessee State, 2003-05 54 Calmus, Rocky, LB, Oklahoma, 2002-04 16 Camarillo, Rich, P, Washington, 1994-95 34 Campbell, Earl, RB, Texas, 1978-84 37 Campbell, Tommie, CB, California (Pa.), 2011-13 85 Campbell, Woody, RB, Northwestern, 1967-71 88 Daum, Mitch, TE, Wyoming, 1987 20 Cannon, Billy, RB, Louisiana State, 1960-63 40 Carr, Carr, Levert, T, No. Central State, 1972-73 51 Carrell, John, LB, Texas Tech, 1966 52 Carrell, John, LB, Texas Tech, 1966 53 Carrell, John, LB, Texas Tech, 1966 54 Carren, Pavir, Te, Robert, Te, Wignia, 1969 55 Carrell, Southern, 1970 56 Carroll, Ronnie, G/DT, Sam Houston State, 1974-75 56 Carter, Pavir, DE, Florida, 2001-04 56 Carter, Pavir, DE, Florida, 2001-04 56 Carter, Pavir, DE, Florida, 2001-04 56 Carter, Pavir, DE, Florida, 2001-04 56 Caster, Rich, WR, Jackson State, 1978-80 57 Casper, Dave, TE, Nothern California, 2011-13 58 Caster, Rich, WR, Jackson State, 1987-88 59 Caster, Rich, WR, Jackson State, 1987-88 50 Caster, Rich, WR, Jackson State, 1987-88 51 Caveness, Ron, LB, Arkansas, 1966-68 50 Caveness, Ron, LB, Arkansas, 1966-68 50 Caveness, Ron, LB, Arkansas, 1966-68 50 Caveness, Ron, LB, Arkansas, 1966-68 51 Caveness, Ron, LB, Arkansas, 1966-68 51 Caveness, Ron, LB, Arkansas, 1966-68 52 Caveness, Ron, LB, Arkansas, 1966-68 53 Caveness, Ron, LB, Arkansas, 1966-68 54 Caveness, Ron, LB, Arkansas, 1966-68 55 Carter, Pavirell, DT, Southern California, 2011-13 56 Caveness, Ron, LB, Arkansas, 1966-68 51 Caveness, Ron, LB, Arkansas, 1966-68 52 Caveness, Ron, LB, Arkansas, 1966-68 53 Caveness, Ron, LB, Arkansas, 1966-68 54 Caveness, Ron, LB, Arkansas, 1966-68 55 Caveness, Ron, LB, Arkansas, 1966-68 56 Caveness, Ron, LB, Arkansas, 1966-68 57 Caster, Pavirell, DT, Southern California, 2011-13 58 Caveness, Ron, LB, Arkansas, 1966-68 58 Caveness, Ron, LB, Arkansas, 1966-68 59 Caveness, Ron, LB, Arkansas, 1966-68 50 Caveness, Ron, LB, Arkansas, 1966-68 50 Caveness, Ron,		C	1	
79         Caldwell, Bryan, DE, Arizona State, 1984         807         Calico, Tyrone, WR, Middle Tennessee State, 2003-05         Calmus, Rocky, LB, Oklahoma, 2002-04         Description           16         Camarillo, Rich, P, Washington, 1994-95         13         Daft, Kevin, QB, California-Davis, 1999           34         Campbell, Fornmie, CB, California (Pa.), 2011-13         85         Darby, AI, WR, Florida, 1976           35         Campbell, Woody, RB, Northwestern, 1967-71         88         Daum, Mitch, TE, Wyoming, 1987           20         Cannon, Billy, RB, Louisiana State, 1960-63         66         Davidson, Greg, C, North Texas, 1980-82           24         Carlson, Cody, QB, Baylor, 1987-94         90         Davidson, Kenny, DE, Louisiana State, 1994-95           26         Carpenter, Rob, RB, Miami (Ohio), 1977-81         90         Davidson, Kenny, DE, Louisiana State, 1994-95           29         Carr, Chris, DB, Boise State, 2008         12         Davis, Donnie, TE, Wirginia, 1967-69           29         Carr, Levert, T, No. Central State, 1972-73         77         Davis, Bruce, T, UCLA, 1987-89           30         Carroll, Ronnie, G/DT, Sam Houston State, 1974-75         72         Davis, Mr., Florida State, 2007-09           82         Carter, Pavid, C, Western Kentucky, 1977-84         58         Davis, Mike, CB, Cincinnati, 1994           46/8/55         Car	40		1	
87         Calico, Tyrone, WR, Middle Tennessee State, 2003-05           54         Calmus, Rocky, LB, Oklahoma, 2002-04           16         Camarillo, Rich, P, Washington, 1994-95         13         Daft, Kevin, OB, California-Davis, 1999           34         Campbell, Earl, RB, Texas, 1978-84         87         Darby, Al, WR, Florida, 1976           37         Campbell, Woody, RB, Northwestern,1967-71         85         Darrington, Chris, WR, Weber State*, 1987           20         Cannon, Billy, RB, Louisiana State, 1960-63         66         Davidson, Greg, C, North Texas, 1980-82           14         Carlson, Cody, QB, Baylor, 1987-94         90         Davidson, Kenny, DE, Louisiana State, 1980-82           29         Carr, Levert, Rob, RB, Miami (Ohio), 1977-81         Davis, DB, Boise State, 2008         12         Davis, Bob, QB, Virginia, 1967-69           63         Carr, Levert, T, No. Central State, 1972-73         77         Davis, Bruce, T, UCLA, 1987-89           53         Carrell, John, LB, Texas Tech, 1966         17         Davis, Chris, WR, Florida State, 2007-09           86         Carrington, Ed, TE, Virginia, 1969         84         Davis, Donnie, TE, Southern, 1970           87         Davis, John, G/C, Georgia Tech, 1987-84         58         Davis, John, G/C, Georgia Tech, 1987-88           80         Carter, Revin, DE, Florida, 2001-04			80/53	Cutsinger, Gary, DE, Oklahoma State, 1962-68
54         Calmus, Rocky, LB, Oklahoma, 2002-04         Daft, Kevin, QB, California-Davis, 1999           16         Campbell, Rich, P, Washington, 1994-95         13         Daft, Kevin, QB, California-Davis, 1999           34         Campbell, Tommie, CB, California (Pa.), 2011-13         85         Darby, Al, WR, Florida, 1976           37         Campbell, Woody, RB, Northwestern,1967-71         88         Daum, Mitch, TE, Wyoming, 1987           20         Cannon, Billy, RB, Louisiana State, 1960-63         66         Davidson, Greg, C, North Texas, 1980-82           24         Carlson, Cody, QB, Baylor, 1987-94         90         Davidson, Kenny, DE, Louisiana State, 1994-95           26         Carpenter, Rob, RB, Miami (Ohio), 1977-81         Davis, Bob, QB, Virginia, 1967-69           29         Carr, Levert, T, No. Central State, 1972-73         77         Davis, Bruce, T, UCLA, 1987-89           33         Carrell, John, LB, Texas Tech, 1966         17         Davis, Chris, WR, Florida State, 2007-09           88         Carrington, Ed, TE, Virginia, 1969         84         Davis, Donnie, TE, Southern, 1970           63         Carroll, Ronnie, G/DT, Sam Houston State, 1974-75         72         Davis, Jahn, G/C, Georgia Tech, 1987-88           80         Carter, Revin, DE, Florida, 2001-04         30         Davis, Marvin, LB, Southern, 1974           93 <td< td=""><td></td><td></td><td></td><td></td></td<>				
16         Camptell, Rich, P. Washington, 1994-95         13         Daft, Kevin, QB, California-Davis, 1999           34         Campbell, Earl, RB, Texas, 1978-84         87         Darby, Al, WR, Florida, 1976           37         Campbell, Tommie, CB, California (Pa.), 2011-13         85         Darrington, Chris, WR, Weber State*, 1987           35         Campbell, Woody, RB, Northwestern,1967-71         88         Daum, Mitch, TE, Wyoming, 1987           20         Cannon, Billy, RB, Louisiana State, 1960-63         66         Davidson, Greg, C, North Texas, 1980-82           24         Carlson, Cody, QB, Baylor, 1987-94         90         Davidson, Kenny, DE, Louisiana State, 1994-95           26         Carpenter, Rob, RB, Miami (Ohio), 1977-81         Davidson, Verte, WR, Elodo           29         Carr, Chris, DB, Boise State, 2008         12         Davidson, Verte, WR, Elodo           29         Carr, Levert, T, No. Central State, 1972-73         77         Davis, Bob, QB, Virginia, 1967-69           88         Carrell, John, LB, Texas Tech, 1966         17         Davis, Chris, WR, Florida State, 2007-09           88         Carrell, John, LB, Texas Tech, 1966         17         Davis, Chris, WR, Florida State, 2007-09           80         Carson, John, TE, Georgia, 1960         73         Davis, Hall, DE, Louisiana-Lafayette, 2010           80 <t< td=""><td></td><td>Calmus, Rocky, LB, Oklahoma, 2002-04</td><td></td><td>D</td></t<>		Calmus, Rocky, LB, Oklahoma, 2002-04		D
34         Campbell, Earl, RB, Texas, 1978-84         87         Darby, AI, WR, Florida, 1976           37         Campbell, Tommie, CB, California (Pa.), 2011-13         85         Darrington, Chris, WR, Weber State*, 1987           35         Campbell, Woody, RB, Northwestern, 1967-71         88         Daum, Mitch, TE, Wyoming, 1987           20         Cannon, Billy, RB, Louisiana State, 1960-63         66         Davidson, Greg, C, North Texas, 1980-82           14         Carlson, Cody, QB, Baylor, 1987-94         90         Davidson, Kenny, DE, Louisiana State, 1994-95           26         Carpenter, Rob, RB, Miami (Ohio), 1977-81         Davidson, Pete, WR, Citadel, 1960           29         Carr, Chris, DB, Boise State, 2008         12         Davis, Bob, QB, Virginia, 1967-69           63         Carr, Levert, T, No. Central State, 1972-73         77         Davis, Bob, QB, Virginia, 1967-69           63         Carrell, John, LB, Texas Tech, 1966         17         Davis, Bruce, T, UCLA, 1987-89           53         Carrell, Folin, LB, Texas Tech, 1966         17         Davis, Chris, WR, Florida State, 2007-09           84         Carrington, Ed, TE, Virginia, 1969         84         Davis, Donnie, TE, Southern, 1970           63         Carrell, Ronnie, G/DT, Sam Houston State, 1974-75         72         Davis, Mall, DE, Louisiana-Lafayette, 2010           75 </td <td></td> <td>Camarillo, Rich, P, Washington, 1994-95</td> <td>13</td> <td>Daft, Kevin, QB, California-Davis, 1999</td>		Camarillo, Rich, P, Washington, 1994-95	13	Daft, Kevin, QB, California-Davis, 1999
37         Campbell, Tommie, CB, California (Pa.), 2011-13         85         Darrington, Chris, WR, Weber State*, 1987           35         Campbell, Woody, RB, Northwestern, 1967-71         88         Daum, Mitch, TE, Wyoming, 1987           20         Cannon, Billy, RB, Louisiana State, 1960-63         66         Davidson, Greg, C, North Texas, 1980-82           24         Carlson, Cody, QB, Baylor, 1987-94         90         Davidson, Kenny, DE, Louisiana State, 1994-95           26         Carpenter, Rob, RB, Miami (Ohio), 1977-81         Davidson, Pete, WR, Citadel, 1960           29         Carr, Levert, T, No. Central State, 2008         12         Davis, Bob, QB, Virginia, 1967-69           63         Carr, Levert, T, No. Central State, 1972-73         77         Davis, Bruce, T, UCLA, 1987-89           53         Carrell, John, LB, Texas Tech, 1966         17         Davis, Chris, WR, Florida State, 2007-09           88         Carrington, Ed, TE, Virginia, 1969         84         Davis, Chris, WR, Florida State, 2007-09           80         Carrington, Ed, TE, Virginia, 1969         72         Davis, Bruce, T, UCLA, 1987-89           81         Carren, John, LB, Texas Tech, 1966         17         Davis, Chris, WR, Florida State, 2007-09           82         Carrington, Chris, WR, Jeckson State, 1977-84         58         Davis, Mall, DE, Louisiana State, 1987-88	34	The state of the s	87	Darby, AI, WR, Florida, 1976
20         Cannon, Billy, RB, Louisiana State, 1960-63         66         Davidson, Greg, C, North Texas, 1980-82           14         Carlson, Cody, QB, Baylor, 1987-94         90         Davidson, Kenny, DE, Louisiana State, 1994-95           26         Carpenter, Rob, RB, Miami (Ohio), 1977-81         Davidson, Pete, WR, Citadel, 1960           29         Carr, Chris, DB, Boise State, 2008         12         Davis, Bob, QB, Virginia, 1967-69           63         Carr, Levert, T, No. Central State, 1972-73         77         Davis, Bruce, T, UCLA, 1987-89           53         Carrell, John, LB, Texas Tech, 1966         17         Davis, Chris, WR, Florida State, 2007-09           88         Carrington, Ed, TE, Virginia, 1969         84         Davis, Donnie, TE, Southern, 1970           63         Carroll, Ronnie, G/DT, Sam Houston State, 1974-75         72         Davis, Hall, DE, Louisiana-Lafayette, 2010           82         Carson, John, TE, Georgia, 1960         73         Davis, Marvin, LB, Southern, 1974           83         Carter, David, C, Western Kentucky, 1977-84         58         Davis, Mike, CB, Cincinnati, 1994           46/85         Carter, Pat, TE, Florida State, 1994         86/84         Davis, Milke, CB, Cincinnati, 1994           41         Carwell, Larry, CB, Iowa State, 1967-68         34/33         Dawson, Doug, G, Texas, 1990-93           87 <td></td> <td>Campbell, Tommie, CB, California (Pa.), 2011-13</td> <td></td> <td>Darrington, Chris, WR, Weber State*, 1987</td>		Campbell, Tommie, CB, California (Pa.), 2011-13		Darrington, Chris, WR, Weber State*, 1987
14         Carlson, Cody, QB, Baylor, 1987-94         90         Davidson, Kenny, DE, Louisiana State, 1994-95           26         Carpenter, Rob, RB, Miami (Ohio), 1977-81         Davidson, Pete, WR, Citadel, 1960           29         Carr, Chris, DB, Boise State, 2008         12         Davis, Bob, QB, Virginia, 1967-69           63         Carr, Levert, T, No. Central State, 1972-73         77         Davis, Bruce, T, UCLA, 1987-89           53         Carrell, John, LB, Texas Tech, 1966         17         Davis, Chris, WR, Florida State, 2007-09           88         Carrington, Ed, TE, Virginia, 1969         84         Davis, Donnie, TE, Southern, 1970           63         Carroll, Ronnie, G/DT, Sam Houston State, 1974-75         72         Davis, Hall, DE, Louisiana-Lafayette, 2010           82         Carson, John, TE, Georgia, 1960         73         Davis, Marvin, LB, Southern, 1974           83         Carter, David, C, Western Kentucky, 1977-84         58         Davis, Marvin, LB, Southern, 1974           93         Carter, Pat, TE, Florida State, 1994         86/84         Davis, Mike, CB, Cincinnati, 1994           46/85         Carter, Pat, TE, Florida State, 1967-68         34/33         Dawsin, Willie, WR, Central Arkansas, 1996-98           87         Casey, Jurrell, DT, Southern California, 2011-13         66         Dawson, Reyunta, DE, Texas Tech, 2012-13	35	Campbell, Woody, RB, Northwestern, 1967-71	88	Daum, Mitch, TE, Wyoming, 1987
26         Carpenter, Rob, RB, Miami (Ohio), 1977-81         Davidson, Pete, WR, Citadel, 1960           29         Carr, Chris, DB, Boise State, 2008         12         Davis, Bob, QB, Virginia, 1967-69           63         Carr, Levert, T, No. Central State, 1972-73         77         Davis, Bruce, T, UCLA, 1987-89           53         Carrell, John, LB, Texas Tech, 1966         17         Davis, Chris, WR, Florida State, 2007-09           88         Carrington, Ed, TE, Virginia, 1969         84         Davis, Donnie, TE, Southern, 1970           63         Carroll, Ronnie, G/DT, Sam Houston State, 1974-75         72         Davis, Hall, DE, Louisiana-Lafayette, 2010           82         Carson, John, TE, Georgia, 1960         73         Davis, John, G/C, Georgia Tech, 1987-88           63/58         Carter, David, C, Western Kentucky, 1977-84         58         Davis, Marvin, LB, Southern, 1974           93         Carter, Kevin, DE, Florida, 2001-04         30         Davis, Mike, CB, Cincinnati, 1994           46/85         Carter, Pat, TE, Florida State, 1994         86/84         Davis, Willie, WR, Central Arkansas, 1996-98           41         Carwell, Larry, CB, Iowa State, 1967-68         34/33         Dawson, Doug, G, Texas, 1990-93           87         Casper, Dave, TE, Notre Dame, 1980-83         75         Dawson, Keyunta, DE, Texas Tech, 2012-13           88<	20	Cannon, Billy, RB, Louisiana State, 1960-63	66	Davidson, Greg, C, North Texas, 1980-82
29       Carr, Chris, DB, Boise State, 2008       12       Davis, Bob, QB, Virginia, 1967-69         63       Carr, Levert, T, No. Central State, 1972-73       77       Davis, Bruce, T, UCLA, 1987-89         53       Carrell, John, LB, Texas Tech, 1966       17       Davis, Chris, WR, Florida State, 2007-09         88       Carrington, Ed, TE, Virginia, 1969       84       Davis, Donnie, TE, Southern, 1970         63       Carroll, Ronnie, G/DT, Sam Houston State, 1974-75       72       Davis, Hall, DE, Louisiana-Lafayette, 2010         82       Carson, John, TE, Georgia, 1960       73       Davis, John, G/C, Georgia Tech, 1987-88         63/58       Carter, David, C, Western Kentucky, 1977-84       58       Davis, Mike, CB, Cincinnati, 1994         93       Carter, Kevin, DE, Florida State, 1994       86/84       Davis, Willie, WR, Central Arkansas, 1996-98         41       Carwell, Larry, CB, Iowa State, 1967-68       34/33       Dawkins, Joe, RB, Wisconsin, 1970-71, 1976         99       Casey, Jurrell, DT, Southern California, 2011-13       66       Dawson, Doug, G, Texas, 1990-93         87       Casper, Dave, TE, Notre Dame, 1980-83       75       Dawson, Keyunta, DE, Texas Tech, 2012-13         88       Caster, Rich, WR, Jackson State, 1978-80       20       Dawson, Rhett, WR, Florida State, 1972         56/90       Caston, Toby, LB, Louisia	14	Carlson, Cody, QB, Baylor, 1987-94	90	Davidson, Kenny, DE, Louisiana State, 1994-95
29       Carr, Chris, DB, Boise State, 2008       12       Davis, Bob, QB, Virginia, 1967-69         63       Carr, Levert, T, No. Central State, 1972-73       77       Davis, Bruce, T, UCLA, 1987-89         53       Carrell, John, LB, Texas Tech, 1966       17       Davis, Chris, WR, Florida State, 2007-09         88       Carrington, Ed, TE, Virginia, 1969       84       Davis, Donnie, TE, Southern, 1970         63       Carroll, Ronnie, G/DT, Sam Houston State, 1974-75       72       Davis, Hall, DE, Louisiana-Lafayette, 2010         82       Carson, John, TE, Georgia, 1960       73       Davis, John, G/C, Georgia Tech, 1987-88         63/58       Carter, David, C, Western Kentucky, 1977-84       58       Davis, Mike, CB, Cincinnati, 1994         93       Carter, Kevin, DE, Florida State, 1994       86/84       Davis, Willie, WR, Central Arkansas, 1996-98         41       Carwell, Larry, CB, Iowa State, 1967-68       34/33       Dawkins, Joe, RB, Wisconsin, 1970-71, 1976         99       Casey, Jurrell, DT, Southern California, 2011-13       66       Dawson, Doug, G, Texas, 1990-93         87       Casper, Dave, TE, Notre Dame, 1980-83       75       Dawson, Keyunta, DE, Texas Tech, 2012-13         88       Caster, Rich, WR, Jackson State, 1978-80       20       Dawson, Rhett, WR, Florida State, 1972         56/90       Caston, Toby, LB, Louisia	26	Carpenter, Rob, RB, Miami (Ohio), 1977-81		Davidson, Pete, WR, Citadel, 1960
53         Carrell, John, LB, Texas Tech, 1966         17         Davis, Chris, WR, Florida State, 2007-09           88         Carrington, Ed, TE, Virginia, 1969         84         Davis, Donnie, TE, Southern, 1970           63         Carroll, Ronnie, G/DT, Sam Houston State, 1974-75         72         Davis, Hall, DE, Louisiana-Lafayette, 2010           82         Carson, John, TE, Georgia, 1960         73         Davis, John, G/C, Georgia Tech, 1987-88           63/58         Carter, David, C, Western Kentucky, 1977-84         58         Davis, Marvin, LB, Southern, 1974           93         Carter, Kevin, DE, Florida, 2001-04         30         Davis, Mike, CB, Cincinnati, 1994           46/85         Carter, Pat, TE, Florida State, 1994         86/84         Davis, Willie, WR, Central Arkansas, 1996-98           41         Carwell, Larry, CB, Iowa State, 1967-68         34/33         Dawkins, Joe, RB, Wisconsin, 1970-71, 1976           99         Casey, Jurrell, DT, Southern California, 2011-13         66         Dawson, Doug, G, Texas, 1990-93           87         Casper, Dave, TE, Notre Dame, 1980-83         75         Dawson, Keyunta, DE, Texas Tech, 2012-13           88         Caster, Rich, WR, Jackson State, 1978-80         20         Dawson, Rhett, WR, Florida State, 1972           56/90         Caston, Toby, LB, Louisiana State, 1987-88         67         Dean, Jimmy, DE, Texa		Carr, Chris, DB, Boise State, 2008	12	Davis, Bob, QB, Virginia, 1967-69
88         Carrington, Ed, TE, Virginia, 1969         84         Davis, Donnie, TE, Southern, 1970           63         Carroll, Ronnie, G/DT, Sam Houston State, 1974-75         72         Davis, Hall, DE, Louisiana-Lafayette, 2010           82         Carson, John, TE, Georgia, 1960         73         Davis, John, G/C, Georgia Tech, 1987-88           63/58         Carter, David, C, Western Kentucky, 1977-84         58         Davis, Marvin, LB, Southern, 1974           93         Carter, Kevin, DE, Florida, 2001-04         30         Davis, Mike, CB, Cincinnati, 1994           46/85         Carter, Pat, TE, Florida State, 1994         86/84         Davis, Willie, WR, Central Arkansas, 1996-98           41         Carwell, Larry, CB, Iowa State, 1967-68         34/33         Dawkins, Joe, RB, Wisconsin, 1970-71, 1976           99         Casey, Jurrell, DT, Southern California, 2011-13         66         Dawson, Doug, G, Texas, 1990-93           87         Casper, Dave, TE, Notre Dame, 1980-83         75         Dawson, Keyunta, DE, Texas Tech, 2012-13           88         Caster, Rich, WR, Jackson State, 1978-80         20         Dawson, Rhett, WR, Florida State, 1972           56/90         Caston, Toby, LB, Louisiana State, 1987-88         67         Dean, Jimmy, DE, Texas A&M, 1978           51         Caveness, Ron, LB, Arkansas, 1966-68         3         Del Greco, AI, K, Auburn, 199	63	Carr, Levert, T, No. Central State, 1972-73	77	Davis, Bruce, T, UCLA, 1987-89
63         Carroll, Ronnie, G/DT, Sam Houston State, 1974-75         72         Davis, Hall, DE, Louisiana-Lafayette, 2010           82         Carson, John, TE, Georgia, 1960         73         Davis, John, G/C, Georgia Tech, 1987-88           63/58         Carter, David, C, Western Kentucky, 1977-84         58         Davis, Marvin, LB, Southern, 1974           93         Carter, Kevin, DE, Florida, 2001-04         30         Davis, Mike, CB, Cincinnati, 1994           46/85         Carter, Pat, TE, Florida State, 1994         86/84         Davis, Willie, WR, Central Arkansas, 1996-98           41         Carwell, Larry, CB, Iowa State, 1967-68         34/33         Dawkins, Joe, RB, Wisconsin, 1970-71, 1976           99         Casey, Jurrell, DT, Southern California, 2011-13         66         Dawson, Doug, G, Texas, 1990-93           87         Casper, Dave, TE, Notre Dame, 1980-83         75         Dawson, Keyunta, DE, Texas Tech, 2012-13           88         Caster, Rich, WR, Jackson State, 1978-80         20         Dawson, Rhett, WR, Florida State, 1972           56/90         Caston, Toby, LB, Louisiana State, 1987-88         67         Dean, Jimmy, DE, Texas A&M, 1978           51         Caveness, Ron, LB, Arkansas, 1966-68         3         Del Greco, AI, K, Auburn, 1991-00           26         Cecil, Chuck, S, Arizona, 1995         23         Dempsey, Tom, K, Palomar J.C., 19	53	Carrell, John, LB, Texas Tech, 1966	17	Davis, Chris, WR, Florida State, 2007-09
82       Carson, John, TE, Georgia, 1960       73       Davis, John, G/C, Georgia Tech, 1987-88         63/58       Carter, David, C, Western Kentucky, 1977-84       58       Davis, Marvin, LB, Southern, 1974         93       Carter, Kevin, DE, Florida, 2001-04       30       Davis, Mike, CB, Cincinnati, 1994         46/85       Carter, Pat, TE, Florida State, 1994       86/84       Davis, Willie, WR, Central Arkansas, 1996-98         41       Carwell, Larry, CB, Iowa State, 1967-68       34/33       Dawkins, Joe, RB, Wisconsin, 1970-71, 1976         99       Casey, Jurrell, DT, Southern California, 2011-13       66       Dawson, Doug, G, Texas, 1990-93         87       Casper, Dave, TE, Notre Dame, 1980-83       75       Dawson, Keyunta, DE, Texas Tech, 2012-13         88       Caster, Rich, WR, Jackson State, 1978-80       20       Dawson, Rhett, WR, Florida State, 1972         56/90       Caston, Toby, LB, Louisiana State, 1987-88       67       Dean, Jimmy, DE, Texas A&M, 1978         51       Caveness, Ron, LB, Arkansas, 1966-68       3       Del Greco, AI, K, Auburn, 1991-00         26       Cecil, Chuck, S, Arizona, 1995       23       Dempsey, Tom, K, Palomar J.C., 1977	88	Carrington, Ed, TE, Virginia, 1969	84	Davis, Donnie, TE, Southern, 1970
63/58         Carter, David, C, Western Kentucky, 1977-84         58         Davis, Marvin, LB, Southern, 1974           93         Carter, Kevin, DE, Florida, 2001-04         30         Davis, Mike, CB, Cincinnati, 1994           46/85         Carter, Pat, TE, Florida State, 1994         86/84         Davis, Willie, WR, Central Arkansas, 1996-98           41         Carwell, Larry, CB, Iowa State, 1967-68         34/33         Dawkins, Joe, RB, Wisconsin, 1970-71, 1976           99         Casey, Jurrell, DT, Southern California, 2011-13         66         Dawson, Doug, G, Texas, 1990-93           87         Casper, Dave, TE, Notre Dame, 1980-83         75         Dawson, Keyunta, DE, Texas Tech, 2012-13           88         Caster, Rich, WR, Jackson State, 1978-80         20         Dawson, Rhett, WR, Florida State, 1972           56/90         Caston, Toby, LB, Louisiana State, 1987-88         67         Dean, Jimmy, DE, Texas A&M, 1978           51         Caveness, Ron, LB, Arkansas, 1966-68         3         Del Greco, AI, K, Auburn, 1991-00           26         Cecil, Chuck, S, Arizona, 1995         23         Dempsey, Tom, K, Palomar J.C., 1977	63	Carroll, Ronnie, G/DT, Sam Houston State, 1974-75	72	Davis, Hall, DE, Louisiana-Lafayette, 2010
93       Carter, Kevin, DE, Florida, 2001-04       30       Davis, Mike, CB, Cincinnati, 1994         46/85       Carter, Pat, TE, Florida State, 1994       86/84       Davis, Willie, WR, Central Arkansas, 1996-98         41       Carwell, Larry, CB, Iowa State, 1967-68       34/33       Dawkins, Joe, RB, Wisconsin, 1970-71, 1976         99       Casey, Jurrell, DT, Southern California, 2011-13       66       Dawson, Doug, G, Texas, 1990-93         87       Casper, Dave, TE, Notre Dame, 1980-83       75       Dawson, Keyunta, DE, Texas Tech, 2012-13         88       Caster, Rich, WR, Jackson State, 1978-80       20       Dawson, Rhett, WR, Florida State, 1972         56/90       Caston, Toby, LB, Louisiana State, 1987-88       67       Dean, Jimmy, DE, Texas A&M, 1978         51       Caveness, Ron, LB, Arkansas, 1966-68       3       Del Greco, AI, K, Auburn, 1991-00         26       Cecil, Chuck, S, Arizona, 1995       23       Dempsey, Tom, K, Palomar J.C., 1977	82	Carson, John, TE, Georgia, 1960	73	Davis, John, G/C, Georgia Tech, 1987-88
46/85       Carter, Pat, TE, Florida State, 1994       86/84       Davis, Willie, WR, Central Arkansas, 1996-98         41       Carwell, Larry, CB, Iowa State, 1967-68       34/33       Dawkins, Joe, RB, Wisconsin, 1970-71, 1976         99       Casey, Jurrell, DT, Southern California, 2011-13       66       Dawson, Doug, G, Texas, 1990-93         87       Casper, Dave, TE, Notre Dame, 1980-83       75       Dawson, Keyunta, DE, Texas Tech, 2012-13         88       Caster, Rich, WR, Jackson State, 1978-80       20       Dawson, Rhett, WR, Florida State, 1972         56/90       Caston, Toby, LB, Louisiana State, 1987-88       67       Dean, Jimmy, DE, Texas A&M, 1978         51       Caveness, Ron, LB, Arkansas, 1966-68       3       Del Greco, AI, K, Auburn, 1991-00         26       Cecil, Chuck, S, Arizona, 1995       23       Dempsey, Tom, K, Palomar J.C., 1977	63/58	Carter, David, C, Western Kentucky, 1977-84	58	Davis, Marvin, LB, Southern, 1974
41       Carwell, Larry, CB, Iowa State, 1967-68       34/33       Dawkins, Joe, RB, Wisconsin, 1970-71, 1976         99       Casey, Jurrell, DT, Southern California, 2011-13       66       Dawson, Doug, G, Texas, 1990-93         87       Casper, Dave, TE, Notre Dame, 1980-83       75       Dawson, Keyunta, DE, Texas Tech, 2012-13         88       Caster, Rich, WR, Jackson State, 1978-80       20       Dawson, Rhett, WR, Florida State, 1972         56/90       Caston, Toby, LB, Louisiana State, 1987-88       67       Dean, Jimmy, DE, Texas A&M, 1978         51       Caveness, Ron, LB, Arkansas, 1966-68       3       Del Greco, AI, K, Auburn, 1991-00         26       Cecil, Chuck, S, Arizona, 1995       23       Dempsey, Tom, K, Palomar J.C., 1977			1	
99	46/85	Carter, Pat, TE, Florida State, 1994	86/84	Davis, Willie, WR, Central Arkansas, 1996-98
87       Casper, Dave, TE, Notre Dame, 1980-83       75       Dawson, Keyunta, DE, Texas Tech, 2012-13         88       Caster, Rich, WR, Jackson State, 1978-80       20       Dawson, Rhett, WR, Florida State, 1972         56/90       Caston, Toby, LB, Louisiana State, 1987-88       67       Dean, Jimmy, DE, Texas A&M, 1978         51       Caveness, Ron, LB, Arkansas, 1966-68       3       Del Greco, AI, K, Auburn, 1991-00         26       Cecil, Chuck, S, Arizona, 1995       23       Dempsey, Tom, K, Palomar J.C., 1977			1	
88 Caster, Rich, WR, Jackson State, 1978-80 56/90 Caston, Toby, LB, Louisiana State, 1987-88 51 Caveness, Ron, LB, Arkansas, 1966-68 26 Cecil, Chuck, S, Arizona, 1995  20 Dawson, Rhett, WR, Florida State, 1972 67 Dean, Jimmy, DE, Texas A&M, 1978 3 Del Greco, AI, K, Auburn, 1991-00 Dempsey, Tom, K, Palomar J.C., 1977			1	
56/90       Caston, Toby, LB, Louisiana State, 1987-88       67       Dean, Jimmy, DE, Texas A&M, 1978         51       Caveness, Ron, LB, Arkansas, 1966-68       3       Del Greco, AI, K, Auburn, 1991-00         26       Cecil, Chuck, S, Arizona, 1995       23       Dempsey, Tom, K, Palomar J.C., 1977		• • • • • • • • • • • • • • • • • • • •	1	
51			1	
26 Cecil, Chuck, S, Arizona, 1995 23 Dempsey, Tom, K, Palomar J.C., 1977			1	
57 Chamberlin, Frank, LB, Boston College, 2000-02 62 DeVan, Kyle, C/G, Oregon State, 2012				
	57	Chamberlin, Frank, LB, Boston College, 2000-02	62	Devan, Kyle, C/G, Oregon State, 2012

88	Dewveall, Willard, TE, Southern Methodist, 1961-64	70/60	Fisher, Ed, G, Arizona State, 1974-82
35 10	Dickenson, Bo, RB, Southern Mississippi, 1963 Dickey, Lynn, QB, Kansas State, 1971-75	97 4	Fisk, Jason, DT, Stanford, 1999-01 Fitzpatrick, Ryan, QB, Harvard, 2013
9	Dietrich, John, K, Ball State*, 1987	55	Flannery, John, G/C, Syracuse, 1991-94
53	Diles, Zac, LB, Kansas State, 2012-13	44	Fleming, Troy, FB, Tennessee, 2004-05
66/64	DiNapoli, Gennaro, G, Virginia Tech, 2000-02	75	Floyd, Don, DE, Texas Christian, 1960-68
81	Dirden, Johnnie, WR, Sam Houston, 1978	83	Floyd (Seabron), Malcolm, WR, Fresno State, 1994-96
28	Dishman, Cris, CB, Purdue, 1988-96	53	Fokou, Moise, LB, Maryland, 2013
64 50	Dixon, Joe, DT, Tulsa, 1987 Dodge, Kirk, LB, Nevada-Las Vegas, 1986	11/13 88	Foote, James, QB, Delaware Valley, 1974, '76 Ford, Bernard, WR, Central Florida, 1990
71	Domres, Tom, DT, Wisconsin, 1968-71	92	Ford, Henry, DE, Arkansas, 1994-02
31	Donaldson, Jeff, S, Colorado, 1984-89	78	Ford, Jacob, DE, Central Arkansas, 2007-10
77	Donnalley, Kevin, T/G, North Carolina, 1991-97	89	Foster, Eddie, WR, Houston 1977-78
57	Dorenbos, Jon, LS, Texas El-Paso, 2005-06	78	Foster, Jerome, DE, Ohio State, 83-84
69	Dorris, Andy, DE, New Mexico State, 1977-81	F0	Fowler, Delbert, LB, West Virginia, 1981
30/33 21	Dorsett, Anthony, CB, Pittsburgh, 1996-99 Douglas, John, CB, Texas Southern, 1969-70	53 52	Fowler, Jerry, G, N.W. Louisiana, 1964 Fowler, Ryan, LB, Duke, 2007-08
99	Douglas, Marques, DT, Howard, 2010	59	Fox, Scott, LB, Austin Peay*, 1987
78	Douzable, Leger, DE, Central Florida, 2012	77	France, Doug, T, Ohio State, 1983-84
88	Dressel, Chris, TE, Stanford, 1983-86	62	Franklin, Jerrell, G, Southern*, 1987
82/85	Drewrey, Willie, WR, West Virginia, 1985-88, '93	28	Frazier, Charles, WR, Texas Southern, 1962-68
75	Drungo, Elbert, T, Tennessee State, 1969-77	56	Frazier, Wayne, C, Auburn, 1965
30	Dukes, Mike, LB, Clemson, 1960-63	83/74	Frazier, Willie, TE, Arkansas A&M, 1964-65, '71, '75
38 31	Dumas, Mike, S, Indiana, 1991-93 Duncan, Brian, RB, Southern Methodist, 1978	94 69	Frederick, Mike, DE, Virginia, 1999 Freelon, Solomon, G, Grambling, 1972-74
80	Duncan, Curtis, WR, Northwestern, 1987-93	62	Frey, Dick, G, Texas A&M, 1961
11	Duniven, Tom, QB, Texas Tech, 1977-78	93	Frisch, Byron, DE, Brigham Young, 2000
91	Dunn, Anthony, DE, Northern Colorado, 2003	16	Fritsch, Toni, K, None, 1977-81
77	Durand, Ryan, G, Syracuse, 2010, 2012	55	Frongillo, John, C, Baylor, 1962-66
22	Dyson, Andre, CB, Utah, 2001-04	22	Fuller, Vincent, S, Virginia Tech, 2005-10
87	Dyson, Kevin, WR, Utah, 1998-02	95 66	Fuller, William, DE, North Carolina, 1986-93
	_	66 17	Funchess, Tom, T, Jackson State, 1971-73 Furrer, Will, QB, Virginia Tech, 1995
	<u> </u>	17	Turrer, will, QD, Virginia 10011, 1000
26	Eaglin, Larry, CB, Stephen F. Austin, 1973		G
82 21	Ealy, Biren, WR, Houston, 2007 Eason, Bo, S, California-Davis, 1984-87	12	Gage, Justin, WR, Missouri, 2007-10
75	Eatman, Irv, T, UCLA, 1995-96	35	Ganther, Quinton, RB, Utah, 2006-08
21	Eaton, Tracey, S, Portland State, 1988-89	8	Garcia, Teddy, K, N.E. Louisiana, 1990
20/36	Echols, Mike, CB, Wisconsin, 2002-04	30	Gardner, Rich, CB, Penn State, 2004-05
87	Eccles, Scott, TE, E. New Mexico*, 1987	59	Gardner, Gilbert, LB, Purdue, 2007
19	Edison, Dominique, WR, Stephen F. Austin, 2009	82	Garrison, Gary, WR, San Diego State, 1977
87	Edwards, Emmett, WR, Kansas, 1975 Edwards, Lavar, DE, Louisiana State, 2013	38 73	Gehring, Mark, TE, Eastern Washington*, 1987 Geisinger, Justin, C/G, Vanderbilt, 2006
98 35/32	Edwards, Stan, RB, Michigan, 1982-86	73 27	George, Eddie, RB, Ohio State, 1996-03
79	Egboh, Pannel, DE, Stanford, 2012	35/26	George, Spencer, RB, Rice, 1997-99
26	Elkins, Lawrence, WR, Baylor, 1965-68	3	Gerela, Roy, K, New Mexico State, 1969-70
6	Elkins, Mike, QB, Wake Forest, 1992	29	Germany, Willie, S, Morgan State, 1975
85	Ellender, Richard, WR, McNeese State, 1979	13	Gesser, Jason, QB, Washington State, 2003
8	Elling, Aaron, K, Wyoming, 2004	88	Giles, Jimmie, TE, Alcorn, 1977
60 96	El-Mashtoub, Hicham, C, Arizona, 1995-96 Embray, Keith, DE, Utah, 2000-01	87 81	Givens, David, WR, Notre Dame, 2006-07 Givins, Ernest, WR, Louisville, 1986-94
52	Ena, Justin, LB, Brigham Young, 2004	27	Glick, Freddy, S, Colorado State, 1961-66
36	Evans, Darren, Virginia Tech, 2012	54	Glover, Phil, LB, Utah, 1999
91	Evans, Josh, DT, Alabama Birmingham, 1995-99, 2001	56	Godfrey, Randall, LB, Georgia, 2000-02
86	Evans, Robert, E, Texas A&M, 1965	68	Golic, Mike, DT, Notre Dame, 1985-87
73	Evans, Norman, T, Texas Christian, 1965	69/68	Goode, Tom, C, Mississippi State, 1962-65
78	Eyre, Nick, T, Brigham Young, 1981	50 68	Gooden, Zaviar, LB, Missouri, 2013 Goodman, Brian, G, UCLA, 1973-74
	_	99/96	Gordon, Amon, DT, Stanford, 2008, 2010
	<u> </u>	47	Gordon, Bobby, S, Tennessee, 1960
29	Fairley, Leonard, S, Alcorn A&M, 1974	8	Gossett, Jeff, P, Eastern Illinois, 1987
51 86	Fairs, Eric, LB, Memphis State, 1986-91 Fanning, Stan, DE, Idaho, 1964	93	Graf, Rick, LB, Wisconsin, 1991-92
67	Fanucci, Mike, DE, Arizona State, 1973	60	Graham, Aaron, C, Nebraska, 2002
20	Farr, Miller, CB, Wichita State, 1967-69	86	Graham, Daniel, TE, Colorado, 2011
96/57	Faryniarz, Brett, LB, San Diego State, 1994	32 62	<b>Granger, Hoyle,</b> RB, Mississippi State, 1966-70, '72 <b>Grant, Ken,</b> G, Howard Payne, 1970
71	Faulkner, Stanley, T, Texas, 1964	21	Gray, Jerry, CB, Texas, 1992
51	Favors, Greg, LB, Mississippi State, 1999-01	74	Gray, Leon, OT, Jackson State, 1979-81
74 77	Ferguson, Gene, T, Norfolk State, 1971-72 Fields, Angelo, T, Michigan State, 1980-81	21	Gray, Mel, KR/WR, Pudue, 1995-97
31	Finnegan, Cortland, CB, Samford, 2006-11	65	Greaves, Gary, DE, Miami (Fla.), 1960
94	Fisher, Bryce, DE, Air Force, 2007	11	Green, Dave, P, Ohio, 1973
		20	Green, Mike, RB, Houston, 2000-02

	<b>6 6</b> 1 <b>5</b> 5 1 <b>6</b> 040	0.4	111 1 141 144 14 T F1 11 AOAA 4070
23	Greene, Shonn, RB, Iowa, 2013	61	Highsmith, Walter, T, Florida A&M, 1972
36	Gresham, Bob, RB, West Virginia, 1973-74	80	Hill, Darrell, WR, Northern Illinois, 2002-04
33	Griffin, Michael, S, Texas, 2007-13	85	Hill, Drew, WR, Georgia Tech, 1985-91
22	Griffin, Larry, DB, North Carolina, 1986	23	Hill, Greg, CB, Oklahoma State, 1983
59	Grimsley, John, LB, Kentucky, 1984-90	72	Hill, Kent, G, Georgia Tech, 1986-87
89	Groman, Bill, WR, Heidelberg, 1960-62, '66	21	Hill, Reynaldo, CB Florida, 2005-08
81	Groth, Jeff, WR, Bowling Green, 1979-80	94	Hill, Sammie, DT, Stillman, 2013
57	Gruneisen, Sam, C, Villanova, 1973	78/70	Hines, Glen Ray, T, Arkansas, 1966-70
85	Guenther, Gregg, TE, Southern California, 2005	87	Hinton, Eddie, WR, Oklahoma, 1973
	<b>Guy, Buzz,</b> G, Duke, 1961	27	Hoage, Terry, S, Georgia, 1993
46	Guidry, Paul, LB, McNeese State, 1973	53	Hoaglin, Fred, C. Pittsburgh, 1974-75
	Guzik, John, LB, Pittsburgh, 1961	3	<b>3</b>
43	Guzik, John, LD, Pillsburgh, 1901		Hodges, Reggie, P, Ball State, 2009
		36/34	Hoffman, Dalton, RB, Baylor, 1964
	u	35	Holcombe, Robert, RB, Illinois, 2002-04
	<u>H</u>		Holigan, Henry, RB, Bishop College, 1963
70	Haayer, Adam, OT, Minnesota, 2001	00	
21	Hadl, John, QB, Kansas, 1976-77	99	Holmes, Kenny, DE, Miami (Fla.), 1997-00
		79	Holmes, Pat, DE, Texas Tech, 1966-72
	Hagwood, Rickey, DE, South Carolina*, 1987	39/36	Holmes, Robert, RB, Southern, 1971, 1975
86	Haik, Mac, WR, Mississippi, 1968-71	84	Holston, Mike, WR, Morgan State, 1981-84
93	Halapin, Mike, DT, Pittsburgh, 1996-97		
45	Hall, Ahmard, FB, Texas, 2006-11	37	Hood, Rod, CB, Auburn, 2009-10
		24	Hope, Chris, S, Florida State, 2006-11
61	Hall, Barry, OT, Middle Tennessee State, 2001	28	Hopkins, Andy, RB, Stephen F. Austin, 1971
97	Hall, Carlos, DE, Arkansas, 2002-04		
21	Hall, Ken, RB, Texas A&M, 1960-61	72	Hopkins, Brad, T, Illinois, 1993-05
51	Hall, Lemanski, LB, Alabama, 1994-97	36	Hopkins, Roy, RB, Texas Southern, 1967-71
		29	Houston, Ken, S, Prairie View, 1967-72
90	Hamm, Bob, DE, Nevada-Reno, 1983-84	90	Howard, Marcus, DE, Georgia, 2010
82	Hannah, Travis, WR, Southern California, 1993-95		
30	Hardeman, Don, RB, Texas A&I, 1975-77	66	Howell, Pat, G, Southern California, 1983-85
		6	Howfield, Ian, K, Tennessee, 1991
33	Harmon, Ronnie, RB, Iowa, 1996-97	11	Humphrey, Buddy, QB, Baylor, 1966
23	Harper, Jamie, RB, Clemson, 2011-12	97/51	Hunt, Calvin, C, Baylor, 1972-73
20	Harper, Nick, CB, Fort Valley State, 2007-09		
86	Harris, Corey, WR, Vanderbilt, 1992	50	Hunt, Daryl, LB, Oklahoma, 1979-84
		72	Hunt, Kevin, T, Doane (Neb.), 1973-77
96	Harris, DaJohn, DT, Southern California, 2012	61	Hunt, Purvis, G/T, Mississippi State, 1995-96
88	Harris, Jackie, TE, N.E. Louisiana, 1998-99		· · · · · · · · · · · · · · · · · · ·
61	Harris, Larry, G, Oklahoma State, 1978	30	Hunter, Herman, RB, Tennessee State, 1987
		15	Hunter, Justin, WR, Tennessee, 2013
80/83	Harris, Leonard, WR, Texas Tech, 1987-93	25	Hunter, Torey, CB, Washington State, 1995
64	Harris, Leroy, G/C, N.C. State, 2007-12	82	
48	Harris, Odie, S/CB, Sam Houston State, 1995		Husmann, Ed, DT, Nebraska, 1961-65
48	Harris, Odie, S/CB, Sam Houston State, 1995	73	Hutchinson, Steve, G, Michigan, 2012
26	Harris, Tuff, DB, Montana, 2008		
26 88/47	Harris, Tuff, DB, Montana, 2008 Hartsock, Ben, TE, Ohio State, 2006-07		
26	Harris, Tuff, DB, Montana, 2008		
26 88/47 36	Harris, Tuff, DB, Montana, 2008 Hartsock, Ben, TE, Ohio State, 2006-07 Hartwig, Carter, DB, Southern California, 1979-84	73	Hutchinson, Steve, G, Michigan, 2012
26 88/47 36 77	Harris, Tuff, DB, Montana, 2008 Hartsock, Ben, TE, Ohio State, 2006-07 Hartwig, Carter, DB, Southern California, 1979-84 Hartwig, Justin, G, Kansas, 2002-05	73 38	Hutchinson, Steve, G, Michigan, 2012  L  Ittersagen, Pete, CB, Wheaton, 2010
26 88/47 36 77 54/88	Harris, Tuff, DB, Montana, 2008 Hartsock, Ben, TE, Ohio State, 2006-07 Hartwig, Carter, DB, Southern California, 1979-84 Hartwig, Justin, G, Kansas, 2002-05 Harvey, Claude, LB, Prairie View, 1970-71	73	Hutchinson, Steve, G, Michigan, 2012
26 88/47 36 77 54/88 70	Harris, Tuff, DB, Montana, 2008 Hartsock, Ben, TE, Ohio State, 2006-07 Hartwig, Carter, DB, Southern California, 1979-84 Hartwig, Justin, G, Kansas, 2002-05 Harvey, Claude, LB, Prairie View, 1970-71 Harvey, Jim, G, Mississippi, 1972	73 38	Hutchinson, Steve, G, Michigan, 2012  L  Ittersagen, Pete, CB, Wheaton, 2010
26 88/47 36 77 54/88	Harris, Tuff, DB, Montana, 2008 Hartsock, Ben, TE, Ohio State, 2006-07 Hartwig, Carter, DB, Southern California, 1979-84 Hartwig, Justin, G, Kansas, 2002-05 Harvey, Claude, LB, Prairie View, 1970-71	73 38	Hutchinson, Steve, G, Michigan, 2012  Latersagen, Pete, CB, Wheaton, 2010  Latersagen, Chidi, CB, California, 2007
26 88/47 36 77 54/88 70 8	Harris, Tuff, DB, Montana, 2008 Hartsock, Ben, TE, Ohio State, 2006-07 Hartwig, Carter, DB, Southern California, 1979-84 Hartwig, Justin, G, Kansas, 2002-05 Harvey, Claude, LB, Prairie View, 1970-71 Harvey, Jim, G, Mississippi, 1972 Hasselbeck, Matt, QB, Boston College, 2011-12	73 38 28	Hutchinson, Steve, G, Michigan, 2012  Latersagen, Pete, CB, Wheaton, 2010  Latersagen, Chidi, CB, California, 2007
26 88/47 36 77 54/88 70 8 21	Harris, Tuff, DB, Montana, 2008 Hartsock, Ben, TE, Ohio State, 2006-07 Hartwig, Carter, DB, Southern California, 1979-84 Hartwig, Justin, G, Kansas, 2002-05 Harvey, Claude, LB, Prairie View, 1970-71 Harvey, Jim, G, Mississippi, 1972 Hasselbeck, Matt, QB, Boston College, 2011-12 Hatchett, Derrick, CB, Texas, 1983	73 38 28 39	Hutchinson, Steve, G, Michigan, 2012  Lackson, Andrew, RB, Iowa State, 1987
26 88/47 36 77 54/88 70 8 21	Harris, Tuff, DB, Montana, 2008 Hartsock, Ben, TE, Ohio State, 2006-07 Hartwig, Carter, DB, Southern California, 1979-84 Hartwig, Justin, G, Kansas, 2002-05 Harvey, Claude, LB, Prairie View, 1970-71 Harvey, Jim, G, Mississippi, 1972 Hasselbeck, Matt, QB, Boston College, 2011-12 Hatchett, Derrick, CB, Texas, 1983 Hatfield, Mark, T, Bishop's (Que.), 1995	73 38 28	Hutchinson, Steve, G, Michigan, 2012  Latersagen, Pete, CB, Wheaton, 2010  Latersagen, Chidi, CB, California, 2007
26 88/47 36 77 54/88 70 8 21 70 56	Harris, Tuff, DB, Montana, 2008 Hartsock, Ben, TE, Ohio State, 2006-07 Hartwig, Carter, DB, Southern California, 1979-84 Hartwig, Justin, G, Kansas, 2002-05 Harvey, Claude, LB, Prairie View, 1970-71 Harvey, Jim, G, Mississippi, 1972 Hasselbeck, Matt, QB, Boston College, 2011-12 Hatchett, Derrick, CB, Texas, 1983 Hatfield, Mark, T, Bishop's (Que.), 1995 Havig, Dennis, G, Colorado, 1976	73 38 28 39 46	Hutchinson, Steve, G, Michigan, 2012  L L L L L L L L L L L L L L L L L L
26 88/47 36 77 54/88 70 8 21	Harris, Tuff, DB, Montana, 2008 Hartsock, Ben, TE, Ohio State, 2006-07 Hartwig, Carter, DB, Southern California, 1979-84 Hartwig, Justin, G, Kansas, 2002-05 Harvey, Claude, LB, Prairie View, 1970-71 Harvey, Jim, G, Mississippi, 1972 Hasselbeck, Matt, QB, Boston College, 2011-12 Hatchett, Derrick, CB, Texas, 1983 Hatfield, Mark, T, Bishop's (Que.), 1995 Havig, Dennis, G, Colorado, 1976 Hawkins, Chris, CB, Louisiana State, 2011	73 38 28 39 46 84	Hutchinson, Steve, G, Michigan, 2012  Lackson, Andrew, RB, Iowa State, 1987  Jackson, Bob, RB, New Mexico State, 1964  Jackson, Chris, WR, Washington State, 2000
26 88/47 36 77 54/88 70 8 21 70 56	Harris, Tuff, DB, Montana, 2008 Hartsock, Ben, TE, Ohio State, 2006-07 Hartwig, Carter, DB, Southern California, 1979-84 Hartwig, Justin, G, Kansas, 2002-05 Harvey, Claude, LB, Prairie View, 1970-71 Harvey, Jim, G, Mississippi, 1972 Hasselbeck, Matt, QB, Boston College, 2011-12 Hatchett, Derrick, CB, Texas, 1983 Hatfield, Mark, T, Bishop's (Que.), 1995 Havig, Dennis, G, Colorado, 1976	73 38 28 39 46 84 86	Hutchinson, Steve, G, Michigan, 2012  Lackson, Andrew, RB, Iowa State, 1987  Jackson, Bob, RB, New Mexico State, 1964  Jackson, Chris, WR, Washington State, 2000  Jackson, Kenny, WR, Penn State, 1989
26 88/47 36 77 54/88 70 8 21 70 56 35 87	Harris, Tuff, DB, Montana, 2008 Hartsock, Ben, TE, Ohio State, 2006-07 Hartwig, Carter, DB, Southern California, 1979-84 Hartwig, Justin, G, Kansas, 2002-05 Harvey, Claude, LB, Prairie View, 1970-71 Harvey, Jim, G, Mississippi, 1972 Hasselbeck, Matt, QB, Boston College, 2011-12 Hatchett, Derrick, CB, Texas, 1983 Hatfield, Mark, T, Bishop's (Que.), 1995 Havig, Dennis, G, Colorado, 1976 Hawkins, Chris, CB, Louisiana State, 2011 Hawkins, Lavelle, WR, California, 2008-12	73 38 28 39 46 84 86 33	Hutchinson, Steve, G, Michigan, 2012  Lackson, Andrew, RB, Iowa State, 1987  Jackson, Bob, RB, New Mexico State, 1964  Jackson, Chris, WR, Washington State, 2000  Jackson, Kenny, WR, Penn State, 1989  Jackson, Ray, RB, Cincinnati, 2003
26 88/47 36 77 54/88 70 8 21 70 56 35 87 86	Harris, Tuff, DB, Montana, 2008 Hartsock, Ben, TE, Ohio State, 2006-07 Hartwig, Carter, DB, Southern California, 1979-84 Hartwig, Justin, G, Kansas, 2002-05 Harvey, Claude, LB, Prairie View, 1970-71 Harvey, Jim, G, Mississippi, 1972 Hasselbeck, Matt, QB, Boston College, 2011-12 Hatchett, Derrick, CB, Texas, 1983 Hatfield, Mark, T, Bishop's (Que.), 1995 Havig, Dennis, G, Colorado, 1976 Hawkins, Chris, CB, Louisiana State, 2011 Hawkins, Lavelle, WR, California, 2008-12 Hawkins, Nat, WR, Nevada-Las Vegas, 1975	73 38 28 39 46 84 86 33 41	Hutchinson, Steve, G, Michigan, 2012  Lackson, Andrew, RB, Iowa State, 1987  Jackson, Bob, RB, New Mexico State, 1964  Jackson, Chris, WR, Washington State, 2000  Jackson, Kenny, WR, Penn State, 1989  Jackson, Ray, RB, Cincinnati, 2003  Jackson, Sean, RB, Florida State, 1994
26 88/47 36 77 54/88 70 8 21 70 56 35 87 86 75	Harris, Tuff, DB, Montana, 2008 Hartsock, Ben, TE, Ohio State, 2006-07 Hartwig, Carter, DB, Southern California, 1979-84 Hartwig, Justin, G, Kansas, 2002-05 Harvey, Claude, LB, Prairie View, 1970-71 Harvey, Jim, G, Mississippi, 1972 Hasselbeck, Matt, QB, Boston College, 2011-12 Hatchett, Derrick, CB, Texas, 1983 Hatfield, Mark, T, Bishop's (Que.), 1995 Havig, Dennis, G, Colorado, 1976 Hawkins, Chris, CB, Louisiana State, 2011 Hawkins, Lavelle, WR, California, 2008-12 Hawkins, Nat, WR, Nevada-Las Vegas, 1975 Haye, Jovan, DT, Vanderbilt, 2009-10	73 38 28 39 46 84 86 33 41	Hutchinson, Steve, G, Michigan, 2012  Lackson, Andrew, RB, Iowa State, 1987  Jackson, Bob, RB, New Mexico State, 1964  Jackson, Chris, WR, Washington State, 2000  Jackson, Kenny, WR, Penn State, 1989  Jackson, Ray, RB, Cincinnati, 2003
26 88/47 36 77 54/88 70 8 21 70 56 35 87 86 75 49	Harris, Tuff, DB, Montana, 2008 Hartsock, Ben, TE, Ohio State, 2006-07 Hartwig, Carter, DB, Southern California, 1979-84 Hartwig, Justin, G, Kansas, 2002-05 Harvey, Claude, LB, Prairie View, 1970-71 Harvey, Jim, G, Mississippi, 1972 Hasselbeck, Matt, QB, Boston College, 2011-12 Hatchett, Derrick, CB, Texas, 1983 Hatfield, Mark, T, Bishop's (Que.), 1995 Havig, Dennis, G, Colorado, 1976 Hawkins, Chris, CB, Louisiana State, 2011 Hawkins, Lavelle, WR, California, 2008-12 Hawkins, Nat, WR, Nevada-Las Vegas, 1975 Haye, Jovan, DT, Vanderbilt, 2009-10 Hayes, Chad, TE, Maine, 2002	73 38 28 39 46 84 86 33 41 24	Hutchinson, Steve, G, Michigan, 2012  Lackson, Andrew, RB, Iowa State, 1987  Jackson, Bob, RB, New Mexico State, 1964  Jackson, Chris, WR, Washington State, 2000  Jackson, Kenny, WR, Penn State, 1989  Jackson, Ray, RB, Cincinnati, 2003  Jackson, Sean, RB, Florida State, 1994  Jackson, Steve, CB, Purdue, 1991-99
26 88/47 36 77 54/88 70 8 21 70 56 35 87 86 75	Harris, Tuff, DB, Montana, 2008 Hartsock, Ben, TE, Ohio State, 2006-07 Hartwig, Carter, DB, Southern California, 1979-84 Hartwig, Justin, G, Kansas, 2002-05 Harvey, Claude, LB, Prairie View, 1970-71 Harvey, Jim, G, Mississippi, 1972 Hasselbeck, Matt, QB, Boston College, 2011-12 Hatchett, Derrick, CB, Texas, 1983 Hatfield, Mark, T, Bishop's (Que.), 1995 Havig, Dennis, G, Colorado, 1976 Hawkins, Chris, CB, Louisiana State, 2011 Hawkins, Lavelle, WR, California, 2008-12 Hawkins, Nat, WR, Nevada-Las Vegas, 1975 Haye, Jovan, DT, Vanderbilt, 2009-10	73 38 28 39 46 84 86 33 41 24 84	Hutchinson, Steve, G, Michigan, 2012  L Ittersagen, Pete, CB, Wheaton, 2010 Iwuoma, Chidi, CB, California, 2007  Jackson, Andrew, RB, Iowa State, 1987 Jackson, Bob, RB, New Mexico State, 1964 Jackson, Chris, WR, Washington State, 2000 Jackson, Kenny, WR, Penn State, 1989 Jackson, Ray, RB, Cincinnati, 2003 Jackson, Sean, RB, Florida State, 1994 Jackson, Steve, CB, Purdue, 1991-99 Jacobs, Ray, DT, Howard Payne, 1963
26 88/47 36 77 54/88 70 8 21 70 56 35 87 86 75 49 62	Harris, Tuff, DB, Montana, 2008 Hartsock, Ben, TE, Ohio State, 2006-07 Hartwig, Carter, DB, Southern California, 1979-84 Hartwig, Justin, G, Kansas, 2002-05 Harvey, Claude, LB, Prairie View, 1970-71 Harvey, Jim, G, Mississippi, 1972 Hasselbeck, Matt, QB, Boston College, 2011-12 Hatchett, Derrick, CB, Texas, 1983 Hatfield, Mark, T, Bishop's (Que.), 1995 Havig, Dennis, G, Colorado, 1976 Hawkins, Chris, CB, Louisiana State, 2011 Hawkins, Lavelle, WR, California, 2008-12 Hawkins, Nat, WR, Nevada-Las Vegas, 1975 Haye, Jovan, DT, Vanderbilt, 2009-10 Hayes, Chad, TE, Maine, 2002 Hayes, Jim, DT, Jackson State, 1965-66	73 38 28 39 46 84 86 33 41 24 84 49	Hutchinson, Steve, G, Michigan, 2012  Lttersagen, Pete, CB, Wheaton, 2010 Lwuoma, Chidi, CB, California, 2007  Jackson, Andrew, RB, Iowa State, 1987 Jackson, Bob, RB, New Mexico State, 1964 Jackson, Chris, WR, Washington State, 2000 Jackson, Kenny, WR, Penn State, 1989 Jackson, Ray, RB, Cincinnati, 2003 Jackson, Sean, RB, Florida State, 1994 Jackson, Steve, CB, Purdue, 1991-99 Jacobs, Ray, DT, Howard Payne, 1963 James, Arrike, TE, Delta State, 1987
26 88/47 36 77 54/88 70 8 21 70 56 35 87 86 75 49 62 71	Harris, Tuff, DB, Montana, 2008 Hartsock, Ben, TE, Ohio State, 2006-07 Hartwig, Carter, DB, Southern California, 1979-84 Hartwig, Justin, G, Kansas, 2002-05 Harvey, Claude, LB, Prairie View, 1970-71 Harvey, Jim, G, Mississippi, 1972 Hasselbeck, Matt, QB, Boston College, 2011-12 Hatchett, Derrick, CB, Texas, 1983 Hatfield, Mark, T, Bishop's (Que.), 1995 Havig, Dennis, G, Colorado, 1976 Hawkins, Chris, CB, Louisiana State, 2011 Hawkins, Lavelle, WR, California, 2008-12 Hawkins, Nat, WR, Nevada-Las Vegas, 1975 Haye, Jovan, DT, Vanderbilt, 2009-10 Hayes, Chad, TE, Maine, 2002 Hayes, Jim, DT, Jackson State, 1965-66 Hayes, Melvin, T, Mississippi State, 1996-97	73 38 28 39 46 84 86 33 41 24 84	Hutchinson, Steve, G, Michigan, 2012  L Ittersagen, Pete, CB, Wheaton, 2010 Iwuoma, Chidi, CB, California, 2007  Jackson, Andrew, RB, Iowa State, 1987 Jackson, Bob, RB, New Mexico State, 1964 Jackson, Chris, WR, Washington State, 2000 Jackson, Kenny, WR, Penn State, 1989 Jackson, Ray, RB, Cincinnati, 2003 Jackson, Sean, RB, Florida State, 1994 Jackson, Steve, CB, Purdue, 1991-99 Jacobs, Ray, DT, Howard Payne, 1963
26 88/47 36 77 54/88 70 8 21 70 56 35 87 86 75 49 62 71 95	Harris, Tuff, DB, Montana, 2008 Hartsock, Ben, TE, Ohio State, 2006-07 Hartwig, Carter, DB, Southern California, 1979-84 Hartwig, Justin, G, Kansas, 2002-05 Harvey, Claude, LB, Prairie View, 1970-71 Harvey, Jim, G, Mississippi, 1972 Hasselbeck, Matt, QB, Boston College, 2011-12 Hatchett, Derrick, CB, Texas, 1983 Hatfield, Mark, T, Bishop's (Que.), 1995 Havig, Dennis, G, Colorado, 1976 Hawkins, Chris, CB, Louisiana State, 2011 Hawkins, Lavelle, WR, California, 2008-12 Hawkins, Nat, WR, Nevada-Las Vegas, 1975 Haye, Jovan, DT, Vanderbilt, 2009-10 Hayes, Chad, TE, Maine, 2002 Hayes, Jim, DT, Jackson State, 1965-66 Hayes, Melvin, T, Mississippi State, 1996-97 Hayes, William, DE, Winston-Salem State, 2008-11	73 38 28 39 46 84 86 33 41 24 84 49 6	Hutchinson, Steve, G, Michigan, 2012  L Ittersagen, Pete, CB, Wheaton, 2010 Iwuoma, Chidi, CB, California, 2007  Jackson, Andrew, RB, Iowa State, 1987 Jackson, Bob, RB, New Mexico State, 1964 Jackson, Chris, WR, Washington State, 2000 Jackson, Kenny, WR, Penn State, 1989 Jackson, Ray, RB, Cincinnati, 2003 Jackson, Sean, RB, Florida State, 1994 Jackson, Steve, CB, Purdue, 1991-99 Jacobs, Ray, DT, Howard Payne, 1963 James, Arrike, TE, Delta State, 1987 James, John, P, Florida, 1982-84
26 88/47 36 77 54/88 70 8 21 70 56 35 87 86 75 49 62 71	Harris, Tuff, DB, Montana, 2008 Hartsock, Ben, TE, Ohio State, 2006-07 Hartwig, Carter, DB, Southern California, 1979-84 Hartwig, Justin, G, Kansas, 2002-05 Harvey, Claude, LB, Prairie View, 1970-71 Harvey, Jim, G, Mississippi, 1972 Hasselbeck, Matt, QB, Boston College, 2011-12 Hatchett, Derrick, CB, Texas, 1983 Hatfield, Mark, T, Bishop's (Que.), 1995 Havig, Dennis, G, Colorado, 1976 Hawkins, Chris, CB, Louisiana State, 2011 Hawkins, Lavelle, WR, California, 2008-12 Hawkins, Nat, WR, Nevada-Las Vegas, 1975 Haye, Jovan, DT, Vanderbilt, 2009-10 Hayes, Chad, TE, Maine, 2002 Hayes, Jim, DT, Jackson State, 1965-66 Hayes, Melvin, T, Mississippi State, 1996-97 Hayes, William, DE, Winston-Salem State, 2008-11 Hayman, Conway, G, Delaware, 1975-80	73 38 28 39 46 84 86 33 41 24 84 49 6 70	Hutchinson, Steve, G, Michigan, 2012  Lttersagen, Pete, CB, Wheaton, 2010 Lwuoma, Chidi, CB, California, 2007  Jackson, Andrew, RB, Iowa State, 1987 Jackson, Bob, RB, New Mexico State, 1964 Jackson, Chris, WR, Washington State, 2000 Jackson, Kenny, WR, Penn State, 1989 Jackson, Ray, RB, Cincinnati, 2003 Jackson, Sean, RB, Florida State, 1994 Jackson, Steve, CB, Purdue, 1991-99 Jacobs, Ray, DT, Howard Payne, 1963 James, Arrike, TE, Delta State, 1987 James, John, P, Florida, 1982-84 Jamison, AI, T, Colgate, 1960-62
26 88/47 36 77 54/88 70 8 21 70 56 35 87 86 75 49 62 71 95 70	Harris, Tuff, DB, Montana, 2008 Hartsock, Ben, TE, Ohio State, 2006-07 Hartwig, Carter, DB, Southern California, 1979-84 Hartwig, Justin, G, Kansas, 2002-05 Harvey, Claude, LB, Prairie View, 1970-71 Harvey, Jim, G, Mississippi, 1972 Hasselbeck, Matt, QB, Boston College, 2011-12 Hatchett, Derrick, CB, Texas, 1983 Hatfield, Mark, T, Bishop's (Que.), 1995 Havig, Dennis, G, Colorado, 1976 Hawkins, Chris, CB, Louisiana State, 2011 Hawkins, Lavelle, WR, California, 2008-12 Hawkins, Nat, WR, Nevada-Las Vegas, 1975 Haye, Jovan, DT, Vanderbilt, 2009-10 Hayes, Chad, TE, Maine, 2002 Hayes, Jim, DT, Jackson State, 1965-66 Hayes, Melvin, T, Mississippi State, 1996-97 Hayes, William, DE, Winston-Salem State, 2008-11 Hayman, Conway, G, Delaware, 1975-80	73 38 28 39 46 84 86 33 41 24 84 49 6 70 23	Littersagen, Pete, CB, Wheaton, 2010 Iwuoma, Chidi, CB, California, 2007  Jackson, Andrew, RB, Iowa State, 1987 Jackson, Bob, RB, New Mexico State, 1964 Jackson, Chris, WR, Washington State, 2000 Jackson, Kenny, WR, Penn State, 1989 Jackson, Ray, RB, Cincinnati, 2003 Jackson, Sean, RB, Florida State, 1994 Jackson, Steve, CB, Purdue, 1991-99 Jacobs, Ray, DT, Howard Payne, 1963 James, Arrike, TE, Delta State, 1987 James, John, P, Florida, 1982-84 Jamison, AI, T, Colgate, 1960-62 Jancik, Bobby, S, Lamar Tech, 1962-67
26 88/47 36 77 54/88 70 8 21 70 56 35 87 86 75 49 62 71 95 70 13	Harris, Tuff, DB, Montana, 2008 Hartsock, Ben, TE, Ohio State, 2006-07 Hartwig, Carter, DB, Southern California, 1979-84 Hartwig, Justin, G, Kansas, 2002-05 Harvey, Claude, LB, Prairie View, 1970-71 Harvey, Jim, G, Mississippi, 1972 Hasselbeck, Matt, QB, Boston College, 2011-12 Hatchett, Derrick, CB, Texas, 1983 Hatfield, Mark, T, Bishop's (Que.), 1995 Havig, Dennis, G, Colorado, 1976 Hawkins, Chris, CB, Louisiana State, 2011 Hawkins, Lavelle, WR, California, 2008-12 Hawkins, Nat, WR, Nevada-Las Vegas, 1975 Haye, Jovan, DT, Vanderbilt, 2009-10 Hayes, Chad, TE, Maine, 2002 Hayes, Jim, DT, Jackson State, 1965-66 Hayes, Melvin, T, Mississippi State, 1996-97 Hayes, William, DE, Winston-Salem State, 2008-11 Hayman, Conway, G, Delaware, 1975-80 Haymond, Alvin, S, Southern, 1973	73 38 28 39 46 84 86 33 41 24 84 49 6 70 23 47	Littersagen, Pete, CB, Wheaton, 2010 Iwuoma, Chidi, CB, California, 2007  Jackson, Andrew, RB, Iowa State, 1987 Jackson, Bob, RB, New Mexico State, 1964 Jackson, Chris, WR, Washington State, 2000 Jackson, Kenny, WR, Penn State, 1989 Jackson, Ray, RB, Cincinnati, 2003 Jackson, Sean, RB, Florida State, 1994 Jackson, Steve, CB, Purdue, 1991-99 Jacobs, Ray, DT, Howard Payne, 1963 James, Arrike, TE, Delta State, 1987 James, John, P, Florida, 1982-84 Jamison, AI, T, Colgate, 1960-62 Jancik, Bobby, S, Lamar Tech, 1962-67 Jaquess, Pete, CB, New Mexico, 1964-65
26 88/47 36 77 54/88 70 8 21 70 56 35 87 86 75 49 62 71 95 70 13 92/91	Harris, Tuff, DB, Montana, 2008 Hartsock, Ben, TE, Ohio State, 2006-07 Hartwig, Carter, DB, Southern California, 1979-84 Hartwig, Justin, G, Kansas, 2002-05 Harvey, Claude, LB, Prairie View, 1970-71 Harvey, Jim, G, Mississippi, 1972 Hasselbeck, Matt, QB, Boston College, 2011-12 Hatchett, Derrick, CB, Texas, 1983 Hatfield, Mark, T, Bishop's (Que.), 1995 Havig, Dennis, G, Colorado, 1976 Hawkins, Chris, CB, Louisiana State, 2011 Hawkins, Lavelle, WR, California, 2008-12 Hawkins, Nat, WR, Nevada-Las Vegas, 1975 Haye, Jovan, DT, Vanderbilt, 2009-10 Hayes, Chad, TE, Maine, 2002 Hayes, Jim, DT, Jackson State, 1965-66 Hayes, Melvin, T, Mississippi State, 1996-97 Hayes, William, DE, Winston-Salem State, 2008-11 Hayman, Conway, G, Delaware, 1975-80 Haynond, Alvin, S, Southern, 1973 Haynesworth, Albert, DT, Tennessee, 2002-08	73 38 28 39 46 84 86 33 41 24 84 49 6 70 23	Littersagen, Pete, CB, Wheaton, 2010 Iwuoma, Chidi, CB, California, 2007  Jackson, Andrew, RB, Iowa State, 1987 Jackson, Bob, RB, New Mexico State, 1964 Jackson, Chris, WR, Washington State, 2000 Jackson, Kenny, WR, Penn State, 1989 Jackson, Ray, RB, Cincinnati, 2003 Jackson, Sean, RB, Florida State, 1994 Jackson, Steve, CB, Purdue, 1991-99 Jacobs, Ray, DT, Howard Payne, 1963 James, Arrike, TE, Delta State, 1987 James, John, P, Florida, 1982-84 Jamison, AI, T, Colgate, 1960-62 Jancik, Bobby, S, Lamar Tech, 1962-67 Jaquess, Pete, CB, New Mexico, 1964-65 Jefferson, Charles, DB, McNeese State, 1979-80
26 88/47 36 77 54/88 70 8 21 70 56 35 87 86 75 49 62 71 95 70 13 92/91 38	Harris, Tuff, DB, Montana, 2008 Hartsock, Ben, TE, Ohio State, 2006-07 Hartwig, Carter, DB, Southern California, 1979-84 Hartwig, Justin, G, Kansas, 2002-05 Harvey, Claude, LB, Prairie View, 1970-71 Harvey, Jim, G, Mississippi, 1972 Hasselbeck, Matt, QB, Boston College, 2011-12 Hatchett, Derrick, CB, Texas, 1983 Hatfield, Mark, T, Bishop's (Que.), 1995 Havig, Dennis, G, Colorado, 1976 Hawkins, Chris, CB, Louisiana State, 2011 Hawkins, Lavelle, WR, California, 2008-12 Hawkins, Nat, WR, Nevada-Las Vegas, 1975 Haye, Jovan, DT, Vanderbilt, 2009-10 Hayes, Chad, TE, Maine, 2002 Hayes, Jim, DT, Jackson State, 1965-66 Hayes, Melvin, T, Mississippi State, 1996-97 Hayes, William, DE, Winston-Salem State, 2008-11 Hayman, Conway, G, Delaware, 1975-80 Haymond, Alvin, S, Southern, 1973 Haynesworth, Albert, DT, Tennessee, 2002-08 Hebert, Jason, S, Rice, 2002	73 38 28 39 46 84 86 33 41 24 84 49 6 70 23 47 21	Littersagen, Pete, CB, Wheaton, 2010 Iwuoma, Chidi, CB, California, 2007  Jackson, Andrew, RB, Iowa State, 1987 Jackson, Bob, RB, New Mexico State, 1964 Jackson, Chris, WR, Washington State, 2000 Jackson, Kenny, WR, Penn State, 1989 Jackson, Ray, RB, Cincinnati, 2003 Jackson, Sean, RB, Florida State, 1994 Jackson, Steve, CB, Purdue, 1991-99 Jacobs, Ray, DT, Howard Payne, 1963 James, Arrike, TE, Delta State, 1987 James, John, P, Florida, 1982-84 Jamison, AI, T, Colgate, 1960-62 Jancik, Bobby, S, Lamar Tech, 1962-67 Jaquess, Pete, CB, New Mexico, 1964-65 Jefferson, Charles, DB, McNeese State, 1979-80
26 88/47 36 77 54/88 70 8 21 70 56 35 87 86 75 49 62 71 95 70 13 92/91 38 72	Harris, Tuff, DB, Montana, 2008 Hartsock, Ben, TE, Ohio State, 2006-07 Hartwig, Carter, DB, Southern California, 1979-84 Hartwig, Justin, G, Kansas, 2002-05 Harvey, Claude, LB, Prairie View, 1970-71 Harvey, Jim, G, Mississippi, 1972 Hasselbeck, Matt, QB, Boston College, 2011-12 Hatchett, Derrick, CB, Texas, 1983 Hatfield, Mark, T, Bishop's (Que.), 1995 Havig, Dennis, G, Colorado, 1976 Hawkins, Chris, CB, Louisiana State, 2011 Hawkins, Lavelle, WR, California, 2008-12 Hawkins, Nat, WR, Nevada-Las Vegas, 1975 Haye, Jovan, DT, Vanderbilt, 2009-10 Hayes, Chad, TE, Maine, 2002 Hayes, Jim, DT, Jackson State, 1965-66 Hayes, Melvin, T, Mississippi State, 1996-97 Hayes, William, DE, Winston-Salem State, 2008-11 Hayman, Conway, G, Delaware, 1975-80 Haymond, Alvin, S, Southern, 1973 Haynesworth, Albert, DT, Tennessee, 2002-08 Hebert, Jason, S, Rice, 2002 Helluin, Jerry, DT, Tulane, 1960	73 38 28 39 46 84 86 33 41 24 84 49 6 70 23 47 21 53	Ittersagen, Pete, CB, Wheaton, 2010 Iwuoma, Chidi, CB, California, 2007  Jackson, Andrew, RB, Iowa State, 1987 Jackson, Bob, RB, New Mexico State, 1964 Jackson, Chris, WR, Washington State, 2000 Jackson, Kenny, WR, Penn State, 1989 Jackson, Ray, RB, Cincinnati, 2003 Jackson, Sean, RB, Florida State, 1994 Jackson, Steve, CB, Purdue, 1991-99 Jacobs, Ray, DT, Howard Payne, 1963 James, Arrike, TE, Delta State, 1987 James, John, P, Florida, 1982-84 Jamison, AI, T, Colgate, 1960-62 Jancik, Bobby, S, Lamar Tech, 1962-67 Jaquess, Pete, CB, New Mexico, 1964-65 Jefferson, Charles, DB, McNeese State, 1979-80 Jefferson, Thad, LB, Hawaii*, 1987
26 88/47 36 77 54/88 70 8 21 70 56 35 87 86 75 49 62 71 95 70 13 92/91 38	Harris, Tuff, DB, Montana, 2008 Hartsock, Ben, TE, Ohio State, 2006-07 Hartwig, Carter, DB, Southern California, 1979-84 Hartwig, Justin, G, Kansas, 2002-05 Harvey, Claude, LB, Prairie View, 1970-71 Harvey, Jim, G, Mississippi, 1972 Hasselbeck, Matt, QB, Boston College, 2011-12 Hatchett, Derrick, CB, Texas, 1983 Hatfield, Mark, T, Bishop's (Que.), 1995 Havig, Dennis, G, Colorado, 1976 Hawkins, Chris, CB, Louisiana State, 2011 Hawkins, Lavelle, WR, California, 2008-12 Hawkins, Nat, WR, Nevada-Las Vegas, 1975 Haye, Jovan, DT, Vanderbilt, 2009-10 Hayes, Chad, TE, Maine, 2002 Hayes, Jim, DT, Jackson State, 1965-66 Hayes, Melvin, T, Mississippi State, 1996-97 Hayes, William, DE, Winston-Salem State, 2008-11 Hayman, Conway, G, Delaware, 1975-80 Haymond, Alvin, S, Southern, 1973 Haynesworth, Albert, DT, Tennessee, 2002-08 Hebert, Jason, S, Rice, 2002	73 38 28 39 46 84 86 33 41 24 84 49 6 70 23 47 21 53 84/80	Ittersagen, Pete, CB, Wheaton, 2010 Iwuoma, Chidi, CB, California, 2007  Jackson, Andrew, RB, Iowa State, 1987 Jackson, Bob, RB, New Mexico State, 1964 Jackson, Chris, WR, Washington State, 2000 Jackson, Kenny, WR, Penn State, 1989 Jackson, Ray, RB, Cincinnati, 2003 Jackson, Sean, RB, Florida State, 1994 Jackson, Steve, CB, Purdue, 1991-99 Jacobs, Ray, DT, Howard Payne, 1963 James, Arrike, TE, Delta State, 1987 James, John, P, Florida, 1982-84 Jamison, AI, T, Colgate, 1960-62 Jancik, Bobby, S, Lamar Tech, 1962-67 Jaquess, Pete, CB, New Mexico, 1964-65 Jefferson, Charles, DB, McNeese State, 1979-80 Jefferson, Thad, LB, Hawaii*, 1987 Jeffires, Haywood, WR, N.C. State, 1987-95
26 88/47 36 77 54/88 70 8 21 70 56 35 87 86 75 49 62 71 95 70 13 92/91 38 72 53	Harris, Tuff, DB, Montana, 2008 Hartsock, Ben, TE, Ohio State, 2006-07 Hartwig, Carter, DB, Southern California, 1979-84 Hartwig, Justin, G, Kansas, 2002-05 Harvey, Claude, LB, Prairie View, 1970-71 Harvey, Jim, G, Mississippi, 1972 Hasselbeck, Matt, QB, Boston College, 2011-12 Hatchett, Derrick, CB, Texas, 1983 Hatfield, Mark, T, Bishop's (Que.), 1995 Havig, Dennis, G, Colorado, 1976 Hawkins, Chris, CB, Louisiana State, 2011 Hawkins, Lavelle, WR, California, 2008-12 Hawkins, Nat, WR, Nevada-Las Vegas, 1975 Haye, Jovan, DT, Vanderbilt, 2009-10 Hayes, Chad, TE, Maine, 2002 Hayes, Jim, DT, Jackson State, 1965-66 Hayes, Melvin, T, Mississippi State, 1996-97 Hayes, William, DE, Winston-Salem State, 2008-11 Hayman, Conway, G, Delaware, 1975-80 Haymond, Alvin, S, Southern, 1973 Haynesworth, Albert, DT, Tennessee, 2002-08 Hebert, Jason, S, Rice, 2002 Helluin, Jerry, DT, Tulane, 1960 Henderson, Thomas, LB, Langston, 1980	73 38 28 39 46 84 86 33 41 24 84 49 6 70 23 47 21 53 84/80 60	Ittersagen, Pete, CB, Wheaton, 2010 Iwuoma, Chidi, CB, California, 2007  Jackson, Andrew, RB, Iowa State, 1987 Jackson, Bob, RB, New Mexico State, 1964 Jackson, Chris, WR, Washington State, 2000 Jackson, Kenny, WR, Penn State, 1989 Jackson, Ray, RB, Cincinnati, 2003 Jackson, Sean, RB, Florida State, 1994 Jackson, Steve, CB, Purdue, 1991-99 Jacobs, Ray, DT, Howard Payne, 1963 James, Arrike, TE, Delta State, 1987 James, John, P, Florida, 1982-84 Jamison, AI, T, Colgate, 1960-62 Jancik, Bobby, S, Lamar Tech, 1962-67 Jaquess, Pete, CB, New Mexico, 1964-65 Jefferson, Charles, DB, McNeese State, 1979-80 Jefferson, Thad, LB, Hawaii*, 1987 Jeffires, Haywood, WR, N.C. State, 1987-95 Jenkins, AI, G, Morris Brown, 1973
26 88/47 36 77 54/88 70 8 21 70 56 35 87 86 75 49 62 71 95 70 13 92/91 38 72 53 44	Harris, Tuff, DB, Montana, 2008 Hartsock, Ben, TE, Ohio State, 2006-07 Hartwig, Carter, DB, Southern California, 1979-84 Hartwig, Justin, G, Kansas, 2002-05 Harvey, Claude, LB, Prairie View, 1970-71 Harvey, Jim, G, Mississippi, 1972 Hasselbeck, Matt, QB, Boston College, 2011-12 Hatchett, Derrick, CB, Texas, 1983 Hatfield, Mark, T, Bishop's (Que.), 1995 Havig, Dennis, G, Colorado, 1976 Hawkins, Chris, CB, Louisiana State, 2011 Hawkins, Lavelle, WR, California, 2008-12 Hawkins, Nat, WR, Nevada-Las Vegas, 1975 Haye, Jovan, DT, Vanderbilt, 2009-10 Hayes, Chad, TE, Maine, 2002 Hayes, Jim, DT, Jackson State, 1965-66 Hayes, Melvin, T, Mississippi State, 1996-97 Hayes, William, DE, Winston-Salem State, 2008-11 Hayman, Conway, G, Delaware, 1975-80 Haymond, Alvin, S, Southern, 1973 Haynesworth, Albert, DT, Tennessee, 2002-08 Hebert, Jason, S, Rice, 2002 Helluin, Jerry, DT, Tulane, 1960 Henderson, Thomas, LB, Langston, 1980 Hendrickson, Steve, HB/F, California, 1995	73 38 28 39 46 84 86 33 41 24 84 49 6 70 23 47 21 53 84/80 60 25	Ittersagen, Pete, CB, Wheaton, 2010 Iwuoma, Chidi, CB, California, 2007  Jackson, Andrew, RB, Iowa State, 1987 Jackson, Bob, RB, New Mexico State, 1964 Jackson, Chris, WR, Washington State, 2000 Jackson, Kenny, WR, Penn State, 1989 Jackson, Ray, RB, Cincinnati, 2003 Jackson, Sean, RB, Florida State, 1994 Jackson, Steve, CB, Purdue, 1991-99 Jacobs, Ray, DT, Howard Payne, 1963 James, Arrike, TE, Delta State, 1987 James, John, P, Florida, 1982-84 Jamison, AI, T, Colgate, 1960-62 Jancik, Bobby, S, Lamar Tech, 1962-67 Jaquess, Pete, CB, New Mexico, 1964-65 Jefferson, Charles, DB, McNeese State, 1979-80 Jefferson, Thad, LB, Hawaii*, 1987 Jeffires, Haywood, WR, N.C. State, 1987-95
26 88/47 36 77 54/88 70 8 21 70 56 35 87 86 75 49 62 71 95 70 13 92/91 38 72 53 44 37/87	Harris, Tuff, DB, Montana, 2008 Hartsock, Ben, TE, Ohio State, 2006-07 Hartwig, Carter, DB, Southern California, 1979-84 Hartwig, Justin, G, Kansas, 2002-05 Harvey, Claude, LB, Prairie View, 1970-71 Harvey, Jim, G, Mississippi, 1972 Hasselbeck, Matt, QB, Boston College, 2011-12 Hatchett, Derrick, CB, Texas, 1983 Hatfield, Mark, T, Bishop's (Que.), 1995 Havig, Dennis, G, Colorado, 1976 Hawkins, Chris, CB, Louisiana State, 2011 Hawkins, Lavelle, WR, California, 2008-12 Hawkins, Nat, WR, Nevada-Las Vegas, 1975 Haye, Jovan, DT, Vanderbilt, 2009-10 Hayes, Chad, TE, Maine, 2002 Hayes, Jim, DT, Jackson State, 1965-66 Hayes, Melvin, T, Mississippi State, 1996-97 Hayes, William, DE, Winston-Salem State, 2008-11 Hayman, Conway, G, Delaware, 1975-80 Haymond, Alvin, S, Southern, 1973 Haynesworth, Albert, DT, Tennessee, 2002-08 Hebert, Jason, S, Rice, 2002 Helluin, Jerry, DT, Tulane, 1960 Henderson, Thomas, LB, Langston, 1980 Hendrickson, Steve, HB/F, California, 1995 Hennigan, Charles, WR, N.W. Louisiana, 1960-66	73 38 28 39 46 84 86 33 41 24 84 49 6 70 23 47 21 53 84/80 60	Ittersagen, Pete, CB, Wheaton, 2010 Iwuoma, Chidi, CB, California, 2007  Jackson, Andrew, RB, Iowa State, 1987 Jackson, Bob, RB, New Mexico State, 1964 Jackson, Chris, WR, Washington State, 2000 Jackson, Kenny, WR, Penn State, 1989 Jackson, Ray, RB, Cincinnati, 2003 Jackson, Sean, RB, Florida State, 1994 Jackson, Steve, CB, Purdue, 1991-99 Jacobs, Ray, DT, Howard Payne, 1963 James, Arrike, TE, Delta State, 1987 James, John, P, Florida, 1982-84 Jamison, AI, T, Colgate, 1960-62 Jancik, Bobby, S, Lamar Tech, 1962-67 Jaquess, Pete, CB, New Mexico, 1964-65 Jefferson, Charles, DB, McNeese State, 1979-80 Jefferson, Thad, LB, Hawaii*, 1987 Jeffires, Haywood, WR, N.C. State, 1987-95 Jenkins, AI, G, Morris Brown, 1973
26 88/47 36 77 54/88 70 8 21 70 56 35 87 86 75 49 62 71 95 70 13 92/91 38 72 53 44 37/87 42	Harris, Tuff, DB, Montana, 2008 Hartsock, Ben, TE, Ohio State, 2006-07 Hartwig, Carter, DB, Southern California, 1979-84 Hartwig, Justin, G, Kansas, 2002-05 Harvey, Claude, LB, Prairie View, 1970-71 Harvey, Jim, G, Mississippi, 1972 Hasselbeck, Matt, QB, Boston College, 2011-12 Hatchett, Derrick, CB, Texas, 1983 Hatfield, Mark, T, Bishop's (Que.), 1995 Havig, Dennis, G, Colorado, 1976 Hawkins, Chris, CB, Louisiana State, 2011 Hawkins, Lavelle, WR, California, 2008-12 Hawkins, Nat, WR, Nevada-Las Vegas, 1975 Haye, Jovan, DT, Vanderbilt, 2009-10 Hayes, Chad, TE, Maine, 2002 Hayes, Jim, DT, Jackson State, 1965-66 Hayes, Melvin, T, Mississippi State, 1996-97 Hayes, William, DE, Winston-Salem State, 2008-11 Hayman, Conway, G, Delaware, 1975-80 Haymond, Alvin, S, Southern, 1973 Haynesworth, Albert, DT, Tennessee, 2002-08 Hebert, Jason, S, Rice, 2002 Helluin, Jerry, DT, Tulane, 1960 Henderson, Thomas, LB, Langston, 1980 Hendrickson, Steve, HB/F, California, 1995 Hennigan, Charles, WR, N.W. Louisiana, 1960-66 Henry, Chris, RB, Arizona, 2007-09	73 38 28 39 46 84 86 33 41 24 84 49 6 70 23 47 21 53 84/80 60 25 21	Ittersagen, Pete, CB, Wheaton, 2010 Iwuoma, Chidi, CB, California, 2007  Jackson, Andrew, RB, Iowa State, 1987 Jackson, Bob, RB, New Mexico State, 1964 Jackson, Chris, WR, Washington State, 2000 Jackson, Kenny, WR, Penn State, 1989 Jackson, Ray, RB, Cincinnati, 2003 Jackson, Sean, RB, Florida State, 1994 Jackson, Steve, CB, Purdue, 1991-99 Jacobs, Ray, DT, Howard Payne, 1963 James, Arrike, TE, Delta State, 1987 James, John, P, Florida, 1982-84 Jamison, AI, T, Colgate, 1960-62 Jancik, Bobby, S, Lamar Tech, 1962-67 Jaquess, Pete, CB, New Mexico, 1964-65 Jefferson, Charles, DB, McNeese State, 1979-80 Jefferson, Thad, LB, Hawaii*, 1987 Jeffires, Haywood, WR, N.C. State, 1987-95 Jenkins, AI, G, Morris Brown, 1973 Jenkins, DeRon, CB, Tennessee, 2001 Johns, Pete, S, Tulane, 1967-69
26 88/47 36 77 54/88 70 8 21 70 56 35 87 86 75 49 62 71 95 70 13 92/91 38 72 53 44 37/87	Harris, Tuff, DB, Montana, 2008 Hartsock, Ben, TE, Ohio State, 2006-07 Hartwig, Carter, DB, Southern California, 1979-84 Hartwig, Justin, G, Kansas, 2002-05 Harvey, Claude, LB, Prairie View, 1970-71 Harvey, Jim, G, Mississippi, 1972 Hasselbeck, Matt, QB, Boston College, 2011-12 Hatchett, Derrick, CB, Texas, 1983 Hatfield, Mark, T, Bishop's (Que.), 1995 Havig, Dennis, G, Colorado, 1976 Hawkins, Chris, CB, Louisiana State, 2011 Hawkins, Lavelle, WR, California, 2008-12 Hawkins, Nat, WR, Nevada-Las Vegas, 1975 Haye, Jovan, DT, Vanderbilt, 2009-10 Hayes, Chad, TE, Maine, 2002 Hayes, Jim, DT, Jackson State, 1965-66 Hayes, Melvin, T, Mississippi State, 1996-97 Hayes, William, DE, Winston-Salem State, 2008-11 Hayman, Conway, G, Delaware, 1975-80 Haymond, Alvin, S, Southern, 1973 Haynesworth, Albert, DT, Tennessee, 2002-08 Hebert, Jason, S, Rice, 2002 Helluin, Jerry, DT, Tulane, 1960 Henderson, Thomas, LB, Langston, 1980 Hendrickson, Steve, HB/F, California, 1995 Hennigan, Charles, WR, N.W. Louisiana, 1960-66	73 38 28 39 46 84 86 33 41 24 84 49 6 70 23 47 21 53 84/80 60 25 21 15	Ittersagen, Pete, CB, Wheaton, 2010 Iwuoma, Chidi, CB, California, 2007  Jackson, Andrew, RB, Iowa State, 1987 Jackson, Bob, RB, New Mexico State, 1964 Jackson, Chris, WR, Washington State, 2000 Jackson, Kenny, WR, Penn State, 1989 Jackson, Ray, RB, Cincinnati, 2003 Jackson, Sean, RB, Florida State, 1994 Jackson, Steve, CB, Purdue, 1991-99 Jacobs, Ray, DT, Howard Payne, 1963 James, Arrike, TE, Delta State, 1987 James, John, P, Florida, 1982-84 Jamison, AI, T, Colgate, 1960-62 Jancik, Bobby, S, Lamar Tech, 1962-67 Jaquess, Pete, CB, New Mexico, 1964-65 Jefferson, Charles, DB, McNeese State, 1979-80 Jefferson, Thad, LB, Hawaii*, 1987 Jeffires, Haywood, WR, N.C. State, 1987-95 Jenkins, AI, G, Morris Brown, 1973 Jenkins, DeRon, CB, Tennessee, 2001 Johns, Pete, S, Tulane, 1967-69 Johnson, AI, S, Cincinnati, 1972-78
26 88/47 36 77 54/88 70 8 21 70 56 35 87 86 75 49 62 71 95 70 13 92/91 38 72 53 44 37/87 42 20	Harris, Tuff, DB, Montana, 2008 Hartsock, Ben, TE, Ohio State, 2006-07 Hartwig, Carter, DB, Southern California, 1979-84 Hartwig, Justin, G, Kansas, 2002-05 Harvey, Claude, LB, Prairie View, 1970-71 Harvey, Jim, G, Mississippi, 1972 Hasselbeck, Matt, QB, Boston College, 2011-12 Hatchett, Derrick, CB, Texas, 1983 Hatfield, Mark, T, Bishop's (Que.), 1995 Havig, Dennis, G, Colorado, 1976 Hawkins, Chris, CB, Louisiana State, 2011 Hawkins, Lavelle, WR, California, 2008-12 Hawkins, Nat, WR, Nevada-Las Vegas, 1975 Haye, Jovan, DT, Vanderbilt, 2009-10 Hayes, Chad, TE, Maine, 2002 Hayes, Jim, DT, Jackson State, 1965-66 Hayes, Melvin, T, Mississippi State, 1996-97 Hayes, William, DE, Winston-Salem State, 2008-11 Hayman, Conway, G, Delaware, 1975-80 Haymond, Alvin, S, Southern, 1973 Haynesworth, Albert, DT, Tennessee, 2002-08 Hebert, Jason, S, Rice, 2002 Helluin, Jerry, DT, Tulane, 1960 Henderson, Thomas, LB, Langston, 1980 Hendrickson, Steve, HB/F, California, 1995 Hennigan, Charles, WR, N.W. Louisiana, 1960-66 Henry, Chris, RB, Arizona, 2007-09 Henry, Travis, RB, Tennessee, 2005-06	73 38 28 39 46 84 86 33 41 24 84 49 6 70 23 47 21 53 84/80 60 25 21 15 99/90	Ittersagen, Pete, CB, Wheaton, 2010 Iwuoma, Chidi, CB, California, 2007  Jackson, Andrew, RB, Iowa State, 1987 Jackson, Bob, RB, New Mexico State, 1964 Jackson, Chris, WR, Washington State, 2000 Jackson, Kenny, WR, Penn State, 1989 Jackson, Ray, RB, Cincinnati, 2003 Jackson, Sean, RB, Florida State, 1994 Jackson, Steve, CB, Purdue, 1991-99 Jacobs, Ray, DT, Howard Payne, 1963 James, Arrike, TE, Delta State, 1987 James, John, P, Florida, 1982-84 Jamison, AI, T, Colgate, 1960-62 Jancik, Bobby, S, Lamar Tech, 1962-67 Jaquess, Pete, CB, New Mexico, 1964-65 Jefferson, Charles, DB, McNeese State, 1979-80 Jefferson, Thad, LB, Hawaii*, 1987 Jeffires, Haywood, WR, N.C. State, 1987-95 Jenkins, AI, G, Morris Brown, 1973 Jenkins, DeRon, CB, Tennessee, 2001 Johns, Pete, S, Tulane, 1967-69 Johnson, AI, S, Cincinnati, 1972-78 Johnson, Antonio, DT, Mississippi State, 2007, 2013
26 88/47 36 77 54/88 70 8 21 70 56 35 87 86 75 49 62 71 95 70 13 92/91 38 72 53 44 37/87 42 20 15	Harris, Tuff, DB, Montana, 2008 Hartsock, Ben, TE, Ohio State, 2006-07 Hartwig, Carter, DB, Southern California, 1979-84 Hartwig, Justin, G, Kansas, 2002-05 Harvey, Claude, LB, Prairie View, 1970-71 Harvey, Jim, G, Mississippi, 1972 Hasselbeck, Matt, QB, Boston College, 2011-12 Hatchett, Derrick, CB, Texas, 1983 Hatfield, Mark, T, Bishop's (Que.), 1995 Havig, Dennis, G, Colorado, 1976 Hawkins, Chris, CB, Louisiana State, 2011 Hawkins, Lavelle, WR, California, 2008-12 Hawkins, Nat, WR, Nevada-Las Vegas, 1975 Haye, Jovan, DT, Vanderbilt, 2009-10 Hayes, Chad, TE, Maine, 2002 Hayes, Jim, DT, Jackson State, 1965-66 Hayes, Melvin, T, Mississippi State, 1996-97 Hayes, William, DE, Winston-Salem State, 2008-11 Hayman, Conway, G, Delaware, 1975-80 Haymond, Alvin, S, Southern, 1973 Haynesworth, Albert, DT, Tennessee, 2002-08 Hebert, Jason, S, Rice, 2002 Helluin, Jerry, DT, Tulane, 1960 Henderson, Thomas, LB, Langston, 1980 Hendrickson, Steve, HB/F, California, 1995 Hennigan, Charles, WR, N.W. Louisiana, 1960-66 Henry, Chris, RB, Arizona, 2007-09 Henry, Travis, RB, Tennessee, 2005-06 Hentrich, Craig, P/K, Notre Dame, 1998-2009	73 38 28 39 46 84 86 33 41 24 84 49 6 70 23 47 21 53 84/80 60 25 21 15	Ittersagen, Pete, CB, Wheaton, 2010 Iwuoma, Chidi, CB, California, 2007  Jackson, Andrew, RB, Iowa State, 1987 Jackson, Bob, RB, New Mexico State, 1964 Jackson, Chris, WR, Washington State, 2000 Jackson, Kenny, WR, Penn State, 1989 Jackson, Ray, RB, Cincinnati, 2003 Jackson, Sean, RB, Florida State, 1994 Jackson, Steve, CB, Purdue, 1991-99 Jacobs, Ray, DT, Howard Payne, 1963 James, Arrike, TE, Delta State, 1987 James, John, P, Florida, 1982-84 Jamison, AI, T, Colgate, 1960-62 Jancik, Bobby, S, Lamar Tech, 1962-67 Jaquess, Pete, CB, New Mexico, 1964-65 Jefferson, Charles, DB, McNeese State, 1979-80 Jefferson, Thad, LB, Hawaii*, 1987 Jeffires, Haywood, WR, N.C. State, 1987-95 Jenkins, AI, G, Morris Brown, 1973 Jenkins, DeRon, CB, Tennessee, 2001 Johns, Pete, S, Tulane, 1967-69 Johnson, AI, S, Cincinnati, 1972-78
26 88/47 36 77 54/88 70 8 21 70 56 35 87 86 75 49 62 71 95 70 13 92/91 38 72 53 44 37/87 42 20 15 73	Harris, Tuff, DB, Montana, 2008 Hartsock, Ben, TE, Ohio State, 2006-07 Hartwig, Carter, DB, Southern California, 1979-84 Hartwig, Justin, G, Kansas, 2002-05 Harvey, Claude, LB, Prairie View, 1970-71 Harvey, Jim, G, Mississippi, 1972 Hasselbeck, Matt, QB, Boston College, 2011-12 Hatchett, Derrick, CB, Texas, 1983 Hatfield, Mark, T, Bishop's (Que.), 1995 Havig, Dennis, G, Colorado, 1976 Hawkins, Chris, CB, Louisiana State, 2011 Hawkins, Lavelle, WR, California, 2008-12 Hawkins, Nat, WR, Nevada-Las Vegas, 1975 Haye, Jovan, DT, Vanderbilt, 2009-10 Hayes, Chad, TE, Maine, 2002 Hayes, Jim, DT, Jackson State, 1965-66 Hayes, Melvin, T, Mississippi State, 1996-97 Hayes, William, DE, Winston-Salem State, 2008-11 Hayman, Conway, G, Delaware, 1975-80 Haymond, Alvin, S, Southern, 1973 Haynesworth, Albert, DT, Tennessee, 2002-08 Hebert, Jason, S, Rice, 2002 Helluin, Jerry, DT, Tulane, 1960 Henderson, Thomas, LB, Langston, 1980 Hendrickson, Steve, HB/F, California, 1995 Hennigan, Charles, WR, N.W. Louisiana, 1960-66 Henry, Chris, RB, Arizona, 2007-09 Henry, Travis, RB, Tennessee, 2005-06 Hentrich, Craig, P/K, Notre Dame, 1998-2009 Herchman, Bill, DT, Texas Tech, 1962	73 38 28 39 46 84 86 33 41 24 84 49 6 70 23 47 21 53 84/80 60 25 21 15 99/90	Ittersagen, Pete, CB, Wheaton, 2010 Iwuoma, Chidi, CB, California, 2007  Jackson, Andrew, RB, Iowa State, 1987 Jackson, Bob, RB, New Mexico State, 1964 Jackson, Chris, WR, Washington State, 2000 Jackson, Kenny, WR, Penn State, 1989 Jackson, Ray, RB, Cincinnati, 2003 Jackson, Sean, RB, Florida State, 1994 Jackson, Steve, CB, Purdue, 1991-99 Jacobs, Ray, DT, Howard Payne, 1963 James, Arrike, TE, Delta State, 1987 James, John, P, Florida, 1982-84 Jamison, AI, T, Colgate, 1960-62 Jancik, Bobby, S, Lamar Tech, 1962-67 Jaquess, Pete, CB, New Mexico, 1964-65 Jefferson, Charles, DB, McNeese State, 1979-80 Jefferson, Thad, LB, Hawaii*, 1987 Jeffires, Haywood, WR, N.C. State, 1987-95 Jenkins, AI, G, Morris Brown, 1973 Jenkins, DeRon, CB, Tennessee, 2001 Johns, Pete, S, Tulane, 1967-69 Johnson, AI, S, Cincinnati, 1972-78 Johnson, Antonio, DT, Mississippi State, 2007, 2013
26 88/47 36 77 54/88 70 8 21 70 56 35 87 86 75 49 62 71 95 70 13 92/91 38 72 53 44 37/87 42 20 15 73 41	Harris, Tuff, DB, Montana, 2008 Hartsock, Ben, TE, Ohio State, 2006-07 Hartwig, Carter, DB, Southern California, 1979-84 Hartwig, Justin, G, Kansas, 2002-05 Harvey, Claude, LB, Prairie View, 1970-71 Harvey, Jim, G, Mississippi, 1972 Hasselbeck, Matt, QB, Boston College, 2011-12 Hatchett, Derrick, CB, Texas, 1983 Hatfield, Mark, T, Bishop's (Que.), 1995 Havig, Dennis, G, Colorado, 1976 Hawkins, Chris, CB, Louisiana State, 2011 Hawkins, Lavelle, WR, California, 2008-12 Hawkins, Nat, WR, Nevada-Las Vegas, 1975 Haye, Jovan, DT, Vanderbilt, 2009-10 Hayes, Chad, TE, Maine, 2002 Hayes, Jim, DT, Jackson State, 1965-66 Hayes, Melvin, T, Mississippi State, 1996-97 Hayes, William, DE, Winston-Salem State, 2008-11 Hayman, Conway, G, Delaware, 1975-80 Haymond, Alvin, S, Southern, 1973 Haynesworth, Albert, DT, Tennessee, 2002-08 Hebert, Jason, S, Rice, 2002 Helluin, Jerry, DT, Tulane, 1960 Henderson, Thomas, LB, Langston, 1980 Hendrickson, Steve, HB/F, California, 1995 Hennigan, Charles, WR, N.W. Louisiana, 1960-66 Henry, Chris, RB, Arizona, 2007-09 Henry, Travis, RB, Tennessee, 2005-06 Hentrich, Craig, P/K, Notre Dame, 1998-2009 Herchman, Bill, DT, Texas Tech, 1962 Herndon, Kelly, CB, Toledo, 2007	73 38 28 39 46 84 86 33 41 24 84 49 6 70 23 47 21 53 84/80 60 25 21 15 99/90 86 33	Ittersagen, Pete, CB, Wheaton, 2010 Iwuoma, Chidi, CB, California, 2007  Jackson, Andrew, RB, Iowa State, 1987 Jackson, Bob, RB, New Mexico State, 1964 Jackson, Chris, WR, Washington State, 2000 Jackson, Kenny, WR, Penn State, 1989 Jackson, Ray, RB, Cincinnati, 2003 Jackson, Sean, RB, Florida State, 1994 Jackson, Steve, CB, Purdue, 1991-99 Jacobs, Ray, DT, Howard Payne, 1963 James, Arrike, TE, Delta State, 1987 James, John, P, Florida, 1982-84 Jamison, AI, T, Colgate, 1960-62 Jancik, Bobby, S, Lamar Tech, 1962-67 Jaquess, Pete, CB, New Mexico, 1964-65 Jefferson, Charles, DB, McNeese State, 1979-80 Jefferson, Thad, LB, Hawaii*, 1987 Jeffires, Haywood, WR, N.C. State, 1987-95 Jenkins, AI, G, Morris Brown, 1973 Jenkins, DeRon, CB, Tennessee, 2001 Johns, Pete, S, Tulane, 1967-69 Johnson, Al, S, Cincinnati, 1972-78 Johnson, Antonio, DT, Mississippi State, 2007, 2013 Johnson, Benny, CB, J.C. Smith, 1970-73
26 88/47 36 77 54/88 70 8 21 70 56 35 87 86 75 49 62 71 95 70 13 92/91 38 72 53 44 37/87 42 20 15 73	Harris, Tuff, DB, Montana, 2008 Hartsock, Ben, TE, Ohio State, 2006-07 Hartwig, Carter, DB, Southern California, 1979-84 Hartwig, Justin, G, Kansas, 2002-05 Harvey, Claude, LB, Prairie View, 1970-71 Harvey, Jim, G, Mississippi, 1972 Hasselbeck, Matt, QB, Boston College, 2011-12 Hatchett, Derrick, CB, Texas, 1983 Hatfield, Mark, T, Bishop's (Que.), 1995 Havig, Dennis, G, Colorado, 1976 Hawkins, Chris, CB, Louisiana State, 2011 Hawkins, Lavelle, WR, California, 2008-12 Hawkins, Nat, WR, Nevada-Las Vegas, 1975 Haye, Jovan, DT, Vanderbilt, 2009-10 Hayes, Chad, TE, Maine, 2002 Hayes, Jim, DT, Jackson State, 1965-66 Hayes, Melvin, T, Mississippi State, 1996-97 Hayes, William, DE, Winston-Salem State, 2008-11 Hayman, Conway, G, Delaware, 1975-80 Haymond, Alvin, S, Southern, 1973 Haynesworth, Albert, DT, Tennessee, 2002-08 Hebert, Jason, S, Rice, 2002 Helluin, Jerry, DT, Tulane, 1960 Henderson, Thomas, LB, Langston, 1980 Hendrickson, Steve, HB/F, California, 1995 Hennigan, Charles, WR, N.W. Louisiana, 1960-66 Henry, Chris, RB, Arizona, 2007-09 Henry, Travis, RB, Tennessee, 2005-06 Hentrich, Craig, P/K, Notre Dame, 1998-2009 Herchman, Bill, DT, Texas Tech, 1962	73 38 28 39 46 84 86 33 41 24 84 49 6 70 23 47 21 53 84/80 60 25 21 15 99/90 86 33 84	Ittersagen, Pete, CB, Wheaton, 2010 Iwuoma, Chidi, CB, California, 2007  Jackson, Andrew, RB, Iowa State, 1987 Jackson, Bob, RB, New Mexico State, 1964 Jackson, Chris, WR, Washington State, 2000 Jackson, Kenny, WR, Penn State, 1989 Jackson, Ray, RB, Cincinnati, 2003 Jackson, Sean, RB, Florida State, 1994 Jackson, Steve, CB, Purdue, 1991-99 Jacobs, Ray, DT, Howard Payne, 1963 James, Arrike, TE, Delta State, 1987 James, John, P, Florida, 1982-84 Jamison, AI, T, Colgate, 1960-62 Jancik, Bobby, S, Lamar Tech, 1962-67 Jaquess, Pete, CB, New Mexico, 1964-65 Jefferson, Charles, DB, McNeese State, 1979-80 Jefferson, Thad, LB, Hawaii*, 1987 Jeffires, Haywood, WR, N.C. State, 1987-95 Jenkins, AI, G, Morris Brown, 1973 Jenkins, DeRon, CB, Tennessee, 2001 Johns, Pete, S, Tulane, 1967-69 Johnson, AI, S, Cincinnati, 1972-78 Johnson, Antonio, DT, Mississippi State, 2007, 2013 Johnson, Benny, CB, J.C. Smith, 1970-73 Johnson, Billy, WR/KR, Widener, 1974-80
26 88/47 36 77 54/88 70 8 21 70 56 35 87 86 75 49 62 71 95 70 13 92/91 38 72 53 44 37/87 42 20 15 73 41 28	Harris, Tuff, DB, Montana, 2008 Hartsock, Ben, TE, Ohio State, 2006-07 Hartwig, Carter, DB, Southern California, 1979-84 Hartwig, Justin, G, Kansas, 2002-05 Harvey, Claude, LB, Prairie View, 1970-71 Harvey, Jim, G, Mississippi, 1972 Hasselbeck, Matt, QB, Boston College, 2011-12 Hatchett, Derrick, CB, Texas, 1983 Hatfield, Mark, T, Bishop's (Que.), 1995 Havig, Dennis, G, Colorado, 1976 Hawkins, Chris, CB, Louisiana State, 2011 Hawkins, Lavelle, WR, California, 2008-12 Hawkins, Nat, WR, Nevada-Las Vegas, 1975 Haye, Jovan, DT, Vanderbilt, 2009-10 Hayes, Chad, TE, Maine, 2002 Hayes, Jim, DT, Jackson State, 1965-66 Hayes, Melvin, T, Mississippi State, 1996-97 Hayes, William, DE, Winston-Salem State, 2008-11 Hayman, Conway, G, Delaware, 1975-80 Haymond, Alvin, S, Southern, 1973 Haynesworth, Albert, DT, Tennessee, 2002-08 Hebert, Jason, S, Rice, 2002 Helluin, Jerry, DT, Tulane, 1960 Henderson, Thomas, LB, Langston, 1980 Hendrickson, Steve, HB/F, California, 1995 Hennigan, Charles, WR, N.W. Louisiana, 1960-66 Henry, Chris, RB, Arizona, 2007-09 Henry, Travis, RB, Tennessee, 2005-06 Hentrich, Craig, P/K, Notre Dame, 1998-2009 Herchman, Bill, DT, Texas Tech, 1962 Herndon, Kelly, CB, Toledo, 2007 Hicks, Dwone, RB, Middle Tennessee State, 2003	73 38 28 39 46 84 86 33 41 24 84 49 6 70 23 47 21 53 84/80 60 25 21 15 99/90 86 33 84 57	Ittersagen, Pete, CB, Wheaton, 2010 Iwuoma, Chidi, CB, California, 2007  Jackson, Andrew, RB, Iowa State, 1987 Jackson, Bob, RB, New Mexico State, 1964 Jackson, Chris, WR, Washington State, 2000 Jackson, Kenny, WR, Penn State, 1989 Jackson, Ray, RB, Cincinnati, 2003 Jackson, Sean, RB, Florida State, 1994 Jackson, Steve, CB, Purdue, 1991-99 Jacobs, Ray, DT, Howard Payne, 1963 James, Arrike, TE, Delta State, 1987 James, John, P, Florida, 1982-84 Jamison, AI, T, Colgate, 1960-62 Jancik, Bobby, S, Lamar Tech, 1962-67 Jaquess, Pete, CB, New Mexico, 1964-65 Jefferson, Charles, DB, McNeese State,1979-80 Jefferson, Thad, LB, Hawaii*, 1987 Jeffires, Haywood, WR, N.C. State, 1987-95 Jenkins, AI, G, Morris Brown, 1973 Jenkins, DeRon, CB, Tennessee, 2001 Johns, Pete, S, Tulane, 1967-69 Johnson, AI, S, Cincinnati, 1972-78 Johnson, Antonio, DT, Mississippi State, 2007, 2013 Johnson, Benny, CB, J.C. Smith, 1970-73 Johnson, Billy, WR/KR, Widener, 1974-80 Johnson, Byron, LB, Baylor*, 1987
26 88/47 36 77 54/88 70 8 21 70 56 35 87 86 75 49 62 71 95 70 13 92/91 38 72 53 44 42 20 15 73 41 28 42	Harris, Tuff, DB, Montana, 2008 Hartsock, Ben, TE, Ohio State, 2006-07 Hartwig, Carter, DB, Southern California, 1979-84 Hartwig, Justin, G, Kansas, 2002-05 Harvey, Claude, LB, Prairie View, 1970-71 Harvey, Jim, G, Mississippi, 1972 Hasselbeck, Matt, QB, Boston College, 2011-12 Hatchett, Derrick, CB, Texas, 1983 Hatfield, Mark, T, Bishop's (Que.), 1995 Havig, Dennis, G, Colorado, 1976 Hawkins, Chris, CB, Louisiana State, 2011 Hawkins, Lavelle, WR, California, 2008-12 Hawkins, Nat, WR, Nevada-Las Vegas, 1975 Haye, Jovan, DT, Vanderbilt, 2009-10 Hayes, Chad, TE, Maine, 2002 Hayes, Jim, DT, Jackson State, 1965-66 Hayes, Melvin, T, Mississippi State, 1996-97 Hayes, William, DE, Winston-Salem State, 2008-11 Hayman, Conway, G, Delaware, 1975-80 Haynesworth, Albert, DT, Tennessee, 2002-08 Hebert, Jason, S, Rice, 2002 Helluin, Jerry, DT, Tulane, 1960 Henderson, Thomas, LB, Langston, 1980 Hendrickson, Steve, HB/F, California, 1995 Hennigan, Charles, WR, N.W. Louisiana, 1960-66 Henry, Chris, RB, Arizona, 2007-09 Henry, Travis, RB, Tennessee, 2005-06 Hentrich, Craig, P/K, Notre Dame, 1998-2009 Herchman, Bill, DT, Texas Tech, 1962 Herndon, Kelly, CB, Toledo, 2007 Hicks, Dwone, RB, Middle Tennessee State, 2003 Hicks, Skip, RB, UCLA, 2001	73 38 28 39 46 84 86 33 41 24 84 49 6 70 23 47 21 53 84/80 60 25 21 15 99/90 86 33 84	Ittersagen, Pete, CB, Wheaton, 2010 Iwuoma, Chidi, CB, California, 2007  Jackson, Andrew, RB, Iowa State, 1987 Jackson, Bob, RB, New Mexico State, 1964 Jackson, Chris, WR, Washington State, 2000 Jackson, Kenny, WR, Penn State, 1989 Jackson, Ray, RB, Cincinnati, 2003 Jackson, Sean, RB, Florida State, 1994 Jackson, Steve, CB, Purdue, 1991-99 Jacobs, Ray, DT, Howard Payne, 1963 James, Arrike, TE, Delta State, 1987 James, John, P, Florida, 1982-84 Jamison, AI, T, Colgate, 1960-62 Jancik, Bobby, S, Lamar Tech, 1962-67 Jaquess, Pete, CB, New Mexico, 1964-65 Jefferson, Charles, DB, McNeese State,1979-80 Jefferson, Thad, LB, Hawaii*, 1987 Jeffires, Haywood, WR, N.C. State, 1987-95 Jenkins, AI, G, Morris Brown, 1973 Jenkins, DeRon, CB, Tennessee, 2001 Johns, Pete, S, Tulane, 1967-69 Johnson, AI, S, Cincinnati, 1972-78 Johnson, Antonio, DT, Mississippi State, 2007, 2013 Johnson, Alex, WR, Miami (Fla.), 1991 Johnson, Benny, CB, J.C. Smith, 1970-73 Johnson, Billy, WR/KR, Widener, 1974-80 Johnson, Byron, LB, Baylor*, 1987 Johnson, Charley, QB, New Mexico State, 1970-71
26 88/47 36 77 54/88 70 8 21 70 56 35 87 86 75 49 62 71 95 70 13 92/91 38 72 53 44 37/87 42 20 15 73 41 28	Harris, Tuff, DB, Montana, 2008 Hartsock, Ben, TE, Ohio State, 2006-07 Hartwig, Carter, DB, Southern California, 1979-84 Hartwig, Justin, G, Kansas, 2002-05 Harvey, Claude, LB, Prairie View, 1970-71 Harvey, Jim, G, Mississippi, 1972 Hasselbeck, Matt, QB, Boston College, 2011-12 Hatchett, Derrick, CB, Texas, 1983 Hatfield, Mark, T, Bishop's (Que.), 1995 Havig, Dennis, G, Colorado, 1976 Hawkins, Chris, CB, Louisiana State, 2011 Hawkins, Lavelle, WR, California, 2008-12 Hawkins, Nat, WR, Nevada-Las Vegas, 1975 Haye, Jovan, DT, Vanderbilt, 2009-10 Hayes, Chad, TE, Maine, 2002 Hayes, Jim, DT, Jackson State, 1965-66 Hayes, Melvin, T, Mississippi State, 1996-97 Hayes, William, DE, Winston-Salem State, 2008-11 Hayman, Conway, G, Delaware, 1975-80 Haymond, Alvin, S, Southern, 1973 Haynesworth, Albert, DT, Tennessee, 2002-08 Hebert, Jason, S, Rice, 2002 Helluin, Jerry, DT, Tulane, 1960 Henderson, Thomas, LB, Langston, 1980 Hendrickson, Steve, HB/F, California, 1995 Hennigan, Charles, WR, N.W. Louisiana, 1960-66 Henry, Chris, RB, Arizona, 2007-09 Henry, Travis, RB, Tennessee, 2005-06 Hentrich, Craig, P/K, Notre Dame, 1998-2009 Herchman, Bill, DT, Texas Tech, 1962 Herndon, Kelly, CB, Toledo, 2007 Hicks, Dwone, RB, Middle Tennessee State, 2003	73 38 28 39 46 84 86 33 41 24 84 49 6 70 23 47 21 53 84/80 60 25 21 15 99/90 86 33 84 57	Ittersagen, Pete, CB, Wheaton, 2010 Iwuoma, Chidi, CB, California, 2007  Jackson, Andrew, RB, Iowa State, 1987 Jackson, Bob, RB, New Mexico State, 1964 Jackson, Chris, WR, Washington State, 2000 Jackson, Kenny, WR, Penn State, 1989 Jackson, Ray, RB, Cincinnati, 2003 Jackson, Sean, RB, Florida State, 1994 Jackson, Steve, CB, Purdue, 1991-99 Jacobs, Ray, DT, Howard Payne, 1963 James, Arrike, TE, Delta State, 1987 James, John, P, Florida, 1982-84 Jamison, AI, T, Colgate, 1960-62 Jancik, Bobby, S, Lamar Tech, 1962-67 Jaquess, Pete, CB, New Mexico, 1964-65 Jefferson, Charles, DB, McNeese State,1979-80 Jefferson, Thad, LB, Hawaii*, 1987 Jeffires, Haywood, WR, N.C. State, 1987-95 Jenkins, AI, G, Morris Brown, 1973 Jenkins, DeRon, CB, Tennessee, 2001 Johns, Pete, S, Tulane, 1967-69 Johnson, AI, S, Cincinnati, 1972-78 Johnson, Antonio, DT, Mississippi State, 2007, 2013 Johnson, Benny, CB, J.C. Smith, 1970-73 Johnson, Billy, WR/KR, Widener, 1974-80 Johnson, Byron, LB, Baylor*, 1987

12	Johnson, Doug, QB, Florida, 2004	37	Kush, Rod, S, Nebraska-Omaha, 1985-86
90	Johnson, Ezra, DE, Morris Brown, 1990-91		
35	Johnson, John H., RB, Arizona State, 1966		L
22	Johnson, Kenny, S, Mississippi State, 1986-89	91	LaBoy, Travis, DE, Hawaii, 2004-07
11 97	Johnson, Lee, P, Brigham Young, 1985-87 Johnson, Mike, DE, Illinois, 1984-85	99	Ladd, Ernie, DT, Grambling, 1966
97 44/45	Johnson, Quinn, FB, Louisiana State, 2011-13	73/72	Lanphear, Dan, DE, Wisconsin, 1960, 1962
38	Johnson, Rich, RB, Illinois, 1969	34	Laraway, Jack, LB, Purdue, 1961
23	Johnson, Richard, CB, Wisconsin, 1985-92		Larkin, Eric, T, Miami (Fla.)*, 1987
32	Johnson, Robert, S, Utah, 2010-12	57	Lathon, Lamar, LB, Houston, 1990-94
13	Johnson, Stafon, RB, Southern California, 2010	66 83	Layman, Jason, T/G, Tennessee, 1996-99 Leach, Mike, TE, William & Mary, 2000-01
45	Johnson, Tracy, FB, Clemson, 1989	15	<b>Lee, Jacky, QB, Cincinnati, 1960-63, 1966-67</b>
57	Johnson, Walter, LB, Louisiana Tech, 1987-88	86	Ledbetter, Monte, WR, N.W. Louisiana, 1967
41	Johnston, Mark, CB, Northwestern, 1960-63	62	LeMoine, Jim, G, Utah State, 1968-69
40/18	Joiner, Charlie, WR, Grambling, 1969-72 Joiner, Tim, LB, Louisiana State, 1983-84	23	LeVias, Jerry, WR, Southern Methodist, 1969-70
57 40	Jolley, Lewis, RB, North Carolina, 1972-73	67	Levitre, Andy, G, Oregon State, 2013
81	Jones, Brandon, WR, Oklahoma, 2005-08	29	Lewis, Darryll, CB, Arizona, 1991-98
25	Jones, Gene, CB, Rice, 1961	37/55	Lewis, Jess, LB, Oregon State, 1970
61	Jones, Harris, G, J.C. Smith, 1973-74	55	Lewis, Richard, LB, Portland State, 1972
91	Jones, Jason, DT, Eastern Michigan, 2008-11	49 80	Lewis, Roderick, TE, Arizona, 1994-97 Little, John, DT, Oklahoma State, 1975-76
57	Jones, Lenoy, LB, Texas Christian, 1996-98	36	Little, Rafael, RB, Kentucky, 2008
84	Jones, Mark, WR, Tennessee, 2009	10	Locker, Jake, QB, Washington, 2011-13
96	Jones, Mike, DT/DE, N.C. State, 1999	58	Logan, James, LB, Memphis, 1995
32 27/19	Jones, Pacman, CB, West Virginia, 2005-06	60	Long, Kevin, C, Florida State, 1998-01
96	Jones, Quintin, S, Pittsburgh, 1989-90 Jones, Sean, DE, Northeastern, 1988-93	99	Long, Rien, DT, Washington State, 2003-06
11	Jones, Spike, P, Georgia, 1970	70	Loper, Daniel, OT, Texas Tech, 2005-08
82	Jones, Tony, WR, Texas, 1990-91, 1993		Lou, Ron, C, Arizona State, 1972-73, '76
30	Jones, Victor, RB, Louisiana State, 1990-91	36	Love, Jamar, CB, Arkansas, 2009
71	Jones, Willie, DE, Kansas State, 1967	12 37	Loveall, Calvin, CB, Idaho, 1988 Lowry, Calvin, S, Penn State, 2006-07
31	Joyner, Larry, S, Minnesota*, 1987	10	Luck, Oliver, QB, West Virginia, 1982-86
38	Joyner, Willie, RB, Maryland, 1984	32	Lumpkin, Ron, CB, Arizona State, 1975
		40	Lundy, Dennis, RB, Northwestern, 1995
	<u>K</u>	72	Lutui, Deuce, G, Southern California, 2012
26	Kaesviharn, Kevin, S, Augustana (S.D.), 2009	28	Lyday, Allen, S, Nebraska, 1984-87
31	Kafentzis, Kurt, S, Hawaii*, 1987	93	Lyles, Robert, LB, Texas Christian, 1984-90
55	Kassell, Brad, LB, N. Texas State, 2002-05	41	Lynch, Corey, S, Appalachian State, 2013
22 90	Kay, Bill, CB, Purdue, 1981-83 Kearse, Jevon, DE, Florida, 1999-03, 2008-09	98	Lyons, Pratt, DT/DE, Troy State (Ala.), 1997-98
59	<b>Keglar, Stanford,</b> LB, Purdue, 2008-09		
62	Kellemeyer, Doug, G, Brigham Young*, 1987		<u>M</u>
58	Kelley, Mike, C/G, Notre Dame, 1985-87	98	Madsen, Lynn, DE, Washington, 1986
73/72	Kelly, Bob, DT, New Mexico State, 1961-63	78 04	Maggs, Don, T/G, Tulane, 1986-92
4	Kempf, Florian, K, Pennsylvania, 1982-84	94 22	Mahelona, Jesse, DT, Tennessee, 2006-07 Majors, Joe, DB, Florida State, 1960
34	Kendall, Chuck, S, UCLA, 1960	50	Malast, Kevin, LB, Rutgers, 2011-12
67/71	Kennard, Ken, DE, Angelo State, 1977-83	8	Manning, Archie, QB, Mississippi, 1982-83
27	Kennedy, Mike, DB, Toledo, 1984	50	Maples, Bobby, C, Baylor, 1965-70
86 18	Kent, Joey, WR, Tennessee, 1997-99 Kerbow, Randy, WR, Rice, 1963-64	5	Marcol, Chester, K, Hillsdale, 1980
6	Kern, Brett, P, Toledo, 2009-13	62	Marcontell, Ed, G, Lamar Tech, 1967
50/52	Kidd, Billy, C, Houston, 1987	83	Mariani, Marc, WR, Montana, 2010-13
50	Killens, Terry, LB, Penn State, 1996-00	94	Marks, Sen'Derrick, DT, Auburn, 2009-12
27	Kinard, Terry, S, Clemson, 1990	77 58	Marshall, Rich, DT, Stephen F. Austin, 1967-68
	Kinderman, Keith, RB, Florida State, 1963, 1965	94	Marshall, Wilber, LB, Florida, 1993 Martin, Charles, DT, Livingston, 1987
	Kiner, Steve, LB, Tennessee, 1974-78	20	Martin, Emanuel, CB, Alabama State, 1993
46	King, Claude, RB, Houston, 1961	31	Martin, Markelle, S, Oklahoma State, 2012-13
30	King, Eric, CB, Wake Forest, 2006-08 King, Kenny, RB, Oklahoma, 1979	68	Martin, Matt, T, Kansas State, 2002-03
30 88	Kinney, Erron, TE, Florida, 2000-06	93	Martin, Mike, DT, Michigan, 2012-13
89	Kinney, George, DE, Wylie, 1965	56/51	Marts, Lonnie, LB, Tulane, 1997-98
79	Kirk, Ernest, DE, Howard Payne, 1977	13/85	Mason, Derrick, WR, Michigan State, 1997-04
72	Klotz, Jack, T, Penn State, 1964	47 76	Maston, Le'Shai, RB, Baylor, 1993-94
97	Klug, Karl, DT, Iowa, 2011-13	76 74	Mathews, Jason, T, Texas A&M, 1998-04 Matthews, Bruce, G/C/T, Southern California, 1983-01
21	Knight, Leander, S, Montclair State, 1990	60	Matthews, Kevin, C, Texas A&M, 2010-13
25	Knoff, Kurt, DB, Kansas, 1977-78	11	Matthews, Steve, QB, Memphis State, 1998
99	Kocurek, Kris, DT, Texas Tech, 2001-02	78	Matuszak, John, DT, Tampa, 1973
72 56	Koncar, Mark, T, Colorado, 1982 Kozak, Scott, LB, Oregon, 1989-93	55	Mauck, Carl, C, Southern Illinois, 1975-81
57	Kramer, Jordan, LB, Idaho, 2003-04	8	Mauck, Matt, QB, Louisiana State, 2005
17	Krieg, Dave, QB, Milton (Wisc.), 1997-98	68	Mawae, Kevin, C, Louisiana State, 2006-09
70	Kropog, Troy, OL, Tulane, 2009-10, 2012	42	Maxwell, Tommy, S, Texas A&M, 1974

	ALL TIME		ROOTER
77	Mayes, Ben, DT, Drake, 1969	15	Murdock, O.J., WR, Fort Hays State, 2011
80	Mayo, Ron, TE, Morgan State, 1973	56	Murphy, Mike, LB, S.W. Missouri State, 1979
86	Mays, Damon, WR, Missouri, 1992-93	77	Musgrove, Spain, DT, Utah State, 1970
81	McAddley, Jason, WR, Alabama, 2004	32	Myers, Bobby, S, Wisconsin, 2000-02
60	McCanless, Jim, G, Clemson, 1960		
78	McCants, Keith, DE, Alabama, 1993-94		N
86/19	McCareins, Justin, WR, Northern Illinois, 2001-03, 2008		<del></del>
52		57	Nande, Terna, LB, Miami (Ohio), 2006
	McCarthy, Colin, LB, Miami, 2011-13	14	Naponic, Bob, QB, Illinois, 1970
89	McCloskey, Mike, TE, Penn State, 1983-85	42	Nash, Damien, RB, Missouri, 2005
71	McCollum, Bubba, DT, Kentucky, 1974	48	Natkin, Brian, TE, Texas El-Paso, 2001
59	McConnell, Brian, LB, Michigan, 1973		
30	McCourty, Jason, CB, Rutgers, 2009-13	41	Neal, Lorenzo, FB, Fresno State, 1999-00
28	McCullough, George, CB, Baylor, 1997-99	6	Nedney, Joe, K, San Jose State, 2001-04
20		75	Neil, Kenny, DE, Iowa State*, 1987
	McDaniel, Wahoo, LB, Oklahoma, 1960	22	Nelson, Benny, S. Alabama, 1964
84	McDole, Ron, DE, Nebraska, 1962	83	Nery, Ron, DE, Kansas State, 1963
31	McDonald, Keith, WR, San Jose State*, 1987		
25	McDowell, Bubba, S, Miami (Fla.), 1989-94	26	Newsom, Tony, CB, Stephen F. Austin, 1987
64	McFadin, Bud, DT, Texas, 1964-65	46	Nicholson, Oliver, LB, Texas Southern, 1975
42	McGarrahan, Scott, S, New Mexico, 2003-04	23	Nickey, Donnie, S, Ohio State, 2003-10
		14	Nielsen, Gifford, QB, Brigham Young, 1978-83
95	McGhee, Kanavis, DE, Colorado, 1995	14	Nix, Kent, QB, Texas Christian, 1972
87	McKeehan, James, TE, Texas A&M, 1995-97	64	Norgard, Erik, C/G, Colorado, 1990-98
81	McLeod, Bob, TE, Abilene Christian, 1961-65		
26	McMillian, Audrey, CB, Houston, 1985-87	43	Norton, Jim, S, Idaho, 1960-68
9	McNair, Steve, QB, Alcorn State, 1995-05	93	Nunley, Jeremy, DE, Alabama, 1994-95
37/48	McNair, Todd, RB/FB, Temple, 1994-95		
89	McNeil, Gerald, WR, Baylor, 1990		<u>O</u>
86	McNeil, Clifton, WR, Grambling, 1973	98	Odom, Antwan, DE, Alabama, 2004-07
6	McPherson, Don, QB, Syracuse, 1990	52	Odom, Sammy, LB, N.W. Louisiana, 1964
72	McQuistan, Pat, G/T, Weber State, 2013	14	O'Donnell, Neil, QB, Maryland, 1999-03
			· · · · · · · · · · · · · · · · · · ·
51	McRath, Gerald, LB, Southern Mississippi, 2009-12	37	Olerich, Dave, LB, San Francisco, 1971
26	Meadows, Darryl, DB, Toledo, 1983-84	39	Oliver, Hubert, FB, Arizona, 1987
91	Meads, Johnny, LB, Nicholls State, 1984-92	75	Olson, Benji, G, Washington, 1998-07
84	Meier, Shad, TE, Kansas State, 2001-04	45	Onesti, Larry, LB, Northwestern, 1962-65
74/76	Meredith, Dudley, DT, Lamar Tech, 1963, 1968	26	Orlando, Bo, S, West Virginia, 1990-94
29/12	Merkens, Guido, DB/WR, Sam Houston State, 1978-80	85	Orr, Jonathan, WR, Wisconsin, 2006
54	Meyer, John, LB, Notre Dame, 1966-67	67	Otto, Bob, DE, Idaho State*, 1987
77	Michael, Rich, T, Ohio State, 1960-66	66	Otto, Mike, T, Purdue, 2007-13
76	Mikolas, Doug, NT, Portland State, 1988	40	Ours, Wes, FB, West Virginia, 2001
84	Miller, Bill, DT, New Mexico Highlands, 1962	71	Owens, Joe, DE, Alcorn State, 1976
66	Miller, Clay, T, Michigan*, 1987		5.110.110, 500, 52,7.1100.111 State, 1010
			_
71	Miller, Fred, T, Baylor, 2000-04		P
4	Miller, Josh, P, Arizona, 2007-08	62	Page, Craig, C, Georgia Tech, 1999
62	Miller, Ralph, G, Alabama State, 1972-73	_ I	Parker, Willie, DT, Arkansas AM&N, 1967-70
48/35/	55 Mills, John Henry, TE/LB, Wake Forest, 1993-96	74	
12	Milstead, Charles, QB, Texas A&M, 1960-61	32/20	Parks, Billy, WR, Cal State-Long Beach, 1973-75
16/89	Miotke, Frank, WR, Grand Valley State, 1990	83	Parks, Dave, WR, Texas Tech, 1973
		89	Parks, Jeff, TE, Auburn, 1986-87
30	Mitchell, Donald, CB, Southern Methodist, 1999-02	30	Parrish, Bernie, CB, Florida, 1966
41	Mitchell, Leroy, CB, Texas Southern, 1969-70	18	Parsley, Cliff, P, Oklahoma State, 1977-82
97	Mix, Bryant, DT, Alcorn State, 1996-97	7	
94	Montgomery, Glenn, DT, Houston, 1989-95		Pastorini, Dan, QB, Santa Clara, 1971-79
9	Montgomery, Greg, P, Michigan State, 1988-93	33/4	Payton, Jarrett, RB, Miami (Fla.), 2005
24	Montgomery, Mike, WR, Kansas State, 1974	79	Patu, Saul, DT, Oregon, 2001
		44	Peacock, Johnny, S, Houston, 1969-70
1	Moon, Warren, QB, Washington, 1984-93	35	Pearman, Alvin, RB, Virginia, 2009
42	Mooney, Collin, FB, Army, 2012-13	10	Pease, Brent, QB, Montana, 1987-88
32	Moore, Ricky, FB, Alabama*, 1987	72	Peguese, Willis, DE, Miami (Fla.), 1990-92
22	Moore, Zeke, CB, Lincoln, 1967-77		
76	Moran, Eric, T, Washington, 1984-86	32	Pellerin, Micah, DB, Hampton, 2013
90/91	Morgan, Derrick, DE, Georgia Tech, 2010-13	52	Pennison, Jay, C, Nicholls State, 1986-90
		64	Perkins, Willis, G, Texas Southern, 1961, 1963
67	Morgan, Karl, DT, UCLA, 1986	32	Perry, Vernon, S, Jackson State, 1979-82
30	Moriarty, Larry, FB, Notre Dame, 1983-86	56	Perlo, Phil, G, Maryland, 1960
6	Moroski, Mike, QB, California-Davis, 1985	69	
28	Morris, Aric, S, Michigan State, 2000-02		Petersmark, Brett, C, Eastern Michigan*, 1987
50	Morris, Dennit, LB, Oklahoma, 1960-61	85	Petrowski, Jamie, TE, Indiana State, 2007
50		67	Petrus, Mitch, G, Arkansas, 2012
4.4	Morrison, Ron, T, New Mexico, 1960	77	Pettyjohn, Barry, T, Pittsburgh, 1987
11	Moseley, Mark, K, Stephen F. Austin, 1971-72	35	Phenix, Perry, S, Southern Mississippi, 1998-01
84	Moss, Randy, WR, Marshall, 2010	61	Phillips, Wes, T, Lenoir Rhyne, 1979
83	Moulds, Eric, WR, Mississippi State, 2007		
29	Mouton, Ryan, CB, Hawaii, 2009-12	86	Pickens, Carl, WR, Tennessee, 2000
	Mrosko, Bob, TE, Penn State, 1989	61	Pilgrim, Evan, G, Brigham Young, 1998
90		69/71	Piller, Zach, G, Florida, 1999-06
80	Mullins, Eric, WR, Stanford, 1984-85	20	Pinkett, Allen, RB, Notre Dame, 1986-91
63	Munchak, Mike, G, Penn State, 1982-93	92	Pitoitua, Ropati, DE, Washington State, 2013
50/53	Murdock, Guy, C, Michigan, 1972	53	Pitts, Hugh, C, Texas Christian, 1960
		1 00	, riagii, o, roxao omionan, roco

31	Pollard, Bernard, S, Purdue, 2013	91/73	Sampson, Greg, T, Stanford, 1972-78
88	Poole, Bob, TE, Clemson, 1966-67	81	Sanders, Chris, WR, Ohio State, 1995-02
39	Poole, Larry, RB, Kent State, 1978	73	Sanderson, Scott, T, Washington State, 1997-00
	the state of the s	40	
38	Poole, Tyone, CB, Fort Valley State, 2008		Sandy, Justin, S, Northern Iowa, 2004-05
44	Porter, Daryl, S, Boston College, 2001	64	Saul, Ron, G, Michigan State, 1970-75
61	Portis, Marico, G, Alabama, 2004	95	Savage, Josh, DE, Utah, 2006
2	Post, Dickie, RB, Houston, 1971	81	Sawyer, John, TE, Southern Mississippi, 1975-76
14	Preston, Michael, WR, Heidelberg, 2012-13	80	Scaife, Bo, TE, Texas, 2005-10
84	Preston, Roell, WR, Mississippi, 1999	57	Scanlon, Rich, LB, Syracuse, 2007
58	Pritchard, Ron, LB, Arizona State, 1969-72	81	Schifino, Jake, WR, Akron, 2002-04
50	Tricilard, Non, ED, Anzona State, 1909-72		
		35	Schillinger, Shann, S, Montana, 2013
		52	Schmidt, Bob, C, Minnesota, 1961-63
	0	95	Schobel, Bo, DE, Texas Christian, 2004-05
40	Out and 1-15 TE Manuary 01-1- 4074	39	Schommer, Nick, S, North Dakota State, 2010
46	Queen, Jeff, TE, Morgan State, 1974	62	Schuhmacher, John, G, Southern California, 78-85
54	Quinn, Steve, C, Notre Dame, 1968	31	Schulters, Lance, S, Hofstra, 2002-04
		75	Schultz, Bill, G, Southern California, 1994
	<u>R</u>		
		62	Schwenke, Brian, C, California, 2013
11	Ramsey, Patrick, QB, Tulane, 2009	78	Scott, DeQuincy, DE/DT, Southern Mississippi, 2006
31	Randall, Marcus, S, Louisiana State, 2005	73	Scott, Jake, G, Idaho, 2008-11
68	Randall, Tom, G, Iowa State, 1979	53	Seale, Eugene, LB, Lamar, 1987-92
21	Randle, Tate, DB, Texas Tech, 1982	24	Sensabaugh, Coty, CB, Clemson, 2012-13
12	Ransom, Brian, QB, Tennessee State, 1983-84	23/37	Severson, Jeff, S, Cal State-Long Beach, 1973-74
8	Reaves, John, QB, Florida, 1981	59	Shaw, Tim, LB, Penn State, 2010-12
89	Reed, Alvin, TE, Prairie View, 1967-72	96	Sheppard, Malcolm, DT, Arkansas, 2010-11
66	Reed, Leo, G, Colorado State, 1961	80	Shiancoe, Visanthe, TE, Morgan State, 2013
60	Regner, Tom, G, Notre Dame, 1967-72	74	Shirkey, George, DT, Stephen F. Austin, 1960-61
67	Reid, Jim, T/G, Virginia, 1994-95	37	Sidney, Dainon, CB, Alabama Birmingham, 1998-02
64	Reihner, George, G, Penn State, 1977-80, '82		Simerson, John, G, Purdue, 1960
37	Reinfeldt, Mike, S, Wisconsin-Milwaukee, 1976-83	8/7	Simms, Chris, QB, Texas, 2008, 2010
82	Renfro, Mike, WR, Texas Christian, 1978-83	96	Simon, Corey, DT, Florida State, 2007
25	Reynaud, Darius, RB/KR/PR, West Virginia, 2012-13	45	Simon, John, RB, Louisiana Tech, 2002
51	Reynolds, Robert, LB, Ohio State, 2004-06	71	Simonsen, Todd, T, South Dakota State, 1976
17	Rhome, Jerry, QB, Tulsa, 1970	59	Sirmon, Peter, LB, Oregon, 2000-06
80	Rice, Andy, DT, Texas Southern, 1967	90	Skaugstad, Daryle, DT, California-Berkeley, 1981-82
85	Rice, Floyd, LB, Alcorn A&M, 1971-73	8	Skelton, John, QB, Fordham, 2013
72	Rice, George, DT, Louisiana State, 1966-70	10	Slack, Reggie, QB, Auburn, 1990-91
7	Richardson, Bucky, QB, Texas A&M, 1992-94	89/84	Slaughter, Webster, WR, San Diego State, 1992-94
24	Richardson, Mike, RB, Southern Methodist, 1969-71	41	Sledge, Leroy, RB, Bakersfield J.C., 1971
30	Rieves, Charles, LB, Houston, 1964	27	Small, Donovan, S, Minnesota*, 1987
53	Riley, Avon, LB, UCLA, 1981-86	18	Small, O.J., WR, Florida, 2005
21	Ringer, Javon, RB, Michigan State, 2009-12	39	Smiley, Tom, RB, Lamar Tech, 1970
16	Ritchey, James, QB, Stephen F. Austin, 1996	54	Smith, AI, LB, Utah State, 1987-96
85	Roaches, Carl, KR, Texas A&M, 1980-84	25	Smith, Anthony, S, Syracuse, 2011
80	Roan, Michael, TE, Wisconsin, 1995-99	32	Smith, Antowain, RB, Houston, 2004
90	Roberson, James, DE, Florida State, 1996-98	23	Smith, Bob, S, Miami (Ohio), 1968
57/56	Roberts, Guy, LB, Maryland, 1972-75	77	Smith, Bubba, DE, Michigan State, 1975-76
68	Roberts, Tim, DT, Southern Mississippi, 1992-94	32	Smith, Dave, RB, Ripon, 1960-64
73	Robertson, Bob, T, Illinois, 1968	87	Smith, Dave, WR, Indiana (Pa.), 1972
31	Robertson, Marcus, S, Iowa State, 1991-00	99	Smith, Doug, DT, Auburn, 1985-92
50/55	Robinson, Eddie, LB, Alabama State, 1992-95, '98-01	54	Smith, Larry, LB, Kentucky*, 1987
18	Robinson, Paul, RB, Arizona, 1972-73	96/98	Smith, Robaire, DT, Michigan State, 2000-03, 2006
37	Robinson, Rafael, S, Wisconsin, 1996	11	Smith, Rusty, QB, Florida Atlantic, 2010-13
82	Roby, Courtney, WR, Indiana, 2005-06	93	Smith, Shaun, DT, South Carolina, 2011
7	Roby, Reggie, P, Iowa, 1996-97	77	Smith, Sid, C, Southern California, 1974
34	Rodgers, Willie, RB, Kentucky State, 72-75	83	Smith, Tim, WR, Nebraska, 1980-86
61	Rodriguez, Joel, C, Miami (Fla.), 2005		Smith, Tody, DE, Southern California, 1973-76
21	Rolle, Samari, CB, Florida State, 1998-04	72	Sochia, Brian, DT, N.W. Oklahoma, 1983-85
55	Romano, Jim, C, Penn State, 1984-86	90	Solomon, Scott, DE, Rice, 2012
71	Roos, Michael, T, Eastern Washington, 2005-13	29	Sowells, Rich, DB, Alcorn State, 1977
58	Rossovich, Tim, LB, Southern California, 1976	92	Spears, Anthony, DE, Portland State, 1989
33	Rozier, Mike, RB, Nebraska, 1985-90	24	Spence, Julian, S, Huston-Tillotson, 1960-61
87	Rucker, Conrad, TE, Southern, 1978-79	60	Spencer, Chris, G/C, Mississippi, 2013
77	Rudolph, Council, DE, Kentucky State, 1972	56	Spencer, Cody, LB, North Texas, 2004-05
69	Runyan, Jon, T, Michigan, 1996-99	32	Spikes, Jack, RB/K, Texas Christian, 1965
	Rushing, Marion, LB, Southern Illinois, 1968	12	Stabler, Ken, QB, Alabama, 1980-81
55	•		
86	Russell, Derek, WR, Arkansas, 1995-97	39	Stafford, Daimion, S, Nebraska
55	Ruud, Barrett, LB, Nebraska, 2011	56/59	Stallings, Dennis, LB, Illinois, 1997-98
		57	Stamer, Josh, LB, South Dakota, 2008
	e	90	Starks, Randy, DT, Maryland, 2004-07
	<u>S</u>	69	Steinfeld, AI, G/T, C.W. Post, 1983
95	Salave'a, Joe, DT, Arizona, 1998-01	70	Steinkuhler, Dean, G/T, Nebraska, 1984-91
73	Salem, Harvey, T, Cal-Berkeley, 1983-86	, ,	John Miller, Dearly Of I, Nobraska, 1804-31

27	Stemrick, Greg, CB, Colorado State, 1975-82		U
67	Stensrud, Mike, DT, Iowa State, 1979-85	EC	
53	Stepnoski, Mark, C, Pittsburgh, 1995-98	56	Underwood, Olen, LB, Texas, 1966-70
	_ · · ·		
88	Stevens, Craig, TE, California, 2008-13		V
76	Stewart, David, T, Mississippi State, 2005-13	45	Walandina Inc. DD. Toura ASM 4007
26	Stewart, Rayna, S/CB, Northern Arizona, 1996-97	45	Valentine, Ira, RB, Texas A&M, 1987
86	Stingily, Byron, T, Louisville, 2011-13	93	Vanden Bosch, Kyle, DE, Nebraska, 2005-09
70	Stith, Carel, DT, Nebraska, 1967-69	73	Vanoy, Vernon, DT, Kansas, 1973
		99	Veal, Demetrin, DT, Tennessee, 2007
69	Stoepel, Terry, T, Tulsa, 1970	71	
36	Stone, Donnie, RB, Arkansas, 1966		Veasey, Craig, DT/DE, Houston, 1992-93, 1995
68	Stotter, Rich, LB, Houston, 1968	61	Velasco, Fernando, C/G, Georgia, 2009-12
74	Strahan, Arthur, DE, Texas Southern, 1965	88	Verhulst, Chris, TE, Chico State, 1988-89
39/53	Stringer, Art, LB, Ball State, 1977-81	20	Verner, Alterraun, CB, UCLA, 2010-13
4	Strong, Jasper, WR, Illinois, 1995	96	Vickerson, Kevin, DT, Michigan State, 2007-09
•		34	Viltz, Theo, CB, Southern California, 1966
68/75	Stroth, Vince, G, Brigham Young, 1987-88		
98	Studaway, Mark, DE, Tennessee, 1984	50	Vogel, Paul, LB, South Carolina*, 1987
68	Studdard, Les, C, Texas, 1983	31	Voight, Mike, RB, North Carolina, 1977
62	Sturm, Jerry, C, Illinois, 1971	7/12	Volek, Billy, QB, Fresno State, 2000-06
22	Suci, Bob, S, Michigan State, 1962		
76	· · · · · · · · · · · · · · · · · · ·		14/
	Suggs, Walt, T, Mississippi State, 1962-71		<u>W</u>
7	Sullivan, Kent, P, California-Lutheran, 1991, 1993	36	Waddell, Michael, CB, North Carolina, 2004-06
8	Superick, Steve, P, West Virginia*, 1987	19	Wade, Bobby, WR, Arizona, 2005-06
40	Sutton, Mickey, S, Auburn, 1966	53	Wainscott, Lloyd, LB, Texas, 1969-70
93	Sutton, Mike, DE, Louisiana State, 1998		
64	Swatland, Dick, G, Notre Dame, 1968	82	Walker, Delanie, TE, Central Missouri, 2013
J-T	Omanana, Dion, O, None Danie, 1900	25	Walker, Denard, CB, Louisiana State, 1997-00
		96	Walker, Gary, DT, Auburn, 1995-98
	Т	29	Walker, Joe, S, Nebraska, 2001
04	<del>-</del>	77	Walker, Rod, DT, Troy State, 2000
61	Talamini, Bob, G, Kentucky, 1960-67		
80	Tasker, Steve, WR, Northwestern, 1985-86	15	Walker, Wayne, K, N.W. Louisiana, 1968
28	Tatum, Jack, DB, Ohio State, 1980	89	Wallace, Cooper, TE, Auburn, 2006
42	Taylor, Altie, RB, Utah State, 1976	35	Wallace, Ray, FB, Purdue, 1986-87
83	Taylor, Chris, WR, Texas A&M, 2001		Wallner, Fred, G, Notre Dame, 1960
		82/86	Walls, Herkie, WR, Texas, 1983-84
87	Taylor, Lionel, WR, New Mexico Highlands, 1967-68	32	Walsh, Ward, RB, Colorado, 1971-72
70	Taylor, Malcolm, DE, Tennessee State, 1982-83, '86		
71	Teeter, Mike, DE, Michigan, 1993-94	87	Walter, Kevin, WR, Eastern Michigan, 2013
82	Thigpen, Yancey, WR, Winston-Salem State, 1998-00	83	Walters, Joey, WR, Clemson, 1987
28	Thomas, Bill, RB, Boston College, 1973	93/77	Walton, Sam, T, East Texas State, 1971
36	Thomas, Dee, CB, Nicholls State, 1990	64	Wand, Seth, T, N.W. Missouri State, 2006
		70	Warmack, Chance, G, Alabama, 2013
82	Thomas, Earl, WR, Houston, 1976	26	
94	Thomas, Juqua, DE, Oklahoma State, 2001-04		Washington, Leon, RB, Florida State, 2013
74/77	Thomas, Lee, DE, Jackson State, 1975	85	Washington, Nate, WR, Tiffin, 2009-13
20	Thomas, Rodney, RB, Texas A&M, 1995-98	53/59	Washington, Ted, LB, Mississippi Valley, 1973-82
16	Thomas, Sloan, WR, Texas, 2005	23	Washington, Vic, RB, Wyoming, 1974
70	Thomas, Stan, T, Texas, 1993-95	57	Watson, Ed, LB, Grambling, 1969
		90	Webster, George, LB, Michigan State, 1967-72
28	Thomaselli, Rich, RB, West Virginia-Wesleyan, 1981-82	86	Wegener, Bucky, DT, Missouri, 1962-63
28	<b>Thompson, Emmuel,</b> CB, Texas A&I*, 1987		
28/37	Thompson, Lamont, S, Washington State, 2003-06	28/86	Weger, Mike, S, Bowling Green, 1976-77
84	Thompson, Taylor, TE, Southern Methodist, 2012-13	20	Weir, Sammy, WR, Arkansas State, 1965
51	Thompson, Ted, LB, Southern Methodist, 1975-84	88	Wellman, Gary, WR, Southern California, 1991-94
50	Thornton, David, LB, North Carolina, 2006-10	56	Wells, Ray, LB, Arizona, 2003
44	Thornton, James, TE, Cal State-Fullerton, 1995	70	Wells, Robert, T, J.C. Smith, 1972
		41	Wells, Terence, RB, Southern Mississippi, 1974
78	Thornton, John, DT, West Virginia, 1999-02		, , , , , , , , , , , , , , , , , , , ,
18	Thurman, Andrae, WR, Southern Oregon, 2005	63	Wharton, Hogan, G, Houston, 1960-63
58	Thweatt, Byron, LB, Virginia, 2001	33	White, Bob, RB, Ohio State, 1960
78	Tilleman, Mike, DT, Montana, 1971-72	79	White, Jim, DE, Colorado State, 1974-75
33/32	<b>Tillman, Spencer,</b> RB, Oklahoma, 1987-88, 1992-94	86	White, John, TE, Texas Southern, 1960-61
		25	White, LenDale, RB, Southern California, 2006-09
47	Tobin, Bill, RB, Missouri, 1963	44	White, Lorenzo, RB, Michigan State, 1988-94
44	Tolar, Charles, RB, N.W. Louisiana, 1960-66		
42	Tolbert, Jim, CB, Lincoln, 1972	79	White, Marcus, DT, Murray State, 2005
11	Tolliver, Billy Joe, QB, Texas Tech, 1994	29	White, Robert, CB, Lamar*, 1987
49	Toone, Spencer, LB, Utah, 2006	79	Whitley, Wilson, DT, Houston, 1983
76	Towns, Morris, T, Missouri, 1977-83	38	Whittington, C.L., FS, Prairie View, 1974-78
		63	Wilkerson, Doug, G, North Carolina Central, 1970
47	Trammell, Allen, S, Florida, 1966	42	Williams, Armon, S/LB, Arizona, 1997
79	Trask, Orville, DT, Rice, 1960-61		
84/86	Troupe, Ben, TE, Florida, 2004-07	41	Williams, Cary, CB, Washburn, 2008-09
10	Trull, Don, QB, Baylor, 1964-69	17	Williams, Damian, WR, Southern California, 2010-13
96	Tuatagaloa, Natu, DT/DE, California, 1995	73	Williams, David, T, Florida, 1989-95
20	Tullis, Willie, DB, Troy State, 1981-84	69	Williams, Doug, T/G, Texas A&M, 1986-88
	Tulloch, Stephen, LB, N.C. State, 2006-10	87	Williams, Jamie, TE, Nebraska, 1984-88
55 55		97	Williams, Lee, DE, Bethune-Cookman, 1991-93
95	Turner, Dwain, DT, Rice*, 1987		
59	Turner, Rob, C/G, New Mexico, 2013	78	Williams, Maxie, G, S.E. Louisiana, 1965
		18	Williams, Mike, WR, Southern California, 2007

# **ALL-TIME PLAYER ROSTER**

Williams, Oliver, WR, Illinois*, 1987 Williams, Paul, WR, Fresno State, 2007-08 Williams, Ralph, G, Southern, 1982 Williams, Richard, RB, Memphis State, 1984 Williams, Roydell, WR, Tulane, 2005-07 Williams, Sam, CB, New Mexico Highlands, 1976 Williams, Tank, S, Stanford, 2002-05 Williams, Todd, G/T, Florida State, 2003-05 Williamson, Lee, QB, Presbyterian (SC), 1994 Willis, Fred, RB, Boston College, 1972-77 Wilson, George, S, Arkansas, 2013 Wilson, J.C., DB, Pittsburgh, 1978-83 Wilson, Sheddrick, WR, Louisiana State, 1996 Wilson, Tim, RB/TE, Maryland, 1977-82 Wilson, Tracy, S, Northern Illinois, 2012 Wilson, Tyler, QB, Arkansas, 2013 Wilson, Tyler, QB, Arkansas, 2013 Wimbley, Kamerion, Florida State, 2012-13 Winborn, Jamie, LB, Vanderbilt, 2009-10 Winkler, Ulrich, DE, None, 2008 Wisener, Gary, CB, Baylor, 1960 Witherspoon, Will, LB, Georgia, 2010-12 Witkowski, John, QB, Columbia, 1986-87 Wittenborn, John, G, S.E. Missouri, 1964-68 Woods, Glenn, DT, Prairie View, 1969 Woods, LeVar, LB, Iowa, 2006-07 Woods, Robert, WR, Grambling, 1978 Woolfolk, Andre, CB, Oklahoma, 2003-06	40 Woolfolk, Butch, RB, Michigan, 1985-86 36 Wooten, Khalid, CB, Nevada, 2013 52 Wortham, Barron, LB, Texas El-Paso, 1994-99 29 Wreh-Wilson, Blidi, CB, Connecticut, 2013 17 Wright, Elmo, WR, Houson, 1975 13 Wright, Kendall, WR, Baylor, 2012-13 37 Wright, Thomas, S, Michigan State, 2003 41 Wyatt, Alvin, CB, Bethune-Cookman, 1973 41/89 Wycheck, Frank, TE, Maryland, 1995-03 19 Wylie, Devon, WR, Fresno State, 2013 79 Wynn, Jarius, DE, Georgia, 2012  44 Yamini, Bashir, WR, Iowa, 2000 65 Yarno, George, C/G, Washington State, 1989 80 Yeats, James, TE, Florida, 1960 68 Young, Almon, G, Bethune-Cookman*, 1987 56 Young, Bob, G, Howad Payne, 1971-80 77 Young, James, DE, Texas Southern, 1977-79 99 Young, Robert, DE, Mississippi State, 1996 10 Young, Vince, QB, Texas, 2006-10  28 287 Zaeske, Paul, WR, North Park, 1969-70 7 Zendejas, Tony, K, Nevada-Reno, 1985-90  * Played in replacement games only
---	---

# **ALL-TIME PRACTICE SQUAD PLAYERS**

(Bold denotes promoted	to active roster)	1993		Mustafa, Isaiah	WR
		Aldridge, Melvin	S	Scharf, Tim	LB
1989		Benton, Gerald	WR	Washington, T.J.	Т
Bell, Billy	CB	Martin, Emanuel	СВ		
Brantley, John	LB	Maston, Le'Shai	RB	1998	
Hartlieb, Chuck	QB	Neal, Jeff	G/T	Bradley, Josh	TE
Norgard, Erik	С	Truitt, Leroy	Т	George, Spencer	RB
Orlando, Bo	S	Williams, James	DB	Gilbert, Lonnie	G
Rogers, Tracy	LB	Williamson, Lee	QB	Jackson, Brad	LB
Spears, Anthony	DE			McElmurry, Blaine	S
		1994		Priester, Raymond	RB
1990		Bailey, Mario	WR	Sprotte, Jimmy	LB
Banes, Joey	Т	Barnes, Tomur	СВ	Sutton, Mike	DE
Coleman, Pat	WR	Hall, Lemanski	LB	Ward, Chris	DE
Friberg, Keith	LB/DE	Jennings, Willie	DT		
Hough, Scott	T	Williamson, Lee	QB	1999	
Lloyd, Doug	RB	,	•	Brown, Larry	TE
Muecke, Tom	QB	1995		Bryant, Aaron	TE
Slack, Reggie	QB	Brown, Charlie	RB	Embray, Keith	DE
Snyder, Brent	QB	Evans, Josh	DT	Gould, Garett	FB
Griyadi, Branc	QD.	Harden, Linc	LB	Jones, Chris	LB
1991		Logan, James	LB	Page, Craig	C
Anderson, Herbie	СВ	Lundy, Dennis	RB	Rafferty, lan	G
•	DE	Richardson, C.J.	S	Roberts, Cleve	Ť
Johnson, Ezra Rocker, David	DE	Strong, Jasper	WR	Walker, Rod	DT
•	QB	Strong, Jasper	AAL	Ware, Brad	S.
Slack, Reggie	QВ T	4000		Traio, Braa	Ü
Thomas, Scott	WR	1996		2000	
Wellman, Gary	WK	Cole, Lee	СВ		WD
		Florine, Ron	T	Coleman, Chris	WR
1992		Jones, Lenoy	LB	Dearth, James	TE
Bailey, Mario	WR	Roberson, James	DE	Gavadza, Jason	TE
Brown, Reggie	WR	Running, Mitch	WR	Jackson, Chris	WR
Campbell, Joe	RB	Sanders, Chris	TE	Koch, Aaron	<u>G</u> _
Davis, Anthony	LB			Leach, Mike	TE
Gisler, Mike	G	1997		McCullough, Andy	WR
Gray, Terry	G	Adams, Louis	LB	Page, Craig	C
Green, Anthony	WR	George, Spencer	RB	Rafferty, Ian	G
Mays, Damon	WR	McCullough, George	СВ	Walker, Rod	DT
Pharms, Charles	S	<b>3</b> , <b>3</b> ·		Yamini, Bashir	WR

# ALL-TIME PRACTICE SQUAD PLAYERS

2004		L Pandall Maraus	e	I Williams Conv	CP
2001	DD	Randall, Marcus Rodriguez, Joel	<b>s</b> C	Williams, Cary Williams, Paul	<b>CB</b> WR
Alexander, Dan	RB DT	Sandy, Justin	S	vviillaitis, Faul	71 V V
Arp, Donovan	DT	Small, O.J.	WR	0040	
Chambers, Derrick	DT	Thomas, Sloan	WR	2010	
Combs, Derek	RB	Thurman, Andrae	WR	Butler, Carson	TE
Costa, Dave	G	White, Marcus	DT	Corcoran, Jack	FB
Kocurek, Kris	DT	white, marcus	וט	Davis, Hall	DE
Natkin, Brian	TE			Donaldson, Herb	RB
Patu, Saul	DT	2006		Durand, Ryan	G
Taylor, Chris	WR	Conover, Sean	DE	Edison, Dominique	WR
Thomas, Tarlos	T	Ganther, Quinton	RB	Egboh, Pannel	DE
Thweatt, Byron	LB	Geisinger, Justin	G	Gamble, Joel	FB/TE
White, Reggie	RB	Harris, Antoine	СВ	Geer, Riar	TE
		Matua, Fred	G	Hansen, Jeff	G
2002		Mauck, Matt	QB	Hawkins, Chris	СВ
Aldridge, Kevin	DE	Nande, Terna	LB	Ittersagen, Pete	СВ
Atkins, James	DT	Petrowski, Jamie	TE	Matthews, Kevin	С
Branch, Bruce	CB	Ross, Richie	WR	Rolle, Myron	S
Fletcher, Bryan	TE	Snell, Isaac	G	Trahan, Patrick	LB
Ford, Willie	DB	Toone, Spencer	LB		
Hayes, Chad	TE	Wallace, Cooper	TE	2011	
Hebert, Jason	S			Donaldson, Herb	RB
Kassell, Brad	LB	2007		Durand, Ryan	G
Malano, Mike	C	Allred, Colin	LB	Egboh, Pannel	DE
Martin, Matt	Ť	Birdine, Larry	DE	Graham, Cameron	TE
Newson, Kendall	WR	Cain, Jeremy	LB/FB	Johnson, Robert	S
O'Leary, Dan	TE	Campbell, Kurt	LB	Kirkendoll, James	WR
White, Greg	DE	Cole, Marquice	CB	Kropog, Troy	T
Whiting, Teag	G	Ealy, Biren	WR	Preston, Michael	WR
g, .eag	· ·	Ganther, Quinton	RB	Wheatley, Terrence	CB
2003		Martin, Ingle	QB	Wilcaticy, Terrefice	OB
	TE	Matua, Fred	G	2012	
Blakley, Dwayne	FB	Murphy, Jason	Č		20
Drumm, Brandon		Otto, Mike	Ť	Alexander, Alvester	RB
Dunn, Anthony	DT CB	Pakulak, Glenn	P	Barden, Brandon	TE
Franklin, Brad	CB	Petrowski, Jamie	TE	Borel, Diondre	WR
Freeman, Rober'	CB	Snell, Isaac	G	Clayton, Zach	DT
Fryzel, Jimmy	WR	Vickerson, Kevin	DT	Creer, Lennon	RB
Harden, Cedric	DT	Wallace, Cooper	TE	DeGeare, Chris	G
Jackson, Ray	RB	Winkler, Ulrich	DE	Evans, Darren	RB
Kramer, Jordan	LB	Wilklet, Ollich	DE	Gibson, Thaddeus	DE
Lewis, Jermaine	WR	0000		Hazelton, Vidal	WR
Lowe, Omare	DB	2008		Horn, Tyler	C
Portis, Marico	G	Bennett, Charles	DE	Mohamed, Mike	LB
Powell, Jamal	CB	Datish, Doug	C/G	Mooney, Collin	FB
Reid, Gabe	TE	Davis, Tanard	СВ	Preston, Michael	WR
Smith, Steve	CB	Ealy, Biren	WR	Tuimaunei, Suaesi	S
Walker, Marquise	WR	Gordon, Amon	DT	Webb, Martell	TE
		Harris, Tuff	DB	Wilson, Tracy	S
2004		Johnson, Antonio	DT		
Cramer, Casey	TE	Jones, Derrick	DT	2013	
Danielsen, Lane	WR	Martin, Ingle	QB	Adams, Jeff	Т
Devoe, Todd	WR	Mulligan, Matthew	TE	Anunoby, Chigbo	DT
Herring, Isaac	Т	Murphy, Jason	С	Baker, George	CB
Johnson, Shawn	DE	Parsons, Preston	QB	Charles, Stefan	DT
Kramer, Jordan	LB	Petrowski, Jamie	TE	Copeland, Brandon	LB
LeJeune, Norman	S	Velasco, Fernando	C/G	Gaskins, Kendall	RB
McCoy, Derek	WR	Williams, Cary	СВ	Horn, Tyler	C/G
Payton, Jarrett	RB			Johnson, Oscar	G
Portis, Marico	G	2009		Kearse, Frank	DT
Sandy, Justin	S	Bakhtiari, Eric	DE	Netter, Al	Т
Spencer, Cody	LB	Ball, Lance	RB	Ojomo, Adewale	DE
Swaggert, Brent	Т	Booty, John David	QB	Preston, Michael	WR
		Brown, Kareem	DL	Ross, Rashad	WR
2005		Durand, Ryan	G	Schiltz, Adam	TE
Anderson, Jason	WR	Edison, Dominique	WR	Smith, Rusty	QB
Bergeron, David	LB	Ferguson II, Rodney	RB	Taufa'Asau, Kurt	DT
Douglas, Robert	FB	King, Mitch	DT	Willard, Jonathan	LB
Harris, Antoine	DB	Morris, Phillip	WR	Wooten, Khalid	CB
Leverette, Otis	DE	Rivera, Mike	LB	Wylie, Devon	WR
Mauck, Matt	QB	Schommer, Nick	S	, .,	
Newberry, Jared	LB	Trapasso, A.J.	P	(Bold denotes played on	Titans active roster)
Payton, Jarrett	RB	Velasco, Fernando	C/G	, , , , , , , , , , , , , , , , , , , ,	
. ajton, variott	1,0			•	

## **ALL-TIME NFL EUROPA PLAYERS**

(Bold denotes played on Titans active roster)

1998 McCullough, George Mustafa, Isaiah Ritchey, James Williams, Armon	Pos. CB WR QB S	Team Barcelona Barcelona Barcelona
1999 Byrd, Israel	СВ	Berlin
Sutton, Mike	DE	Rhein
2000		
Daft, Kevin	QB	Scotland
Glover, Phil	LB	Scotland
Ware, Brad	S	Barcelona
2001		
Brown, Demario	RB	Rhein
Coleman, Chris	WR	Amsterdam
Davis, Wade	CB	Berlin
Green, Mike	RB	Barcelona

2003 Aldridge, Kevin	DE TE	Barcelona Berlin
2002 Carson, Elliott Cooper, Rafael Daft, Kevin Rafferty, Ian Raynock, Chase Snelling, Robbie Thomas, Mark Witczak, Jason	TE RB <b>QB</b> G T TE TE K	Scotland Amsterdam Amsterdam Amsterdam Amsterdam Barcelona Rhein Rhein

Raynock, Chase Snelling, Robbie Thomas, Mark Witczak, Jason	T TE TE K	Amsterdam Barcelona Rhein Rhein
2003 Aldridge, Kevin Hayes, Chad	DE TE	Barcelona Berlin
2004 Blakley, Dwayne Branch, Mario Jackson, Ray Smith, Steve Washburn, Brady Wright, Thomas	TE T RB CB T S	Rhein Amsterdam Berlin Cologne Amsterdam Scotland

2005 Herrell, Ben LeJeune, Norman Massey, Sam Payton, Jarrett Smith, Joe Strong, Derrick Swaggert, Brent	T S CB <b>RB</b> RB DE T	Amsterdam Amsterdam Berlin <b>Amsterdam</b> Rhein Rhein Cologne
2006 Anderson, Jason Erickson, Mike Newberry, Jared Rodriquez, Joel Sandy, Justin Small, O.J.	WR G LB C <b>S</b> WR	Frankfurt Berlin Frankfurt Berlin <b>Frankfurt</b> <b>Amsterdam</b>
2007 Adibi, Nathaniel Douglas, Cody Pakulak, Glenn Petrowski, Jamie Ross, Richie	DE G P <b>TE</b> WR	Hamburg Cologne Amsterdam <b>Frankfurt</b> Amsterdam

	ALL-TIN	IE STA	ARTING	i QUA	RTERB	ACK SUMMAR	Y (REGL	JLAR :	SEASO	N)	
Quarterback	Seasons	Wins	Losses	Ties	Pct.	Quarterback	Seasons	Wins	Losses	Ties	Pct
George Blanda	1960-66	44	38	0	.537	Oliver Luck	1982-86	3	6	0	.333
Jacky Lee	1960-67	4	5	1	.450	Warren Moon	1984-93	70	69	0	.504
Don Trull	1964-69	4	9	2	.333	Brent Pease	1987-88	2	1	0	.667
Buddy Humphrey	1966	0	1	0	.000	Cody Carlson	1987-94	11	8	0	.579
Pete Beathard	1967-69	15	11	0	.577	Billy Joe Tolliver	1994	0	7	0	.000
Bob Davis	1967-69	3	2	1	.583	Bucky Richardson	1992-94	1	3	0	.250
Charley Johnson	1970-71	3	11	0	.214	Chris Chandler	1995-96	11	14	0	.440
Jerry Rhome	1970	0	3	0	.000	Steve McNair	1995-05	76	55	0	.580
John Hadl	1970	0	0	1	.500	Neil O'Donnell	1999-03	6	2	0	.750
Dan Pastorini	1971-79	53	55	0	.491	Billy Volek	2000-06	3	7	0	.300
Lynn Dickey	1971-74	2	7	1	.250	Matt Mauck	2005	0	1	0	.000
Kent Nix	1972	0	1	0	.000	Vince Young	2006-10	30	17	0	.638
John Hadl	1976-77	1	5	0	.167	Kerry Collins	2006-10	15	17	0	.469
Gifford Nielsen	1978-83	3	11	0	.214	Rusty Smith	2010-11	0	1	0	.000
Ken Stabler	1980-81	16	12	0	.571	Matt Hasselbeck	2011-12	11	10	0	.524
John Reaves	1981	1	1	0	.500	Jake Locker	2011-13	8	10	0	.444
Archie Manning	1982-83	0	8	0	.000	Ryan Fitzpatrick	2013	3	6	0	.333

## YEAR-BY-YEAR STARTING QUARTERBACKS 2013 (7-9) 2012 (6-10)

2013 (	-9)			
Date	W-L	Opponent	Starter	
Sept. 8	W	at Pittsburgh	Locker	
Sept. 15	L	at Houston	Locker	
Sept. 22	W	San Diego	Locker	
Sept. 29	W	N.Y. Jets	Locker	
Oct. 6	L	Kansas City	Fitzpatrick	
Oct. 13	L	at Seattle	Fitzpatrick	
Oct. 20	L	San Francisco	Locker	
Nov. 3	W	at St. Louis	Locker	
Nov. 10	L	Jacksonville	Locker	
Nov. 14	L	Indianapolis	Fitzpatrick	
Nov. 24	W	at Oakland	Fitzpatrick	
Dec. 1	L	at Indianapolis	Fitzpatrick	
Dec. 8	L	at Denver	Fitzpatrick	
Dec. 15	L	Arizona	Fitzpatrick	
Dec. 22	W	at Jacksonville	Fitzpatrick	
Dec. 29	W	Houston	Fitzpatrick	
Locker (4-3), Fitzpatrick (3-6)				

2012 (0	)-1U)		
Date	W-L	Opponent	Starter
Sept. 9	L	New England	Locker
Sept. 16	L	at San Diego	Locker
Sept. 23	W	Detroit	Locker
Sept. 30	L	at Houston	Locker
Oct. 7	L	at Minnesota	Hasselbeck
Oct. 11	W	Pittsburgh	Hasselbeck
Oct. 21	W	at Buffalo	Hasselbeck
Oct. 28	L	Indianapolis	Hasselbeck
Nov. 4	L	Chicago	Hasselbeck
Nov. 11	W	at Miami	Locker
Nov. 25	L	at Jacksonville	Locker
Dec. 2	L	Houston	Locker
Dec. 9	L	at Indianapolis	Locker
Dec. 17	W	N.Y. Jets	Locker
Dec. 23	L	at Green Bay	Locker
Dec. 30	W	Jacksonville	Locker
Locker (	4-7). H	lasselbeck (2-3)	

2011 (9	)-7)			
Date	W-L	Opponent	Starter	
Sept. 11	L	at Jacksonville	Hasselbeck	
Sept. 18	W	Baltimore	Hasselbeck	
Sept. 25	W	Denver	Hasselbeck	
Oct. 2	W	at Cleveland	Hasselbeck	
Oct. 9	L	at Pittsburgh	Hasselbeck	
Oct. 23	L	Houston	Hasselbeck	
Oct. 30	W	Indianapolis	Hasselbeck	
Nov. 6	L	Cincinnati	Hasselbeck	
Nov. 13	W	at Carolina	Hasselbeck	
Nov. 20	L	at Atlanta	Hasselbeck	
Nov. 27	W	Tampa Bay	Hasselbeck	
Dec. 4	W	at Buffalo	Hasselbeck	
Dec. 11	L	New Orleans	Hasselbeck	
Dec. 18	L	at Indianapolis	Hasselbeck	
Dec. 24	W	Jacksonville	Hasselbeck	
Jan. 1	W	at Houston	Hasselbeck	
Hasselbeck (9-7)				

## YEAR-BY-YEAR STARTING QUARTERBACKS

## 2010 (6-10)

Date	W-L	Opponent	Starter
Sept. 12	W	Oakland	Young
Sept. 19	L	Pittsburgh	Young
Sept. 26	W	at N.Y. Giants	Young
Oct. 3	L	Denver	Young
Oct. 10	W	at Dallas	Young
Oct. 18	W	at Jacksonville	Young
Oct. 24	W	Philadelphia	Collins
Oct. 31	L	at San Diego	Young
Nov. 14	L	at Miami	Collins
Nov. 21	L	Washington	Young
Nov. 28	L	at Houston	Smith
Dec. 5	L	Jacksonville	Collins
Dec. 9	L	Indianapolis	Collins
Dec. 19	W	Houston	Collins
Dec. 26	L	at Kansas City	Collins
Jan. 2	L	at Indianapolis	Collins

Young (4-4), Collins (2-5), Smith (0-1)

## 2009 (8-8)

_000 (	, –,		
Date	W-L	Opponent	Starter
Sept. 10	L	at Pittsburgh	Collins
Sept. 20	L	Houston	Collins
Sept. 27	L	at N.Y. Jets	Collins
Oct. 4	L	at Jacksonville	Collins
Oct. 11	L	Indianapolis	Collins
Oct. 18	L	at New England	Collins
Nov. 1	W	Jacksonville	Young
Nov. 8	W	at San Francisco	Young
Nov. 15	W	Buffalo	Young
Nov. 23	W	at Houston	Young
Nov. 29	W	Arizona	Young
Dec. 6	L	at Indianapolis	Young
Dec. 13	W	St. Louis	Young
Dec. 20	W	Miami	Young
Dec. 25	L	San Diego	Young
Jan. 3	W	at Seattle	Young

Young (8-2), Collins (0-6)

## 2008 (13-3)

Date	W-L	Opponent	Starter	
Sept. 7	W	Jacksonville	Young	
Sept. 14	W	at Cincinnati	Collins	
Sept. 21	W	Houston	Collins	
Sept. 28	W	Minnesota	Collins	
Oct. 5	W	at Baltimore	Collins	
Oct. 19	W	at Kansas City	Collins	
Oct. 27	W	Indianapolis	Collins	
Nov. 2	W	Green Bay	Collins	
Nov. 9	W	at Chicago	Collins	
Nov. 16	W	at Jacksonville	Collins	
Nov. 23	L	N.Y. Jets	Collins	
Nov. 27	W	at Detroit	Collins	
Dec. 7	W	Cleveland	Collins	
Dec. 14	L	at Houston	Collins	
Dec. 21	W	Pittsburgh	Collins	
Dec. 28	L	at Indianapolis	Collins	
Divisional				
Jan. 10	L(P)	Baltimore	Collins	

Young (1-0), Collins (12-3, 0-1)

## 2007 (10-6)

	,		
Date	W-L	Opponent	Starter
Sept. 9	W	at Jacksonville	Young
Sept. 16	L	Indianapolis	Young
Sept. 24	W	at New Orleans	Young
Oct. 7	W	Atlanta	Young
Oct. 14	L	at Tampa Bay	Young
Oct. 21	W	at Houston	Collins
Oct. 28	W	Oakland	Young

Nov. 4	W	Carolina	Young
Nov. 11	L	Jacksonville	Young
Nov. 19	L	at Denver	Young
Nov. 25	L	at Cincinnati	Young
Dec. 2	W	Houston	Young
Dec. 9	L	San Diego	Young
Dec. 16	W	at Kansas City	Young
Dec. 23	W	N.Y. Jets	Young
Dec. 30	W	at Indianapolis	Young
Wild Ca	rd		
Jan. 6	L (P)	at San Diego	Young

Young (9-6, 0-1), Collins (1-0)

## 2006 (8-8)

Date	W-L	Opponent	Starter
Sept. 10	L	N.Y. Jets	Collins
Sept. 17	L	at San Diego	Collins
Sept. 24	L	at Miami	Collins
Oct. 1	L	Dallas	Young
Oct. 8	L	at Indianapolis	Young
Oct. 15	W	at Washington	Young
Oct. 29	W	Houston	Young
Nov. 5	L	at Jacksonville	Young
Nov. 12	L	Baltimore	Young
Nov. 19	W	at Philadelphia	Young
Nov. 26	W	N.Y. Giants	Young
Dec. 3	W	Indianapolis	Young
Dec. 10	W	at Houston	Young
Dec. 17	W	Jacksonville	Young
Dec. 24	W	at Buffalo	Young
Dec. 31	L	New England	Young

Young (8-5), Collins (0-3)

## 2005 (4-12)

Date	W-L	Opponent	Starter
Sept. 11	L	at Pittsburgh	McNair
Sept. 18	W	Baltimore	McNair
Sept. 25	L	at St. Louis	McNair
Oct. 2	L	Indianapolis	McNair
Oct. 9	W	at Houston	McNair
Oct. 16	L	Cincinnati	McNair
Oct. 23	L	at Arizona	Volek
Oct. 30	L	Oakland	McNair
Nov. 6	L	at Cleveland	McNair
Nov. 20	L	Jacksonville	McNair
Nov. 27	W	San Francisco	McNair
Dec. 4	L	at Indianapolis	McNair
Dec. 11	W	Houston	McNair
Dec. 18	L	Seattle	McNair
Dec. 24	L	at Miami	McNair
Jan. 1	L	at Jacksonville	Mauck
Maklair /	4 401	Valak (0.4) Mar	· o l · (0 · 4)

McNair (4-10), Volek (0-1), Mauck (0-1)

## 2004 (5-11)

200	- (·	,,			
Date		W-L	Opponent	Starter	
Sept.	.11	W	at Miami	McNair	
Sept.	.19	L	Indianapolis	McNair	
Sept.	. 26	L	Jacksonville	McNair	
Oct.	3	L	at San Diego	Volek	
Oct.	11	W	at Green Bay	McNair	
Oct.	17	L	Houston	McNair	
Oct.	24	L	at Minnesota	McNair	
Oct.	31	W	Cincinnati	Volek	
Nov.	14	L	Chicago	Volek	
Nov.	21	W	at Jacksonville	McNair	
Nov.	28	L	at Houston	McNair	
Dec.	5	L	at Indianapolis	Volek	
Dec.	13	L	Kansas City	Volek	
Dec.	19	L	at Oakland	Volek	
Dec.	25	L	Denver	Volek	
Jan.	2	W	Detroit	Volek	

Volek (2-6), McNair (3-5)

## 2003 (12-4)

Date	W-L	Opponent	Starter		
Sept. 7	W	Oakland	McNair		
Sept. 14	L	at Indianapolis	McNair		
Sept. 21	W	New Orleans	McNair		
Sept. 28	W	at Pittsburgh	McNair		
Oct. 5	L	at New England	McNair		
Oct. 12	W	Houston	McNair		
Oct. 19	W	at Carolina	McNair		
Oct. 26	W	at Jacksonville	McNair		
Nov. 9	W	Miami	McNair		
Nov. 16	W	Jacksonville	McNair		
Nov. 23	W	at Atlanta	McNair		
Dec. 1	L	at N.Y. Jets	McNair		
Dec. 7	L	at Indianapolis	McNair		
Dec. 14	W	Buffalo	Volek		
Dec. 21	W	at Houston	McNair		
Dec. 28	W	Tampa Bay	O'Donnell		
Wild Ca	rd				
Jan. 3	W (P)	at Baltimore	McNair		
Division	nal				
Jan. 10	L (P)	at New England	McNair		
McNair (	McNair (10-4, 1-1), Volek (1-0), O'Donnell (1-0)				

## 2002 (11-5)

Date	W-L	Opponent	Starter		
Sept. 8	W	Philadelphia	McNair		
Sept. 15	L	at Dallas	McNair		
Sept. 22	L	Cleveland	McNair		
Sept. 28	L	at Oakland	McNair		
Oct. 6	L	Washington	McNair		
Oct. 13	W	Jacksonville	McNair		
Oct. 27	W	at Cincinnati	McNair		
Nov. 3	W	at Indianapolis	McNair		
Nov. 10	W	Houston	McNair		
Nov. 17	W	Pittsburgh	McNair		
Nov. 24	L	at Baltimore	McNair		
Dec. 1	W	at N.Y. Giants	McNair		
Dec. 8	W	Indianapolis	McNair		
Dec. 16	W	New England	McNair		
Dec. 22	W	at Jacksonville	McNair		
Dec. 29	W	at Houston	McNair		
Division	al				
Jan. 11	W (P)	Pittsburgh	McNair		
AFC Cha	ampio	nship			
Jan. 19	L(P)	at Oakland	McNair		
McNair (	McNair (11-5, 1-1)				

## 2001 (7-9)

Date	W-Ĺ	Opponent	Starter
Sept. 9	L	Miami	McNair
Sept. 23	L	at Jacksonville	O'Donnell
Oct. 7	L	at Baltimore	McNair
Oct. 14	W	Tampa Bay	McNair
Oct. 21	W	at Detroit	McNair
Oct. 29	L	at Pittsburgh	McNair
Nov. 4	W	Jacksonville	McNair
Nov. 12	L	Baltimore	McNair
Nov. 18	W	at Cincinnati	McNair
Nov. 25	L	Pittsburgh	McNair
Dec. 2	W	at Cleveland	McNair
Dec. 9	L	at Minnesota	McNair
Dec. 16	W	Green Bay	McNair
Dec. 22	W	at Oakland	McNair
Dec. 30	L	Cleveland	McNair
Jan. 6	L	Cincinnati	McNair

McNair (7-8), O'Donnell (0-1)

## YEAR-BY-YEAR STARTING QUARTERBACKS

## 2000 (13-3)

Date	W-L	Opponent	Starter		
Sept. 3	L	at Buffalo	McNair		
Sept. 10	W	Kansas City	McNair		
Sept. 24	W	at Pittsburgh	O'Donnell		
Oct. 1	W	N.Y. Giants	McNair		
Oct. 8	W	at Cincinnati	McNair		
Oct. 16	W	Jacksonville	McNair		
Oct. 22	W	at Baltimore	McNair		
Oct. 30	W	at Washington	McNair		
Nov. 5	W	Pittsburgh	McNair		
Nov. 12	L	Baltimore	McNair		
Nov. 19	W	Cleveland	McNair		
Nov. 26	L	at Jacksonville	McNair		
Dec. 3	W	at Philadelphia	McNair		
Dec. 10	W	Cincinnati	McNair		
Dec. 17	W	at Cleveland	McNair		
Dec. 25	W	Dallas	McNair		
Division	Divisional				
Jan. 7	L(P)	Baltimore	McNair		

McNair (12-3, 0-1), O'Donnell (1-0)

## 1999 (13-3)

,000 (				
Date	W-L	Opponent	Starter	
Sept. 12	W	Cincinnati	McNair	
Sept. 19	W	Cleveland	O'Donnell	
Sept. 26	W	at Jacksonville	O'Donnell	
Oct. 3	L	at San Francisco	O'Donnell	
Oct. 10	W	Baltimore	O'Donnell	
Oct. 17	W	at New Orleans	O'Donnell	
Oct. 31	W	St. Louis	McNair	
Nov. 7	L	at Miami	McNair	
Nov. 14	W	at Cincinnati	McNair	
Nov. 21	W	Pittsburgh	McNair	
Nov. 28	W	at Cleveland	McNair	
Dec. 5	L	at Baltimore	McNair	
Dec. 9	W	Oakland	McNair	
Dec. 19	W	Atlanta	McNair	
Dec. 26	W	Jacksonville	McNair	
Jan. 2	W	at Pittsburgh	McNair	
Wild Ca	rd			
Jan. 8	W (P)	Buffalo	McNair	
Division	al			
Jan. 16	W (P)	at Indianapolis	McNair	
AFC Championship				
Jan. 23	W (P)	at Jacksonville	McNair	
Super Bowl XXXIV				
Jan. 30	L (P)	St. Louis	McNair	
McNair (	(9-2, 3-	1), O'Donnell (4-	1)	

## 1998 (8-8)

Date	W-L	Opponent	Starter	
Sept. 6	W	at Cincinnati	McNair	
Sept. 13	L	San Diego	McNair	
Sept. 20	L	at New England	McNair	
Sept. 27	L	Jacksonville	McNair	
Oct. 11	W	at Baltimore	McNair	
Oct. 18	W	Cincinnati	McNair	
Oct. 25	L	Chicago	McNair	
Nov. 1	W	at Pittsburgh	McNair	
Nov. 8	W	at Tampa Bay	McNair	
Nov. 15	W	Pittsburgh	McNair	
Nov. 22	L	N.Y. Jets	McNair	
Nov. 29	L	at Seattle	McNair	
Dec. 6	W	Baltimore	McNair	
Dec. 13	W	at Jacksonville	McNair	
Dec. 20	L	at Green Bay	McNair	
Dec. 26	L	Minnesota	McNair	
McNair (8-8)				

## 1997 (8-8)

Date	W-L	Opponent	Starter
Aug. 31	W	Oakland	McNair
Sept. 7	L	at Miami	McNair
Sept. 21	L	Baltimore	McNair
Sept. 28	L	at Pittsburgh	McNair
Oct. 5	L	at Seattle	McNair
Oct. 12	W	Cincinnati	McNair
Oct. 19	W	Washington	McNair
Oct. 26	W	at Arizona	McNair
Nov. 2	L	Jacksonville	McNair
Nov. 9	W	N.Y. Giants	McNair
Nov. 16	L	at Jacksonville	McNair
Nov. 23	W	Buffalo	McNair
Nov. 27	W	at Dallas	McNair
Dec. 4	L	at Cincinnati	McNair
Dec. 14	L	at Baltimore	McNair
Dec. 21	W	Pittsburgh	McNair

McNair (8-8)

# 1996 (8-8)

Date	W-L	Opponent	Starter
Sept. 1	L	Kansas City	Chandler
Sept. 8	W	at Jacksonville	Chandler
Sept. 15	W	Baltimore	Chandler
Sept. 29	L	at Pittsburgh	Chandler
Oct. 6	W	at Cincinnati	Chandler
Oct. 13	W	at Atlanta	Chandler
Oct. 20	W	Pittsburgh	Chandler
Oct. 27	L	San Francisco	Chandler
Nov. 3	L	at Seattle	McNair
Nov. 10	W	at New Orleans	Chandler
Nov. 17	L	Miami	Chandler
Nov. 24	L	Carolina	Chandler
Dec. 1	W	N.Y. Jets	McNair
Dec. 8	L	Jacksonville	McNair
Dec. 15	L	Cincinnati	Chandler
Dec. 22	W	at Baltimore	McNair

Chandler (6-6), McNair (2-2)

## 1995 (7-9)

Date	W-L	Opponent	Starter
Sept. 3	W	at Jacksonville	Chandler
Sept. 10	L	Pittsburgh	Chandler
Sept. 17	L	Cleveland	Furrer
Sept. 24	W	at Cincinnati	Chandler
Oct. 1	L	Jacksonville	Chandler
Oct. 8	L	at Minnesota	Chandler
Oct. 22	L	at Chicago	Chandler
Oct. 29	W	Tampa Bay	Chandler
Nov. 5	W	at Cleveland	Chandler
Nov. 12	L	Cincinnati	Chandler
Nov. 19	L	at Kansas City	Chandler
Nov. 26	W	Denver	Chandler
Dec. 3	L	at Pittsburgh	Chandler
Dec. 10	L	Detroit	Chandler
Dec. 17	W	N.Y. Jets	McNair
Dec. 24	W	Buffalo	McNair

Chandler (5-8), McNair (2-0), Furrer (0-1)

## 1994 (2-14)

Date	W-L	Opponent	Starter
Sept. 4	L	at Indianapolis	Carlson
Sept. 11	L	at Dallas	Richardson
Sept. 18	L	Buffalo	Richardson
Sept. 25	W	Cincinnati	Carlson
Oct. 3	L	at Pittsburgh	Carlson
Oct. 13	L	Cleveland	Richardson
Oct. 24	L	at Philadelphia	Carlson
Oct. 30	L	at L.A. Raiders	Tolliver
Nov 6	- 1	Pittshurah	Carlson

Nov. 13	L	at Cincinnati	Tolliver
Nov. 21	L	N.Y. Giants	Tolliver
Nov. 27	L	at Cleveland	Tolliver
Dec. 4	L	Arizona	Tolliver
Dec. 11	L	Seattle	Tolliver
Dec. 18	L	at Kansas City	Tolliver
Dec. 24	W	N.Y. Jets	Richardson

Tolliver (0-7), Carlson (1-4), Richardson (1-3)

#### 1993 (12-4) Date W-I

	Date	W-L	Opponent	Starter
	Sept. 5	L	at New Orleans	Moon
	Sept. 12	W	Kansas City	Moon
	Sept. 19	L	at San Diego	Moon
	Sept. 26	L	L.A. Rams	Moon
	Oct. 11	L	at Buffalo	Moon
	Oct. 17	W	at New England	Carlson
	Oct. 24	W	Cincinnati	Moon
	Nov. 7	W	Seattle	Moon
	Nov. 14	W	at Cincinnati	Moon
	Nov. 21	W	at Cleveland	Moon
	Nov. 28	W	Pittsburgh	Moon
	Dec. 5	W	Atlanta	Moon
	Dec. 12	W	Cleveland	Moon
	Dec. 19	W	at Pittsburgh	Moon
	Dec. 25	W	at San Francisco	Moon
	Jan. 2	W	N.Y. Jets	Carlson
Divisional				
	Jan. 16	L (P)	Kansas City	Moon
	Moon (1	0-4, 0-	1), Carlson (2-0)	

## 1992 (10-6)

Date	W-L	Opponent	Starter		
Sept. 6	L	Pittsburgh	Moon		
Sept. 13	W	at Indianapolis	Moon		
Sept. 20	W	Kansas City	Moon		
Sept. 27	W	San Diego	Moon		
Oct. 11	W	at Cincinnati	Moon		
Oct. 18	L	at Denver	Moon		
Oct. 25	W	Cincinnati	Moon		
Nov. 1	L	at Pittsburgh	Moon		
Nov. 8	L	Cleveland	Moon		
Nov. 15	W	at Minnesota	Moon		
Nov. 22	L	at Miami	Carlson		
Nov. 26	W	at Detroit	Carlson		
Dec. 7	W	Chicago	Carlson		
Dec. 13	L	Green Bay	Carlson		
Dec. 20	W	at Cleveland	Carlson		
Dec. 27	W	Buffalo	Carlson		
Wild Card					
Jan. 3	L (P)	at Buffalo	Moon		
Moon (6-4, 0-1), Carlson (4-2)					

## 1991 (11-5)

Date	W-L	Opponent	Starter
Sept. 1	W	L.A. Raiders	Moon
Sept. 8	W	at Cincinnati	Moon
Sept. 16	W	Kansas City	Moon
Sept. 22	L	at New England	Moon
Oct. 6	W	Denver	Moon
Oct. 13	W	at N.Y. Jets	Moon
Oct. 20	W	at Miami	Moon
Oct. 27	W	Cincinnati	Moon
Nov. 3	L	at Washington	Moon
Nov. 10	W	Dallas	Moon
Nov. 17	W	Cleveland	Moon
Nov. 24	L	at Pittsburgh	Moon
Dec. 2	L	Philadelphia	Moon
Dec. 8	W	Pittsburgh	Moon
Dec. 15	W	at Cleveland	Moon
Dec. 21	L	at N.Y. Giants	Moon

# YEAR-BY-YEAR STARTING QUARTERBACKS

Wild Ca	ard			
Dec. 29	W (P)	N.Y. Jets	Moon	
Divisio	nal			
Jan. 4	L (P)	at Denver	Moon	
Moon (11-5, 1-1)				

## 1990 (9-7)

Date	W-L	Opponent	Starter
Sept. 9	L	at Atlanta	Moon
Sept. 16	L	at Pittsburgh	Moon
Sept. 23	W	Indianapolis	Moon
Sept. 30	W	at San Diego	Moon
Oct. 7	L	San Francisco	Moon
Oct. 14	W	Cincinnati	Moon
Oct. 21	W	New Orleans	Moon
Oct. 28	L	N.Y. Jets	Moon
Nov. 4	L	at L.A. Rams	Moon
Nov. 18	W	at Cleveland	Moon
Nov. 25	W	Buffalo	Moon
Dec. 2	L	at Seattle	Moon
Dec. 9	W	Cleveland	Moon
Dec. 16	W	at Kansas City	Moon
Dec. 23	L	at Cincinnati	Moon
Dec. 30	W	Pittsburgh	Carlson
Wild Cal	rd		
Jan. 6	L (P)	at Cincinnati	Carlson

Moon (8-7), Carlson (1-0, 0-1)

## 1989 (9-7)

Date	W-L	Opponent	Starter	
Sept. 10	L	at Minnesota	Moon	
Sept. 17	W	at San Diego	Moon	
Sept. 24	L	Buffalo	Moon	
Oct. 1	W	Miami	Moon	
Oct. 8	L	at New England	Moon	
Oct. 15	W	at Chicago	Moon	
Oct. 22	W	Pittsburgh	Moon	
Oct. 29	L	at Cleveland	Moon	
Nov. 5	W	Detroit	Moon	
Nov. 13	W	Cincinnati	Moon	
Nov. 19	W	L.A. Raiders	Moon	
Nov. 26	L	at Kansas City	Moon	
Dec. 3	W	at Pittsburgh	Moon	
Dec. 10	W	Tampa Bay	Moon	
Dec. 17	L	at Cincinnati	Moon	
Dec. 23	L	Cleveland	Moon	
Wild Card				
Dec. 31	L(P)	Pittsburgh	Moon	
Moon (9-7 0-1)				

Moon (9-7, 0-1)

## 1988 (10-6)

1000 (10 0)					
Date	W-L	Opponent	Starter		
Sept. 4	W	at Indianapolis	Moon		
Sept. 11	W	L.A. Raiders	Carlson		
Sept. 18	L	at N.Y. Jets	Carlson		
Sept. 25	W	New England	Carlson		
Oct. 2	L	at Philadelphia	Carlson		
Oct. 9	W	Kansas City	Carlson		
Oct. 16	W	at Pittsburgh	Moon		
Oct. 23	L	at Cincinnati	Moon		
Oct. 30	W	Washington	Moon		
Nov. 7	W	Cleveland	Moon		
Nov. 13	L	at Seattle	Moon		
Nov. 20	W	Phoenix	Moon		
Nov. 24	W	at Dallas	Moon		
Dec. 4	L	Pittsburgh	Moon		
Dec. 11	W	Cincinnati	Moon		
Dec. 18	L	at Cleveland	Moon		
Wild Card					
Dec. 24	W (P)	at Cleveland	Moon		
Division	al				
Jan. 1	L(P)	at Buffalo	Moon		

Moon (7-4, 1-1), Carlson (3-2)

#### 1987 (9-6)

1001 (0 0)				
Date	W-L	Opponent	Starter	
Sept. 13	W	L.A. Rams	Moon	
Sept. 20	L	at Buffalo	Moon	
Oct. 4	W	at Denver	Pease	
Oct. 11	W	at Cleveland	Pease	
Oct. 18	L	New England	Pease	
Oct. 25	W	Atlanta	Moon	
Nov. 1	W	at Cincinnati	Moon	
Nov. 8	L	at San Francisco	Moon	
Nov. 15	W	at Pittsburgh	Moon	
Nov. 22	L	Cleveland	Moon	
Nov. 29	L	at Indianapolis	Moon	
Dec. 6	W	San Diego	Moon	
Dec. 13	L	at New Orleans	Moon	
Dec. 20	W	Pittsburgh	Moon	
Dec. 27	W	Cincinnati	Moon	
Wild Card				
Jan. 3	W (P)	Seattle	Moon	
Divisional				
Jan. 10	L (P)	at Denver	Moon	
Moon (7-5, 1-1), Pease (2-1)				

## 1986 (5-11)

Date	W-L	Opponent	Starter
Sept. 7	W	at Green Bay	Moon
Sept. 14	L	Cleveland	Moon
Sept. 21	L	at Kansas City	Moon
Sept. 28	L	Pittsburgh	Moon
Oct. 5	L	at Detroit	Moon
Oct. 12	L	Chicago	Moon
Oct. 19	L	at Cincinnati	Moon
Oct. 26	L	L.A. Raiders	Moon
Nov. 2	L	at Miami	Moon
Nov. 9	W	Cincinnati	Moon
Nov. 16	L	at Pittsburgh	Moon
Nov. 23	W	Indianapolis	Moon
Nov. 30	L	at Cleveland	Moon
Dec. 7	L	at San Diego	Luck
Dec. 14	W	Minnesota	Moon
Dec. 21	W	Buffalo	Moon
Moon (5-10), Luck (0-1)			

1985 (5-11)

Date	W-L	Opponent	Starter	
Sept. 8	W	Miami	Moon	
Sept. 15	L	at Washington	Moon	
Sept. 22	L	at Pittsburgh	Moon	
Sept. 29	L	Dallas	Moon	
Oct. 6	L	at Denver	Moon	
Oct. 13	L	Cleveland	Moon	
Oct. 20	W	Cincinnati	Moon	
Oct. 27	W	at St. Louis	Moon	
Nov. 3	W	Kansas City	Moon	
Nov. 10	L	at Buffalo	Moon	
Nov. 17	L	Pittsburgh	Moon	
Nov. 24	W	San Diego	Luck	
Dec. 1	L	at Cincinnati	Luck	
Dec. 8	L	N.Y. Giants	Moon	
Dec. 15	L	at Cleveland	Moon	
Dec. 22	L	at Indianapolis	Moon	
Moon (4-10), Luck (1-1)				

10011 (4-10), Luck (1-1)

## 1984 (3-13)

Date	W-L	Opponent	Starter
Sept. 2	L	L.A. Raiders	Moon
Sept. 9	L	Indianapolis	Moon
Sept. 16	L	at San Diego	Moon
Sept. 23	L	at Atlanta	Moon

Moon (3-13)

# 1983 (2-14)

Date	W-L	Opponent	Starter	
Sept. 4	L	Green Bay	Manning	
Sept. 11	L	at L.A. Raiders	Manning	
Sept. 18	L	Pittsburgh	Manning	
Sept. 25	L	at Buffalo	Nielsen	
Oct. 2	L	at Pittsburgh	Nielsen	
Oct. 9	L	Denver	Nielsen	
Oct. 16	L	at Minnesota	Nielsen	
Oct. 23	L	Kansas City	Nielsen	
Oct. 30	L	at Cleveland	Nielsen	
Nov. 6	L	Cincinnati	Nielsen	
Nov. 13	W	Detroit	Luck	
Nov. 20	L	at Cincinnati	Luck	
Nov. 27	L	at Tampa Bay	Luck	
Dec. 4	L	Miami	Luck	
Dec. 11	W	Cleveland	Luck	
Dec. 18	L	at Baltimore	Luck	
Mieleen	(0.7)	Luck (2.4) Monn	in a (0.2)	

Nielsen (0-7), Luck (2-4), Manning (0-3)

## 1982 (1-8)

Date	W-L	Opponent	Starter
Sept. 12	L	at Cincinnati	Nielsen
Sept. 19	W	Seattle	Nielsen
Nov. 21	L	Pittsburgh	Nielsen
Nov. 28	L	at New England	Manning
Dec. 5	L	at N.Y. Giants	Manning
Dec. 13	L	Dallas	Manning
Dec. 19	L	at Philadelphia	Manning
Dec. 26	L	Cleveland	Manning
<u>Jan. 2</u>	L	Cincinnati	Nielsen
Sept. 19 Nov. 21 Nov. 28 Dec. 5 Dec. 13 Dec. 19 Dec. 26	W L L L	Seattle Pittsburgh at New England at N.Y. Giants Dallas at Philadelphia Cleveland	Nielsen Nielsen Manning Manning Manning Manning Manning

Nielsen (1-3), Manning (0-5)

## 1981 (7-9)

	٠,		
Date	W-L	Opponent	Starter
Sept. 6	W	at L.A. Rams	Stabler
Sept. 13	W	at Cleveland	Stabler
Sept. 20	L	Miami	Stabler
Sept. 27	L	at N.Y. Jets	Stabler
Oct. 4	W	Cincinnati	Stabler
Oct. 11	W	Seattle	Stabler
Oct. 18	L	at New England	Stabler
Oct. 26	L	at Pittsburgh	Stabler
Nov. 1	L	at Cincinnati	Stabler
Nov. 8	W	Oakland	Reaves
Nov. 15	L	at Kansas City	Reaves
Nov. 22	L	New Orleans	Stabler
Nov. 29	L	Atlanta	Stabler
Dec. 3	W	Cleveland	Stabler
Dec. 13	L	at San Francisco	Nielsen
Dec. 20	W	Pittsburgh	Nielsen
Stahler (	(5-7)	Reaves (1-1) Nie	Isan (1-1)

**Stabler (5-7), Reaves (1-1), Nielsen (1-1)** 

## 1980 (11-5)

1300 (	110)			
Date	W-L	Opponent	Starter	
Sept. 7	L	at Pittsburgh	Stabler	
Sept.15	W	at Cleveland	Stabler	

## YEAR-BY-YEAR STARTING QUARTERBACKS

Sept. 21	W	Baltimore	Stabler	
Sept. 28	W	at Cincinnati	Stabler	
Oct. 5	L	Seattle	Stabler	
Oct. 12	L	at Kansas City	Stabler	
Oct. 19	W	Tampa Bay	Stabler	
Oct. 26	W	Cincinnati	Stabler	
Nov. 2	W	at Denver	Stabler	
Nov. 10	W	New England	Stabler	
Nov. 16	W	at Chicago	Stabler	
Nov. 23	L	at N.Y. Jets	Stabler	
Nov. 30	L	Cleveland	Stabler	
Dec. 4	W	Pittsburgh	Stabler	
Dec. 14	W	at Green Bay	Stabler	
Dec. 21	W	Minnesota	Stabler	
Wild Card				
Dec. 28	L (P)	at Oakland	Stabler	
Stabler (11-5, 0-1)				

## 1979 (11-5)

1373 (11-3)				
Date	W-L	Opponent	Starter	
Sept. 2	W	at Washington	Pastorini	
Sept. 9	L	at Pittsburgh	Pastorini	
Sept. 16	W	Kansas City	Nielsen	
Sept. 23	W	at Cincinnati	Pastorini	
Sept. 30	W	Cleveland	Pastorini	
Oct. 7	L	St. Louis	Pastorini	
Oct. 14	W	at Baltimore	Pastorini	
Oct. 21	L	at Seattle	Pastorini	
Oct. 28	W	N.Y. Jets	Pastorini	
Nov. 5	W	at Miami	Pastorini	
Nov. 11	W	Oakland	Pastorini	
Nov. 18	W	Cincinnati	Pastorini	
Nov. 22	W	at Dallas	Pastorini	
Dec. 2	L	at Cleveland	Pastorini	
Dec. 10	W	Pittsburgh	Pastorini	
Dec. 16	L	Philadelphia	Pastorini	
Wild Cal	rd			
Dec. 23	W (P)	Denver	Pastorini	
Division	al			
Dec. 29	W (P)	at San Diego	Nielsen	
AFC Championship				
Jan. 6	L (P)	at Pittsburgh	Pastorini	
Pastorini (10-5, 1-1), Nielsen (1-0, 1-0)				
AFC Championship Jan. 6 L (P) at Pittsburgh Pastorini				

## 1978 (10-6)

1373 (10 0)				
Date	W-L	Opponent	Starter	
Sept. 3	L	at Atlanta	Pastorini	
Sept. 10	W	at Kansas City	Pastorini	
Sept. 17	W	San Francisco	Pastorini	
Sept. 24	L	L.A. Rams	Pastorini	
Oct. 1	W	at Cleveland	Pastorini	
Oct. 8	L	at Oakland	Pastorini	
Oct. 15	W	Buffalo	Pastorini	
Oct. 23	W	at Pittsburgh	Pastorini	
Oct. 29	L	at Cincinnati	Pastorini	
Nov. 5	W	Cleveland	Pastorini	
Nov. 12	W	at New England	Pastorini	
Nov. 20	W	Miami	Pastorini	
Nov. 26	W	Cincinnati	Pastorini	
Dec. 3	L	Pittsburgh	Pastorini	
Dec. 10	W	at New Orleans	Pastorini	
Dec. 17	L	San Diego	Pastorini	
Wild Ca	rd			
Dec. 24	W (P)	at Miami	Pastorini	
Divisional				
Dec. 31	W (P)	at New England	Pastorini	
AFC Championship				
Jan. 7	L(P)	at Pittsburgh	Pastorini	
Pastorini (10-6, 2-1)				

## 1977 (8-6)

Date	W-L	Opponent	Starter
Sept. 18	W	N.Y. Jets	Pastorini
Sept. 25	W	at Green Bay	Pastorini
Oct. 2	L	at Miami	Pastorini
Oct. 9	W	Pittsburgh	Pastorini
Oct. 16	L	Cleveland	Hadl
Oct. 23	L	at Pittsburgh	Pastorini
Oct. 30	L	at Cincinnati	Hadl
Nov. 6	W	Chicago	Pastorini
Nov. 13	L	at Oakland	Pastorini
Nov. 20	W	at Seattle	Pastorini
Nov. 27	W	Kansas City	Pastorini
Dec. 4	L	Denver	Pastorini
Dec. 11	W	at Cleveland	Pastorini
Dec. 18	W	Cincinnati	Pastorini

Pastorini (8-4), Hadl (0-2)

# 1976 (5-9) Date W-I

Date	W-L	Opponent	Starter
Sept. 12	W	Tampa Bay	Pastorini
Sept. 19	W	at Buffalo	Pastorini
Sept. 26	L	Oakland	Pastorini
Oct. 3	W	at New Orleans	Pastorini
Oct. 10	W	Denver	Pastorini
Oct. 17	L	at San Diego	Pastorini
Oct. 24	L	Cincinnati	Pastorini
Nov. 1	L	at Baltimore	Pastorini
Nov. 7	L	Cleveland	Pastorini
Nov. 14	L	at Cincinnati	Hadl
Nov. 21	L	at Pittsburgh	Hadl
Nov. 28	W	Atlanta	Hadl
Dec. 5	L	at Cleveland	Hadl
Dec. 11	L	Pittsburgh	Pastorini
Pastorini (4-6), Hadl (1-3)			

#### 1975 (10-4)

	,		
Date	W-L	Opponent	Starter
Sept. 21	W	at New England	Pastorini
Sept. 28	W	San Diego	Pastorini
Oct. 5	L	Cincinnati	Pastorini
Oct. 12	W	at Cleveland	Pastorini
Oct. 19	W	Washington	Pastorini
Oct. 26	W	Detroit	Pastorini
Nov. 2	W	at Kansas City	Pastorini
Nov. 9	L	at Pittsburgh	Pastorini
Nov. 16	W	Miami	Pastorini
Nov. 24	L	Pittsburgh	Pastorini
Nov. 30	L	at Cincinnati	Pastorini
Dec. 7	W	at San Francisco	Pastorini
Dec. 14	W	at Oakland	Pastorini
Dec. 21	W	Cleveland	Pastorini

Pastorini (10-4)

## 1974 (7-7)

Date	W-L	Opponent	Starter
Sept. 15	W	San Diego	Dickey
Sept. 22	L	at Cleveland	Dickey
Sept. 29	L	Kansas City	Dickey
Oct. 6	L	Pittsburgh	Dickey
Oct. 13	L	at Minnesota	Pastorini
Oct. 20	L	St. Louis	Pastorini
Oct. 27	W	at Cincinnati	Pastorini
Nov. 3	W	at N.Y. Jets	Pastorini
Nov. 10	W	at Buffalo	Pastorini
Nov. 17	W	Cincinnati	Pastorini
Nov. 24	L	Dallas	Pastorini
Dec. 1	W	at Pittsburgh	Pastorini
Dec. 8	L	at Denver	Pastorini
Dec. 15	W	Cleveland	Pastorini

1973 (1-13)

Date	W-L	Opponent	Starter	
Sept. 16	L	at N.Y. Giants	Pastorini	
Sept. 23	L	at Cincinnati	Pastorini	
Sept. 30	L	Pittsburgh	Pastorini	
Oct. 7	L	L.A. Rams	Pastorini	
Oct. 14	L	Denver	Pastorini	
Oct. 21	L	at Cleveland	Pastorini	
Oct. 28	L	at Chicago	Pastorini	
Nov. 4	W	at Baltimore	Dickey	
Nov. 11	L	Cleveland	Dickey	
Nov. 18	L	at Kansas City	Dickey	
Nov. 25	L	New England	Dickey	
Dec. 2	L	Oakland	Pastorini	
Dec. 9	L	at Pittsburgh	Pastorini	
Dec. 16	L	Cincinnati	Pastorini	
n				

Pastorini (0-10), Dickey (1-3)

## 1972 (1-13)

Date	W-L	Opponent	Starter
Sept. 17	L	at Denver	Pastorini
Sept. 24	L	at Miami	Pastorini
Oct. 1	W	N.Y. Jets	Pastorini
Oct. 9	L	Oakland	Pastorini
Oct. 15	L	at Pittsburgh	Pastorini
Oct. 22	L	Cleveland	Pastorini
Oct. 29	L	at Cincinnati	Pastorini
Nov. 5	L	at Cleveland	Pastorini
Nov. 12	L	Philadelphia	Pastorini
Nov. 19	L	Green Bay	Pastorini
Nov. 26	L	at San Diego	Pastorini
Dec. 3	L	at Atlanta	Pastorini
Dec. 10	L	Pittsburgh	Pastorini
Dec. 17	L	Cincinnati	Nix
Doctorini (4.42) Niv (0.4)			

Pastorini (1-12), Nix (0-1)

## 1971 (4-9-1)

Date	W-L	Opponent	Starter
Sept. 19	L	at Cleveland	Johnson
Sept. 26	L	Kansas City	Johnson
Oct. 3	Т	New Orleans	Dickey
Oct. 10	L	at Washington	Johnson
Oct. 17	L	Detroit	Pastorini
Oct. 24	L	at Pittsburgh	Pastorini
Oct. 31	W	Cincinnati	Pastorini
Nov. 7	L	at New England	Pastorini
Nov. 14	L	at Oakland	Dickey
Nov. 21	L	at Cincinnati	Pastorini
Nov. 28	L	Cleveland	Johnson
Dec. 5	W	Pittsburgh	Pastorini
Dec. 12	W	at Buffalo	Pastorini
Dec. 19	W	San Diego	Pastorini
lahnaar	(0.4)	Doctorini (4.4)	Dielsey (0 4 4)

Johnson (0-4), Pastorini (4-4), Dickey (0-1-1)

## 1970 (3-10-1)

Date	W-L	Opponent	Starter
Sept. 20	W	at Pittsburgh	Johnson
Sept. 27	L	Miami	Johnson
Oct. 4	W	at Cincinnati	Johnson
Oct. 11	L	Baltimore	Johnson
Oct. 18	L	Pittsburgh	Johnson
Oct. 25	Т	at San Diego	Hadl
Nov. 1	L	at St. Louis	Rhome
Nov. 8	L	at Kansas City	Johnson
Nov. 15	L	San Francisco	Johnson
Nov. 22	L	at Cleveland	Johnson
Nov. 29	W	Denver	Johnson
Dec. 7	L	Cleveland	Johnson
Dec. 13	L	Cincinnati	Rhome
Dec. 20	L	at Dallas	Rhome
lohnsor	(3-7)	Phome (0-3) H	adl (0-0-1)

Johnson (3-7), Rhome (0-3), Hadl (0-0-1)

Pastorini (6-4), Dickey (1-3)

# YEAR-BY-YEAR STARTING QUARTERBACKS

## 1969 (6-6-2)

Date	W-L	Opponent	Starter
Sept.14	L	at Oakland	Beathard
Sept. 21	W	at Buffalo	Beathard
Sept. 28	W	Miami	Beathard
Oct. 5	W	Buffalo	Beathard
Oct. 12	L	at Kansas City	Beathard
Oct. 20	L	at N.Y. Jets	Beathard
Oct. 26	W	Denver	Beathard
Nov. 2	L	at Boston	Beathard
Nov. 9	Т	Cincinnati	Trull
Nov. 16	Т	at Denver	Trull
Nov. 23	W	at Miami	Beathard
Nov. 27	L	San Diego	Beathard
Dec. 6	L	N.Y. Jets	Trull
Dec. 14	W	Boston	Beathard
Playoff			
Dec. 21	L (P)	at Oakland	Beathard

Beathard (6-5, 0-1), Trull (0-1-2)

## 1968 (7-7)

1500 (1-1)			
Date	W-L	Opponent	Starter
Sept. 9	L	Kansas City	Beathard
Sept. 14	W	at Miami	Beathard
Sept. 21	L	at San Diego	Beathard
Sept. 29	L	Oakland	Beathard
Oct. 6	L	Miami	Davis
Oct. 13	W	at Boston	Davis
Oct. 20	L	N.Y. Jets	Davis
Oct. 27	W	at Buffalo	Trull
Nov. 3	W	at Cincinnati	Trull
Nov. 10	L	at N.Y. Jets	Trull
Nov. 17	W	Denver	Beathard
Nov. 28	L	at Kansas City	Beathard
Dec. 7	W	Buffalo	Beathard
Dec. 15	W	Boston	Trull

Beathard (3-4), Trull (3-1), Davis (1-2)

## 1967 (9-4-1)

Date	W-L	Opponent	Starter	
Sept. 9	L	Kansas City	Lee	
Sept. 17	W	at Buffalo	Lee	
Sept. 24	L	at San Diego	Lee	
Oct. 1	W	Denver	Beathard	
Oct. 15	Т	at N.Y. Jets	Davis	
Oct. 22	W	at Kansas City	Davis	
Oct.29	W	Buffalo	Beathard	
Nov. 5	L	at Boston	Beathard	
Nov. 12	W	at Denver	Beathard	
Nov. 26	W	Boston	Beathard	
Dec. 3	W	Miami	Beathard	
Dec. 10	L	Oakland	Beathard	
Dec. 16	W	San Diego	Beathard	
Dec. 23	W	at Miami	Beathard	
AFL Championship				
Dec. 31	L (P)	at Oakland	Beathard	
Beathard (7-2, 0-1), Lee (1-2), Davis (1-0-1)				

1966 (3-11)

W-L	Opponent	Starter
W	Denver	Blanda
W	Oakland	Blanda
L	at N.Y. Jets	Blanda
L	at Buffalo	Blanda
L	at Denver	Blanda
W	N.Y. Jets	Blanda
L	Miami	Blanda
L	at Kansas City	Blanda
L	at Oakland	Trull
L	at Boston	Trull
L	Buffalo	Trull
	W W L L W L	W Denver W Oakland L at N.Y. Jets L at Buffalo L at Denver W N.Y. Jets L Miami L at Kansas City L at Oakland L at Boston

Dec. 4	L	San Diego	Trull	
Dec. 11	L	Boston	Humphrey	
Dec. 18	L	at Miami	Trull	
Blanda (3-5), Trull (0-5), Humphrey (0-1)				

## 1965 (4-10)

1905 (4-10)			
Date	W-L	Opponent	Starter
Sept. 12	W	N.Y. Jets	Blanda
Sept. 19	W	Boston	Blanda
Sept. 26	L	at Oakland	Blanda
Oct. 3	L	at San Diego	Blanda
Oct. 17	L	at Denver	Blanda
Oct. 24	W	Kansas City	Trull
Oct. 31	W	at Buffalo	Trull
Nov. 7	L	Oakland	Blanda
Nov. 14	L	Denver	Blanda
Nov. 21	L	at N.Y. Jets	Blanda
Nov. 28	L	at Kansas City	Blanda
Dec. 5	L	Buffalo	Blanda
Dec. 12	L	San Diego	Trull
Dec. 18	L	at Boston	Blanda
Blanda (2-9), Trull (2-1)			

1964 (4-10)

100 1 (1 10)				
Date	W-L	Opponent	Starter	
Sept. 12	L	at San Diego	Blanda	
Sept. 19	W	Oakland	Blanda	
Sept. 27	W	at Denver	Blanda	
Oct. 4	L	at Kansas City	Blanda	
Oct. 11	L	Buffalo	Blanda	
Oct. 17	L	at N.Y. Jets	Blanda	
Oct. 25	L	San Diego	Blanda	
Nov. 1	L	at Buffalo	Blanda	
Nov. 6	L	at Boston	Blanda	
Nov. 15	L	at Oakland	Blanda	
Nov. 22	L	Kansas City	Trull	
Nov. 29	L	Boston	Blanda	
Dec. 13	W	N.Y. Jets	Blanda	
Dec. 20	W	Denver	Blanda	

Blanda (4-9), Trull (0-1)

## 1963 (6-8)

( )				
W-L	Opponent	Starter		
L	Oakland	Blanda		
W	Denver	Blanda		
L	at N.Y. Jets	Blanda		
W	Buffalo	Blanda		
L	Kansas City	Blanda		
W	Denver	Blanda		
W	Buffalo	Blanda		
W	Kansas City	Blanda		
L	at Boston	Blanda		
W	N.Y. Jets	Blanda		
L	at San Diego	Blanda		
L	Boston	Blanda		
L	San Diego	Lee		
L	at Oakland	Blanda		
	L W L W W W L W	L Oakland W Denver L at N.Y. Jets W Buffalo L Kansas City W Denver W Buffalo W Kansas City L at Boston W N.Y. Jets L at San Diego L San Diego		

Blanda (6-7), Lee (0-1)

## 1962 (11-3)

Date	W-L	Opponent	Starter	
Sept. 9	W	at Buffalo	Blanda	
Sept. 16	L	at Boston	Blanda	
Sept. 23	W	at San Diego	Blanda	
Oct. 7	W	Buffalo	Blanda	
Oct. 14	W	N.Y. Titans	Blanda	
Oct. 21	L	at Denver	Blanda	
Oct. 28	L	Dallas	Blanda	
Nov. 4	W	at Dallas	Blanda	
Nov. 11	W	at Oakland	Blanda	
Nov 18	۱۸/	Roston	Rlanda	

Nov. 25	W	San Diego	Blanda
Dec. 2	W	Denver	Blanda
Dec. 9	W	Oakland	Blanda
Dec. 15	W	at N.Y. Titans	Blanda
AFL Cha			
Dec. 23	L(P)	Dallas	Blanda
Blanda (	11-3,	0-1)	

## 1961 (10-3-1)

Date	W-L	Opponent	Starter						
Sept. 9	W	Oakland	Blanda						
Sept. 24	L	at San Diego	Blanda						
Oct. 1	L	at Dallas	Blanda						
Oct. 8	L	Buffalo	Lee						
Oct. 13	Т	at Boston	Lee						
Oct. 22	W	Dallas	Lee						
Oct. 29	W	at Buffalo	Blanda						
Nov. 5	W	at Denver	Blanda						
Nov. 12	W	Boston	Blanda						
Nov. 19	W	N.Y. Titans	Blanda						
Nov. 26	W	Denver	Blanda						
Dec. 3	W	San Diego	Blanda						
Dec. 10	W	at N.Y. Titans	Blanda						
Dec. 17	W	at Oakland	Blanda						
Sept. 9 W Oakland Blanda Sept. 24 L at San Diego Blanda Oct. 1 L at Dallas Blanda Oct. 8 L Buffalo Lee Oct. 13 T at Boston Lee Oct. 22 W Dallas Lee Oct. 29 W at Buffalo Blanda Nov. 5 W at Denver Blanda Nov. 12 W Boston Blanda Nov. 19 W N.Y. Titans Blanda Nov. 26 W Denver Blanda Dec. 3 W San Diego Blanda Dec. 10 W at N.Y. Titans Blanda									
Dec. 10 W at N.Y. Titans Blanda Dec. 17 W at Oakland Blanda  AFL Championship Dec. 24 W (P) at San Diego Blanda									
Blanda (	9-2, 1	-0), Lee (1-1-1)							

1960 (10-4)

1300 (	. U Ŧ <i>j</i>		
Date	W-L	Opponent	Starter
Sept. 11	W	at Oakland	Blanda
Sept. 18	W	L.A. Chargers	Blanda
Sept. 25	L	Oakland	Blanda
Oct. 9	W	N.Y. Titans	Blanda
Oct. 16	W	Dallas	Blanda
Oct. 23	W	at N.Y. Titans	Blanda
Oct. 30	L	at Buffalo	Blanda
Nov. 6	W	at Denver	Blanda
Nov. 13	L	at L.A. Chargers	Blanda
Nov. 20	W	Denver	Lee
Nov. 25	W	at Boston	Lee
Dec. 4	L	at Dallas	Lee
Dec. 11	W	Buffalo	Blanda
Dec. 18	W	Boston	Blanda
AFL Cha	ampio	nship	
Jan. 1	W (P)	L.A. Chargers	Blanda
Blanda (	8-3, 1	-0), Lee (2-1)	

## **ALL-TIME ALL-PRO SELECTIONS**

#### **AFL ALL-PRO**

1960 George Blanda, QB (Honorable Mention, UPI)

Billy Cannon, RB (Second Team, UPI, OF)

Mike Dukes, LB (First Team, UPI)

Don Floyd, DE (Honorable Mention, UPI)

Bill Groman, E (First Team, UPI, OF)

Charlie Hennigan, RB (Honorable Mention, UPI)

Al Jamison, T (First Team, AP, Second Team OF)

Mark Johnston, S (First Team, AP, Second Team, UPI, OF)

Rich Michael, T (First Team, UPI, OF)

Dennit Morris, LB (Second Team OF, Honorable Mention, UPI)

Jim Norton, S (Honorable Mention, UPI)

Hugh Pitts, LB (Honorable Mention, UPI)

Dave Smith, (First Team, AP, UPI, OF)

Julian Spence, CB (First Team, UPI)

Orville Trask, DT (Second Team, UPI, OF) Fred Wallner, T (Honorable Mention, UPI)

1961 Tony Banfield, CB (First Team, AP, UPI, OF, SN, Second Team, NY)

George Blanda, QB (First Team, AP, UPI, OF, SN, NY)

Billy Cannon, HB (First Team, AP, UPI, OF, SN, NY)

Don Floyd, DE (First Team, OF)

Bill Groman, E (First Team, AP, SN, Second Team, UPI, NY)

Charlie Hennigan, E (First Team, AP, UPI, OF, SN, NY)

Ed Husmann, DT (Second Team, UPI, NY)

Al Jamison, T (First Team, AP, UPI, OF, SN, NY)

Mark Johnston, S (First Team, NY)

Jim Norton, S (Second Team, UPI, NY)

Bob Schmidt, C (Second Team, OF)

Bob Talamini, G (Second Team, OF, UPI)

Charley Tolar, FB (Second Team, UPI, OF)

1962 Tony Banfield, CB, (First Team, AP, UPI, OF)

George Blanda, QB (Second Team, AP, UPI)

Doug Cline, OLB (Second Team, AP UPI)

Don Floyd, DE (First Team, AP, UPI, OF)

Charlie Hennigan, E (First Team, AP, UPI, OF)

Ed Husmann, DT (First Team AP, UPI)

Al Jamison, T (First Team, AP, UPI)

Jim Norton, S (First Team, UPI, Second Team, AP)

Bob Schmidt, C (Second Team, AP, UPI)

Bob Talamini, G (First Team UPI, OF)

Charley Tolar, FB (Second Team, AP, UPI) 1963 Tony Banfield, CB (First Team, AP, UPI, OF, PF)

George Blanda, QB (Second Team, AP, NY)

Doug Cline, OLB (Second Team, AP, NY, UPI)

Don Floyd, DE (Second Team, NY)

Fred Glick, S (First Team, AP, UPI, OF, NEA, NY)

Charlie Hennigan, E (Second Team, NEA, NY, Honorable Mention, AP)

Ed Husmann, DT (Second Team, UPI)

Bobby Jancik, S (Second Team, NY, Honorable Mention, AP, UPI)

Rich Michael, T (Honorable Mention, UPI)

Bob Schmidt, C (Second Team, UPI, NEA)

Bob Talamini, G (First Team, AP, OF, NEA, NY, Second Team, UPI) Hogan Wharton, G (Honorable Mention, AP)

1964 Sonny Bishop, T (Second Team, UPI)

Sid Blanks, T (Second Team, UPI)

Don Floyd, DE (Second Team, UPI)

Fred Glick, S (First Team, OF, Second Team, NEA)

Charlie Hennigan, E (First Team, AP, UPI, NEA, OF, NY)

Pete Jaquess, CB (Second Team, AP)

Bob Talamini, G (First Team, NEA, OF, Second Team, AP, UPI, NY)

1965 Sonny Bishop, G (Second Team, NY)

Ode Burrell, RB (Second Team, NY)

Willie Frazier, TE (First Team, AP, UPI, OF, NEA, NY)

W.K. Hicks, CB (Second Team, AP, UPI, NY)

Bob Talamini, G (First Team, AP, UPI, OF, NY)

1966 Johnny Baker, OLB (Second Team, NEA) George Blanda, K (Second Team, NY)

Walter Suggs, T (Second Team, UPI, NEA)

Bob Talamini, G (First Team, OF, Second Team, UPI, NEA, NY)

1967 Miller Farr, CB (First Team, AP, UPI, NEA, SN, FN, NY, DE)

#### **LEGEND**

AP-**Associated Press** 

CP-College & Pro Football Newsweekly

DMN -**Dallas Morning News** 

DB -Dick Butkus Football Network

DE -**Detroit News** 

DH -Don Heinrich (Pro Football Scouts)

DP -Diet Pepsi Rookie Rookie of the Year

DZ -Paul Zimmerman (N.Y. Post, 1969 -78; Sports III., 1979-present)

FD-Football Digest

FI -NFL Films

FN -Football News

FO-Gordon Forbes, USA Today

FW-Pro Football Weekly

FX -Larry Fox, N.Y. Daily News

GN -**Gannett News Service** 

HF-Pro Football Hall of Fame

JT -Joe Theismann

NA-The National

NBC -NBC Sports.com

NEA -Newspaper Enterprise Association

NY -New York Daily News

OA-Bob Oates, L.A. Times

OF -Official AFL Team

PF-Pro Football Digest

PK -Peter King, Sports Illust.

RS-Pamela Robbins Scott

SI -Sports Illustrated

SN-The Sporting News

TP-Topps All-Pro Team

UPI -United Press International

USA -**USA Today** 

WA -Pro Football Writers of America

Hoyle Granger, RB (Second Team, AP, UPI, NEA)

Pat Holmes, DE (First Team, AP, UPI, NEA, FN, DE, Second Team, SN. NY)

Bobby Maples, C (Second Team, AP, UPI, NY)

Jim Norton, S (First Team, FN, DE, Second Team, AP, UPI, NY) Walter Suggs, T (First Team, SN, FN, Second Team, AP, UPI, NEA) Bob Talamini, G (First Team, AP, UPI, NEA, SN, FN, DE)

George Webster, OL (First Team, AP, UPI, NEA, SN, FN, NY, DE)

1968 Miller Farr, CB (First Team, PF, AP, UPI, NEA, SN, FN, NY, FW) Hoyle Granger, RB (Second Team, FN)

Ken Houston, S (Second Team, SN, NEA)

Alvin Reed, TE (First Team, SN, FN, NY, Second Team, AP, UPI) Walter Suggs, T (First Team, SN, Second Team, AP, UPI, NEA, FN) George Webster, OLB (First Team, PF, WA, AP, UPI, NEA, SN, FN, NY, FW)

1969 Elvin Bethea, DE (Second Team, UPI)

Sonny Bishop, G (Second Team, SN, Honorable Mention, UPI) Garland Boyette, MLB (Honorable Mention, UPI)

Miller Farr, CB (First Team, SN, Second Team, AP, UPI, NEA, NY,

Hoyle Granger, RB (Second Team, SI, Honorable Mention, UPI, PF) Ken Houston, S (First Team, NY, SI, Second Team, AP, UPI, SN,

## **ALL-TIME ALL-PRO SELECTIONS**

FN)

Alvin Reed, TE (First Team, SN, Second Team, AP, UPI, NEA, NY, SI, PF)

Tom Regner, G (Honorable Mention, UPI)

George Webster, OLB (First Team, WA, AP, UPI, NEA, SN, NY, SI, PF, Second Team, HF, NEA)

Walter Suggs, T (Second Team, AP, UPI, NEA, NY)

## **NFL ALL-PRO**

1970 Ken Houston, S (Second Team, NEA)

1971 Ken Houston, S (First Team, DZ, TP, FW, Second Team, WA, NEA, FN)

1972 Ken Houston, S (Second Team, WA, NEA)

1973 Elvin Bethea, DE (Second Team, NEA)

1975 Elvin Bethea, DE (First Team, FN, CP, Second Team, AP, NEA) Robert Brazile, OLB (First Team, DZ) Curley Culp, DT (First Team, AP, WA, NEA, NY, FW) Billy Johnson, KR (First Tean, FW, Second Team, FN)

1976 Robert Brazile, OLB (First Team, WA, FN, NY, Second Team, AP)

1977 Robert Brazile, OLB (First Team, NEA, Second Team, AP) Ken Burrough, WR (Second Team, AP, NEA) Curley Culp, DT (Second Team, NEA) Billy Johnson, KR (First Team, AP, WA, TP, NY, FX, CP, RS, FW)

1978 Elvin Bethea, DE (Second Team, NEA) Robert Brazile, OLB (First Team, AP, WA, NEA, CP, FW) Earl Campbell, RB (First Team, AP, WA, NEA, CP, DZ, NY, FX, FW) Curley Culp, DT (Second Team, AP, NEA)

1979 Elvin Bethea, DE (Second Team, AP)

Robert Brazile, OLB (First Team, AP, FW, NEA, WA) Earl Campbell, RB (First Team, AP, SN, FW, NEA, WA) Curly Culp, DT (Second Team, AP) Toni Fritsch, PK (First Team, AP, WA, NEA, DZ) Leon Gray, T (First Team, AP, WA, NEA, CP, FW)

Vernon Perry, S (First Team, DZ)

Mike Reinfeldt, S (First Team, AP, WA, NEA, CP, NY, FX, FW)

1980 Gregg Bingham, ILB (First Team, FX) Robert Brazile, OLB (First Team, WA, NEA, SN, CP, FD, FX, FW, Second Team, AP)

Earl Campbell, RB (First Team, AP, WA, NEA, SN, CP, FD, DZ, NY, FX, FW)

Leon Gray, T (First Team, AP, WA, SN, FD, FW, Second Team, NEA)

Bob Young, G (First Team, FD)

1981 Gregg Bingham, ILB (Honorable Mention, DH) Robert Brazile, OLB (Second Team, AP, DH) Earl Campbell, RB (First Team, CP, Second Team, DH) Dave Casper, TE (Honorable Mention, DH) Vernon Perry, S (First Team, CP, Honorable Mention, DH)

1982 Earl Campbell, RB (Honorable Mention, DH)
Dave Casper, TE (Honorable Mention, OA)

1983 Earl Campbell, RB (Honorable Mention, DH) Mike Munchak, G (Second Team, NEA)

1984 Mike Munchak, G (Second Team, NEA, DH)

1985 Bo Eason, S (Second Team, NEA)

Bruce Matthews, T (Honorable Mention, DH) Mike Munchak, T (First Team, FD, Second Team, AP, NEA, DH)

1986 Bruce Matthews, T (Third Team, GN)

1987 Keith Bostic, S (First Team, NEA, FD, FI, Second Team, AP, DH) Ray Childress, DE (Honorable Mention, DH)

Ernest Givins, WR (Honorable Mention, DH)

Warren Moon, QB (Honorable Mention, DH)

Mike Munchak, G (First Team, AP, WA, NEA, SN, FO, FD, TP, DH) Mike Rozier, RB (Honorable Mention, DH)

1988 Patrick Allen, CB (Honorable Mention, AP)

Keith Bostic, S (Honorable Mention, AP)

Ray Childress, DE (Second Team, AP, NEA, CP, FD, Honorable Mention, DH)

Jeff Donaldson, S (Second Team, CP, Honorable Mention, AP, DH) Drew Hill, WR (First Team, DH, Honorable Mention, AP)

Bruce Matthews, G (First Team, AP, WA, SN, FD, FO, DZ, DH, FW, Second Team, NEA, CP)

Warren Moon, QB (Honorable Mention, DH)
Mike Munchak, G (First Team, WA, NEA, FO, FW, Second Team,

1989 Ray Childress, DE (Second Team, AP, Honorable Mention, DH) Bruce Matthews, G (First Team, AP, SN, DZ, FD, FI, FW, Second Team, NEA, CP)

Greg Montgomery, P (First Team, NEA, Honorable Mention, DH) Warren Moon, QB (Honorable Mention, DH)

Mike Munchak, G (First Team, NEA, FO, Second Team, AP) Eugene Seale, ST (First Team, FW)

1990 Ray Childress, DE (First Team, WA, CP, FO, DZ, SN, DH, Second Team, AP, NEA, NA, Honorable Mention, PK)

Ernest Givins, WR (Second Team, AP, Honorable Mention, DH, PK) Drew Hill, WR (Honorable Mention, AP, DH)

Haywood Jeffires, WR (Second Team, CP, NA, Honorable Mention,

DH)
Richard Johnson, CB (Second Team, CP, Honorable Mention, AP)

Terry Kinard, S (Honorable Mention, AP)
Bruce Matthews, G (First Team, AP, WA, NEA, CP, FO, SN, FI, DH, FW, Second Team, PK)

Bubba McDowell, S (Honorable Mention, AP, DH)

Greg Montgomery, P (Honorable Mention, AP, DH)

Warren Moon, QB (First Team, SN, FI, Second Team, AP, DH, Honorable Mention, FD, PK)

Mike Munchak, G (Second Team, AP, DH)

1991 Ray Childress, DT (First Team, NEA, CP, FO, FD, FI, DH, Honorable Mention, AP)

Cris Dishman, CB (First Team, AP, FO, FD, FI, DH, FW, Second Team, CP)

William Fuller, DE (Honorable Mention, AP, DH)

Haywood Jeffires, WR (First Team, AP, WA, FD, FI, Second Team, NEA, CP, DH)

Bruce Matthews, C (First Team, NEA, FD, FI, FW, Second Team, AP, CP)

Bubba McDowell, S (Second Team, AP, CP, DH)

Warren Moon, QB (Honorable Mention, AP, DH)

Mike Munchak, G (First Team, AP, WA, FW, CP, FD, Second Team, NEA, Honorable Mention, DH)

Bo Orlando, S (Honorable Mention, AP)

Al Smith, MLB (First Team, WA, FW, Second Team, CP, DH, Honorable Mention, AP)

1992 Ray Childress, DT (First Team, AP, WA, NEA, CP, FO, DZ, FI, JT) Cris Dishman, S (Honorable Mention, AP)

William Fuller, DE (Honorable Mention, AP, JT)

Ernest Givins, WR (Honorable Mention, JT)

Haywood Jeffires, WR (Honorable Mention, AP, JT)

Bruce Matthews, C (First Team, AP, WA, NEA, SN, FD, JT, Second Team, CP)

Bubba McDowell, S (First Team, JT, Honorable Mention, AP)

Greg Montgomery, P (Honorable Mention, AP, JT)

Mike Munchak, G (Second Team, AP, CP, JT)

Al Smith, MLB (First Team, AP, FD, Second Team, NEA, CP, FO, Honorable Mention, JT)

Lorenzo White, RB (Honorable Mention, AP, JT)

1993 Ray Childress, DT (First Team, FO, Second Team, AP, CP, FD, Honorable Mention, JT)

Al Del Greco, K (Second Team, FD, Honorable Mention, AP)

Cris Dishman, CB (Honorable Mention, AP, JT)

Sean Jones, DE (Honorable Mention, AP, JT)

Bruce Matthews, C (First Team, WA, SN, CP, FD, FI, Second Team, AP)

Greg Montgomery, P (First Team, AP, WA, SN, CP, FD, FI, Honorable Mention, JT)

Warren Moon, QB (Honorable Mention, AP, JT)

Mike Munchak, G (First Team, FD, FI, Second Team, AP, CP)

Bo Orlando, S (Honorable Mention, AP)

Marcus Robertson, S (First Team, AP, SN, JT, Second Team, CP) Webster Slaughter, WR (Honorable Mention, AP)

Al Smith, MLB (Honorable Mention, AP)

1994 Rich Camarillo, P (Honorable Mention, AP)

Bruce Matthews, C (Honorable Mention, AP)

1995 Michael Barrow, MLB (First Team, DZ)

## **ALL-TIME ALL-PRO SELECTIONS**

Blaine Bishop, S (First Team, DZ, Second Team, FD, Honorable Mention, AP)

Darryll Lewis, CB (First Team, FD, TJ, Honorable Mention, AP) Bruce Matthews, G (Second Team, BM, Honorable Mention, AP) Mark Stepnoski, C (Honorable Mention, AP)

1996 Blaine Bishop, S (Honorable Mention, AP) Al Del Greco, K (Honorable Mention, AP) Cris Dishman, CB (Honorable Mention, AP)

Mel Gray, KR (Honorable Mention, AP)

Bruce Matthews, G, (First Team, DB, Second Team, AP, FD) John Henry Mills, ST (Second Team, FI)

Mark Stepnoski, C (Second Team, AP, FD)

1997 Blaine Bishop, S (Honorable Mention, AP) Brad Hopkins, T (First Team, DZ, Honorable Mention, AP) Bruce Matthews, G (Honorable Mention, AP)

Marcus Robertson, S (First Team, DZ, Honorable Mention, AP) Craig Hentrich, P (First Team, AP, WA, CP, SN, FD, USA) Bruce Matthews, G (First Team, AP, WA, SN, USA, Second Team,

Frank Wycheck, TE (First Team, DZ, Second Team, CP, FD)

1999 Eddie George, RB (Second Team, AP, CP, FD) Jevon Kearse, DE (First Team, AP, DZ, CP, SN, FD, FW, WA) Bruce Matthews, G (First Team, AP, FD, FW, WA)

Jon Runyan, T (Second Team, AP, FD) 2000 Blaine Bishop, S (First Team, FD, Second Team, AP)

> Keith Bulluck, ST (Second Team, FD) Eddie George, RB (First Team, AP, CP, FD, FW, WA)

Jevon Kearse, DE (First Team, FO)

Derrick Mason, KR (First Team, AP, CP, DZ, FO, FW, SN, WA, Second Team, FD)

Bruce Matthews, G (First Team, AP, FW, SN, FD, WA) Samari Rolle, CB (First Team, AP, CP, FD, FW, SN, WA)

2001 Frank Wycheck, TE (Second Team, AP)

2002 Keith Bulluck, LB (Second Team, AP)

2003 Keith Bulluck, LB (First Team, AP, DZ, FW, WA, PK) Steve McNair, QB (Second Team, AP, FD, First Team, DZ) Craig Hentrich, P (First Team, PD)

2004 Keith Bulluck, LB (First Team, DZ)

2007 Albert Haynesworth, DT (First Team, AP, DZ, FW, WA) Rob Bironas, K (First Team, AP, SN, SI)

2008 Albert Haynesworth, DT (First Team, AP, SN, SI, NBC, DMN) Cortland Finnegan, CB (First Team, AP, SN, SI, NBC, DMN) Kevin Mawae, C (First Team, AP, NBC) Michael Roos, OT (First Team, AP, SN, SI, DMN) David Stewart, OT (Second Team, AP)

2009 Tony Brown, DT (SI) Chris Johnson, RB (First Team, AP, SN, SI, FW/WA) Michael Roos, OT (First Team, DMN, Second Team, AP)

2010 Michael Griffin, S (Second Team, AP) 2011 Michael Roos, OT (First Team, SN)

2013 Jurrell Casey, DT (Second Team, AP)

Alterraun Verner, CB (First Team, SI, Second Team, AP)

## **ALL-AFC**

1970 Elvin Bethea, DE (Honorable Mention, UPI) Glen Ray Hines, T (Honorable Mention, UPI) Ken Houston, S (First Team, FW, Second Team, UPI) Jerry LeVias, WR (Honorable Mention, UPI) Zeke Moore, CB (Honorable Mention, UPI) Ron Pritchard, OLB (Second Team, UPI) Alvin Reed, TE (First Team, UPI, FW) Walter Suggs, T (Honorable Mention, UPI)

1971 Elvin Bethea, DE (First Team, FW, Second Team, UPI) Ken Houston, S (First Team, UPI, SN, FW) Ron Pritchard, OLB (Second Team, UPI)

1972 Elvin Bethea, DE (First Team, SN, Second Team, UPI) Ken Houston, S (Second Team, UPI) Guy Murdock, C (All-Rookie) Mike Tilleman, DT (Honorable Mention, UPI)

1973 Gregg Bingham, LB (All-Rookie) Elvin Bethea, DE (Second Team, UPI) John Matuszak, DT (All-Rookie)

1974 Elvin Bethea, DE (First Team, FW, TP, Second Team, UPI) Gregg Bingham, MLB (Honorable Mention, UPI) Ken Burrough, WR (Honorable Mention, UPI)

1975 Elvin Bethea, DE (First Team, NY)

Robert Brazile, OLB (Second Team, UPI, All-Rookie) Curley Culp, DT (First Team, AP, UPI, SN, FW, NY, TP) Billy Johnson, KR (First Team, FW, TP)

1976 Elvin Bethea, DE (Honorable Mention, UPI) Robert Brazile, OLB (First Team, UPI, SN, FW, NY, TP, PB) Curley Culp, DT (First Team, SN, FW, TP, PB, Second Team, UPI)

1977 Elvin Bethea, DE (Honorable Mention, UPI) Robert Brazile, OLB (Second Team, UPI) Ken Burrough, WR (Second Team, UPI)

Rob Carpenter, RB (All-Rookie)

Curley Culp, DT (First Team, FW, Honorable Mention, UPI) Bill Currier, DB (All-Rookie)

Billy Johnson, KR (First Team, FW, NY) George Reihner, G (All-Rookie)

1978 Elvin Bethea, DE (First Team, UPI, FW, NY, FX) Robert Brazile, OLB (First Team, UPI, SN, FW, FX, TP) Earl Campbell, RB (First Team, UPI, SN, FW, NY, FX, TP, All-Rook-

Curley Culp, DT (Second Team, UPI) Greg Sampson, T (Second Team, UPI)

Jesse Baker, DE (All-Rookie)

Robert Brazile, OLB (First, UPI, SN, FW)

Earl Campbell, RB (First Team, UPI, SN, FW, NY, FX, TP)

Curley Culp, DT (Second Team, UPI)

Toni Fritsch, PK (First Team, UPI, SN, FW, NY, FX, TP)

Leon Grav. T (First Team, UPI, SN, FW) Carl Mauck, C (Second Team, UPI) Vernon Perry, S (All-Rookie)

Mike Reinfeldt, S (First Team, UPI, SN, FW, NY, FX, TP)

1980 Gregg Bingham, ILB (First Team, FX)

Robert Brazile, OLB (First Team, UPI, FW, NY, FX, TP, PB) Earl Campbell, RB (First Team, UPI, FW, NY, FX, TP, PB)

Leon Gray, T (First Team, UPI, FW, TP)

Carl Mauck, C (First Team, FX, Honorable Mention, UPI)

Vernon Perry, S (Second Team, UPI)

Mike Reinfeldt, S (Second Team, UPI) Carl Roaches, KR (All-Rookie) Greg Stemrick, CB (Second Team, UPI)

1981 Robert Brazile, OLB (First Team, TP, Second Team, UPI) Earl Campbell, RB (First Team, FX, NY, Second Team, UPI) Leon Gray, T (Second Team, UPI) Vernon Perry, S (First Team, FX) Carl Roaches, KR (First Team, FW, TP)

1982 Robert Brazile, OLB (First Team, UPI)

Steve Brown, CB (All-Rookie) Bruce Matthews, T (All-Rookie) Harvey Salem, T (All-Rookie) Tim Smith, WR (First Team, FW) Brian Sochia, DT (All-Rookie)

1984 Warren Moon (All-Rookie)

Mike Munchak, G (First Team, FW, Second Team, UPI) Dean Steinkuhler, T (All-Rookie)

1985 Ray Childress, DE (All-Rookie, WA)

Mike Munchak, G (First Team, FN, Second Team, FN, UPI)

1986 Ray Childress, DE (First Team, FN) Ernest Givins. WR (All-Rookie, FW, WA)

1987 Keith Bostic, S (First Team, UPI, FW) Mike Munchak, G (First Team, UPI, FW, FN) Mike Rozier, RB (Second Team, UPI)

1988 Ray Childress, DE (First Team, UPI, FW) Drew Hill, WR (Second Team, UPI)

Bruce Matthews, G (First Team, UPI, FW, FN) Warren Moon, QB (Second Team, UPI)

Mike Munchak, G (First Team, FW, Second Team, UPI)

Eugene Seale, ST (First Team, FW)

Ray Childress, DE (Second Team, UPI) John Grimsley, ILB (Second Team, UPI)

## **ALL-TIME ALL-PRO SELECTIONS**

Bruce Matthews, G (First Team, UPI, FW, FN) Bubba McDowell, CB (All-Rookie, FW, WA) Greg Montgomery, P (First Team, UPI, FW) Warren Moon, QB (First Team, UPI, FN) Mike Munchak, G (First Team, UPI, FW) Tony Zendejas, K (Second Team, UPI)

1990 Ray Childress, DT (First Team, FN, Second Team, UPI) Ernest Givins, WR (First Team, UPI) Drew Hill, WR (First Team, FN, Second Team, UPI) Bruce Matthews, G (First Team, UPI, FW, FN) Warren Moon, QB (First Team, UPI, FW, FN) Mike Munchak, G (First Team, FN, Second Team, UPI)

Ray Childress, DT (First Team, UPI, FW) Cris Dishman, CB (First Team, UPI, FW, FN) John Flannery, G/C (All-Rookie, FW, WA) William Fuller, DE (First Team, UPI, FW, FN) Haywood Jeffires, WR (First Team, UPI, FW, FN) Bruce Matthews, C (First Team, FW) Mike Munchak, G (First Team, UPI, FW, FN) Al Smith, (First Team, UPI, FW, FN)

1992 Ray Childress, DT (First Team, FW) Haywood Jeffires, WR (First Team, UPI, FW, FN) Bruce Matthews, C (First Team, UPI, FW, FN) Greg Montgomery, P (First Team, UPI) Mike Munchak, G (First Team, UPI, FW, FN) Eddie Robinson, LB (All-Rookie, FW, WA) Al Smith, MLB (First Team, FW, FN)

1993 Ray Childress, DT (First Team, UPI, FW, FN) Brad Hopkins, T (All-Rookie, FW, WA) Bruce Matthews, C (First Team, UPI, FW, FN) Greg Montgomery, P (First Team, UPI, FW, FN) Mike Munchak, G (First Team, UPI, FW, FN)

1995 Blaine Bishop, S (First Team, UPI, FW, FN) Darryll Lewis, CB (First Team, FN, Second Team, UPI) Bruce Matthews, G (First Team, UPI, FW, FN) Marcus Robertson, S (First Team, UPI, FW) Chris Sanders, WR (All-Rookie, FW, WA) Garv Walker, DT (All-Rookie, FW, WA)

1996 Blaine Bishop, S (Second Team, UPI) Al Del Greco, K (Second Team, UPI) Eddie George, RB (Second Team, UPI, All-Rookie, FW, WA)

Bruce Matthews, G (First Team, UPI, FW, FN)

John Henry Mills, ST (First Team, FW) Mark Stepnoski, C (Second Team, UPI) Kenny Holmes, DE (All-Rookie, FW, WA)

Bruce Matthews, G (First Team, FW, FN)

1998 Craig Hentrich, P (First Team, FW, FN)

Kevin Long, C (All-Rookie, FW, WA) Bruce Matthews, G (First Team, FW, FN)

1999 Eddie George, RB (First Team, FW)

Jevon Kearse, DE (First Team, FW, FN, All-Rookie, FW, WA) Bruce Matthews, G (First Team, FW, FN)

John Thornton, DT (All-Rookie, FW, WA) 2000 Blaine Bishop, S (First Team, FN)

Eddie George, RB (First Team, FN, FW) Brad Hopkins, T (First Team, FW)

Derrick Mason, KR (First Team, FN, FW), PR (First Team, FW)

Bruce Matthews, G (First Team, FN, FW) Samari Rolle, CB (First Team, FW, FN)

2002 Jeff Fisher (Coach of the Year, FD)

Steve McNair, QB (First Team, SI) (3rd in MVP voting, AP)

Carlos Hall, DE (All-Rookie, FW, WA)

Keith Bulluck, LB (First Team, FW, FD) (Second Team All-Pro, AP)

Lance Schulters, S (First Team, FW) Kevin Carter, DE (Second Team, FD)

2003 Keith Bulluck, LB (First Team, FW) Craig Hentrich, P (First Team, FW)

2004 Jacob Bell, G (All-Rookie, FW, WA)

2005 Pacman Jones, CB/PR/KR (All-Rookie, CP, FW, WA)

2006 Vince Young, QB (All-Rookie, PF, WA) 2007 Kevin Mawae, C (First Team, PK) 2008 Cortland Finnegan, CB (First Team, WA)

> Chris Johnson, RB (First Team, WA, All-Rookie, FW, WA, SN) Kevin Mawae, C (First Team, WA)

2009 Chris Johnson, RB (First Team, WA)

2010 Marc Mariani, PR/KR (All-Rookie, FW, WA, SN)

2013 Jurrell Casey, DT (First Team, WA)

## **ALL-TIME HONORS**

(Number of individual Pro Bowls selected in Miller Farr, CB (3) William Fuller, DE (1) parenthesis) Glen Ray Hines, T (2) Haywood Jeffires, WR (1) Ken Houston, S (2) Bruce Matthews, C (4) Jerry LeVias, WR (1) Warren Moon, QB (4) AFL ALL-STARS Zeke Moore, CB (1) Mike Munchak, G (7) Tony Banfield, CB (1) 1961 Alvin Reed, TE (2) Al Smith, MLB (1) George Blanda, QB (1) George Webster, LB (3) 1992 Ray Childress, DT (4) Billy Cannon, HB (1) Curtis Duncan, WR (1) Don Floyd, DE (1) Ernest Givins, WR (2) Charlie Hennigan, E (1) AFC PRO BOWL Haywood Jeffires, WR (2) 1970 Ed Husmann, DT (1) Ken Houston, S (3) Bruce Matthews, C (5) Al Jamison, T (1) Zeke Moore, CB (2) Warren Moon, QB (5) Mark Johnston, S (1) 1971 Elvin Bethea, DE (2) Mike Munchak, G (8) Bob McLeod, E (1) Ken Houston, S (4) Al Smith, MLB (2) Dennit Morris, LB (1) 1972 Elvin Bethea, DE (3) Lorenzo White, RB (1) Bob Schmidt, C (1) Ken Houston, S (5) 1993 Ray Childress, DT (5) Charley Tolar, FB (1) 1973 Elvin Bethea, DE (4) Haywood Jeffires, WR (3) 1962 Tony Banfield, CB (2) 1974 Elvin Bethea, DE (5) Sean Jones, DE (1) George Blanda, QB (2) 1975 Elvin Bethea, DE (6) Bruce Matthews, C (6) Willard Dewveall, E (1) Ken Burrough, WR (1) Greg Montgomery, P (1) Don Floyd, DE (2) Curley Culp, DT (1) Warren Moon, QB (6) Fred Glick, S (1) Billy Johnson, KR (1) Mike Munchak, G (9) Charlie Hennigan, E (2) Dan Pastorini, QB (1) Webster Slaughter, WR (2,1) Ed Husmann, DT (2) 1976 Robert Brazile, OLB (1) 1994 Bruce Matthews, C (7) Al Jamison, T (2) Curley Culp, DT (2) Blaine Bishop, S (1) 1995 Rich Michael, T (1) 1977 Robert Brazile, OLB (2) Darryll Lewis, CB (1) Jim Norton, S (1) Ken Burrough, WR (2) Bruce Matthews, C (8) Bob Schmidt, C (2) Curley Culp, DT (3) Mark Stepnoski, C (4, 1) Bob Talamini, G (1) Billy Johnson, KR (2) 1996 Blaine Bishop, S (2) 1978 Charley Tolar, FB (2) Elvin Bethea, DE (7) Bruce Matthews, G (9) 1963 Tony Banfield, CB (3) Robert Brazile, OLB (3) John Henry Mills, ST (1) George Blanda, QB (3) Earl Campbell, RB (1) Mark Stepnoski, C (5, 2) Fred Glick, S (2) Curley Culp, DT (4) 1997 Blaine Bishop, S (3) Charlie Hennigan, E (3) 1979 Elvin Bethea, DE (8) Eddie George, RB (1) Ed Husmann, DT (3) Robert Brazile, OLB (4) Bruce Matthews, G (10) Rich Michael, T (2) Earl Campbell, RB (2) 1998 Eddie George, RB (2) Jim Norton, S (2) Toni Fritsch, K (1) Craig Hentrich, P (1) Bob Schmidt, C (3) Leon Gray, T (1) Bruce Matthews, G (11) Bob Talamini, G (2) Mike Reinfeldt, S (1) Frank Wycheck, TE (1) Sid Blanks, RB (1) 1964 1980 Robert Brazile, OLB (5) 1999 Eddie George, RB (3) Don Floyd, DE (3) Dave Casper, TE (1) Jevon Kearse, DE (1) Fred Glick, S (3) Earl Campbell. RB (3) Frank Wycheck, TE (2) Greg Stemrick, CB (1) Charlie Hennigan, E (4) Bruce Matthews, G (12) Pete Jaquess, CB (1) 1981 Robert Brazile, OLB (6) Blaine Bishop, S (4) 2000 Bob Talamini, G (3) Earl Campbell, RB (4) Eddie George, RB (4) 1965 Ode Burrell, RB (2) Leon Gray, T (2) Brad Hopkins, T (1) Willie Frazier, TE (1) Carl Roaches, KR (1) Jevon Kearse, DE (2) Charlie Hennigan, E (5) 1982 Robert Brazile, OLB (7) Derrick Mason, KR (1) Bob Talamini, G (4) 1983 Earl Campbell, RB (5) Charles Frazier, E (1) Bruce Matthews, G (13) 1966 1984 Mike Munchak, G (1) Steve McNair, QB (1) W.K. Hicks, CB (1) 1985 Mike Munchak, G (2) Samari Rolle, CB (1) Bob Talamini, G (5) 1987 Keith Bostic, S (1) Frank Wycheck, TE (3) 1967 Woody Campbell, RB (1) Mike Munchak, G (3) 2001 Bruce Matthews, G (14) Mike Rozier, RB (1) Miller Farr, CB (1) Jevon Kearse, DE (3) 1988 Hoyle Granger, RB (1) Keith Bostic, S (2) 2002 Kevin Carter, DE (2, 1) Ray Childress, DE (1) Pat Holmes, DE (1) Steve McNair, QB (2) 2003 Jim Norton, S (3) John Grimsley, ILB (1) Keith Bulluck, LB (1) Walter Suggs, T (1) Drew Hill, WR (1) Brad Hopkins, OT (2) Bob Talamini, G (6) Bruce Matthews, G (1) Craig Hentrich, P (2) George Webster, LB (1) Warren Moon, QB (1) Derrick Mason, WR (2) Sonny Bishop, G (1) 1968 Mike Munchak, G (4) 2005 Steve McNair, QB (3) Garland Boyette, MLB (1) Mike Rozier, RB (2) Kyle Vanden Bosch, DE (1) Miller Farr, CB (2) 1989 Bruce Matthews, G (2) Vince Young, QB (1) 2006 Hoyle Granger, RB (2) Warren Moon, QB (2) 2007 Rob Bironas, K (1) Glen Ray Hines, T (1) Mike Munchak, G (5) Albert Haynesworth, DT (1) Pat Holmes, DE (2) 1990 Ray Childress, DT (2) Kyle Vanden Bosch, DE (2) Ernest Givins, WR (1) Bobby Maples, C (1) 2008 Cortland Finnegan, CB (1) Alvin Reed, TE (1) Drew Hill, WR (2) Albert Haynesworth, DT (2) Walter Suggs, T (2) Bruce Matthews, G (3) Kevin Mawae, C (7, 1) George Webster, LB (2) Warren Moon, QB (3) Chris Hope, S (1) 1969 Jim Beirne, WR (1) Mike Munchak, G (6) Chris Johnson, RB (1) Elvin Bethea, DE (1) 1991 Ray Childress, DT (3) Michael Roos, OT (1) Garland Boyette, MLB (2) Cris Dishman, CB (1)

## **ALL-TIME HONORS**

Kerry Collins, QB (2, 1) Michael Griffin, S (1) 2009 Chris Johnson, RB (2) Kevin Mawae, C (8, 2) Kyle Vanden Bosch, DE (3) Vince Young, QB (2) Jason Babin, DE (1) 2010 Michael Griffin, S (2) Chris Johnson, RB (3) Marc Mariani, KR/PR (1) 2013 Alterraun Verner, CB (1) ASSOCIATED PRESS NFL MVP

1979 Earl Campbell, RB 2003 Steve McNair, QB

#### BERT BELL TROPHY

(NFL Most Valuable Player presented by Philadelphia Maxwell Club) 1979 Earl Campbell, RB

#### BERT BELL ROOKIE OF YEAR

(NFL Rookie Most Valuable Player presented by Philadelphia Maxwell Club) Eddie George, RB

#### AFL PLAYER OF YEAR

1961 George Blanda, QB (UPI, SN) 1967 George Blanda, QB (SN)

## AFL DEFENSIVE ROOKIE OF YEAR

1967 George Webster, LB (SN)

#### NFL PLAYER OF THE YEAR

Earl Campbell, RB (NEA, WA, FD, NY) 1978 1979 Earl Campbell, RB (NEA,WA) 1980 Earl Campbell, RB (NEA, NY, CP) 2003 Steve McNair, QB (DZ)

## NFL OFFENSIVE PLAYER OF YEAR

1978 Earl Campbell, RB (AP) Earl Campbell, RB (AP, FW) 1979 Earl Campbell, RB (AP) 1980 Warren Moon, QB (AP) 1990 Chris Johnson, RB (AP) 2009

#### NFL DEFENSIVE PLAYER OF YEAR

1975 Curley Culp. DT (NEA) 1979 Jesse Baker, DT (FW)

#### NFL ROOKIE OF YEAR

Earl Campbell, RB (AP) 1978 1979 Jesse Baker, DT (FW) 1996 Eddie George, RB (SN, FW, SI) 2006 Vince Young, QB (SI, DP)

## NFL OFFENSIVE ROOKIE OF YEAR

1978 Earl Campbell, RB (FW) Eddie George, RB (AP, FW, FD, CP) 1996 Vince Young, QB (AP, PF, WA) 2006

## NFL DEFENSIVE ROOKIE OF YEAR

1975 Robert Brazile, LB (AP) 1979 Jesse Baker, DT (FW)

1999 Jevon Kearse, DE (AP, FN, FW, CP, FD)

#### AFC PLAYER OF YEAR

1978 Earl Campbell, RB (SN, NY) 2000 Eddie George, RB (FN)

AFC OFFENSIVE PLAYER OF YEAR

1978 Earl Campbell, RB (UPI, KC) 1990 Warren Moon, QB (UPI)

## AFC DEFENSIVE PLAYER OF YEAR

1975 Robert Brazile, LB (SN) 1979 Jesse Baker, DT (FW) Mike Reinfeldt, S (KC)

#### DIET PEPSI ROOKIE OF YEAR

2006 Vince Young, QB

#### ED BLOCK COURAGE AWARD

(nominee from each NFL team for courage in battling injuries) 1984 Bob Hamm

1985 Pat Howell Dean Steinkuhler 1986 1987 Kent Hill 1988 Alonzo Highsmith 1989 Doug Smith Mike Munchak 1990 1991 **Bubba McDowell** 1992 Warren Moon 1993 Curtis Duncan 1994 Marcus Robertson 1995 Barron Wortham 1996 Blaine Bishop Bruce Matthews 1997 Steve Jackson 1998 Steve McNair 1999 2000 Kenny Holmes Kevin Dyson 2001 2002 Eddie George 2003 Kevin Carter Keith Bulluck 2004 2005 Tank Williams 2006 **Brandon Jones** 2007 **David Thornton** 2008 Chris Hope Kevin Mawae 2009 2010 Will Witherspoon

## TITANS MAN OF THE YEAR

Derrick Morgan

**David Stewart** 

Kenny Britt

2011

2012

2013

2013

(nominee from each NFL team for Walter Payton NFL Man of the Year)

1996 Marcus Robertson 1997 Al Del Greco 1998 Al Del Greco 1999 **Chris Sanders** 2000 Kenny Holmes Jason Fisk 2001 Kevin Carter 2002 2003 **Kevin Carter Kevin Carter** 2004 2005 Steve McNair 2006 Keith Bulluck 2007 Keith Bulluck 2008 **David Thornton** Kyle Vanden Bosch 2009 2010 Cortland Finnegan 2011 Cortland Finnegan 2012 Jared Cook

## NFL PLAYER OF WEEK

Delanie Walker

Larry Moriarty, RB, Week 11 1984

(AFC Offensive)

1985

Steve Brown, CB, Week 1 (AFC Defensive) Bo Eason, S, Week 12

(AFC Defensive)

1987 Eugene Seale, LB, Week 4 (AFC Defensive)

1988 Ray Childress, DT, Week 1 (AFC Defensive)

Allen Pinkett, RB, Week 4

(AFC Offensive) Drew Hill, WR, Week 9 (AFC Offensive)

1989 Warren Moon, QB, Week 6 (AFC Offensive)

1990 Warren Moon, QB, Week 6 (AFC Offensive)

> Johnny Meads, LB, Week 7 (AFC Defensive) Warren Moon, QB, Week 11

(AFC Offensive)

Lorenzo White, RB, Week 12 (AFC Offensive)

Warren Moon, QB, Week 15 (AFC Offensive)

Cody Carlson, QB, Week 17 (AFC Offensive)

1991 Lamar Lathon, LB, Week 2

(AFC Defensive) Ernest Givins, WR, Week 6

> (AFC Ofensive) Haywood Jeffires, WR, Week 7

(AFC Offensive) Warren Moon, QB, Week 12

(AFC Offensive)

Ray Childress, DT, Week 15 (AFC Defensive)

William Fuller, DE, Week 16 (AFC Defensive)

1992 Cody Carlson, QB, Week 13 (AFC Offensive)

> Lorenzo White, RB, Week 16 (AFC Offensive)

Ray Childress, DT, Week 17 (AFC Defensive)

1993 Marcus Robertson, S, Week 2 (AFC Defensive)

Greg Montgomery, P, Week 7

(AFC Special Teams) Warren Moon, QB, Week 8 (AFC Offensive)

Gary Brown, RB, Week 11

(AFC Offensive)

Marcus Robertson, S, Week 12 (AFC Defensive)

William Fuller, DE, Week 13 (AFC Defensive)

Steve Jackson, CB, Week 14 (AFC Defensive)

Gary Brown, RB, Week 16

(AFC Offensive) Blaine Bishop, S, Week 17

(AFC Defensive)

Ray Childress, DT, Week 18 (AFC Defensive)

1995 Chris Chandler, QB, Week 4 (AFC Offensive)

John Henry Mills, LB, Week 4 (AFC Special Teams) Cris Dishman, CB, Week 9

(AFC Defensive)

1996 Eddie George, RB, Week 2

# **ALL-TIME HONORS**

	(AEC Offensive)	2005	Page Page CP Work 14	1006	Al Del Greco, K, October
	(AFC Offensive) Mel Gray, KR, Week 6	2005	Pacman Jones, CB, Week 14 (AFC Special Teams)	1996	(AFC Special Teams)
1997	(AFC Defensive) Eddie George, RB, Week 1	2006	Vince Young, QB, Week 16 (AFC Offensive)	1998	Craig Hentrich, P, November (AFC Special Teams)
	(AFC Offensive) M. Robertson, FS, Week 14		Casey Cramer, TE, Week 6 (AFC Special Teams)	1999	Jevon Kearse, DE, December (AFC Defensive)
1998	(AFC Defensive) Blaine Bishop, SS, Week 6		Rob Bironas, K, Week 13 (AFC Special Teams)	2000	Derrick Mason, KR/PR, October (AFC Special Teams)
1330	(AFC Defensive)  Mike Archie, RB, Week 7	2007	Chris Brown, RB, Week 1 (AFC Offensive)	2002	Steve McNair, QB, December (AFC Offensive)
	(AFC Special Teams) Eddie George, RB, Week 10		Keith Bulluck, LB, Week 3 (AFC Defensive)	2003	Steve McNair, QB, October (AFC Offensive)
	(AFC Offensive) Craig Hentrich, P, Week 10		Kyle Vanden Bosch, DE, Week 16 (AFC Defensive)	2007	Rob Bironas, K, October (AFC Special Teams)
1999	(AFC Special Teams)  Al Del Greco, K, Divisional		Rob Bironas, K, Week 7 (AFC Special Teams)	2008	Albert Haynesworth, DT, September (AFC Defensive)
1000	(AFC Special Teams) Steve McNair, QB, Week 8, 16,		Rob Bironas, K, Week 17 (AFC Special Teams)	2009	Chris Johnson, RB, November (AFC Offensive)
	AFC Champ. (AFC Offensive)	2008	Cortland Finnegan, Week 1 (AFC Defensive)	2010	Michael Griffin, S, October (AFC Defensive)
	Derrick Mason, WR/KR, Week 12, AFC Champ.		Keith Bulluck, LB, Week 2 (AFC Special Teams)	2012	Darius Reynaud, KR/PR, September (AFC Special Teams)
	(AFC Special Teams) Eddie Robinson, LB, Week 14		Craig Hentrich, P, Week 10 (AFC Special Teams)	FEDEN	,
	(AFC Defensive)		Chris Hope, S, Week 8	2003	( AIR PLAYER OF WEEK Steve McNair, QB, Week 6
	Kevin Dyson, Frank Wycheck,		(AFC Defensive)	2004	Billy Volek, QB, Week 14
	Wild Card (AFC Special Teams)	2009	Chris Johnson, RB, Week 8 (AFC Offensive)		, and the state of the state of
2000	Derrick Mason, KR/PR, Week 4		Vince Young, QB, Week 12	2004	( GROUND PLAYER OF WEEK Chris Brown, RB, Week 5
	(AFC Special Teams)		(AFC Offensive)	2004	Chris Brown, RB, Week 1
	Randall Godfrey, LB, Week 8, 17 (AFC Defensive)		Keith Bulluck, LB, Week 14 (AFC Defensive)	2009	Chris Johnson, RB, Week 8
	Samari Rolle, CB, Week 9	2010	Chris Johnson, RB, Week 5	2012	Chris Johnson, RB, Week 12
	(AFC Defensive)		(AFC Offensive)	2012	Chris Johnson, RB, Week 7 Chris Johnson, RB, Week 9
	Al Del Greco, K, Week 14 (AFC Special Teams)		Marc Mariani, KR/PR, Week 11 (AFC Special Teams)		, ,
	Eddie Robinson, LB, Week 14	2011	Marc Mariani, KR/PR, Week 10		GROUND PLAYER OF YEAR
	(AFC Defensive) Eddie George, RB, Week 16		(AFC Special Teams) Chris Johnson, RB, Week 12	2009	Chris Johnson, RB
	(AFC Offensive)		(AFC Offensive)	NFL R	OOKIE OF MONTH
2001	Joe Nedney, K, Week 5		Colin McCarthy, LB, Week 13	1996	Eddie George, RB, Sept.
	(AFC Special Teams)  Joe Nedney, K, Week 6	2012	(AFC Defensive)  Darius Reynaud, KR/PR, Week 3	1999 2008	Jevon Kearse, DE, Sept., Nov., Dec. Chris Johnson, RB, Sept.
	(AFC Special Teams)	2012	(AFC Special Teams)	2006	Chils Johnson, RB, Sept.
	Steve McNair, QB, Week 8		Chris Johnson, RB, Week 7	PEPSI	NFL ROOKIE OF THE WEEK
	(AFC Offensive)  Derrick Mason, WR, Week 10		(AFC Offensive)  Darius Reynaud, KR/PR, Week 17	2006	Vince Young, QB, Week 12
	(AFC Special Teams)		(AFC Special Teams)		Vince Young, QB, Week 13 Vince Young, QB, Week 14
	Steve McNair, QB, Week 12	2013	Alterraun Verner, CB, Week 4		Vince Young, QB, Week 16
2002	(AFC Offensive) Carlos Hall, DE, Week 1		(AFC Defensive)	2008	Chris Johnson, RB, Week 7 Chris Johnson, RBm, Week 9
	(AFC Defensive)	NFL.C	OM ALL-HEART	2011	Colin McCarthy, LB, Week 13
	Steve McNair, QB, Week 9 (AFC Offensive)	PLAYE	R OF WEEK		
	Frank Wycheck, TE, Divisional	2000	Eddie George, RB, Week 6 Bruce Matthews, G, Week 7	<i>AFC O</i>   1996	FFENSIVE ROOKIE OF YEAR Eddie George, RB (PF, FD, CP)
2003	(NFL Offensive) Craig Hentrich, P, Week 1			2006	Vince Young, QB (AP, PF, WA)
	(AFC Special Teams)	NFL P 1988	LAYER OF MONTH  Drew Hill, WR, September	AEC D	EFENSIVE ROOKIE OF YEAR
	Rocky Boiman, LB, Week 4 (AFC Defensive)		(AFC Offensive)	1999	Jevon Kearse, DE (AP, PFW, FN,
	Jevon Kearse, DE, Week 7 (AFC Defensive)	1990	Warren Moon, QB, November (AFC Offensive)	ΛΕΙΛΙ	CPFW) <b>LL-ROOKIE</b>
	Justin McCareins, WR, Week 12	1991	Cris Dishman, CB, October (AFC Defensive)	1967	George Webster, LB
	(AFC Special Teams)  Craig Hentrich, P, Week 16	1992	Lorenzo White, RB, December	NFL A	LL-ROOKIE
	(AFC Special Teams)	1993	(AFC Offensive)  Gary Brown, RB, November	1972	Guy Murdock, C
	Gary Anderson, K, Week 17 (AFC Special Teams)	1333	(AFC Offensive)	1973	Gregg Bingham, LB
	Gary Anderson, K, Wild Card		Al Del Greco, K, November	1975	John Matuszak, DT Robert Brazile, LB
0001	(AFC Special Teams)		(AFC Special Teams)  Cris Dishman, CB, December	1977	Rob Carpenter, RB
2004	Chris Brown, RB, Week 5 (AFC Offensive)		(AFC Defensive)		Bill Currier, DB George Reihner, G

## **ALL-TIME HONORS**

1978 1979 1980 1983	Earl Campbell, RB Jesse Baker, DT Vernon Perry, S Carl Roaches, KR Steve Brown, CB Bruce Matthews, T Harvey Salem, T Brian Sochia, DT
1984	Warren Moon, QB Dean Steinkuhler, T
1985	Ray Childress, DT
1986	Ernest Givins, WR
1989	Bubba McDowell, S
1991	John Flannery, C
1992	Eddie Robinson, LB
1993	Brad Hopkins, T
1995	Chris Sanders, WR
	Gary Walker, DT
1996	Eddie George, RB
1997	Kenny Holmes, DE
1998	Kevin Long, C
1999	Jevon Kearse, DE
	John Thornton, DT
2002	Carlos Hall, DE
2004	Jacob Bell, G
2005	Pacman Jones, CB/PR/KR
2006	Vince Young, QB
2008	Chris Johnson, RB
2010	Marc Mariani, PR/KR
	•

## PRO BOWL PLAYER OF GAME

1976 Billy Johnson, PR

## NFL 75th ANNIVERSARY TEAM

Ken Houston, S Billy Johnson, PR

#### AFL ALL-TIME TEAM

George Blanda, K (First Team) Miller Farr, CB (Second Team) Charlie Hennigan, WR (Second Team) Bob Talamini, G (Second Team) George Webster, LB (First Team)

#### NFL ALL-DECADE TEAM

1970s Robert Brazile, LB (Second Team) Earl Campbell, RB (Second Team) Ken Houston, S (First Team) Billy Johnson, KR (Second Team) 1980s Billy Johnson, PR (First Team) Mike Munchak, G (Second Team) 1990s Mel Gray, PR & KR (Second Team) Bruce Matthews, G (First Team) Mark Stepnoski, C (Second Team) 2000s Kevin Mawae, C (First Team)

## PRO FOOTBALL HALL OF FAME ALL-TIME TEAM

Bruce Matthews, G George Blanda, K

#### **NFL ALUMNI**

1999 Jevon Kearse, DE (Pass Rusher of the Year) 2000 Bruce Matthews, G

(Offensive Lineman of the Year)

## **TEAM CAPTAINS**

2007 Vince Young, QB (offense) Kevin Mawae, C (offense) Keith Bulluck, LB (defense) Kyle Vanden Bosch, DE (defense) Craig Hentrich, P (special teams) 2008 Vince Young, QB (offense) Kevin Mawae, C (offense) Keith Bulluck, LB (defense) Kyle Vanden Bosch, DE (defense) Craig Hentrich, P (special teams) Kerry Collins, QB (offense) 2009 Kyle Vanden Bosch, DE (defense) Craig Hentrich, P (special teams) Donnie Nickey, S (special teams) 2010 Vince Young, QB (offense) Ahmard Hall, FB (offense) Stephen Tulloch, LB (defense) Donnie Nickey, S (special teams) 2011 Matt Hasselbeck, QB (offense) Cortland Finnegan, CB (defense) Tim Shaw, LB (special teams) 2012 Jake Locker, QB (offense) Steve Hutchinson, G (offense) Jason McCourty, CB (defense) Colin McCarthy, LB (defense) Tim Shaw, LB (special teams) 2013 Jake Locker, QB (offense) Michael Roos, T (offense)

Nate Washington, WR (offense) Jason McCourty, CB (defense) Bernard Pollard, S (defense) Patrick Bailey, LB (special teams)

## FRANCHISE PRO FOOTBALL HALL OF FAMERS





# GEORGE BLANDA

QUARTERBACK/KICKER • 6'2" • 215 lbs • COLLEGE: KENTUCKY NFL SEASONS: 26 • YEARS WITH OILERS: 7 (1960-66) HOMETOWN: YOUNGWOOD, PA. • BORN: SEPT. 27, 1927 GAMES PLAYED: 340 • HALL OF FAME INDUCTION: 1981



George Blanda, who came out of retirement with the emergence of the American Football League in 1960, was the offensive catalyst for the explosive Oiler squads of the early 1960s. He played quarterback and handled the placekicking chores in Columbia blue for seven of his NFL-record 26 seasons in the league. Blanda was the team's leading passer and scorer in each of those seven seasons and still owns franchise records for most extra points (299), most touchdown passes in a season (36) and most touchdown passes in a game (7). He is also third in points scored with 596. The 36 scoring tosses stood as an NFL record for an astounding 23 years. Blanda's NFL career records included most games

(340), most points (2,002) and most extra points (943). He also passed for 236 touchdowns. Blanda captained the Oilers to two consecutive AFL titles in 1960 and 1961, earning AFL Player of the Year honors in 1961. Blanda's career was divided into three distinct parts, 10 years with the Chicago Bears, seven seasons with the Houston Oilers and nine years with the Oakland Raiders. In 1970, he became the oldest quarterback to play in a title game. He was just a month shy of his 49th birthday when he retired before the 1976 season. Blanda passed away at age 83 on Sept. 27, 2010.





			Р	ASSING					RU	ISHING		
Year	Team	GP	Att	Cmp	Yds	TD	Int	Rating	Att	Yds	Avg	TD
1949-58	Chicago	116	988	445	5,936	48	70	51.3	91	312	3.4	5
1960-66	Houston	98	2,784	1,347	19,149	165	189	73.8	41	28	-0.6	4
1967-75	Oakland	126	235	119	1,835	23	18	69.4	3	4	1.3	0
Totals		340	4,007	1,911	26,920	236	277	60.6	135	344	2.5	9
			K	ICKING								
Year	Team	GP	FG	FGA	Pct.	<b>PATs</b>	Pts					
1949-58	Chicago	116	82	201	40.8	247	541					
1960-66	Houston	98	91	187	48.6	301	598					
1967-75	Oakland	126	162	249	65.1	395	863					
Totals		340	335	637	52.6	943	2,002					

## FRANCHISE PRO FOOTBALL HALL OF FAMERS






# **KEN HOUSTON**

SAFETY • 6'3" • 197 lbs • COLLEGE: PRAIRIE VIEW A&M NFL SEASONS: 14 • YEARS WITH OILERS: 6 (1967-72) HOMETOWN: LUFKIN, TEXAS • BORN: NOV. 12, 1944 GAMES PLAYED: 196 • HALL OF FAME INDUCTION: 1986



Considered one of the best safeties in football history, Ken Houston picked off 49 passes (898 yards), recovered 21 fumbles and scored 12 touchdowns over his 14-season NFL career, earning Pro Bowl honors 12 consecutive times (1968-69 AFL, 1970-79 NFL). Houston returned an NFL-record nine interceptions for a touchdown in his six seasons as an Oiler. Four of those scores came in 1971, tying an NFL record. He returned two in one game against San Diego in the 1971 season finale, which also ties an NFL mark. His other three touchdowns came on a punt return, a fumble return and a blocked field goal return. Houston also holds the Oilers record for most career interception return yards with 650. With a long, fluid stride, Houston had excellent speed and quickness. His 6-3, 197-pound frame made him an ideal pass defender. Yet his lean, muscular body helped him to become a punishing tackler. Originally a ninth-round draft choice out of

Prairie View A&M, Houston earned a starter's role by the third game of his rookie season. Two weeks later in a game against the New York Jets, he scored two touchdowns, one on a 71-yard blocked field goal attempt, and the other on a 43-yard interception return. After excelling for six years with the Oilers, Ken was traded to the Redskins for five veteran players in 1973. The Redskins once referred to Houston as "pro football's most underrated superstar," but his capabilities were widely recognized. He won all-league acclaim with the Oilers in 1969 and 1971, and then was either All-Pro or All-NFC with the Redskins every year from 1973 to 1979. He was selected for either the AFL All-Star game or the AFC-NFC Pro Bowl 12 straight seasons from 1968 through 1979. He played in 183 consecutive games before suffering a broken arm against the New York Giants Nov. 25, 1979.





	KEN HOUSTON'S CAREER STATISTICS										
Year	Team	G	Int	Yds	Avg	TD	FR	TD			
1967-72	Houston	84	25	650	26.0	9	11	1			
1973-80	Washington	112	24	248	10.3	0	10	0			
Totals		196	49	898	18.3	9	21	1			

Additional Career Statistics: Punt Returns: 51 returns for 333 yards, 1 TD; Kickoff Returns: 3 returns for 80 yards

## FRANCHISE PRO FOOTBALL HALL OF FAMERS

34




# EARL CAMPBELL


RUNNING BACK • 5'11" • 232 lbs • COLLEGE: TEXAS NFL SEASONS: 8 • YEARS WITH OILERS: 7 (1978-84) HOMETOWN: TYLER, TEXAS • BORN: MARCH 29, 1955 GAMES PLAYED: 115 • HALL OF FAME INDUCTION: 1991



Earl Campbell, a 5-11, 232-pound ball-carrying dynamo from the University of Texas, joined the Houston Oilers as the first player taken in the 1978 National Football League Draft. The first player to earn All-Southwest Conference honors four years, Campbell was a consensus All-America and the Heisman Trophy winner in 1977. Campbell took the NFL by storm from the outset. In 1978, he was named the NFL's Most Valuable Player, All-Pro, and Rookie of the Year. He won the league rushing championship with a club-record 1,450 yards and was named to the AFC Pro Bowl squad. It was more of the same the next two years with NFL rushing titles, MVP honors, and consensus All-Pro acclaim each season. He followed his rookie campaign with 1,697 yards in 1979, but his finest year came in 1980 when he rushed for 1,934 yards, which at the time was second only to 0. J. Simpson's 2,003 yards gained in 1973. That year, Campbell gained over 200 yards in four games. In 1981, he won his fourth straight AFC rushing title with 1,376 yards. A sensational runner, Campbell was picked for the Pro Bowl five of his first six NFL seasons (1978-81, 1983). In his eightyear career, which finished in New Orleans, Campbell rushed 2,187 times

for 9,407 yards, and 74 touchdowns, retiring as the NFL's seventh all-time leading rusher. He also gained 806 yards on 121 receptions to bring his career combined net yards total to 10,213. He set Oilers records for most career yards (8,574), most career attempts (1,979), most touchdown runs (73) and most consecutive games with a rushing touchdown (5). His most famous performance came in a Monday night game against Miami in his rookie season. That night, he rushed for 199 yards and four touchdowns to lead the Oilers to a spectacular 35-30 victory. In spite of the constant pounding he took from opposing defenders, Earl missed only six games out of 115 because of injuries. Midway into his seventh season, he was traded by the Oilers to the New Orleans Saints for a first-round draft pick. He played a season and a half with the Saints before retiring after the 1985 campaign. Campbell is one of just four people officially designated a Texas Legend by the Texas State Legislature. The others are Davy Crockett, Sam Houston and Stephen F. Austin. Campbell was the only designee of the 20th century.






	EARL CAMPBELL'S CAREER STATISTICS											
RUSHING RECEIVING												
Years	Team	G	Att	Yds	Avg	TD	Rec	Yds	Avg	Lg	TD	
1978-84	Houston	91	1,979	8,574	4.3	73	115	718	6.2	66	0	
1984-85	New Orleans	24	208	833	4.0	1	6	88	14.7	39	0	
Totals		115	2,187	9,407	4.3	74	121	806	6.7	66	0	

Additional Career Statistics: Passing: 1 for 3 for 57 yards, 1 TD, 1 Int

## FRANCHISE PRO FOOTBALL HALL OF FAMERS

18




# CHARLIE JOINER


WIDE RECEIVER • 5'11" • 188 lbs • COLLEGE: GRAMBLING NFL SEASONS: 18 • YEARS WITH OILERS: 4 (1969-72) HOMETOWN: MANY, LA. • BORN: OCT. 14, 1947 GAMES PLAYED: 239 • HALL OF FAME INDUCTION: 1996



Charlie Joiner played 18 seasons in the NFL, including his first four with the Houston Oilers. One of the league's most prolific receivers, he amassed 750 career receptions for 12,146 yards and 65 touchdowns, ranking as the league's leading receiver of all-time when he retired at the age of 39 in 1986. His 18 seasons played were longer than any other wide receiver in history at the time of his retirement. The Oilers originally targeted Joiner for the defensive backfield when they picked the 5-11, 180-pounder from Grambling in the fourth round of the 1969 AFL-NFL Draft. Joiner played briefly on defense and the kickoff return team but soon became established as a premier pass catcher. Joiner caught 82 of his 750 career passes as an Oiler, totaling 1,480 yards and 12 touchdowns. He paced the squad with 681 yards and seven touchdown grabs in 1971. In his fourth season in 1972, Houston sent him to the Cincinnati Bengals in a four-player swap. Four years later in 1976, he was traded to San Diego. With the Chargers, Joiner blossomed into super-stardom. He and quarterback Dan Fouts

formed a lethal pass-catch team that accounted for the preponderance of his 586 receptions as a Charger. During his 11 years in San Diego, Joiner caught 50 or more passes seven times and had 70 or more receptions three seasons. Injuries cut into his playing time at the beginning, but in a 193-game span over his final 13 seasons, Joiner missed only one game. He was an All-NFL pick in 1980 and a Pro Bowl choice three times. In the 1980 AFC title game, he led the Chargers with six receptions for 130 yards and two touchdowns. Blessed with excellent speed and tantalizing moves, Joiner averaged 16.2 yards per catch and accounted for 12,146 yards and 65 touchdowns. When he was inducted into the Pro Football Hall of Fame in 1996, Joiner ranked fifth in receptions and sixth in receiving yardage on the NFL's all-time list. Joiner was once described by San Francisco 49ers coaching great Bill Walsh as "the most intelligent, the smartest, the most calculating receiver the game has ever known."





## **CHARLIE JOINER'S CAREER STATISTICS**

		RECEIVING								
Years	Team	G	Rec	Yds	Avg	TD				
1969-72	Houston	48	106	1,919	18.1	14				
1972-75	Cincinnati	39	82	1,463	17.8	6				
1976-86	San Diego	152	562	8,764	15.6	45				
Totals		239	750	12,146	16.2	65				

Additional Career Statistics: Passing: 0-1; Rushing: 8 rushes for 22 yards; Kickoff Returns: 10 returns for 94 yards

## FRANCHISE PRO FOOTBALL HALL OF FAMERS





# MIKE MUNCHAK

GUARD • 6'3" • 281 lbs • COLLEGE: PENN STATE

NFL SEASONS: 12 • YEARS WITH OILERS: 12 (1982-93)

HOMETOWN: SCRANTON, PA. • BORN: MARCH 5, 1960

GAMES PLAYED: 159 • HALL OF FAME INDUCTION: 2001



Mike Munchak was the eighth player overall and the first offensive lineman chosen in the 1982 National Football League draft. Selected by the Oilers, the former Penn State standout was an immediate success with the Houston club, earning the starting left guard spot in his first training camp. The 6-3, 281-pound lineman wasted little time establishing himself as one of the premier guards in the NFL. In 1984, in just his third year in the league, he was named to the first of seven All-AFC teams. That same year he received the first of nine Pro Bowl invitations. Not coincidentally, the Oilers' on-the-field successes increased as Munchak's development and experience increased. From their dismal 1-8 record in the strike-shortened 1982 season, the Oilers improved nearly every year that Munchak played. Along the way, the team advanced to the playoffs seven consecutive years (1987-1993) and captured the 1991 and 1993 AFC Central Divisional crowns. Munchak was a devastating blocker and considered the key to an offensive line that kept the Oilers at or near the top of the NFL's offensive statistical categories. In 1988 he led the Oilers' offensive line that gave

up just 24 quarterback sacks which was third in the NFL. It was also the fewest sacks allowed by the team in 10 seasons. The following season the offensive line held opponents to no sacks in six games. In 1991, the Oilers offensive line finished second in the AFC and fourth in the NFL in the fewest quarterback sacks allowed. Behind the Munchak-led line, Houston led the NFL in total offense in 1990 and passing offense in 1990 and 1991. The Oilers finished second in points scored in 1990 and second in total offense in 1991. Equally effective as a run blocker, Munchak led the Oilers offensive charge in 1993 as the team finished fourth in the NFL in both average gain per rushing play (4.4) and average gain per offensive play (5.3). Although he suffered from chronic knee problems, Munchak played in 159 regular season games. His 12 seasons with the Oilers tied him for second longest in the franchise's history at the time of his retirement. He became the first player inducted into the Hall of Fame who played his entire career with the Oilers. Long-time teammate Bruce Matthews presented Munchak for induction





## **MIKE MUNCHAK'S CAREER STATISTICS**

Career Games Played/Started (Playoffs): 1982: 4/3, 1983: 16/16, 1984: 16/16, 1985: 16/16, 1986: 6/6, 1987: 12/12 (2/2), 1988: 16/16 (2/2), 1989: 16/16 (1/1), 1990: 16/16 (1/1), 1991: 13/13 (2/2), 1992: 15/14 (1/1), 1993: 13/12 (1/1) Totals: 159/156 (10/10)

Additional Statistics: 1 TD (1-yard fumble recovery vs. Cleveland, 9/14/86)

## FRANCHISE PRO FOOTBALL HALL OF FAMERS






# **ELVIN BETHEA**

DEFENSIVE END • 6'2" • 260 lbs • COLLEGE: NORTH CAROLINA A&T NFL SEASONS: 16 • YEARS WITH OILERS: 16 (1968-83) HOMETOWN: TRENTON, N.J. • BORN: MARCH 1, 1946 GAMES PLAYED: 210 • HALL OF FAME INDUCTION: 2003



Defensive end Elvin Bethea, an eight-time Pro Bowl selection during his outstanding career with the Houston Oilers, was named to the five-man class of the 2003 Pro Football Hall of Fame that included running back Marcus Allen, guard Joe DeLamielleure, wide receiver James Lofton, and coach Hank Stram. A third-round draft pick in 1968 (77th player overall) Bethea played in 210 games over 16 seasons, never missing a game until breaking his arm on Nov. 13, 1977. He was considered a "steal" in a draft class that produced three future Hall of Fame players in Larry Csonka, Art Shell, and Ron Yary. When he retired, he held three team records relating to career service: most seasons (16), most career regular season games played (210), and most consecutive regular season games played (135). Having led the team in sacks in six seasons, Bethea's unofficial 105-career sack total still ranks first in franchise history, including his team-best 17 sacks in 1973. He recorded four sacks and a fumble recovery in his best single game performance against San Diego in 1976. He played in eight playoff games and posted 691 career tackles. Bethea also played in eight

Pro Bowls (1970, 1972-1976, 1979, 1980) and earned All-Pro second-team honors in 1973, 1975, 1978, and 1979. More than just a pass rusher, Bethea was also effective against the run. Eventhough 1974 was the first year such statistics were compiled by the Oilers, his 691 career tackles, are still among the best in franchise history, even excluding the first six years of his career. "When people ask me who the best guy I ever played against was I always tell them Elvin Bethea and Lyle Alzado because both of them were complete ballplayers," said Art Shell, Hall of Fame member of the Oakland Raiders. "Elvin was one of the quickest guys I've ever been around. We always had to double-team him. There were times when I was supposed to block him when he would get by me so quick. And then Gene Upshaw was supposed to pick him up and he also got by him so quick that we would get back to the huddle and Upshaw would say, 'Did you see that?' and I'd say, 'Yeah, I saw that. He just beat the heck out of me too!' Elvin was just a great player."





		Ξ	ELVIN BETHEA'S CAREER STATISTICS								
Years	Team	GP	Tackles	Sacks	FR	Int	Yds	TD			
1968-83	Houston	210	691	105	16	0	0	1			
Totals		210	691	105	16	0	0	1			

Additional Career Statistics: Safeties - 2, Fumble Return for TD - 1

## FRANCHISE PRO FOOTBALL HALL OF FAMERS

1



# WARREN MOON

QUARTERBACK • 6'3" • 212 lbs • COLLEGE: WASHINGTON NFL SEASONS: 17 • YEARS WITH OILERS: 10 (1984-93) HOMETOWN: LOS ANGELES, CALIF. • BORN: NOVEMBER 18, 1956 GAMES PLAYED: 208 • HALL OF FAME INDUCTION: 2006



Warren Moon, the fourth leading passer in NFL history, was inducted into the 2006 class of the Pro Football Hall of Fame. Moon played 10 years (1984-93) with the Oilers/Titans organization and holds the franchise records for passing yards (33,685) and touchdowns (196), while leading the Oilers to seven consecutive playoff appearances from 1987-93. During a 17-year NFL career, Moon played for the Houston Oilers, Minnesota Vikings, Seattle Seahawks and Kansas City Chiefs and amassed 49,325 passing yards, 291 touchdowns and 102 wins. He earned nine Pro Bowl invitations (tied for the most by a quarterback with John Elway and Dan Marino), posted nine 3,000 yard seasons, 49 300-yard games and led his team to nine playoff appearances. His eight consecutive playoff berths matched a feat accomplished by Terry Bradshaw and Joe Montana. At the time of his retirement, he held the single-season passing yardage record for three different franchises: Oilers (4,367 in 1991), Vikings (4,364 in 1994) and Seahawks (3,678 in 1997). Moon tallied many accomplishments during his Oiler career. His finest season came in 1990, throwing for 4,689 yards (363 for 584) and 33 touchdowns in only 15 games. He earned AP

NFL Offensive Player of the Year for his efforts and his third of nine Pro Bowl invitations. Against Kansas City in 1990, Moon threw for 527 yards, which ranks as the second highest single-game total in NFL history (Norm Van Brocklin, 554 yards in 1951). In 1991, he surpassed the previous season's yardage total with 4,690 yards and became just the third player (Marino, Fouts) in NFL history to produce consecutive 4,000 yard passing seasons. Moon joined the Oilers and the NFL in 1984, after six seasons in the Canadian Football League, where he led his team to five Grey Cups (League Champions). In the CFL, Moon threw for 21,228 yards and 144 touchdowns. Moon was driven to play in the CFL after drawing little interest from the NFL as a starting quarterback following his senior season at the University of Washington. Moon became the first African-American quarterback to be inducted into the Pro Football Hall of Fame and his legacy as a minority quarterback cannot be underestimated. At the time of his arrival in the NFL only two black quarterbacks had been significant starters for their NFL teams (Shack Harris, Rams; Doug Williams, Tampa Bav).





	WARREN MOON'S CAREER STATISTICS											
	PASSING									JSHING		
Year	Team	G	Att	Comp	Yds	TD	Int	Rating	Att	Yds	Avg	TD
1978-83	Edmonton	96	2,382	1,369	21,228	144	77	93.8	330	1,700	5.2	16
1984-1993	Houston	141	4,546	2,632	33,685	196	166	80.3	439	1,461	3.3	21
1994-96	Minnesota	39	1,454	882	10,102	58	42	80.0	69	143	2.1	0
1997-98	Seattle	25	786	458	5,310	36	24	80.2	33	50	1.5	1
1999-00	Kansas City	3	37	16	228	1	1	59.8	2	2	1	0
CFL Totals	1	96	2,382	1,369	21,228	144	77	93.8	330	1,700	5.2	16
NFL Totals	i	208	6,823	3,988	49,325	291	233	80.9	543	1,736	3.2	22
Career Total	als	304	9,205	4,157	70,553	435	310	87.4	873	3,436	4.2	38
									'			

## FRANCHISE PRO FOOTBALL HALL OF FAMERS

7/4]



## **BRUCE MATTHEWS**

GUARD/TACKLE/CENTER • 6'5" • 305 lbs • COLLEGE: USC NFL SEASONS: 19 • YEARS WITH OILERS: 19 (1983-2001) HOMETOWN: ARCADIA, CALIF. • BORN: AUGUST 8, 1961 GAMES PLAYED: 296 • HALL OF FAME INDUCTION: 2007



Arguably one of the best offensive linemen to ever play the game, Bruce Matthews became the first Tennessee Titan to be inducted into the Pro Football Hall of Fame. At the time of his retirement, Matthews played in more NFL games (296) than any non-kicker in the league's history. Longevity and durability were his hallmarks, but that coupled with his unparalleled play, earning a league record 14 consecutive Pro Bowl (9 at guard and 6 at center) selections (tied with Merlin Olsen) and seven times named AP All-Pro, made him one of the all-time greats. He rose to the challenges presented to him in starting at every position on the offensive line during his NFL career (87 C, 99 LG, 67 RG, 22 RT, 17 LT). He becomes the first Hall of Fame offensive lineman to play significant time at all five offensive line positions. A constant for the Oilers/Titans franchise, Matthews started in a team record 229 consecutive games (streak started at Indianapolis, Nov. 29, 1987) and never missed a game because of injury. His 19 seasons also are a team record and he ranks second in NFL history for years with one team behind Jackie Slater, who spent 20 seasons with the Rams. Matthews and G Randall McDaniel (Vikings) were the only two NFL players to play in every game during the decade of the 90's. Matthews was a part of nearly one-half of the franchise's first 42-years of history and helped the team win 146 games, make the playoffs

nine times, earn the only three AFC Central titles in team history, earn an AFC Championship and the franchise's only Super Bowl appearance. He blocked for 15 quarterbacks and 27 running backs, including five different 1,000-yard rushers (Earl Campbell, Mike Rozier, Lorenzo White, Gary Brown and Eddie George). During his career, he played in offenses that produced nine 1,000-yard rushing seasons and eight 3,000-yard passers. Additionally, he played in 42 different stadiums during his NFL career. During his career, Matthews blocked on a line that helped produce 65 100-yard rushing performances and 48 300-yard passing performances. Originally drafted by the Houston Oilers in the first round (ninth overall) of the 1983 NFL Draft, Matthews earned All-America honors at the University of Southern California. Matthews and his brother, Clay, each played 19 NFL seasons and the duo set an NFL record for games played by a pair of brothers with 574 games. Clay Matthews played in 278 games during his NFL career. Matthews had his number 74 iersev retired by the team and was inducted into the organization's Hall of Fame during a December, 2002 ceremony. Matthews joined a 2007 Hall of Fame class that included Dallas Cowboys WR Michael Irvin, Buffalo Bills RB Thurman Thomas, Detroit Lions TE Charlie Sanders, Cleveland Browns G Gene Hickerson, and St. Louis CB Roger Wehrli.





#### **BRUCE MATTHEWS' CAREER STATISTICS**

**Career Games Played/Started (Playoffs):** 1983: 16/15, 1984: 16/16, 1985: 16/16, 1986: 16/16, 1987: 8/5 (2/2), 1988: 16/16 (2/2), 1989: 16/16 (1/1), 1990: 16/16 (1/1), 1991: 16/16 (2/2), 1992: 16/16 (1/1), 1993: 16/16 (1/1), 1994:16/16, 1995: 16/16, 1996: 16/16, 1997: 16/16, 1998: 16/16, 1999: 16/16 (4/4), 2000: 16/16 (1/1), 2001: 16/16, **Totals: 296/292 (15/15)** 

Career Starts Breakdown by Position: 1983, RG 15; 1984, C 9, RG 1, RT 6; 1985, RT 16; 1986, LT 16; 1987, RG 5; 1988, RG 16; 1989, RG 15, C 1; 1990, RG 15, C 1; 1991, C 16; 1992, C 16; 1993, C 16; 1994, C 15, LT 1; 1995, LG 16; 1996, LG 16; 1997, LG 16; 1998, LG 16; 1999, LG 12, C 4; 2000, LG 16; 2001, LG 7, C 9; Totals: 87 C, 99 LG, 67 RG, 22 RT, 17 LT

## FRANCHISE PRO FOOTBALL HALL OF FAMERS

78



## **CURLEY CULP**

DEFENSIVE TACKLE • 6'2" • 265 lbs • COLLEGE: ARIZONA STATE NFL SEASONS: 14 • YEARS WITH OILERS: 7 (1974-1980) HOMETOWN: YUMA, ARIZ. • BORN: MARCH 10, 1946 GAMES PLAYED: 179 • HALL OF FAME INDUCTION: 2013



Curley Culp was voted into the Pro Football Hall of Fame in 2013. A sixtime Pro Bowl selection, Culp played in 179 games during his NFL career with the Kansas City Chiefs (1968-1974), Houston Oilers (1974-1980) and Detroit Lions (1980-81). He was considered the prototypical nose tackle and helped pioneer the 3-4 defense. Hailing from Arizona State, where he was an All-American in both football and wrestling, Culp was selected in the second round of the 1968 NFL Draft by the Denver Broncos, who intended to use him as an offensive guard. However, his brief stint in Denver ended when he was traded to the Chiefs, who inserted him permanently on the defensive side. In 1969, the Chiefs won Super Bowl IV, and Culp was an instrumental member of one of the league's top defenses. He helped the Chiefs defeat the Oakland Raiders in the AFL Championship Game and the Minnesota Vikings in the Super Bowl. In 1974, during his seventh campaign in Kansas City, Culp was traded to the Oilers along with a first-round draft pick (used to select Robert Brazile) in exchange for John Matuszak. The move paid almost immediate dividends for the Oilers, who previously suffered through 1-13 records in both 1972 and 1973. In 1975, Culp's first full season in Houston, he helped the Oilers to a record of 10-4,

the first winning mark for the club in eight years. With Culp anchoring the defense, the Oilers finished with the AFC's top-ranked run defense (third in the NFL). Individually, Culp produced arguably the finest season of his career, recording 11.5 sacks and earning NFL Defensive Player honors by the Newspaper Enterprise Association. Culp continued as a leader of the Oilers defense that culminated in back-to-back appearances in the AFC championship games in 1978 and 1979. He was named to one AFL All-Star Game and five Pro Bowls during his career. Culp also was picked as a first-team All-Pro in 1975 and a second-team selection in 1971, 1977, 1978, and 1979. He was selected first- or second-team All-AFC five times. "Curley Culp was perhaps the strongest man I ever lined up against," said Raiders Hall of Fame center Jim Otto. Culp used his strong wrestling background to create havoc for opposing guards and centers. He was the 1968 NCAA heavyweight wrestling champion and was named to the U.S. Olympic wrestling team that year. Culp joined a 2013 Hall of Fame class that included offensive linemen Larry Allen and Jonathan Ogden, wide receiver Cris Carter, coach Bill Parcells, linebacker Dave Robinson and defensive lineman Warren Sapp.





Years	Team	GP
1968-74	Kansas City	82
1974-80	Houston	92
4000 04	D 4 34	_

<u>1980-81</u> <u>Detroit</u> <u>5</u> **Totals** <u>179</u>

**CURLEY CULP'S CAREER STATISTICS** 

## **RETIRED JERSEY NUMBERS**

In the history of the Oilers/Titans franchise, only six players have had the distinction of having their jersey number retired — **Jim Norton** (No. 43), **Elvin Bethea** (No. 65), **Earl Campbell** (No. 34), **Mike Munchak** (No. 63), **Bruce Matthews** (No. 74), and **Warren Moon** (No. 1).



Jim Norton played nine seasons for the Oilers (1960-68) as a safety and as a punter, establishing team records at both positions. As a rookie from the University of Idaho, Norton was a member of the Oilers' 1960 AFL Championship team. A four-time league all-star, he holds the club record for most interceptions in a career with 45. Also an accomplished punter, Norton was tops in club history with 519 career punts for a 42.3-yard career average and a long kick of 79 yards (11/22/64 vs. Kansas City).



Elvin Bethea joined the Oilers in 1968 after an outstanding career at North Carolina A&T. He started at defensive end in the 1968 season opener and didn't miss a game until breaking his arm in November 1977. That streak of 135 consecutive games played stands third in team history. An eight-time Pro Bowler (1970, 1972-76, 1978-80), Bethea ranks second for most seasons played (16, 1968-83), while his 210 games played (1968-83) also stands second behind Bruce Matthews. Bethea led the team

in sacks six times, including a career-best mark of 17 in 1973. The Oilers honored him with an "Elvin Bethea Appreciation Night" on Aug. 4, 1983. He became the sixth player in franchise history to be inducted into the Pro Football Hall of Fame on Aug. 3, 2003.



Earl Campbell, the franchise's second leading rusher and a member of the Pro Football Hall of Fame, was honored by having his number retired at ceremonies on Aug. 13, 1987. He set a single-season club record with a league-leading 1,450 yards his rookie season. Campbell followed that performance with 1,697 yards in 1979 and an astounding 1,934 yards in 1980. Both those totals led the NFL and the latter was second only to O.J. Simpson's 2,003 yards in 1973. Campbell was selected to five Pro Bowls

(1978-81, 1983) and retired as the NFL's seventh all-time leading rusher (9,407). He ranks second in franchise history in career rushing yards (8,574) and attempts (1,979), first in touchdown runs (73) and first in most consecutive games with a rushing touchdown (5).



Mike Munchak joined the Oilers as a first-round draft pick in 1982 out of Penn State. He was the first offensive lineman selected in the draft and the eighth overall selection. Munchak won the starting left guard position as a rookie and went on to play in 12 campaigns (1982-93) and 159 games (156 starts) for the Oilers. He is tied for third on the team's all-time list for seasons played and ranks fifth in games played. Munchak became a fixture on an offensive line that helped the Oilers to seven consecutive

playoff appearances (1987-93). One of the premier guards in the National Football League, Munchak was selected to NFL's "Team of the Decade" for the 1980s and was chosen in 1989 to Oilers' 30th Anniversary "Dream Team." He ranks second in club annals with nine Pro Bowl selections, seven as a starter. Munchak announced his retirement on July 21, 1994, and on the same day, K.S. "Bud" Adams, Jr,. announced that jersey No. 63 would be retired on "Mike Munchak Appreciation Day" on Nov. 6, 1994.



Bruce Matthews played in more games (296) than any non-kicker in NFL history. Longevity and durability were his hallmark. And that, coupled with his unparalleled play, in which he tied a league record with 14 Pro Bowl selections (tied with Merlin Olsen) and earned All-Pro honors six times, made him one of the all-time greats. He rose to the challenges presented to him in playing every position on the offensive line during his NFL career (87 at center, 99 at left guard, 67 at right guard, 22 at right tackle,

and 17 at left tackle). His number was retired during a halftime ceremony in Nashville on Dec. 8, 2002.



Warren Moon, the fourth leading passer in NFL history, played 10 years (1984-93) with the organization and holds the franchise records for passing yards (33,685) and touchdowns (196), while leading the Oilers to seven consecutive playoff appearances from 1987-93. Moon's finest season came in 1990, throwing for 4,689 yards (363-for-584) and 33 touchdowns in only 15 games and becoming the third player in NFL history to produce consecutive 4,000-yard passing seasons. He earned AP NFL Offensive

Player of the Year for his efforts and his third Pro Bowl berth. His jersey was retired in a halftime ceremony in Nashville on Oct. 1, 2006.

## TITANS/OILERS HALL OF FAME

In recognition of the 40th season of the Houston Oilers/Tennessee Titans organization in 1999, the team's late owner K.S. "Bud" Adams, Jr. created an official team Hall of Fame, featuring players and staff from the past, while creating a special place for Titans stars of the future to be recognized. To date, 13 individuals have been named to the franchise's Hall of Fame:

NAME	POSITION	YEARS WITH FRANCHISE	INDUCTED
K.S. "Bud" Adams, Jr.	Team Owner/Founder	1959-2013	Sept. 7, 2008
Elvin Bethea	Defensive End	1968-83	Dec. 9, 1999
George Blanda	Quarterback/Kicker	1960-66	Dec. 9, 1999
Earl Campbell	Running Back	1978-84	Dec. 9, 1999
Eddie George	Running Back	1996-2003	Oct. 27, 2008
Mike Holovak	General Manager	1981-99	Dec. 9, 1999
Ken Houston	Safety	1967-72	Dec. 9, 1999
Bruce Matthews	Offensive Lineman	1983-2002	Dec. 8, 2002
Steve McNair	Quarterback	1995-2005	Oct. 27, 2008
Warren Moon	Quarterback	1984-93	Oct. 1, 2006
Mike Munchak	Guard	1982-93	Dec. 9, 1999
Jim Norton	Safety/Punter	1960-68	Dec. 9, 1999
Frank Wycheck	Tight End	1995-2003	Oct. 27, 2008

## **OILERS LOGO HISTORY**

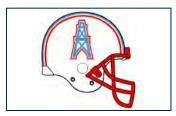
The original Oilers helmet, circa 1960, was blue with a white stripe down the middle. The oil derrick logo was also white. Although the derrick itself remained, many subtle changes were made to the helmets over the years. In 1964, two red stripes were added to the white striping on top of the helmet. Two years later, the helmet color was changed to silver with red and blue striping. The derrick, meanwhile, was changed to blue with a red outline and white background. In 1972, the helmet color was switched back to blue with red and white striping, while the derrick was changed to white with a red outline. Three years later, the helmet color was changed to its familiar white with red and blue striping. The derrick was then switched to blue with a red outline. The helmets boasted a gray facemask. In 1981, the facemask was switched to red. In 1997, the Oilers added the Tennessee logo to the back of their helmet upon their relocation to Nashville. In 1999, the franchise unveiled a new logo as the team was renamed the Tennessee Titans.














The original Houston Oilers helmet from 1960-65 was blue with a white stripe down the middle.














## FRANCHISE HOMES

#### JEPPESEN STADIUM — Houston



**Years Played** . . . . 1960-64 **Record** . . . . . . . 26-11

First Game. . . . . . 9/18/60 — Oilers 38, Los Angeles Chargers 28 (20,156)

**Last Game**..... 12/20/64 — Oilers 34, Denver 15 (15,839)

**Highlights:** Oilers capture inaugural AFL Championship with a 24-16 win over the San Diego Chargers at Jeppesen Stadium (1/1/61)...Oilers defend that title the following year with a 10-3 win at San Diego...Jeppesen record crowd of 37,981 watches Dallas nip Oilers 20-17 in overtime in the 1962 AFL Championship Game (12/23/62).

#### RICE STADIUM — Houston



**Years Played** . . . . 1965-67 **Record** . . . . . . . . 11-10

First Game. . . . . 9/12/65 — Oilers 27, New York Jets 21 (52,680)

Last Game . . . . . 12/16/67 — Oilers 24, San Diego 17 (19,870) Highlights: Oilers wallop Denver 45-7 (9/3/66), setting an AFL record by not

**Highlights:** Oilers wallop Denver 45-7 (9/3/66), setting an AFL record by not allowing a Broncos first down...after four straight losing seasons, Oilers clinch Eastern Division title with 24-17 win over Chargers (12/17/67)...in 1967, Oilers become first team to go from last in the division to first in one season.

#### ASTRODOME — Houston



**Years Played** . . . . 1968-96 **Record** . . . . . . . . . 116-105-2

First Game...... 9/9/68 — Kansas City 26, Oilers 21 (45,083) Last Game...... 12/15/96 — Cincinnati 21, Oilers 13 (15,131)

Highlights: Astrodome was the first domed stadium in the NFL...Oilers 3-2 in playoff games at Astrodome...Oilers appeared in 16 "Monday Night Football" telecasts, going 10-6...in 1980 season finale against Minnesota (12/21/80), Earl Campbell sets NFL record with his fourth 200-yard rushing game of the season... Campbell finishes with 1,934 yards, then the second-highest total in league history...Oilers set team record for points in a game with 58-14 drubbing of Cleveland (12/9/90)...Oilers beat Steelers 31-6 to win first-ever undisputed AFC Central Division title (12/8/91)...Oilers win club-record 11th consecutive game with 24-0 win over the New York Jets (1/2/94)...three former Oilers — Elvin Bethea (No. 65), Campbell (No. 34) and Mike Munchak (No. 63) — have their numbers retired.

### **LIBERTY BOWL — Memphis**



**Year Played** . . . . 1997 **Record** . . . . . 6-2

First Game...... 8/31/97 — Oilers 24, Oakland 21, OT (30,171) Last Game...... 12/21/97 — Oilers 16, Pittsburgh 6 (50,677)

**Highlights:** The Oilers played their first season in Tennessee at the Liberty Bowl in Memphis...Eddie George ties a franchise record with 216 yards rushing as the Tennessee Oilers win their inaugural game in Tennessee, a 24-21 overtime win over Oakland in Memphis...Oilers close out season with 16-6 win over division-winner Pittsburgh.

### **DUDLEY FIELD (VANDERBILT STADIUM) — Nashville**



**Year Played**.....1998 **Record**......3-5

First Game.......9/13/98 — San Diego 13, Oilers 7 (41,089) Last Game......12/26/98 — Minnesota 26, Oilers 16 (41,121)

**Highlights:** Frank Wycheck catches pass from Steve McNair to score club's first touchdown in Nashville (9/13)...Oilers pummel Cincinnati 44-14 for first win in Nashville (10/18)...Al Del Greco kicks game-winning field goal to secure season sweep of Pittsburgh (11/15).

#### LP FIELD — Nashville



Years Played . . . . 1999-Present

First Game. . . . . 9/12/99 — Tennessee 36, Cincinnati 35 (65,272)

Highlights: At LP Field, the Tennessee Titans have recorded a 74-50 home record (combined regular season and playoffs), including an undefeated 9-0 home mark in 1999. Adelphia Coliseum, as the stadium was first named, opened its doors in the national spotlight with a preseason victory over the Atlanta Falcons on Aug. 27, 1999. Tennessee opened the regular season with a come-from-behind 36-35 victory over Cincinnati. But the most memorable victory of the season came in a 22-16 Wild Card victory over Buffalo on Jan. 8, 2000. In that game, Kevin Dyson fielded a lateral pass from Frank Wycheck with 16 seconds left and raced 75 yards down the sideline for the winning score. That play, which propelled Tennessee into an AFC Divisional showdown at Indianapolis the following week, was immediately dubbed "The Music City Miracle" and will go down as one of the most memorable moments in NFL history. The Titans won 12 consecutive games to open their new stadium, breaking the NFL record. The Coliseum changed its name to LP Field on June 6, 2006, when the Titans reached a 10-year stadium naming rights agreement with Louisiana-Pacific Corporation.

## HISTORICAL HIGHLIGHTS

Click HERE for 1959-94 highlights at www.titansonline.com.

#### 1995

January 5 - Oilers announce that Jeff Fisher will remain as head coach, officially becoming the 15th head coach in franchise history.

January 17 - As his first hire, Fisher brings in Jerry Rhome under the title of Offensive Coordinator.

March 3 - The Oilers jump into the free-agent pool and sign the NFL's all-time leading kickoff returner, Mel Gray. Gray joins the Oilers after successful stints with the Detroit Lions and New Orleans Saints.

March 7 - The team announces five-year contract with KHTV/Channel 39 to broadcast Oilers' preseason games. The pact reunites the team and KHTV, which carried Oilers preseason action in '89.


March 23 - Houston lures in one of the most coveted unrestricted free agents by signing C Mark Stepnoski from the Dallas Cowboys.

March 28 - The Oilers sign veteran QB Chris Chandler from the Rams.

April 22 - With the third overall choice in the draft, Houston selects Alcorn State QB Steve McNair.

July 25 - QB Steve McNair signs contract at press conference held at Oilers' training

August 11 - Tennessee newspaper reports that Nashville Mayor Phil Bredesen is meeting with Oiler officials. Nashville is willing to build new stadium if it will attract a professional team. K.S. "Bud" Adams, Jr. and Bredesen execute an agreement that gives the City of Nashville a 70-day exclusive negotiating period with the Houston Oilers to build a stadium and relocate the team.



The Oilers draft McNair in 1995

August 19 - Oilers-Chargers preseason game is canceled by NFL after field is deemed unplayable for safety reasons.

September 3 - The Oilers travel to Jacksonville and defeat the Jaguars 10-3 in the expansion team's inaugural game.

September 24 - QB Chris Chandler connects on 23 of 26 passes for 352 yards and four touchdowns, leading Oilers to a 38-28 win over the Bengals at Riverfront Stadium. Chandler's 88.46 completion percentage misses the NFL record by one completion. Chandler, who hooked up with rookie WR Chris Sanders on touchdown passes of 58 and 46 yards, is named AFC Offensive Player of the Week.

November 2 - Oilers' long-time equipment assistant Bill "Mojo" Lackey passes away after a massive stroke.

November 5 - Oilers win 37-10 over Browns and dedicate game to "Mojo" and his family. The win marks the Oilers' largest margin of victory at Cleveland since a 40-10 decision on Oct. 12, 1975.

November 12 - K.S. "Bud" Adams, Jr. and the Oilers announce the establishment of the Bill "Mojo" Lackey Memorial Award, which would be given to the player, coach or front office staff member that best exemplifies the qualities of the former equipment assistant. A \$10,000 check is given to the winner to be awarded to charity in his or her name.

November 16 - K.S. "Bud" Adams, Jr. and Nashville Mayor Phil Bredesen sign a relocation agreement to move the Oilers to Tennessee.

December 14 - G Bruce Matthews, S Blaine Bishop, CB Darryll Lewis and C Mark Stepnoski are selected to the Pro Bowl. Matthews sets the Oiler mark for consecutive selections with his eighth consecutive Pro Bowl

December 17 - Paul "Hoss" Noska, equipment assistant, is honored with the first Bill "Mojo" Lackey Memorial Award.

#### 1996

March 26 - Oilers sign veteran WR Willie Davis from the Kansas City

April 20 - After trading down in the first round (from 9th to 17th) to acquire extra picks from Oakland, General Manager Floyd Reese and Head Coach Jeff Fisher execute a trade with the Seattle Seahawks to move back up to the 14th spot in the 1996 draft to select Heisman Trophy winner

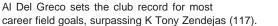
Eddie George from Ohio State. Sent to the Seahawks in the trade was DT Glenn Montgomery.

April 30 - The National Football League approves the team's relocation to Nashville in a special owners' meeting held in Atlanta, Ga.

May 3 - Adding more weapons to the offense, the Oilers agree to terms with RB Ronnie Harmon from the San Diego Chargers.

May 7 - Voters of Davidson County in Nashville, Tenn., overwhelmingly approve a referendum held to decide on the use of public funding for a new downtown stadium. George speaks with the media after

October 20 - With a 22-yard field goal, K being drafted 14th overall in 1996



October 27 - Del Greco kicks the longest field goal in team history with a 56-yarder at the end of the first half versus the 49ers.

November 17 - In a clash with the Miami Dolphins, G Bruce Matthews becomes the Oilers' all-time leader in games played with his 211th contest, breaking Elvin Bethea's mark of 210. Matthews would go on to also set the team marks for most consecutive games played and started.

December 12 - G Bruce Matthews, S Blaine Bishop, C Mark Stepnoski and ST player John Henry Mills are selected to the Pro Bowl. Matthews extends the Oiler mark for consecutive selections (9) and ties G Mike Munchak for most overall selections (9).

**December 15** – Oilers play their final game in Houston with a 21-13 loss to the Cincinnati Bengals in the Astrodome.

December 22 - RB Eddie George finishes the 1996 season with 1,368 yards rushing en route to Rookie of the Year accolades. In addition, George's ground totals were only 82 yards shy of RB Earl Campbell's rookie record of 1,450. On this day, George would also help the Oilers to a 24-21 win over the Baltimore Ravens for a franchise-best 6-2 road record.

## 1997

January 1 - The team promotes linebackers coach Gregg Williams to defensive coordinator.

January 3 - After relieving Jerry Rhome of his duties, the Oilers make wide receivers coach Les Steckel the team's offensive coordinator/quarterbacks coach.

### **McNAIR AND GEORGE**

First round draft picks in consecutive years, QB Steve McNair (drafted in 1995) and RB Eddie George (drafted in 1996) became the centerpieces of a team that advanced to the playoffs in four of five years (1999, 2000, 2002, 2003). From 1997, McNair's first season as a starter, until Eddie George's final season as a Titan in 2003, the two combined to pull the franchise to new heights, including the team's first Super Bowl appearance (XXXIV). The duo started in the same backfield 107 times during their seven seasons together and posted a 67-40 record (.626 winning percentage) in those games, and 5-4 in postseason. The 2003 season would be memorable for both as McNair was named Co-MVP of the NFL, becoming only the franchise's second player to garner the honor (Campbell in 1979) and George became the franchise's all-time leading rusher, passing Earl Campbell and becoming only the 17th running back to reach 10,000 career rushing yards. Each player personified toughness with legendary stories told of McNair returning from injuries to lead his team to victory and George never missing a start in his eight year franchise career - 128 games which represented the most consecutive starts in NFL history for a running back to start a career.



## **HISTORICAL HIGHLIGHTS**

**February 24** – Oilers trade QB Chris Chandler to the Atlanta Falcons for two 1997 draft choices (4th and 6th).

May 3 – City of Nashville holds ground-breaking ceremonies for the team's downtown stadium.

May 8 – After formulating an agreement earlier with Harris County (Houston), K.S. "Bud" Adams, Jr. and Astrodome USA owner Drayton McLane, Jr. reach a settlement for the final year of Oilers' lease at the Astrodome. Under appointed mediator Alice Oliver Parrott, the two sides clear the biggest step in the team's ability to play games in Tennessee for the 1997 season.

**June 5** – Oilers reach agreement with Memphis Sports Authority, clearing the way for the team to play its games in the Liberty Bowl.

June 12 – Oilers hold press conference in Nashville to formally announce the club's intention to play the 1997 season in Tennessee, and introduce an inaugural patch and logo which merges the Oilers traditional "Oil derrick" with the Tennessee state flag.

**July 18** – Oilers players report to Tennessee State University for their first training camp in the state of Tennessee. Also, Oilers sign DE Kenny Holmes, 1997 first-round selection, to a four-year contract.

July 19 – Oilers sign GM Floyd Reese to a four-year extension running through 2001 season.

August 2 - Oilers play first preseason game of 1997 season at Liberty Bowl in Memphis, falling to the New Orleans Saints 21-12.

**August 9** – Oilers play their first ever game at Vanderbilt Stadium, an 18-12 preseason loss to the Washington Redskins.

**August 15** – Oilers move into their temporary training facility in Bellevue.

**August 23** – Oilers promote Don MacLachlan to Executive Vice President of Marketing, Broadcasting, and Ticketing.

August 27 - Oilers sign free agent SS Blaine Bishop.

**August 31** – Oilers open their inaugural season in the state of Tennessee with a 24-21 overtime win over the Oakland Raiders at Liberty Bowl. RB Eddie George ties Billy Cannon's franchise record for rushing yards in a game with 216 yards on 35 carries. With the game-winning field goal in overtime, K Al Del Greco becomes the Oilers all-time points leader, surpassing George Blanda's total of 596 points.



George posts a record game against Oakland in the 1997 regular season opener

October 27 - In their first-ever trip to Arizona, the Oilers defeat the Cardinals 41-14.

**November 27** – Oilers defeat Dallas 27-14 on Thanksgiving Day in front of a national-television audience. It marked the first regular season game in Texas for the Oilers since their move to Tennessee.

**December 11** – G Bruce Matthews, RB Eddie George, and SS Blaine Bishop are selected to the Pro Bowl. Matthews extends the mark for consecutive selections (10) and surpasses G Mike Munchak for most overall selections (9).

**December 14** – Oilers fall to the Baltimore Ravens 21-19 in the final game at Baltimore's Memorial Stadium. It marked the second time the Oilers closed the stadium, because on Dec. 18, 1983, the Oilers played at the Baltimore Colts in what would be their final game in Baltimore.

**December 21** – Oilers close their inaugural season in Tennessee with an 8-8 record after a 16-6 win over Pittsburgh in Memphis.

## **HOUSTON OILERS TO TENNESSEE TITANS**

After trying unsuccessfully for many years to construct a deal with the city of Houston for a new football or multi-use stadium, Oilers owner K.S. "Bud" Adams, Jr. decided that moving his franchise to another city might be the only solution left to keep the team financially competitive. In the spring of 1995, research was completed and several cities were identified as desirable for relocation and at the top of the list was Nashville, Tenn. In the summer of 1995, Adams contacted Nashville's mayor, Phil Bredesen, to see if the city would be interested in having the team relocate to the region. A 70-day exclusive negotiating period was agreed to and in November the two had signed a relocation agreement that would bring the Oilers to Nashville. In April of 1996, the NFL approved the team's relocation and on May 7th, the voters of Davidson County approved a referendum on using public funding for the new downtown stadium. Dec. 15, 1996 would mark the Oilers final home game at the Astrodome in Houston - a 21-13 loss to Cincinnati in front of 15,131 fans. In May of 1997, the team reached a settlement with the Astrodome that let them escape the final year of the contract and allowing the team to play the 1997 season in Tennessee. With the new stadium in Nashville still two years from completion, the team decided to play at Memphis' Liberty Bowl until the stadium was complete. The Tennessee Oilers opened their inaugural season in the state of Tennessee with a 24-21 overtime win over the Oakland Raiders at the Liberty Bowl in front only 30,000 fans. The Oilers struggled with low attendance throughout the 1997 season and by March of 1998, the Oilers reached an agreement to play the 1998 season at Vanderbilt Stadium in Nashville. Crowds at Vanderbilt Stadium were an improvement from the previous year, but the team could only muster a 3-5 home mark. During the 1998 season, Adams announced the Oilers name would be retired and the team would be renamed the Titans as they entered their new stadium for the 1999 season. In April of 1999, the team unveiled their new Titans uniforms and in August the team played its first game at the new Adelphia Coliseum (in 2002 Adelphia's name is removed and in 2006 it is named LP Field). The 1999 season ends with the franchise's first Super Bowl berth in the team's 40-year history. A total of 20 players endured the entire odyssey of playing in Houston in 1996, Memphis in 1997, Vanderbilt in 1998 and LP Field in 1999.



Adams presents Mayor Bredesen with an official team jersey

#### 1998

**February 14** – Oilers agree to terms with free agent WR Yancey Thigpen from Pittsburgh.

**February 19** – Oilers agree to terms with free agent P/K Craig Hentrich from Green Bay.

**February 24** – Oilers reach agreement with Shelby County Sports Authority and Memphis Park Commission to be released from the final year of their lease at the Liberty Bowl.

## **HISTORICAL HIGHLIGHTS**

March 4 – Oilers and Vanderbilt University reach tentative agreement for the Oilers to play at Vanderbilt Stadium for the 1998 season.

March 11 - Oilers agree to terms with free agent TE Jackie Harris from Tampa Bay.

**April 16** – A tornado rips through Nashville, damaging three cranes and 10 portable trailers at the Oilers East Bank Stadium construction site.

**April 18** – In the franchise's first draft as the Tennessee Oilers, the club selects WR Kevin Dyson from Utah with its first-round selection (16th overall) in the NFL Draft.

**April 23** – Oilers finalize deal to play at Vanderbilt Stadium for the 1998 season.

May 15 – Oilers finalize deal to acquire land in MetroCenter for a permanent practice facility to be finished in the summer of 1999.

May 28 – Oilers reach agreement with Tennessee State University to hold the Oilers 1998 Training Camp on TSU's campus. It marks the first time in club history that the Oilers have had consecutive training camps outside the state of Texas.

**July 29** – Owner K.S. "Bud" Adams, Jr., listens to the Tennesssee fans and announces that he will change the name of the team. An advisory council is later formed to research names and a "Guess the Name" contest is introduced to fans to gain additional feedback.

Oct. 18 - Oilers win first home game in Nashville, a 44-14 victory over Cincinnati.

**Oct. 29** – Former Oiler and nine-time Pro Bowl Guard Mike Munchak is announced among 76 nominees for the Pro Football Hall of Fame.

**Sept. 12** – Oilers play first regular season home game in Nashville vs. San Diego Chargers.

Nov. 4 - First Oilers coach, Lou Rymkus, passes away at 78.

Nov. 14 – Oilers owner K.S. "Bud" Adams, Jr., announces that the Oilers will become the "Tennessee Titans" beginning in 1999. "We wanted a new nickname to reflect strength, leadership and other heroic qualities," Adams said.

**Dec. 22** – Oilers owner K.S. "Bud" Adams, Jr., unveils new Tennessee Titans logo and colors, featuring the fire of the Titans and exemplifying power, strength, knowledge and excellence. "I feel we have developed a logo that fans throughout the state of Tennessee and around the country will embrace for years to come," Adams said.

**Dec. 26** – Oilers era comes to end against Minnesota Vikings.



Adams announces team name change to the Titans

### 1999

**January 1** – G Bruce Matthews and P Craig Hentrich earn All-Pro honors. **February 8** – G Bruce Matthews, P Craig Hentrich, RB Eddie George & TE Frank Wycheck represent AFC in Pro Bowl.

February 26 - Steve Walters (WR's) and Jim Washburn (DL) added to coaching staff.

**April 13** – Titans unveil new uniforms and helmets before packed crowd at the new stadium.



George, Wycheck, Hentrich and Bishop model the Titans new uniforms

**April 17** – Titans make Florida DE Jevon Kearse their first selection in the 1999 NFL Draft.

**May 3** – Veteran players tour stadium and practice facilty. Mr. Adams presents pair of tickets to each stadium worker in appreciation of their hard work.

May 3 – George Henshaw promoted to Assistant Head Coach/Running game. Jim Schwartz added to staff as Defensive Assistant/Quality Control Coach.

May 8 - Final auditions determine first ever Titans cheerleading squad.

May 13 - 11-time Pro Bowl offensive lineman Bruce Matthews re-signs with team.

May 14 - Stadium lights turned on for 100-hour test.

May 17 – Titans announce that 1999 training camp will be held at Baptist Sports Park in Bellevue.

May 18 - Stadium sod is laid down.

July 8 - Adelphia Coliseum name and logo are unveiled at a downtown ceremony.

**July 23** – Titans name former Minnesota Senior Vice President Jeff Diamond President and Chief Operating Officer, and agree to terms with former Pittsburgh Pro Bowl quarterback Neil O'Donnell.

**July 27** – The Titans sign their first-round draft selection, Florida DE Jevon Kearse, to a multi-year contract.

**August 15** – The Tennessee franchise plays its first preseason game under the name Titans, a 22-20 loss at Kansas City. The game is the first in franchise history played in a uniform other than the Oilers.

**August 27** – Titans defeat Atlanta, 17-3, in the first preseason game at Adelphia Coliseum.

September 2 – Owner K.S. "Bud" Adams, Jr. and his wife, Nancy, announce the creation of the Tennessee Titans Foundation, an organization established to serve the charitable interests of the state of Tennessee by providing financial support and other resources to non-profit organizations, enriching and strengthening communities throughout the state. Adams donates \$500,000 to start the foundation.

**September 5** – Cornerback Darryll Lewis, the team leader in interceptions in each of the past five seasons, is released.



Faith Hill sings at inaugural game of the new stadium

September 12 - Al Del Greco kicks a

33-yard field goal to lift the Titans to a 36-35 win over Cincinnati in the first regular season game and victory at Adelphia Coliseum. The win, in front of 65,272 fans, is the team's first as the Titans, and quarterback Steve McNair passes for a career-high 341 yards in the victory.

**September 26** – The team wins its first road contest as the Titans, a 20-19 victory at Jacksonville sealed by a Samari Rolle interception in the end zone with under a minute remaining.

**October 31** – Steve McNair returns after missing five games because of a back injury to lead the Titans to defeat the previously-unbeaten St. Louis Rams, 24-21 at Adelphia Coliseum. McNair is named Miller Lite NFL Player of the Week for his performance in the victory.

December 19 - Tennessee clinches the franchise's first playoff berth since 1993 with a 30-17 win over Atlanta at Adelphia Coliseum.

December 22 – G Bruce Matthews, RB Eddie George, DE Jevon Kearse and TE Frank Wycheck are named to the AFC team for the Pro Bowl. Matthews extends his franchise records for consecutive and overall selections (12), and Kearse becomes the first rookie defensive end selected to the Pro Bowl in AFC history and the first in the NFL since 1978. December 26 – Tennessee defeats Jacksonville for the fourth consecutive time, a 41-14 victory in which Steve McNair throws five touchdown passes. McNair earns his first AFC Offensive Player of the Week and his second Miller Lite NFL Player of the Week honor this season for his efforts. The win completes the first unbeaten home regular season in club history.

## **HISTORICAL HIGHLIGHTS**

#### 2000

January 8 – In a play known as the "Music City Miracle," Kevin Dyson returns a Frank Wycheck lateral on a kickoff return 75 yards for a touchdown, lifting the Titans to a 22-16 victory in the AFC Wild Card playoff game over the Buffalo Bills. The improbable play, which occurred with just 16 seconds remaining in the game, gives the franchise its first playoff win in Tennessee in addition to its first since 1993.

January 16 – Eddie George rushes for 162 yards, including a 68-yard touchdown run, as the Titans defeat the Indianapolis Colts, 19-16, in an AFC Divisional Playoff game at the RCA Dome.

January 23 - The Titans beat Jacksonville



Dyson races down the sideline in the Music City Miracle

for the third time of the season and fifth consecutive time, using 23 secondhalf points en route to a 33-14 win at Alltel Stadium in Jacksonville. Steve McNair runs for two touchdowns and Derrick Mason returns a kickoff 80 yards in the win. The win sends Tennessee to its first Super Bowl in franchise history and its first AFC/AFL Championship since 1961.



Del Greco, Wycheck and Hentrich pose with the AFC Championship trophy

**January 30** – The Titans fall short in their quest to win Super Bowl XXXIV, as Kevin Dyson is stopped one yard short of the end zone on the final play of the game in a 23-16 St. Louis Rams victory.



The Titans battle the Rams at Super Bowl XXXIV in Atlanta

**February 16** – The Titans sign unrestricted free agents LB Randall Godfrey (Dallas) and T Fred Miller (St. Louis).

March 7 – Mike Heimerdinger is named offensive coordinator, replacing Les Steckel.

March 13 – Craig Johnson (quality control/offense) and Ronnie Vinklarek (quality control/defense) are added to the coaching staff, while Jim Schwartz is promoted to linebackers coach.

June 15 - The Titans extend the contract of Head Coach Jeff Fisher and

#### **HOME SWEET HOME**

The newly-named Tennessee Titans opened their new stadium, Adelphia Coliseum (later to be named LP Field) with the regular season opener on Sept. 12, 1999 against the Cincinnati Bengals. The back and forth game would end with the Titans hanging on for a 36-35 win. The win would start a historic streak of 12 consecutive wins to open the new stadium. The 12 consecutive wins were the most in the modern era for a new stadium (Texas Stadium, 9 wins in 1971) and one short of the all-time record by the Buffalo Americans in 1920. The Titans first loss in their new home would come against the Baltimore Ravens on Nov. 12, 2000. The winning streak actually began in the spring of 1998, when a devastating tornado ripped through Nashville, but only gave a glancing blow to the under construction stadium and sparing it from destruction.

expand his title to Executive Vice President.

July 19 - The Titans extend the contract of RB Eddie George.

**August 14** – The Titans host Monday Night Football for the first time since moving to Tennessee. A sell-out crowd of 68,072 at Adelphia Coliseum watch the Titans defeat St. Louis, 30-3, in a preseason Super Bowl XXXIV rematch.

**October 16** – The Titans host their first regular season Monday Night Football game at Adelphia Coliseum, a 27-13 victory over the Jacksonville Jaguars.

**November 12** – Tennessee's NFL record of 12 consecutive victories to open a new stadium ends in a 24-23 loss to the Baltimore Ravens.

**December 14** – S Blaine Bishop, RB Eddie George, T Brad Hopkins, DE Jevon Kearse, KR Derrick Mason, G Bruce Matthews, CB Samari Rolle and TE Frank Wycheck are named to the AFC team for the Pro Bowl. QB Steve McNair is added as an alternate, giving the Titans nine players on the Pro Bowl roster, the most for the franchise since nine players were selected in 1992.

**December 17** – At Cleveland, Bruce Matthews passes brother Clay on NFL games played list at 279 games. Both are honored in pre-game ceremony. **December 25** – The Titans clinch the AFC Central Division Championship with a 31-0 victory against the Dallas Cowboys, earning a 13-3 record for the second-consecutive season and home-field advantage throughout the playoffs. The defensive unit finishes the season ranked first overall in the NFL.

#### 2001

**January 7** – Baltimore defeats the Titans, 24-10, in an AFC Divisional Playoff game at Adelphia Coliseum.

**February 1** – Defensive coordinator Gregg Williams is hired as head coach of the Buffalo Bills.

**February 2** – Jim Schwartz is promoted to defensive coordinator.

 $\begin{tabular}{ll} \textbf{February 6} & \textbf{-} & \textbf{Gunther Cunningham, former Kansas City Chiefs head coach, is named assistant head coach defense/linebackers.} \end{tabular}$ 

February 22 - Everett Withers is named defensive backs coach.

March 2 - The Titans re-sign unrestricted free agent WR/KR Derrick Mason, who set an NFL record in 2000 with 2,690 all-purpose yards.

**March 7** – The Titans agree to terms with unrestricted free agent K Joe Nedney from the Carolina Panthers.

**March 8** – Former Pro Bowl safety Chuck Cecil is hired as defensive quality control coach.

**March 28** – The Titans agree to trade their first pick (29th overall) in the 2001 NFL Draft to the St. Louis Rams for defensive end Kevin Carter.

**April 21** – The Titans select DB Andre Dyson with their first selection (2nd round/60th overall) in the 2001 NFL Draft.

**May 22** – The NFL announces its plans to realign divisions beginning in 2002, placing the Titans in the new AFC South with the Jacksonville Jaguars, Indianapolis Colts and expansion Houston Texans.

**August 4** – Mike Munchak, Titans offensive line coach and former Houston Oilers guard, is inducted in the Pro Football Hall of Fame after being selected for enshrinement on Jan. 27.

## HISTORICAL HIGHLIGHTS

September 25 - Former Nashville Kats (Arena Football League) Head Coach Pat Sperduto is hired as director of arena football league operations. October 7 - Starting at center in Baltimore, Bruce Matthews plays in his 283rd NFL game and surpasses Jim Marshall for first place on league's all-time list for games played among non-kickers.

December 30 - Eddie George records a season-high 130 yards rushing against Cleveland, marking the 30th 100-yard game of his career. Additionally, George becomes the first RB in franchise history to post 200 career pass receptions.

#### 2002

January 2 - Bruce Matthews is named to his 14th consecutive Pro Bowl, tying him with Merlin Olsen for the most Pro Bowl selections in league history. Jevon Kearse also is selected for the third consecutive year.

April 5 - The team begins its fifth annual Tennessee Titans Caravan. With 16 players plus staff participating, Titans Caravan V goes on to make 64 stops, including 27 schools, in Tennessee, Kentucky and Alabama over a two-week period.

April 20 - The Titans select DT Albert Haynesworth with their first pick (15th overall) in the 2002 NFL Draft.

April 30 - Titans owner K.S. "Bud" Adams announces that he has purchased an expansion Arena Football League team that will begin play in Nashville in 2004. The team will keep the name of the previous AFL team that played in Nashville, the Nashville Kats.

May 15 - The Titans reach an agreement with Citadel Communications to move the Titans' flagship radio station to Nashville's 103 WKDF (103.3

May 30 - Craig Johnson is promoted to quarterbacks coach. Ned James is hired as offensive assistant.

June 4 - The Titans reach a tentative agreement with Adelphia Business Solutions to have Adelphia's name removed from the coliseum, pending

July 15 - Offensive lineman Bruce Matthews officially announces his NFL retirement from the offices of Titans owner K.S. "Bud" Adams, Jr., in Houston, Tex.

September 7 - Titans owner Bud Adams unveils his team's PSL Founder's Club display at Coliseum.

December 1 - RB Eddie George becomes franchise's all-time leading rusher, passing Earl Campbell, in victory at New York Giants.

December 8 - Former Titans/Oilers offensive lineman Bruce Matthews is inducted into Titans' Hall of Fame and has his jersey retired during special halftime ceremony during Colts game.

December 22 - Titans clinch inaugural AFC South Division with 28-10 victory at Jacksonville.

December 29 - Titans go undefeated in inaugural AFC South division with 13-3 victory at Houston, securing a first-round bye in playoffs. The Titans become NFL's third team to advance to playoffs after starting their season 1-4.

### 2003

January 1 - QB Steve McNair finishes third in league MVP voting behind Rich Gannon and Brett Favre.

January 11 - Titans defeat Steelers 34-31 in bruising AFC Divisional Playoff Game.

January 19 - Titans play in franchise's fourth AFC Championship Game, but fall short at Oakland, 41-24.

January 25 - Former Houston Oilers DE Elvin Bethea named to the Pro Football Hall of Fame's 2003 class.

February 3 - Head coach Jeff Fisher coaches the AFC to a 45-20 victory in Pro Bowl.

February 7 - Titans president Jeff Diamond signs a new one-year contract.

April 26 - Titans select CB Andre Woolfolk with their first pick (28th overall) in the 2003 NFL Draft.



Nedney's field goal beats Steelers

June 25 - Head coach Jeff Fisher agrees to terms on a long-term contract extension.

**December 7** – Frank Wycheck becomes the fourth tight end in NFL history to record 500 career receptions in Tennessee's 29-27 loss at home to Indianapolis.

December 7 - WR Derrick Mason catches six passes for 64 yards at home vs. Indianapolis to record his third consecutive 1,000-yard receiving

December 18 - The NFL announces that four Titans are going to the 2004 Pro Bowl - QB Steve McNair (named the starter), along with LB Keith Bulluck, WR Derrick Mason, and P Craig Hentrich. OT Brad Hopkins would later be named to the Pro Bowl as a reserve.

December 21 - QB Steve McNair leads a miraculous comeback at Houston, throwing the game-winning touchdown to Drew Bennett with 17 seconds left in Tennessee's 27-24 victory on the road. In the process, McNair surpasses 3,000 passing yards for the season, joining Warren Moon as only the second QB in franchise history to do so four times.

December 28 - Recently re-signed QB Neil O'Donnell starts following injuries to Steve McNair and Billy Volek. He threw for 232 yards and a pair of touchdowns in Tennessee's season-ending 33-13 victory over the defending Super Bowl Champion Tampa Bay Buccaneers. It marked O'Donnell's last NFL game as he would announce his retirement following the season. Eddie George becomes the 17th running back in NFL history to record 10,000 rushing yards in the team's victory over the Bucs. George rushes for 87 yards to push him over the 1,000-yard rushing mark for the seventh time in his eight NFL seasons. It marked the final regular season game and the final home game for George as a Titan.



George salutes the fans following his final home game as a Titan

## 2004

January 2 - QB Steve McNair named NFL's co-MVP along with Colts QB Peyton Manning. Each player receives 16 votes from a national panel of 50 journalists.

January 3 - Titans defeat Ravens 20-17 in AFC Wild Card Playoff Game in Baltimore. January 10 - Titans fall at New England in AFC Divisional Playoff Game, the coldest playoff game in franchise history (four degrees, minus 10 wind chill).

**January 11 –** K Gary Anderson, the NFL's all-time leading scorer (2,346 points), announces his retirement after 22 seasons. January 20 - Titans owner K.S. "Bud" Adams re-assumes team president role after Jeff Diamond's contract expires.

January 23 - TE Frank Wycheck announces his retirement from the NFL after 11 seasons in the league.



McNair is named NFL co-MVP in 2003

## **HISTORICAL HIGHLIGHTS**



Wycheck, the fourth tight end in NFL history to record 500 receptions, announces his retirement

**April 24** – Titans select a league-high 13 players in the 2004 NFL Draft, including three players in the second round (the team traded its first-round pick) – TE Ben Troupe, DE Travis LaBoy and DE Antwan Odom.

July 22 - Titans release RB Eddie George.

**September 11** – The Titans season opener at Miami is played on Saturday instead of Sunday due to impending Hurricane Ivan. Titans running back Chris Brown rushes for 100 yards in his first NFL start en route to the team's 17-7 victory.

October 11 – On Monday Night Football, Steve McNair quarterbacks the Titans to a 48-27 victory over Green Bay to give him 71 career wins as a starter, surpassing Warren Moon's previous franchise record of 70 victories. The 48 points set a Lambeau Field record for a visiting team. Also in the game, running back Chris Brown carries 27 times for 148 yards and two touchdowns, joining Stump Mitchell (St. Louis Cardinals) and Don Calhoun (New England Patriots) to become the third player in NFL history to gain 100 or more rushing yards in four of his first five NFL starts.

**December 13** – Running back Chris Brown totals 91 yards against Kansas City to become the franchise's eighth player to eclipse 1,000 season rushing yards. He finishes the season with 1,067 yards on 220 carries.

**December 19** – Titans quarterback Billy Volek becomes fourth quarterback in NFL history to pass for 400 or more yards in two consecutive games after passing for 426 yards against Kansas City (12/13) and 492 yards at Oakland (12/19). The 918-yard total is the second-best two-game total in NFL history behind Phil Simms' record of 945 yards (1985).

#### 2005

January 28 – The Arena Football League's Nashville Kats begin play under owner K.S. "Bud" Adams, Jr., winning 47-38 at the Columbus Destroyers. February 9 – University of Southern California assistant Norm Chow is hired as Titans offensive coordinator after a 32-year career in college football

**February 21** – Titans part ways with six veterans – K Joe Nedney, DE Kevin Carter, CB Samari Rolle, RB/FB Robert Holcombe, T Fred Miller and WR Derrick Mason – due to salary cap concerns.

**April 23** – Titans select West Virginia cornerback Adam "Pacman" Jones with the sixth overall pick in the 2005 NFL Draft.

**May 6** – Titans owner K.S. "Bud" Adams, Jr. pledges \$600,000 over three years for scholarship program that provides money for college for one student-athlete from every high school in Tennessee.

**September 6** – Through his foundation, quarterback Steve McNair organizes a relief drive for victims of Hurricane Katrina. Titans fans respond in droves, arriving at LP Field to fill over 20 tractor trailers worth of goods to be sent to the Gulf Coast region.

**September 18** – Titans General Manager Floyd Reese becomes the first GM in team history to record 100 wins as the Titans defeat the Ravens by a score of 25-10.


**October 9** – Head Coach Jeff Fisher becomes the 34th coach in NFL history and the first in franchise history to notch 100 wins as the Titans win at Houston by a score of 34-20. Also in the game, quarterback Steve McNair became the 49th player in NFL history and second player in franchise history to reach 25,000 career passing yards.

#### 2006

February 12 – Titans defensive end Kyle Vanden Bosch plays in his first career Pro Bowl. In his first season with the Titans, Vanden Bosch finished fourth in the NFL with 12.5 sacks, the most by a team member since 1999.

**February 24** – K.S. "Bud" Adams, Jr. is inducted into the Tennessee Sports Hall of Fame.

March 13-15 – After a delay to the start of the NFL year due to collective bargaining talks between the league and the NFL Players Association, the Titans strike quickly in the initial days of free agency. They agree to terms with four veteran unrestricted free agents – linebacker David Thornton (Indianapolis), wide receiver David



Vanden Bosch posts one of his 12.5 sacks in 2005

Givens (New England), center Kevin Mawae (N.Y. Jets) and safety Chris Hope (Pittsburgh) – within a three day span.

**April 29** – Titans select quarterback Vince Young out of the University of Texas with the third overall pick in the 2006 NFL Draft.

**June 6** – Titans and Louisiana Pacific Corporation reach an agreement on a new naming rights sponsorship that calls for the team's home stadium to be named LP Field. LP obtains the naming rights for 10 years.

**June 9** – Titans trade quarterback Steve McNair to the Baltimore Ravens in exchange for a fourth-round draft choice in 2007.

**June 14** – Offensive tackle Brad Hopkins announces his retirement from the NFL. Hopkins retires after playing in 194 games, the third-most in franchise history at the time (Matthews, Bethea). His 188 starts were the second-most in team history for an offensive lineman (Matthews).

July 29 - Titans sign first-round pick, QB Vince Young.

**August 26** – Steve Underwood promoted to Senior Executive Vice President/Chief Operating Officer.

**September 3** – Titans bring back Robaire Smith after the defensive tackle was waived by Houston.

**September 20** – Titans trade QB Billy Volek to the San Diego Chargers for a 2007 draft selection.

**August 5** – Former Houston Oilers QB Warren Moon is inducted into the Pro Football Hall of Fame.

November 26 - Trailing 21-0 entering the fourth quarter, Vince Young

leads the Titans to 24 unanswered points, posting the largest comeback by a rookie QB in NFL history. Rob Bironas' 49-yard field goal caps the stunning victory over the Giants at LP Field.

**December 3** – Rob Bironas kicks franchiselong 60-yard field goal to beat the Colts, 20-17, at LP Field. The 60-yarder tied Steve Cox and Morten Andersen for the fourth-longest field goal in NFL history.

**December 10** – Vince Young returns to his hometown and runs for a 39-yard touchdown in overtime to defeat the Texans, 26-20, at Reliant Stadium.

**December 31 –** Titans exercise 2007 option on head coach Jeff Fisher's contract.



Bironas celebrates following his 60yard goal against the Colts

#### 2007

**January 3** – Vince Young named the Associated Press Offensive Rookie of the Year.

**January 5** – After 13 seasons at the helm, Floyd Reese resigns as general manager of the Titans.

**February 1 –** Vince Young named Diet Pepsi NFL Rookie of the Year.

**February 3** – Former offensive lineman Bruce Matthews becomes the first franchise player that wore the Titans uniform to be voted into the Pro Football Hall of Fame.

February 10 - Vince Young becomes the first rookie quarterback in NFL

## **HISTORICAL HIGHLIGHTS**

history to play in the Pro Bowl.

**February 12** – Titans name former Oilers safety Mike Reinfeldt the team's new General Manager.

**February 28** – Vincent Marino hired from NFL office as Senior Director of Football Administration.

March 9 - Chuck Cecil is promoted to Secondary Coach; Marcus Robertson named Assistant Secondary Coach.

March 12 - Titans agree to terms with Cowboys linebacker Ryan Fowler.

**March 13** – Titans agree to terms with Colts cornerback Nick Harper.

March 16 - Titans agree to terms with Bears wide receiver Justin Gage.

March 19 - Titans name Fred Graves Wide Receivers Coach.

April 10 - NFL suspends Adam "Pacman" Jones for 2007 season.

April 23 - Titans hire Lake Dawson as Director of Pro Personnel.

**April 28** – Titans select Texas DB Michael Griffin with the 19th overall pick in the NFL Draft.

**May 3** – Titans announce they will conduct 2007 training camp at Baptist Sports Park.

August 4 - Bruce Matthews inducted into Pro Football Hall of Fame.

**August 4** – NFL Commissioner Roger Gooddell visits Titans training camp. September 11 – Acquired DE Bryce Fisher from the Seattle Seahawks for a 2008 sixth-round draft pick.

**September 24** – Keith Bulluck intercepts a career-high three passes as the Titans cruise to a 31-14 victory at New Orleans on Monday Night Football.



Bulluck intercepts three passes against the Saints on Monday Night Football

October 21 – Rob Bironas kicks an NFL-record eight field goals, including a game-winning 29-yarder, as the Titans defeat the Houston Texans 38-36 at Reliant Stadium.

**December 30** – Titans win last three regular season games, including a 16-10 victory at Indianapolis in the season finale to clinch the AFC's final playoff spot and the team's first postseason berth since 2003.

#### 2008

**January 6** – Vince Young becomes the youngest quarterback in franchise history to start in playoffs as the Titans fall 17-6 at San Diego in an AFC Wild Card game.

January 15 - Titans release offensive coordinator Norm Chow of his duties.

January 17 - Titans hire Mike Heimerdinger as offensive coordinator.

**February 10** – Albert Haynesworth, Kyle Vanden Bosch and Rob Bironas play in Pro Bowl.

**February 15** – Sherman Smith accepts job as offensive coordinator with Washington Redskins.

February 20 - Titans use franchise tag on DT Albert Haynesworth.

**February 27** - Titans agree to terms with WR Justin Gage to long-term contract.

March 3 – Titans sign former Falcons TE Alge Crumpler as an unrestricted free agent.

March 6 – Titans sign former Eagles DE Jevon Kearse as unrestricted free agent.

March 10 - Titans name Earnest Byner running backs coach.

March 10 - Titans sign former Colts G Jake Scott as an unrestricted free

agent.

March 12 – Titans sign former Jets WR Justin McCareins as an unrestricted free agent.

March 18 – Titans sign former Falcons TE Dwayne Blakley as an unrestricted free agent.

March 27 - Veteran guard Benji Olson announces retirement after 10 NFL seasons.

April 5 - Titans unveil new logo to celebrate team's 10th anniversary.

April 5 – Titans sign former Raiders CB/KR Chris Carr as a restricted free agent.

April 17 - Titans hold press conference honoring retirement of former franchise QB Steve McNair.

April 26 – Titans select East Carolina RB Chris Johnson with first pick (24th overall) in NFL Draft.

**April 26** – Titans trade CB Pacman Jones to Dallas Cowboys for fourthround draft pick and additional considerations (resulted in 4th-round pick in 2009 from Titans to Cowboys).

**July 25** – The Titans reach a one-year contract agreement with franchised free agent defensive tackle Albert Haynesworth.

**September 7** – On the same day Titans owner K.S. "Bud" Adams, Jr. is added to the Titans/Oilers Hall of Fame, he unveils a Titans/Oilers Ring of Honor at LP Field during the season opener against Jacksonville. The initial members of the Ring of Honor include Adams, Elvin Bethea, George Blanda, Earl Campbell, Mike Holovak, Ken Houston, Mike Munchak, Jim Norton, Warren Moon and Bruce Matthews.

**September 21** – Cornerback Cortland Finnegan sets a club record with a 99-yard INT return for a TD in a win against the Houston Texans.

**September 28** – A 30-17 victory over the Minnesota Vikings at LP Field gives the Titans four consecutive wins to open the season for the first time in franchise history.

**October 19** – In a 34-10 victory at Kansas City, the Titans set a franchise rushing record with 332 rushing yards, including 168 yards by Chris Johnson and 149 yards by LenDale White.

**October 27** – At halftime of a Monday night game against the Colts at LP Field, the Titans induct Steve McNair, Eddie George and Frank Wycheck to the Titans/Oilers Hall of Fame and the Ring of Honor.

**November 2** – On a day in which the Titans win in overtime against the Green Bay Packers, the club celebrates its 100th consecutive sellout at LP Field, including every preseason, regular season and playoff game from the time the stadium opened in 1999.

**November 16** – With a 24-14 win at Jacksonville, the Titans win their 10th consecutive game to open the 2008 season and their 13th consecutive regular season game dating back to the last three regular season games of 2007.

**November 27** – At Detroit on Thanksgiving, the Titans defeat the Lions 47-10, the team's seventh-highest margin of victory of all-time and Detroit's highest margin of defeat on Thanksgiving.

**December 7** – The Titans clinch the AFC South title with a 28-9 victory over the Cleveland Browns at LP Field. It is the ninth division crown in club history.

**December 16 -** Six Titans are selected to the Pro Bowl - center Kevin Mawae, left

Kearse celebrates the Titans' 10-0 start after defeating the Jaguars

tackle Michael Roos, running back Chris Johnson, defensive tackle Albert Haynesworth, safety Chris Hope and cornerback Cortland Finnegan. Additionally, quarterback Kerry Collins and safety Michael Griffin are named to the roster at a later date as alternates.

**December 31** – The Titans defeat the Pittsburgh Steelers 31-14 to secure home-field advantage throughout the AFC Playoffs and tie the franchise record for most regular season wins (13).

#### 2009

**February 1** – Nancy Adams, co-owner, vice chairman of the board and wife of K.S. "Bud" Adams, Jr., passes away in Houston at the age of 84.

## **HISTORICAL HIGHLIGHTS**

**February 12** – Chuck Cecil is elevated from secondary coach to defensive coordinator, replacing Jim Schwartz, who was hired as head coach by the Detroit Lions.

**February 27** – The Titans re-sign unrestricted free agent quarterback Kerry Collins.

**April 1** – The Titans unveil a new logo to celebrate the club's 50th season, incorporating the Oilers' oil derrick logo with the fireball logo and the number 50.

March 2 – The Titans sign unrestricted free agent defensive tackle Jovan Haye from the Tampa Bay Buccaneers and unrestricted free agent wide receiver Nate Washington from the Pittsburgh Steelers.

**April 25** – The Titans select Rutgers WR Kenny Britt with the 24th overall selection in the 2009 NFL Draft, the first of 11 Titans draft choices.

July 4 - Former Titans quarterback Steve McNair is shot and killed in Nashville.

**July 8-9** – The Titans open LP Field to the public for fans to pay their respects to Steve McNair. On July 9, a memorial service is held at Mt. Zion Baptist Church in Whites Creek, Tenn.

July 11 – After a funeral service at Reed Green Coliseum in Hattiesburg, Miss., Steve McNair's body is laid to rest at Griffith Cemetery, approximately 20 miles from his home in Mt. Olive. Miss.

**August 3** – The Titans celebrate the 50th anniversary (Aug. 3, 1959) of K.S. "Bud" Adams, Jr.'s announcement of Houston's entry in the American Football League.

**August 6** – The Titans announce that they will wear a "9" helmet sticker during the season to honor the late Steve McNair. The sticker appears on the back of the helmet and remains in place throughout the entire 2009 season.

**August 9** – In a 21-18 Hall of Fame Game victory over the Buffalo Bills in Canton, Ohio, the Titans debut their 50th anniversary "legacy" uniforms. They wear the uniforms a total of four times in 2009.

**September 10** – The Titans open the season with a 13-10 overtime loss at Pittsburgh in the NFL's Thursday night season opener.

**October 18** – The Titans suffer the worst loss in franchise history at New England, losing 59-0 in their sixth consecutive loss to open the season. After a bye the next week, they win five consecutive games and finish at 8-8, becoming the only team in NFL history to win more than six games after starting the season at 0-6.

**November 1** – At LP Field, Chris Johnson rushes for 228 yards in a victory over the Jacksonville Jaguars to set a new franchise single-game rushing record



Johnson rushes for a franchise single-game rushing mark of 228 yards

**November 29** – Quarterback Vince Young leads a 99-yard drive in the final minutes of a game against the Arizona Cardinals to give the Titans a 20-17 win at LP Field. Young connects with rookie wide receiver Kenny Britt on a 10-yard touchdown pass as time expires.

#### 2010

**January 3** – With a 134-yard rushing performance in the season finale at Seattle, running back Chris Johnson becomes the sixth player in NFL history to reach 2,000 rushing yards in a season. Totaling 2,006 yards on 358 carries, he joined Eric Dickerson, Jamal Lewis, Barry Sanders, Terrell

Davis and O.J. Simpson as the only players to accomplish the feat. He also set a new team single-season rushing record (Earl Campbell), and he became the NFL's new single-season leader in total yards from scrimmage (2,509), surpassing Marshall Faulk's former record. The Titans defeat the Seahawks 17-13.



Johnson poses with offensive players and coaches after becoming just the sixth player in NFL history to reach 2,000 yards rushing in a season

**January 13** – Running back Chris Johnson is named Associated Press NFL Offensive Player of the Year.

**February 18** – The Titans' all-time leading punter, Craig Hentrich, announces his NFL retirement.

March 10 – The Titans sign free agent linebacker Will Witherspoon.

**March 18** – The Titans sign unrestricted free agent defensive end Jason Babin from the Philadelphia Eagles.

**April 22** – The Titans select Georgia Tech defensive end Derrick Morgan with the 16th overall pick in the NFL Draft.

**October 24** – The Titans open the season with a 5-2 start after defeating the Philadelphia Eagles 37-19. Wide receiver Kenny Britt amasses the fifth-most receiving yards in franchise history with 225 yards on a careerhigh seven receptions with three touchdowns.



Britt hauls in one of his three touchdown catches against the Eagles

**November 21** – Marc Mariani returns a punt 87 yards for a touchdown against the Washington Redskins becoming just the second Titans/Oilers player to record a punt return and a kickoff return for touchdowns in the same regular season.

## HISTORICAL HIGHLIGHTS

#### 2011

**January 21** – The Titans release defensive coordinator Chuck Cecil of his duties.

**January 28** – The Titans and head coach Jeff Fisher agree to part ways. **February 7** – The Titans name Mike Munchak the 16th head coach in franchise history.



Underwood, Munchak and Reinfeldt pose for a photo following the introductory press conference naming Munchak the 16th head coach in franchise history

**February 8** – The Titans release offensive coordinator Mike Heimerdinger of his duties.


**February 12** – The Titans hire Jerry Gray as defensive coordinator.

February 15 - The Titans hire Chris Palmer as offensive coordinator.

**March 4** – The Collective Bargaining Agreement between the NFL and the Players Association expires.

March 11 – NFL players are locked out of team facilities due to the collective bargaining stalemate between the clubs and NFL Players Association.

**April 28** – The Titans select Washington quarterback Jake Locker with the eighth overall pick in the NFL Draft.



Locker became the fifth quarterback in franchise history to be drafted in the first round

July 25 - The lockout ends after a new CBA is reached.

July 28 - The Titans terminate quarterback Vince Young's contract.

**July 29** – On the day players report to training camp, the Titans sign unrestricted free agent quarterback Matt Hasselbeck. In total, within a week of the lockout ending, the Titans sign contracts with nine draft choices, 14 rookie free agents, three restricted free agents and eight unrestricted free

agents.

**September 1** – The Titans and Chris Johnson agree to terms on a new, multi-year contract, ending the running back's holdout.

**September 18** – Mike Munchak notches his first victory as a head coach as the Titans defeat the Baltimore Ravens 26-13 at LP Field.

October 19 – The Titans and Nashville Mayor Karl Dean announce proposed renovation plans for LP Field, including much larger and sharper video screens, a greatly enhanced sound system, elevators to provide service for upper deck seat holders, and general improvements to LP Field infrastructure. The team announces that the improvements would not require new revenues, but instead will be covered by user fees already being collected.

**December 7** – Metro Council approves a bond issuance of up to \$28 million to finance renovations at LP Field.

#### 2012

**January 1** – With a 23-22 victory in the season finale at Houston, the franchise records its 400th all-time win in the regular season and playoffs, all under the ownership of K.S. "Bud" Adams, Jr. In the victory, Matt Hasselbeck eclipses 3,500 passing yards on the season and Nate Washington reaches the 1,000-yard receiving mark. Additionally, Chris Johnson records 1,000 rushing yards for the fourth consecutive season.

**January 18** – The Titans elevate Mike Reinfeldt to senior executive vice president/chief operating officer and Ruston Webster to executive vice president/general manager. Lake Dawson is promoted to vice president of player personnel.

**February 4** – Titans Owner K.S. "Bud" Adams, Jr. is named the first winner of the NFL's Salute To Service Award. Adams is recognized at the NFL Honors event for his outstanding efforts in supporting U.S. service members and veterans.

**March 5** – The Titans use the franchise tag on safety Michael Griffin, who was scheduled to become an unrestricted free agent on March 13.

March 19 - The Titans sign free agent guard Steve Hutchinson.

March 20 - The Titans sign free agent defensive end Kamerion Wimbley.

**April 26** – The Titans select Baylor wide receiver Kendall Wright with the 20th overall pick in the 2012 NFL Draft.

**June 19** – The Titans reach an agreement with franchise player Michael Griffin on a long-term contract.

**July 30** – Wide receiver O.J. Murdock is found dead in Tampa, Fla., of a self-inflicted wound.

**August 3** – Former Titans linebacker Keith Bulluck announces his retirement from the NFL during a press conference at Baptist Sports Park.



Keith Bulluck announced his retirement on Aug. 3, 2012.

**September 9** – Quarterback Jake Locker records his first career NFL start, as the Titans fall to the Patriots 34-13 in the season opener.

September 23 - In a 44-41 overtime victory over the Detroit Lions, the

## **HISTORICAL HIGHLIGHTS**



Nate Washington's athletic reception against the Lions in 2012 resulted in a touchdown.

Titans become the first team in NFL history to score five touchdowns of 60 yards or longer in a game, reaching the end zone on a punt return by Tommie Campbell, a kickoff return by Darius Reynaud, a fumble return by Alterraun Verner and touchdown receptions by Jared Cook and Nate Washington. Locker passes for 378 yards in his first career win as a starter. **October 21** – Matt Hasselbeck leads a late game-winning drive for the second consecutive week, connecting with Nate Washington on a touchdown pass with 1:03 remaining in the fourth quarter. In the 35-34 win, Chris Johnson also rushes for 195 yards.

**November 26** – The Titans dismiss offensive coordinator Chris Palmer and name quarterbacks coach Dowell Loggains as the new offensive coordinator.

**December 17** – In a 14-10 victory over the New York Jets on *Monday Night Football*, Chris Johnson sets a franchise record with a 94-yard touchdown run.



Chris Johnson's 94-yard touchdown run against the Jets in 2012 set a franchise record.

**December 30** – The Titans defeat the Jacksonville Jaguars 38-20 and become the first team in NFL history with two punt return touchdowns (both by Darius Reynaud) and two interception return touchdowns (both by Zach Brown) in the same game. They also become only the second team in NFL history with four total return touchdowns in a game.

**December 31** – Mike Reinfeldt is dismissed as senior executive vice president/chief operating officer.

#### 2013

**February 2** – Former Oilers defensive tackle Curley Culp is selected for enshrinement in the Pro Football Hall of Fame.

**February 7** – The Titans add Gregg Williams to the coaching staff as senior assistant/defense.

April 1 - Former Oilers head coach Jack Pardee passes away.

**April 25** – The Titans select Alabama guard Chance Warmack with the 10th overall pick in the 2013 NFL Draft.

**July 11** – Titans team headquarters is renamed Saint Thomas Sports Park after Saint Thomas Hospital announces it is renaming its Baptist Hospital properties.

October 18 - Former Oilers head coach Bum Phillips passes away.

**October 21** – At his home in Houston, Titans Founder, Owner, Chariman of the Board, President and CEO K.S. "Bud" Adams, Jr. passes away from natural causes at the age of 90. Called a "pioneer and innovator" by NFL Commissioner Roger Goodell upon his death, Adams was in his 54th year leading the organization.

October 28 - K.S. "Bud" Adams, Jr. is entombed at Forest Park Westheimer Cemetery in Houston.

**October 29** – The Titans announce Tommy Smith will be team president and chief executive officer; Susie Adams Smith and Amy Adams Hunt will serve as co-chairpersons; and Kenneth Adams IV will join the Titans board as a director.

#### 2014

January 4 – The Titans and head coach Mike Munchak agree to part ways. January 13 – San Diego Chargers offensive coordinator and former Arizona Cardinals head coach Ken Whisenunt is hired as the 17th head coach in Titans/Oilers history.

April 4 - The Titans release running back Chris Johnson.

May 8 - The Titans select Michigan tackle Taylor Lewan with the 11th overall pick in the 2014 NFL Draft.



(Left to Right) Ruston Webster, Ken Whisenhunt and Tommy Smith

## **HOME/AWAY WIN-LOSS RECORDS**

REGULAR SEASON HOME RECORD				REGULAR SEASON ROAD RECORD					
Year	W	L	T	טאכ Pct.	Year	w	KUA L	D REC	Pct.
1960	6	1	0	.857	1960		3	0	.571
1961	6	1	0	.857	1960		2	1	.643
1961	6	1	0	.857	1961		2	0	.714
		3					5		
1963	4		0	.571	1963			0	.286
1964	3	4	0	.429	1964		6	0	.143
1965	3	4	0	.429	1965		6	0	.143
1966	3	4	0	.429	1966		7	0	.000
1967	5	2	0	.714	1967		2	1	.643
1968	3	4	0	.429	1968		3	0	.571
1969	4	2	1	.643	1969		4	1	.357
1970	1	6	0	.143	1970	2	4	1	.357
1971	3	3	1	.500	1971	1	6	0	.143
1972	1	6	0	.143	1972	0	7	0	.000
1973	0	7	0	.000	1973	1	6	0	.143
1974	3	4	0	.429	1974	4	3	0	.571
1975	5	2	0	.714	1975	5	2	0	.714
1976	3	4	0	.429	1976	2	5	0	.286
1977	5	2	0	.714	1977	3	4	0	.429
1978	5	3	0	.625	1978		3	0	.625
1979	6	2	0	.750	1979		3	0	.625
1980	6	2	0	.750	1980		3	0	.625
1981	5	3	0	.625	1981		6	0	.250
1982	1	4	0	.200	1982		4	0	.000
1983	2	6	0	.250	1983		8	0	.000
1984	2	6	0	.250	1984		7	0	.125
1985	4	4	0	.500	1985		7	0	.125
1986	4	4	0	.500	1986		7	0	.125
1987	5	2	0	.714	1980		4	0	.500
1988	7	1	0	.875	1988		5	0	.375
1989	6	2	0	.750	1989		5	0	.375
1990	6	2	0	.750	1990		5	0	.375
1991	7	1	0	.875	1991		4	0	.500
1992	5	3	0	.625	1992		3	0	.625
1993	7	1	0	.875	1993		3	0	.625
1994	2	6	0	.250	1994		8	0	.000
1995	3	5	0	.375	1995		4	0	.500
1996	2	6	0	.250	1996		2	0	.750
1997	6	2	0	.750	1997	2	6	0	.250
1998	3	5	0	.375	1998	5	3	0	.625
1999	8	0	0	1.000	1999	5	3	0	.625
2000	7	1	0	.875	2000	6	2	0	.750
2001	3	5	0	.375	2001	4	4	0	.500
2002	6	2	0	.750	2002	5	3	0	.625
2003	7	1	0	.875	2003	5	3	0	.635
2004	2	6	0	.250	2004	3	5	0	.375
2005	3	5	0	.375	2005		7	0	.125
2006	4	4	0	.500	2006		4	0	.500
2007	5	3	0	.625	2007		3	0	.625
2008	7	1	0	.875	2008		2	0	.750
2009	5	3	0	.625	2009		5	0	.375
2010	3	5	0	.375	2003 2010		5	0	.375
2010	5	3	0	.625	2010	4	4	0	.500
2011	4	4	0	.500	2011		6	0	.250
2012	3	5	0	.375	2012		4	0	.500
2013	3	3	U	.575	2013	4	4	U	.500

# ALL-TIME FRANCHISE TOTALS (REGULAR SEASON ONLY)

	W	L	Т	Pct.
Home Games:	230	178	2	.563
Road Games:	169	237	4	.417
Totals:	399	415	6	.490

## MONTH-BY-MONTH WIN-LOSS RECORDS

YEAR	AUG.	SEPT.	ост.	NOV.	DEC.	JAN.	TOTAL
1960	0-0	2-1	3-1	3-1	2-1	0-0	10-4
1961	0-0	1-1	2-2-1	4-0	3-0	0-0	10-3-1
1962	0-0	2-1	2-2	4-0	3-0	0-0	11-3
1963	0-0	2-2	3-1	1-2	0-3	0-0	6-8
1964	0-0	2-1	0-4	0-5	2-0	0-0	4-10
1965	0-0	2-1	2-2	0-4	0-3	0-0	4-10
1966	0-0	2-2	1-3	0-3	0-3	0-0	3-11
1967	0-0	1-2	3-0-1	2-1	3-1	0-0	9-4-1
1968	0-0	1-3	2-2	2-2	2-0	0-0	7-7
1969	0-0	2-1	2-2	1-2-2	1-1	0-0	6-6-2
1970	0-0	1-1	1-2-1	1-4	0-3	0-0	3-10-1
1971	0-0	0-2	1-3-1	0-4	3-0	0-0	4-9-1
1972	0-0	0-2	1-4	0-4	0-3	0-0	1-13
1973	0-0	0-3	0-4	1-3	0-3	0-0	1-13
1974	0-0	1-2	1-3	3-1	2-1	0-0	7-7
1975	0-0	2-0	3-1	2-3	3-0	0-0	10-4
1976	0-0	2-1	2-2	1-4	0-2	0-0	5-9
1977	0-0	2-0	1-4	3-1	2-1	0-0	8-6
1978	0-0	2-2	3-2	4-0	1-2	0-0	10-6
1979	0-0	4-1	2-2	4-0	1-2	0-0	11-5
1980	0-0	3-1	2-2	3-2	3-0	0-0	11-5
1981	0-0	2-2	2-2	1-4	2-1	0-0	7-9
1982	0-0	1-1	0-0	0-2	0-4	0-1	1-8
1983	0-0	0-4	0-5	1-3	1-2	0-0	2-14
1984	0-0	0-5	0-4	2-2	1-2	0-0	3-13
1985	0-0	1-3	2-2	2-2	0-4	0-0	5-11
1986	0-0	1-3	0-4	2-3	2-1	0-0	5-11
1987	0-0	1-1	3-1	2-3	3-1	0-0	9-6
1988	0-0	3-1	3-2	3-1	1-2	0-0	10-6
1989	0-0	1-2	3-2	3-1	2-2	0-0	9-7
1990	0-0	2-2	2-2	2-1	3-2	0-0	9-7
1991	0-0	3-1	4-0	2-2	2-2	0-0	11-5
1992	0-0	3-1	2-1	2-3	3-1	0-0	10-6
1993	0-0	1-3	2-1	4-0	4-0	1-0	12-4
1994	0-0	1-3	0-4	0-4	1-3	0-0	2-14
1995	0-0	2-2	1-3	2-2	2-2	0-0	7-9
1996	0-0	2-2	3-1	1-3	2-2	0-0	8-8
1997	1-0	0-3	3-1	3-2	1-2	0-0	8-8
1998	0-0	1-3	2-1	3-2	2-2	0-0	8-8
1999	0-0	3-0	3-1	3-1	3-1	1-0	13-3
2000	0-0	2-1	5-0	2-2	4-0	0-0	13-3
2001	0-0	0-2	2-2	2-2	3-2	0-1	7-9
2002	0-0	1-3	2-1	3-1	5-0	0-0	11-5
2003	0-0	3-1	3-1	3-0	3-2	0-0	12-4
2004	0-0	1-2	2-3	1-2	0-4	1-0	5-11
2005	0-0	1-2	1-4	1-2	1-3	0-1	4-12
2006	0-0	0-3	2-2	2-2	4-1	0-0	8-8
2007	0-0	2-1	3-1	1-3	4-1	0-0	10-6
2008	0-0	4-0	3-0	4-1	2-2	0-0	13-3
2009	0-0	0-3	0-3	5-0	2-2	1-0	8-8
2010	0-0	2-1	3-2	0-3	1-3	0-1	6-10
2011	0-0	2-1	2-2	2-2	2-2	1-0	9-7
2012	0-0	1-3	2-2	1-2	2-3	0-0	6-10
2013 TOTALS	0-0 <b>1-0</b>	3-1 <b>84-96</b>	0-3 <b>102-111-4</b>	2-2 <b>106-111-2</b>	2-3 <b>101-93</b>	0-0 <b>5-4</b>	7-9 <b>399-415-6</b>
TOTALS	1-0	04-90	102-111-4	100-111-2	101-93	5-4	J99-410-0

## FRANCHISE REGULAR SEASON WIN-LOSS RECORD, 1960-2013

### **VS. AFC TEAMS**

Total: 314-334-5 Home: 189-140-1 Away: 125-194-4

#### **VS. AFC SOUTH TEAMS**

Total: 35-37-0 Home: 18-18-0 Away 17-19-0

#### VS. AFC NORTH/CENTRAL TEAMS

Total: 114-121-1 Home: 62-56-1 Away: 52-65-0

#### **VS. AFC EAST TEAMS**

Total: 87-78-2 Home: 51-28-0 Away: 36-50-2

#### **VS. AFC WEST TEAMS**

Total: 79-98-2 Home: 55-39-0 Away: 24-59-2

#### **VS. NFC TEAMS**

Total: 83-81-1 Home: 44-39-1 Away: 39-42-0

#### **VS. NFC SOUTH TEAMS**

Total: 9-3-0 Home: 5-1-0 Away: 4-2-0

### **VS. NFC NORTH/CENTRAL TEAMS**

Total: 29-23-0 Home: 17-10-0 Away: 12-13-0

#### **VS. NFC EAST TEAMS**

Total: 24-27-0 Home: 11-14-0 Away: 13-13-0

#### **VS. NFC WEST TEAMS**

Total: 21-28-1 Home: 11-14-1 Away: 10-14-0

#### MONDAY NIGHT FOOTBALL

Total: 21-17-0 Home: 13-8-0 Away: 8-8-0

### **WEEK AFTER MNF**

Total: 16-21-0 Home: 11-8-0 Away: 5-13-0

#### **SUNDAY NIGHT FOOTBALL**

Total: 11-9-0 (ESPN 8-6; TNT 2-2; NBC 1-1) Home: 8-4-0

Away: 3-5-0

#### THURSDAY NIGHT FOOTBALL

Total: 4-5-0 (ABC 2-0; ESPN 1-1; TNT 0-1; NBC

0-1; NFLN 1-2) Home: 4-3-0 Away: 0-2-0

#### FRIDAY NIGHT FOOTBALL

Total: 0-1-0 (NFLN 0-1)

Home: 0-1-0 Away: 0-0-0

#### SATURDAY NIGHT FOOTBALL

Total: 1-2-0 (ABC 1-0, ESPN 0-2)

Home: 0-2-0 Away 1-0-0

### **OVERTIME**

Total: 16-21-0 Home: 11-11-0 Away 5-10-0

#### **SEASON OPENERS**

Total: 28-26-0 Home: 15-10-0 Away: 13-16-0

#### **DOMES**

Total: 135-133-2

Astrodome (Houston): 113-103-2 Cowboys Stadium (Dallas): 1-0-0 Edward Jones Dome (St. Louis): 0-1-0 Ford Field (Detroit): 1-0-0

Georgia Dome (Atlanta): 2-1-0 Kingdome (Seattle): 1-6-0

Lucas Oil Stadium (closed) (Indianapolis): 0-6-0

Metrodome (Minneapolis): 1-6-0

Reliant Stadium (closed) (Houston): 5-2-0

RCA Dome (Indianapolis): 4-7-0 Silverdome (Detroit): 2-1-0 Superdome (New Orleans): 5-2-0

## PRIMETIME RESULTS

1980

## FRANCHISE RECORD IN PRIMETIME GAMES

Day	Overall	Pct.	Home	Road
Monday Night	21-16	.568	13-8	8-8
Thursday Night	4-5	.444	4-3	0-2
Friday Night	0-1	.000	0-1	0-0
Saturday Night	1-2	.333	0-2	1-0
Sunday Night	11-9	.550	8-4	3-5
Totals	37-33	.529	25-18	12-15

#### PRIMETIME GAMES BY DATE

Year	Date	Opponent	Score	W/L
1970	Mon., Dec. 7	CLEVELAND (ABC)	10-21	L
1972	Mon., Oct. 9	OAKLAND (ABC)	0-34	L
1975	Mon., Nov. 24	PITTSBURGH (ABC)	9-32	L
1976	Mon., Nov. 1	at Baltimore (ABC)	14-38	L
1978	Mon., Oct. 23	at Pittsburgh (ABC)	24-17	W
1978	Mon., Nov. 20	MIAMI (ABC)	35-30	W
1979	Mon., Nov. 5	at Miami (ABC)	9-6	W
1979	Mon., Dec. 10	PITTSBURGH (ABC)	20-17	W
1980	Mon., Sept. 15	at Cleveland (ABC)	16-7	W

1900	IVIOIT., INOV. TO	INE VV EINGE
1980	Thur., Dec. 4	PITTSBUR
1981	Mon., Oct. 26	at Pittsburg
1981	Thur., Dec. 3	CLEVELAN
1982	Mon., Dec. 13	DALLAS (A
1988	Sun., Oct. 30	WASHING <sup>-</sup>
1988	Mon., Nov. 7	CLEVELAN
1988	Sun., Dec. 4	PITTSBUR
1989	Mon., Nov. 13	CINCINNA
1989	Sat., Dec. 23	CLEVELAN
1990	Sun., Sept. 16	at Pittsburg
1990	Mon., Nov. 26	BUFFALO (
1990	Sun., Dec. 30	PITTSBUR
1991	Sun., Sept. 8	at Cincinna
1991	Mon., Sept. 16	KANSAS C
1991	Sun., Nov. 17	CLEVELAN
1991	Mon., Dec. 2	PHILADELI
1992	Mon., Dec. 7	CHICAGO
1992	Sun., Dec. 13	GREEN BA
1992	Sun., Dec. 27	BUFFALO (
1993	Sun., Sept. 5	at New Orle
1993	Mon., Oct. 11	at Buffalo (

Mon Nov 10

NEW ENGLAND (ABC)	38-34	W
PITTSBURGH (ABC)	6-0	W
at Pittsburgh (ABC)	13-26	L
CLEVELAND (ABC)	17-13	W
DALLAS (ABC)	7-37	L
WASHINGTON (ESPN)	41-17	W
CLEVELAND (ABC)	24-17	W
PITTSBURGH (ESPN)	34-37	L
CINCINNATI (ABC)	26-24	W
CLEVELAND (ESPN)	20-24	L
at Pittsburgh (TNT)	9-20	L
BUFFALO (ABC)	27-24	W
PITTSBURGH (ESPN)	34-14	W
at Cincinnati (TNT)	30-7	W
KANSAS CITY (ABC)	17-7	W
CLEVELAND (ESPN)	28-24	W
PHILADELPHIA (ABC)	6-13	L
CHICAGO (ABC)	24-7	W
GREEN BAY (ESPN)	14-16	L
BUFFALO (ESPN)	27-3	W
at New Orleans (TNT)	21-33	L
at Buffalo (ABC)	7-35	L

#### PRIMETIME RESULTS 1993 PITTSBURGH (ESPN) 23-3 W Sunday Night Games (11-9) Sun., Nov. 28 1994 24-0 W 1988 Oct. 30 WASHINGTON (ESPN) 41-17 W Sun., Jan. 2 N.Y. JETS (ESPN) 1994 Mon., Oct. 3 at Pittsburgh (ABC) 14-30 L 1988 Dec. 4 PITTSBURGH (ESPN) 34-37 L 1994 Thurs.. Oct. 13 CLEVELAND (TNT) 8-11 L 1990 Sept. 16 9-20 L at Pittsburgh (TNT) 1994 Mon., Oct. 24 6-21 L 1990 Dec. 30 PITTSBURGH (ESPN) 34-14 W at Philadelphia (ABC) 1994 Mon., Nov. 21 N.Y. GIANTS (ABC) 10-13 L 1991 Sept. 8 at Cincinnati (TNT) 30-7 W 1995 Sun., Nov. 19 at Kansas City (ESPN) 13-20 L 1991 Nov. 17 CLEVELAND (ESPN) 28-24 W 1996 Sun., Oct. 6 at Cincinnati (TNT) 30-27 W\* 1992 Dec. 13 GREEN BAY (ESPN) 14-16 L W 1997 Thurs., Dec. 4 1992 27-3 at Cincinnati (ESPN) 14-41 1 Dec. 27 **BUFFALO (ESPN)** 1998 Sun., Nov. 8 at Tampa Bay (ESPN) 31-22 W 1993 Sept. 5 at New Orleans (TNT) 21-33 1 1999 Sun., Nov. 7 at Miami (ESPN) 0-17 L 1993 Nov. 28 PITTSBURGH (ESPN) 23-3 W OAKLAND (ESPN) 21-14 W N.Y. JETS (ESPN) 24-0 W 1999 Thurs., Dec. 9 1994 Jan. 2 Sun., Sept. 3 2000 at Buffalo (ESPN) 13-16 1995 Nov. 19 at Kansas City (ESPN) 13-20 L W W, Mon., Oct. 16 JACKSONVILLE (ABC) 27-13 2000 1996 Oct. 6 at Cincinnati (TNT) 30 - 272000 Mon., Oct. 30 at Washington (ABC) 27-21 W 1998 Nov. 8 at Tampa Bay (ESPN) 31-22 W 2000 Mon, Dec. 25 DALLAS (ABC) 31-0 W 1999 at Miami (ESPN) 0-17 L Nov. 7 Sun, Sept. 9 MIAMI (ESPN) 23-31 Sept. 3 13-16 L 2001 L 2000 at Buffalo (ESPN) 2001 Mon., Oct. 29 at Pittsburgh (ABC) 7-34 2001 Sept. 9 MIAMI (ESPN) 23-31 L L 2001 Mon., Nov. 12 **BALTIMORE (ABC)** 10-16 1 2003 Sept. 7 OAKLAND (ESPN) 25-20 W Dec. 30 W W 16-10 2001 Sat., Dec. 22 at Oakland (ABC) 13-10 2007 at Indianapolis (NBC) W 2002 Mon., Dec. 16 **NEW ENGLAND (ABC)** 24-7 2009 Oct. 11 INDIANAPOLIS (NBC) 9-31 L 2003 Sun., Sept. 7 OAKLAND (ESPN) 25-20 W at New York Jets (ABC) 17-24 Monday Night Football (20-16) 2003 Mon., Dec. 1 L 2004 Mon., Oct. 11 at Green Bay (ABC) 48-27 W 1970 Dec. 7 CLEVELAND (ABC) 10-21 L 38-49 1972 L 2004 Mon., Dec. 13 KANSAS CITY (ABC) L Oct. 9 OAKLAND (ABC) 0 - 342004 Sat., Dec. 25 DENVER (ESPN) 16-37 L 1975 Nov. 24 PITTSBURGH (ABC) 9-32 Ι 2007 Mon., Sept. 24 at New Orleans (ESPN) 31-14 W 1976 Nov. 1 14-38 at Baltimore (ABC) L 20-34 1978 24-17 W 2007 Mon., Nov. 19 at Denver (ESPN) L Oct. 23 at Pittsburgh (ABC) 2007 Sun., Dec. 30 at Indianapolis (NBC) 16-10 W 1978 Nov. 20 MIAMI (ABC) 35-30 W 2008 Mon., Oct. 27 INDIANAPOLIS (ESPN) 31-21 W 1979 Nov. 5 at Miami (ABC) 9-6 W 20-17 2009 Thurs., Sept. 10 at Pittsburgh (NBC) 10-13 1 3 1979 Dec. 10 PITTSBURGH (ABC) W W 2009 Sun., Oct. 11 INDIANAPOLIS (NBC) 9-31 L 1980 Sept. 15 at Cleveland (ABC) 16-7 2009 Mon., Nov. 23 at Houston (ESPN) 20-17 W 1980 Nov. 10 **NEW ENGLAND (ABC)** 38-34 W Fri., Dec. 25 2009 SAN DIEGO (NFLN) 17-42 1981 Oct. 26 13-26 Ι 1 at Pittsburgh (ABC) Mon., Oct. 18 30-3 W DALLAS (ABC) 7-37 2010 at Jacksonville (ESPN) 1982 Dec. 13 L W 2010 Thurs., Dec. 9 INDIANAPOLIS (NFLN) 28-30 L 1988 Nov. 7 CLEVELAND (ABC) 24-17 2012 Thurs., Oct. 11 26-23 W 1989 CINCINNATI (ABC) 26-24 W PITTSBURGH (NFLN) Nov. 13 Mon., Dec. 17 2012 N.Y. JETS (ESPN) 14-10 W 1990 27-24 W Nov. 26 **BUFFALO (ABC)** INDIANAPOLIS (NFLN) 27-30 KANSAS CITY (ABC) 17-7 W 1991 Sept. 16 2013 Thurs., Nov. 14 1991 Dec. 2 PHILADELPHIA (ABC) 6-13 L 1992 Dec. 7 CHICAGO (ABC) 24-7 W BY DAY OF WEEK 1993 Oct. 11 7-35 L at Buffalo (ABC) 1994 Oct. 3 at Pittsburgh (ABC) 14-30 L Thursday Night Games (4-5) 1994 Oct. 24 at Philadelphia (ABC) 6-21 L W PITTSBURGH (ABC) 6-0 1980 Dec. 4 1994 Nov. 21 N.Y. GIANTS (ABC) 10-13 Ι 1981 Dec. 3 CLEVELAND (ABC) 17-13 W 2000 Oct. 16 JACKSONVILLE (ABC) 27-13 W 1994 Oct. 13 CLEVELAND (TNT) 8-11 L 2000 Oct. 30 at Washington (ABC) 27-21 W 1997 Dec. 4 14-41 1 at Cincinnati (ESPN) 2000 Dec. 25 DALLAS (ABC) W 31-0 1999 Dec. 9 OAKLAND (ESPN) 21-14 W 2001 Oct. 29 at Pittsburgh (ABC) 7-34 L L\* 2009 Sept. 10 at Pittsburgh (NBC) 10-13 Nov. 12 10-16 Ι 2001 BALTIMORE (ABC) 2010 Dec. 9 INDIANAPOLIS (NFLN) 28-30 L 2002 Dec. 16 **NEW ENGLAND (ABC)** 24-7 W W 2012 Oct. 11 PITTSBURGH (NFLN) 26-23 2003 Dec. 1 at New York Jets (ABC) 17-24 L 2013 Nov. 14 INDIANAPOLIS (NFLN) 27-30 L W 2004 48-27 Oct. 11 at Green Bay (ABC) 2004 Dec. 13 KANSAS CITY (ABC) 38-49 1 Friday Night Games (0-1) 2007 Sept. 24 at New Orleans (ESPN) 31-14 W SAN DIEGO (NFLN) 2009 Dec. 25 17-42 L 2007 Nov. 19 at Denver (ESPN) 20-34 1 2008 Oct. 27 INDIANAPOLIS (ESPN) 31-21 W Saturday Night Games (1-2)

Nov. 23

Oct. 18

Dec. 17

at Houston (ESPN)

N.Y. JETS (ESPN)

at Jacksonville (ESPN)

20-17

30-3

14-10

W

W

W

2009

2010

2012

1

W

L

20 - 24

13-10

16-37

CLEVELAND (ESPN)

at Oakland (ABC)

DENVER (ESPN)

1989

2001

2004

Dec. 23

Dec. 22

Dec. 25

<sup>\*</sup> Overtime

## **OVERTIME HISTORY**

#### **OVERTIME WIN-LOSS TOTALS**

**Won/Loss Record:** 17-24 (12-13 home, 5-11 road) **Coin Toss Record:** 17-24 (11-14 home, 5-11 road)

Record when winning coin toss: 10-7 Record when losing coin toss: 7-17

From 1960–1969, the Oilers were members of the American Football League, which did not have overtime in regular season games. The National Football League did not institute overtime in regular season games until 1974.

In 2010, overtime rules were amended for the postseason to a modified sudden death format, guaranteeing at least one possession for each club if the receiving team fails to score a touchdown on its first overtime possession. In 2012, the format was adopted for regular season games as well.

#### **OVERTIME CAPSULES**

\*December 23, 1962 - DALLAS 20, at Houston 17: Texans win the toss but elect to kick. Each team gets three cracks at winning the game in the first overtime before K Tommy Brooker's championship-winning 25-yard field goal at 12:06 of the second OT.

October 30, 1977 - at CINCINNATI 13, Houston 10: Bengals win the toss. QB Ken Anderson's 17-yard completion to WR Billy Brooks is the long play prior to K Chris Bahr's winning 22-yard field goal at 5:51 of OT.

September 23, 1979 - HOUSTON 30, at Cincinnati 27: Oilers win the toss. On opening series, Bengals force Cliff Parsley punt. Cincinnati drives to Oilers' 14-yard line, but K Chris Bahr misses a 32-yard field goal attempt. Houston again has to punt on its ensuing series. The Oiler defense then forces a punt by the Bengals' Pat McInally. Houston takes over on the Cincinnati 42. RB Earl Campbell's I5-yard run is the long play prior to K Toni Fritsch's winning 29-yard field goal at 14:28 of OT.

October 28, 1979 - at HOUSTON 27, N.Y. Jets 24: Oilers win the toss. QB Dan Pastorini's 22-yard completion to FB Rob Carpenter is the long play as Oilers drive 58 yards. K Toni Fritsch kicks the winning 35-yard field goal at 5:10 of OT.

**November 23, 1980 - at N.Y. JETS 31, Houston 28:** Jets win the toss. A personal foul on Houston's Guido Merkens on the kickoff gives New York possession at the Jets' 40-yard line. QB Richard Todd's 17-yard screen pass to RB Bobby Harper is the long play prior to K Pat Leahy's winning 38-yard field goal at 3:58 of OT.

**September 4, 1983 - GREEN BAY 41, at Houston 38:** Packers win the toss. RB Eddie Lee Ivery's 12-yard run is the long play as Packers drive 59 yards. K Jan Stenerud kicks the winning 42-yard field goal at 5:55 of OT.

October 23, 1983 - KANSAS CITY 13, at Houston 10: Chiefs win the toss. QB Bill Kenney's 20-yard completion to WR Stephone Paige is the long play as Chiefs drive 60 yards. K Nick Lowery kicks the winning 41-yard field goal at 7:41 of OT.

October 30, 1983 - at CLEVELAND 25, Houston 19: Oilers win the toss. Browns' defense forces a John James punt. Houston defense does the same to Cleveland as Jeff Gossett punts on ensuing series. Oiler QB Gifford Nielsen's pass is intercepted by Cleveland S Mike Whitwell and returned 15 yards to the Houston 20-yard line. On the next play, RB Boyce Green scores a touchdown on a 20-yard run at 6:34 of OT.

**December 2, 1984 - at HOUSTON 23, Pittsburgh 20:** Oilers win the toss. QB Warren Moon's 19-yard completion to WR Steve Bryant is the long play as Oilers drive 63 yards. K Joe Cooper kicks the winning 30-yard field goal at 5:53 of OT.

September 28, 1986 - PITTSBURGH 22, at Houston 16: Oilers win the toss. Steelers' defense forces a Lee Johnson punt that is returned 41 yards

to the Oilers' 15-yard line by Pittsburgh's Rick Woods. Two plays later, RB Walter Abercrombie runs three yards for winning touchdown at 2:35 of OT.

November 30, 1986 - at CLEVELAND I3, Houston 10: Oilers win the toss but elect to kickoff (18-25 MPH winds). Oilers' defense forces a Jeff Gossett punt. QB Oliver Luck, replacing an injured Warren Moon, leads the Oilers to the Cleveland 31-yard line, but then is intercepted by CB Frank Minnifield at the Browns' 21. Again Houston's defense puts the Browns in a punting situation. Once again, Minnifield picks off a Luck pass, returning it to the Oilers' 37. FB Kevin Mack's seven-yard run and QB Bernie Kosar's seven-yard pass to WR Brian Brennan are the long plays prior to K Mark Moseley's winning 29-yard field goal at 14:44 of OT.

\*\*January 3, 1988 - at HOUSTON 23, Seattle 20: Seahawks win the toss. Oilers' defense forces a Ruben Rodriguez punt. QB Warren Moon's 15-yard pass to WR Drew Hill is the long play as the Oilers drive 61 yards. K Tony Zendejas kicks the winning 42-yard field goal at 8:05 of OT.

September 4, 1988 - HOUSTON 17, at Indianapolis 14: Colts win the toss. On the opening series, QB Gary Hogeboom completes a screen pass to RB Eric Dickerson, but Oiler LB John Grimsley forces a fumble which is recovered by LB Robert Lyles on the Colts' 42-yard line. QB Cody Carlson, subbing for injured Warren Moon, completes a 21-yard pass to WR Ernest Givins for the long play prior to K Tony Zendejas' 35-yard field goal at 3:51 of OT.

September 24, 1989 - BUFFALO 47, at Houston 41: Oilers win the toss. Houston takes over on its own 19-yard line and advances to the Buffalo 20 thanks to QB Warren Moon's 32-yard completion to FB Alonzo Highsmith, plus a 17-yard run by Moon and an 11-yarder by Highsmith. K Tony Zendejas attempts a 37-yard field goal, but it is wide left. The Bills assume possession on their own 20 and move 80 yards in seven plays. A 21-yard QB Jim Kelly-to-TE Pete Metzelaars pass precedes the game-winning 28-yard TD catch by WR Andre Reed at 8:42 of OT.

\*\*December 31, 1989 - PITTSBURGH 26, at Houston 23: Steelers win the toss. Oilers' defense forces a Harry Newsome punt as Houston takes over on its own 45-yard line. Oiler RB Lorenzo White fumbles on the first play as CB Rod Woodson recovers for the Steelers on the Houston 46. RB Merril Hoge's 11-yard run helps Pittsburgh advance to the Oiler 33 before Gary Anderson kicks a 50-yard field goal (his 4th of the game) to win the game at 3:26 of OT

December 2, 1990 - at SEATTLE 13, Houston 10: Seahawks win the toss. Oilers' defense forces a Rick Donnelly punt as Houston takes over on its own 23-yard line. Oiler WR Bernard Ford fumbles on the first play as LB David Wyman recovers for the Seahawks on the Houston 27. Seattle FB John L. Williams rushes twice for a total of three yards before Norm Johnson kicks a 42-yard field goal to win the game at 4:25 of OT.

November 3, 1991 - at WASHINGTON 16, Houston 13: Redskins win the toss. Oilers' defense forces a Kelly Goodburn punt as Houston takes over on its own 31-yard line. Oiler QB Warren Moon is intercepted on the second play by CB Darrell Green with Washington taking over on Houston's 33. RB Earnest Byner carries three times for a total of nine yards before Chip Lohmiller kicks a 41-yard field goal to win the game at 4:01 of OT.

November 10, 1991 - at HOUSTON 26, Dallas 23: Oilers win the toss. Cowboys' defense forces a Greg Montgomery punt as Dallas takes over on its own 24-yard line. The Cowboys move to the Oiler 24-yard line where they have a first down following a Houston holding penalty. Dallas RB Emmitt Smith gains seven yards but fumbles after a hit by LB Lamar Lathon, with Oiler S Bo Orlando recovering at the Houston 15. The Oilers then embark on an 11-play, 80-yard drive in which QB Warren Moon completes all seven of his passes for 70 yards. On second down, K Al Del Greco kicks a 23-yard field goal at 14:31 of OT.

**September 20, 1992 - at HOUSTON 23, Kansas City 20:** Chiefs win the toss. On the third play of OT, Kansas City WR J.J. Birden fumbles after a hit by Houston CB Cris Dishman with DT Doug Smith recovering the ball at the Chief's 23-yard line. Oiler RB Lorenzo White runs once for two yards before K AI Del Greco boots the game-winning 39-yard field goal at 1:55 of OT.

## **OVERTIME HISTORY**

\*\*January 3, 1993 - at BUFFALO 41, Houston 38: Oilers win the toss. On third-and-three from Houston's 27-yard line, QB Warren Moon is intercepted by Buffalo CB Nate Odomes, who returns the ball to the Oiler 35. On the return, Houston WR Haywood Jeffires is penalized for a face mask infraction, which moves the ball to the Oilers' 20. After a pair of Kenneth Davis runs net six yards, K Steve Christie kicks a 32-yard field goal to win the game at 3:06 of OT.

November 6, 1994 - PITTSBURGH 12, at Houston 9: Steelers win the toss. Both teams exchange five punts before the Oilers gain possession on their 12-yard line with 4:30 left in the extra period. On the first play from scrimmage, RB Gary Brown scoots up the middle for 8 yards before being hit by CB Rod Woodson. He fumbles and the Steelers take over at the Oilers 22-yard line. Two plays later, K Gary Anderson hits from 40 yards out for the winning score at 3:36 of OT.

October 8, 1995 - at MINNESOTA 23, Houston 17: Vikings win the toss. The Vikings move the ball to their 38-yard line but are forced to punt. Minnesota P Mike Saxon then pins the Oilers in at their 8-yard line with a 54-yard boot. On his third carry of overtime, RB Rodney Thomas scampers 27 yards to give the Oilers a first down at their 35. QB Will Furrer, who replaced Chris Chandler after he injured his shoulder while being sacked on the Oilers' last offensive series in the fourth quarter, is intercepted on his second pass attempt by CB Dewayne Washington (25-yard return). RB Robert Smith takes his third consecutive carry of OT 20 yards for the winning score with 7:10 gone in the extra stanza.

October 6, 1996 - HOUSTON 30, at Cincinnati 27: Bengals win the toss. The Bengals go three-and-out and are forced to punt, giving the Oilers the ball inside their own 20-yard line. On second down at the Oilers' 16-yard line, QB Chris Chandler connects with WR Willie Davis on a 37-yard pass to move into Cincinnati territory. Six plays later, K Al Del Greco hits from 49 yards out for the winning score at 4:22 of OT.

August 31, 1997 - at TENNESSEE 24, Oakland 21: Oilers win the toss. Oilers go three-and-out and are forced to punt, giving the Raiders the ball at their own 33-yard line. The Raiders also go three-and-out and punt the ball to the Oilers. Tennessee takes over the ball at its own 35-yard line. On second-and-eight, QB Steve McNair connects with Frank Wycheck for 21 yards to the Raiders 42-yard line. Again on second down, McNair finds Wycheck, this time for 10 yards to the Raiders 32-yard line. On the next play, McNair scrambles for an 11-yard gain. RB Eddie George gains six yards before Al Del Greco hits the game-winner from 33 yards away with 8:03 left on the clock in overtime. The win is the Oilers first since relocating to Tennessee from Houston.

September 7, 1997 - at MIAMI 16, Tennessee 13: Dolphins win the toss. The Oilers kick to Dolphin return man Irving Spikes, who returns the kickoff 48 yards to the Oilers 45-yard line. On second down, Dan Marino hits RB Bernie Parmalee for a 16-yard gain. Again on second down, Marino connects with Fred Barnett for a 9-yard gain. On the play, Oiler DB Tomur Barnes was flagged for an unnecessary roughness penalty which moved the ball to the Oilers 11-yard line. On the next play, Olindo Mare knocks home a 29-yard field goal with 12:45 remaining in overtime.

September 10, 2000 - at TENNESSEE 17, Kansas City 14: Titans win the toss. The Chiefs kick to Derrick Mason, who returns the kick 28 yards to the Tennessee 29-yard line. A face mask penalty moves the ball to the 34-yard line. On third-and-eight, QB Neil O'Donnell passes to Kevin Dyson for 27 yards. A 26-yard pass to Frank Wycheck on the next play is negated by a holding penalty. Eddie George then rushes 29 yards to the Kansas City 18-yard line. On the next play, Al Del Greco kicks a 36-yard field goal with 12:02 remaining in overtime.

October 14, 2001 - at TENNESSEE 31, Tampa Bay 28: Buccaneers win the toss. Tennessee's defense forces a punt. Tampa Bay kicks to Joe Walker, who returns the kick eight yards to Tampa Bay's 46. Steve McNair passes to Drew Bennett for 14 yards. Eddie George rushes for one yard. McNair pass is incomplete to Kevin Dyson. George rushes up middle for minus one yard. Joe Nedney kicks a 49-yard field goal with 13:08 remaining in overtime.

September 22, 2002 - CLEVELAND 31, at Tennessee 28: Browns win the toss. Joe Nedney kicks ball into end zone for touchback. Jamel White rushes for six yards to Cleveland 26. Tim Couch passes to Jamel White for -1 yard to Cleveland 25. Couch passes for 10 yards to Quincy Morgan to Cleveland 35. White rushes off-tackle for 12 yards to Cleveland 47. Couch passes to Andre Davis for 31 yards to Tennessee 22. White rushes off tackle for five yards, then off left guard for two yards to Tennessee 15. Phil Dawson kicks a 33-yard field goal with 10:51 remaining in overtime.

December 1, 2002 - TENNESSEE 32, at N.Y. Giants 29: Giants win toss. Joe Nedney kicks off to Delvin Joyce, who returns the kickoff 38 yards to the New York 40. Kerry Collins passes to Ron Dixon for 14 yards to Tennessee 46. Tiki Barber rushes around the left side for two yards to Tennessee 44. Collins passes for 12 yards to Tennessee 32, but offensive pass interference is called on Amani Toomer, placing ball at New York 46. Collins passes incomplete to Barber. Collins sacked by Carlos Hall at New York 46. Matt Allen punts 34 yards to Tennessee 20. Steve McNair passes for 12 yards to Drew Bennett to Tennessee 32. McNair passes incomplete to Derrick Mason. McNair passes 23 yards to John Simon to New York 45. McNair passes 12 yards to Mason to New York 33. Robert Holcombe runs off right guard for 14 yards to New York 19. Holcombe rushes off left guard for minus 1 yard. Joe Nedney kicks 38-yard field goal with 10:00 remaining in overtime.

\*\*\*January 11, 2003 - at TENNESSEE 34, Pittsburgh 31: Titans win the toss. Jeff Reed kicks off to John Simon, who returns kickoff 21 yards to Tennessee 31. Steve McNair passes incomplete to Robert Holcombe. McNair passes for 31 yards to Justin McCareins to Pittsburgh 38. McNair passes for 22 yards to Justin McCareins to Pittsburgh 16. Holcombe rushes up the middle for three yards to Pittsburgh 13. Joe Nedney connects on 31-yard field goal, but Pittsburgh calls timeout just before ball is snapped, so play does not count. Nedney then misses 31-yard field goal wide-right, but Dewayne Washington is flagged for roughing the kicker. Nedney makes good on 26-yard field goal with 12:49 remaining in overtime.

November 14, 2004 - CHICAGO 19, at Tennessee 17: Bears win the toss and control the ball at their own 26-yard line. They advance to the Chicago 48 before punting to the Tennessee 9. Billy Volek, who started at quarter-back for an injured Steve McNair (sternum), throws an incomplete pass and then is sacked for a four-yard loss. On third down, Volek is sacked in the end zone by Adewale Ogunleye and fumbles. The ball is recovered in the end zone by Titans right tackle Fred Miller, who is tackled in the end zone for a safety. It is the first overtime game to end in a safety since Nov. 5, 1989, when Minnesota beat the L.A. Rams, 23-21.

December 10, 2006 - TENNESSEE 26, at Houston 20: Titans win the toss. Kris Brown kicks off to Pacman Jones, who returns it 36 yards to Tennessee's 43. Travis Henry rushes for one yard to Tennessee 44. Vince Young passes incomplete to Drew Bennett, but Houston is penalized for defensive holding, giving Titans a first down at the Tennessee 49. Chris Brown rushes up the middle for 16 yards to Houston's 35-yard line. Chris Brown is stopped for no gain, but Tennessee is penalized for offensive holding, moving ball to Houston's 45. Chris Brown rushes for five yards to Houston's 40. Vince Young passes to Ahmard Hall for one yard to Houston's 39. On 3rd-and-14, Vince Young drops back, then scrambles up the middle 39 yards for the game-winning touchdown with 11:24 remaining in overtime.

December 9, 2007 – SAN DIEGO 23, at Tennessee 17: Chargers win the toss. Rob Bironas kicks off into end zone for touchback. Chargers drive to their own 47-yard line. M. Scifres punts 51 yards to Tennessee 2. LenDale White carries for 3 and 5 yards, but an incompletion on third down forces a punt. Craig Hentrich punts 57 yards to San Diego 38. After consecutive Tomlinson carries, Rivers passes for 11 yards to Antonio Gates to Tennessee 31. Tomlinson runs three yards to Tennessee 28. Rivers passes for 12 yards to Vincent Jackson to Tennessee 16. Tomlinson runs for gamewinning 16-yard touchdown with 7:35 remaining in overtime.

November 2, 2008 – at TENNESSEE 19, Green Bay 16: Tennessee wins the toss. Mason Crosby kicks off to Chris Carr, who returns the kickoff 23 yards to the Tennessee 22. On third-and-six from the Tennessee 26, Kerry Collins passes to Chris Johnson for 16 yards. Johnson then gains 14 yards on a carry. On third-and-four from the Green Bay 38, LenDale White rushes

## **OVERTIME HISTORY**

for seven yards. After consecutive rushes by Johnson of five and three yards to the Green Bay 23, Rob Bironas kicks a game-winning 41-yard field goal on third down.

September 9, 2009 – at PITTSBURGH 13, Tennessee 10: Pittsburgh wins the toss. Rob Bironas kicks off to Stefan Logan, who returns the kick to the 24-yard line. The Steelers pick up first downs on an 11-yard reception by Hines Ward and a two-yard run by Mewelde Moore. On third-and-one at the Tennessee 48-yard line, quarterback Ben Roethlisberger completes an 11-yard pass to Santonio Holmes. From the Tennessee 37, Roethlisberger finds Mike Wallace for a 22-yard reception. Jeff Reed makes a 33-yard field goal to win the game with 10:28 on the clock.

December 20, 2009 – at TENNESSEE 27, Miami 24: Miami wins the toss. After a 23-yard kickoff return by Ted Ginn, quarterback Chad Henne finds fullback Lousaka Polite for a four-yard completion. A pass attempt on second down falls incomplete. On third-and-six from the Miami 27, Henne's pass intended for Davone Bess is intercepted by Titans safety Michael Griffin at the Miami 45. A three-yard return is followed by a 15-yard unnecessary roughness penalty on Miami receiver Greg Camarillo. After three running plays by the Titans netting minus-one yard, Rob Bironas kicks a 46-yard field goal to win the game.

November 21, 2010 – WASHINGTON 19, at Tennessee 16: Tennessee wins the toss. Graham Gano kicks off to Marc Mariani, who returns the ball 30 yards to the 33-yard line. After a 15-yard run by Chris Johnson, Johnson is stopped for no gain, and Rusty Smith throws two incomplete passes. Brett Kern punts to Brandon Banks, who calls for fair catch at the 13-yard line. Donovan McNabb completes a 26-yard pass to Chris Cooley. On second-and-22 from the 27, McNabb is intercepted by Alterraun Verner. However, the pass is ruled incomplete after a replay review, and an unnecessary roughness penalty on Tennessee's Jason Babin is enforced, providing a first down at the 42. A roughing the passer penalty is called on Will Witherspoon. McNabb completes a 10-yard pass to Santana Moss. On second-and-nine from the Tennessee 30, Verner is called for illegal contact. Four plays later, Gano wins the game on a 43-yard field goal with 8:17 remaining in overtime.

September 23, 2012 – at TENNESSEE 44, Detroit 41: Tennessee wins the coin toss in the franchise's first overtime under the modified overtime format. From the 20-yard line, Jake Locker completes a 24-yard pass to tight end Craig Stevens. On third-and-16 from the Tennessee 38-yard line, a defensive holding penalty gives the Titans another first down. Another 24-yard reception by Stevens was reversed upon replay review, but an un-

necessary roughness penalty against Detroit on the same play put the ball at Detroit's 29-yard line. After receptions of 13 and seven yards by Damian Williams, Rob Bironas makes a 26-yard field goal. On Detroit's ensuing possession, Shaun Hill completes passes of 17 yards to tight end Brandon Pettigrew and 26 yards to receiver Calvin Johnson. A nine-yard run by Joique Bell resulted in a first down at the Tennessee 16-yard line. But on fourth-and-one from the seven-yard line, Hill was stuffed for a one-yard loss on a quarterback sneak.

October 28, 2012 – INDIANAPOLIS 19, at Tennessee 13: Indianapolis wins the toss. After a touchback on Rob Bironas' kickoff, Colts running back Donald Brown takes a handoff on six consecutive plays (first carry nullified by a Titans penalty), gaining 35 total yards. Andrew Luck then completes a 20-yard pass to wide receiver Reggie Wayne. Finally, on second-and-10 from the Tennessee 16-yard line, Luck completes a short pass to running back Vick Ballard, who dives to the front left pylon for a touchdown. A replay review upholds the ruling on the field.

September 15, 2013 – at HOUSTON 30, Tennessee 24: Houston wins the toss. Keshawn Martin returns Rob Bironas' kickoff to the Houston 22-yard-line, followed by an 18-yard completion from Matt Schaub to tight end Garrett Graham. Arian Foster rushes for five yards and 16 yards on consecutive carries, and Ben Tate carries for 13 yards on the following play. Three plays later, Schaub finds rookie receiver DeAndre Hopkins for a 26-yard pass, setting up first-and-goal on the one-yard line. On third down, Schaub and Hopkins connect again, this time for the game-winning, three-yard touchdown pass. A replay review upholds the touchdown call.

December 15, 2013 – ARIZONA 37, at Tennessee 34: After the Titans score 17 points in the final four minutes of regulation to force overtime, they win the coin toss to begin overtime. On the second play from scrimmage in the extra period, Ryan Fitzpatrick completes a 33-yard pass to receiver Nate Washington. However, on the next play, Fitzpatrick's pass is intercepted by cornerback Antoine Cason at the Arizona 30-yard line. The Cardinals then drive 31 yards, including 22 total rushing yards by Rashard Mendenhall and a nine-yard pass from Carson Palmer to tight end Jim Dray. On third-and-12 from the 33-yard line, Jay Feely makes the game-winning, 41-yard field goal.

- \* AFL Championship Game
- \*\* Wild Card Playoff Game
- \*\*\* AFC Divisional Playoff Game

## **HOTTEST/COLDEST GAMES**

## **FIVE HOTTEST GAMES**

cloudy
rs

#### **TEN COLDEST GAMES**

l	DATE	OPPONENT	SCORE	WEATHER
	*1/10/04	at New England	14-17 (L)	4°, clear (-10° wind chill)
	12/11/77	at Cleveland	19-15 (W)	7°, clear (-7° wind chill)
	12/17/89	at Cincinnati	7-61 (L)	9°, overcast (0° wind chill)
	12/8/13	at Denver	28-51 (L)	18°, clear (11° wind chill)
	12/26/10	at Kansas City	14-34 (L)	19°, cloudy (10° wind chill)
	12/17/00	at Cleveland	24-0 (W)	20°, snow (-10° wind chill)
	12/14/80	at Green Bay	22-3 (W)	20°, clear (9° wind chill)
	*1/6/80	at Pittsburgh	13-27 (L)	22°, part. cloudy (12° wind chill)
	12/15/85	at Cleveland	21-28 (L)	22°, overcast (-7° wind chill)
	12/18/88	at Cleveland	23-28 (L)	22°, overcast (0° wind chill)
	12/16/07	at Kansas City	26-17 (W)	22°, clear (14° wind chill)

<sup>\*</sup> Playoff game

## **ALL-TIME OFFENSIVE YARDS AND RANKINGS**

Year	Total Plays	First Downs	Rush Yards (Rank)	Net Pass Yards (Rank)	Total Yards (Rank)	Total Points
1960	930	262	1,565 (3)	3,371 (1)	4,936 (1)	379
1961	964	293	1,896 (2)	4,392 (1)	6,288 (1)	513
1962	943	266	1,742 (4)	3,229 (2)	4,971 (2)	387
1963	870	254	1,210 (7)	3,222 (1)	4,432 (4)	302
1964	942	284	1,347 (7)	3,527 (2)	4,874 (4)	310
1965	905	227	1,178 (7)	2,813 (2)	3,991 (5)	298
1966	926	246	1,515 (5)	2,897 (4)	4,412 (7)	335
1967	828	207	2,122 (1)	1,381 (9)	3,503 (8)	258
1968	905	240	1,804 (4)	2,548 (4)	4,352 (5)	303
1969	965	256	1,706 (5)	2,825 (2)	4,531 (4)	278
1970	922	232	1,556 (19)	2,506 (7)	4,062 (10)	217
1971	815	201	1,106 (26)	2,409 (6)	3,515 (22)	251
1972	817	183	1,518 (23)	1,673 (23)	3,191 (26)	164
1972	840	193	1,388 (26)	1,919 (16)	3,307 (24)	199
1973	817	200	1,361 (26)	1,977 (20)	3,338 (24)	236
	900		. ,		. ,	293
1975		234	2,068 (12)	1,869 (23)	3,937 (19)	
1976	878	199	1,498 (27)	2,072 (15)	3,570 (24)	222
1977	879	228	1,989 (14)	1,875 (17)	3,864 (18)	299
1978	993	276	2,476 (6)	2,338 (18)	4,814 (16)	283
1979	1,034	268	2,571 (4)	2,256 (25)	4,827 (22)	362
1980	1,063	329	2,635 (2)	3,007 (17)	5,642 (4)	295
1981	947	241	1,734 (23)	2,777 (23)	4,511 (27)	281
1982	551	138	799 (26)	1,574 (19)	2,373 (28)	136
1983	1,033	295	1,998 (18)	2,902 (23)	4,900 (24)	288
1984	969	284	1,656 (23)	3,228 (17)	4,884 (23)	240
1985	998	270	1,570 (25)	3,082 (19)	4,652 (24)	284
1986	1,089	299	1,700 (19)	3,449 (13)	5,149 (16)	274
1987	998	294	1,923 (14)	3,300 (7)	5,223 (8)	345
1988	1,010	308	2,249 (4t)	2,956 (22)	5,205 (14)	424
1989	1,028	327	1,928 (12)	3,499 (10)	5,427 (9)	365
1990	1,006	376	1,417 (24)	4,805 (1)	6,222 (1)	405
1991	1,022	353	1,366 (23)	4,621 (1)	5,987 (2)	386
1992	958	339	1,626 (18)	4,029 (1)	5,655 (3)	352
1993	1,066	330	1,792 (12)	3,866 (3)	5,658 (3)	368
1994	1,036	278	1,682 (12)	2,799 (25)	4,481 (26)	226
1995	1,046	295	1,664 (18)	3,241 (19)	4,905 (23)	348
1996	972	287	1,950 (6)	3,098 (21)	5,048 (18)	345
1997	993	288	2,414 (3)	2,505 (29)	4,919 (18)	333
1998	1,016	308	1,970 (9)	3,291 (15)	5,261 (9)	330
1999	1,011	294	1,811 (13)	3,479 (13t)	5,290 (13)	392
2000	1,036	299	2,084 (7)	3,266 (16)	5,350 (14)	346
2001	1,026	288	1,794 (12)	3,558 (8t)	5,352 (8)	336
2002	1,032	312	1,952 (11)	3,320 (20)	5,272 (17)	367
2003	1,013	310	1,623 (26)	3,878 (5)	5,501 (8)	435
2004	1,053	308	1,871 (14)	3,616 (10)	5,487 (11)	344
2005	1,022	279	1,525 (23)	3,597 (9)	5,122 (17)	299
2006	945	261	2,214 (5)	2,596 (30)	4,810 (27)	324
2007	1,037	306	2,109 (5)	2,878 (27)	4,987 (21)	301
2008	973	268	2,199 (7)	2,819 (27)	5,018 (21)	375
2009	990	288	2,592 (2)	3,031 (23)	5,623 (12)	354
2010	907	252	1,727 (17)	3,107 (25)	4,834 (27)	356
2010	984	281	1,438 (31)	3,923 (12)	5,361 (17)	325
2012	957 1.032	260 311	1,687 (21)	3,323 (22)	5,010 (26) 5,300 (22)	330
2013	1,032	311	1,894 (14)	3,496 (21)	5,390 (22)	362

## **ALL-TIME DEFENSIVE YARDS AND RANKINGS**

Year	Total Plays	First Downs	Rush Yards (Rank)	Net Pass Yards (Rank)	Total Yards (Rank)	Total Points
1960	995	282	1,027 (2)	3,874 (8)	4,901 (6)	285
1961	899	235	1,634 (6)	2,391 (2)	4,025 (2)	242
1962	880	217	1,569 (3)	2,561 (2)	4,130 (2)	270
1963	873	256	1,710 (7)	2,606 (3)	4,316 (6)	372
1964	896	267	1,961 (7)	3,280 (6)	5,241 (8)	355
1965	946	271	2,683 (8)	2,470 (2)	5,153 (8)	429
1966	881	244	1,833 (7)	3,162 (8)	4,995 (9)	396
1967	910	233	1,637 (7)	2,418 (3)	4,055 (4)	199
1968	854	198	1,704 (4)	1,671 (1)	3,375 (1)	248
1969	833	183	1,556 (5)	2,217 (2)	3,773 (2)	279
1970	840	227	1,793 (17)	2,605 (24)	4,398 (25)	352
1971	880	237	1,723 (11)	2,072 (10)	3,795 (9)	330
1972	894	263	2,591 (25)	2,143 (11)	4,734 (23)	380
			, ,	, ,	. ,	
1973	929	274	2,410 (23)	2,237 (20)	4,647 (24)	447
1974	919	268	2,050 (19)	2,375 (20)	4,425 (22)	282
1975	952	264	1,680 (3)	2,457 (17)	4,137 (11)	226
1976	935	226	2,072 (16)	1,915 (8)	3,987 (10)	273
1977	933	247	1,815 (10)	2,142 (20)	3,957 (14)	230
1978	1,021	292	2,072 (9)	2,842 (24)	4,914 (17t)	298
1979	1,038	304	2,225 (17)	2,765 (14)	4,990 (13)	331
1980	932	259	1,811 (8)	2,801 (4)	4,612 (5)	251
1981	1,084	325	2,411 (24)	3,315 (17)	5,726 (24)	355
1982	613	187	1,225 (23)	2,213 (25)	3,438 (28)	245
1983	1,031	332	2,787 (28)	2,845 (4)	5,632 (22)	460
1984	1,075	345	2,789 (28)	3,179 (11)	5,968 (27)	437
1985	1,091	356	2,814 (28)	3,341 (18)	6,155 (27)	412
1986	1,054	285	2,035 (20)	2,999 (8)	5,034 (13)	329
1987	976	287	1,848 (17)	3,145 (17)	4,993 (17)	349
1988	985	304	1,592 (4)	3,266 (13)	4,858 (8)	365
1989	940	314	1,669 (9)	3,542 (17)	5,211 (13)	412
1990	890	279	1,575 (8)	3,060 (14)	4,635 (11)	307
1991	984	280	1,540 (6)	3,208 (14)	4,748 (9)	251
1992	907	254	1,634 (9)	2,577 (3)	4,211 (3)	258
1993	1,003	289	1,273 (1)	3,601 (23)	4,874 (14)	238
1994	971	275	2,120 (28)	2,795 (2)	4,915 (9)	352
1995	983	267	1,526 (8)	3,125 (3)	4,651 (5)	324
1996	956	271	1,385 (2)	3,225 (13)	4,610 (6)	319
1997	992	292	1,573 (4)	3,658 (27)	5,231 (22)	310
1998	955	279	1,610 (9t)	3,511 (20)	5,121 (16)	320
1999	994	300	1,550 (10)	3,695 (25)	5,245 (17)	324
2000	908	215	1,390 (3)	2,423 (1)	3,813 (1)	191
2001	996	300	1,431 (5)	4,084 (31)	5,515 (25)	388
2002	974	297	1,424 (2)	3,540 (25)	4,964 (10)	324
2003	926	275	1,295 (1)	3,606 (30)	4,901 (12)	324
2004	977	318	1,917 (18)	3,807 (26)	5,724 (27)	439
2005	960	294	1,894 (22)	3,216 (17)	5,110 (19)	421
2006	1,062	329	2,313 (30)	3,602 (27)	5,915 (32)	400
2007	978	268	1,478 (5)	3,187 (10)	4,665 (5)	297
2007	1,022	276	1,502 (6)	, ,	4,665 (5)	234
				3,196 (9)	, ,	
2009	1,038	323	1,711 (10t)	4,139 (31)	5,850 (28)	402
2010	1,139	356	1,851 (20)	4,032 (29)	5,883 (26)	339
2011	1,080	324	2,053 (24)	3,629 (14)	5,682 (T-18)	317
2012	1,086	358	2,035 (24)	3,964 (26)	5,999 (27)	471
2013	1,027	329	1,795 (20)	3,612 (11)	5,407 (14)	381

## **2013 ATTENDANCE**

#### **2013 PRESEASON**

## Home

Washington Redskins 69,143 Atlanta Falcons 69,143 **Total:** 138,286

#### <u>Away</u>

 @ Cincinnati Bengals
 43,462

 @ Minnesota Vikings
 62,603

 Total:
 106,065

#### **2013 REGULAR SEASON**

#### Home

HOHE	
San Diego Chargers	69,143
New York Jets	69,143
Kansas City Chiefs	69,143
San Francisco 49ers	69,143
Jacksonville Jaguars	69,143
Indianapolis Colts	69,143
Arizona Cardinals	69,143
Houston Texans	69,143
Regular Season Total:	553,144
Regular Season Average:	69,143

Away	
@ Pittsburgh Steelers	61,585
@ Houston Texans	71,718
@ Seattle Seahawks	68,127
@ St. Louis Rams	54,617
@ Oakland Raiders	46,001
@ Indianapolis Colts	65,502
@ Denver Broncos	76,554
@ Jacksonville Jaguars	60,559
Regular Season Total:	504,663
Regular Season Average:	63,083

**Total Attendance** (20 games) – 1,302,158 . . . . . . . . . Average – 65,108 **Regular Season Total** (16 games) – 1,057,807 . . . . . . Average – 66,113 **LP Field Game Totals** (10 games) – 691,430 . . . . . . Average – 69,143



## ATTENDANCE RECORDS

#### **Total Combined Regular Season**

1,115,265 (2010 – 16 games)
1,098,921 (2007 – 16 games)
1,097,073 (2006 – 16 games)
1,097,039 (2000 – 16 games)
1,089,472 (2001 – 16 games)
1,088,061 (2008 – 16 games)
1,088,7279 (2003 – 16 games)
1,086,095 (2009 – 16 games)
1,077,697 (2011 – 16 games)
1,070,701 (2012 – 16 games)
1,057,807 (2013 – 16 games)
1,057,807 (2013 – 16 games)
1,057,807 (2014 – 16 games)
1,050,989 (2002 – 16 games)
1,050,989 (2002 – 16 games)
1,017,727 (1999 – 16 games)

#### **Total Home Regular Season**

553,192 (2005 - 8 games) 553,144 (2013 - 8 games) 553,144 (2012 - 8 games) 553,144 (2011 - 8 games) 553,144 (2010 - 8 games) 553,144 (2009 - 8 games) 553,144 (2008 - 8 games) 553,144 (2007 - 8 games) 553,144 (2006 - 8 games) 551,210 (2004 - 8 games) 550,472 (2003 - 8 games) 550,437 (2002 - 8 games) 550,393 (2001 - 8 games) 547,524 (2000 - 8 games) 528,890 (1999 - 8 games) 482,726 (1991 - 8 games) 479,428 (1992 - 8 games)

## **Regular Season Home Game**

69,149 - eight games in 2005

#### **Away Game**

90,616 (at Dallas, 2010) 88,550 (at Washington, 2006)

### Postseason Game

80,023 (at Buffalo, 1989)

#### Largest LP Field Attendance

69,149 - eight games in 2005

## <u>Largest Vanderbilt Stadium Attendance</u>

41,121 (vs. Minnesota, 1998)

#### Largest Liberty Bowl Att. (Memphis)

50,677 (vs. Pittsburgh, 1997)

#### Largest Astrodome Att. (Houston)

64,934 (vs. Pittsburgh, 1992) 64,184 (vs. Kansas City, 1994)\*\*

#### Largest Rice Stadium Att. (Houston)

52,580 (vs. N.Y. Jets, 1965) 36,375 (vs. Oakland, 1967)

### Largest Jeppesen Stadium Att. (Houston)

37,981 (vs. Dallas Texans, 1962)\*\*\* 37,854 (vs. San Diego, 1961)

\*AFC Wild Card Game

\*\*AFC Divisional Playoff

\*\*\*AFL Championship Game

## **ALL-TIME ATTENDANCE TOTALS**

	YEARLY	TOTALS			HOME T	OTALS		AWAY TOTALS			
Year	Attendance	Games	Average	Year	Attendance	Games	Average	Year	Attendance	Games	Average
1960	272,940	14	19,496	1960	140,136	7	20,019	1960	132,804	7	18,972
1961	316,379	14	22,599	1961	195,024	7	27,861	1961	121,355	7	17,336
1962	295,108	14	21,079	1962	200,285	7	28,612	1962	94,823	7	13,546
1963	337,235	14	24,088	1963	163,372	7	23,339	1963	173,863	7	24,838
1964	327,284	14	23,377	1964	141,777	7	20,254	1964	185,507	7	26,501
1965	450,249	14	32,161	1965	240,857	7	34,408	1965	209,392	7	29,913
1966	411,555	14	29,397	1966	177,896	7	25,414	1966	233,659	7	33,380
1967	447,385	14	31,956	1967	185,129	7	26,447	1967	262,256	7	37,465
1968	569,255	14	40,661	1968	283,383	7	40,483	1968	285,872	7	40,839
1969	599,862	14	42,847	1969	309,420	7	44,203	1969	290,442	7	41,492
1970	659,432	14	47,102	1970	294,425	7	42,061	1970	365,007	7	52,144
1971	658,611	14	47,044	1971	289,954	7	41,422	1971	368,657	7	52,665
1972	684,790	14	48,914	1972	285,851	7	40,836	1972	398,939	7	56,991
1973	593,244	14	42,375	1973	219,386	7	31,341	1973	373,858	7	53,408
1974	614,609	14	43,901	1974	237,403	7	33,915	1974	377,206	7	53,887
1975	718,775	14	51,341	1975	336,458	7	48,065	1975	382,317	7	54,617
1976	713,217	14	50,944	1976	331,895	7	47,414	1976	381,322	7	54,475
1977	721,334	14	51,524	1977	345,820	7	49,403	1977	375,514	7	53,645
1978	872,727	16	54,545	1978	411,652	8	51,457	1978	461,075	8	57,634
1979	855,514	16	53,470	1979	396,580	8	49,573	1979	458,934	8	57,367
1980	898,625	16	56,164	1980	398,699	8	49,837	1980	499,926	8	62,491
1981	845,112	16	52,280	1981	355,259	8	44,407	1981	489,853	8	61,232
1982	402,513	9	44,724	1982	200,340	5	40,068	1982	202,173	4	50,543
1983	707,215	16	44,201	1983	321,440	8	40,180	1983	385,775	8	48,222
1984	707,644	16	44,228	1984	323,533	8	40,442	1984	384,111	8	48,014
1985	734,041	16	45,878	1985	329,445	8	41,181	1985	404,596	8	50,575
1986	693,294	16	43,331	1986	303,786	8	37,973	1986	389,508	8	48,689
1987	685,703	15	45,714	1987	259,875	7	37,125	1987	425,828	8	53,229
1988	845,396	16	52,838	1988	365,981	8	45,748	1988	479,415	8	59,927
1989	889,424	16	55,589	1989	451,027	8	56,378	1989	438,397	8	54,800
1990	917,819	16	57,364	1990	449,275	8	56,159	1990	468,544	8	58,568
1991	921,346	16	57,584	1991	482,726	8	60,341	1991	438,620	8	54,828
1992	965,366	16	60,335	1992	479,428	8	59,928	1992	485,938	8	60,743
1993	944,071	16	59,004	1993	452,522	8	56,565	1993	491,549	8	61,444
1994	822,738	16	51,421	1994	353,514	8	44,189	1994	469,224	8	58,653
1995	764,253	16	47,766	1995	288,860	8	36,108	1995	475,393	8	59,424
1996	604,633	16	37,790	1996	254,600	8	31,825	1996	350,033	8	43,754
1997	683,765	16	42,735	1997	224,757	8	28,095	1997	459,008	8	57,376
1998	791,806	16	49,487	1998	299,555	8	37,444	1998	492,251	8	61,531
1999	1,017,727	16	63,608	1999	528,890	8	66,111	1999	488,837	8	61,105
2000	1,097,039	16	68,565	2000	547,524	8	68,441	2000	549,515	8	68,689
2001	1,089,472	16	68,092	2001	550,393	8	68,799	2001	539,079	8	67,385
2002	1,050,989	16	65,687	2002	550,437	8	68,805	2002	500,552	8	62,569
2003	1,087,279	16	67,955	2003	550,472	8	68,809	2003	536,807	8	67,101
2004	1,051,730	16	65,733	2004	551,210	8	68,901	2004	500,520	8	62,565
2005	1,059,178	16	66,199	2005	553,192	8	69,149	2005	505,986	8	63,248
2006	1,097,073	16	68,567	2006	553,144	8	69,143	2006	543,929	8	67,991
2007	1,098,921	16	68,683	2007	553,144	8	69,143	2007	545,777	8	68,222
2008	1,088,061	16	68,004	2008	553,144	8	69,143	2008	534,917	8	66,865
2009	1,086,095	16	67,881	2009	553,144	8	69,143	2009	532,951	8	66,619
2010	1,115,265	16	69,704	2010	553,144	8	69,143	2010	562,121	8	70,265
2011	1,077,697	16	67,356	2011	553,144	8	69,143	2011	524,553	8	65,569
2012	1,070,701	16	66,919	2012	553,144	8	69,143	2012	517,557	8	64,695
2013	1,057,807	16	66,113	2013	553,144	8	69,143	2013	504,663	8	63,083
Totals	42,095,303	820	51,336	Totals	20,138,595	410	49,119	Totals	22,050,708	410	53,782



# **PLAYOFF HISTORY**

## FRANCHISE PLAYOFF GAME HISTORY

							SC	ORE
	SON/DATE	DAY	ROUND	OPPONENT	SITE	RESULT	TITANS	OPP.
1960	<b>0 (10-4 regular</b> 01/01/61	season, 6-1 ho Sunday	ome, 4-3 road, First Plac AFL Championship	ce AFL East, Head Co LA CHARGERS	oach Lou Rymkus) Houston (Jeppesen Stadium)	W	24	16
1961	l (10-3-1 regul	•		Place AFL East, Hea	d Coaches 5 games Lou Rymkus, 9 g	games Wal	y Lemm)	
	12/24/61	Sunday	AFL Championship	at San Diego	San Diego (Balboa Stadium)	W	10	3
1962	2 (11-3 regular 12/23/62	season, 6-1 ho Sunday	ome, 4-2 road, First Plac AFL Championship	ce AFL East, Head Co DALLAS TEXANS	oach Frank "Pop" Ivy) Houston (Jeppesen Stadium)	L (2 OT)	17	20
1967	<b>7 (9-4-1 regula</b> 12/31/67	r season, 5-2 h Sunday	nome, 4-2-1 road, First P AFL Championship	Place AFL East, Head at Oakland	Coach Wally Lemm) Oakland (Alameda County Coliseum)	L	7	40
1969	9 <b>(6-6-2 regula</b> 12/21/69	<b>r season, 4-2-1</b> Sunday	home, 2-4-1 road, Seco AFL Divisional	ond Place AFL East, at Oakland	Head Coach Wally Lemm) Oakland (Alameda County Coliseum)	L	7	56
1978	3 <b>(10-6 regular</b> 12/24/78	season, 5-3 ho Sunday	ome, 5-3 road, Second F Wild Card	Place AFC Central, H at Miami	ead Coach O.A. "Bum" Phillips) Miami (Orange Bowl)	W	17	9
	12/24/78	Sunday	Divisional	at New England	New England (Schaefer Stadium)	W	31	14
	01/07/79	Sunday	Conference	at Pittsburgh	Pittsburgh (Three Rivers Stadium)	L	5	34
1970		•		•	ead Coach O.A. "Bum" Phillips)	_	5	34
157	12/23/79	Sunday	Wild Card	DENVER	Houston (Astrodome)	W	13	7
	12/29/79	Saturday	Divisional	at San Diego	San Diego (San Diego Stadium)	W	17	14
	01/06/80	Sunday	Conference	at Pittsburgh	Pittsburgh (Three Rivers Stadium)	L	13	27
1980	<b>) (11-5 regular</b> 12/28/80	season, 6-2 ho Sunday	ome, 5-3 road, Tied First Wild Card	t Place AFC Central, at Oakland	Head Coach O.A. "Bum" Phillips) Oakland (Alameda County Coliseum)	L	7	27
1987	7 (9-6 regular s	season, 5-2 ho	me, 4-4 road, Second Pl	lace AFC Central, He	ad Coach Jerry Glanville)			
	01/03/88	Sunday	Wild Card	SEATTLE	Houston (Astrodome)	W (OT)	23	20
	01/10/88	Sunday	Divisional	at Denver	Denver (Mile High Stadium)	L	10	34
1988	3 <b>(10-6 regular</b> 12/24/88	season, 7-1 ho Saturday	ome, 3-5 road, Tied Sec Wild Card	ond Place AFC Central at Cleveland	ral, Head Coach Jerry Glanville) Cleveland (Cleveland Stadium)	W	24	23
	01/01/89	Sunday	Divisional	at Buffalo	Buffalo (Rich Stadium)	L	10	17
1989	<b>9 (9-7 regular s</b> 12/31/89	season, 6-2 ho Sunday	me, 3-5 road, Tied Seco Wild Card	nd Place AFC Centra PITTSBURGH	al, Head Coach Jerry Glanville) Houston (Astrodome)	L (OT)	23	26
1990	<b>0 (9-7 regular s</b> 01/06/91	season, 6-2 ho Sunday	me, 3-5 road, Tied First Wild Card	Place AFC Central, F at Cincinnati	Head Coach Jack Pardee) Cincinnati (Riverfront Stadium)	L	14	41
1991					d Coach Jack Pardee)			
	12/29/91	Sunday	Wild Card	NY JETS	Houston (Astrodome)	W	17	10
	01/04/92	Saturday	Divisional	at Denver	Denver (Mile High Stadium)	L	24	26
	01/03/93	Sunday	Wild Card	at Buffalo	lead Coach Jack Pardee) Buffalo (Rich Stadium)	L (OT)	38	41
1993	3 <b>(12-4 regular</b> 01/16/94	season, 7-1 ho Sunday	ome, 5-3 road, First Plac Divisional	ce AFC Central, Head KANSAS CITY	d Coach Jack Pardee) Houston (Astrodome)	L	20	28
1999		,			ead Coach Jeff Fisher)	_	20	20
	01/08/00	Saturday	Wild Card	BUFFALO	Tennessee (LP Field)	W	22	16
	01/16/00	Sunday	Divisional	at Indianapolis	Indianapolis (RCA Dome)	W	19	16
	01/23/00	Sunday	Conference	at Jacksonville	Jacksonville (Alltel Stadium)	W	33	14
	01/30/00	Sunday	Super Bowl XXXIV	ST. LOUIS	Atlanta (Georgia Dome)	L	16	23
2000	0 <b>(13-3 regular</b> 01/07/01	season, 7-1 ho Sunday	ome, 6-2 road, First Plac Divisional	ce AFC Central, Head BALTIMORE	d Coach Jeff Fisher) Tennessee (LP Field)	L	10	24
2002	2 (11-5 regular 01/11/03	season, 6-2 ho Saturday	ome, 5-3 road, First Plac Divisional	ce AFC South, Head	Coach Jeff Fisher) Tennessee (LP Field)	W (OT)	34	31
	01/19/03	Sunday	Conference	at Oakland	Oakland (Network Associates Coliseum)		24	41
2003	3 (12-4 regular 01/03/04	season, 7-1 ho Saturday	ome, 5-3 road, Second F Wild Card	Place AFC South, He at Baltimore	ad Coach Jeff Fisher) Baltimore (M&T Bank Stadium)	W	20	17
	01/10/04	Saturday	Divisional	at New England	New England (Gillette Stadium)	L	14	17
2007		•	ome, 5-3 road, Third Pla Wild Card	ŭ	,	L	6	17
2008		•	ome, 6-2 road, First Plac	-	- ,	L	J	17
_000	01/10/09	Saturday	Divisional	BALTIMORE	Tennessee (LP Field)	L	10	13

All-Time Playoff Record: 14-19 (6-5 home, 8-13 road, 0-1 neutral site)

## **ALL-TIME PLAYOFF LEADERS**

	CAREER RUSHING YARDS								
Į	Player	Games	Att	Yds	Avg	TD			
•	Eddie George	9	206	776	3.8	5			
2	2. Earl Campbell	6	135	420	3.1	4			
(	<ol><li>Steve McNair</li></ol>	9	54	349	6.5	6			
4	<ol><li>Lorenzo White</li></ol>	7	76	264	3.5	1			
ļ	5. Allen Pinkett	6	47	219	4.7	1			
(	6. Tim Wilson	7	54	174	3.2	0			
7	7. Alonzo Highsmith	5	26	149	5.7	0			
8	<ol><li>Mike Rozier</li></ol>	4	48	147	3.1	2			
(	9. Billy Cannon	3	44	135	3.1	0			
	Rob Carpenter	4	39	135	3.5	0			

## **CAREER RECEPTIONS**

Player	Games	Att	Yds	Avg	TD
<ol> <li>Ernest Givins</li> </ol>	10	60	774	12.9	8
2. Haywood Jeffires	8	41	513	12.5	3
3. Drew Hill	8	38	513	13.5	1
4. Frank Wycheck	9	37	313	8.5	1
<ol><li>Curtis Duncan</li></ol>	9	34	274	8.1	2
<ol><li>Derrick Mason</li></ol>	9	29	312	10.8	1
<ol><li>Tim Wilson</li></ol>	7	24	202	8.4	1
<ol><li>Eddie George</li></ol>	9	23	149	6.5	0
<ol><li>Mike Barber</li></ol>	7	16	329	20.6	2
10. Rob Carpenter	4	15	98	6.5	0

## **CAREER PASSING YARDS**

Player	Games	Att	Cmp	Pct	Yds	TD	Int	Rate
1. Warren Moon	9	351	230	65.5	2578	15	12	87.3
2. Steve McNair	9	282	166	58.9	1591	6	9	68.4
3. Dan Pastorini	5	116	71	61.2	954	4	8	70.1
4. George Blanda	a 3	117	57	48.7	722	5	10	47.0
5. Pete Beathard	2	81	33	40.7	351	2	4	41.7
<ol><li>Kerry Collins</li></ol>	1	42	26	61.9	281	0	1	71.6
<ol><li>Ken Stabler</li></ol>	1	26	15	57.7	243	0	2	57.1
8. Cody Carlson	2	33	16	48.5	165	2	1	70.9
<ol><li>Vince Young</li></ol>	1	29	16	55.2	138	0	1	53.5
10. Gifford Nielser	n 4	24	13	54.2	129	1	2	48.8

## **CAREER SCORING**

					_		
PI	ayer	Games	TD	PAT	FG	Total	
1.	Al Del Greco	9	0	21	14	63	
2.	Ernest Givins	10	8	0	0	48	
3.	Steve McNair	9	6	0	0	36	
	Tony Zendejas	5	0	9	9	36	
5.	Toni Fritsch	7	0	11	8	35	
6.	Eddie George	5	5	0	0	30	
7.	Earl Campbell	4	4	0	0	24	
8.	Haywood Jeffires	8	3	0	0	18	
9.	George Blanda	3	0	6	3	15	
	Joe Nedney	2	0	6	3	15	

## **CAREER FIELD GOALS**

Pla	ayer	Games	Made	Att	Pct	Lg	
1.	Al Del Greco	9	14	22	63.6	53	
2.	Tony Zendejas	5	9	14	64.3	49	
3.	Toni Fritsch	7	8	10	80.0	35	
4.	Rob Bironas	2	3	5	60.0	44	
	George Blanda	3	3	-	-	46	
	Joe Nedney	2	3	4	75.0	42	
7.	Gary Anderson	2	2	3	66.7	46	

CAREER	PUNI	ING A	VER/	١GE	
Games	s Punt	Yds	Avg	TB	In2

PI	ayer	Games	Punt	Yds	Avg	TB	In20	Lg
1.	Greg Montgomery	/ 8	27	1149	42.6	3	4	59
2.	Ode Burrell	1	11	455	41.4	-	-	57
3.	Craig Hentrich	11	51	2090	41.0	4	17	66
4.	Cliff Parsley	7	40	1607	40.2	-	-	56
5.	Jeff Gossett	2	6	239	39.8	0	1	57
6.	Jim Norton	4	18	707	39.3	-	-	53
7	Charlie Miletoad	1	5	170	240			12

## **CAREER KICKOFF RETURN YARDS**

Player	Games	No	Yds	Avg	TD
<ol> <li>Derrick Mason</li> </ol>	9	17	492	28.9	1
<ol><li>Bobby Jancik</li></ol>	2	9	239	26.6	0
<ol><li>Allen Pinkett</li></ol>	8	13	221	17.0	0
<ol><li>John Simon</li></ol>	2	9	201	22.3	0
<ol><li>Justin McCareins</li></ol>	4	8	148	18.5	0
<ol><li>Johnnie Dirden</li></ol>	2	5	109	21.8	0
<ol><li>Lorenzo White</li></ol>	7	7	108	15.4	0
<ol><li>Robert Woods</li></ol>	3	5	104	20.8	0
<ol><li>Ode Burrell</li></ol>	2	4	89	22.3	0
10. Zeke Moore	1	3	87	29.0	0

## **CAREER INTERCEPTIONS**

Player		Games	No	Yds	Avg	TD	
1.	Vernon Perry	4	6	75	12.5	1	
2.	Gregg Bingham	5	3	38	12.7	0	
	Bubba McDowell	6	3	90	30.0	1	
	Mike Reinfeldt	5	3	35	11.7	0	
5.	Richard Johnson	4	2	25	12.5	0	
	Samari Rolle	9	2	17	8.5	0	
	Greg Stemrick	5	2	0	0.0	0	
Ω	(20 players tied w	ith one into	ercention)				

8. (20 players tied with one interception)

## **CAREER SACKS (SINCE 1970)**

Player		No
1.	Elvin Bethea	5.0
	Andy Dorris	5.0
3.	Jason Fisk	3.5
	William Fuller	3.0

## **CAREER TACKLES (SINCE 1974)**

Player		No
1.	Al Smith	55
2.	Keith Bulluck	48
3.	Gregg Bingham	45
4.	John Grimsley	41

## **INDIVIDUAL PLAYOFF RECORDS: SERVICE**

#### Most Games, Head Coach

- Jeff Fisher, 1999-08 11
- 7 O.A. "Bum" Phillips, 1978-80
- 5 Jerry Glanville, 1987-89
- 5 Jack Pardee, 1990-93

#### Most Games Won, Head Coach

- 5 Jeff Fisher, 1999-08
- 4 O.A. "Bum" Phillips, 1978-80
- 2 Jerry Glanville, 1987-89

#### Most Games Lost, Head Coach

- Jeff Fisher, 1999-08 6
- 4 Jack Pardee, 1990-93
- 3 Jerry Glanville, 1987-89
- 3 O.A. "Bum" Phillips, 1978-80

## **INDIVIDUAL PLAYOFF RECORDS: SCORING**

## **POINTS**

#### Most Points, Career

- Al Del Greco, (21 PAT, 14 FG) 63
- Ernest Givins, (8 TD) 48
- Steve McNair, (6 TD) 36
- 35 Toni Fritsch, (11 PAT, 8 FG)
- 33 Tony Zendejas, (9 PAT, 8 FG)

#### Most Points, Game

- 13 Al Del Greco, @ Indianapolis, 1/16/00
- 12 Mike Barber, @ New England, 12/31/78
- 12 Allen Pinkett, @ Cleveland, 12/24/88
- Ernest Givins, vs. Pittsburgh, 12 12/31/89
- 12 Ernest Givins, @ Cincinnati, 1/6/91
- Ernest Givins, vs. NY Jets, 12/29/91 12
- 12 Haywood Jeffires, @ Buffalo, 1/3/93
- 12 Steve McNair, @ Jacksonville, 1/23/00
- Steve McNair. @ Oakland, 1/19/03 12

#### Most Points, Opponent, Game

- 18 Andre Reed, @ Buffalo, 1/3/93
- George Blanda, @ Oakland, 16 12/31/67
- Gary Anderson, vs. Pittsburgh, 14 12/31/89

## TOTAL TOUCHDOWNS

#### Most Touchdowns, Career

- Ernest Givins, (8 receiving) 8
- 6 Steve McNair, (6 rushing)
- 5 Eddie George, (5 rushing)
- 4 Earl Campbell, (4 rushing)
- 3 Haywood Jeffires, (3 receiving)

#### Most Touchdowns, Game

- Mike Barber, @ New England, 12/31/78
- 2 Allen Pinkett, @ Cleveland, 12/24/88
- 2 Ernest Givins, vs. Pittsburgh, 12/31/89
- 2 Ernest Givins, @ Cincinnati, 1/6/91
- 2 Ernest Givins, vs. NY Jets, 12/29/93
- 2 Haywood Jeffires. @ Buffalo. 1/3/93
- 2 Steve McNair, @ Jacksonville, 1/23/00
- 2 Eddie George, vs. St. Louis, 1/30/00
- 2 Steve McNair, @ Oakland, 1/19/03

## Most Touchdowns, Opponent, Game

3 Andre Reed, @ Buffalo, 1/3/91

#### Most Consecutive Games Scoring Touchdown

- 3 Ernest Givins, 1989-91
- Eddie George, 1999-02 3
- 2 6 times, last by Steve McNair, 2002

#### POINTS AFTER TOUCHDOWN

#### Most Attempts, Career

- Al Del Greco, 1991-93, 99-00 21
- 11 Toni Fritsch, 1979-80
- 9 Tony Zendejas, 1987-89

#### Most Attempts, Game

- Al Del Greco, @ Buffalo, 1/3/93
- Toni Fritsch, @ New England, 4 12/31/78
- 4 Al Del Greco, @ Jacksonville, 1/23/00
- 4 Joe Nedney, vs. Pittsburgh, 1/11/03

#### Most Made, Career

- Al Del Greco, 1991-93, 99-00 21
- 11 Toni Fritsch, 1978-80
- Tony Zendejas, 1987-89 9

### Most Made, Game

- Al Del Greco, @ Buffalo, 1/3/93
- 4 Al Del Greco, @ Indianapolis, 1/16/00
- 4 Toni Fritsch, @ New England, 12/31/78
- 4 Al Del Greco, @ Jacksonville,
- Joe Nedney, vs. Pittsburgh, 1/11/03 4

#### Most Made, Opponent, Game

- George Blanda, @ Oakland, 8 12/21/69
- 5 Jim Breech, @ Cincinnati, 1/6/91
- 5 Steve Christie. @ Buffalo. 1/3/93
- 5 Sabastian Janikowski, @ Oakland, 1/19/03

## Most Made, No Misses, Career

- Al Del Greco, 1991-93, 99-00 21
- 11 Toni Fritsch, 1978-80
- 9 Tony Zendejas, 1987-89

## **FIELD GOALS**

#### Most Attempted, Career

- Al Del Greco, 1991-93, 99-00 22
- 14 Tony Zendejas, 1987-89
- 9 Toni Fritsch, 1978-80

#### Most Attempted, Game

- Tony Zendejas, vs. Seattle, 1/3/89 5
- Al Del Greco, @ Indianapolis, 4
- Al Del Greco, vs. Baltimore, 1/7/01 4
- 4 Tony Zendejas, vs. Pittsburgh,
- 4 Jeff Reed, vs. Pittsburgh, 1/11/03

#### Most Attempted, Opponent, Game

- Jeff Wilkins, vs. St. Louis, 1/30/00
- 4 Roy Gerela, @ Pittsburgh, 1/7/79
- 4 Gary Anderson, vs. Pittsburgh, 12/31/89

## Most Made, Career

- 14 Al Del Greco, 1991-93, 99-00
- 9 Tony Zendejas, 1987-89
- 7 Toni Fritsch, 1978-80

#### Most Made, Game

- Al Del Greco, @ Indianapolis, 4 1/16/00
- 3 Al Del Greco, vs. Buffalo, 1/8/00
- 3 Tony Zendejas, vs Seattle, 1/3/88
- 3 Tony Zendejas, vs Pittsburgh, 12/31/89

## Most Made, Opponent, Game

- Roy Gerela, @ Pittsburgh, 1/7/79
- Mike Vanderjagt, @ Indianapolis, 3
- 3 Jeff Wilkins, vs. St. Louis, 1/30/00
- 3 Ben Agajanian, vs. LA Chargers,
- 3 Matt Bahr, @ Cleveland, 12/24/88
- 3 Jeff Reed, vs. Pittsburgh, 1/11/03

#### **Most Consecutive Games Made**

- Al Del Greco, 1991-93, 99-00 9 6 Toni Fritsch, 1978-80
- Tony Zendejas, 1987-89 5

## **Longest Field Goal**

- Al Del Greco, vs. NY Jets, 12/29/91 53
- 49 Al Del Greco, @ Indianapolis, 1/16/00
- 49 Tony Zendejas, vs. Seattle, 1/3/88
- 49 Tony Zendejas, @ Cleveland, 12/24/88
- 49 Al Del Greco, vs. Kansas City, 1/16/94

## **Highest Field Goal Percentage (5 attempts)**

- 77.8 Toni Fritsch, 6 games (7-9)
- 64.3 Tony Zendejas, 5 games (9-14)
- 63.6 Al Del Greco, 9 games (14-22)

#### **SAFETIES**

#### Most, Career

Jevon Kearse, 1999
 Ted Washington, 1979

#### Most, Game

1 Jevon Kearse, vs. Buffalo, 1/8/00

1 Ted Washington, @ Pittsburgh, 1/7/79

## INDIVIDUAL PLAYOFF RECORDS: RUSHING

#### **RUSHING ATTEMPTS**

### Most Attempts, Career

206 Eddie George, 9 games
135 Earl Campbell, 8 games
76 Lorenzo White, 7 games
54 Steve McNair, 9 games

#### Most Attempts, Game

Eddie George, vs. Buffalo, 1/8/00Eddie George, vs. St. Louis, 1/30/00

27 Earl Campbell, @ New England, 12/31/78

27 Earl Campbell, @ Oakland, 12/23/80

Eddie George, vs. Baltimore, 1/7/01Eddie George, @ Baltimore, 1/3/04

## **RUSHING YARDS**

#### Most Yards Gained, Career

776 Eddie George, 9 games
420 Earl Campbell, 8 games
349 Steve McNair, 9 games
264 Lorenzo White, 7 games
219 Allen Pinkett, 6 games

#### Most Yards Gained, Game

162 Eddie George, @ Indianapolis, 1/16/00

118 Earl Campbell, @ New England, 12/31/78

106 Eddie George, vs. Buffalo, 1/8/00

#### **Longest Run From Scrimmage**

68t Eddie George, @ Indianapolis, 1/16/00

51 Steve McNair, @ Jacksonville, 1/23/00

35 Earl Campbell, @ New England, 12/31/78

#### **Highest Average Gain, Career (40 carries)**

6.46 Steve McNair, 9 games (54-349)
4.66 Allen Pinkett, 6 games (47-219)
3.77 Eddie George, 9 games (206-776)
3.47 Lorenzo White, 5 games (76-264)
3.11 Earl Campbell, 8 games (135-420)

### Highest Average Gain, Game (10 carries)

6.5 **Chris Johnson**, vs. Baltimore, 1/10/09 (11-72)

6.23 Eddie George, @ Indianapolis, 1/16/00 (26-162)

4.37 Earl Campbell, @ New England, 12/31/78 (27-118)

## **RUSHING TOUCHDOWNS**

#### Most Touchdowns, Career

6 Steve McNair, 9 games 5 Eddie George, 9 games 4 Earl Campbell, 8 games 2 Mike Rozier, 4 games

#### Most Touchdowns, Game

2 Eddie George, vs. St. Louis, 1/30/00

2 Steve McNair, @ Jacksonville, 1/23/00

Steve McNair, @ Oakland, 1/19/0318 times, last by Chris Johnson vs.

18 times, last by Chris Johnson vs. Bal., 1/10/09

#### Most Consecutive Games Rushing for TD's

3 Eddie George, 1999-022 Chris Brown, 2004

2 Chris Brown, 2004 2 Steve McNair, 2002 2 Earl Campbell, 1978

## INDIVIDUAL PLAYOFF RECORDS: PASSING

## PASSER RATING

#### Passer Rating, Career (min. 100 attempts)

87.3 Warren Moon, 9 games 72.3 Dan Pastorini, 5 games 68.4 Steve McNair, 9 games

## **PASS ATTEMPTS**

## Most Passes Attempted, Career

351 Warren Moon, 9 games
282 Steve McNair, 9 games
117 George Blanda, 3 games
116 Dan Pastorini, 5 games

#### Most Passes Attempted, Game

50 Warren Moon, @ Buffalo, 1/3/93 48 Warren Moon, vs. Pittsburgh, 12/31/89

46 George Blanda, vs. Dallas Texans, 12/23/62

46 Pete Beathard, @ Oakland, 12/21/69

46 Steve McNair, vs. Baltimore, 1/7/01

## PASS COMPLETIONS

#### Most Completions, Career

Warren Moon, 9 games
Steve McNair, 9 games
Dan Pastorini, 5 games
George Blanda, 3 games

### Most Completions, Game

36 Warren Moon, @ Buffalo, 1/3/93
32 Warren Moon, vs. Kansas City, 1/16/94
30 Warren Moon, vs. Bittshurels

Warren Moon, vs. Pittsburgh, 12/31/89

## **COMPLETION PERCENTAGE**

## Highest Completion Percentage, Career (100 att)

65.5 Warren Moon, 9 games 61.2 Dan Pastorini, 5 games 58.9 Steve McNair, 9 games

## Highest Completion Percentage, Game (10 att)

## 80.0 Dan Pastorini, @ New England, 12/31/78 (12-15)

75.0 Warren Moon, @ Denver, 1/4/92 (27-36)

74.4 Warren Moon, vs. Kansas City, 1/16/94 (32-43)

## **PASSING YARDS**

## Most Yards Gained, Career

2,578 Warren Moon, 9 games
1,591 Steve McNair, 9 games
954 Dan Pastorini, 5 games
722 George Blanda, 3 games

#### Most Yards Gained, Game

371 Warren Moon, @ Buffalo, 1/3/93
338 Steve McNair, vs. Pittsburgh,
1/11/03
325 Warren Moon, @ Denver, 1/4/92
315 Warren Moon, vs. Pittsburgh,
12/31/89

## Most Games, 300 or More Yards Passing, Career

4 Warren Moon, 9 games

### Most Consec. Games, 300 or More Yards **Passing**

Warren Moon, 1991-93 3

#### **Longest Pass Completion**

88t George Blanda (to Billy Cannon), vs. LA Chargers, 1/1/61

71t Dan Pastorini (to Ken Burrough), @ N.E., 12/31/78

Dan Pastorini (to Mike Barber), @ 55 Miami, 12/24/78

49t Steve McNair (to Justin McCareins), @ Balt., 1/3/04

#### Highest Average Gain, Career (100 attempts)

Dan Pastorini, 5 games (116-954) 8.22 Warren Moon, 9 games (351-2578) 7.31 George Blanda, 3 games (117-722) 6.17

#### Highest Average Gain, Game (20 attempts)

10.55 Dan Pastorini, @ New England, 12/31/78

9.03 Warren Moon, @ Denver, 1/4/92

8.53 Warren Moon, vs. Seattle, 1/3/88

## **TOUCHDOWN PASSES**

#### Most Touchdown Passes, Career

Warren Moon, 9 games 15

#### Steve McNair, 9 games

- 5 George Blanda, 3 games
- Dan Pastorini, 5 games 4

#### Most Touchdown Passes, Game

- Warren Moon, @ Buffalo, 1/3/93 3
  - George Blanda, vs. LA Chargers,

1/1/61

6

3 Dan Pastorini, @ New England, 12/31/78

3 Warren Moon, @ Denver, 1/4/92

#### Most Consecutive Games Touchdown Pass

- Steve McNair, 2002-03
- Warren Moon, 1991-93 4
- 3 George Blanda, 1960-62
- 3 Warren Moon, 1987-88

## PASSES HAD INTERCEPTED

#### Lowest Percentage, Passes Had Intercepted, Career (100 attempts)

3.19 Steve McNair, 9 games (282-9)

Warren Moon, 9 games (351-12) 3.42

6.90 Dan Pastorini, 5 games (116-8)

8.54 George Blanda, 3 games (117-10)

#### Most Attempts Without Interception, Game

Warren Moon, vs. Pittsburgh, 12/31/89

36 Steve McNair, vs. St. Louis, 1/30/99 36 Steve McNair, @ Oakland, 1/19/03 29 Dan Pastorini, @ Miami, 12/24/78

#### Most Passes Had Intercepted, Career

Warren Moon, 9 games 12 10 George Blanda, 3 games 9 Steve McNair, 9 games 8 Dan Pastorini, 5 games

#### Most Passes Had Intercepted, Game

- George Blanda, @ San Diego, 12/25/61
- 5 George Blanda, vs. Dallas Texans, 12/23/62
- 5 Dan Pastorini, @ Pittsburgh, 1/7/79

## INDIVIDUAL PLAYOFF RECORDS: RECEIVING

#### RECEPTIONS

## Most Receptions, Career

- Ernest Givins, 1987-93 60
- Haywood Jeffires, 1988-93 41
- 38 Drew Hill. 1987-91
- 29 Derrick Mason, 1997-03

#### Most Receptions, Game

- Ernest Givins, vs. Pittsburgh, 11 12/31/89
- 10 Frank Wycheck, vs. Pittsburgh, 1/11/03
- Justin Gage, vs. Baltimore, 1/10/09 10
- 9 Drew Hill, vs. NY Jets, 12/29/91
- 9 Ernest Givins, @ Buffalo, 1/3/93
- 9 Haywood Jeffires, vs. Kansas City, 1/16/94

#### Most Consecutive Games, Pass Receptions

- 8 Haywood Jeffires, 1988-93
- 7 Frank Wycheck, 1999-2002
- 6 Ernest Givins, 1989-93
- Derrick Mason, 1999-2003 6

### YARDS GAINED

#### Most Yards Gained, Career

- Ernest Givins, 8 games 774
- 513 Drew Hill, 7 games
- Haywood Jeffires, 7 games 513
- 312 Derrick Mason, 9 games

#### Most Yards Gained, Game

- Ernest Givins, vs. Pittsburgh, 136
- 135 Justin Gage, vs. Baltimore, 1/10/09
- 128 Billy Cannon, vs. L.A., 1/1/61

- 123 Frank Wycheck, vs. Pittsburgh, 1/11/03
- 117 Ernest Givins, @ Buffalo, 1/3/93

#### Most Games, 100 or More Receiving Yards, Career

- 3 **Ernest Givins** 
  - Ken Burrough
- Mike Barber 1

1

1 Frank Wycheck

#### Most Consecutive Games, 100 or More Receiving Yards

**Ernest Givins** 

#### **Longest Reception**

- 88t Billy Cannon, vs. LA Chargers, 1/1/61
- 71t Ken Burrough, @ Miami, 12/24/78
- 55 Mike Barber, @ New England, 12/31/78
- Justin McCareins, @ Baltimore, 49t 1/3/04

## **AVERAGE GAIN**

### **Highest Average Gain, Career (14 receptions)**

- 22.1 Mike Barber, (14-309)
- 13.5 Drew Hill, (38-513)
- 12.9 Ernest Givins, (60-774)

#### **Highest Average Gain, Game (5 receptions)**

- Drew Hill, @ Denver, 1/10/88 (5-93) 18.6
- 18.5 Ernest Givins, @ Denver, 1/4/92 (6-111)
- Ken Burrough, @ Miami, 12/24/78 17.2 (6-103)

### **TOUCHDOWNS**

#### Most Touchdowns, Career

- Ernest Givins, 8 games 8
- 3 Haywood Jeffires, 7 games
- 2 Billy Cannon, 2 games
- 2 Mike Barber, 2 games
- 2 Curtis Duncan, 5 games

#### Most Touchdowns, Game

5 times, last by Haywood Jeffires @ 2 Buff 1/3/93

#### **Most Consecutive Games with Touchdown** Reception

- 3 Ernest Givins, 1989-91
- 2 Billy Cannon, 1960-61
- 2 Curtis Duncan, 1991-92 2
- Haywood Jeffires, 1991-92

## INDIVIDUAL PLAYOFF RECORDS: INTERCEPTIONS

## **INTERCEPTIONS**

#### Most Interceptions, Career

Vernon Perry, 4 games
Mike Reinfeldt, 7 games
Bubba McDowell, 6 games
Samari Rolle, 9 games

#### Most Interceptions, Game

- 4\* Vernon Perry, @ San Diego, 12/29/79
- 2 Mike Reinfeldt, @ New England, 12/31/78
- Bubba McDowell, vs. NY Jets, 12/29/91

## INT. RETURN YARDS

#### Most Yards Gained, Career

90 Bubba McDowell, 6 games75 Vernon Perry, 4 games35 Mike Reinfeldt, 7 games

#### Most Yards Gained, Game

75t Vernon Perry, @ Pittsburgh, 1/6/80
58t Bubba McDowell, @ Buffalo, 1/3/93
32 Bubba McDowell, vs. NY Jets,

12/29/92

#### Longest Run

75t Vernon Perry, @ Pittsburgh, 1/6/80 58t Bubba McDowell, @ Buffalo, 1/3/93 31 Bubba McDowell, vs. NY Jets, 12/29/92

## INTERCEPTIONS FOR TDs

#### Most Touchdowns, Career

Vernon Perry, 1980Bubba McDowell, 1993

#### Most Touchdowns, Game

Vernon Perry, @ Pittsburgh, 1/6/80
 Bubba McDowell, @ Buffalo, 1/3/93

\* NFL Record

## **INDIVIDUAL PLAYOFF RECORDS: PUNTING**

#### **PUNTS**

#### Most Punts, Career

- Craig Hentrich, 11 games
  Cliff Parsley, 7 games
- 27 Greg Montgomery, 8 games

#### Most Punts, Game

- 11 Jim Norton, @ Oakland, 12/31/67
- 11 Ode Burrell, @ Oakland, 12/21/69
- 7 Craig Hentrich, vs. Buffalo, 1/8/00
- 6 Cliff Parsley, @ New England, 12/31/78
- 6 Cliff Parsley, @ San Diego, 12/29/79
- 6 Greg Montgomery, @ Cincinnati, 1/6/91
- 6 Craig Hentrich, @ Baltimore, 1/3/04

## **PUNTING YARDS**

#### **Longest Punt**

- 66 Craig Hentrich, vs. Baltimore, 1/10/09
- 63 Craig Hentrich, @ Baltimore, 1/3/04
- 59 Greg Montgomery, vs. Kansas City, 1/6/94
- 57 Craig Hentrich, @ Indianapolis, 1/16/00
- 57 Ode Burrell, @ Oakland, 12/21/69

#### Highest Average Yardage, Career (10 punts)

- 42.6 Greg Montgomery (27-1149)
- 42.3 Ode Burrell (11-465)

Highest Average Yardage, Game (5 punts)

- 52.0 Craig Hentrich, @ Indianapolis, 1/16/00, (5-260)
- 48.6 Greg Montgomery, vs. Kansas City, 1/16/94 (5-243)
- 44.7 Craig Hentrich, @ Baltimore, 1/3/04 (6-268)
- 44.6 Greg Montgomery, @ Buffalo, 1/1/89 (5-223)

## INDIVIDUAL PLAYOFF RECORDS: PUNT RETURNS

## **PUNT RETURNS**

#### Most Punt Returns, Career

- 21 Derrick Mason, 9 games
- 9 Richard Ellender, 3 games
- 5 Kenny Johnson, 2 games
- 5 Robert Woods, 2 games

#### Most Punt Returns, Game

- 6 Derrick Mason, @ Baltimore, 1/3/04
- 5 Derrick Mason, vs. Buffalo, 1/8/00
- 5 Richard Ellender, @ Denver, 12/23/79
- 4 Kenny Johnson, vs. Seattle, 1/3/88

## **PUNT RETURN YARDS**

Bobby Gordon, 1 game

#### Most Yards Gained, Career

27

Derrick Mason, 9 games
Richard Ellender, 3 games
Kenny Johnson, 2 games

#### Most Yards Gained, Game

- 70 Derrick Mason, @ Baltimore, 1/3/04
- 49 Derrick Mason, @ Indianapolis, 1/16/00
- 42 Richard Ellender, @ Denver, 12/23/79
- 27 Bobby Gordon, vs. LA Chargers, 1/1/61
- 27 Kenny Johnson, vs. Seattle, 1/3/88

#### Longest Return

- 27 Bobby Gordon, vs. LA Chargers, 1/1/61
- 25 Richard Ellender, @ San Diego, 12/29/79
- 19 Derrick Mason, @ Indianapolis, 1/16/00
- 19 Gerald McNeil, @ Cincinnati, 1/6/91

### **Highest Average Gain, Career (5 returns)**

- 8.3 Richard Ellender (9-75)
- 8.2 Derrick Mason (21-173)
- 5.4 Kenny Johnson (5-27)

## Highest Average Gain, Game (3 returns)

- 16.3 Derrick Mason, @ Indianapolis, 1/16/00 (3-49)
- 11.7 Derrick Mason, @ Baltimore, 1/3/04
- (6-70) 8.5 Richard Ellender, @ Denver, 12/23/79 (5-42)
- 6.8 Kenny Johnson, vs. Seattle, 1/3/88 (4-27)

## INDIVIDUAL PLAYOFF RECORDS: KICKOFF RETURNS

## **KICKOFF RETURNS**

#### Most Kickoff Returns. Career

- 17 Derrick Mason, 7 games
- 13 Allen Pinkett, 8 games 9 Bobby Jancik, 3 games
- 9 John Simon, 2 games
- Justin McCareins, 4 games 8
- Lorenzo White, 6 games 7

#### Most Kickoff Returns, Game

- 5 Derrick Mason, vs. St. Louis, 1/30/00
- 5 Bobby Jancik, vs. Dallas Texans, 12/23/62
- 5 John Simon, @ Oakland, 1/19/03

## KICKOFF RETURN YARDS

#### Most Yards Gained, Career

Derrick Mason, 7 games 492

239 Bobby Jancik, 2 games 221 Allen Pinkett, 6 games

#### Most Yards Gained, Game

- Derrick Mason, @ Jacksonville, 174
- Derrick Mason, vs. St. Louis, 122 1/30/00
- 115 John Simon, @ Oakland, 1/19/03
- Bobby Jancik, @ Oakland, 12/31/67 100

#### Longest Return

- Derrick Mason, @ Jacksonville, 80t 1/23/00
- Bobby Jancik, vs. Dallas Texans, 48 12/23/62
- 47 1/16/00

#### Highest Average Gain, Career (5 returns)

- 28.9 Derrick Mason, 7 games
- Derrick Mason, @ Indianapolis,

26.6 Bobby Jancik, 2 games

John Simon, 2 games 20.8 Robert Woods, 3 games

#### Highest Average Gain, Game (3 returns)

- Derrick Mason, @ Jacksonville, 43.5 1/23/00 (4-174)
- 31.3 Derrick Mason, vs. Buffalo, 1/8/2000 (3-94)
- 29.0 Zeke Moore @ Oakland 12/31/67 (3-87)

## TEAM PLAYOFF RECORDS: SCORING

## **TEAM POINTS**

#### Most Points in a Game

- 38 @ Buffalo, 1/3/93 (Buffalo 41, Oilers
- 34 vs. Pittsburgh, 1/11/03 (Titans 34, Steelers 31, OT)
- @ Jacksonville, 1/23/00 (Titans 33, 33
- @ New England, 12/31/78 (Oilers 31 31, New England 14)

#### Most Points in a Game, Opponent

- @ Oakland, 12/21/69 (Oakland 56, 56 Oilers 7)
- @ Buffalo, 1/3/93 (Buffalo 41, Oilers 41 38 OT)
- 41 @ Cincinnati, 1/6/91 (Cincinnati 41, Oilers 14)
- 41 @ Oakland, 1/19/03 (Raiders 41, Titans 24)

#### Fewest Points in a Game

- 5 @ Pittsburgh, 1/7/79 (Pittsburgh 34, Oilers 5)
- 6 @ San Diego, 1/6/08 (SD 17, Titans
- 3 times, last @ Oakland, 12/28/80 7 (Oakland 27, Oilers 7)

#### Fewest Points in a Game, Opponent

- 3 @ San Diego, 12/24/61 (Oilers 10, San Diego 3)
- 7 vs. Denver, 12/23/79 (Oilers 13, Denver 7)
- 9 @ Miami, 12/24/78 (Oilers 17, Miami

#### **Most Decisive Win**

19 @ Jacksonville, 1/23/00 (Titans 33, Jacksonville 14)

- 17 @ New England, 12/31/78 (Oilers
  - 31. N.E. 14)
- 8 @ Miami, 12/24/78 (Oilers 17, Miami
- 8 vs. LA Chargers, 1/1/61 (Oilers 24, LA Chargers 16)

#### Most Decisive Loss

- 49 @ Oakland, 12/21/69 (Oakland 56, Oilers 7)
- 33 @ Oakland, 12/31/67 (Oakland 40,
- 29 @ Pittsburgh, 1/7/79 (Pittsburgh 34, Oilers 5)

### Most Points in a Game, Both Teams

- @ Buffalo, 1/3/93 (Buffalo 41, Oilers 79 38 OT)
- 65 @ Oakland, 1/19/03 (Raiders 41, Titans 24)
- 65 vs. Pittsburgh, 1/11/03 (Titans 34, Steelers 31)
- 63 @ Oakland, 12/21/69 (Oakland 56, Oilers 7)
- 55 @ Cincinnati, 1/6/91 (Cincinnati 41, Oilers 14)

#### Most Points, Each Half

28, @ Buffalo, 1/3/93 1st 2nd 23, @ Jacksonville, 1/23/00

#### Most Points, Each Half, Opponent

35. @ Oakland, 12/21/69 1st 35, @ Buffalo, 1/3/93 2nd

### Most Points, Each Quarter

- 14, @ Denver, 1/4/92, vs. Pitts-1st burah. 1/11/03
- 21, @ Buffalo, 1/3/93 2nd
  - 21, @ New England, 12/31/78
- 3rd 16, @ Jacksonville, 1/23/00

4th 14, vs Pittsburgh, 12/31/89 OT 3, vs. Pittsburgh, 1/11/03

## Most Points, Each Quarter, Opponent

28 @ Oakland, 12/21/69 1st 17, @ Pittsburgh, 1/7/79 2nd 3rd 28, @ Buffalo, 1/3/93 21, vs Kansas City, 1/16/94

#### **TEAM TOUCHDOWNS**

#### Most Touchdowns in a Game

@ Buffalo, 1/3/93

## Most Touchdowns in a Game, Opponent

@ Oakland, 12/21/69

#### Most Touchdowns in a Game. Both Teams

@ Buffalo, 1/3/93 (Buffalo 5, Oilers

## Fewest Touchdowns in a Game, Both Teams

@ San Diego, 12/21/61 (Oilers 1, San Diego 0)

## **TEAM PLAYOFF RECORDS: FIRST DOWNS**

#### Most First Downs in a Game

- vs. Pittsburgh, 1/11/03 29 28
- @ Oakland, 1/19/03
- 27 vs. St. Louis, 1/30/00
- 27 @ Buffalo, 1/3/93
- 27 vs. Seattle, 1/3/88

#### Most First Downs in a Game, Opponent

- @ Denver, 1/4/92
- 25 @ San Diego, 12/29/79
- @ Oakland, 1/19/03 25
- 24 @ Cincinnati, 1/6/91

#### Most First Downs in a Game, Both Teams

- 53 @ Oakland, 1/19/03 (Titans 28, Raiders 25)
- 50 vs. St. Louis, 1/30/00 (Titans 27, St. Louis 23)
- 50 vs. Pittsburgh, 1/11/03 (Titans 29, Steelers 21)
- @ Denver, 1/4/92 (Denver 26, Oilers 49
- 46 @ Buffalo, 1/3/93 (Oilers 27, Buffalo

#### Fewest First Downs in a Game

- @ Pittsburgh, 1/7/79 10 11 @ Pittsburgh, 1/6/80
- @ Oakland, 12/31/67 11

#### Fewest First Downs in a Game, Opponent

- 6 vs. Baltimore, 1/7/01
- 9 vs. Baltimore, 1/10/09
- 11 vs. Seattle, 1/3/88
- @ Oakland, 12/28/80 12

## Fewest First Downs in a Game, Both Teams

- @ Oakland, 12/31/67 (Oakland 18, 28 Oilers 10)
- 28 @ Baltimore, 1/3/04 (Titans 16,
- Ravens 12)
- 29 vs. Baltimore, 1/7/01 (Titans 23, Ravens 6)
- 29 vs. Buffalo. 1/8/00 (Titans 16. Bills
- 30 vs. Baltimore, 1/10/09 (Titans 21, Ravens 9)

## Most First Downs in a Game, Rushing

12 vs. St. Louis, 1/30/00

#### Most First Downs in a Game, Rushing, Opponent

@ Cincinnati, 1/6/91 15

#### Most First Downs in a Game, Rushing, Both **Teams**

@ Cincinnati, 1/6/91 (Cincinnati 15, 19 Oilers 4)

#### Fewest First Downs in a Game, Rushing

@ Oakland, 12/21/69

#### Fewest First Downs in a Game, Rushing, Opponent

@ Baltimore, 1/3/04 1 1 vs. St. Louis. 1/30/00 1 vs. Seattle, 1/3/88

#### Fewest First Downs in a Game, Rushing, **Both Teams**

6 @ Oakland, 12/21/69 (Oakland 5, Oilers 1)

#### Most First Downs in a Game, Passing

- @ Buffalo, 1/3/93 18
- 18 vs. Pittsburgh, 12/31/89
- 18 vs. Seattle, 1/3/88
- 18 vs. Pittsburgh, 1/11/03

#### Most First Downs in a Game, Passing, Opponent

- 18 vs. St. Louis, 1/30/00
- 17 @ San Diego, 12/29/79

#### Most First Downs in a Game, Passing, Both Teams

- 31 vs. St. Louis, 1/30/00 (St. Louis 18, Titans 13)
- 31 @ Buffalo, 1/3/93 (Oilers 18, Buffalo

#### Fewest First Downs in a Game, Passing

@ Pittsburgh, 1/7/79

#### Fewest First Downs in a Game, Passing, Opponent

- 4 vs. Baltimore, 1/7/01
- 5 vs. Dallas Texans, 12/23/62
- 5 vs. Baltimore, 1/10/09

11

5

#### Fewest First Downs in a Game, Passing, **Both Teams**

- vs. Buffalo, 1/8/00 (Buffalo 6, Titans 11
  - @ Oakland, 12/31/67 (Oakland 6, Oilers 5)

## Most First Downs in a Game, Penalty

- @ Oakland, 1/19/03
- @ San Diego, 12/24/61

#### Most First Downs in a Game, Penalty, Opponent

- vs. Pittsburgh, 1/11/03
- vs. St. Louis, 1/30/00 4
- 4 @ Cleveland, 12/24/88
- 4 vs. Dallas Texans, 12/23/62

#### Most First Downs in a Game, Penalty, Both **Teams**

- @ Oakland, 1/19/03 (Titans 7, Raid-10
- 6 vs. St. Louis, 1/30/00 (St. Louis 4,
  - Titans 2)
- vs. Pittsburgh, 1/11/03 (Steelers 5, 6 Titans 1)
- 5 @ Buffalo, 1/1/89 (Buffalo 3, Oilers
- 5 @ San Diego, 12/23/61 (Oilers 4,
- San Diego 1)

#### Fewest First Downs in a Game, Penalty, Both Teams

- 0 vs. Seattle, 1/3/88
- @ Baltimore, 1/3/04 0

## TEAM PLAYOFF RECORDS: NET YARDS GAINED RUSHING AND PASSING

#### Most Yards Gained in a Game

- 437 vs. Seattle, 1/3/88
- vs. Pittsburgh, 1/11/03 430
- 429 @ Buffalo, 1/3/93
- 422 @ Denver, 1/4/92

#### Most Yards Gained in a Game, Opponent

- 436 vs. St. Louis, 1/30/00
- 418 @ Denver, 1/4/92
- @ Oakland, 12/21/69 412
- Most Yards Gained in a Game. Both Teams 840 @ Denver, 1/4/92
  - vs. St. Louis, 1/30/00 803
  - 795 @ Buffalo, 1/3/93

#### **Fewest Yards Gained in a Game**

- 142 @ Pittsburgh, 1/7/79 146
- @ Oakland, 12/31/67 197 @ Oakland, 12/21/69

#### 216 vs. Denver, 12/23/79

Fewest Yards Gained in a Game, Opponent

vs. Baltimore, 1/7/01

209 @ Miami, 12/24/78

134

211 vs. Baltimore, 1/10/09

## Fewest Yards Gained in a Game, Both Teams

- 413 vs. Buffalo, 1/8/00
- 451 vs. Baltimore, 1/7/01
- 498 vs. Denver, 12/23/79 510 @ Oakland, 12/31/67

## TEAM PLAYOFF RECORDS: RUSHING

### TEAM RUSHING ATTEMPTS

#### Most Rushing Attempts in a Game

@ New England, 12/31/78 50

vs. Seattle, 1/3/88 45 @ Miami, 12/24/78

## Most Rushing Attempts in a Game, Opponent

vs. Dallas Texans, 12/23/62 @ Oakland, 12/31/67 48

47 @ Pittsburgh, 1/7/79

#### **Fewest Rushing Attempts in a Game**

13 @ Cincinnati, 1/6/91 19 @ Denver, 1/4/92 @ Oakland, 12/21/69 19

#### Fewest Rushing Attempts in a Game, Opponent

vs. Seattle, 1/3/88

13 vs. St. Louis, 1/30/00 16 @ Baltimore, 1/3/04 17 @ Oakland, 1/19/03

@ San Diego, 12/29/79 19 19 @ San Diego, 12/24/61

## **TEAM RUSHING YARDS**

#### Most Yards Gained in a Game Rushing

197 @ Indianapolis, 1/16/00

178 vs. Seattle, 1/3/88 @ Jacksonville, 1/23/00 177

165 @ Baltimore, 1/3/04

#### Most Yards Gained in a Game Rushing, Opponent

263 @ Oakland, 12/31/67

199 vs. Dallas Texans, 12/23/62 187

@ Cincinnati, 1/6/91

#### Most Yards Gained in a Game Rushing, Both **Teams**

@ Jacksonville, 1/23/00 (Titans 177,

Jaguars 144)

321

301

@ Oakland, 12/31/67 (Oakland 263, Oilers 38)

vs. Dallas Texans, 12/23/62 (Dallas 297 199, Oilers 98)

#### Fewest Yards Gained in a Game Rushing

24 @ Pittsburgh, 1/6/80 28 @ Oakland, 12/21/69 38 @ Oakland, 12/31/67

#### Fewest Yards Gained in a Game Rushing, Opponent

29 vs. St. Louis, 1/30/00 29 vs. Seattle, 1/3/88 49 vs. Baltimore, 1/7/01 50 vs. Baltimore, 1/10/09 @ Baltimore, 1/3/04 54 61 @ Denver, 1/10/88

#### Fewest Yards Gained in a Game Rushing, **Both Teams**

110 vs. Kansas City, 1/16/94 (K.C. 71, Oilers 39)

134 @ Denver, 1/10/88 (Oilers 73, Denver 61)

138 @ Oakland, 12/21/69 (Oakland 37, Oilers 19)

#### Highest Average Gain in a Game

6.0 @ Indianapolis, 1/16/00 5.2 @ Cincinnati, 1/6/91

#### Highest Average Gain in a Game, Opponent

vs. Jacksonville, 1/23/00 5.9 vs. Pittsburgh, 12/31/89

## Lowest Average Gain in a Game

@ Pittsburgh, 1/6/80 1.1

#### Lowest Average Gain in a Game, Opponent

vs. Baltimore, 1/10/09 17

2.1 vs. Baltimore, 1/7/01

@ Denver, 1/10/88 2.1

2.1 @ San Diego, 1/6/08

## TEAM PLAYOFF RECORDS: PASSING

## TEAM PASSING ATTEMPTS

#### Most Passes Attempted in a Game

50 @ Buffalo, 1/3/93 47 vs. Baltimore, 1/7/01 @ Oakland, 12/21/69 46

vs. Dallas Texans, 12/23/62 46

#### Most Passes Attempted in a Game, Opponent

47 @ San Diego, 12/29/79 45 vs. St. Louis, 1/30/00

@ Indianapolis, 1/16/00 43

#### Most Passes Attempted in a Game, Both Teams

87 vs. Pittsburgh, 1/11/03 (Titans 45, Steelers 42)

84 @ Buffalo, 1/3/93 (Oilers 50, Buffalo

vs. St. Louis, 1/30/00 (St. Louis 45, 81 Titans 36)

81 vs. Kansas City, 1/16/94 (Oilers 43, K.C. 38)

81 vs. Pittsburgh, 12/31/89 (Oilers 48, Pitt 33)

#### Fewest Passes Attempted in a Game

@ New England, 12/31/78 15

19 @ San Diego, 12/29/79

22 vs. Denver, 12/23/79

23 @ Baltimore, 1/3/04

#### Fewest Passes Attempted in a Game, Opponent

vs. Dallas Texans, 12/23/62 14

17 vs. Baltimore, 1/7/01

19 @ Pittsburgh, 1/7/79

22 @ Oakland, 12/21/69

22 vs. Baltimore, 1/10/09

#### Fewest Passes Attempted in a Game, Both Teams

@ Pittsburgh, 1/7/79 (Oilers 26, 45 Pittsburgh 19)

46 vs. Buffalo, 1/8/00 (Titans 24, Buffalo 22)

49 vs. Denver, 12/23/79 (Denver 27, Oilers 22)

### TEAM PASS COMPLETIONS

#### Most Passes Completed in a Game

36 @ Buffalo, 1/3/93

32 vs. Kansas City, 1/16/94 29

vs. Pittsburgh, 12/31/89

#### Most Passes Completed in a Game, Opponent

@ Oakland, 1/19/03 @ San Diego, 12/29/79

24 vs. St. Louis, 1/30/00

29

25

22 vs. Kansas City, 1/16/94

#### Most Passes Completed in a Game, Both **Teams**

@ Buffalo, 1/3/93 (Oilers 36, Buffalo 57

54 vs. Kansas City, 1/16/94 (Oilers 32, K.C. 22)

@ Oakland, 1/19/03 (Raiders 29, 50 Titans 21)

49 vs. NY Jets, 12/29/91 (Oilers 28, NY Jets 21)

## **Fewest Passes Completed in a Game**

@ San Diego, 12/29/79 10

10 vs. Denver, 12/23/79

12 2 times, last @ Pittsburgh, 1/7/79

### Fewest Passes Completed in a Game, Opponent

5 vs. Baltimore, 1/7/01

8 @ Oakland, 12/28/80

9 vs. Dallas Texans. 12/23/62

10 vs. Buffalo, 1/8/00

10 @ Oakland, 12/31/67

#### Fewest Passes Completed in a Game, Both **Teams**

vs. Buffalo, 1/8/00 (Titans 13, Buf-23 falo 10)

23 @ Oakland, 12/28/80 (Oilers 15, Oakland 8)

23 @ Pittsburgh, 1/7/79 (Oilers 12, Pittsburgh 11)

vs. Denver, 12/23/79 (Denver 14, Oilers 10)

#### **Highest Completion Percentage in a Game** (20 attempts)

75.0 @ Denver, 1/4/92

#### Highest Completion Percentage in a Game, Opponent (20 att.)

70.7 @ Oakland, 1/19/03 67.9 @ Cleveland, 12/24/88

#### **Lowest Completion Percentage in a Game** (20 attempts)

39.1 @ Oakland, 12/21/69

#### Lowest Completion Percentage in a Game, Opponent (20 att.)

34.5 @ Oakland, 12/28/80

## TEAM PASSING YARDS

## Most Yards Gained in a Game, Passing

347 @ Buffalo, 1/3/93 338 @ Pittsburgh, 1/11/03 325 vs. Denver, 1/4/92 315 vs. Pittsburgh, 12/31/89

#### Most Yards Gained in a Game, Passing, Opponent

407 vs. St. Louis, 1/30/00 349 @ San Diego, 12/29/79 vs. Denver, 12/23/79 317

#### Fewest Yards Gained in a Game, Passing

vs. Buffalo, 1/8/00 @ Pittsburgh, 1/7/79 70 108 @ Oakland, 12/31/67

#### Fewest Yards Gained in a Game, Passing, Opponent

vs. Dallas Texans, 12/23/62 38 vs. Buffalo, 1/8/00 96 @ Oakland, 12/31/67

#### Fewest Yards Gained in a Game, Passing, **Both Teams**

151 vs. Buffalo, 1/8/00 (Buffalo 96, Titans 55)

209 @ Oakland, 12/31/67 (Oilers 108,

Oakland 101) vs. Denver, 12/23/79 (Oilers 147, 251

Denver 104)

101

## **TEAM PLAYOFF RECORDS: SACKS**

#### Most Sacks in a Game

vs. Kansas City, 1/16/94

#### Most Sacks in a Game, Opponent

6 vs. Denver, 12/23/79 vs. Dallas Texans, 12/23/62 6 6 @ San Diego, 12/24/61

#### Most Sacks in a Game, Both Teams

vs. Kansas City, 1/16/94 (Oilers 9, Kansas City 2)

10 @ San Diego, 12/24/61 (Oilers 6, San Diego 4)

7 @ Pittsburgh, 1/7/79 (Oilers 5, Pittsburgh 2)

#### Fewest Sacks in a Game, Both Teams

@ Denver, 1/4/92

## TEAM PLAYOFF RECORDS: PUNTING

## **PUNTS**

#### Most Punts in a Game

@ Oakland, 12/21/69 @ Oakland, 12/31/67 11 @ Oakland, 12/28/80 9

## Most Punts in a Game, Opponent

@ Oakland, 12/28/80 vs. Baltimore, 1/10/09 8 @ Baltimore, 1/3/04 8

8 vs. Baltimore, 1/7/01 8 vs. Buffalo, 1/8/00

8 vs. Dallas Texans, 12/23/62

7 @ Indianapolis, 1/16/00

7 vs. Seattle, 1/3/88

#### Most Punts in a Game, Both Teams

@ Oakland, 12/28/80 (Oilers 9, 18 Oakland 9)

16 @ Oakland, 12/21/69 (Oilers 11, Oakland 5)

15 vs. Buffalo, 1/8/00 (Buffalo 8, Titans 7)

#### 15 @ Oakland, 12/31/67 (Oilers 11, Oakland 4)

@ Baltimore, 1/3/04 (Titans 6, Ra-14 vens 8)

## **TEAM PUNTING AVERAGE**

#### Highest Average Distance in a Game (minimum 4 Punts)

vs. Baltimore, 1/10/09 53.3 @ Indianapolis, 1/16/00 52.0

44.3 @ Baltimore, 1/3/04

44.0 @ Oakland, 12/28/80

#### Highest Average Distance in a Game, Opponent (minimum 4 punts)

48.8 @ Baltimore, 1/3/04

48.6 @ Indianapolis, 1/16/00

@ Jacksonville, 1/23/00 45.3

45.2 vs. Denver, 12/23/79

## TEAM PLAYOFF RECORDS: INTERCEPTIONS

#### Most Interceptions in a Game

- @ San Diego, 12/24/61 6
- 5 @ Pittsburgh, 1/7/79
- 5 vs. Dallas Texans, 12/23/62

#### Most Interceptions in a Game, Opponent

- @ San Diego, 12/29/79
- @ San Diego, 12/24/61 4
- 3 5 times, last @ Baltimore, 1/3/04

#### Most Interceptions in a Game, Both Teams

- @ San Diego, 12/24/61 (Oilers 6, San Diego 4)
- @ Pittsburgh, 1/7/79 (Oilers 5, Pitts-7 burgh 2)
- 2 times, last @ San Diego, 12/29/79 6 (San Diego 5, Oilers 1)
- @ Baltimore, 1/3/04 (Titans 3, Ra-5 vens 2)

#### Fewest Interceptions in a Game

Nine times, last vs. Baltimore, 1/10/09

#### Fewest Interceptions in a Game, Opponents

Nine times, last @ New England, 1/10/04

#### Fewest Interceptions in a Game, Both Teams

- Four times, last @ Oakland, 1/19/03 0
- 6 times, last vs. Baltimore (Titans 0, Ravens 1)

## TEAM PLAYOFF RECORDS: FUMBLES

## **TEAM FUMBLES**

#### Most Fumbles in a Game

- vs. Kansas City, 1/16/94
- 6 @ Pittsburgh, 1/7/79
- 5 Four times, last vs. Baltimore, 1/10/09

#### Most Fumbles in a Game, Opponent

- @ Pittsburgh, 1/7/79 6
- 5 @ Jacksonville, 1/23/00
- 3 @ Denver, 1/4/92
- @ Oakland, 12/21/69 3
- @ Oakland, 1/19/03 3

#### Most Fumbles in a Game, Both Teams

@ Pittsburgh, 1/7/79 (Oilers 6, Pittsburgh 6)

- 10 @ Jacksonville, 1/23/00 (Titans 5, Jacksonville 5)
- 7 vs. Baltimore, 1/10/09 (Titans 5, Baltimore 2)
- vs. Kansas City, 1/16/94 (Oilers 7, 7 Kansas City 0)
- 7 vs. San Diego, 12/24/61 (Oilers 5, San Diego 2)

#### TEAM FUMBLES LOST

#### Most Fumbles Lost in a Game

- @ Pittsburgh, 1/7/79
- 3 @ Jacksonville, 1/23/00
- 2 9 times, last vs. Baltimore, 1/10/09

#### Most Fumbles Lost in a Game, Opponent

- @ Jacksonville, 1/23/00
- 3 @ Pittsburgh, 1/7/79

#### 2 @ Miami, 12/24/78 2 vs. San Diego, 12/24/61

#### Most Fumbles Lost in a Game, Both Teams

- @ Pittsburgh, 1/7/79 (Oilers 4, Pitts-7 burgh 3)
- 7 @ Jacksonville, 1/23/00 (Jacksonville 4. Titans 3)
- 3 6 times, last @ Oakland, 1/19/03

## **TEAM PLAYOFF RECORDS: PENALTIES**

#### **PENALTIES**

## Most Penalties in a Game

- @ Denver, 1/4/92 13
- 12 vs. Baltimore, 1/10/09
- 11 @ Cleveland, 12/24/88

## Most Penalties in a Game, Opponent

- @ Oakland, 12/28/80 14
- 14 @ Oakland, 1/19/03
- vs. Buffalo, 1/8/00 10 10
  - @ San Diego, 12/24/61

#### Most Penalties in a Game, Both Teams

- @ Oakland, 12/28/80 (Oakland 14, Oilers 8)
- @ Oakland, 1/19/03 (Oakland 14, 21 Titans 7)
- @ Cleveland, 12/24/88 (Oilers 11, 20 Cleveland 9)
- 20 vs. Baltimore, 1/10/09 (Titans 12, Baltimore 8)

## Fewest Penalties in a Game

- vs. Buffalo, 1/8/00
- 2 @ Pittsburgh, 1/6/80
- 2 vs. Denver, 12/23/79
- 2 @ New England, 12/31/78

#### Fewest Penalties in a Game, Opponent

- @ Miami. 12/24/78 1
- @ New England, 1/10/04 2 3
  - vs. Seattle, 1/3/88
- vs. LA Chargers, 1/1/61

## Fewest Penalties in a Game, Both Teams

- 6 @ Miami, 12/24/78 (Oilers 5, Miami
- 7 3 times, last vs. Seattle, 1/3/88 (Oilers 4, Seattle 3)

## YARDS PENALIZED

#### Most Yards Penalized in a Game

118 @ Cleveland, 12/24/88 92 vs. Pittsburgh, 1/11/03

- 89 vs. Baltimore, 1/10/09
- @ Denver, 1/4/92 85

#### Most Yards Penalized in a Game, Opponent

- @ Oakland, 1/19/03 127 106 @ San Diego, 12/24/61
- 100 @ Jacksonville, 1/23/00
- @ New England, 12/24/78 92

## Most Yards Penalized in a Game, Both Teams

- @ Cleveland, 12/24/88 (Oilers 118, 193 Cleveland 75)
- 187 @ Oakland, 1/19/03 (Raiders 127, Titans 60)
- 174 @ San Diego, 12/24/61 (San Diego 106, Oilers 68)
- 2 times, last @ Denver, 1/4/92 (Oil-155 ers 85, Den. 70)

#### Fewest Yards Penalized in a Game

- @ Pittsburgh, 1/6/80 10
- vs. Buffalo, 1/8/00 12
- 19 vs. Denver, 12/23/79

# Fewest Yards Penalized in a Game, Opponent

Miami, 12/24/78
New England, 1/10/04
Vs. LA Chargers, 1/1/61

20 vs. Seattle, 1/3/88

371

338

325

315

306

306

301

# Fewest Yards Penalized in a Game, Both Teams

42 @ Miami, 12/24/78 (Oilers 37, Miami 5)

@ Pittsburgh, 1/6/80 (Pittsburgh 34, Oilers 10)

vs. Seattle, 1/3/88 (Oilers 25, Seattle 20)

## BIG DAYS/PLAYOFFS (300 YDS PASSING, 100 YDS RUSHING, 100 YDS RECEIVING)

## **PASSING**

#### Warren Moon @ Buffalo Jan. 3, 1993 (36 of 50) (27 of 44) Steve McNair vs. Pittsburgh Jan. 11, 2003 Warren Moon @ Denver Jan. 4, 1992 (27 of 36) Dec. 31, 1989 (29 of 48) Warren Moon vs. Pittsburgh Dan Pastorini @ Miami Dec. 24, 1978 (20 of 29) Warren Moon vs. Kansas City Jan. 16, 1994 (32 of 43) George Blanda vs. Los Angeles Jan. 1, 1961 (16 of 32)

## **RUSHING**

162	Eddie George @ Indianapolis	Jan. 16, 2000	(26 carries)
118	Earl Campbell @ New England	Dec. 31, 1978	(27 carries)
106	Eddie George vs. Buffalo	Jan. 8, 2000	(29 carries)

## **RECEIVING**

136	Ernest Givins vs. Pittsburgh	Dec. 31, 1989	(11 receptions)
135	Justin Gage vs. Baltimore	Jan. 10, 2009	(10 receptions)
128	Billy Cannon vs. Los Angeles	Jan. 1, 1961	(3 receptions)
123	Frank Wycheck vs. Pittsburgh	Jan. 11, 2003	(10 receptions)
117	Ernest Givins @ Buffalo	Jan. 3, 1993	(9 receptions)
112	Mike Barber @ Miami	Dec. 24, 1978	(4 receptions)
111	Ernest Givins @ Denver	Jan. 4, 1992	(6 receptions)
103	Ken Burrough @ Miami	Dec. 24, 1978	(6 receptions)

# CAREER 300-YARD PASSING PLAYOFF GAMES

No.	Player	W-L
4	Warren Moon	0-4
1	George Blanda	1-0
1	Dan Pastorini	1-0
1	Steve McNair	1-0

## CAREER 100-YARD RUSHING PLAYOFF GAMES

No.	Player	W-L	
2	Eddie George	2-0	
1	Earl Campbell	1-0	

# CAREER 100-YARD RECEIVING PLAYOFF GAMES

## **PLAYOFF GAME SUMMARIES**

AFL CHAMPIONSHIP GAME – 1960 Houston 24, Los Angeles Chargers 16 January 1, 1961 • Jeppesen Stadium

One sensational play by rookie halfback Billy Cannon, the previous season's Heisman Trophy winner, was the difference, as the Houston Oilers defeated the Los Angeles Chargers 24-16 in the first AFL Championship game. The Chargers took the early lead on two field goals by Ben Agajanian, but QB George Blanda brought the Oilers back, throwing a 17-yard touchdown pass to Dave Smith and kicking an 18-yard field goal, which put Houston ahead 10-9 at halftime. The teams exchanged touchdowns in the third quarter, with Blanda throwing a seven-yard scoring pass to Bill Groman and Chargers halfback Paul Lowe pounding over from the 2. Protecting a one-point lead in the fourth quarter and facing a third-and-nine at the Houston 12, Blanda threw a short pass to Cannon, who broke a tackle and outran the Chargers' secondary to complete an 88-yard scoring play. In the final minute of the game, the Chargers drove down the field, reaching the Houston 22. However, the Oilers held on fourth down for the title.

**Los Angeles** . . . . . 6 3 7 0 16 **Houston** . . . . . . 0 10 7 7 24

TEAM	SCORING PLAY	QTR-INTO
Chargers	Agajanian 38 yd. field goal	1-10:58
Chargers	Agajanian 22 yd. field goal	1-6:44
Oilers	Smith 17 yd. pass from Blanda (Blanda kick)	2-11:09
Oilers	Blanda 18 yd. field goal	2-5:15
Chargers	Agajanian 27 yd. field goal	2-0:09
Oilers	Groman 7 yd. pass from Blanda (Blanda kick)	3-N/A
Chargers	Lowe 2 yd. run (Agajanian, kick)	3-N/A
Oilers	Cannon 88 yd. pass from Blanda (Blanda kick)	4-N/A

Missed FG: N/A Attendance: 32,183

	Chargers	Oilers
First downs	21	17
Total yards	333	401
Rushing yards	162	100
Passing yards	171	301
Passes-compInt.	41-21-2	32-16-0
Punts-avg.	4-41.0	5-34.0
Punt return yards	2-42	0-0
Kickoff return yards	5-123	5-128
Fumbles-lost	2-0	0-0
Penalties-yards	3-15	4-54

				RUS	HING				
OILERS	Att	Yds	Lg	TD	CHARGERS	Att	Yds	Lg	TD
Cannon	18	50	NA	0	Lowe	21	165	NA	1
Smith	19	45	NA	0	Kemp	6	19	NA	0
Hall	3	5	NA	0	Ferguson	4	14	NA	0
					Ford	2	5	NA	0
TOTALS	40	100	NA	0	TOTALS	35	162	NA	1

				PAS	SING				
OILERS	Att	Cmp	Yds	TD-I	CHARGERS	Att	Cmp	Yds	TD-I
Blanda	31	16	301	3-0	Kemp	41	21	171	0-2
Cannon	1	0	0	0-0					
TOTALS	32	16	301	3-0	TOTALS	41	21	171	0-2

				RECE	IVING				
OILERS	Rec	Yds	Lg	TD	CHARGERS	Rec	Yds	Lg	TD
Smith	5	52	NA	1	Norton	6	55	NĀ	0
Cannon	3	128	NA	1	Lowe	3	35	NA	0
Carson	1	13	NA	0	Womble	6	23	NA	0
Hennigan	4	71	NA	0	Kocourek	3	57	NA	0
Groman	3	37	NA	1	Ferguson	2	29	NA	0
					Flowers	1	6	NA	0
TOTALS	16	301	NA	3	TOTALS	21	171	NA	0

AFL CHAMPIONSHIP GAME – 1961 Houston 10, San Diego Chargers 3 Dec. 24, 1961 • Balboa Stadium

The Houston Oilers defeated the San Diego Chargers 10-3 to win their second consecutive AFL title. In a game marked by turnovers, Houston had seven and San Diego six. The only score of the first half came on a 46-yard field goal by George Blanda, which followed a nine-yard San Diego punt. In the third quarter, the Oilers put together the only sustained drive of the game, moving 80 yards. With a third-and-five at the San Diego 35, Blanda rolled to his right and found Billy Cannon open at the 17. Cannon jumped to make the catch, shrugged off a would-be tackler, and motored into the end zone for a touchdown that put Houston up 10-0. The Chargers scored early in the fourth quarter on a 12-yard field goal by George Blair, but they could not get on the scoreboard again.

**San Diego**......0 0 0 3 3 **Houston**.....0 3 7 0 10

TEAM	SCORING PLAY	QTR
Oilers	Blanda 46 yd. field goal	2
Oilers	Cannon 35 yd. pass from Blanda (Blanda kick)	3
Chargers	Blair 12 vd. field goal	4

Missed FG: N/A Attendance: 29,556

OII EDS

	Chargers	Oilers
First downs	15	18
Total yards	482	416
Rushing yards	79	96
Passing yards	177	160
Passes-compInt.	31-17-4	41-18-6
Punts-avg.	6-33.3	4-41.5
Punt return yards	1-16	0-0
Kickoff return yards	2-50	0-0
Fumbles-lost	2-2	5-1
Penalties-yards	10-106	5-68
Field goals made-att	1-1	1-1

ı	OILERS	Att	Yds	Lg	ID	CHARGERS	Att	Yds	Lg	טו
ı	Cannon	15	48	22	0	Lincoln	3	7	4	0
ı	Tolar	16	52	20	0	Lowe	5	30	12	0
ı	Blanda	2	4	1	0	Roberson	8	37	23	0
ı						Kemp	4	5	17	0
ı	TOTALS	33	96	22	0	TOTALS	20	79	23	0
ı										
ı					PAS	SING				
ı	OILERS	Att	Cmp	Yds	TD-I	CHARGERS	Att	Cmp	Yds	TD-I
ı	Blanda	40	18	160	1-5	Kemp	32	17	226	0-4
ı	Groman	1	0	0	0-1					
ı	TOTALS	41	18	160	1-6	TOTALS	32	17	226	0-4
ı										
ı					RECE	EIVING				
ı	OILERS	Rec	Yds	Lg	TD	CHARGERS	Rec	Yds	Lg	TD
ı	Cannon	5	53	35	1	Lincoln	1	3	3	0
ı	Tolar	2	2	8	0	Roberson	1	11	11	0
ı	Groman	3	32	19	0	Kocourek	7	123	40	0
ı	Hennigan	5	43	14	0	Norton	3	48	28	0
ı	Dewveall	2	10	11	0	Flowers	2	17	9	0
ı	McLeod	1	20	20	0	Scarpitto	1	9	9	0
ı						Hayes	1	5	5	0
ı	TOTALS	18	160	35	1	TOTALS	17	226	40	0

RUSHING

CHADGEDS

<sup>\*</sup> Some game summaries in this section from Total Football and NFL Record & Fact Book.

## **PLAYOFF GAME SUMMARIES**

**AFL CHAMPIONSHIP GAME - 1962** Dallas 20, Houston 17 (2 OT) Dec. 23, 1962 • Jeppesen Stadium

In what was at the time the longest game in the history of professional football, the Dallas Texans dethroned the two-time defending AFL champion Houston Oilers when Tommy Brooker kicked a 25-yard field goal after 2:54 of the sixth quarter, or 17:54 of sudden-death overtime. The Texans led 17-0 after two quarters, but the Oilers, tied it up with 17 second-half points. The overtime started with a potentially damaging gaffe by Dallas captain Abner Haynes, who had already scored twice, but who won the toss and then elected to 'kick to the clock'. What Haynes wanted was the strong wind behind his team, but, by saying kick first, it gave the Oilers the chance to decide which end to take, and they, needless to say, chose to have the wind behind them. As it turned out, it didn't matter. After an interception near the end of the first overtime period, the Texans took over. Two big plays by fullback Jack Spikes put the ball at the Houston 19, and, on fourth-and-nine, Brooker ended the contest.

**Dallas** . . . . . . . . . . . . 3 14 0 20 0 10 17 Houston . . . . . . . . 0

TEAM	SCORING PLAY	QTR-INTO
Dallas	Brooker 16 yd. field goal	1-4:21
Dallas	Haynes 28 yd. pass from Dawson (Brooker kick)	2-14:31
Dallas	Haynes 2 yd. run (Brooker, kick)	2-3:31
Houston	Dewveall 15 yd. pass from Blanda (Blanda kick)	3-11:51
Houston	Blanda 31 yd. field goal	4-11:09
Houston	Tolar 1 yd. run (Blanda kick)	4-5:51
Dallas	Brooker 25 yd. field goal	6-12:05

Attendance: 37,081

	Texans	Oilers
First downs	19	21
Total yards	287	359
Rushing yards	199	98
Passing yards	88	261
Passes-compInt.	14-9-0	46-23-5
Punts-avg.	8-31.2	3-39.3
Punt return yards	1-0	1-0
Kickoff return yards	4-86	5-139
Fumbles-lost	1-1	1-1
Penalties-yards	10-73	5-47
Field goals made-att	2-1	0-0

RUSHING										
OILERS	Att	Yds	Lg	TD	TEXANS	Att	Yds	Lg	TD	
Tolar	17	58	12	1	Spikes	11	77	33	0	
Cannon	11	37	7	0	McClinton	24	70	8	0	
Smith	2	3	4	0	Dawson	5	26	11	0	
					Haynes	14	26	14	0	
TOTALS	30	98	12	1	TOTALS	54	199	33	0	
PASSING										
OILERS	Att	Cmp	Yds	TD-I	TEXANS	Att	Cmp	Yds	TD-I	
Blanda	46	23	261	1-5	Dawson	14	9	88	1-0	
TOTALS	46	23	261	1-5	TOTALS	14	9	88	1-0	
				DE05						
	_				IVING	_				
OILERS	Rec	Yds	Lg	TD	TEXANS	Rec	Yds	Lg	TD	
Hennigan	3	37	19	0	Haynes	3	45	28	1	
Tolar	1	8	8	0	Spikes	2	24	14	0	
McLeod	5	70	21	0	Arbanas	2	21	12	0	
Cannon	6	54	21	0	Bishop	1	0	0	0	
Dewveall	6	95	24	1	McClinton	1	4	4	0	
Jamison	1	9	9	0						
Smith	1	6	6	0						
TOTALS	23	261	24	1	TOTALS	9	88	28	1	

**AFL CHAMPIONSHIP GAME - 1967** Oakland 40, Houston 7 Dec. 31, 1967 • Alameda County Coliseum

Big plays before and after halftime broke open a tight game, as the Raiders won their first AFL title with a 40-7 victory against Houston. The Raiders led 10-0 in the final minutes of the half, the big play a 69-yard touchdown run by Hewritt Dixon. The Raiders lined up for a field goal attempt from the Houston 17, but instead quarterback Daryle Lamonica took the snap and threw to a wide open Dave Kocourek for a touchdown with 18 seconds remaining to build the lead to 17-0. The Oilers hoped for a big play to open the second half, and they got it, but it was in favor of the Raiders. Zeke Moore fumbled the kickoff and Oakland recovered deep in Houston territory, leading to Lamonica's one-yard quarterback sneak. In the next two quarters, George Blanda kicked three field goals, to give him 16 points for the day, and Lamonica threw a touchdown pass to Bill Miller.

**Oakland** . . . . . . . . . . . 3 14 40 13 Houston . . . . . . . . 0

TEAM	SCORING PLAY	QTR
Oakland	Blanda 37 yd. field goal	1
Oakland	Dixon 69 yd. run (Blanda kick)	2
Oakland	Kocourek 17 yd. pass from Lamonica (Blanda kick)	2
Oakland	Lamonica 1 yd. run (Blanda kick)	3
Oakland	Blanda 40 yd field goal	3
Oakland	Blanda 42 yd. field goal	4
Houston	Frazier 5 yd. pass from Beathard (Wittenborn kick)	4
Oakland	Blanda 36 yd. field goal	4
Oakland	Miller 12 yd. pass from Lamonica (Blanda kick)	4

Attendance: 53,330

	Raiders	Oilers
First downs	18	11
Total yards	364	146
Rushing yards	263	38
Passing yards	101	108
Passes-compInt.	26-10-0	35-15-1
Punts-avg.	4-44.3	11-38.6
Fumbles-lost	0-0	4-2
Penalties-yards	4-69	7-45

r enames-yarus		4-09		7-43						
RUSHING										
OILERS	Att	Yds	Lq	TD	RAIDERS	Att	Yds	Lq	TD	
Granger	14	19	NA	0	Dixon	21	144	NA	1	
Campbell	6	15	NA	0	Banaszak	15	116	NA	0	
Blanks	1	6	6	0	Lamonica	5	22	NA	1	
Beathard	1	-2	-2	0	Hagberg	2	-1	NA	0	
TOTALS	22	38	NA	0	TOTALS	43	281	NA	2	
PASSING										
OILERS	Att	Cmp	Yds	TD-I	RAIDERS	Att	Cmp	Yds	TD-I	
Beathard	35	15	142	1-1	Lamonica	24	10	111	2-0	
					Blanda	2	0	0	0-0	
TOTALS	35	15	142	1-1	TOTALS	26	10	111	2-0	
				RECE	IVING					
OILERS	Rec	Yds	Lg	TD	RAIDERS	Rec	Yds	Lg	TD	
Frazier	7	81	NA	1	Miller	3	32	NA	1	
Reed	4	60	NA	0	Cannon	2	31	NA	0	
Campbell	2	5	NA	0	Biletnikoff	2	19	NA	0	
Taylor	1	6	NA	0	Kocourek	1	17	17	1	
TOTALS	14	151	NA	1	TOTALS	8	99	17	2	

## **PLAYOFF GAME SUMMARIES**

AFL PLAYOFF GAME – 1969 Oakland 56, Houston 7 Dec. 21, 1969 • Alameda County Coliseum

Oakland scored four touchdowns in 4:22 of the first quarter, as the Raiders jumped to a quick 28-0 lead on the way to a 56-7 victory over the Oilers. The key figure was quarterback Daryle Lamonica, who threw six touchdown passes. On their second possession, the Raiders moved 50 yards in five plays, with Lamonica throwing a 13-yard scoring pass to Fred Biletnikoff. On the first play after the kickoff, George Atkinson intercepted Pete Beathard's pass and returned it 57 yards for a score. The Oilers again lost the ball the first play after the kickoff, as Hoyle Granger fumbled and Carleton Oats recovered at the Houston 24. On first down, Lamonica hit Rod Sherman for a touchdown. Following the next kickoff, Houston again fumbled - this time by Beathard on the fourth play - and Tom Keating recovered. Again it took the Raiders one play to score, Lamonica finding Biletnikoff for the touchdown.

 Oakland
 25
 7
 14
 7
 56

 Houston
 0
 0
 0
 7
 7

TEAM	SCORING PLAY	QTR-INTO
Raiders	Biletnikoff 13 yd. pass from Lamonica (Blanda kick)	1-6:33
Raiders	Atkinson 57 yd. interception return (Blanda kick)	1-7:26
Raiders	Sherman 24 yd. pass from Lamonica (Blanda kick)	1-8:32
Raiders	Biletnikoff 31yd. pass from Lamonica (Blanda kick)	1-10:55
Raiders	Smith 60 yd. pass from Lamonica (Blanda kick)	2-9:12
Raiders	Sherman 23 yd. pass from Lamonica (Blanda kick)	3-9:49
Raiders	Cannon 3 yd. pass from Lamonica (Blanda kick)	3-14:49
Oilers	Reed 8 yd. pass from Beathard (Gerela kick)	4-6:17
Raiders	Hubbard 4 yd. run (Blanda kick)	4-12:35

Missed FG: None Attendance: 53,539

	Raiders	Oilers
First downs	17	14
Total yards	412	197
Rushing yards	110	28
Passing yards	302	169
Passes-compInt.	22-14-3	46-18-3
Punts-avg.	5-42.0	11-41.4
Punt return yards	3-27	2-4
Kickoff return yards	2-64	7-130
Fumbles-lost	3-1	3-2
Penalties-yards	7-63	3-48

RUSHING									
OILERS	Att	Yds	Lg	TD	RAIDERS	Att	Yds	Lg	TD
Granger	14	29	9	0	Dixon	13	48	17	0
Campbell	1	0	0	0	Smith	8	3	3	0
Levias	1	4	4	0	Hubbard	6	19	5	1
Beathard	3	-5	3	0	Todd	8	31	30	0
					Hagberg	2	9	5	0
TOTALS	19	28	9	0	TOTALS	37	110	30	1

PASSING										
OILERS	Att	Cmp	Yds	TD-I	RAIDERS	Att	Cmp	Yds	TD-I	
Beathard	46	18	209	1-3	Lamonica	17	13	276	6-1	
					Blanda	5	1	33	0-2	
TOTALS	46	18	209	1-3	TOTALS	22	14	309	6-3	

RECEIVING										
OILERS	Rec	Yds	Lg	TD	RAIDERS	Rec	Yds	Lg	TD	
Bierne	5	48	12	0	Biletnikoff	3	70	31	2	
Reed	7	81	18	1	Sherman	4	60	24	2	
Granger	3	31	24	0	Smith	4	103	60	1	
Haik	2	42	29	0	Todd	1	40	40	0	
Levias	1	7	7	0	Hubbard	1	33	33	0	
					Cannon	1	3	3	1	
TOTALS	18	209	29	1	TOTALS	14	309	60	6	

AFC WILD CARD GAME – 1978 Houston 17, Miami 9 Dec. 24, 1978 • Orange Bowl

The Oilers, making their first postseason appearance since 1969, advanced to the divisional playoffs on a brilliant passing performance by Dan Pastorini, who completed 20 of 29 passes for 306 yards and one touchdown. The two AFC wild card teams were locked in a 7-7 tie until midway through the fourth quarter. But Pastorini then completed all four of his passes in a 53-yard drive that set up Toni Fritsch's 35-yard field goal for a 10-7 lead with 7:25 left. One play after the ensuing kickoff, Gregg Bingham intercepted a Bob Griese pass and the Oilers drove 50 yards in 10 plays (9 on the ground) for Earl Campbell's clinching touchdown from the one-yard line. Griese completed 11 of 28 passes. Campbell, the NFL's leading rusher during regular season with 1,450 yards, gained 84 yards on 26 carries.

TEAM	SCORING PLAY	QTR-INTO
Dolphins	Tollman 13 yd. pass from Griese (Yepremian kick)	1-9:58
Oilers	Wilson 13 yd. pass from Pastorini (Fritsch kick)	1-14:57
Oilers	Fritsch 27 yd. field goal	4-5:18
Oilers	Campbell 1 yd. run (Fritsch kick)	4-5:10
Dolphins	Safety	4-14:49

Missed FG: Yepremian missed FG, Bokamper FG blocked

Attendance: 70,036

	Dolphins	Oilers
First downs	14	23
3rd-down conversion-att	5-12-42%	8-16-50%
Total yards	209	455
Rushing yards	91	165
Passing yards	118	290
Passes-compInt.	30-12-3	30-20-0
Punts-avg.	5-48.6	5-44.0
Punt return yards	1-24	3-11
Kickoff return yards	5-109	2-55
Fumbles-lost	2-2	3-1
Penalties-yards	1-5	5-37
Field goals made-att	0-1	1-2
Time of possession	24:17	35:43

l					RUS	HING				
0	ILERS	Att	Yds	Lg	TD	DOLPHINS	Att	Yds	Lg	TD
C	ampbell	26	84	20	1	Williams	13	41	9	0
٧	Vilson	14	76	21	0	Harris	9	43	9	0
С	coleman	1	2	2	0	Bulaich	2	0	0	0
Р	oole	1	12	12	0	Moore	1	7	7	0
Р	astorini	3	-9	-3	0					
Т	OTALS	45	165	21	1	TOTALS	25	91	9	0

				FAS	SING				
OILERS	Att	Cmp	Yds	TD-I	DOLPHINS	Att	Cmp	Yds	TD-I
Pastorini	29	20	306	1-0	Griese	28	1	114	1-2
Barber	1	0	0	0-0	Strock	2	1	23	0-1
TOTALS	30	20	306	1-0	TOTALS	30	12	137	1-3

DASSING

				RECE	IVING				
OILERS	Rec	Yds	Lg	TD	DOLPHINS	Rec	Yds	Lg	TD
Wilson	5	40	13	1	Harris	4	42	19	0
Caster	1	11	11	0	Williams	1	8	8	0
Barber	4	112	55	0	Tillman	2	24	13	1
Burrough	6	103	53	0	Harris	1	21	21	0
Coleman	1	5	5	0	Bulaich	2	14	9	0
Woods	2	22	16	0	Moore	2	28	23	0
Campbell	1	13	13	0					
TOTALS	20	306	55	1	TOTALS	12	137	23	1

### INDIVIDUAL DEFENSE (press box stats)

OILERS – Leading Tackler: Currier 6-2-8, Kiner 5-3-8. Sacks: Washington 1, Bethea 1. Int.: Stemrick 1, Reinfeldt 1, Bingham 1. FR: Washington 1.

**DOLPHINS** – Leading Tackler: Babb 7-4-11, Baumhower 8-3-11. Sacks: Bokamper 2. Int.: None. FR: Rhone 1.

## **PLAYOFF GAME SUMMARIES**

AFC DIVISIONAL PLAYOFF GAME – 1978 Houston 31, New England 14 December 31, 1978 • Schaefer Stadium

Houston captured its second straight postseason road victory and advanced into its first AFC championship game with an impressive win over New England, the AFC East champion. Houston quarterback Dan Pastorini completed 10 of 13 passes for 184 yards and three touchdowns as the Oilers jumped to a 21-0 halftime lead. After a scoreless first period, Pastorini hit wide receiver Ken Burrough on a 71-yard touchdown pass and connected with tight end Mike Barber on 19- and 13-yard touchdown strikes. New England narrowed the gap to 24-14 early in the final quarter on two scoring passes- a 24-yard option toss from running back Andy Johnson to wide receiver Harold Jackson and another 24-yard pass from backup quarterback Tom Owen to tight end Russ Francis. Linebacker Gregg Bingham's 19-yard interception return to New England's 18-yard line with 5:07 remaining stopped the Patriots' rally and set up running back Earl Campbell's two-yard touchdown run three plays later.

**New England** . . . . . 0 0 7 7 14 **Houston** . . . . . . 0 21 3 7 31

TEAM	SCORING PLAY	QTR-INTO
Oilers	Burrough 71 yd. pass from Pastorini (Fritsch kick)	2-1:35
Oilers	Barber 19 yd. pass from Pastorini (Fritsch kick)	2-8:12
Oilers	Barber 13 yd. pass from Pastorini (Fritsch kick)	2-14:35
Oilers	Fritsch 30 yd. field goal	3-7:56
Patriots	Jackson 24 yd. pass from Johnson (Posey kick)	3-14:43
Patriots	Francis 24 yd. pass from Owen (Posey kick)	4-5:43
Oilers	Campbell 2 yd. run (Fritsch kick)	4-11:19

Missed FG: Posey 43WR Attendance: 60,881

	Patriots	Oilers
First downs	15	21
3rd-down conversion-att	6-13-46%	11-17-65%
Total yards	263	344
Rushing yards	83	174
Passing yards	180	170
Passes-compInt.	35-16-3	15-12-1
Punts-avg.	4-43.3	5-34.8
Punt return yards	3-6	3-6
Kickoff return yards	5-136	3-53
Fumbles-lost	2-0	1-0
Penalties-yards	8-92	2-25
Field goals made-att	0-1	1-1
Time of possession	26:04	33:06

			KUS	HING				
Att	Yds	Lg	TD	PATRIOTS	Att	Yds	Lg	TD
27	118	35	1	Cunningham	10	42	8	0
14	26	8	0	Grogan	1	16	16	0
7	19	12	0	Johnson	6	14	4	0
2	7	5	0	Ivory	3	11	6	0
3	7	4	0					
1	-3	-3	0					
54	174	35	1	TOTALS	20	83	16	0
	27 14 7 2 3 1	27 118 14 26 7 19 2 7 3 7 1 -3	27 118 35 14 26 8 7 19 12 2 7 5 3 7 4 1 -3 -3	Att         Yds         Lg         TD           27         118         35         1           14         26         8         0           7         19         12         0           2         7         5         0           3         7         4         0           1         -3         -3         0	27 118 35 1 Cunningham 14 26 8 0 Grogan 7 19 12 0 Johnson 2 7 5 0 Ivory 3 7 4 0 1 -3 -3 0	Att         Yds         Lg         TD         PATRIOTS         Att           27         118         35         1         Cunningham         10           14         26         8         0         Grogan         1           7         19         12         0         Johnson         6           2         7         5         0         Ivory         3           3         7         4         0           1         -3         -3         0	Att         Yds         Lg         TD         PATRIOTS         Att         Yds           27         118         35         1         Cunningham         10         42           14         26         8         0         Grogan         1         16           7         19         12         0         Johnson         6         14           2         7         5         0         Ivory         3         11           3         7         4         0           1         -3         -3         0	Att         Yds         Lg         TD         PATRIOTS         Att         Yds         Lg           27         118         35         1         Cunningham         10         42         8           14         26         8         0         Grogan         1         16         16           7         19         12         0         Johnson         6         14         4           2         7         5         0         Ivory         3         11         6           3         7         4         0           1         -3         -3         0

DITCHING

				FAS	SING				
OILERS	Att	Cmp	Yds	TD-I	PATRIOTS	Att	Cmp	Yds	TD-I
Pastorini	15	12	200	3-1	Grogan	12	3	38	0-2
					Owen	22	12	144	1-1
					Johnson	1	1	24	1-0
TOTALS	15	12	200	3-1	TOTALS	35	16	206	2-3

DASSING

				RECE	IVING				
OILERS	Rec	Yds	Lg	TD	PATRIOTS	Rec	Yds	Lg	TD
Barber	5	83	22	2	Francis	8	101	24	1
Burrough	3	91	71	1	Cunningham	3	28	15	0
Carter	2	12	7	0	Morgan	2	37	19	0
Campbell	1	10	10	0	Johnson	2	16	11	0
Woods	1	4	4	0	Jackson	1	24	24	1
TOTALS	12	200	71	3	TOTALS	16	206	24	2

#### INDIVIDUAL DEFENSE (press box stats)

OILERS – Leading Tackler: Bingham 6-2-8. Sacks: Brazile 1, Washington 1, Bethea 1, Young 1. Int.: Reinfeldt 2, Bingham 1. FR: Pastorini 1.

PATRIOTS – Leading Tackler: Beaudoin 8-7-15. Sacks: Beaudoin 1.0, Bishop 1.0, Zabel 0.5. Int.: Fox 1. FR: Gray 1, Westbrook 1.

AFC CHAMPIONSHIP GAME – 1978 Pittsburgh 34, Houston 5 January 7, 1979 • Three Rivers Stadium

Playing in their first championship game since 1962, the Oilers were unable to unseat a strong Pittsburgh team, dropping a 34-5 contest at Three Rivers Stadium. The Steelers, striking through cold, steady rain for 31 first half points, won their third AFC championship in five years behind their usual solid defense and spectacular performances by Terry Bradshaw and Lynn Swann. Seventeen of the points, came during a 48-second span in the last minute of the half as Pittsburgh capitalized on two fumbles by Ronnie Coleman and one by Johnnie Dirden. Despite the playing conditions that contributed to a postseason record 12 fumbles, Bradshaw completed 11 of 19 passes for 200 yards and touchdowns to John Stallworth and Swann, who caught four passes for 98 yards. Both touchdown passes and one of Roy Gerela's two field goals made up the 17-point burst between 14:08 and 14:56 of the second quarter after Pittsburgh had built a 14-3 lead on scoring runs by Franco Harris and Rocky Bleier.

 Pittsburgh
 14
 17
 3
 0
 34

 Houston
 0
 3
 2
 0
 5

TEAM	SCORING PLAY	QTR-INTO
Steelers	Harris 7 yd. run (Gerela kick)	1-4:58
Steelers	Bleier 17 yd.run (Gerela kick)	1-13:51
Oilers	Fritsch 19 yd. field goal	2-5:21
Steelers	Swan 29 yd. pass from Bradshaw (Gerela kick)	2-14:08
Steelers	Stallworth 17yd. pass from Bradshaw (Gerela kick)	2-14:27
Steelers	Gerela 37 yd. field goal	2-14:56
Steelers	Gerela 22 yd. field goal	3-7:14
Oilers	Washington safety	3-11:10

Missed FG: Gerela 40, 40 Attendance: 49,417

	Steelers	Oilers
First downs	21	10
3rd-down conversion-att	1-9-11%	1-11-9%
Total yards	379	142
Rushing yards	179	72
Passing yards	200	70
Passes-compInt.	19-11-2	26-12-5
Punts-avg.	1-53.0	6-39.5
Punt return yards	6-91	0-0
Kickoff return yards	2-36	8-179
Fumbles-lost	6-3	6-4
Penalties-yards	4-32	5-48
Field goals made-att	2-4	1-1
Time of possession	33:10	18:15

33

15

4

1

12 96

8

15

4

21

				RUS	HING				
OILERS	Att	Yds	Lg	TD	STEELERS	Att	Yds	Lg	TD
Campbell	22	62	11	0	Harris	20	51	9	1
Woods	1	9	9	0	Bleier	10	45	15	1
Coleman	1	-5	-5	0	Bradshaw	7	29	13	0
Wilson	2	6	4	0	Delophaine	3	28	23	0
					Thornton	3	22	14	0
					Moser	3	7	5	0
					Kruczek	1	-3	-3	0
TOTALS	26	72	11	0	TOTALS	47	179	23	2
				PAS	SING				
OILERS	Att	Cmp	Yds	TD-I	STEELERS	Att	Cmp	Yds	TD-I
Pastorini	26	12	96	0-5	Bradshaw	19	11	200	2-2
					Kruczek	0	0	0	0-0
TOTALS	26	12	96	0-5	TOTALS	19	11	200	2-2
				RECE	IVING				
OILERS	Rec	Yds	Lg	TD	STEELERS	Rec	Yds	Lg	TD
Caster	5	44	21	0	Swann	4	98	34	1

#### INDIVIDUAL DEFENSE (press box stats)

Grossman

Stallworth

**TOTALS** 

Bleier

43

42 16

17 17

11 200

0

0

1

2

0

0

0

0

OILERS – Leading Tackler: Knoff 9-1-10. Sacks: None. Int.: Knoff 1. FR: Pastorini 1. STEELERS – Leading Tackler: Lambert 15-5-20. Sacks: None. Int.: None. FR: Shell 1, Davis 1, Pinney 1.

Wilson

Coleman

Campbell

**TOTALS** 

## **PLAYOFF GAME SUMMARIES**

#### AFC WILD CARD PLAYOFF GAME - 1979 Houston 13, Denver 7 December 23, 1979 • Astrodome

The Oilers, playing a postseason game at home for the first time in 17 years, advanced to the divisional playoffs by shutting out the Broncos over the last three quarters of play. Denver marched 80 yards for a touchdown and a 7-3 lead on its first possession, but Earl Campbell's three-yard scoring run gave Houston a 10-7 halftime margin. Campbell and Oilers quarterback Dan Pastorini both missed second half action with groin injuries but Rob Carpenter and second year quarterback Gifford Nielsen played well in relief during their initial NFL playoff competition. Linebacker Gregg Bingham's 15-yard interception return set up Toni Fritsch's second field goal- a 20-yarder with 4:18 remaining to give Houston a 13-7 edge. The Oilers' defense, which recorded six sacks overall, held the Broncos on the final two series with Curley Culp's third-down sack and Vernon Perry's fourth-down pass deflection the key plays.

Denver . . . . . . . . . . . . . 7 **Houston** . . . . . . . . . 3 0 3 13

TEAM	SCORING PLAY	QTR-INTO
Oilers	Fritsch 31 yd. field goal	1-4:58
Broncos	Preston 7 yd. pass from Morton (Turner kick)	1-11:33
Oilers	Campbell 3 yd. run (Fritsch kick)	2-14:14
Oilers	Fritsch 20 yd. field goal	4-10:42

Missed FG: Steinfort 50 Attendance: 48.776

Nielsen

**TOTALS** 

	Broncos	Oilers
First downs	17	15
3rd-down conversion-att	4-13-31%	7-17-40%
Total yards	216	282
Rushing yards	112	135
Passing yards	104	147
Passes-compInt.	27-14-1	22-10-2
Punts-avg.	5-45.2	5-43.2
Punt return yards	2-25	5-42
Kickoff return yards	4-83	1-26
Fumbles-lost	1-0	0-0
Penalties-yards	7-70	2-19
Field goals made-att	0-1	2-2
Time of possession	27:38	32:22

2

10 158

22

9 0-1

0-2

RUSHING									
OILERS	Att	Yds	Lg	TD	BRONCOS	Att	Yds	Lg	TD
Campbell	16	50	9	1	Armstrong	12	51	15	0
Wilson	8	21	5	0	Preston	9	24	7	0
Coleman	2	5	4	0	Jensen	4	5	3	0
Carpenter	16	59	9	0	Canada	4	29	13	0
					Upchurch	1	3	3	0
					Morton	2	0	0	0
TOTALS	42	135	9	1	TOTALS	32	112	15	0
PASSING									
OILERS	Att	Cmp	Yds	TD-I	BRONCOS	Att	Cmp	Yds	TD-I
Pastorini	18	8	149	0-1	Morton	27	14	144	1-1

				RECE	IVING				
OILERS	Rec	Yds	Lg	TD	BRONCOS	Rec	Yds	Lg	TD
Coleman	1	41	41	0	Armstrong	2	22	13	0
Carpenter	3	26	13	0	Egloff	1	17	17	0
Barber	1	31	31	0	Preston	4	40	12	1
Wilson	4	53	20	0	Moses	3	47	25	0
Campbell	1	7	7	0	Jensen	1	11	11	0
					Canada	1	4	4	0
					Odom	2	3	3	0
TOTALS	10	158	41	0	TOTALS	14	144	25	0

**TOTALS** 

14 144

## INDIVIDUAL DEFENSE (press box stats)

OILERS - Leading Tackler: Bingham 7-3-10. Sacks: Dorris 3, Culp 2, Kennard 1. Int.: Bingham 1. FR: None.

BRONCOS - Leading Tackler: Gradishar 12-1-13. Sacks: Chavous 1. Int.: Thompson 1. FR: None.

AFC DIVISIONAL PLAYOFF GAME - 1979 Houston 17, San Diego 14 December 29, 1979 • San Diego Stadium

The Oilers advanced into their second consecutive AFC Championship Game on the strength of an opportunistic defense and a near-flawless performance by the offensive unit. First-year strong safety Vernon Perry set up 10 of the Oilers' 17 points with a postseason game record of four interceptions in addition to a 57-yard blocked field goal return. Second-year quarterback Gifford Nielsen and third-year running back Rob Carpenter started for regulars Dan Pastorini and Earl Campbell, who were sidelined with groin injuries. The Oilers intercepted AFC passing leader Dan Fouts five times. Nielsen, making his first NFL postseason start, completed a 47-yard scoring pass to Mike Renfro with 12:55 elapsed in the third period to provide the winning margin.

San Diego . . . . . . . . 7 **Houston** . . . . . . . . 0 10

TEAM	SCORING PLAY	QTR-INTO
Chargers	C. Williams 1 yd. run (Wood kick)	1-10:11
Oilers	Fritsch 26 yd. field goal	2-10:58
Oilers	Clark 1 yd. run (Fritsch kick)	2-14:41
Chargers	Mitchell 8 yd. run (Wood kick)	3-1:52
Oilers	Renfro 47 yd. pass from Nielson (Fritsch kick)	3-12:55

Missed FG: Wood 26 blocked

Attendance: 51,192

	Chargers	Oilers
First downs	25	15
3rd-down conversion-att	7-13-54%	8-16-50%
Total yards	380	259
Rushing yards	19	40
Passing yards	317	111
Passes-compInt.	47-25-5	19-10-1
Punts-avg.	2-32.0	6-40.7
Punt return yards	2-25	1-25
Kickoff return yards	5-88	3-53
Fumbles-lost	0-0	0-0
Penalties-yards	6-30	5-45
Field goals made-att	0-1	1-1
Time of possession	29:54	30:06

				RUS	HING				
OILERS	Att	Yds	Lg	TD	CHARGERS	Att	Yds	Lg	TD
Wilson	11	39	14	0	Mitchell	8	33	8	1
Carpenter	18	67	11	0	Williams	11	30	8	1
Clark	9	30	11	1					
Nielsen	2	12	14	0					
TOTALS	40	148	14	1	TOTALS	19	63	8	2
				PAS	SING				
OILERS	Att	Cmp	Yds	TD-I	CHARGERS	Att	Cmp	Yds	TD-I
Nielsen	19	10	111	1-1	Fouts	47	25	333	0-5
TOTALS	19	10	111	1-1	TOTALS	47	25	333	0-5
				RECE	EIVING				
OILERS	Rec	Yds	Lg	TD	CHARGERS	Rec	Yds	Lg	TD
Barber	1	12	12	0	Mitchell	4	26	9	0
Carpenter	4	23	7	0	McCrary	1	34	34	0
Wilson	3	16	10	0	Jefferson	4	70	21	0
Renfro	1	47	47	1	Williams	4	30	12	0
Coleman	1	13	13	0	Joiner	4	81	30	0
					Floyd	3	51	23	0
					Klein	5	41	16	0
TOTALS	10	111	47	1	TOTALS	25	333	34	0

## INDIVIDUAL DEFENSE (press box stats)

OILERS - Leading Tackler: Perry 6-2-8. Sacks: Bethea 1, Dorris 1. Int.: Perry 4, Wilson 1. FR: None.

CHARGERS - Leading Tackler: Johnson 4-6-10, Fuller 8-2-10. Sacks: None. Int.: Williams 1 FR: None

## **PLAYOFF GAME SUMMARIES**

#### AFC CHAMPIONSHIP GAME – 1979 Pittsburgh 27, Houston 13 January 6, 1980 • Three Rivers Stadium

The Steelers held the Oilers to only 24 rushing yards but were also aided by a controversial non-touchdown call to come away with a 27-13 win. Houston jumped to a 7-0 lead just 2:30 into the game when Vernon Perry returned an interception 75 yards for a touchdown. Then after both teams exchanged field goals, Terry Bradshaw completed two touchdown passes, a 16-yarder to tight end Billy Cunningham and a 20-yard score to wide receiver John Stallworth. With the Steelers leading 17-10, the controversial play occurred during the last seconds of the third quarter. Quarterback Dan Pastorini threw a pass to Mike Renfro at the back of the end zone, and Renfro appeared to have caught it for a touchdown with both feet in bounds before he fell out of the end zone. However, the officials ruled the pass incomplete. Although the Oilers protested, and replays would later show that it was inconclusive, they had to settle for a 23-yard field goal. The Steelers would then score 10 unanswered points in the fourth quarter to clinch the victory.

 Pittsburgh.
 3
 14
 0
 10
 27

 Houston
 7
 3
 0
 3
 13

TEAM	SCORING PLAY	QTR-INTO
Oilers	Perry 75 yd. interception return (Fritsch kick)	1-2:30
Steelers	Bahr 21 yd. field goal	1-11:05
Oilers	Fritsch 27 yd. field goal	2-0:48
Steelers	Cunningham16 yd. pass from Bradshaw (Bahr kick)	2-5:27
Steelers	Stallworth 20 yd. pass from Bradshaw (Bahr kick)	2-12:26
Oilers	Fritsch 23 yd. field goal	4-0:03
Steelers	Bahr 39 yd. field goal	4-5:10
Steelers	Bleier 4 yd. run (Bahr kick)	4-14:06

Missed FG: Bahr 40WL Attendance: 50.475

	Steelers	Oilers
First downs	22	11
3rd-down conversion-att	13-19-68%	3-11-27%
Total yards	358	227
Rushing yards	161	24
Passing yards	197	203
Passes-compInt.	30-18-1	29-20-1
Punts-avg.	3-51	4-30
Punt return yards	3-8	2-8
Kickoff return yards	4-82	6-64
Fumbles-lost	1-1	4-2
Penalties-yards	5-34	2-10
Field goals made-att	2-3	2-2
Time of possession	32:56	27:04

				RUS	HING				
OILERS	Att	Yds	Lg	TD	STEELERS	Att	Yds	Lg	TD
Campbell	17	15	7	0	Harris	21	85	13	0
Wilson	4	9	3	0	Bleier	13	52	8	1
Caster	1	0	0	0	Bradshaw	1	25	25	0
					Thornton	1	-1	-1	0
TOTALS	22	24	7	0	TOTALS	36	161	25	1
				PAS	SING				
OILERS	Att	Cmp	Yds	TD-I	STEELERS	Att	Cmp	Yds	TD-I
Pastorini	28	19	203	0-1	Bradshaw	30	18	219	2-1
Nielsen	1	1	9	0-0					
TOTALS	29	20	212	0-1	TOTALS	30	18	219	2-1
				PECE	IVING				
OILERS	Rec	Yds	Lq	TD	STEELERS	Rec	Yds	Lq	TD
Wilson	7	60	41	0	Stallworth	3	52	20	1
Coleman	2	46	32	0	Swann	4	64	21	0
Carpenter	5	23	14	0	Harris	6	50	15	0
Renfro	3	52	19	0	Bleier		39	20	0
Campbell	1	11	11	0	Cunningham	2	14	16	1
Merkens	1	12	12	0		_			-
Barber	1	8	8	0					

#### **INDIVIDUAL DEFENSE (press box stats)**

OILERS – Leading Tackler: Stringer 11-2-13. Sacks: Bethea 1, Stensrud 1, Dorris 1. Int.: Perry 1. FR: Carter 1, Renfro 1.

STEELERS – Leading Tackler: Lambert 7-4-11. Sacks: Greenwood 1. Int.: Woodruff 1. FR: Shell 1, Blount 1.

#### AFC WILD CARD GAME – 1980 Oakland 27, Houston 7 December 28, 1980 • Alameda County Coliseum

The Raiders advanced to the divisional playoffs by shutting out the Oilers over the final three quarters. Oakland converted Earl Campbell's fumble on the first play of the game into Chris Bahr's 47-yard field goal, but Campbell came back to score on a one-yard plunge to give Houston a 7-3 lead. Jim Plunkett's one-yard touchdown pass to Todd Christensen early in the second quarter put the Raiders ahead to stay 10-7. Plunkett added another touchdown on a 44-yard pass to Arthur Whittington on the first play of the final period. Kenny King's 31-yard run set up Bahr's 37-yard field goal that gave Oakland a 20-7 edge. Lester Hayes added two interceptions to his NFL-leading 13 during the regular season. He picked off Ken Stabler's pass in the end zone to end a Houston scoring threat in the third period. In the fourth quarter Hayes' 20-yard interception return capped the Raiders' scoring.

Oakland ......3 7 0 17 27 Houston ......7 0 0 0 7

TEAM	SCORING PLAY	QTR-INTO
Raiders	Bahr 47 yd. field goal	1-1:45
Oilers	Campbell 1 yd. run (Fritsch kick)	1-13:15
Raiders	Christensen 1 yd. pass from Plunkett (Bahr kick)	2-9:25
Raiders	Whittington 44 yd. pass from Plunkett (Bahr kick)	4-0:07
Raiders	Bahr 37 yd. field goal	4-8:35
Raiders	Hayes 20 yd. interception return (Bahr kick)	4-9:31

Missed FG: Fritsch 45 short. 37 blocked

Attendance: N/A

Campbell

**TOTALS** 

	Raiders	Oilers
First downs	12	18
3rd-down conversion-att	3-15-20%	2-15-13%
Total yards	250	275
Rushing yards	111	97
Passing yards	139	178
Passes-compInt.	23-8-1	21-15-2
Punts-avg.	9-51.1	9-44.0
Punt return yards	6-29	7-84
Kickoff return yards	2-47	6-118
Fumbles-lost	2-0	1-1
Penalties-yards	14-91	8-64
Field goals made-att	2-2	0-2
Time of possession	27:56	32:04

RUSHING											
OILERS	Att	Yds	Lg	TD	RAIDERS	Att	Yds	Lg	TD		
Campbell	27	91	14	1	King	13	55	27	0		
Carpenter	5	9	4	0	Van Eeghen	14	46	9	0		
Wilson	1	-3	-3	0	Whittington	5	11	7	0		
					Jensen	2	0	0	0		
					Plunkett	1	-1	-1	0		
TOTALS	29	97	22	0	TOTALS	35	111	27	0		
	PASSING										
OILERS	Att	Cmp	Yds	TD-I	RAIDERS	Att	Cmp	Yds	TD-I		
Stabler	26	15	243	0-2	Plunkett	23	8	168	2-1		

0 0

39

243

0-0

TOTALS	27	15	243	0-2	TOTALS	23	8	168	2-1			
RECEIVING												
OILERS	Rec	Yds	Lg	TD	RAIDERS	Rec	Yds	Lg	TD			
Barber	4	83	33	0	Whittington	2	64	44	1			
Renfro	3	69	39	0	Chester	2	12	10	0			
Casper	3	31	12	0	King	1	37	37	0			
Carpenter	3	26	14	0	Branch	1	33	33	0			
Coleman	1	23	23	0	Van Eeghen	1	21	21	0			
B. Johnson	1	11	11	0	Christensen	1	1	1	1			

#### INDIVIDUAL DEFENSE (press box stats)

**TOTALS** 

168

**OILERS** – Leading Tackler: Brazile 9-2-11. Sacks: Bethea 2.0, Bingham 1.0. Int.: Perry 1. FR: None.

RAIDERS – Leading Tackler: Kinlaw 8-2-10. Sacks: Davis 2.0, Hayes 2.0, Browning 1.0, Hendricks 1.0, Jones 1.0. Int.: Hayes 2. FR: McKinney 1, Davis 1.

## **PLAYOFF GAME SUMMARIES**

AFC WILD CARD PLAYOFF GAME – 1987 Houston 23, Seattle 20 (OT) January 3, 1988 • Astrodome

Oilers kicker Tony Zendejas atoned for a fourth-quarter 29-yard field goal miss by converting a 42-yarder 8:05 into overtime to help Houston advance to the divisional playoffs for the first time since 1980. Quarterback Warren Moon completed 21 of 32 passes for 273 yards and one touchdown in his initial NFL playoff game. Drew Hill and Ernest Givins combined for 13 catches for 173 yards, including six for 71 on third downs. Wide receiver Willie Drewrey's first NFL touchdown catch, a 29-yarder, gave the Oilers a 20-13 lead in the third quarter. However, Seattle quarterback Dave Krieg hit wide receiver Steve Largent on a 12-yard scoring pass in the final 1:47 to tie the score and send the game into overtime. Houston held a 47:44 to 20:21 time-of-possession advantage over Seattle and outgained the Seahawks 437 yards to 250.

 Seattle
 ...
 ...
 ...
 ...
 ...
 ...
 ...
 ...
 ...
 ...
 ...
 ...
 ...
 ...
 ...
 ...
 ...
 ...
 ...
 ...
 ...
 ...
 ...
 ...
 ...
 ...
 ...
 ...
 ...
 ...
 ...
 ...
 ...
 ...
 ...
 ...
 ...
 ...
 ...
 ...
 ...
 ...
 ...
 ...
 ...
 ...
 ...
 ...
 ...
 ...
 ...
 ...
 ...
 ...
 ...
 ...
 ...
 ...
 ...
 ...
 ...
 ...
 ...
 ...
 ...
 ...
 ...
 ...
 ...
 ...
 ...
 ...
 ...
 ...
 ...
 ...
 ...
 ...
 ...
 ...
 ...
 ...
 ...
 ...
 ...
 ...
 ...
 ...
 ...
 ...
 ...
 ...
 ...
 ...
 ...
 ...
 ...
 ...
 ...
 ...
 ...
 ...
 ...
 ...
 ...
 <

TEAM	SCORING PLAY	QTR-INTO
Seahawks	Largent 20 yd. pass from Krieg (Johnson kick)	1-3:16
Oilers	Zendejas 47 yd. field goal	1-10:16
Oilers	Rozier 1 yd. run (Zendejas kick)	2-1:43
Oilers	Zendejas 49 yd. field goal	2-8:11
Seahawks	Johnson 33 yd. field goal	2-11:50
Seahawks	Johnson 41 yd. field goal	3-6:37
Oilers	Drewrey 29 yd. pass from Moon (Zendejas kick)	3-12:26
Seahawks	Largent 12 yd. pass from Krieg (Johnson kick)	4-14:34
Oilers	Zendejas 42 yd. field goal	5-8:05

Missed FG: Zendejas 52R, 29L Attendance: 49,622

	Seahawks	Oilers
First downs	11	27
3rd-down conversion-att	2-12-16%	10-18-55%
4th-down conversion-att	1-1-100%	0-0-0%
Total yards	250	437
Rushing yards	29	178
Passing yards	221	259
Passes-compInt.	39-16-0	32-21-1
Punts-avg.	7-44.3	3-35.0
Punt return yards	2-66	4-27
Kickoff return yards	6-132	4-65
Fumbles-lost	1-1	2-1
Penalties-yards	3-20	4-25
Field goals made-att	2-2	3-5
Time of possession	20:21	47:44

RUSHING											
Att	Yds	Lg	TD	SEAHAWKS	Att	Yds	Lg	TD			
21	66	11	1	Williams	7	27	10	0			
12	74	16	0	Morris	4	2	4	0			
11	29	5	0								
4	-2	0	0								
2	11	9	0								
50	178	16	1	TOTALS	11	29	10	0			
	21 12 11 4 2	21 66 12 74 11 29 4 -2 2 11	21 66 11 12 74 16 11 29 5 4 -2 0 2 11 9	Att         Yds         Lg         TD           21         66         11         1           12         74         16         0           11         29         5         0           4         -2         0         0           2         11         9         0	21 66 11 1 Williams 12 74 16 0 Morris 11 29 5 0 4 -2 0 0 2 11 9 0	Att         Yds         Lg         TD         SEAHAWKS         Att           21         66         11         1         Williams         7           12         74         16         0         Morris         4           11         29         5         0         0           4         -2         0         0         0           2         11         9         0         0	Att         Yds         Lg         TD         SEAHAWKS         Att         Yds           21         66         11         1         Williams         7         27           12         74         16         0         Morris         4         2           11         29         5         0         4         -2         0         0         -2         11         9         0         0         -2         0         0         -2         0         0         -2         0 </td <td>Att         Vds         Lg         TD         SEAHAWKS         Att         Yds         Lg           21         66         11         1         Williams         7         27         10           12         74         16         0         Morris         4         2         4           11         29         5         0</td>	Att         Vds         Lg         TD         SEAHAWKS         Att         Yds         Lg           21         66         11         1         Williams         7         27         10           12         74         16         0         Morris         4         2         4           11         29         5         0			

PASSING											
OILERS	Att	Cmp	Yds	TD-I	SEAHAWKS	Att	Cmp	Yds	TD-I		
Moon	32	21	273	1-1	Krieg	38	16	237	2-0		
					Williams	1	0	0	0-0		
TOTALS	32	21	273	1-1	TOTALS	30	16	237	2-0		

RECEIVING											
OILERS	Rec	Yds	Lg	TD	SEAHAWKS	Rec	Yds	Lg	TD		
Rozier	1	7	7	0	Largent	7	132	33	2		
Hill	6	84	15	0	Butler	3	73	32	0		
Givins	7	89	19	0	Williams	2	5	3	0		
Pinkett	1	3	3	0	Skansi	2	13	7	0		
Highsmith	2	17	11	0	Morris	1	6	6	0		
Drewrey	3	62	29	1	Tice	1	8	8	0		
Wallace	1	11	11	0							
TOTALS	21	273	29	1	TOTALS	16	237	33	2		

#### INDIVIDUAL DEFENSE (press box stats)

OILERS – Leading Tackler: Bostic 2-3-5. Sacks: Childress 1.0, Meads 0.5, Lyles 0.5. Int.: Brown 1. FR: Bostic 1, Fuller 1.

**SEAHAWKS** – Leading Tackler: Bosworth 9-8-17. Sacks: Gaines 1, Bryant 1. Int.: Jenkins 1. FR: Young 1.

AFC DIVISIONAL PLAYOFF GAME – 1987 Denver 34, Houston 10 January 10, 1988 • Mile High Stadium

John Elway passed for two touchdowns and ran for a third as the Broncos defeated the Oilers 34-10 to become the first AFC West team since the San Diego Chargers of 1980 and 1981 to play in consecutive AFC Championship Games. Denver capitalized on two Houston turnovers to take a 14-0 first quarter lead. Safety Steve Wilson recovered Warren Moon's lateral to Mike Rozier at the Oilers' 1-yard line to set up Gene Lang's one-yard run. Karl Mecklenburg's interception on Houston's next possession led to Elway's first touchdown pass, a 27-yarder to Clarence Kay. Kay also caught a one-yarder in the second quarter for the first two-touchdown game of his four-year career. Elway, who completed 14 of 25 passes for 259 yards, scored on a three-yard run with 4:23 remaining to seal the win.

TEAM	SCORING PLAY	QTR-INTO
Broncos	Lang 1 yd. run (Karlis kick)	1-6:19
Broncos	Kay 27 yd. pass from Elway (Karlis kick)	1-13:34
Broncos	Karlis 43 yd. field goal	2-3:20
Oilers	Zendejas 46 yd. field goal	2-9:03
Broncos	Kay 1 yd. pass from Elway (Karlis kick)	2-13:08
Broncos	Karlis 23 yd. field goal	3-2:29
Oilers	Givins 19 yd. pass from Moon (Zendejas kick)	4-6:38
Broncos	Elway 3 yd. run (Karlis kick)	4-10:33

Missed FG: None Attendance: 75,968

	Broncos	Oilers
First downs	19	20
3rd-down conversion-att	4-9-44%	8-16-50%
4th-down conversion-att	2-4-50%	1-1-100%
Total yards	316	337
Rushing yards	61	73
Passing yards	255	264
Passes-compInt.	25-14-1	43-24-2
Punts-avg.	2-46.0	3-44.7
Punt return yards	2-15	0-0
Kickoff return yards	2-28	3-62
Fumbles-lost	0-0	2-1
Penalties-yards	4-35	10-73
Field goals made-att	2-2	1-1
Time of possession	27:27	32:33

RUSHING											
OILERS	Att	Yds	Lg	TD	BRONCOS	Att	Yds	Lg	TD		
Rozier	9	25	8	0	Winder	13	46	8	0		
Pinkett	6	20	8	0	Sewell	5	9	5	0		
Moon	5	15	7	0	Elway	4	8	4	1		
Highsmith	5	13	11	0	Bell	2	7	5	0		
Givins	1	0	0	0	Kubiak	2	-3	-1	0		
					Lang	3	-6	1	1		
TOTALS	26	73	11	0	TOTALS	29	61	8	2		

IOIALS	26	13	11	U	TOTALS	29	61	8	2			
PASSING												
OILERS	Att	Cmp	Yds	TD-I	BRONCOS	Att	Cmp	Yds	TD-I			
Moon	43	24	264	1-2	Elway	25	14	259	2-1			
TOTALS	43	24	264	1-2	TOTALS	25	14	259	2-1			
RECEIVING												
OILERS	Rec	Yds	Lg	TD	BRONCOS	Rec	Yds	Lg	TD			
Hill	5	93	24	0	Johnson	4	105	55	0			
Givins	6	84	19	1	Kay	3	57	29	2			
Duncan	4	32	13	0	Sewell	3	41	25	0			
Highsmith	4	20	16	0	Lang	1	25	25	0			
Drewrey	2	17	9	0	Boddie	1	15	15	0			
Williams	1	7	7	0	Mobley	1	9	9	0			

#### INDIVIDUAL DEFENSE (press box stats)

Nattiel

**TOTALS** 

0

2

55

14 259

OILERS – Leading Tackler: Donaldson 7-1-8. Sacks: Martin 1. Int.: Allen 1. FR: None.

6 0

24

5 5 0

24 264

**BRONCOS** – Leading Tackler: Dennison 6-2-8. Sacks: None. Int.: Haynes 1, Mecklenburg 1. FR: Wilson 1.

Rozier

Pinkett

TOTALS

## **PLAYOFF GAME SUMMARIES**

AFC WILD CARD PLAYOFF GAME – 1988 Houston 24, Cleveland 23 December 24, 1988 • Cleveland Stadium

The Oilers advanced to the AFC divisional round of the playoffs for the second straight year with a 24-23 win over the Browns. Allen Pinkett scored two touchdowns within a 15-second span of the second quarter, and Warren Moon rallied Houston with 10 fourth-quarter points for the win. Moon's 14-yard scoring pass to Pinkett seven seconds into the second quarter capped a 17-play, 91-yard drive and gave Houston a 7-3 lead. Nose tackle Richard Byrd recovered Don Strock's fumble on the Browns' next play from scrimmage, and Pinkett scored one play later on a 16-yard run for a 14-9 halftime lead. Mike Pagel replaced the injured Strock and completed a 14-yard touchdown pass to Webster Slaughter late in the third quarter for Cleveland's last lead of the day 16-14. Moon directed a 76-yard drive capped by Lorenzo White's one-yard run as Houston regained the lead 21-16. Richard Johnson's interception on the Browns' next possession led to Tony Zendejas's game-winning 49-yard field goal with 1:54 to play.

 Cleveland
 3
 6
 7
 7
 23

 Houston
 7
 7
 0
 10
 24

TEAM	SCORING PLAY	QTR-INTO
Browns	Bahr 33 yd. field goal	1-5:17
Oilers	Pinkett 14 yd. pass from Moon (Zendejas kick)	2-0:07
Oilers	Pinkett 16 yd. run (Zendejas kick)	2-0:22
Browns	Bahr 26 yd. field goal	2-6:27
Browns	Bahr 28 yd. field goal	2-11:41
Brwns	Slaughter 14 yd. pass from Pagel (Bahr kick)	3-12:24
Oilers	White 1 yd. run (Zendejas kick)	4-2:35
Oilers	Zendejas 49 yd. field goal	4-13:06
Browns	Slaughter 2 yd. pass from Pagel (Bahr kick)	4-14:29

Missed FG: None Attendance: 74,977

	Browns	Oilers
First downs	19	19
3rd-down conversion-att	5-12-41%	8-14-57%
4th-down conversion-att	0-0-0%	0-0-0%
Total yards	260	334
Rushing yards	68	129
Passing yards	192	205
Passes-compInt.	28-19-1	26-16-3
Punts-avg.	3-35.3	3-37.7
Punt return yards	3-27	0-0
Kickoff return yards	3-75	5-72
Fumbles-lost	1-1	2-0
Penalties-yards	9-75	13-118
Field goals made-att	3-3	1-1
Time of possession	26:36	33:24

RUSHING										
OILERS	Att	Yds	Lg	TD	BROWNS	Att	Yds	Lg	TD	
Pinkett	14	82	27	1	Mack	12	14	7	0	
Highsmith	2	3	3	0	Byner	9	57	16	0	
White	12	30	5	1	Strock	1	0	0	0	
Moon	6	16	12	0	Pagel	1	-1	-1	0	
Givins	1	-2	-2	0	Fonteno	3	-2	5	0	
TOTALS	35	129	27	2	TOTALS	26	68	16	0	

PASSING										
OILERS	Att	Cmp	Yds	TD-I	BROWNS	Att	Cmp	Yds	TD-I	
Moon	26	16	213	1-3	Strock	3	2	13	0-0	
					Pagel	25	17	179	2-1	
TOTALS	26	16	213	1-3	TOTALS	28	19	192	2-1	

RECEIVING										
OILERS	Rec	Yds	Lg	TD	BROWNS	Rec	Yds	Lg	TD	
Pinkett	2	24	14	1	Mack	1	6	6	0	
White	1	1	1	0	Slaughter	5	58	18	2	
Hill	5	73	22	0	Byner	3	10	8	0	
Highsmith	1	8	8	0	Langhorne	6	57	17	0	
Duncan	2	33	18	0	Weathers	2	27	18	0	
Jeffires	3	52	35	0	Brennan	2	34	25	0	
Givins	1	8	8	0						
Williams	1	14	14	0						
TOTALS	16	213	35	1	TOTALS	19	192	25	2	

#### INDIVIDUAL DEFENSE (press box stats)

**OILERS** – Leading Tackler: Allen 7-1-8. Sacks: None. Int.: Johnson 1. FR: Byrd 1. **BROWNS** – Leading Tackler: Golic 5-4-9. Sacks: Johnson 1.0. Int.: Wright 2, Harper 1. FR: None.

AFC DIVISIONAL PLAYOFF GAME – 1988 Buffalo 17, Houston 10 January 1, 1989 • Rich Stadium

Buffalo's special teams blocked a punt and a field goal, and the defense registered an interception and a fumble recovery in the fourth quarter, as the Bills advanced to their first-ever AFC Championship Game. Quarterback Jim Kelley completed a teamplayoff record 19 of 33 passes for 244 yards with one interception. Rookie running back Thurman Thomas led all rushers with 75 yards on seven carries, including an 11-yard touchdown run that gave Buffalo a 14-3 lead in the third quarter. Robb Riddick's one-yard scoring run followed a blocked punt by safety Leonard Smith. Safety Mark Kelso intercepted a Warren Moon pass on the Oilers' second play of the fourth quarter. Derrick Burroughs's fumble recovery on Houston's next possession helped Buffalo preserve the win in their first-ever playoff game at Rich Stadium.

**Buffalo** . . . . . . 0 7 7 3 17 **Houston** . . . . . 0 3 0 7 10

TEAM	SCORING PLAY	QTR-INTO
Bills	Riddick 1 yd. run (Norwood kick)	2-4:25
Oilers	Zendejas 35 yd. field goal	2-10:28
Bills	Thomas 11 yd. run (Norwood kick)	3-12:02
Bills	Norwood 27 yd. field goal	4-3:25
Oilers	Rozier 1 yd. run (Zendejas kick)	4-9:48

Missed FG: Zendejas 37 blocked, 31WL, Norwood 50, 36WL

Attendance: 79,532

	Bills	Oilers
First downs	18	20
3rd-down conversion-att	3-14-21%	3-12-25%
4th-down conversion-att	0-2-0%	0-0-0%
Total yards	372	351
Rushing yards	135	125
Passing yards	237	226
Passes-compInt.	33-19-1	33-17-1
Punts-avg.	4-39.3	6-37.2
Punt return yards	4-56	1-6
Kickoff return yards	3-57	4-48
Fumbles-lost	1-0	5-2
Penalties-yards	8-57	8-60
Field goals made-att	1-3	1-3
Time of possession	28:53	31:07

RUSHING										
OILERS	Att	Yds	Lg	TD	BILLS	Att	Yds	Lg	TD	
Highsmith	5	57	31	0	Thomas	7	75	40	1	
Rozier	13	44	8	0	Mueller	7	24	14	0	
Moon	5	11	5	0	Kelly	3	18	10	0	
Pinkett	3	13	10	0	Riddick	9	12	5	1	
					Reed	1	-1	-1	0	
					Harmon	1	7	7	0	
					Byrum	1	0	0	0	
TOTALS	26	125	31	1	TOTALS	29	135	40	2	
PASSING										
OILERS	Att	Cmp	Yds	TD-I	BILLS	Att	Cmp	Yds	TD-I	
Moon	33	17	240	0-1	Kelly	33	19	244	0-1	
TOTALS	33	17	240	0-1	TOTALS	33	19	244	0-1	
					IVING					
OILERS	Rec	Yds	Lg	TD	BILLS	Rec	Yds	Lg	TD	
Hill	4	62	21	0	Reed	6	91	53	0	
Highsmith	2	3	7	0	Metzelaars	1	7	7	0	
Jeffires	5	78	27	0	Burkett	3	55	26	0	
Givins	1	23	23	0	Johnson	3	31	18	0	
Duncan	1	9	9	0	Harmon	5	58	17	0	
Pinkett	2	21	15	0	Mueller	1	2	2	0	
Harris	2	44	29	0						
TOTALS	17	240	29	0	TOTALS	19	244	53	0	

#### INDIVIDUAL DEFENSE (press box stats)

OILERS – Leading Tackler: Brown 8-1-9, Grimsley 9-0-9. Sacks: Childress 1. Int.: Eaton 1. FR: Highsmith 1, Pinkett 1.

BILLS – Leading Tackler: Talley 7-0-7, Still 5-2-7. Sacks: Talley 1, Smith 1. Int.: Kelso 1. FR: Smith 1, Bennett 1.

## **PLAYOFF GAME SUMMARIES**

AFC WILD CARD PLAYOFF GAME – 1989 Pittsburgh 26, Houston 23 (OT) December 31, 1989 • Astrodome

Gary Anderson kicked a 50-yard field goal 3:26 into overtime to cap Pittsburgh's 26-23 comeback win over the Oilers and earn its first playoff victory since 1984. The Steelers, despite being outgained by Houston 380 to 289 total yards, led the game for more than three quarters. Rookie running back Tim Worley converted a fourth-and-one play into a nine-yard touchdown run and Anderson kicked field goals of 25, 30, and 48 yards for a 16-9 fourth-quarter lead. Warren Moon tied the score with an 18-yard touchdown pass to Ernest Givins and gave the Oilers their only lead, 23-16, when he found Givins on a nine-yard scoring pass with six minutes to play. Pittsburgh's Buddy Brister countered with an 82-yard, 11-play drive capped by Merril Hoge's one-yard touchdown plunge with 46 seconds remaining. Anderson's extra point tied the score and sent the game into overtime. Rod Woodson recovered Lorenzo White's fumble on the Oilers' first play in overtime to set up Anderson's decisive field goal.

 Pittsburgh.
 7
 3
 3
 10
 3
 26

 Houston.
 0
 6
 3
 14
 0
 23

TEAM	SCORING PLAY	QTR-INTO
Steelers	Worley 9 yd. run (Anderson kick)	1-12:07
Oilers	Zendejas 26 yd. field goal	2-5:53
Oilers	Zendejas 35 yd. field goal	2-8:50
Steelers	Anderson 25 yd. field goal	2-13:03
Oilers	Zendejas26 yd. field goal	3-3:30
Steelers	Anderson 30 yd. field goal	3-11:55
Steelers	Anderson 48 yd. field goal	4-0:30
Oilers	Givins 18 yd. pass from Moon (Zendejas kick)	4-5:46
Oilers	Givins 9 yd. pass from Moon (Zendejas kick)	4-8:58
Steelers	Hoge 2 yd. run (Anderson kick)	4-14:14
Steelers	Anderson 50 yd. field goal	5-3:26

Missed FG: Zendejas 55 Short Attendance: 58,306

Steelers Oilers First downs 22 3-14-21% 8-18-44% 3rd-down conversion-att 4th-down conversion-att 1-1-100% 0-0-0% Total yards 289 380 Rushing yards 177 65 Passing yards 112 315 33-15-0 Passes-comp.-Int. 48-29-0 Punts-avg. 6-25.3 4-33.0 Punt return yards 2-20 1-0 2-27 Kickoff return yards 6-99 Fumbles-lost 1-1 3-1 Penalties-yards 5-40 8-45 Field goals made-att 4-4 3-4 Time of possession 27:42 35:44

RUSHING											
OILERS	Att	Yds	Lg	TD	STEELERS	Att	Yds	Lg	TD		
Highsmith	2	2	4	0	Hoge	17	100	49	1		
Rozier	5	12	3	0	Worley	11	54	12	1		
White	7	13	5	0	Brister	1	1	1	0		
Pinkett	8	26	6	0	Stone	1	22	22	0		
Moon	3	12	5	0							
TOTALS	25	65	6	0	TOTALS	30	177	49	2		
	DASSING										

PASSING									
OILERS	Att	Cmp	Yds	TD-I	STEELERS	Att	Cmp	Yds	TD-I
Moon	48	29	315	2-0	Brister	33	15	127	0-0
TOTALS	48	29	315	2-0	TOTALS	33	15	127	0-0

RECEIVING										
OILERS	Rec	Yds	Lg	TD	STEELERS	Rec	Yds	Lg	TD	
Givins	11	136	30	2	Mularkey	3	40	20	0	
Hill	6	98	32	0	Stock	1	7	7	0	
Rozier	1	5	5	0	Worley	4	23	10	0	
Jeffires	3	16	7	0	Hoge	3	26	17	0	
Pinkett	3	24	12	0	Lipps	3	24	10	0	
Duncan	2	15	9	0	Hill	1	7	7	0	
Highsmith	3	21	11	0						
TOTALS	29	315	32	2	TOTALS	15	127	20	0	

## INDIVIDUAL DEFENSE (press box stats)

OILERS – Leading Tackler: Meads 6-4-10. Sacks: Fairs 1.0. Int.: None. FF: Brown 1. FR: McDowell 1, Moon 1, Pinkett 1.

STEELERS – Leading Tackler: Woodson 6-2-8, Lake 4-4-8. Sacks: None. Int.: None. FF: Woodson 1, Stone 1. FR: Woodson 1.

#### AFC WILD CARD PLAYOFF GAME – 1990 Cincinnati 41, Houston 14 January 6, 1991 • Riverfront Stadium

Boomer Esiason completed two touchdown passes and ran for a third in the Benglas' victory over the Oilers. Cincinnati built a 20-0 halftime lead as Ickey Woods ran one yard for a touchdown. Esiason flipped a two-yard scoring pass to Harold Green, and Jim Breech kicked two field goals (27 and 30 yards) in the first half. Cincinnati increased its lead to 34-0 in the third quarter when Eric Ball ran three yards for a touchdown and Esiason scored on a 10-yard keeper following James Francis's fumble recovery at Houston's 10-yard line. The Oilers scored on two touchdown passes from Cody Carlson to Ernest Givins (16 and 5 yards). Cincinnati held a 39:45 to 20:15 time-of-possession advantage.

 Cincinnati
 10
 10
 14
 7
 41

 Houston
 0
 0
 7
 7
 14

TEAM	SCORING PLAY	QTR-INTO
Bengals	Woods 1 yd. run (Breech kick)	1-6:24
Bengals	Breech 27 yd. field goal	1-13:50
Bengals	Green 2 yd. pass from Esiason (Breech kick)	2-5:42
Bengals	Breech 30 yd. field goal	2-14:17
Bengals	Ball 3 yd. run (Breech kick)	3-3:26
Bengals	Esiason10 yd. run (Breech kick)	3-3:51
Oilers	Givins 16 yd. pass from Carlson (Garcia kick)	3-9:45
Bengals	Kattus 9 yd. pass from Esiason (Breech kick)	4-0:51
Oilers	Givins 5 yd. pass from Carlson (Garcia kick)	4-8:01

Missed FG: None Attendance: 60,012

	Bengals	Oilers
First downs	24	13
3rd-down conversion-att	4-13-30%	2-9-22%
4th-down conversion-att	2-2-100%	0-0-0%
Total yards	349	226
Rushing yards	187	67
Passing yards	162	165
Passes-compInt.	25-15-1	33-16-1
Punts-avg.	3-45.0	6-42.6
Punt return yards	3-42	1-19
Kickoff return yards	3-58	6-114
Fumbles-lost	1-0	2-1
Penalties-yards	4-40	5-33
Field goals made-att	2-2	0-0
Time of possession	39:45	20:15

				RUS	HING				
OILERS	Att	Yds	Lg	TD	BENGALS	Att	Yds	Lg	TD
White	4	2	5	0	Woods	6	11	4	1
Carlson	4	22	12	0	Brooks	6	17	14	0
Pinkett	5	43	16	0	Esiason	5	57	14	1
					Ball	7	33	14	1
					Green	11	55	12	0
					Jennings	6	16	10	0
					Wilhelm	3	-2	0	0
TOTALS	13	67	16	0	TOTALS	44	187	14	3
				DAC	CINIC				

PASSING									
OILERS	Att	Cmp	Yds	TD-I	BENGALS	Att	Cmp	Yds	TD-I
Carlson	33	16	165	2-1	Esiason	20	14	150	2-0
					Wilhelm	5	1	12	0-0
TOTALS	33	16	165	2-1	TOTALS	25	15	162	2-0

				RECE	IVING				
OILERS	Rec	Yds	Lg	TD	BENGALS	Rec	Yds	Lg	TD
White	1	5	5	0	Jennings	2	15	12	0
Hill	1	5	5	0	Holman	2	51	46	0
Jeffires	2	33	23	0	Woods	2	13	9	0
Duncan	1	15	15	0	McGee	2	23	19	0
Harris	4	37	17	0	Green	2	15	13	1
Givins	6	60	16	2	Brown	2	14	9	0
Pinkett	1	10	10	0	Kattus	2	19	10	1
					Barber	1	12	12	0
TOTALS	16	165	23	2	TOTALS	12	152	46	2

### INDIVIDUAL DEFENSE (press box stats)

OILERS – Leading Tackler: Kinard 8-4-12. Sacks: None. Int.: None. FF: None. FR:

**BENGALS** – Leading Tackler: Thomas 6-1-7. Sacks: None. Int.: Fulcher 1. FF: None. FR: Francis 1, Jennings 1.

## **PLAYOFF GAME SUMMARIES**

#### AFC WILD CARD PLAYOFF GAME - 1991 Houston 17, N.Y. Jets 10 December 29, 1991 • Astrodome

Warren Moon threw a pair of touchdown passes to Ernest Givins and the Oilers' defense stopped the Jets inside Houston's 5-yard line twice in the second half to preserve the victory. The Oilers led 14-10 entering the third quarter, when the Jets took the second-half kickoff and consumed more than eight minutes while driving to the Houston 8-yard line. On third down, Ken O'Brien's pass was intercepted by safety Bubba McDowell at the 2. After Al Del Greco's 53-yard field goal put the Oilers ahead 17-10 early in the fourth quarter, New York drove to the Houston 3. But on third down, Al Smith stopped Brad Baxter for no gain. The Jets had one more chance after recovering Moon's fumble at the Oilers' 26 with 4:59 left in the game, but New York could not convert a first down. For Houston, Moon completed 28 of 40 passes for 271 yards, and Drew Hill had nine catches for 77 yards.

0 0 10 **New York** . . . . . . . 0 10 Houston . . . . . . . . . 7 0 3 17

TEAM	SCORING PLAY	QTR-INTO
Oilers	E. Givins 5 yd. pass from Moon (Del Greco kick)	1-9:16
Jets	A. Toon 10 yd. pass from O'Brien (Allegre kick)	2-2:44
Oilers	E. Givins 20 yd. pass from Moon (Del Greco kick)	2-11:04
Jets	Allegre 33 yd. field goal	2-14:56
Oilers	Del Greco 53 yd. field goal	4-1:31

Missed FG: Greco 46WR Attendance: 61.485

	Jets	Oilers
First downs	18	21
3rd-down conversion-att	6-12-50%	8-14-57%
4th-down conversion-att	0-2-0%	0-0-0%
Total yards	285	303
Rushing yards	71	71
Passing yards	214	232
Passes-compInt.	31-21-3	40-28-1
Punts-avg.	2-36	2-44.5
Punt return yards	0-0	0-0
Kickoff return yards	3-54	1-0
Fumbles-lost	0-0	3-1
Penalties-yards	5-45	8-55
Field goals made-att	1-1	1-2
Time of possession	26:20	33:40

### RUSHING

OILERS	Att	Yds	Lg	TD	JETS	Att	Yds	Lg	TD
L. White	17	65	12	0	J. Hector	11	43	8	0
W. Moon	3	6	7	0	B. Baxter	5	14	5	0
					K. O'Brien	2	10	8	0
					F. McNeil	5	4	5	0
TOTALS	20	71	12	0	TOTALS	23	71	8	0

PASSING									
OILERS	Att	Cmp	Yds	TD-I	JETS	Att	Cmp	Yds	TD-I
W. Moon	40	28	271	2-1	K. O'Brien	31	21	221	1-3
TOTALS	40	28	271	2-1	TOTALS	31	21	221	1-3

				RECE	IVING				
OILERS	Rec	Yds	Lg	TD	JETS	Rec	Yds	Lg	TD
E. Givins	6	83	35	2	A. Toon	8	96	22	1
D. Hill	9	77	20	0	R. Moore	4	70	31	0
H. Jeffires	4	49	24	0	F. McNeil	4	23	10	0
L. White	4	31	17	0	M. Boyer	3	20	11	0
C. Duncan	4	24	8	0	T. Mathis	2	12	6	0
L. Harris	1	7	7	0					
TOTALS	28	271	35	2	TOTALS	21	221	31	1

#### INDIVIDUAL DEFENSE (press box stats)

OILERS - Leading Tackler: Lathon 4-7-11. Sacks: Williams 1. Int.: McDowell 2, Orlando 1. FF: None. FR: Moon 2.

JETS - Leading Tackler: Clifton 5-6-11, Stargell 8-3-11. Sacks: Lewis 2.0, Lageman 1.0, Young 1.0 . Int.: McMillan 1. FF: Young 1, Lageman 1. FR: Stargell 1.

#### AFC DIVISIONAL PLAYOFF GAME - 1991 Denver 26, Houston 24 January 4, 1992 • Mile High Stadium

David Treadwell's 28-yard field goal with 16 seconds remaining capped a dramatic 87-yard drive in the closing moments to lift the Broncos over the Oilers. Treadwell's winning kick came shortly after John Elway's 44-yard completion to Vance Johnson on fourth-and-10 from the Denver 35-yard line. Earlier on the drive, Elway scrambled seven yards for a first down on fourth-and-6 from the 28. And it was Elway's 22-yard completion to Michael Young that got the Broncos out of a hole at their own 2-yard line. Denver started the winning drive there with no time outs left after Houston's Greg Montgomery dropped his punt out of bounds with 2:07 left in the game. Warren Moon passed for three touchdowns as Houston built first half leads of 14-0 and 21-6. But the Broncos defense stiffened, allowing only a field goal in the second half.

**Denver** . . . . . . . . 6 7 3 10 26 Houston . . . . . . . . . 14 7 0 3 24

TEAM	SCORING PLAY	QTR-INTO
Oilers	H. Jeffires 15 yd. pass from Moon (Del Greco kick)	1-1:46
Oilers	D. Hill 9 yd. pass frm Moon (Del Greco kick)	1-9:44
Broncos	V. Johnson 10 yd. pass from Elway (kick no good)	1-13:43
Oilers	C. Duncan 6 yd. pass from Moon (Del Greco kick)	2-4:05
Broncos	G. Lewis 1 yd. run (Treadwell kick)	2-14:21
Broncos	D. Treadwell 49 yd. field goal	3-13:02
Oilers	A. Del Greco 25 yd. field goal	4-1:35
Broncos	G. Lewis 1 yd. run (Treadwell kick)	4-8:07
Broncos	D. Treadwell 28 vd. field goal	4-14:44

Missed FG: Del Greco 33WR Attendance: 75,301

	Broncos	Oilers
First downs	26	23
3rd-down conversion-att	5-11-45%	5-8-63%
4th-down conversion-att	3-3-100%	0-0-0%
Total yards	418	422
Rushing yards	151	97
Passing yards	267	325
Passes-compInt.	34-20-1	36-27-1
Punts-avg.	2-40.5	1-44
Punt return yards	0-0	0-0
Kickoff return yards	4-88	6-82
Fumbles-lost	3-0	0-0
Penalties-yards	6-70	13-85
Field goals made-att	2-2	1-2
Time of possession	29:34	30:26

#### RUSHING

OILERS	Att	Yds	Lg	TD	BRONCOS	Att	Yds	Lg	TD
L. White	17	79	10	0	G. Green	17	59	14	0
W. Moon	2	18	15	0	J. Elway	6	39	15	0
					R. Rivers	1	3	3	0
					G. Lewis	3	2	1	2
					S. Sewell	4	48	19	0
TOTALS	19	97	15	0	TOTALS	31	151	19	2

#### **PASSING** Att Cmp Yds TD-I BRONCOS

OILERS	Att	Cmp	Yds	TD-I	BRONCOS	Att	Cmp	Yds	TD-I
W. Moon	36	27	325	3-1	J. Elway	33	19	257	1-1
					S. Sewell	1	1	10	0-0
TOTALS	36	27	325	3-1	TOTALS	34	20	267	1-1

#### RECEIVING

OILERS	Rec	Yds	Lg	TD	BRONCOS	Rec	Yds	Lg	TD
H. Jeffires	7	99	49	1	C. Kay	1	8	8	0
L. White	5	35	10	0	V. Johnson	5	78	44	1
E. Givins	6	111	29	0	D. Russell	1	20	20	0
D. Hill	2	21	12	1	S. Sharpe	3	20	7	0
C. Duncan	6	40	11	1	M. Young	4	85	32	0
T. Jones	1	19	19	0	R. Nattiel	2	27	23	0
					S. Sewell	3	28	16	0
					G. Green	1	1	1	0
TOTALS	27	325	49	3	TOTALS	20	267	44	1

### INDIVIDUAL DEFENSE (press box stats)

OILERS - Leading Tackler: A. Smith 6-1-7, L. Lathon 6-1-7. Sacks: None. Int.: R. Johnson 1. FF: B. Orlando 1, A. Smith 1. FR: None.

BRONCOS - Leading Tackler: C. Dimry 9-0-9, M. Brooks 7-2-9. Sacks: None. Int.: S. Atwater 1. FF: None. FR: J. Davidson 1.

## **PLAYOFF GAME SUMMARIES**

#### AFC WILD CARD PLAYOFF GAME – 1992 Buffalo 41, Houston 38 (OT) January 3, 1993 • Rich Stadium

Warren Moon threw for 220 yards and four touchdowns in the first half as Houston jumped out to a 28-3 lead. Early in the third quarter, Oilers defensive back Bubba McDowell intercepted Frank Reich's first pass of the second half and returned it 58 yards for a touchdown as the Oilers took a commanding 32-point lead, 35-3. Then, Buffalo started the comeback, advancing 50 yards to score on Davis' 1-yard touchdown run to cut the deficit to 35-10. After a recovered onside kick by the Bills which led to a touchdown, and a 26-yard touchdown pass to wide receiver Andre Reed, the lead was trimmed to 35-24. On the Oilers' ensuing possession, Bills safety Henry Jones intercepted a pass from Moon which led to another touchdown pass from Reich to Reed. Kicker Al Del Greco attempted a field goal to increase the Oilers' lead, but the snap was fumbled. The Bills then scored on a 17-yard touchdown pass, taking the lead 38-35 with three minutes remaining in the game. A last minute drive ending in a 26-yard field goal from Del Greco would send the game into overtime. Early in overtime, Bills defensive back Nate Odomes intercepted a pass from Moon, setting up Steve Christie's 32-yard game-winning field goal.

TEAM	SCORING PLAY	QTR-LEFT
Oilers	H. Jeffires 3 pass from W. Moon (A. Del Greco kick)	1-5:51
Bills	S. Christie 36 field goal	1-1:24
Oilers	W. Slaughter 7 pass from W. Moon (A. Del Greco kick)	2-8:59
Oilers	C. Duncan 26 pass from W. Moon (A. Del Greco kick)	2-4:09
Oilers	H. Jeffires 27 pass from W. Moon (A. Del Greco kick)	2-0:14
Oilers	B. McDowell 58 INT return (A. Del Greco kick)	3-13:19
Bills	K. Davis 1 run (D. Christie, kick)	3-8:52
Bills	D. Beebe 38 pass from F. Reich (D. Christie kick)	3-7:56
Bills	A. Reed 26 pass from F. Reich (D. Christie kick)	3-4:21
Bills	A. Reed 18 pass from F. Reich (D. Christie kick)	3-2:00
Bills	A. Reed 17 pass from F. Reich (D. Christie kick)	4-3:08
Oilers	A. Del Greco 26 field goal	4-0:12
Bills	D. Christie 32 field goal	5-11:54

Missed FG: None Attendance: 75,141

Bills	Oilers
19	27
8-15-53%	6-14-43%
2-3-67%	2-3-67%
366	429
98	82
268	347
34-21-1	50-36-2
2-35	2-24.5
0-0	1-7
5-55	4-27
0-0	2-0
4-30	4-30
2-2	1-1
25:27	37:39
	19 8-15-53% 2-3-67% 366 98 268 34-21-1 2-35 0-0 5-55 0-0 4-30 2-2

RUSHING											
OILERS	Att	Yds	Lg	TD	BILLS	Att	Yds	Lg	TD		
W. Moon	2	7	5	0	T. Thomas	11	26	6	0		
L. White	19	75	14	0	K. Davis	13	68	35	1		
Montgomery	1	0	0	0	C. Gardner	1	5	5	0		
					F. Reich	1	-1	-1	0		
TOTALS	22	82	14	0	TOTALS	26	98	35	1		

PASSING												
OILERS	Att	Cmp	Yds	TD-I	BILLS	Att	Cmp	Yds	TD-I			
W. Moon	50	36	371	4-2	F. Reich	34	21	289	4-1			
TOTALS	50	36	371	4-2	TOTALS	34	21	289	4-1			

RECEIVING												
OILERS	Rec	Yds	Lg	TD	BILLS	Rec	Yds	Lg	TD			
C. Duncan	8	57	26	1	P. Metzelaars	3	43	2	0			
W. Slaughter	8	73	18	1	A. Reed	8	136	27	3			
H. Jeffires	8	98	32	2	T. Thomas	2	-3	1	0			
E. Givins	9	117	27	0	D.Beebe	4	64	38	1			
L. Harris	2	15	9	0	J. Lofton	2	24	18	0			
L. White	1	11	11	0	K. Davis	2	25	19	0			
TOTALS	36	371	32	4	TOTALS	21	289	38	4			

#### INDIVIDUAL DEFENSE (press box stats)

OILERS – Leading Tackler: A. Smith 4-3-7. Sacks: W. Fuller 2.0, S. Jones 1.0. Int.: B. McDowell 1. FF: None. FR: None.

BILLS – Leading Tackler: P. Hansen 10-0-10. Sacks: J. Wright 2.0, P. Hansen 1.0, D. Talley 1.0. Int.: H. Jones 1, N. Odomes 1. FF: D. Talley 1. FR: None.

AFC DIVISIONAL PLAYOFF GAME – 1993 Kansas City 28, Houston 20 January 16, 1994 • Astrodome

Joe Montana threw three second-half touchdown passes, including two just 54 seconds apart in the fourth quarter, to rally the Chiefs past the Oilers. Houston, which entered the game with an 11-game winning streak, jumped out to a 10-0 lead in the opening quarter and still led 13-7 after Al Del Greco's 43-yard field goal with 9:37 remaining in the fourth quarter. But Kansas City marched 71 yards in only 59 seconds, the key play a 38-yard pass interference penalty against Oilers cornerback Cris Dishman, to take the lead for the first time on Montana's 11-yard touchdown pass to J.J. Birden. On the next play from scrimmage, Chiefs linebacker Derrick Thomas sacked Warren Moon, forcing a fumble that defensive tackle Dan Saleaumua recovered at the Oilers' 12-yard line. On third down, Montana's 18-yard touchdown pass to Willie Davis put Kansas City ahead 21-13 with 7:44 left. Houston drove 80 yards to a touchdown to pull within one point with 3:45 to go, but Marcus Allen's 21-yard touchdown run at the 1:55 mark sealed the Oilers' fate.

**Kansas City** ......0 0 7 21 28 **Houston** ......10 0 0 10 20

TEAM	SCORING PLAY	QTR-LEFT
Oilers	A. Del Greco 49 field goal	1-11:10
Oilers	C. Brown 2 run (A. Del Greco kick)	1-1:59
Chiefs	K. Cash 7 pass from J. Montana (N. Lowery kick)	3-10:19
Oilers	A. Del Greco 43 field goal	4-9:37
Chiefs	J. Birden 11 pass from J. Montana (N. Lowery kick)	4-8:38
Chiefs	W. Davis 18 pass from J. Montana (N. Lowery kick)	4-7:44
Oilers	E. Givins 7 pass from W. Moon (A. Del Greco kick)	4-3:35
Chiefs	M. Allen 21 run (N. Lowery kick)	4-1:55

Missed FG: None Attendance: 64,011

	Chiefs	Oilers
First downs	18	19
3rd-down conversion-att	6-12-50%	7-15-47%
4th-down conversion-att	0-1-0%	0-1-0%
Total yards	354	277
Rushing yards	71	39
Passing yards	283	238
Passes-compInt.	38-22-2	43-32-1
Punts-avg.	3-45	5-48.6
Punt return yards	4-44	1-12
Kickoff return yards	2-38	3-50
Fumbles-lost	0-0	7-2
Penalties-yards	7-51	3-63
Field goals made-att	0-0	2-2
Time of possession	24:18	35:42

RUSHING											
OILERS	Att	Yds	Lg	TD	CHIEFS	Att	Yds	Lg	TD		
W. Moon	3	22	17	0	M. Allen	14	74	21	1		
G. Brown	11	17	5	1	D. Krieg	2	-2	-1	0		
					K. Anders	1	0	0	0		
					J. Montana	1	-1	-1	0		
TOTALS	14	39	17	1	TOTALS	18	71	21	1		

PASSING											
OILERS	Att	Cmp	Yds	TD-I	CHIEFS	Att	Cmp	Yds	TD-I		
W. Moon	43	32	306	1-1	J. Montana	38	22	299	3-2		
TOTALS	43	32	306	1-1	TOTALS	38	22	299	3-2		

				RECE	IVING				
OILERS	Rec	Yds	Lg	TD	CHIEFS	Rec	Yds	Lg	TD
H. Jeffires	9	88	28	0	J. Birden	6	60	14	1
E. Givins	7	63	15	1	W. Davis	5	96	36	1
G. Wellman	6	80	30	0	K. Cash	4	80	41	1
C. Duncan	6	49	14	0	T. Barnett	2	24	14	0
G. Brown	4	26	12	0	T. McNair	2	9	9	0
					M. Allen	1	12	12	0
					J. Hayes	1	9	9	0
					F. Jones	1	9	9	0
TOTALS	32	306	30	1	TOTALS	22	299	41	3

## INDIVIDUAL DEFENSE (press box stats)

OILERS – Leading Tackler: B. Orlando 8-2-10. Sacks: W. Fuller 1.0, L. Lathon 1.0. Int.: S. Jackson 1, T. Hoage 1. FF: None. FR: None.

CHIEFS – Leading Tackler: A. Lewis 8-0-8, M. Bayless 6-2-8, C. Mincy 6-2-8. Sacks: A. Lewis 2.0, D. Thomas 2.0, B. Thompson 2.0, N. Smith 1.0, J. Phillips 1.0. Int.: C. Mincy 1. FF: None. FR: Saleaumua 1.

## **PLAYOFF GAME SUMMARIES**

#### AFC WILD CARD PLAYOFF GAME – 1999 Tennessee 22, Buffalo 16 January 8, 2000 • Adelphia Coliseum

One of the most memorable finishes in NFL playoff history gave the Titans the frachise's first playoff win since 1991, a 22-16 stunner over the visiting Buffalo Bills. After Steve Christie kicked a 41-yard field goal to give Buffalo a 16-15 lead with 16 seconds remaining, Kevin Dyson returned a Frank Wycheck lateral on the ensuing kickoff 75 yards for a touchdown with three seconds left in the game. The play, quickly dubbed as the "Music City Miracle," gave Tennessee a 22-16 lead that turned into a victory after Buffalo's last-ditch hopes for a matching return touchdown were thwarted. Eddie George paced Tennessee's offense with a 29-carry, 106-yard performance. The victory, in front of a franchise-record crowd at Adelphia Coliseum, allowed the franchise to advance to the AFC Divisional Playoffs for the first time since 1993. The Titans took a 12-0 lead into intermission, but the Bills stormed back behind two touchdowns from Antowain Smith that gave Buffalo a 13-12 lead with 11:08 remaining. Al Del Greco's 36-yard field goal gave the Titans a 15-13 lead with 1:48 remaining, setting up the game's final dramatic moments.

TEAM	SCORING PLAY	QTR-LEFT
Titans	R. Johnson sacked by J. Kearse for safety	2-11:19
Titans	S. McNair 1 run (A. Del Greco kick)	2-7:55
Titans	A. Del Greco 40 field goal	2-0:00
Bills	A. Smith 4 run (S. Christie kick)	3-12:28
Bills	A. Smith 1 run (Two-pt. attempt failed)	4-11:08
Titans	A. Del Greco 36 field goal	4-1:48
Bills	S. Christie 41 field goal	4-0:16
Titans	K. Dyson 75 kickoff return (A. Del Greco kick)	4-0:03

Missed FG: A. Del Greco 43WL Attendance: 66,782

Bills Titans First downs 16 13 3rd-down conversion-att 5-13-38% 4-16-25% 4th-down conversion-att 0-0-0% 0-0-0% **Total Yards** 219 194 Rushing yards 139 123 Passing yards 96 55 22-10-0 24-13-0 Passes-comp.-Int. 8-38.5 Punts-avg. 7-41 Punt return yards 3-10 6-32 Kickoff return yards 4-73 5-192 Fumbles-lost 2-2 Penalties-yards 10-59 2-12 Field goals made-att 1-2 2-2 Time of possession 24:54 35:06

RUSHING									
TITANS	Att	Yds	Lg	TD	BILLS	Att	Yds	Lg	TD
E. George	29	106	9	0	A. Smith	14	79	44	2
S. McNair	6	19	10	1	J. Linton	5	25	12	0
R. Thomas	4	14	13	0	T. Thomas	5	10	9	0
					R. Johnson	3	9	4	0
TOTALS	39	139	13	1	TOTALS	27	123	44	2

PASSING									
TITANS	Att	Cmp	Yds	TD-I	BILLS	Att	Cmp	Yds	TD-I
S. McNair	24	13	76	0-1	R. Johnson	22	10	131	0-0
TOTALS	24	13	76	0-1	TOTALS	22	10	131	0-0

RECEIVING									
TITANS	Rec	Yds	Lg	TD	BILLS	Rec	Yds	Lg	TD
F. Wycheck	4	29	14	0	P. Price	5	62	15	0
J. Harris	4	20	10	0	E. Moulds	3	62	37	0
E. George	2	4	3	0	S. Gash	1	6	6	0
C. Sanders	1	11	11	0	B. Collins	1	1	1	0
Y. Thigpen	1	8	8	0					
K. Dyson	1	4	4	0					
TOTALS	13	76	14	0	TOTALS	10	131	37	0

#### **INDIVIDUAL DEFENSE (press box stats)**

**TITANS** – Leading Tackler: B. Bishop 6-1-7. Sacks: J. Kearse 2.0, J. Fisk 1.0, S. Rolle 1.0, J. Evans 1.0, K. Holmes 1.0. Int.: None. FF: J. Kearse 1. FR: B. Wortham 1. **BILLS** – Leading Tackler: J. Holecek 10-3-13. Sacks: B. Smith 2.5, P. Hansen 0.5. Int.: A. Winfield 1. FF: K. Schulz 1. FR: P. Hansen 1.

AFC DIVISIONAL PLAYOFF GAME – 1999 Tennessee 19, Indianapolis 16 January 16, 2000 • RCA Dome

Eddie George ran for a franchise playoff-record 162 yards and a touchdown as the Tennessee Titans advanced to their first AFC Championship Game since 1979 with a 19-16 victory over the Indianapolis Colts at the RCA Dome. George's 68-yard touchdown run on the first drive of the third quarter gave the Titans the lead for good, and Tennessee's defense held rookie standout Edgerrin James to only 56 yards rushing on 20 carries. Al Del Greco set franchise post-season records for field goals in a game and a career, kicking two of his four field goals in each half to give him 11 for his career. Indiana native Blaine Bishop led the inspired Tennessee defense with 11 tackles and two passes defensed, and the defensive unit as a whole held Peyton Manning in check, with the second-year signal caller completing only 19 of 43 passes for 227 yards in the loss. The Colts pulled within three points with 1:51 remaining on Manning's 15-yard TD run, but Yancey Thigpen sealed Tennessee's victory by recovering Danny Kight's ensuing onside kick.

 Indianapolis
 3
 6
 0
 7
 16

 Tennessee
 ...
 0
 6
 7
 6
 19

TEAM	SCORING PLAY	QTR-LEFT
Colts	M. Vanderjagt 40 field goal	1-7:13
Titans	A. Del Greco 49 field goal	2-14:56
Colts	M. Vanderjagt 40 field goal	2-5:38
Titans	A. De IGreco 37 field goal	2-3:15
Colts	M.Vanderjagt 34 field goal	2-0:01
Titans	E. George 68 run (A. Del Greco kick)	3-13:19
Titans	A. Del Greco 25 field goal	4-12:57
Titans	A. Del Greco 43 fied goal	4-4:19
Colts	P. Manning 15 run (M. Vanderjagt kick)	4-1:51

Missed FG: None Attendance: 57,097

	Colts	Titans
First downs	19	13
3rd-down conversion-att	5-15-33%	3-14-21%
4th-down conversion-att	0-1-0%	0-0-0%
Total yards	305	309
Rushing yards	78	197
Passing yards	227	112
Passes-compInt.	43-19-0	24-13-0
Punts-avg.	7-48.6	5-52
Punt return yards	2-24	3-49
Kickoff return yards	6-87	2-47
Fumbles-lost	1-0	1-1
Penalties-yards	7-60	9-78
Field goals made-att	3-3	4-4
Time of possession	28:55	31:05

				RUS	HING				
TITANS	Att	Yds	Lg	TD	COLTS	Att	Yds	Lg	TD
E. George	26	162	68	1	E. James	20	56	14	0
S. McNair	7	35	29	0	P. Manning	2	22	15	1
TOTALS	33	197	68	1	TOTALS	22	78	15	1
				DVC	SING				

ı					PAS	SING				
I	TITANS	Att	Cmp	Yds	TD-I	COLTS	Att	Cmp	Yds	TD-I
l	S. McNair	24	13	112	0-0	P. Manning	43	19	227	0-0
l	TOTALS	24	13	112	0-0	TOTALS	43	19	227	0-0
l										
l					RECE	IVING				
l	TITANS	Rec	Yds	Lg	TD	COLTS	Rec	Yds	Lg	TD
I	Y. Thigpen	3	19	7	0	M. Harrison	5	65	25	0
I	F. Wycheck	3	16	6	0	J. Pathon	5	44	13	0
ı	- o	_		_	_	T 14(11)				_

TITANS	Rec	Yds	Lg	TD	COLTS	Rec	Yds	Lg	TD
Y. Thigpen	3	19	7	0	M. Harrison	5	65	25	0
F. Wycheck	3	16	6	0	J. Pathon	5	44	13	0
E. George	3	14	6	0	T. Wilkins	4	55	23	0
C. Sanders	2	38	26	0	K. Dilger	2	12	7	0
K. Dyson	2	25	15	0	E.G. Green	1	33	33	0
					M. Pollard	1	10	10	0
					E. James	1	8	8	0
TOTALS	13	112	26	0	TOTALS	19	227	33	0

#### INDIVIDUAL DEFENSE (press box stats)

**TITANS** – Leading Tackler: B. Bishop 6-1-7. Sacks: None . Int.: None. FF: D. Sidney 1. FR: None.

COLTS- Leading Tackler: M. Barber 9-1-10. Sacks: None. Int.: None. FF: None. FR: M. Thomas 1.

## **PLAYOFF GAME SUMMARIES**

AFC CHAMPIONSHIP GAME – 1999 Tennessee 33, Jacksonville 14 January 23, 2000 • Alltel Stadium

The Titans advanced to the Super Bowl for the first time in franchise history by defeating the Jacksonville Jaguars for the third time in the same season, 33-14, at Alltel Stadium. Steve McNair ran for 91 yards and two second-half touchdowns, combining with Eddie George for 177 yards rushing on the afternoon. The Titans' defense turned in a dominant performance, forcing six Jacksonville turnovers, including two fumbles and two interceptions from Mark Brunell. Jacksonville led 14-7 on a 33-yard TD run by James Stewart. But the Titans then scored 26 unanswered points, including an Al Del Greco 34-yard field goal that cut the Jaguar lead to 14-10 at halftime. McNair scored on a 1-yard run with 9:24 remaining in the third quarter, and after Mark Brunell was dropped for a safety, Derrick Mason ran the ensuing free kick 80 yards for a touchdown. McNair scored his second touchdown of the game with seven minutes remaining, sealing the 33-14 outcome. The win gave the Titans their first AFC Championship since the AFL-NFL merger, and advanced them to Super Bowl XXXIV against St. Louis.

 Jacksonville
 7
 7
 0
 0
 14

 Tennessee
 7
 3
 16
 7
 33

TEAM	SCORING PLAY	QTR-LEFT
Jaguars	K. Brady 7 pass from M.Brunell(M. Hollis kick)	1-11:20
Titans	Y. Thigpen 9 pass from S. McNair (A. Del Greco kick)	1-5:30
Jaguars	J. Stewart 33 run (M. Hollis kick)	2-4:36
Titans	A. Del Greco 34 field goal	2-0:20
Titans	S. McNair 1 run (A. Del Greco kick)	3-9:24
Titans	M. Brunell sacked by J. Evans & J. Fisk for safety	3-5:13
Titans	D. Mason 80 kickoff return (A. Del Greco kick)	3-4:56
Titans	S. McNair 1 run (A. Del Greco kick)	4-6:59

Missed FG: None Attendance: 75,206

	Jaguars	Titans
First downs	20	17
3rd-down conversion-att	3-10-30%	3-10-30%
4th-down conversion-att	0-2-0%	0-0-0%
Total yards	360	289
Rushing yards	144	177
Passing yards	216	112
Passes-compInt.	38-19-2	23-14-1
Punts-avg.	3-45.3	5-39.8
Punt return yards	3-2	2-14
Kickoff return yards	6-80	4-174
Fumbles-lost	5-4	5-3
Penalties-yards	9-100	5-39
Field goals made-att	0-0	1-1
Time of possession	28:24	31:36

	RUSHING										
TITANS	Att	Yds	Lg	TD	<b>JAGUARS</b>	Att	Yds	Lg	TD		
S. McNair	9	91	51	2	F. Taylor	19	110	31	0		
E. George	25	86	20	0	J. Stewart	3	35	33	1		
					M. Brunell	1	-1	-1	0		
TOTALS	34	177	51	2	TOTALS	23	144	33	1		

PASSING										
TITANS	Att	Cmp	Yds	TD-I	JAGUARS	Att	Cmp	Yds	TD-I	
S. McNair	23	14	112	1-1	M. Brunell	38	19	226	1-2	
TOTALS	23	14	112	1-1	TOTALS	38	19	226	1-2	

RECEIVING											
TITANS	Rec	Yds	Lg	TD	JAGUARS	Rec	Yds	Lg	TD		
J. Harris	3	33	15	0	K. McCardell	6	67	18	0		
E. George	3	19	15	0	J. Smith	5	92	37	0		
I. Byrd	2	19	11	0	K. Brady	5	44	17	1		
Y. Thigpen	2	16	9	1	F. Taylor	2	16	9	0		
F. Wycheck	2	12	8	0	D. Jones	1	7	7	0		
K. Dyson	1	12	1	0							
L. Neal	1	1	1	0							
TOTALS	14	112	15	1	TOTALS	19	226	37	1		

#### **INDIVIDUAL DEFENSE (press box stats)**

TITANS – Leading Tackler: E. Robinson 6-1-7. Sacks: B. Bishop 1.0, K. Holmes 1.0, J. Evans 0.5, J. Fisk 0.5. Int.: M. Robertson 1, D. Mitchell 1. FF: E. Robinson 2, B. Bishop 1, K. Holmes 1. FR: D. Walker 1, J. Kearse 1, J. Fisk 1.

**JAGUARS**– Leading Tackler: K. Hardy 6-4-10. Sacks: T. Brackens 1.0. Int.: F. Bryant 1. FF: T. Brackens 1, L Marts 1, K. Hardy 1. FR: L. Marts 1, T. Brackens 1.

SUPER BOWL XXXIV – 1999 St. Louis 23, Tennessee 16 January 30, 2000 • Georgia Dome

The Titans' magical season ended at the Georgia Dome, as receiver Kevin Dyson was stopped just short of the goal line on the game's last play by Rams linebacker Mike Jones in a 23-16 St. Louis victory. The play ended an inspired two-minute drive led by Steve McNair, who broke Super Bowl records for rushing yards by a quarterback in both one game and one play for the Titans. The Rams held a 9-0 lead at halftime, extending their lead to 16-0 on a nine yard TD reception by Torry Holt with 7:20 left in the third quarter. The Titans charged back on two touchdown runs by Eddie George, and tied the score at 16 on a 43-yard Al Del Greco field goal with 2:12 remaining. On the first play of the ensuing drive, Isaac Bruce broke free and scored on a 73-yard touchdown pass from Kurt Warner, giving the Rams a seven-point advantage. McNair then led a 12-play, 87-yard drive that culminated in the completion to Dyson. McNair's prolific day included 64 yards rushing. George, meanwhile, rushed for 95 yards to become the Titans' career playoff rushing leader.

TEAM SCORING PLAY	TR-LEFT
Rams J. Wilkins 27 yd. field goal	1-3:00
Rams J. Wilkins 29 yd. field goal	2-4:16
Rams J. Wilkins 28 yd. field goal	2-0:15
Rams T. Holt 9 yd. pass from K. Warner (J. Wilkins kick)	3-7:20
Titans E. George 1 yd. run (two-pt attempt failed)	3-0:14
Titans E. George 2 yd. run (A. Del Greco kick)	4-7:21
Titans Del Greco 43 yd. field goal	4-2:12
Rams I. Bruce 73 yd. pass from K. Warner(J. Wilkins kick)	4-1:54

Missed FG: J.Wilkins 34WR, A. Del Greco 47WL, 47B

Attendance: 72,625

	Rams	Titans
First downs	23	27
3rd-down conversion-att	5-12-42%	6-13-46%
4th-down conversion-att	0-1-0%	1-1-100%
Total yards	436	367
Rushing yards	29	159
Passing yards	407	208
Passes-compInt.	45-24-0	36-22-0
Punts-avg.	2-38.2	3-43
Punt return yards	2-8	1-1
Kickoff return yards	4-55	5-122
Fumbles-lost	2-0	1-0
Penalties-yards	8-60	7-45
Field goals made-att	3-4	1-3
Time of possession	23:34	36:26

RUSHING											
TITANS	Att	Yds	Lg	TD	RAMS	Att	Yds	Lg	TD		
E. George	28	95	13	2	M. Faulk	10	17	4	0		
S. McNair	8	64	23	0	R. Holcombe	1	11	11	0		
					K. Warner	1	1	1	0		
					M. Horan	1	0	0	0		
TOTALS	36	159	23	2	TOTALS	13	29	11	0		
				PΔS	SING						

PASSING										
TITANS	Att	Cmp	Yds	TD-I	RAMS	Att	Cmp	Yds	TD-I	
S. McNair	36	22	214	0-0	K. Warner	45	24	414	2-0	
TOTALS	36	22	214	0-0	TOTALS	45	24	414	2-0	

RECEIVING										
TITANS	Rec	Yds	Lg	TD	RAMS	Rec	Yds	Lg	TD	
J. Harris	7	64	21	0	T. Holt	7	109	32	1	
F. Wycheck	5	35	13	0	I. Bruce	6	162	73	1	
K. Dyson	4	41	16	0	M. Faulk	5	90	52	0	
E. George	2	35	32	0	A. Hakim	1	17	17	0	
I. Byrd	2	21	21	0	E. Conwell	1	16	16	0	
D. Mason	2	18	9	0	R. Proehl	1	11	11	0	
					R. Williams	1	9	9	0	
					R. Holcombe	1	1	1	0	
					F. Miller	1	-1	-1	0	
TOTALS	22	214	32	0	TOTALS	24	414	73	2	

#### INDIVIDUAL DEFENSE (press box stats)

TITANS – Leading Tackler: B. Bishop 4-1-5, A. Dorsett 1-4-5. Sacks: J. Fisk 1.0. Int.: None. FF: None. FR: None.

RAMS—Leading Tackler: B. Jenkins 9-3-12. Sacks: K. Carter 1.0. Int.: None. FF: B. Jenkins 1. FR: None.

## **PLAYOFF GAME SUMMARIES**

#### AFC DIVISIONAL PLAYOFF GAME – 2000 Baltimore 24, Tennessee 10 January 7, 2001 • Adelphia Coliseum

The Baltimore Ravens used big plays on defense and special teams to advance to the AFC Championship Game with a 24-10 victory over the Tennessee Titans at Adelphia Coliseum. Anthony Mitchell returned a blocked AI Del Greco field goal attempt 90 yards for a touchdown to break a 10-10 tie, and NFL Defensive Player of the Year Ray Lewis returned an interception 50 yards for a touchdown to seal Baltimore's win with 6:41 remaining in the fourth quarter. The Titans took control of the game early, as Eddie George capped off an opening drive that spanned 11 plays and 58 yards with a two-yard touchdown run. Regardless of the final score, it was a dominant performance by the Tennessee defense, as they held the Ravens to six first downs, 134 total yards, and only five completions by Baltimore quarterback Trent Dilfer. Offensively, the Titans dominated Baltimore in first downs (23 to 6), rushing yards (126 to 49) and passing yards (191 to 85), but Baltimore's big plays were ultimately too much to overcome. The loss ended the Titans' reign as AFC Champions and their season at 13-4.

TEAM	SCORING PLAY	QTR-LEFT
Titans	E. George 2 run (A. Del Greco kick)	1-7:43
Ravens	Ja. Lewis 1 run (M. Stover kick)	2-9:46
Titans	A. Del Greco 21 field goal	3-8:14
Ravens	M. Stover 38 field goal	3-3:05
Ravens	A. Mitchell 90 field goal return (M. Stover kick)	4-12:12
Ravens	R. Lewis 50 interception return (M. Stover kick)	4-6:41

Missed FG: A. Del Greco 45B, 31LU, 37B

Attendance: 68,527

	Ravens	Titans
First downs	6	23
3rd-down conversion-att	2-11-18%	5-16-31%
4th-down conversion-att	0-0-0%	0-2-0%
Total yards	134	317
Rushing yards	49	126
Passing yards	85	191
Passes-compInt.	17-5-0	47-25-1
Punts-avg.	8-27.6	5-37.8
Punt return yards	1-4	2-5
Kickoff return yards	3-69	4-55
Fumbles-lost	0-0	0-0
Penalties-yards	7-50	6-55
Field goals made-att	1-1	1-4
Time of possession	19:31	40:29

RUSHING											
TITANS	Att	Yds	Lg	TD	RAVENS	Att	Yds	Lg	TD		
E. George	27	91	15	1	Ja. Lewis	17	47	14	1		
S. McNair	5	31	11	0	T. Dilfer	4	1	4	0		
R. Thomas	1	4	4	0	Je. Lewis	1	1	1	0		
					S. Gash	1	0	0	0		
TOTALS	33	126	15	1	TOTALS	23	49	14	1		

PASSING											
TITANS	Att	Cmp	Yds	TD-I	RAVENS	Att	Cmp	Yds	TD-I		
S. McNair	46	24	176	0-1	T. Dilfer	16	5	117	0-0		
N. O'Donnell	1	1	19	0-0	T. Banks	1	0	0	0-0		
TOTALS	47	25	195	0-1	TOTALS	17	5	117	0-0		

RECEIVING									
TITANS	Rec	Yds	Lg	TD	RAVENS	Rec	Yds	Lg	TD
E. George	8	5	10	0	Q. Ismail	3	53	33	0
D. Mason	7	88	19	0	S. Sharpe	1	56	56	0
F. Wycheck	5	31	13	0	B. Stokley	1	8	8	0
Y. Thigpen	3	25	11	0					
E. Kinney	1	9	9	0					
S. McNair	1	-10	-10	0					
TOTALS	25	195	19	0	TOTALS	5	117	56	0

## INDIVIDUAL DEFENSE (press box stats)

TITANS – Leading Tackler: R. Godfrey 7-2-9. Sacks: R. Godfrey 1.0, J. Fisk 1.0, H. Ford 1.0. Int.: None. FF: None. FR: None.

RAVENS – Leading Tackler: R. Lewis 9-3-12. Sacks: S. Adams 1.0. Int.: R. Lewis 1. FF: None. FR: None.

AFC DIVISIONAL PLAYOFF GAME – 2002 Tennessee 34, Pittsburgh 31 (OT) January 11, 2003 • Adelphia Coliseum

Joe Nedney got a chance for redemption and made a 26-yard field goal 2:15 into overtime that gave the Titans a bruising 34-31 playoff victory over the Pittsburgh Steelers. The kick was the result of a penalty on the previous play by cornerback Dewayne Washington. He drew a 5-yard flag for running into Nedney, giving the kicker another chance after he hooked a 31-yard attempt wide right. Titans quarterback Steve McNair passed for 338 yards and two touchdowns in the game, while tight end Frank Wycheck set a career high with 123 yards on 10 receptions. The Titans scored the game's first 14 points on McNair and Eddie George runs before the Steelers responded with 20 unanswered points. Wycheck and Erron Kinney each caught touchdown passes in the second half. Nedney's game-winner gave the Titans their first victory in four playoff games against Pittsburgh and propelled them into the AFC Championship Game at Oakland.

 Pittsburgh.
 0
 13
 7
 11
 0
 31

 Tennessee
 14
 0
 14
 3
 3
 34

TEAM	SCORING PLAY	QTR-LEFT
Titans	S. McNair 8 run (J. Nedney kick)	1-11:01
Titans	E. George 1 run (J. Nedney kick)	1-0:17
Steelers	H. Ward 8 pass from T. Maddox (J. Reed kick)	2-9:29
Steelers	J. Reed 30 field goal	2-6:47
Steelers	J. Reed 39 field goal	2-0:00
Steelers	A. Zereoue 31 run (J. Reed kick)	3-14:37
Titans	F. Wycheck 7 pass from S.McNair (J. Nedney kick)	3-9:37
Titans	E. Kinney 2 pass frpm S. McNair (J. Nedney kick)	3-4:38
Steelers	H. Ward 21 pass from T. Maddox (H. Ward to P. Burress pass	4-10:09
Steelers	J. Reed 40 yd. field goal	4-8:30
Titans	J. Nedney 42 yd. field goal	4-5:40
Titans	J. Nedney 26 yd. field goal	5-12:45

Missed FG: J. Reed 44WL, J. Nedney 48WR

Attendance: 68,809

	Steelers	Titans
First downs	21	29
3rd-down conversion-att	4-14-29%	12-18-67%
4th-down conversion-att	0-0-0%	1-1-100%
Total yards	324	430
Rushing yards	67	99
Passing yards	257	331
Passes-compInt.	42-21-1	45-27-2
Punts-avg.	6-31.8	4-28.8
Punt return yards	2-14	1-9
Kickoff return yards	6-138	7-116
Fumbles-lost	0-0	2-2
Penalties-yards	6-41	8-92
Field goals made-att	3-4	2-3
Time of possession	24:43	37:32

#### RUSHING **TITANS STEELERS** Att E. George 15 33 A. Zereoue 14 49 31 S. McNair 8 29 8 A. Randle El 11 11 0 D. Mason 2 20 16 0 J. Bettis 3 6 4 0 11 17 H. Ward R. Holcombe 11 TOTALS 36 16 **TOTALS** 67

			PAS	SING				
Att	Cmp	Yds	TD-I	STEELERS	Att	Cmp	Yds	TD-I
44	27	338	2-2	T. Maddox	41	21	266	2-1
1	0	0	0-0	A. Randle El	1	0	0	0-0
45	27	338	2-0	TOTALS	42	21	266	2-1
	44 1	44 27 1 0	44 27 338 1 0 0	Att         Cmp         Yds         TD-I           44         27         338         2-2           1         0         0         0-0	Att Cmp Yds TD-I STEELERS  44 27 338 2-2 T. Maddox 1 0 0 0-0 A. Randle EI 45 27 338 2-0 TOTALS	Att         Cmp         Yds         TD-I         STEELERS         Att           44         27         338         2-2         T. Maddox         41           1         0         0         0-0         A. Randle El         1	Att         Cmp         Yds         TD-I         STEELERS         Att         Cmp           44         27         338         2-2         T. Maddox         41         21           1         0         0         0-0         A. Randle El         1         0	Att         Cmp         Yds         TD-l         STEELERS         Att         Cmp         Yds           44         27         338         2-2         T. Maddox         41         21         266           1         0         0         0-0         A. Randle El         1         0         0

DECEIVING

RECEIVING									
TITANS	Rec	Yds	Lg	TD	STEELERS	Rec	Yds	Lg	TD
F. Wycheck	10	123	39	1	H. Ward	7	82	21	2
D. Bennett	7	85	20	0	A. Randle El	4	53	30	0
D. Mason	5	47	18	0	T. Mathis	3	40	22	0
J. McCareins	2	53	31	0	P. Burress	2	62	40	0
E. Kinney	2	20	18	1	D. Kreider	2	14	8	0
R. Holcombe	1	10	10	0	A. Zereoue	2	10	6	0
					C. Ma'afala	1	5	5	0
TOTALS	27	338	39	2	TOTALS	21	266	40	2

#### INDIVIDUAL DEFENSE (press box stats)

TITANS – Leading Tackler: K. Bulluck 5-4-9. Sacks: D. Mitchell 1.0 . Int.: S. Rolle 1. FF: None. FR: None.

STEELERS – Leading Tackler: L. Flowers 9-2-11, L. Foote 7-4-11. Sacks: K. Von Oelhoffen 1.0. Int.: D. Townsend 1, C. Scott 1. FF: C. Hampton 1. FR: L. Flowers 1, A. Smith 1.

## **PLAYOFF GAME SUMMARIES**

#### AFC CHAMPIONSHIP GAME – 2002 Oakland 41, Tennessee 24 January 19, 2003 • Network Associates Stadium

The Raiders scored 14 unanswered points in the fourth quarter, closing out the Titans 41-24 to advance to Super Bowl XXXVII against Tampa Bay. Steve McNair's second rushing touchdown of the game pulled Tennessee within 27-24 at the end of the third quarter, but Rich Gannon scored on a 2-yard run and Zack Crockett added a 7-yard scoring run, ending a drive that consumed 6:29 on the clock late in the contest. The game's momentum changed before halftime when Oakland turned back-to-back fumbles by Tennessee into 10 points to close out the first half, taking a 24-17 lead at intermission. The Titans had scored 10 unanswered points to take their first lead of the game, 17-14, on McNair's 9-yard rushing touchdown. But a fumble by Robert Holcombe turned into a 1-yard touchdown pass from Gannon to Doug Jolley two plays later. Then John Simon fumbled the ensuing kickoff which Sebastian Janikowski turned into a 43-yard field goal as time expired at intermission.

TEAM	SCORING PLAY	QTR-LEFT
Raiders	J. Porter 3 pass from R. Gannon (S. Janikowski kick)	1-10:59
Titans	D. Bennett 33 pass from S. McNair (J. Nedney kick)	1-5:59
Raiders	C. Garner 12 pass from R. Gannon (S. Janikowski kick)	1-2:47
Titans	J. Nedney 29 field goal	2-12:39
Titans	S. McNair 9 run (J. Nedney kick)	2-2:47
Raiders	S. Jolley 1 pass from R. Gannon (S. Janikowski kick)	2-1:00
Raiders	S. Janikowski 43 field goal	2-0:00
Raiders	S. Janikowski 32 field goal	3-4:29
Titans	S. McNair 13 run (C. Hentrich kick)	3-0:31
Raiders	R. Gannon 2 run (S. Janikowski kick)	4-11:27
Raiders	Z. Crockett 7 run (S. Janikowski kick)	4-3:25

Missed FG: None Attendance: 62,544

	Raiders	Titans
First downs	25	28
3rd-down conversion-att	4-9-44%	6-12-50%
4th-down conversion-att	0-0-0%	0-2-0%
Total yards	375	312
Rushing yards	89	138
Passing yards	286	174
Passes-compInt.	41-29-0	36-21-0
Punts-avg.	3-40	3-32.0
Punt return yards	0-0	1-11
Kickoff return yards	5-143	7-131
Fumbles-lost	3-1	2-2
Penalties-yards	14-127	7-60
Field goals made-att	2-2	1-1
Time of possession	26:25	33:35

RUSHING									
TITANS	Att	Yds	Lg	TD	RAIDERS	Att	Yds	Lg	TD
E. George	15	67	17	0	R. Gannon	8	41	14	1
S. McNair	5	53	16	2	C. Garner	7	36	18	0
R. Holcombe	9	24	7	0	Z. Crockett	1	7	7	1
C. Hentrich	1	-6	-6	0	T. Wheatley	1	5	5	0
TOTALS	30	138	17	2	TOTALS	17	89	18	2

PASSING									
TITANS	Att	Cmp	Yds	TD-I	RAIDERS	Att	Cmp	Yds	TD-I
S. McNair	36	21	194	1-0	R. Gannon	41	29	286	3-0
TOTALS	36	21	194	1-0	TOTALS	41	29	286	3-0

RECEIVING									
TITANS	Rec	Yds	Lg	TD	RAIDERS	Rec	Yds	Lg	TD
D. Mason	5	41	14	0	T. Brown	9	73	14	0
R. Holcombe	5	25	9	0	C. Garner	7	55	17	1
F. Wycheck	4	41	18	0	J. Rice	5	79	29	0
D. Bennett	3	58	33	1	J. Porter	4	52	31	1
E. Kinney	2	15	14	0	D. Jolley	3	13	7	1
E. George	1	9	9	0	J. Ritchie	1	14	14	0
E. Berlin	1	5	5	0					
TOTALS	21	194	33	1	TOTALS	29	286	31	3

#### INDIVIDUAL DEFENSE (press box stats)

TITANS – Leading Tackler: D. Mitchell 7-1-8. Sacks: None. Int.: None. FF: T. Williams 1, K. Carter 1. FR: S. Rolle 1.

RAIDERS – Leading Tackler: E. Barton 7-1-8, C. Woodson 5-3-8. Sacks: N. Harris 1, J. Parrella 1. Int.: None. FF: E. Barton 1. FR: A. Dorsett 1.

#### AFC WILD CARD PLAYOFF GAME – 2003 Tennessee 20, Baltimore 17 January 3, 2004 – M&T Bank Stadium

NFL career scoring leader Gary Anderson kicked a 46-yard field goal with 29 seconds left after a courageous effort by a limping Steve McNair, giving the Titans a 20-17 victory in the first-round AFC Wild Card playoff game. McNair, named the league's co-MVP just 24 hours before kickoff, engineered an eight-play, 35-yard drive to set up the winning kick, and Eddie George finished with 88 yards on 25 carries, despite playing with a dislocated shoulder in the second half. In the process, Tennessee snapped a five-game losing streak against the Ravens. The Titans held 2003 NFL rushing champion Jamal Lewis to a season-low 35 yards. The Titans got the better of Ravens line-backer Ray Lewis, the AP NFL Defensive Player of the Year. George ran repeatedly at him all game, dispelling any myth that Lewis owned the 1-on-1 battle. The Titans took a 14-10 lead in the third quarter when McNair threw a 49-yard touchdown pass to Justin McCareins. Tennessee took a 7-0 lead in the first quarter on Chris Brown's first career touchdown from six yards out. The Titans held Lewis to 12 yards rushing on seven carries in the first half and outgained Baltimore 108-15 in the first quarter.

Tennessee	. 7	0	7	6	20
Baltimore	. 7	3	0	7	17

TEAM	SCORING PLAY	QTR-LEFT
Titans	C. Brown 6 run (G. Anderson kick)	1-8:54
Ravens	W. Demps 56 interception return (M. Stover kick)	1-6:12
Ravens	M. Stover 43 field goal	2-1:55
Titans	J. McCareins 49 pass from S. McNair (G. Anderson kick)	3-7:59
Titans	G. Anderson 45 field goal	4-9:13
Ravens	T. Heap 35 pass from A. Wright (M. Stover kick)	4-4:30
Titans	G. Anderson 46 field goal	4-0:29

Missed FG: None Attendance: 69,452

	Ravens	Titans
First downs	12	16
3rd-down conversion-att	3-12-25%	6-15-40%
4th-down conversion-att	0-0-0%	0-0-0%
Total yards	255	324
Rushing yards	54	165
Passing yards	201	159
Passes-compInt.	37-20-2	23-14-3
Punts-avg.	8-48,8	6-44.7
Punt return yards	2-2	6-70
Kickoff return yards	4-79	4-61
Fumbles-lost	1-0	0-0
Penalties-yards	8-70	6-55
Field goals made-att	1-1	2-2
Time of possession	24:52	35:08

RUSHING											
TITANS	Att	Yds	Lg	TD	RAVENS	Att	Yds	Lg	TD		
E. George	25	88	13	0	J. Lewis	14	35	8	0		
C. Brown	11	61	16	1	<ul> <li>A. Wright</li> </ul>	2	19	11	0		
S. McNair	4	16	9	0	_						
TOTALS	40	165	16	1	TOTALS	16	54	11	0		
PASSING											

TITANS	Att (	Cmp	Yds	TD-I	RAVENS	Att	Cmp	Yds	TD-I
S. McNair	23	14	159	1-3	A. Wright	37	20	214	1-2
TOTALS	23	12	159	1-3	TOTALS	37	20	214	1-2
RECEIVING									

RECEIVING										
TITANS	Rec	Yds	Lg	TD	RAVENS	Rec	Yds	Lg	TD	
D. Mason	3	28	12	0	T. Taylor	7	82	30	0	
J. McCareins	2	62	49	1	T. Heap	6	80	35	1	
F. Wycheck	2	17	14	0	C. Taylor	2	19	16	0	
E. Kinney	2	12	6	0	T. Jones	2	16	9	0	
E. George	2	9	6	0	J. Lewis	2	4	6	0	
D. Bennett	1	17	17	0	M. Robinson	1	13	13	0	
T. Calico	1	12	12	0						
C. Brown	1	2	2	0						
TOTALS	14	159	49	1	TOTALS	20	214	35	1	

#### **INDIVIDUAL DEFENSE (press box stats)**

**TITANS** – Leading Tackler: K. Bulluck 8-0-8. Sacks: A. Haynesworth 1.0, K. Carter 1. Int.: S. Rolle 1, A. Dyson 1. FF: None. FR: None.

RAVENS – Leading Tackler: R. Lewis 11-6-17. Sacks: None. Int.: W. Demps 1, C. McAlister 1, E. Reed 1. FF: None. FR: None.

## **PLAYOFF GAME SUMMARIES**

AFC DIVISIONAL PLAYOFF GAME - 2003 New England 17, Tennessee 14 January 10, 2004 - Gillette Stadium

NFL co-MVP Steve McNair almost single-handedly took Tennessee downfield in the final minutes. But the man playing with a cracked bone spur in his left ankle saw his final pass fall in and out of the hands of Drew Bennett with 1:45 remaining in a 17-14 playoff loss to the eventual Super Bowl champion New England Patriots. The Titans (13-5) were trying to return to the AFC Championship for the third time in five seasons, and McNair nearly got them there. He tied the game with an 11-yard touchdown pass to Derrick Mason in the third quarter on a drive in which he was a perfect five of five for 59 yards. But the Titans came up just short on the final drive that included a pair of controversial calls against Tennessee. The game-time temperature at kickoff was four degrees with a wind-chill of minus 10. Winds were blowing at 10 mph. It marked the coldest game in both Patriots and Titans history. Rookie running back Chris Brown scored his second career touchdown - and second of the post-season - when he crossed the end zone from five yards out to tie the game at 7 in the first quarter.

Tennessee ......7 New England . . . . . . 7 3

TEAM	SCORING PLAY	QTR-LEFT
Patriots	B. Johnson 41pass from T. Brady (A. Vinatieri kick)	1-10:59
Titans	C. Brown 5 run (G. Anderson kick)	1-7:31
Patriots	A. Smith 1 run (A. Vinatieri kick)	2-13:46
Titans	D. Mason 11 pass from S. McNair (G. Anderson kick)	3-4:14
Patriots	A. Vinatieri 46 yd. field goal	4-4:06

Missed FG: G. Anderson 31B, A. Vinatieri 44WL

Attendance: 68,436

	Patriots	Titans
First downs	18	16
3rd-down conversion-att	7-16-44%	7-13-54%
4th-down conversion-att	2-3-67%	0-1-0%
Total yards	297	284
Rushing yards	96	84
Passing yards	201	200
Passes-compInt.	41-21-0	26-18-1
Punts-avg.	4-27.0	4-34.0
Punt return yards	1-9	0-0
Kickoff return yards	3-48	4-92
Fumbles-lost	1-1	0-0
Penalties-yards	2-14	9-55
Field goals made-att	1-2	0-1
Time of possession	28:02	31:58

RUSHING										
TITANS	Att	Yds	Lg	TD	PATRIOTS	Att	Yds	Lg	TD	
E. George	16	48	9	0	A. Smith	16	69	17	1	
C. Brown	7	35	13	1	K. Faulk	5	22	8	0	
S. McNair	2	11	12	0	T. Brady	5	5	5	0	
F. Wycheck	1	-10	-10	0	L. Centers	1	0	0	0	
TOTALS	26	84	13	1	TOTALS	27	96	17	1	

PASSING										
TITANS	Att	Cmp	Yds	TD-I	PATRIOTS	Att	Cmp	Yds	TD-I	
S. McNair	26	18	210	1-1	T. Brady	41	21	201	1-0	
TOTALS	26	18	210	1-1	TOTALS	41	21	201	1-0	

RECEIVING										
TITANS	Rec	Yds	Lg	TD	PATRIOTS	Rec	Yds	Lg	TD	
D. Mason	7	90	28	1	D. Givens	4	26	8	0	
D. Bennett	3	48	24	0	C. Fauria	3	42	19	0	
J. McCareins	2	21	11	0	K. Faulk	3	31	19	0	
F. Wycheck	2	9	6	0	D. Branch	3	10	6	0	
E. George	2	7	4	0	B. Johnson	2	55	41	1	
T. Calico	1	30	30	0	T. Brown	2	11	7	0	
E. Kinney	1	5	5	0	D. Ward	1	22	22	0	
					L. Centers	1	4	4	0	
					A. Smith	1	1	1	0	
					D. Graham	1	-1	-1	0	
TOTALS	18	210	30	1	TOTALS	21	201	41	1	

#### **INDIVIDUAL DEFENSE (press box stats)**

TITANS - Leading Tackler: P. Sirmon 9-3-12. Sacks: None. Int.: None. FF: K. Carter 1. FR: C Hall 1

PATRIOTS - Leading Tackler: T. Bruschi 5-4-9. Sacks: W. McGinest 2.0, M. Vrabel 1.0. Int.: R. Harrison 1. FF: None. FR: None.

#### AFC WILD CARD - 2007 Chargers 17, Titans 6 January 6, 2008 - Qualcomm Stadium

A pair of Rob Bironas field goals and a defense that held San Diego to 94 first-half yards enabled the Titans to take a 6-0 halftime lead in their first playoff game in four years. But San Diego scored 17 unanswered points in the second half, exploding for 256 yards, in a 17-6 victory at Qualcomm Stadium. Running back LaDainian Tomlinson was held to 42 yards, but got to celebrate the first playoff victory in three tries in his brilliant career. The Titans bottled up Tomlinson, the two-time NFL rushing champion, and dared quarterback Philip Rivers to beat them. The second-year starter did just that, throwing a 25-yard touchdown pass to Vincent Jackson late in the third quarter that gave San Diego its first lead at 10-6. Tomlinson finally found the end zone midway through the fourth quarter on a fourth-down leap over the pile from inside the 1-yard line that survived a video replay. Tennessee's defense dominated in the first half, holding San Diego to just 10 total yards and without a first down in the first quarter.

Tennnessee . . . . . . . 3 3 0 **San Diego** . . . . . . . . 0 0 10

TEAM	SCORING PLAY	QTR-LEFT
Titans	R. Bironas 30 field goal	1- 9:37
Titans	R. Bironas 44 field goal	2- 0:00
Chargers	N. Kaeding 20 field goal	3- 9:41
Chargers	V. Jackson 25 pass from P. Rivers (N. Kaeding kick)	3- 2:35
Chargers	L. Tomlinson 1 run (N. Kaeding kick)	4- 8:45

Missed FG: Kaeding, SD (45WR); Bironas, Tenn. (38WL)

Attendance: 65,640

	Titans	Chargers
First downs	15	17
3rd-down conversion-att	9-16-56%	8-15-53%
4th-down conversion-att	0-0-0%	1-1-100%
Total yards	248	350
Rushing yards	119	68
Passing yards	129	282
Passes-compInt.	29-16-1	30-19-1
Sacked-yards	3-9	1-10
Punts-avg.	5-39.6	4-40.8
Punt return yards	2-15	2-12
Kickoff return yards	4-71	2-40
Fumbles-lost	1-1	1-0
Penalties-yards	6-38	5-53
Field goals made-att	2-3	1-2
Time of possession	27:41	32:19

RUSHING											
TITANS	Att	Yds	Lg	TD	CHARGERS	Att	Yds	Lg	TD		
L. White	19	69	13	0	L. Tomlinson	21	42	12	1		
A. Hall	3	14	11	0	M. Turner	9	28	11	0		
C. Brown	4	13	5	0	P. Rivers	2	-2	-1	0		
V. Young	2	12	9	0							
C. Davis	1	11	11	0							
C. Henry	1	0	0	0							
TOTALS	30	119	13	0	TOTALS	32	68	12	1		

PASSING										
TITANS	Att	Cmp	Yds	TD-I	CHARGERS	Att	Cmp	Yds	TD-I	
V. Young	29	16	138	0-1	P. Rivers	30	19	292	1-1	
TOTALS	29	16	138	0-1	TOTALS	30	19	292	1-1	
	RECEIVING									
TITANS	Rec	Yds	Lq	TD	CHARGERS	Rec	Yds	Lq	TD	
1117(110	1100	ı uə			OHAROLINO	1166	ı uə			
B. Troupe	3	44	26	0	C. Chambers	6	121	39	0	
B. Troupe	3	44	26	0	C. Chambers	6	121	39	0	
B. Troupe E. Moulds	3	44 18	26 10	0	C. Chambers V. Jackson	6 5 3	121 114	39 34	0	

#### INDIVIDUAL DEFENSE

C. Davis

**TOTALS** 

0

1

5 5

39

292

(Opponents - press box stats; Titans - coaching stats)

TITANS - Leading Tackler: K. Bulluck 10-8-2. Sacks: C. Finnegan 1-10. Int.: C. Finnegan 1. FF: C. Finnegan 1. FR: None.

0

0

0

0

19 19

16

-3

16

-3

26

1

1

16 138

CHARGERS - Leading Tackler: S. Phillips 10-9-1. Sacks: S. Merriman 1-4, J. Cesaire 1-3, L. Castillo 1-2. Int.: D. Florence 1. FF: S. Merriman 1. FR: S. Phillips 1.

J. Gage

I White

**TOTALS** 

A Hall

## **PLAYOFF GAME SUMMARIES**

AFC DIVISIONAL GAME - 2008 Titans 10, Ravens 13 Saturday, Jan. 10, 2009 • LP Field

Matt Stover connected on a 43-yard field goal with under a minute to play that proved to the difference as the Ravens defeated the Titans 13-10 in a Divisional Round playoff game at LP Field. Despite being outgained 391-211 in totals yards and gaining nine first downs to Tennessee's 21, Baltimore forced three turnovers, all as the Titans were driving inside the Ravens' 30-yard line. Receiver Justin Gage caught a career-high 10 balls for 135 yards, second in his career only to his 147-yard effort in Jacksonville earlier in the season. The Titans were held without a sack for the first time since Week 8. It marked only the third time all season that the Titans did not force a turnover. Defensively, Tennessee held a Baltimore rushing attack averaging four yards-per-carry to 50 yards on 30 carries. Chris Johnson rushed for 72 yards in the first quarter before leaving the game with an injured ankle.

 Baltimore
 7
 0
 0
 6
 13

 Tennessee
 7
 0
 0
 3
 10

TEAM	SCORING PLAY	QTR-LEFT
Titans	C. Johnson 8 run (R. Bironas kick)	1- 4:38
Ravens	D. Mason 48 pass from J. Flacco (M. Stover kick)	1- 1:20
Ravens	M. Stover 21 field goal	4-14:10
Titans	R. Bironas 27 field goal	4- 4:23
Ravens	M. Stover 43 field goal	4- 0:53

Missed FG: R. Bironas, Tenn. (51WL)

Attendance: 69,143

	Ravens	Titans
First downs	9	21
3rd-down conversion-att	3-13-23%	4-14-29%
4th-down conversion-att	0-0-0%	0-2-0%
Total yards	211	391
Rushing yards	50	116
Passing yards	161	275
Passes-compInt.	22-11-0	42-26-1
Sacked-yards	0-0	1-6
Punts-avg.	8-42.8	4-53.3
Punt return yards	1-29	3-8
Kickoff return yards	1-15	4-104
Fumbles-lost	0-0	5-2
Penalties-yards	8-40	12-89
Field goals made-att	2-2	1-2
Time of possession	25:53	34:07

RUSHING									
RAVENS	Att	Yds	Lg	TD	TITANS	Att	Yds	Lg	TD
W. McGahee	12	32	11	0	C. Johnson	11	72	32	1
L. McClain	12	12	8	0	L. White	15	45	12	0
J. Flacco	5	5	3	0	K. Collins	1	0	0	0
L. Neal	1	1	1	0	Q. Ganther	1	-1	-1	0
TOTALS	30	50	11	0	TOTALS	28	116	32	1

PASSING									
RAVENS	Att	Cmp	Yd	TD-I	TITANS	Att	Cmp	Yd	TD-I
J. Flacco	22	11	161	1-0	K. Collins	42	26	281	0-1
TOTALS	22	11	161	1-0	TOTALS	42	26	281	0-1

RECEIVING									
RAVENS	Rec	Yds	Lg	TD	TITANS	Rec	Yds	Lg	TD
D. Mason	5	78	48	1	J. Gage	10	135	24	0
M. Clayton	2	45	37	0	L. White	4	35	19	0
T. Heap	1	23	23	0	B. Scaife	4	23	14	0
L. Neal	1	7	7	0	J. McCareins	2	24	17	0
D. Wilcox	1	4	4	0	B. Jones	2	16	11	0
W. McGahee	1	4	4	0	<ul> <li>A. Crumpler</li> </ul>	2	9	7	0
					C. Johnson	1	28	28	0
					A. Hall	1	11	11	0
TOTALS	11	161	48	1	TOTALS	26	281	28	0

#### INDIVIDUAL DEFENSE

(Titans - Coaching Stats; Opponents - Press Box Stats)

 $\mbox{TITANS}$  – Leading Tacklers: Bulluck 8-5-3. Sacks: None. Int.: None. FF: None. FR: None.

RAVENS – Leading Tacklers: R. Lewis 11-8-3, B. Scott 11-9-2. Sacks: T. Suggs 1. Int.: S. Rolle 1. FF: Johnson 1, Leonhard 1, Lewis 1. FR: Leonhard 1, Washington 1.