ASCENSION SAINT THOMAS SPORTS PARK | 460 Great Circle Road | Nashville, TN 37228 | 615-565-4100 | TennesseeTitans.com | @Titans

ROBBIE BOHREN Vice President of Football Communications | DWIGHT SPRADLIN Director of Football Communications | JARED PUFFER Associate Director of Football Communications | KAYLEE CONNORS Coordinator of Football Communications

FOR IMMEDIATE RELEASE

DECEMBER 4, 2023



# TITANS TRAVEL TO MIAMI FOR MONDAY NIGHT FOOTBALL



Tennessee Titans (4-8) at Miami Dolphins (9-3)

Monday, Dec. 11, 2023 • 8:15 p.m. EST/7:15 p.m. CST • Hard Rock Stadium • Miami Gardens, Fla. • TV: ESPN & WTVF-5

NASHVILLE — The Tennessee Titans (4-8) travel to South Florida this week for a Monday night showdown with the Miami Dolphins (9-3). Kickoff at Hard Rock Stadium (capacity 64,992) is scheduled for 8:15 p.m. EST/7:15 p.m. CST on Dec. 11.

The two clubs have not met in a primetime game since the 2001 season opener on a Sunday night (Sept. 9), when the Dolphins visited Nissan Stadium and won by a final score of 31-23. The two prior Monday night games between the organizations took place in 1978 and 1979. The Oilers took both of those matchups.



#### THE BROADCAST

This week's game will be nationally televised on ESPN. In Nashville, fans also can watch on WTVF NewsChannel 5. The game will be streamed on ESPN+ and NFL+, which offers access to local games and all primetime games on phones and tablets. More information on ways to watch NFL games can be found here. The broadcast team for Monday night includes play-by-play announcer Chris Fowler, analysts Louis Riddick and Dan Orlovsky, and reporter Laura Rutledge.

The Titans Radio Network and Nashville flagship 104.5 The Zone carry all Titans games across the Mid-South with the "Voice of the Titans" **Mike Keith**, analyst **Dave McGinnis**, sideline reporter **Ramon Foster** and gameday host **Rhett Bryan**. Streaming a available at the <u>Titans Mobile App</u> for listeners in the Nashville market and available everywhere for desktop users.

Additionally, Westwood One Sports will broadcast the game to a national radio audience. Play-by-play announcer **Tom McCarthy** and analyst **Brian Baldinger** have the call.

### TITANS LOOKING TO REBOUND AFTER OVERTIME LOSS

The Titans hosted the division-rival Indianapolis Colts last week and lost in overtime by a final score of 31-28. They marched down field for a go-ahead field goal in the extra period, but the Colts responded with a game-winning touchdown drive. It was the Titans' first defeat of the season at Nissan Stadium.

Running back **Derrick Henry** rushed for 102 yards and two touchdowns in the loss. It was his second consecutive game with a pair of rushing touchdowns. Approaching Monday night, he ranks second in the NFL this season with 841 rushing yards and sixth in the league with eight rushing touchdowns.

Rookie quarterback **Will Levis** started his sixth consecutive game and completed 16 of 33 passes for 224 yards with one touchdown. It was his third consecutive game without throwing an interception. On the season, he is 107-of-185 passing for 1,266 yards with seven touchdowns and two interceptions.

Levis' touchdown pass against the Colts was a three-yarder to **DeAndre Hopkins**, who improved his season totals to 50 receptions for 774 yards and five touchdowns. He leads the team in all three categories. Last week he also became the fifth NFL player to record 900 receptions (903), 12,000 receiving yards (12,072) and 75 receiving touchdowns (76) within his first 11 seasons. This week he can record his 158th consecutive game with a reception, which would tie **Marshall Faulk** for the third-longest streak in NFL history to begin a career, trailing only **Marvin Harrison** (190) and **Keyshawn Johnson** (167).

### THE DOLPHINS

This week marks Miami's first of three consecutive home games. Last week they traveled to Washington and defeated the Commanders 45-15. **Tua Tagovailoa** completed two touchdown passes to **Tyreek Hill**, and rookie running back **De'Von Achane** rushed for a pair of touchdowns in the win.

Dolphins quarterback **Tua Tagovailoa** has started 12 games this season. The fourth-year signal caller is third in the NFL in passing yards (3,457), third in passer rating (106.0) and tied for second in touchdown passes (24) in 2023.

Head coach **Mike McDaniel** is in his second campaign with the Dolphins. In 2022, the former San Francisco 49ers offensive coordinator led the Dolphins to a 9-8 record and a playoff berth. His 2023 team is in command of the AFC East, three games ahead of the 6-6 Buffalo Bills, who are in second place. The Dolphins own the NFL's top-ranked overall offense and the sixth-ranked overall defense.

# **2023 TITANS SCHEDULE**

### **REGULAR SEASON**

|         |       |                           | Result/   |          |
|---------|-------|---------------------------|-----------|----------|
| Day     | Date  | Opponent                  | Kickoff   | Score/TV |
| Sun     | 9/10  | at New Orleans            | L         | 15-16    |
| Sun     | 9/17  | L.A. CHARGERS             | W (OT)    | 27-24    |
| Sun     | 9/24  | at Cleveland              | L         | 3-27     |
| Sun     | 10/1  | CINCINNATI                | W         | 27-3     |
| Sun     | 10/8  | at Indianapolis           | L         | 16-23    |
| Sun     | 10/15 | <b>BALTIMORE</b> (London) | L         | 16-24    |
| Sun     | 10/22 | BYE                       |           |          |
| Sun     | 10/29 | ATLANTA                   | W         | 28-23    |
| Thu     | 11/2  | at Pittsburgh             | L         | 16-20    |
| Sun     | 11/12 | at Tampa Bay              | L         | 6-20     |
| Sun     | 11/19 | at Jacksonville           | L         | 14-34    |
| Sun     | 11/26 | CAROLINA                  | W         | 17-10    |
| Sun     | 12/3  | INDIANAPOLIS              | L (OT)    | 28-31    |
| Mon     | 12/11 | at Miami                  | 7:15 p.m. | ESPN     |
| Sun     | 12/17 | HOUSTON                   | Noon      | CBS      |
| Sun     | 12/24 | SEATTLE                   | Noon*     | CBS      |
| Sun     | 12/31 | at Houston                | Noon*     | FOX      |
| Sat/Sun | 1/6-7 | JACKSONVILLE              | TBD       | TBD      |
|         |       |                           |           |          |

All kickoff times Central

# **AFC SOUTH STANDINGS**

| TEAM                 | W | L | T | PCT  | CONF  | DIV   |  |
|----------------------|---|---|---|------|-------|-------|--|
| Jacksonville Jaguars | 8 | 3 | 0 | .727 | 6-2-0 | 4-1-0 |  |
| Indianapolis Colts   | 7 | 5 | 0 | .583 | 5-3-0 | 3-2-0 |  |
| Houston Texans       | 7 | 5 | 0 | .583 | 4-3-0 | 1-2-0 |  |
| Tennessee Titans     | 4 | 8 | 0 | .333 | 2-6-0 | 0-3-0 |  |

<u>LAST WEEK:</u> IND 31 at TEN 28 (OT), DEN 17 at HOU 22, CIN at JAX (Mon 7:15)

THIS WEEK (CT): IND at CIN (Sun 12:00), JAX at CLE (Sun 12:00), HOU at NYJ (Sun 12:00), TEN at MIA (Mon 7:15)

NEXT WEEK (CT): PIT at IND (Sat 3:30), HOU at TEN (Sun 1:00), BAL at JAX (Sun 7:20)

<sup>\*</sup> Time, TV subject to change

# **GAME INFORMATION**

 Date of Game
 Monday, Dec. 11, 2023

 Kickoff Time
 8:15 p.m. EST/7:15 p.m. CST

Venue ...... Hard Rock Stadium
Location ...... Miami Gardens, Fla.

Surface . . . . . Natural grass Capacity . . . . . . . 64,992

# Visiting Team.....Tennessee Titans (4-8)

 Website.
 www.TennesseeTitans.com

 Media Guide.
 www.TennesseeTitans.com/Media

 Franchise since.
 1960 (1960-96 Houston Oilers; 1997-98

Tennessee Oilers)

Ownership . . . . . . . . . . . Amy Adams Strunk (Controlling Owner/

Co-Chairman, Board of Directors); Kenneth S. Adams, IV (Board of Directors Co-Chair); Barclay Adams;

Susan Lewis

President/CEO . . . . . . Burke Nihill

**Head Coach** . . . . . . Mike Vrabel (since 2018) **General Manager** . . . . . Ran Carthon (since 2023)

**Defensive Coordinator** . . . . . Shane Bowen **Offensive Coordinator** . . . . . Tim Kelly

**2023 NFL Offensive Rank** . . . . . 26 (Total), 17 (Rush), 27 (Pass) **2023 NFL Defensive Rank** . . . . 17 (Total), 13 (Rush), 22 (Pass)

# Home Team ..... Miami Dolphins (9-3)

Website..... www.miamidolphins.com

General Partner . . . . . . Stephen M. Ross Vice Chairman/Partner . . . . . Bruce Beal Vice Chairman/President/CEO . . Tom Garfinkel

General Manager . . . . . Chris Grier (since 2016)

Head Coach . . . . . . Mike McDaniel (since 2022)

Offensive Coordinator. . . . . Frank Smith

Special Teams Coordinator . . . . Danny Crossman

Defensive Coordinator . . . . Vic Fangio

**2023 NFL Offensive Rank** . . . . . 1 (Total), 2 (Rush), 1 (Pass) **2023 NFL Defensive Rank** . . . . 6 (Total), 8 (Rush), 9 (Pass)

# Referee.....Adrian Hill

# Television.....ESPN

In Nashville . . . . . . . . . . WTVF NewsChannel 5

Mobile . . . . . . . . . . . . . ESPN+, NFL+

\* Subscription required.

Play-by-PlayChris FowlerAnalystDan OrlovskyAnalystLouis RiddickReporterLaura Rutledge

### Radio . . . . . . . . . . . . Titans Radio Network

Flagship ...... WGFX 104.5 FM-The Zone

Satellite Radio . . . . . . . Sirius 158, XM 226, Sirius XM 226,

Internet 830, siriusxm.us/TitansSXM

 Play-by-Play
 Mike Keith

 Analyst
 Dave McGinnis

 Gameday Host
 Rhett Bryan

 Reporter
 Ramon Foster

Halftime ...... Nolensville High School Band

# National Radio . . . . . . . . . Westwood One Sports

Play-by-PlayTom McCarthyAnalystBrian Baldinger





Page 2

# **SERIES AT A GLANCE**

- Overall series (regular & postseason): Dolphins lead 21-18
- Regular season series: Dolphins lead 21-17
- Postseason series: Titans lead 1-0
- > Total points: Titans 746, Dolphins 722
- > Current streak: One win by Titans
- > Titans at home vs. Dolphins: 9-8
- Titans on road vs. Dolphins: 9-13 (including 1-0 in playoffs)
- Longest winning streak by Titans: 3 (1967-68, 1978-79)
- Longest losing streak by Titans: 5 (1992-2001)
- Titans vs. Dolphins at Nissan Stadium: 3-2
- Last time at Nissan Stadium: Dolphins 3 at TITANS 34 (1-2-22)
- Titans vs. Dolphins at Hard Rock Stadium: 4-8
- > Last time at Hard Rock Stadium: Titans 20 at DOLPHINS 27 (9-9-18)
- First time: DOLPHINS 20 at Oilers 13 (10-23-66)
- Mike Vrabel's record vs. Dolphins: 1-1
- Mike McDaniel's record vs. Titans: 0-0
- > Mike Vrabel's record vs. Mike McDaniel: 0-0

# A TITANS VICTORY WOULD ...

- Give the Titans an all-time record of 26-19 on Monday Night Football.
- Give the Titans nine wins in a span of 12 games on Monday Night Football.
- Improve the Titans' all-time record against the Dolphins to 18-22, including regular season and playoffs.
- Improve Mike Vrabel's career record to 55-45 as a head coach, including regular season and playoffs.
- > Improve rookie QB Will Levis' starting record to 3-4.



# **QUICK CLICKS**

From Last Week's Game

**Game Center** 

**Gamebook (PDF)** 

**Watch Highlights** 

Postgame Press Conference Video: Mike Vrabel

Jim Wyatt: Six Things That Stood Out

**Game Photos** 

### **Titans Information**

New Stadium Information
Titans 2023 Media Guide
Titans Tickets

Titans in the Community

**Nissan Stadium Information** 

**Titans Podcasts** 

### **SERIES HISTORY**

This week the Titans and Dolphins will renew a rivalry that began in 1966, when the Dolphins entered the American Football League. The Titans are 18-21 all-time against Miami, including a playoff victory in 1978.

The most recent meeting between the Titans and Dolphins was Jan. 2, 2022 at Nissan Stadium. Using 132 rushing yards and a touchdown by running back **D'Onta Foreman**, the Titans never trailed in the contest and won by a final score of 34-3. The victory secured the Titans' second consecutive AFC South title.

The last time the teams met in South Florida ended as the longest game in NFL history. On Sept. 9, 2018, two lightning delays turned the season opener at Hard Rock Stadium into a 7-hour, 8-minute affair that Miami, led by then-Dolphins quarterback **Ryan Tannehill**, ultimately won 27-20.

It was not the first Titans-Dolphins game significantly impacted by a weather event. On Sept. 11, 2004, another season opener between the clubs was played in South Florida on Saturday, a day early due to the approaching Hurricane Ivan. The Titans won that day by a final score of 17-7.

Eight of the last 11 regular season meetings have been played at Hard Rock Stadium, beginning with the 2004 season opener. The last time the Titans won at Miami was Oct. 9, 2016, when **Marcus Mariota** passed for three touchdowns and added a rushing score in a 30-17 win.

The Dolphins began play in 1966 as the AFL's first expansion franchise. Playing the Dolphins twice a year from 1966-69, the Oilers won five of eight games before 1970, when the Oilers moved to the newly-formed AFC Central Division and the Dolphins began play in the AFC East.

The teams have met in the postseason just once. In 1978, the Oilers defeated the Dolphins 17-9 at the Orange Bowl for Houston's first playoff win since 1961. The Oilers continued their postseason play on the road, winning at New England before falling to Pittsburgh in the AFC Championship Game.

Earlier in the 1978 season, the Oilers and the Dolphins were featured in a memorable Monday Night game, a 35-30 Oilers win that included four rushing touchdowns by **Earl Campbell**.

# **MOST RECENT MATCHUPS**

# 2016 Week 5 • Oct. 9, 2016 • TITANS 30 at Dolphins 17

The Titans rush for 235 yards on 41 carries, including 121 rushing yards from DeMarco Murray and 60 from Marcus Mariota ... Mariota passes for three touchdowns and rushes for another score ... The Titans sack Ryan Tannehill six times—two each for Derrick Morgan, Brian Orakpo and Jurrell Casey ... Jason McCourty and Daimion Stafford record interceptions, while the Titans do not turn the ball over ... The Dolphins score on a 74-yard punt return by Jakeem Grant ... The Titans record a time of possession of 36:44.

### 2017 Week 5 • Oct. 8, 2017 • Titans 10 at DOLPHINS 16

Matt Cassel starts for an injured Marcus Mariota (hamstring) and throws a touchdown pass to tight end Phillip Supernaw ... The Dolphins defense records six sacks ... Each team commits two turnovers ... Jay Cutler completes a game-winning, six-yard touchdown pass to receiver Jarvis Landry in the fourth quarter ... The Dolphins also score on a 38-yard fumble recovery by safety Reshad Jones.

#### 2018 Week 1 • Sept. 9, 2018 • Titans 20 at DOLPHINS 27

With two delays during the game due to lightning, the 7-hour, 8-minute contest is the longest in NFL history ... Miami's Ryan Tannehill completes two touchdown passes to Kenny Stills, including a 75-yarder ... Each team has a kickoff return touchdown in the fourth quarter, including Darius Jennings (94 yards) for the Titans ... The Titans lose Marcus Mariota, Taylor Lewan and Delanie Walker with injuries ... Reshad Jones notches two of the Dolphins' three interceptions.

### 2021 Week 17 • Jan. 2, 2022 • Dolphins 3 at TITANS 34

The Titans never trail and limit the Dolphins to a field goal in the second quarter, clinching the AFC South title on a 36-degree, rainy afternoon at Nissan Stadium ... The Titans defense forces two turnovers, registers four sacks and never allows the Dolphins inside the red zone ... D'Onta Foreman rushes for a career-high 132 yards on 26 carries, including a 21-yard touchdown, as the Titans total 198 rushing yards ... Ryan Tannehill passes for 120 yards, including touchdown connections with tight ends Geoff Swaim and Anthony Firkser ... Dolphins quarterback Tua Tagovailoa is 18-of-38 passing for 205 yards with an interception.

# **ALL-TIME SERIES RESULTS**

# TITANS vs. DOLPHINS Dolphins lead 21-18, including playoffs

| Dolphino lead El To, meldanig playono |      |     |           |          |      |     |          |
|---------------------------------------|------|-----|-----------|----------|------|-----|----------|
| Date                                  | Site | W/L | Score     | Date     | Site | W/L | Score    |
| 10-23-66                              | Hou  | L   | 13-20     | 10-1-89  | Hou  | W   | 39-7     |
| 12-18-66                              | Mia  | L   | 28-29     | 10-20-91 | Mia  | W   | 17-13    |
| 12-3-67                               | Hou  | W   | 17-14     | 11-22-92 | Mia  | L   | 16-19    |
| 12-23-67                              | Mia  | W   | 41-10     | 11-17-96 | Hou  | L   | 20-23    |
| 9-14-68                               | Mia  | W   | 24-10     | 9-7-97   | Mia  | L   | 13-16 OT |
| 10-6-68                               | Hou  | L   | 7-24      | 11-7-99  | Mia  | L   | 0-17     |
| 9-28-69                               | Hou  | W   | 22-10     | 9-9-01   | Ten  | L   | 23-31    |
| 11-23-69                              | Mia  | W   | 32-7      | 11-9-03  | Ten  | W   | 31-7     |
| 9-27-70                               | Hou  | L   | 10-20     | 9-11-04  | Mia  | W   | 17-7     |
| 9-24-72                               | Mia  | L   | 13-34     | 12-24-05 | Mia  | L   | 10-24    |
| 11-16-75                              | Hou  | W   | 20-19     | 9-24-06  | Mia  | L   | 10-13    |
| 10-2-77                               | Mia  | L   | 7-27      | 12-20-09 | Ten  | W   | 27-24 OT |
| 11-20-78                              | Hou  | W   | 35-30     | 11-14-10 | Mia  | L   | 17-29    |
| 12-24-78                              | Mia  | W 1 | 17-9 (WC) | 11-11-12 | Mia  | W   | 37-3     |
| 11-5-79                               | Mia  | W   | 9-6       | 10-18-15 | Ten  | L   | 10-38    |
| 9-20-81                               | Hou  | L   | 10-16     | 10-9-16  | Mia  | W   | 30-17    |
| 12-4-83                               | Hou  | L   | 17-24     | 10-8-17  | Mia  | L   | 10-16    |
| 10-14-84                              | Mia  | L   | 10-28     | 9-9-18   | Mia  | L   | 20-27    |
| 9-8-85                                | Hou  | W   | 26-23     | 1-2-22   | Ten  | W   | 34-3     |
| 11-2-86                               | Mia  | L   | 7-28      |          |      |     |          |



# WHAT TO LOOK FOR THIS WEEK

#### **HEAD COACH MIKE VRABEL**

Scheduled to coach his 100th game, including playoffs, since joining the Titans in 2018. He will join **Jeff Fisher** (273 games) as the only head coaches in franchise history to reach 100 career games.

#### **DL DENICO AUTRY**

Enters the game with nine sacks in 2023, which ties his career high (2018 and 2021). He will establish a new career high with a half sack. With one sack, he will register the team's 11th double-digit sack season in its "Titans era" (1999–present) and the first since Harold Landry III in 2021 (12).

### K NICK FOLK

- Enters the game with an all-time NFL-record streak of 75 consecutive field goals made on attempts from less than 40 yards.
- Needs nine points (91 entering the game) for his 11th career season and fourth consecutive season with at least 100 points.

### **RB DERRICK HENRY**

- Can record his 41st total 100-yard rushing game, including regular season (38) and playoffs (three). He would surpass Earl Campbell (40) for the most such games in franchise history. His 38th such regularseason game would be only one game behind only Campbell (39) for the franchise record.
- With six career 200-yard rushing games, he needs one more to surpass Adrian Peterson (six) and O.J. Simpson (six) for the most such games all-time
- Enters the game with 86 career rushing touchdowns, tied with Priest Holmes (86) for 15th place in NFL history. Eric Dickerson (90) and Curtis Martin (90) are the next two players directly in front of Henry on the all-time list, tied for 13th place.
- Needs 159 rushing yards (841 entering the game) to record his fifth career 1,000-yard rushing season.
- Can register his seventh game of 2023 with 100 or more scrimmage yards and his 49th career game (regular season) with 100-plus scrimmage yards. In franchise history, only Eddie George (54) has more.
- Needs two rushing touchdowns (eight entering the game) to become the third player in NFL history to record 10 or more rushing touchdowns in six consecutive seasons, joining LaDainian Tomlinson (nine seasons) and Adrian Peterson (seven).
- Two rushing touchdowns would give him three consecutive games with multiple touchdowns. It would tie the longest such streak of his career (Sept. 27–Oct. 18, 2020).

### WR Deandre Hopkins

- Can extend his active streak to 158 consecutive games with a reception—every game he has played since he entered the NFL. He would tie Marshall Faulk (158) for the third-longest such streak to begin a career in NFL history behind only Marvin Harrison (190 consecutive games) and Keyshawn Johnson (167).
- Can register his 42nd career 100-yard receiving game and his third 100-yard game as a member of the Titans.
- Enters the week with five touchdown catches in his last six games.

### **OLB HAROLD LANDRY III**

With 36.5 career sacks, he needs two more sacks to tie Kyle Vanden Bosch for 11th place on the team's all-time sack list. He would tie Vanden Bosch for the organization's seventh-best total since individual sacks became an official NFL statistic in 1982.

### **QB WILL LEVIS**

- Can become the fourth rookie quarterback in franchise history to start at least seven games, joining Dan Pastorini (eight starts in 1971), Vince Young (13 starts in 2006) and Marcus Mariota (12 starts in 2015).
- With a win, he will be the franchise's first rookie starting quarterback to win a primetime game since the 1970 AFL-NFL merger.

# NOTABLE PERFORMANCES VS. THE DOLPHINS

### WR DeANDRE HOPKINS

On 10/25/18 against Miami, Hopkins had six receptions for 82 yards and two touchdowns in the win for the Houston Texans. It was seventh multitouchdown game of his career.

#### S TERRELL EDMUNDS

On 10/22/23 against Miami, Edmunds registered nine tackles as a starting safety in the win for the Philadelphia Eagles.

### K NICK FOLK

- In 21 career games against Miami, Folk is 37 of 45 on field goal attempts and 41 of 42 on extra points for 152 points. The 152 points is the most he has scored against one team.
- On 9/16/07 at Miami, Folk went three for three on field goal attempts and four for four on extra points in the win for the Dallas Cowboys. It was only his second career game.
- On 9/23/12 at Miami, Folk went for three for three on field goal attempts and two for two on extra points. Made a 33-yard field goal in overtime to secure the win for the New York Jets. It was the fourth game-winning kick of his career.

#### **CB KRISTIAN FULTON**

On 1/2/22 against Miami, Fulton led the team with two passes defensed and totaled three tackles.

### **DB ELIJAH MOLDEN**


On 1/2/22 against Miami, Molden had one tackle and one pass defensed. Recorded his first career fumble recovery in the first quarter, recovering the ball at the Miami's 14-yard line which led to a Titans field goal.

#### DT KYLE PEKO

On 1/2/22 against Miami, Peko recorded two tackles and his first career sack as well as his first career forced fumble.

### **QB RYAN TANNEHILL**

On 1/2/22 against Miami, Tannehill completed 13 of 18 passes for 120 yards with no interceptions and two touchdowns for a 127.1 passer rating against his former team. It was his third game of the 2021 season with at least two touchdown passes and the 52nd of his career.



Click to access the 2023 Titans Media Guide

# TITANS-DOLPHINS: THE LAST MEETING



TennesseeTitans.com/Media

# 2021 Week 17: Titans 34, Dolphins 3 Sunday, Jan. 2, 2022 • 12:00 p.m. CT • Nissan Stadium



In Week 17 of the regular season, the Titans secured the AFC South crown for the second consecutive year after hosting the Miami Dolphins and winning by a score of 34-3. It marked the organization's first back-to-back division titles since the Oilers won the first three AFL Eastern Division titles from 1960 to 1962.

Tennessee got on the board in the first quarter with an eight-play scoring drive that began at the Miami 43-yard line. The possession featured a 25-yard pass from QB Ryan Tannehill to WR A.J. Brown on second-and-15, a fourth-down quarterback sneak by Tannehill to keep the chains moving, and a 14-yard carry by RB D'Onta Foreman that gave the Titans a first down at the Miami one-yard line. Ultimately, Tannehill connected with TE Geoff Swaim in the end zone for a one-yard touchdown and a 7-0 lead. On the ensuing Miami possession, Dolphins QB Tua Tagovailoa fumbled the ball and it was recovered by CB Elijah Molden at the Miami 14-yard line. Tennessee capitalized on the turnover as K Randy Bullock tacked on a 23-yard field goal to extend the lead, 10-0.

Later in the second quarter, Miami recorded their lone score of the day as a 10-play possession culminated in a 39-yard field goal by Dolphins K Jason Sanders, 10-3.

However, on the following drive Tennessee replied with another score. Foreman accounted for five carries for 40 yards and one touchdown on the possession, and his 21-yard rushing score put the Titans ahead, 17-3.

The Titans tacked on 17 points in the fourth quarter, registering a touchdown, field goal, and another touchdown on three consecutive offensive series. First, on a five-play drive, Foreman helped move the sticks by taking a direct snap and rushing for 35 yards. Ultimately, Tannehill tossed a 15-yard touchdown to TE **Anthony Firkser**, 24-3. Next, the Titans punted on fourth down, but Miami was called for roughing the kicker which provided a fresh set of downs for Tennessee. The Titans capitalized with a 44-yard field goal by Bullock, 27-3. Lastly, Tagovailoa threw an interception to LB **David Long Jr.**, who gave the offense the ball back at the Miami 38-yard line. RB **Dontrell Hilliard** tacked on a 39-yard rushing score as the Titans sealed their second consecutive AFC South title with a 34-3 home victory over the Dolphins.

| SCORING   |   |    |   |    |       |  |
|-----------|---|----|---|----|-------|--|
|           | 1 | 2  | 3 | 4  | Final |  |
| Miami     | 0 | 3  | 0 | 0  | 3     |  |
| Tennessee | 7 | 10 | 0 | 17 | 34    |  |

| TEAM     | SCORING PLAY  | TIME    |
|----------|---|---------|
| Titans   | G.Swaim 1 yd. pass from R.Tannehill (R.Bullock kick)    | 1-1:24  |
| Titans   | R.Bullock 23 yd. Field Goal                             | 2-14:15 |
| Dolphins | J.Sanders 39 yd. Field Goal                             | 2-9:43  |
| Titans   | D.Foreman 21 yd. run (R.Bullock kick)                   | 2-3:18  |
| Titans   | A.Firkser 15 yd. pass from R.Tannehill (R.Bullock kick) | 4-7:42  |
| Titans   | R.Bullock 44 yd. Field Goal                             | 4-2:58  |
| Titans   | D.Hilliard 39 yd. run (R.Bullock kick)                  | 4-1:53  |
|          |   |         |

Missed FGs: J. Sanders 53CR

Attendance: 69,091 Time of Game: 2:59

Weather: 36°, Cloudy, Wind N 11 mph

Referee: Shawn Smith

CLICK TO WATCH HIGHLIGHTS



### **TEAM STATISTICS**

|                            | Dolphins     | Titans     |
|----------------------------|--------------|------------|
| TOTAL FIRST DOWNS          | 16           | 17         |
| THIRD DOWN EFFICIENCY      | 3-12-25.0% 7 | 7-15-46.7% |
| FOURTH DOWN EFFICIENCY     | 1-3-33.3% 1  | I-1-100.0% |
| TOTAL NET YARDS            | 256          | 308        |
| Plays - Avg.               | 59-4.3       | 59-5.2     |
| NET YARDS RUSHING          | 74           | 198        |
| Rushes - Avg.              | 16-4.6       | 40-5.0     |
| NET YARDS PASSING          | 182          | 110        |
| Sacks - Yards Lost         | 4-23         | 1-10       |
| PASS ATT-COMP-INT          | 39-18-1      | 18-13-0    |
| PUNTS - Avg.               | 4-36.8       | 4-44.3     |
| Net Punting Average        | 29.8         | 40.5       |
| PUNT RETURNS - Yards       | 2-15         | 3-28       |
| KICKOFF RETURNS - Yards    | 2-34         | 1-24       |
| INTERCEPTIONS - Yards      | 0-0          | 1-0        |
| PENALTIES Number and Yards | 5-55         | 6-70       |
| FUMBLES Number and Lost    | 4-1          | 1-0        |
| TOUCHDOWNS                 | 0            | 4          |
| EXTRA POINTS Made-Attempts | 0-0          | 4-4        |
| RED ZONE EFFICIENCY        | 0-0-0%       | 2-3-67%    |
| GOAL TO GO EFFICIENCY      | 0-0-0%       | 1-1-100%   |
| SAFETIES                   | 0            | 0          |
| GIVEAWAYS                  | 2            | 0          |
| TAKEAWAYS                  | 0            | 2          |
| TIME OF POSSESSION         | 26:48        | 33:12      |

| DOLPHI | NS STARTERS  | 3    |     |              | TITA | NS  | STARTERS           |      |     |              |
|--------|--------------|------|-----|--------------|------|-----|--------------------|------|-----|--------------|
| OFFENS | SE           | DEFE | NSE |              | OFF  | ENS | E                  | DEFE | NSE |              |
| WR 11  | D.Parker     | DT   | 92  | Z.Sieler     | WR   | 15  | N.Westbrook-Ikhine | NT   | 90  | N.Jones      |
| TE 81  | D.Smythe     | DL   | 91  | E.Ogbah      | TE   | 85  | M.Pruitt           | DT   | 98  | J.Simmons    |
| LT 74  | L.Eichenberg | NT   | 98  | R.Davis      | TE   | 87  | G.Swaim            | OLB  | 58  | H.Landry     |
| LG 73  | A.Jackson    | DL   | 94  | C.Wilkins    | LT   | 77  | T.Lewan            | OLB  | 48  | B.Dupree     |
| C 63   | M.Deiter     | LB   | 55  | J.Baker      | LG   | 76  | R.Saffold          | ILB  | 54  | R.Evans      |
| RG 68  | R.Hunt       | LB   | 52  | E.Roberts    | С    | 60  | B.Jones            | LB   | 41  | Z.Cunningham |
| RT 77  | J.Davis      | LB   | 43  | A.Van Ginkel | RG   | 64  | N.Davis            | CB   | 26  | K.Fulton     |
| WR 87  | I.Ford       | CB   | 24  | By.Jones     | RT   | 72  | D.Quessenberry     | CB   | 20  | J.Jenkins    |
| WR 17  | J.Waddle     | CB   | 25  | X.Howard     | WR   | 11  | A.Brown            | DB   | 24  | E.Molden     |
| QB 1   | T.Tagovailoa | S    | 29  | Br.Jones     | QB   | 17  | R.Tannehill        | S    | 31  | K.Byard      |
| RB 28  | D.Johnson    | S    | 8   | J.Holland    | RB   | 40  | D.Hilliard         | S    | 37  | A.Hooker     |

### DOLPHINS INDIVIDUAL STATISTICS

| Rushing   |     | Att                        | Yds                                  | Avg   |    | Lg                                   | TD                         |
|---|-----|----------------------------|--------------------------------------|---|----|--------------------------------------|----------------------------|
| D.Johnson   |     | 7                          | 49                                   | 7.0   |    | 16                                   | 0                          |
| M.Gaskin  |     | 5                          | 23                                   | 4.6   |    | 8                                    | 0                          |
| P.Lindsay   |     | 2                          | 1                                    | 0.5   |    | 1                                    | 0                          |
| T.Tagovailoa  |     | 2                          | 1                                    | 0.5   |    | 1                                    | 0                          |
| Total   |     | 16                         | 74                                   | 4.6   |    | 16                                   | 0                          |
| Passing   | Att | Cmp                        | Yds                                  | TD  | Lg | IN                                   | Rt                         |
| T.Tagovailoa  | 38  | 18                         | 205                                  | 0   | 45 | 1                                    | 53.1                       |
| M.Gesicki   | 1   | 0                          | 0                                    | 0   | 0  | 0                                    | 39.6                       |
| Total   | 39  | 18                         | 205                                  | 0   | 45 | 1                                    | 51.8                       |
|   |     |                            |                                      |   |    |                                      |                            |
| Receiving   |     | No                         | Yds                                  | Avg   |    | Lg                                   | TD                         |
| Receiving<br>M.Gesicki  |     | <u>No</u><br>4             | <b>Yds</b> 51                        | <b>Avg</b> 12.8                                   |    | <b>Lg</b><br>15                      | <b>TD</b> 0                |
|   |     | _                          |                                      |   |    |                                      |                            |
| M.Gesicki   |     | 4                          | 51                                   | 12.8  |    | 15                                   | 0                          |
| M.Gesicki<br>D.Parker   |     | 4                          | 51<br>46                             | 12.8<br>11.5                                      |    | 15<br>20                             | 0                          |
| M.Gesicki<br>D.Parker<br>J.Waddle   |     | 4<br>4<br>3<br>3<br>2      | 51<br>46<br>47                       | 12.8<br>11.5<br>15.7                              |    | 15<br>20<br>45                       | 0<br>0<br>0                |
| M.Gesicki<br>D.Parker<br>J.Waddle<br>D.Smythe                                     |     | 4<br>4<br>3<br>3           | 51<br>46<br>47<br>37                 | 12.8<br>11.5<br>15.7<br>12.3                      |    | 15<br>20<br>45<br>21                 | 0<br>0<br>0<br>0           |
| M.Gesicki<br>D.Parker<br>J.Waddle<br>D.Smythe<br>D.Johnson                        |     | 4<br>4<br>3<br>3<br>2      | 51<br>46<br>47<br>37<br>16           | 12.8<br>11.5<br>15.7<br>12.3<br>8.0               |    | 15<br>20<br>45<br>21<br>10           | 0<br>0<br>0<br>0           |
| M.Gesicki<br>D.Parker<br>J.Waddle<br>D.Smythe<br>D.Johnson<br>P.Lindsay           |     | 4<br>4<br>3<br>3<br>2<br>1 | 51<br>46<br>47<br>37<br>16<br>8      | 12.8<br>11.5<br>15.7<br>12.3<br>8.0<br>8.0        |    | 15<br>20<br>45<br>21<br>10<br>8      | 0<br>0<br>0<br>0<br>0      |
| M.Gesicki<br>D.Parker<br>J.Waddle<br>D.Smythe<br>D.Johnson<br>P.Lindsay<br>I.Ford |     | 4<br>4<br>3<br>3<br>2<br>1 | 51<br>46<br>47<br>37<br>16<br>8<br>0 | 12.8<br>11.5<br>15.7<br>12.3<br>8.0<br>8.0<br>0.0 |    | 15<br>20<br>45<br>21<br>10<br>8<br>0 | 0<br>0<br>0<br>0<br>0<br>0 |

### **Leading Tacklers (Press Box Totals)**

C. Wilkins 11-6-5; E. Roberts 8-5-3; Z. Sieler 8-4-4

Sacks: J. Baker 1 FF: None FR: None

### TITANS INDIVIDUAL STATISTICS

| Rushing                                       | Att              | Yds                 | Avg                        | Lg                       | TD               |
|---|------------------|---------------------|----------------------------|--------------------------|------------------|
| D.Foreman                                     | 26               | 132                 | 5.1                        | 35                       | 1                |
| D.Hilliard                                    | 8                | 45                  | 5.6                        | 39                       | 1                |
| J.McNichols                                   | 2                | 14                  | 7.0                        | 12                       | 0                |
| R.Tannehill                                   | 4                | 7                   | 1.8                        | 5                        | 0                |
| Total   | 40               | 198                 | 5.0                        | 39                       | 2                |
| Passing                                       | Att Cr           | np Yds              | TD                         | Lg IN                    | Rt               |
| R.Tannehill                                   | 18               | 13 120              | 2                          | 28 01                    | 27.1             |
| Total   | 18               | 13 120              | 2                          | 28 01                    | 27.1             |
|   |                  |                     |                            |                          |                  |
| Receiving                                     | No               | Yds                 | Avg                        | Lq                       | TD               |
| Receiving D.Hilliard                          | <b>No</b> 3      | <b>Yds</b> 33       | <b>Avg</b> 11.0            | <b>Lg</b>                | <b>TD</b> 0      |
|   |                  |                     |                            |                          |                  |
| D.Hilliard                                    | 3                | 33                  | 11.0                       | 28                       | 0                |
| D.Hilliard<br>A.Firkser                       | 3                | 33<br>24            | 11.0<br>8.0                | 28<br>15<br>5            | 0                |
| D.Hilliard<br>A.Firkser<br>G.Swaim            | 3<br>3<br>3      | 33<br>24<br>9       | 11.0<br>8.0<br>3.0         | 28<br>15<br>5            | 0<br>1<br>1      |
| D.Hilliard<br>A.Firkser<br>G.Swaim<br>A.Brown | 3<br>3<br>3<br>2 | 33<br>24<br>9<br>41 | 11.0<br>8.0<br>3.0<br>20.5 | 28<br>15<br>5<br>25<br>7 | 0<br>1<br>1<br>0 |

### Leading Tacklers (Press Box Totals)

D.Long

Z. Cunningham 6-4-2; A. Hooker 6-3-3; J. Jenkins

0.0

Sacks: D. Autry 1; H. Landry 1; K. Peko 1; Team 1
FF: K. Peko 1
FR: F Molden 1

# 2023 TALE OF THE TAPE

| 2023 TAL                            | =(0)=         |               | ALPE             |
|-------------------------------------|---------------|---------------|------------------|
| OFFENSE                             | Tenn.         | Miami         | NFL/Avg          |
| GAMES (Won-Lost)                    | 4-8           | 9-3           |                  |
| FIRST DOWNS Rushing                 | 209<br>71     | 266<br>83     | 233.0<br>76.9    |
| Passing                             | 107           | 167           | 133.4            |
| Penalty                             | 31            | 16            | 22.7             |
| YDS GAINED (tot) Avg per Game       | 3505<br>292.1 | 5141<br>428.4 | 3983.0<br>331.9  |
| RUSHING (net)                       | 1307          | 1720          | 1348.4           |
| Avg per Game                        | 108.9         | 143.3         | 112.4            |
| Rushes<br>Yards per Rush            | 307<br>4.3    | 326<br>5.3    | 321.7<br>4.2     |
| PASSING (net)                       | 2198          | 3421          | 2634.6           |
| Avg per Game                        | 183.2         | 285.1         | 219.5            |
| Passes Att.<br>Completed            | 350<br>210    | 405<br>284    | 406.8<br>262.4   |
| Pct Completed                       | 60.0          | 70.1          | 64.5             |
| Yards Gained                        | 2470          | 3527          | 2840.9           |
| Sacked<br>Yards Lost                | 42<br>272     | 18<br>106     | 31.3<br>206.4    |
| Had intercepted                     | 8             | 11            | 9.4              |
| Yards Opp Ret                       | 67            | 263           | 122.8            |
| Opp TDs on Int PUNTS                | 0<br>56       | 3<br>34       | 1.0<br>49.6      |
| Avg Yards                           | 51.7          | 45.2          | 49.6<br>47.3     |
| PUNT RETURNS                        | 31            | 21            | 21.5             |
| Avg Return                          | 8.1<br>0      | 8.6<br>0      | 9.3<br>0.2       |
| Returned for TD KICKOFF RETURNS     | 15            | 11            | 12.1             |
| Avg Return                          | 20.3          | 24.4          | 23.0             |
| Returned for TD                     | 0             | 0             | 0.1              |
| PENALTIES  Yards Penalized          | 78<br>632     | 67<br>542     | 73.0<br>607.5    |
| FUMBLES BY                          | 12            | 20            | 14.3             |
| Fumbles Lost                        | 6             | 8             | 6.8              |
| Opp Fumbles Opp Fum Lost            | 14<br>7       | 11<br>5       | 14.3<br>6.8      |
| POSS. TIME (avg)                    | 29:21         | 30:19         | 30:00            |
| TOUCHDOWNS                          | 20            | 50            | 28.3             |
| Rushing<br>Passing                  | 10<br>10      | 22<br>25      | 10.4<br>16.3     |
| Returns                             | 0             | 3             | 1.7              |
| EXTRA-PT KICKS                      | 19/20         | 48/49         | 97%              |
| 2-PT CONVERSIONS<br>FIELD GOALS/FGA | 0/0<br>24/25  | 0/1<br>12/15  | 54%<br>21/24     |
| POINTS SCORED                       | 213           | 384           | 260.3            |
|                                     |               |               |                  |
| DEFENSE<br>POINTS ALLOWED           | Tenn.<br>255  | Miami<br>266  | NFL/Avg<br>260.3 |
| OPP FIRST DOWNS                     | 232           | 219           | 233.0            |
| Rushing                             | 73            | 78            | 76.9             |
| Passing<br>Penalty                  | 130<br>29     | 123<br>18     | 133.4<br>22.7    |
| OPP YARDS GAINED                    | 4044          | 3602          | 3983.0           |
| Avg per Game                        | 337.0         | 300.2         | 331.9            |
| OPP RUSHING(net) Avg per Game       | 1274<br>106.2 | 1159<br>96.6  | 1348.4<br>112.4  |
| Rushes                              | 346           | 299           | 321.7            |
| Yards per Rush                      | 3.7           | 3.9           | 4.2              |
| OPP PASSING(net) Avg per Game       | 2770<br>230.8 | 2443<br>203.6 | 2634.6<br>219.5  |
| Passes Att.                         | 391           | 401           | 406.8            |
| Completed                           | 263           | 270           | 262.4            |
| Pct Completed<br>Sacked             | 67.3<br>32    | 67.3<br>41    | 64.5<br>31.3     |
| Yards Lost                          | 222           | 274           | 206.4            |
| INTERCEPTED BY                      | 3             | 10            | 9.4              |
| Yards Returned<br>Returned for TD   | 38<br>0       | 217<br>3      | 122.8<br>1.0     |
| OPP PUNT RETURNS                    |               | 10            | 21.5             |
| Avg return                          | 10.7          | 7.3           | 9.3              |
| OPP KICKOFF RET Avg return          | 20<br>22.6    | 11<br>30.2    | 12.1<br>23.0     |
| OPP TOUCHDOWNS                      | 22.6          | 30.2<br>32    | 28.3             |
| Rushing                             | 8             | 11            | 10.4             |
| Passing                             | 14<br>1       | 16<br>5       | 16.3             |
| Returns                             |               | •             | 1.7              |

# 2023 SCHEDULE & RESULTS

|  | TA |  |
|--|----|--|
|  | M  |  |
|  |    |  |

| MIAMI    |
|----------|
| Dalphins |
|          |

Page 6

| Date  | Opponent           | W/L    | Score | Date  |
|-------|--------------------|--------|-------|-------|
| 09/10 | at New Orleans     | L      | 15-16 | 09/10 |
| 09/17 | L.A. Chargers      | W (OT) | 27-24 | 09/17 |
| 09/24 | at Cleveland       | L      | 3-27  | 09/24 |
| 10/01 | Cincinnati         | W      | 27-3  | 10/01 |
| 10/08 | at Indianapolis    | L      | 16-23 | 10/08 |
| 10/15 | Baltimore (London) | L      | 16-24 | 10/15 |
| 10/29 | Atlanta            | W      | 28-23 | 10/22 |
| 11/02 | at Pittsburgh      | L      | 16-20 | 10/29 |
| 11/12 | at Tampa Bay       | L      | 6-20  | 11/05 |
| 11/19 | at Jacksonville    | L      | 14-34 | 11/19 |
| 11/26 | Carolina           | W      | 17-10 | 11/24 |
| 12/03 | Indianapolis       | L (OT) | 28-31 | 12/03 |
| 12/11 | at Miami           |        |       | 12/11 |
| 12/17 | Houston            |        |       | 12/17 |
| 12/24 | Seattle            |        |       | 12/24 |
| 12/31 | at Houston         |        |       | 12/31 |
| TBD   | Jacksonville       |        |       | 01/07 |

|       | REGULAR SEA      | SON |       |
|-------|------------------|-----|-------|
| Date  | Opponent         | W/L | Score |
| 09/10 | at L.A. Chargers | W   | 36-34 |
| 09/17 | at New England   | W   | 24-17 |
| 09/24 | Denver           | W   | 70-20 |
| 10/01 | at Buffalo       | L   | 20-48 |
| 10/08 | N.Y. Giants      | W   | 31-16 |
| 10/15 | Carolina         | W   | 42-21 |
| 10/22 | at Philadelphia  | L   | 17-31 |
| 10/29 | New England      | W   | 31-17 |
| 11/05 | at Kansas City   | L   | 14-21 |
| 11/19 | Las Vegas        | W   | 20-13 |
| 11/24 | at N.Y. Jets     | W   | 34-13 |
| 12/03 | at Washington    | W   | 45-15 |
| 12/11 | Tennessee        |     |       |
| 12/17 | N.Y. Jets        |     |       |
| 12/24 | Dallas           |     |       |
| 12/31 | at Baltimore     |     |       |
| 01/07 | Buffalo          |     |       |

**ck/Lost Rtg** 19/107 86.9 19/135 71.9

17/99 106.0

| TBD                | Jacksonville               |          |                |              | 01/0         |             | Buffalo   |          |          |           |
|--------------------|----------------------------|----------|----------------|--------------|--------------|-------------|-----------|----------|----------|-----------|
| 2                  | 023 REGI                   | JLA      | R SE           | ASO          | N IN         | DIV         | IDU       | ALI      | .EA      | DERS      |
| Passing            |                            | Att      | Cmp            | Yds          | Pct          | Y/Att       | TD        | Int      | Lq       | Sack/Lost |
| Titans             | W. Levis                   | 185      | 107            | 1,266        | 57.8         | 6.8         | 7         | 2        | 61t      | 19/107    |
|                    | R. Tannehill               | 158      | 98             | 1,128        | 62.0         | 7.1         | 2         | 6        | 70       | 19/135    |
| <b>Dolphins</b>    | T. Tagovailoa              | 401      | 281            | 3,457        | 70.1         | 8.6         | 24        | 10       | 78t      | 17/99 1   |
| -                  |                            |          |                |              |              |             |           |          |          |           |
| Rushing            |                            | No.      | Yds            | Avg          | Long         | TD          |           |          |          |           |
| Titans             | D. Henry                   | 197      | 841            | 4.3          | 63           | 8           |           |          |          |           |
|                    | T. Spears                  | 66       | 329            | 5.0          | 23           | 1           |           |          |          |           |
| Dolphins           | R. Mostert                 | 162      | 828            | 5.1          | 49           | 14          |           |          |          |           |
|                    | D. Achane                  | 56       | 534            | 9.5          | 76t          | 7           |           |          |          |           |
|                    |                            |          |                |              |              |             |           |          |          |           |
| Receiving          |                            | No.      | Yds            |              | Long         | <u>TD</u>   |           |          |          |           |
| Titans             | D. Hopkins<br>C. Okonkwo   | 50<br>35 | 774<br>313     | 15.5<br>8.9  | 61t<br>39    | 5<br>0      |           |          |          |           |
|                    | T. Spears                  | 33       | 192            | 5.8          | 48           | 0           |           |          |          |           |
|                    | N. Westbrook-lkh           |          | 309            | 12.4         | 33t          | 3           |           |          |          |           |
|                    | D. Henry                   | 22       | 185            | 8.4          | 46           | 0           |           |          |          |           |
| Dolphins           | T. Hill                    | 93       | 1,481          | 15.9         | 78t          | 12          |           |          |          |           |
| Doipinio           | J. Waddle                  | 57       | 743            | 13.0         | 35           | 3           |           |          |          |           |
|                    | R. Mostert                 | 21       | 166            | 7.9          | 22           | 2           |           |          |          |           |
|                    | B. Berrios                 | 20       | 194            | 9.7          | 22           | 1           |           |          |          |           |
|                    |                            |          |                |              |              |             |           |          |          |           |
| Interception       | ons                        | No.      | Yds            | Avg          | Long         | TD          |           |          |          |           |
| Titans             | (three tied)               | 1        |                |              |              |             |           |          |          |           |
| Dolphins           | J. Ramsey                  | 3        | 52             | 17.3         | 49           | 0           |           |          |          |           |
|                    |                            |          |                |              |              |             |           |          | _        |           |
| Punting            | D. Ctamahawa               | No.      | Yds            | Avg          | Net 12.0     | <u>TB</u> _ | <u>In</u> | Lg_      | <u>B</u> |           |
| Titans<br>Dolphins | R. Stonehouse<br>J. Bailey | ÷ 53     | 2,812<br>1,538 | 53.1<br>45.2 | 43.9<br>41.9 | 10<br>2     | 28<br>12  | 74<br>66 | 1        |           |
| Doipiniis          | J. Dalley                  | 34       | 1,550          | 45.2         | 41.5         | 2           | 12        | 00       | U        |           |
| Punt Retu          | rns                        | No.      | FC             | Yds          | Avg          | Lg          | TD        |          |          |           |
| Titans             | E. Garror                  | 17       | 4              | 129          | 7.6          | 15          | 0         |          |          |           |
| <b>Dolphins</b>    | B. Berrios                 | 17       | 19             | 150          | 8.8          | 19          | 0         |          |          |           |
| •                  |                            |          |                |              |              |             |           |          |          |           |
| Kickoff Re         | eturns                     | No.      | Yds            | Avg          | Lg           | TD          |           |          |          |           |
| Titans             | T. Spears                  | 13       | 270            | 20.8         | 33           | 0           |           |          |          |           |
| Dolphins           | B. Berrios                 | 11       | 268            | 24.4         | 33           | 0           |           |          |          |           |
|                    |                            |          |                |              |              |             |           |          |          |           |
| Scoring/K          |                            | PAT      | FG             | Pts          |              |             |           |          |          |           |
| Titans             |                            | 19/20    | 24/25          | 91<br>84     |              |             |           |          |          |           |
| Dolphins           | J. Sanders                 | 48/49    | 12/15          | 84           |              |             |           |          |          |           |
| Sacks              |                            | Tot      |                |              |              |             |           |          |          |           |
| Titans             | D. Autry                   | 9.0      |                |              |              |             |           |          |          |           |
| Dolphins           | (four tied)                | 6.5      |                |              |              |             |           |          |          |           |
| 2 <b>-</b> 0       | (                          | 3.0      |                |              |              |             |           |          |          |           |
| Tackles            |                            | Tot      | Solo           | Asst         |              |             |           |          |          |           |
| Titans             | A. Al-Shaair               | 114      | 57             | 57           |              |             |           |          |          |           |
| Dolphins           | David Long Jr.             | 75       | 41             | 34           |              |             |           |          |          |           |
| -                  | _                          |          |                |              |              |             |           |          |          |           |

**ILB** 

**ILB** 

CB

CB

CB S

S

# 🕡 TennesseeTitans.com/Media

# 2023 INDIVIDUAL NFL RANKINGS

(qualifiers only, where applicable)

| Category               | Team     | Player          | Stat  | NFL Rank |
|------------------------|----------|-----------------|-------|----------|
| Passer Rating          | Titans   | Will Levis      | 86.9  | 21       |
|                        | Dolphins | Tua Tagovailoa  | 106.0 | 3        |
| Passing Yards          | Titans   | Will Levis      | 1,266 | 29       |
|                        | Dolphins | Tua Tagovailoa  | 3,457 | 3        |
| Passing TDs            | Titans   | Will Levis      | 7     | 27t      |
|                        | Dolphins | Tua Tagovailoa  | 24    | 2t       |
| Rushing Yards          | Titans   | Derrick Henry   | 841   | 2        |
|                        | Dolphins | Raheem Mostert  | 828   | 3        |
| Rushing Average        | Titans   | Derrick Henry   | 4.27  | 17       |
|                        | Dolphins | Raheem Mostert  | 5.11  | 6        |
| Rushing TDs            | Titans   | Derrick Henry   | 8     | 7        |
|                        | Dolphins | Raheem Mostert  | 14    | 1        |
| Receptions             | Titans   | DeAndre Hopkins | 50    | 40t      |
|                        | Dolphins | Tyreek Hill     | 93    | 2        |
| <b>Receiving Yards</b> | Titans   | DeAndre Hopkins | 774   | 21       |
|                        | Dolphins | Tyreek Hill     | 1,481 | 1        |
| Receiving TDs          | Titans   | DeAndre Hopkins | 5     | 22t      |
|                        | Dolphins | Tyreek Hill     | 12    | 1        |
| Sacks                  | Titans   | Denico Autry    | 9.0   | 13t      |
|                        | Dolphins | (four tied)     | 6.5   | 25t      |
| Interceptions          | Titans   | (three tied)    | 1     | 68t      |
|                        | Dolphins | Jalen Ramsey    | 3     | 8t       |

# **2023 SITUATIONAL RECORDS**

| TENNESSI     | EE TITANS  | MIAMI DOLPHINS |       |  |  |  |
|--------------|------------|----------------|-------|--|--|--|
| Home         | Home 4 - 2 |                | 5 - 0 |  |  |  |
| Away         | 0 - 6      | Away           | 4 - 3 |  |  |  |
| Grass        | 0 - 4      | Grass          | 6 - 2 |  |  |  |
| Turf         | 4 - 4      | Turf           | 3 - 1 |  |  |  |
| AFC          | 2 - 6      | AFC            | 6 - 2 |  |  |  |
| NFC          | 2 - 2      | NFC            | 3 - 1 |  |  |  |
| In Division  | 0 - 3      | In Division    | 3 - 1 |  |  |  |
| Out Division | 4 - 5      | Out Division   | 6 - 2 |  |  |  |
| Indoor       | 0 - 1      | Indoor         | 0 - 0 |  |  |  |
| Outdoor      | 4 - 7      | Outdoor        | 9 - 3 |  |  |  |
| Total        | 4 - 8      | Total          | 9 - 3 |  |  |  |
| September    | 1 - 2      | September      | 3 - 0 |  |  |  |
| October      | 2 - 2      | October        | 3 - 2 |  |  |  |
| November     | 1 - 3      | November       | 2 - 1 |  |  |  |
| December     | 0 - 1      | December       | 1 - 0 |  |  |  |
| Sunday       | 4 - 7      | Sunday         | 8 - 3 |  |  |  |
| Thursday     | 0 - 1      | Friday         | 1 - 0 |  |  |  |

**SINCE 2000, DERRICK HENRY'S 94.7 RUSHING YARDS PER PRIMETIME GAME** IN THE REGULAR **SEASON AND PLAYOFFS LEADS THE NFL** (MIN. 10 GAMES)

# THIS WEEK'S NFL SCHEDULE

**All Times Central** 

| Thursday, Dec. 7  |                       |          |          |
|-------------------|-----------------------|----------|----------|
| New England       | at Pittsburgh         | 7:15 Pri | me Video |
|                   |                       |          |          |
| Sunday, Dec. 10   |                       |          |          |
| Tampa Bay         | at Atlanta            | 12:00    | CBS      |
| Los Angeles Rams  | at Baltimore          | 12:00    | FOX      |
| Detroit           | at Chicago            | 12:00    | FOX      |
| Indianapolis      | at Cincinnati         | 12:00    | CBS      |
| Jacksonville      | at Cleveland          | 12:00    | CBS      |
| Carolina          | at New Orleans        | 12:00    | FOX      |
| Houston           | at New York Jets      | 12:00    | CBS      |
| Minnesota         | at Las Vegas          | 3:05     | FOX      |
| Seattle           | at San Francisco      | 3:05     | FOX      |
| Buffalo           | at Kansas City        | 3:25     | CBS      |
| Denver            | at Los Angeles Charge | ers 3:25 | CBS      |
| Philadelphia      | at Dallas             | 7:20     | NBC      |
| Monday, Dec. 11   |                       |          |          |
| Tennessee         | at Miami              | 7:15     | ESPN     |
| Green Bay         | at New York Giants    | 7:15     | ABC      |
| O D-4 A-i         | Washington            |          |          |
| Open Date: Arizor | ia, wasnington        |          |          |
|                   |                       |          |          |

# **LAST WEEK'S STARTERS**

Titans vs. Colts | Dolphins vs. Commanders

|     |    |                       | ı  |                  |                   |  |  |  |
|-----|----|-----------------------|----|------------------|-------------------|--|--|--|
|     | TI | TANS OFFENSE          |    | DOLPHINS DEFENSE |                   |  |  |  |
| WR  | 11 | Chris Moore           | LB | 2                | Bradley Chubb     |  |  |  |
| WR  | 15 | Nick Westbrook-Ikhine | DT | 92               | Zach Sieler       |  |  |  |
| LT  | 79 | Jaelyn Duncan         | DT | 94               | Christian Wilkins |  |  |  |
| LG  | 77 | Peter Skoronski       | LB | 43               | Andrew Van Ginkel |  |  |  |
| С   | 55 | Aaron Brewer          | LB | 55               | Jerome Baker      |  |  |  |
| RG  | 60 | Daniel Brunskill      | LB | 51               | David Long Jr.    |  |  |  |
| RT  | 75 | Dillon Radunz         | СВ | 25               | Xavien Howard     |  |  |  |
| RB  | 22 | Derrick Henry         | СВ | 5                | Jalen Ramsey      |  |  |  |
| WR  | 10 | DeAndre Hopkins       | S  | 21               | DeShon Elliott    |  |  |  |
| TE  | 85 | Chig Okonkwo          | СВ | 4                | Kader Kohou       |  |  |  |
| QB  | 8  | Will Levis            | S  | 29               | Brandon Jones     |  |  |  |
|     |    |                       |    |                  |                   |  |  |  |
|     | TI | TANS DEFENSE          |    | DOL              | PHINS OFFENSE     |  |  |  |
| NT  | 93 | Teair Tart            | TE | 81               | Durham Smythe     |  |  |  |
| DT  | 98 | Jeffery Simmons       | WR | 17               | Jaylen Waddle     |  |  |  |
| DL  | 96 | Denico Autry          | LT | 72               | Terron Armstead   |  |  |  |
| OLB | 49 | Arden Key             | LG | 74               | Liam Eichenberg   |  |  |  |

|   | TI | TANS DEFENSE        |    | DOL | PHINS OFFENSE   |
|---|----|---------------------|----|-----|-----------------|
|   | 93 | Teair Tart          | TE | 81  | Durham Smythe   |
|   | 98 | Jeffery Simmons     | WR | 17  | Jaylen Waddle   |
|   | 96 | Denico Autry        | LT | 72  | Terron Armstead |
| 3 | 49 | Arden Key           | LG | 74  | Liam Eichenberg |
|   | 50 | Jack Gibbens        | С  | 58  | Connor Williams |
|   | 2  | Azeez Al-Shaair     | RG | 68  | Robert Hunt     |
|   | 21 | Roger McCreary      | RT | 73  | Austin Jackson  |
|   | 26 | Kristian Fulton     | FB | 30  | Alec Ingold     |
|   | 0  | Sean Murphy-Bunting | WR | 10  | Tyreek Hill     |
|   | 35 | K'Von Wallace       | RB | 31  | Raheem Mostert  |
|   | 37 | Amani Hooker        | QB | 1   | Tua Tagovailoa  |
|   |    |                     |    |     |                 |



# WHERE THE TEAMS RANK IN 2023

| 2022 OFFENSIV          | E STATISTICS AND N | IFL RANKING  | 2022 <u>DEFENSIVE</u> STATISTICS AND NFL RANKING |             |             |  |  |  |
|------------------------|--------------------|--------------|--|-------------|-------------|--|--|--|
|                        | TITANS             | DOLPHINS     |  | TITANS      | DOLPHINS    |  |  |  |
| OFFENSIVE CATEGORY     | STAT (RANK)        | STAT (RANK)  | DEFENSIVE CATEGORY                               | STAT (RANK) | STAT (RANK) |  |  |  |
| Yards / Game           | 292.1 (26)         | 428.4 (1)    | Yards / Game                                     | 337.0 (17)  | 300.2 (6)   |  |  |  |
| Yards / Play           | 5.01 (20)          | 6.86 (1)     | Yards / Play                                     | 5.26 (17)   | 4.86 (7)    |  |  |  |
| Rushing Yards / Game   | 108.9 (17)         | 143.3 (2)    | Rushing Yards / Game                             | 106.2 (13)  | 96.6 (8)    |  |  |  |
| Rushing Yards / Play   | 4.26 (14)          | 5.28 (1)     | Rushing Yards / Play                             | 3.68 (4)    | 3.88 (7)    |  |  |  |
| Passing Yards / Game   | 183.2 (27)         | 285.1 (1)    | Passing Yards / Game                             | 230.8 (22)  | 203.6 (9)   |  |  |  |
| Passing Yards / Play   | 6.28 (20)          | 8.45 (2)     | Passing Yards / Play                             | 7.08 (26)   | 6.09 (7)    |  |  |  |
| Interception Rate      | 2.29% (17)         | 2.72% (26)   | Interception Rate                                | 0.77% (32)  | 2.49% (16)  |  |  |  |
| Sacks / Pass Attempt   | 12.00% (30)        | 4.44% (3)    | Sacks / Pass Attempt                             | 8.18% (11)  | 10.22% (5)  |  |  |  |
| First Downs / Game     | 17.4 (27)          | 22.2 (5)     | First Downs / Game                               | 19.3 (17)   | 18.3 (8)    |  |  |  |
| Punt Return Avg        | 8.1 (21)           | 8.6 (19)     | Punt Return Avg                                  | 10.7 (23)   | 7.3 (11)    |  |  |  |
| Kickoff Return Avg     | 20.3 (27)          | 24.4 (10)    | Kickoff Return Avg                               | 22.6 (17)   | 30.2 (30)   |  |  |  |
| Field Goals Made       | 96.00% (4t)        | 80.00% (24t) | 3rd Down Pct                                     | 38.18% (15) | 36.54% (10) |  |  |  |
| 3rd Down Pct           | 32.21% (30)        | 43.38% (8)   | 4th Down Pct                                     | 68.75% (31) | 45.45% (7t) |  |  |  |
| 4th Down Pct           | 53.85% (12)        | 41.18% (27)  | Red Zone Pct                                     | 37.21% (2)  | 66.67% (28) |  |  |  |
| Red Zone Pct           | 41.18% (30)        | 75.00% (1)   | Goal to Go%                                      | 45.00% (1)  | 77.78% (25) |  |  |  |
| Goal to Go%            | 61.54% (25t)       | 76.67% (10)  | Points / Game                                    | 21.3 (17t)  | 22.2 (22)   |  |  |  |
| Avg Time of Possession | 29:21 (21)         | 30:19 (14)   | Point Differential / Game                        | -3.5 (24)   | 9.8 (4)     |  |  |  |
| Points / Game          | 17.8 (25)          | 32.0 (2)     | Yard Differential / Game                         | -44.9 (24)  | 128.3 (1)   |  |  |  |
| Turnover Ratio         | -4 (22t)           | -4 (22t)     |  |             |             |  |  |  |

# **DOLPHINS HEAD COACH MIKE McDANIEL**

### MIKE McDANIEL AT A GLANCE

- Regular season record: 18-11
- Postseason record: 0-1
- Overall record: 18-12
- vs. Titans: 0-0
- on the road vs. Titans: 0-0
- at home vs. Titans: 0-0
- vs. Mike Vrabel: 0-0
- Year as Dolphins head coach: 2
- Year as NFL head coach: 2



### Mike McDaniel's Assistant Coaching Staff:

Ricardo Allen Offensive Assistant
Mathieu Araujo Assistant Defensive Backs
Kenny Baker Assistant Defensive Line

Butch Barry Offensive Line

Darrell Bevel Quarterbacks/Passing Game Coordinator

Anthony Campanile Linebackers
Austin Clark Defensive Line

Danny Crossman Special Teams Coordinator Steve Donatell Defensive Assistant

Jon Embree Assistant Head Coach/Tight Ends

Vic Fangio Defensive Coordinator
Brendan Farrell Assistant Special Teams
Josh Grizzard Quality Control

Renaldo Hill Passing Game Coordinator/Secondary

Lemuel Jeanpierre Assistant Offensive Line
Mike Judge Offensive Assistant

Joe Kasper Safeties

Adam Lachance Assistant Strength and Conditioning Sam Madison Cornerbacks/Pass Game Specialist

Max McCaffrey Offensive Assistant

Dave Puloka Head Strength and Conditioning

Ryan Slowik Outside Linebackers
Frank Smith Offensive Coordinator
Kolby Smith Offensive Assistant

Eric Studesville Associated Head Coach/Running Backs

Wes Welker Wide Receivers

**Mike McDaniel** was named the 11th head coach in Dolphins history on Feb. 7, 2022. In his first year as head coach, Miami finished with a 9-8 record and earned a playoff berth for the first time since 2016.

Page 8

In 2022, multiple Dolphins reached new career milestones, including tackle **Terron Armstead**, linebacker **Bradley Chubb**, wide receiver **Tyreek Hill** and cornerback **Xavien Howard** earning Pro Bowl honors.

As the offensive play-caller, McDaniel helped the Miami offense finish in the top 10 in the NFL for the first time since 1995, averaging 364.5 yards per game (sixth), and 6.14 yards per play (second). Quarterback **Tua Tagovailoa** led the league in passer rating (105.5), red zone passer rating (112.2), third down passer rating (130.1), and yards per attempt (8.9). Hill broke Miami's single-season franchise record for receiving yards (1,710) and receptions (119), each good for second in the NFL in 2022. Second-year wideout **Jaylen Waddle** also led the league in yards per catch (18.1).

Defensively, Miami ranked fourth in run defense, allowing just 103 rushing yards per game. Defensive tackle **Christian Wilkins** totaled a career-high 98 tackles.

Prior to Miami, McDaniel spent five seasons with the 49ers (2017-22), beginning as the run game specialist in 2017 before being promoted to run game coordinator in 2018 and then to offensive coordinator in 2021. As offensive coordinator, San Francisco finished seventh in total offense (375.5 yards per game) while advancing to the NFC Championship game. During his time as run game coordinator, the 49ers were fifth in the league in rushing with 127 yards per game, and the team advanced to Super Bowl LIV in 2019.

McDaniel spent the 2015 and 2016 seasons as an offensive assistant with the Falcons. In 2016, Atlanta led the league in scoring (33.8 points per game), advanced to Super Bowl LI, and quarterback **Matt Ryan** earned AP NFL MVP honors.

Before Atlanta, he spent one season (2014) as wide receivers coach for the Browns and two in the same role for Washington (2011-12), his first position coaching job. In 2013, McDaniel served as running backs coach for the Sacramento Mountain Lions of the United Football League.

McDaniel's first NFL coaching positions came in 2006-08 as an offensive assistant with the Texans and in 2005 as a coaching intern with the Broncos.

### MIKE McDANIEL'S COACHING BACKGROUND

2022-present: Miami Dolphins - Head Coach
 2021: San Francisco 49ers - Offensive Coordinator
 2018-20: San Francisco 49ers - Run Game Coordinator
 2017: San Francisco 49ers - Run Game Specialist
 2015-16: Atlanta Falcons - Offensive Assistant
 2014: Cleveland Browns - Wide Receivers
 2013: Washington Commanders - Wide Receivers

2013: Washington Commanders - Wide Receivers
 2011-12: Washington Commanders - Offensive Assistant
 2009-10: Sacramento Mountain Lions (UFL) - Running Backs

2006-08: Houston Texans - Offensive Assistant 2005: Denver Broncos - Coaching Intern



### TITANS-DOLPHINS CONNECTIONS

### **TEAM AND LOCAL CONNECTIONS**

#### FORMER DOLPHINS

- ➤ Titans quarterback Ryan Tannehill was a first-round selection (eighth overall) by the Miami Dolphins in the 2012 NFL Draft and played for the Dolphins through 2018. Over his seven seasons in Miami, he started 88 games, threw for 20,434 yards and 123 touchdowns, and rushed for 1,210 yards and six scores. When he left Miami, he ranked second in franchise history behind Chad Pennington in both career completion percentage (62.8) and career passer rating (87.0). From 2012 through 2015, his passing yardage total—15,460 yards—was the third highest mark in NFL history for a player's initial four seasons, behind only Peyton Manning and Dan Marino. Tannehill's two 4,000-yard passing seasons (2015 and 2014) were the only ones recorded by a Dolphins quarterback other than Marino (six times). In 2016, Tannehill helped the Dolphins reach the playoffs for the first time since 2008.
- ➤ Titans defensive line coach **Terrell Williams** served the same role with the Dolphins from 2015-17.

### **FORMER TITANS**

- Dolphins linebacker David Long Jr. played for the Titans from 2019-22. In 50 games with 26 starts, Long Jr. recorded 223 tackles, four interceptions, 14 passes defensed and two forced fumbles.
- Dolphins assistant quarterbacks coach Chandler Henley was a quality control coach for the Titans from 2018-20.
- Dolphins offensive lineman Kendall Lamm played for the Titans in 2021. He saw action in 12 games and started one game at left tackle.
- Dolphins defensive tackle Da'Shawn Hand played for the Titans from 2021-22.

### **CARTHON AND McDANIEL**

➤ Titans general manager Ran Carthon (2017-22) and Dolphins head coach Mike McDaniel (2017-21) spent five seasons together at the San Francisco 49ers.

### **DOLPHINS WITH NASHVILLE/TENNESSEE AREA CONNECTIONS**

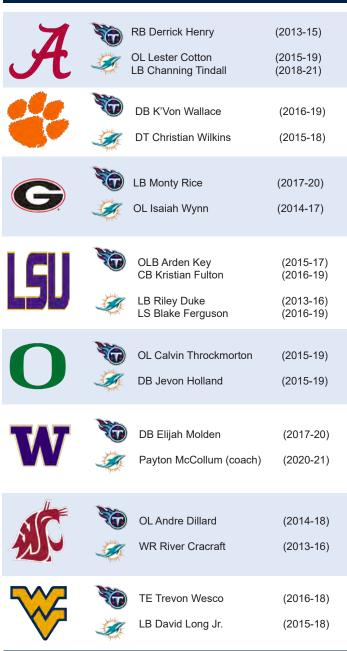
- Dolphins defensive back Jalen Ramsey is a native of Smyrna, Tenn., and attended Brentwood Academy (Brentwood, Tenn.). As a senior in 2012, he was named an All-American and recorded 95 tackles, three interceptions, two fumble recoveries, five forced fumbles, and scored nine touchdowns on offense.
- Dolphins wide receiver Cedric Wilson, Jr. is a native of Memphis, Tenn., and attended White Station (Memphis) High School. He played quarterback in high school and was named All-State as a senior.
- Dolphins outside linebackers coach Ryan Slowik was an assistant coach at Webb School of Knoxville in 2018. He was also a defensive analyst for the University of Tennessee in 2017.
- Dolphins assistant special teams coach Brendan Farrell was a defensive graduate assistant at Middle Tennessee State from 2004-05.
- Dolphins assistant defensive line coach Kenny Baker coached defensive line at the University of Tennessee-Chattanooga in 2019.
- Dolphins assistant quarterbacks coach Chandler Henley served the same role at Vanderbilt University in 2014 after spending two seasons as the offensive/recruiting graduate assistant for the Commodores from 2012-13.
- Dolphins defensive assistant Steve Donatell served as assistant outside linebackers coach at the University of Tennessee-Chattanooga in 2018.

### **TITANS WITH MIAMI/FLORIDA AREA CONNECTIONS**

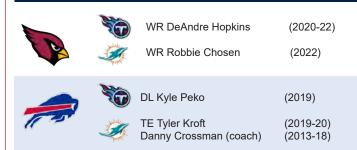
- Titans general manager Ran Carthon attended Key West High School in Key West, Fla. He then played running back at the University of Florida, totaling 1,353 career rushing yards over four seasons. He was part of the Gators' 2000 SEC Championship team.
- Titans defensive tackle Teair Tart attended Florida International University from 2016-19. He appeared in 23 games with 10 starts over two seasons as a Panther, totalling 51 tackles, 19.0 tackles for loss, six sacks, one pass defensed, five quarterback pressures and two forced fumbles.
- Titans outside linebacker Rashad Weaver is a native of Fort Lauderdale, Fla., where he attended Cooper City (Cooper City) High School and was an all-county selection while playing both defensive end and tight end.
- Titans assistant offensive line coach **Mike Sullivan** attended the University of Miami (Fla.). He was a four-year starting offensive lineman (1987-90), winning two national championships during that time, and

- also spent one season as a graduate assistant (2000). He was inducted into the University of Miami Sports Hall of Fame in 2009.
- Other Titans players and coaches with Florida hometowns include: running back Derrick Henry (Yulee), linebacker Azeez Al-Shaair (Tampa), wide receiver Chris Moore (Tampa), wide receiver Nick Westbrook-Ikhine (Lake Mary), defensive back Anthony Kendall (Port Richey), assistant inside linebackers coach Zak Kuhr (Jacksonville), and assistant defensive line coach Clinton McMillan (Oveido).

### FORMER COLLEGE TEAMMATES



### **FORMER NFL TEAMMATES**



(2018-20)

(2019-21)

(2019-22)

(2018-19)

(2018-20)

(2001-08)

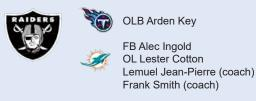
(2019-21)

# 🗑 TennesseeTitans.com/Media

# **TITANS-DOLPHINS CONNECTIONS**

|          | FORI                                    | MER NFL TEAMMATES   | 6   |
|----------|---|---|---|
|          | *************************************** | LS Morgan Cox<br>Anthony Levine (coach)   | (2010-20)<br>(2012-21,22)   |
| B        |   | RB Raheem Mostert OLB Jason Pierre-Paul DB Justin Bethel DT Zach Sieler DB Deshon Elliot  | (2015)<br>(2022)<br>(2019)<br>(2018-19)<br>(2019-21)                                    |
|          | TO                                      | Chris Harris (player)   | (2007-09)   |
| C        |   | Danny Crossman (coach)  | (2003-09)   |
|          |   | OLB Trevis Gipson<br>TE Trevon Wesco  | (2020-22)<br>(2022)   |
|          |   | WR Chase Claypool   | (2022-23)   |
|          |   | OL Chris Hubbard<br>Mike Sullivan (coach)   | (2018-22)<br>(2013)   |
|          |   | OL Kendall Lamb<br>DE Emmanuel Ogbah<br>Jon Enbree (coach)<br>Joe Kasper (coach)  | (2019-22)<br>(2016-18)<br>(2013)<br>(2013-14)   |
| <b>A</b> | 1                                       | LB Luke Gifford   | (2019-22)   |
|          |   | WR Cedric Wilson Jr.<br>OL Connor Williams  | (2019-20)<br>(2018-21)  |
|          | ***                                     | Justin Outten (coach)<br>DL Kyle Peko   | (2022)<br>(2016-18, 19)   |
|          |   | Vic Fangio (coach)<br>Eric Studesville (coach)<br>Kolby Smith (coach)<br>Renaldo Hill <i>(as player)</i><br>WR River Cracraft<br>LB Bradley Chubb           | (2019-21)<br>(2010-16)<br>(2010)<br>(2009-10)<br>(2018-19)<br>(2018-22)                 |
|          | <b>100</b>                              | Justin Outten (coach)   | (2019-21)   |
| 6        |   | Butch Barry (coach)   | (2020)  |
| 2        |   | Mike Vrabel (as player)   | (2009-10)   |
|          |   | Kolby Smith (as player)   | (2007-09)   |
| 5>       | ***                                     | WR DeAndre Hopkins<br>Mike Vrabel (coach)<br>Shane Bowen (coach)<br>Pat O'Hara (coach)<br>Bobby King (coach)<br>Charles London (coach)<br>Tim Kelly (coach) | (2013-19)<br>(2014-17)<br>(2016-17)<br>(2015-17)<br>(2017-21)<br>(2014-17)<br>(2014-21) |
|          |   | OL Kendall Lamm<br>Wes Welker (coach)   | (2015-18)<br>(2017-18)  |

# **FORMER NFL TEAMMATES**

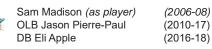






Mike Vrabel (as player)

**DB Justin Bethel** 





K Nick Folk (2019-22)P Jake Bailey (2019-22)OL Isaiah Wynn (2019-22)Wes Welker (as player) (2007-12)Mike Judge (coach) (2005-06)



TE Trevon Wesco (2019-21)K Nick Folk (2010-16)



TE Tyler Kroft (2019-20)WR Robbie Chosen (2016-19)**WR Braxton Berrios** (2019-22)QB Mike White (2019-22)Ryan Slowik (coach) (2015)



OL Andre Dillard (2019-22)



LB Duke Riley (2019-20)Vic Fangio (coach) (2022)



TE Kevin Rader (2020-22)**DB Terrell Edmunds** (2018-22)



WR Chase Claypool (2020-22)



LB Azeez Al-Shaair (2019-22)**OL Daniel Brunskill** (2019-22) **OLB Arden Key** (2021)Ran Carthon (GM) (2017-22)



**RB Raheem Mostert** (2016-21)(2022)TE Tyler Kroft RB Jeff Wilson Jr. (2018-22)WR River Cracraft (2020-21)Max McCaffery (as player) (2017-19) Jon Embree (coach) (2017-21)Wes Welker (coach) (2019-21)





| CB Sean Murphy-Bunting | (2019-22) |
|------------------------|-----------|
| Lori Locust (coach)    | (2019-22) |
|                        |           |

(2018-21)

Malik Willis (Passing)

# CAREER GAME-BY-GAME STATS VS. THE DOLPHINS: TITANS OFFENSE

# **QUARTERBACKS**

| Ryan Tan                 | nehill (Pass | sing) |     |     |     |      |     |      |    |      |     |      |    |    |     |       |
|--------------------------|--------------|-------|-----|-----|-----|------|-----|------|----|------|-----|------|----|----|-----|-------|
| Date                     | Opp          | W-L   | G/S | Att | Cmp | Pct  | Yds | Yd/A | TD | TD%  | Int | Int% | Lg | Sk | Lst | Rate  |
| 1/2/22                   | Mia          | W     | QB  | 18  | 13  | 72.2 | 120 | 6.67 | 2  | 11.1 | 0   | 0.0  | 28 | 1  | 10  | 127.1 |
| Totals                   |              | 1-0   | 1/1 | 18  | 13  | 72.2 | 120 | 6.67 | 2  | 11.1 | 0   | 0.0  | 28 | 1  | 10  | 127.1 |
| Ryan Tannehill (Rushing) |              |       |     |     |     |      |     |      |    |      |     |      |    |    |     |       |
| Date                     | Opp          | W-L   | G/S | Att | Yds | Avg  | Lg  | TD   |    |      |     |      |    |    |     |       |
| 1/2/22                   | Mia          | W     | QB  | 4   | 7   | 1.8  | 5   | 0    |    |      |     |      |    |    |     |       |
| Totals                   |              | 1-0   | 1/1 | 4   | 7   | 1.8  | 5   | 0    |    |      |     |      |    |    |     |       |
| Will Levis               | (Passing)    |       |     |     |     |      |     |      |    |      |     |      |    |    |     |       |
| Date                     | Opp          | W-L   | G/S | Att | Cmp | Pct  | Yds | Yd/A | TD | TD%  | Int | Int% | Lg | Sk | Lst | Rate  |
| None                     |              |       |     |     |     |      |     |      |    |      |     |      |    |    |     |       |
| Totals                   |              | 0-0   | 0/0 | 0   | 0   | -    | 0   | -    | 0  | -    | 0   | 0.0  | -  | 0  | 0   | -     |

| Date   | Орр | W-L | G/S | Att | Cmp | Pct | Yds | Yd/A | TD | TD% | Int | Int% | Lg | Sk | Lst | Rate |
|--------|-----|-----|-----|-----|-----|-----|-----|------|----|-----|-----|------|----|----|-----|------|
| None   |     |     |     |     |     |     |     |      |    |     |     |      |    |    |     |      |
| Totals |     | 0-0 | 0/0 | 0   | 0   | -   | 0   | -    | 0  | -   | 0   | 0.0  | -  | 0  | 0   | -    |

### **RUNNING BACKS**

| Derrick He | nry  |     |     |     | R   | ushing |    |    |     | R   | eceiving |    |    |
|------------|------|-----|-----|-----|-----|--------|----|----|-----|-----|----------|----|----|
| Date       | Opp  | W-L | G/S | Att | Yds | Avg    | Lg | TD | Rec | Yds | Avg      | Lg | TD |
| 10/9/16    | @Mia | W   | FB  | 7   | 54  | 7.7    | 22 | 0  | 0   | 0   | -        | -  | 0  |
| 10/8/17    | @Mia | L   |     | 4   | 9   | 2.3    | 11 | 0  | 0   | 0   | -        | -  | 0  |
| 9/9/18     | @Mia | L   | RB  | 10  | 26  | 2.6    | 5  | 0  | 1   | 5   | 5.0      | 5  | 0  |
| Totals     |      | 1-2 | 3/2 | 21  | 89  | 4.2    | 22 | 0  | 1   | 5   | 5.0      | 5  | 0  |
| Tyjae Spea | rs   |     |     |     | R   | ushing |    |    |     | R   | eceiving |    |    |
| Date       | Opp  | W-L | G/S | Att | Yds | Avg    | Lg | TD | Rec | Yds | Avg      | Lg | TD |
| None       |      |     |     |     |     |        |    |    |     |     |          |    |    |
| Totals     |      | 0-0 | 0/0 | 0   | 0   | -      | -  | 0  | 0   | 0   | -        | -  | 0  |

### **WIDE RECEIVERS**

| Treylon Bur | ks     |     |     |     |     |      |    |    |
|-------------|--------|-----|-----|-----|-----|------|----|----|
| Date        | Орр    | W-L | G/S | Rec | Yds | Avg  | Lg | TD |
| None        |        |     |     |     |     |      |    |    |
| Totals      |        | 0-0 | 0/0 | 0   | 0   | -    | -  | 0  |
| Colton Dow  | ell    |     |     |     |     |      |    |    |
| Date        | Орр    | W-L | G/S | Rec | Yds | Avg  | Lg | TD |
| None        |        |     |     |     |     |      |    |    |
| Totals      |        | 0-0 | 0/0 | 0   | 0   | -    | -  | 0  |
| DeAndre Ho  | opkins |     |     |     |     |      |    |    |
| Date        | Орр    | W-L | G/S | Rec | Yds | Avg  | Lg | TD |
| 10/25/15    | @Mia   | L   | WR  | 6   | 50  | 8.3  | 11 | 0  |
| 10/25/18    | Mia    | W   | WR  | 6   | 82  | 13.7 | 49 | 2  |
| 11/8/20     | Mia    | L   | WR  | 3   | 30  | 10.0 | 17 | 0  |
| Totals      |        | 1-2 | 3/3 | 15  | 162 | 10.8 | 49 | 2  |

| Chris Moo   | re          |     |     |     |     |     |    |    |
|-------------|-------------|-----|-----|-----|-----|-----|----|----|
| Date        | Орр         | W-L | G/S | Rec | Yds | Avg | Lg | TD |
| 12/4/16     | Mia         | W   |     | 0   | 0   | -   | -  | 0  |
| 10/26/17    | Mia         | W   |     | 0   | 0   | -   | -  | 0  |
| 9/8/19      | @Mia        | W   |     | 0   | 0   | -   | -  | 0  |
| 11/7/21     | @Mia        | L   |     | 1   | 4   | 4.0 | 4  | 0  |
| 11/27/22    | @Mia        | L   |     | 2   | 7   | 3.5 | 4  | 0  |
| Totals      |             | 3-2 | 5/0 | 3   | 11  | 3.7 | 4  | 0  |
| Kyle Philip | s           |     |     |     |     |     |    |    |
| Date        | Орр         | W-L | G/S | Rec | Yds | Avg | Lg | TD |
| None        |             |     |     |     |     |     |    |    |
| Totals      |             | 0-0 | 0/0 | 0   | 0   | -   | -  | 0  |
| Nick Westl  | orook-lkhin | ie  |     |     |     |     |    |    |
| Date        | Орр         | W-L | G/S | Rec | Yds | Avg | Lg | TD |
| 1/2/22      | Mia         | W   | WR  | 0   | 0   | -   | -  | 0  |
| Totals      |             | 1-0 | 1/1 | 0   | 0   | -   | -  | 0  |

### TIGHT ENDS

Totals

| Chig Okor | ıkwo |     |     |     |     |     |    |    |
|-----------|------|-----|-----|-----|-----|-----|----|----|
| Date      | Орр  | W-L | G/S | Rec | Yds | Avg | Lg | TD |
| None      |      |     |     |     |     |     |    |    |
| Totals    |      | 0-0 | 0/0 | 0   | 0   | -   | -  | 0  |
|           |      |     |     |     |     |     |    |    |
| Kevin Rad | er   |     |     |     |     |     |    |    |
| Date      | Орр  | W-L | G/S | Rec | Yds | Avg | Lg | TD |
| None      |      |     |     |     |     |     |    |    |
| Totals    |      | 0-0 | 0/0 | 0   | 0   | -   | -  | 0  |
|           |      |     |     |     |     |     |    |    |

| Trevon We | sco  |     |     |     |     |      |    |    |
|-----------|------|-----|-----|-----|-----|------|----|----|
| Date      | Орр  | W-L | G/S | Rec | Yds | Avg  | Lg | TD |
| 11/3/19   | @Mia | L   |     | 0   | 0   | -    | -  | 0  |
| 12/8/19   | Mia  | W   |     | 0   | 0   | -    | -  | 0  |
| 10/18/20  | @Mia | L   |     | 0   | 0   | -    | -  | 0  |
| 11/21/21  | Mia  | L   | TE  | 0   | 0   | -    | -  | 0  |
| 12/19/21  | @Mia | L   | TE  | 1   | 19  | 19.0 | 19 | 0  |
| 11/6/22   | Mia  | L   |     | 0   | 0   | -    | -  | 0  |
| Totals    |      | 1-5 | 6/2 | 1   | 19  | 19.0 | 19 | 0  |
| Josh Whyl | e    |     |     |     |     |      |    |    |
| Date      | Орр  | W-L | G/S | Rec | Yds | Avg  | Lg | TD |

0-0

Page 12

TennesseeTitans.com/Media

# **CAREER GAME-BY-GAME STATS VS. THE DOLPHINS: TITANS OFFENSE**

# **RETURNERS**

| Eric Garror  |        |      |    |    |     |     |    |    |    |     |     |    |     |
|--------------|--------|------|----|----|-----|-----|----|----|----|-----|-----|----|-----|
| Date         | Орр    | W-L  | PR | FC | Yds | Avg | Lg | TD | KR | Yds | Avg | Lg | TD  |
| None         |        |      |    |    |     |     |    |    |    |     |     |    |     |
| Totals       |        | 1-0  | 0  | 0  | 0   | -   | -  | 0  | 0  | 0   | -   | -  | 0   |
|              |        |      |    |    |     |     |    |    |    |     |     |    |     |
| Chris Moor   |        |      |    |    |     |     |    |    |    |     |     |    |     |
| Date         | Орр    | W-L  | PR | FC | Yds | Avg | Lg | TD | KR | Yds | Avg | Lg | TD  |
| 12/4/16      | Mia    | W    | 0  | 0  | 0   | -   | -  | 0  | 0  | 0   | -   | -  | 0   |
| 10/26/17     | Mia    | W    | 0  | 0  | 0   | -   | -  | 0  | 0  | 0   | -   | -  | 0   |
| 9/8/19       | @Mia   | W    | 0  | 0  | 0   | -   | -  | 0  | 0  | 0   | -   | -  | 0   |
| 11/7/21      | @Mia   | L    | 0  | 0  | 0   | -   | -  | 0  | 0  | 0   | -   | -  | 0   |
| 11/27/22     | @Mia   | L    | 0  | 0  | 0   | -   | -  | 0  | 0  | 0   | -   | -  | 0   |
| Totals       |        | 3-2  | 0  | 0  | 0   | -   | -  | 0  | 0  | 0   | -   | -  | 0   |
| Kyle Philips |        |      |    |    |     |     |    |    |    |     |     |    |     |
| Date         |        | W-L  | PR | FC | Yds | Avg | La | TD | KR | Yds | Avg | La | TD  |
| None         | Орр    | VV-L | FK | FC | Tus | Avy | Lg | טו | MN | Tus | Avy | Lg | וטו |
|              |        | 4.0  | •  | •  | •   |     |    | •  | •  | •   |     |    | •   |
| Totals       |        | 1-0  | 0  | 0  | 0   | -   | -  | 0  | 0  | 0   | -   | -  | 0   |
| Tyjae Spear  | 'S     |      |    |    |     |     |    |    |    |     |     |    |     |
| Date         | Орр    | W-L  | PR | FC | Yds | Avg | Lg | TD | KR | Yds | Avg | Lg | TD  |
| None         | - 1-1- |      |    |    |     |     |    |    |    |     |     |    |     |
| Totals       |        | 1-0  | 0  | 0  | 0   | _   | _  | 0  | 0  | 0   | _   | _  | 0   |
|              |        | . •  | •  | •  | •   |     |    | •  | •  | •   |     |    | •   |

# **KICKERS**

| Nick Folk |      |      |     |     |       |     |     |      |       |       |       |     |    |    |    |
|-----------|------|------|-----|-----|-------|-----|-----|------|-------|-------|-------|-----|----|----|----|
| Date      | Орр  | W-L  | FGM | FGA | Pct   | XPM | XPA | 1-19 | 20-29 | 30-39 | 40-49 | 50+ | Lg | KO | TB |
| 9/16/07   | @Mia | W    | 3   | 3   | 100.0 | 4   | 4   | 0-0  | 2-2   | 0-0   | 1-1   | 0-0 | 47 | 8  | 1  |
| 9/26/10   | @Mia | W    | 1   | 2   | 50.0  | 4   | 4   | 0-0  | 0-0   | 1-1   | 0-0   | 0-1 | 30 | 6  | 0  |
| 12/12/10  | Mia  | L    | 2   | 2   | 100.0 | 0   | 0   | 0-0  | 0-0   | 1-1   | 1-1   | 0-0 | 42 | 3  | 0  |
| 10/17/11  | Mia  | W    | 1   | 1   | 100.0 | 3   | 3   | 0-0  | 1-1   | 0-0   | 0-0   | 0-0 | 28 | 5  | 1  |
| 1/1/12    | @Mia | L    | 1   | 1   | 100.0 | 2   | 2   | 0-0  | 0-0   | 1-1   | 0-0   | 0-0 | 31 | 3  | 1  |
| 9/23/12   | @Mia | W    | 3   | 3   | 100.0 | 2   | 2   | 0-0  | 1-1   | 2-2   | 0-0   | 0-0 | 33 | 5  | 1  |
| 10/28/12  | Mia  | L    | 1   | 2   | 50.0  | 0   | 0   | 0-0  | 0-0   | 1-2   | 0-0   | 0-0 | 38 | 2  | 0  |
| 12/1/13   | Mia  | L    | 1   | 1   | 100.0 | 0   | 0   | 0-0  | 1-1   | 0-0   | 0-0   | 0-0 | 20 | 2  | 0  |
| 12/29/13  | @Mia | W    | 2   | 3   | 66.7  | 2   | 2   | 0-0  | 1-1   | 1-2   | 0-0   | 0-0 | 35 | 5  | 1  |
| 12/1/14   | Mia  | L    | 2   | 4   | 50.0  | 1   | 1   | 0-0  | 0-0   | 0-0   | 2-4   | 0-0 | 45 | 4  | 0  |
| 12/28/14  | @Mia | W    | 3   | 4   | 75.0  | 4   | 4   | 0-0  | 2-2   | 1-1   | 0-1   | 0-0 | 39 | 8  | 3  |
| 10/4/15   | @Mia | W    | 2   | 3   | 66.7  | 3   | 3   | 0-0  | 1-1   | 0-0   | 1-2   | 0-0 | 48 | 6  | 0  |
| 11/6/16   | @Mia | L    | 3   | 3   | 100.0 | 2   | 2   | 0-0  | 3-2   | 0-0   | 0-0   | 0-0 | 28 | 6  | 3  |
| 12/17/16  | Mia  | L    | 2   | 2   | 100.0 | 1   | 1   | 0-0  | 0-0   | 1-1   | 1-1   | 0-0 | 48 | 4  | 0  |
| 12/29/19  | Mia  | L    | 1   | 1   | 100.0 | 3   | 3   | 0-0  | 1-1   | 0-0   | 0-0   | 0-0 | 25 | 0  | 0  |
| 9/13/20   | Mia  | W    | 0   | 1   | 0.0   | 3   | 3   | 0-0  | 0-0   | 0-0   | 0-1   | 0-0 | -  | 0  | 0  |
| 12/20/20  | @Mia | L    | 4   | 4   | 100.0 | 0   | 0   | 0-0  | 0-0   | 1-1   | 3-3   | 0-0 | 45 | 2  | 0  |
| 9/12/21   | Mia  | L    | 3   | 3   | 100.0 | 1   | 1   | 0-0  | 1-1   | 1-1   | 1-1   | 0-0 | 42 | 0  | 0  |
| 1/9/22    | @Mia | L    | 1   | 1   | 100.0 | 3   | 3   | 0-0  | 0-0   | 0-0   | 1-1   | 0-0 | 43 | 0  | 0  |
| 9/11/22   | @Mia | L    | 0   | 0   | -     | 1   | 1   | 0-0  | 0-0   | 0-0   | 0-0   | 0-0 | -  | 0  | 0  |
| 1/1/23    | Mia  | W    | 1   | 1   | 100.0 | 2   | 3   | 0-0  | 0-0   | 0-0   | 1-1   | 0-0 | 49 | 5  | 2  |
| Totals    |      | 9-12 | 37  | 45  | 82.2  | 41  | 42  | 0-0  | 14-14 | 11-13 | 12-17 | 0-1 | 49 | 74 | 13 |

# **PUNTERS**

| Ryan Sto | onehouse |     |     |     |     |     |    |    |         |       |
|----------|----------|-----|-----|-----|-----|-----|----|----|---------|-------|
| Date     | Орр      | W-L | Num | Blk | Yds | Avg | Lg | TB | In20 No | etAvg |
| None     |          |     |     |     |     |     |    |    |         |       |
| Totals   |          | 0/0 | 0   | 0   | 0   | -   | -  | 0  | 0       | -     |

0

0

| w Tenne             | essee ritaris.    | .com/we         | uia             |             |                 | 2023 Re         | guiai S     | eason v        | veek 14: Titans at Doiphir        | 15       |      |               |      |    |
|---------------------|-------------------|-----------------|-----------------|-------------|-----------------|-----------------|-------------|----------------|-----------------------------------|----------|------|---------------|------|----|
|                     | C                 | AREE            | ER G            | AME-        | BY-G            | AME             | STA         | ATS \          | /S. THE DOLPH                     | INS: 1   | ITA  | NS DE         | FENS | SE |
| Azeez Al-S          | , ,               | VA. 1           | 0.10            | Table       | 01-             | lt              |             | <b>FD</b>      | Anthony Kendall (C                | •        | 0/0  | T14-          | 01-  |    |
| Date<br>10/11/20    | <b>Opp</b><br>Mia | W-L<br>L        | G/S             | Tackle<br>0 | <b>Sack</b> 0.0 | <u>Int</u><br>0 | <b>FF</b> 0 | <u>FR</u><br>0 | <u>Date</u> <u>Opp</u><br>None    | W-L      | G/S  | Tackle        | Sack | In |
| 12/4/22             | Mia               | W               | LB              | 0           | 0.0             | 0               | 0           | 0              | Totals                            | 0-0      | 0/0  | 0             | 0.0  |    |
| Totals              | IVIIG             | 1-1             | 2/1             | 0           | 0.0             | 0               | 0           | 0              | Totals                            | 0.0      | 0/0  | Ü             | 0.0  |    |
|                     |                   |                 |                 |             |                 |                 |             |                | Arden Key (OLB)                   |          |      |               |      |    |
| Denico Au           | . ,               |                 | 0/0             |             |                 |                 |             |                | Date Opp                          | W-L      | G/S  | <u>Tackle</u> | Sack | In |
| Date                | Opp               | W-L             | G/S             | Tackle      | Sack            | Int             | FF          | <u>FR</u>      | 9/23/18 @Mia                      | L        |      | 2             | 0.0  |    |
| 11/5/17<br>11/25/18 | @Mia<br>Mia       | W               | UT              | 1<br>3      | 0.0<br>0.0      | 0               | 0<br>0      | 0<br>1         | 12/26/20 Mia                      | L        | 0/0  | 2             | 0.0  |    |
| 11/23/10            | Mia               | L               | UT              | 1           | 0.0             | 0               | 0           | 0              | Totals                            | 0-2      | 2/0  | 4             | 0.0  |    |
| 1/2/22              | Mia               | W               | 0.              | 3           | 1.0             | 0               | 0           | 0              | Harald Landry III (O              | В)       |      |               |      |    |
| Totals              |                   | 3-1             | 4/2             | 8           | 1.0             | 0               | 0           | 1              | Harold Landry III (Ol<br>Date Opp | W-L      | G/S  | Tackle        | Sack | In |
|                     |                   |                 |                 |             |                 |                 |             |                | 1/2/22 Mia                        | W        | LB   | 3             | 1.0  |    |
| Tre Avery (         |                   |                 |                 |             |                 |                 |             |                | Totals                            | 1-0      | 1/1  | 3             | 1.0  |    |
| Date                | Орр               | W-L             | G/S             | Tackle      | Sack            | Int             | FF          | FR             | 101                               |          |      | -             |      |    |
| None                |                   | 0.0             | 0/0             | 0           | 0.0             | 0               | •           | •              | Roger McCreary (CE                | 3)       |      |               |      |    |
| Totals              |                   | 0-0             | 0/0             | U           | 0.0             | U               | 0           | 0              | Date Opp                          | W-L      | G/S  | Tackle        | Sack | In |
| Mike Brow           | n (S)             |                 |                 |             |                 |                 |             |                | None                              |          |      |               |      |    |
| Date                | Opp               | W-L             | G/S             | Tackle      | Sack            | Int             | FF          | FR             | Totals                            | 0-0      | 0/0  | 0             | 0.0  |    |
| None                | Орр               | VV-L            | G/3             | Iackie      | Sack            | IIIL            |             | <u>FR</u>      |                                   |          |      |               |      |    |
| Totals              |                   | 0-0             | 0/0             | 0           | 0.0             | 0               | 0           | 0              | TK McLendon Jr. (D                | •        |      |               |      |    |
| Totals              |                   | 0-0             | 0/0             | Ū           | 0.0             | Ū               | Ū           | Ū              | Date Opp                          | W-L      | G/S  | Tackle        | Sack | In |
| Terrell Edn         | nunds (S)         |                 |                 |             |                 |                 |             |                | None                              |          |      |               |      |    |
| Date                | Opp               | W-L             | G/S             | Tackle      | Sack            | Int             | FF          | FR             | Totals                            | 0-0      | 0/0  | 0             | 0.0  |    |
| 10/28/19            | Mia               | W               | S               | 4           | 0.0             | 0               | 0           | 0              |                                   |          |      |               |      |    |
| 10/23/22            | @Mia              | Ĺ               | S               | 5           | 0.0             | 0               | 0           | 0              | Elijah Molden (CB)                |          |      |               |      |    |
| 10/22/23            | Mia               | W               | S               | 9           | 0.0             | 0               | 0           | 0              | Date Opp                          | W-L      | G/S  | Tackle        | Sack | In |
| Totals              |                   | 2-1             | 3/3             | 18          | 0.0             | 0               | 0           | 0              | 1/2/22 Mia                        | W        | DB   | 1             | 0.0  |    |
|                     |                   |                 |                 |             |                 |                 |             |                | Totals                            | 1-0      | 1/1  | 1             | 0.0  |    |
| Kristian Fu         | ` '               |                 |                 |             |                 |                 |             |                | Caleb Murphy (OLB                 | ١        |      |               |      |    |
| Date                | Орр               | W-L             | G/S             | Tackle      |                 | Int             | FF          | FR             | Date Opp                          | ,<br>W-L | G/S  | Tackle        | Sack | In |
| 1/2/22              | Mia               | W               | СВ              | 3           | 0.0             | 0               | 0           | 0              | None                              |          | 0,0  | Tuonic        | Ouok |    |
| Totals              |                   | 1-0             | 1/1             | 3           | 0.0             | 0               | 0           | 0              | Totals                            | 0-0      | 0/0  | 0             | 0.0  |    |
| Eric Garro          | r (DB)            |                 |                 |             |                 |                 |             |                |                                   |          |      |               |      |    |
| Date                | Opp               | W-L             | G/S             | Tackle      | Sack            | Int             | FF          | FR             | Sean Murphy-Buntin                | ng (CB)  |      |               |      |    |
| None                | Орр               | **-L            | 0,0             | Tackie      | Oack            |                 |             |                | Date Opp                          | W-L      | G/S  | Tackle        | Sack | In |
| Totals              |                   | 0-0             | 0/0             | 0           | 0.0             | 0               | 0           | 0              | None                              |          |      |               |      |    |
|                     |                   |                 |                 |             |                 |                 |             |                | Totals                            | 0-0      | 0/0  | 0             | 0.0  |    |
| Jack Gibbe          | ens (LB)          |                 |                 |             |                 |                 |             |                |                                   |          |      |               |      |    |
| Date                | Орр               | W-L             | G/S             | Tackle      | Sack            | Int             | FF          | FR             | Kyle Peko (DT)                    |          |      |               |      |    |
| None                |                   |                 |                 |             |                 |                 |             |                | Date Opp                          | W-L      | G/S  | Tackle        |      | In |
| Totals              |                   | 0-0             | 0/0             | 0           | 0.0             | 0               | 0           | 0              | 12/3/17 @Mia                      | L        |      | 2             | 0.0  |    |
|                     |                   |                 |                 |             |                 |                 |             |                | 10/20/19 Mia                      | W        |      | 1             | 0.0  |    |
| Luke Giffo          | rd (LB)           |                 |                 |             |                 |                 |             |                | 1/2/22 Mia                        | W        | - 1- | 2             | 1.0  |    |
| Date                | Орр               | W-L             | G/S             | Tackle      | Sack            | Int             | FF          | FR             | Totals                            | 1-2      | 3/0  | 5             | 1.0  |    |
| None                |                   |                 |                 |             |                 |                 |             |                | Manufac Diagram (LD)              |          |      |               |      |    |
| Totals              |                   | 0-0             | 0/0             | 0           | 0.0             | 0               | 0           | 0              | Monty Rice (LB)                   | VA/ 1    | CIS  | Tooklo        | Sook | l. |
|                     |                   |                 |                 |             |                 |                 |             |                | <u>Date Opp</u><br>None           | W-L      | G/S  | Tackle        | Sack | In |
| Trevis Gips         | , ,               |                 |                 |             |                 |                 |             |                |                                   | 0-0      | 0/0  | 0             | 0.0  |    |
| Date                | Орр               | W-L             | G/S             | Tackle      |                 | Int             | FF          | FR             | Totals                            | 0-0      | 0/0  | U             | 0.0  |    |
| 11/6/22             | Mia               | L               | DE              | 2           | 0.0             | 0               | 0           | 0              | Jeffery Simmons (D                | т\       |      |               |      |    |
| Totals              |                   | 0-1             | 1/1             | 2           | 0.0             | 0               | 0           | 0              | Date Opp                          | W-L      | G/S  | Tackle        | Sack | In |
|                     | . (0)             |                 |                 |             |                 |                 |             |                | 1/2/22 Mia                        | W        | DT   | 1             | 0.0  |    |
| Amani Hoo           |                   |                 | - 10            |             |                 |                 |             |                | Totals                            | 1-0      | 1/1  | 1             | 0.0  |    |
| Date                | Opp               | W-L             | G/S             | Tackle      |                 | Int             | FF          | <u>FR</u>      |                                   | -        |      |               |      |    |
| 1/2/22<br>Totals    | Mia               | ₩<br><b>1-0</b> | S<br><b>1/1</b> | 6           | 0.0             | 0<br><b>0</b>   | 0           | 0<br><b>0</b>  | Teair Tart (DT)                   |          |      |               |      |    |
| Totals              |                   | 1-0             | 1/1             | 6           | 0.0             | U               | 0           | U              | Date Opp                          | W-L      | G/S  | Tackle        | Sack | In |
| Jaleel Johi         | nson (DI )        |                 |                 |             |                 |                 |             |                | 1/2/22 Mia                        | W        |      | 1             | 0.0  |    |
| Date                | Opp               | W-L             | G/S             | Tackle      | Sack            | Int             | FF          | FR             | Totals                            | 1-0      | 1/0  | 0             | 0.0  |    |
| 12/16/18            | Mia               | W               | 5,0             | 0           | 0.0             | 0               | 0           | 0              |                                   |          |      |               |      |    |
| 11/7/21             | @Mia              | Ĺ               |                 | 2           | 0.0             | 0               | 0           | 0              | K'Von Wallace (S)                 |          | _    | _             | _    |    |
| Totals              | _                 | 1-1             | 2/0             | 2           | 0.0             | 0               | 0           | 0              | Date Opp                          | W-L      | G/S  | Tackle        | Sack | In |
|                     |                   |                 |                 |             |                 |                 |             |                | None                              |          | 0/0  | •             |      |    |
| Joe Jones           |                   |                 |                 |             |                 | _               |             |                | Totals                            | 0-0      | 0/0  | 0             | 0.0  |    |
| Date                | Орр               | W-L             | G/S             | Tackle      |                 | Int             | FF          | FR             | Pachad Masses (C)                 | D)       |      |               |      |    |
| 12/3/17             | @Mia              | L               |                 | 0           | 0.0             | 0               | 0           | 0              | Rashad Weaver (OL                 | •        | 0.10 | Toolsta       | Sach | L  |
| 1/2/22              | Mia               | W               | 2/0             | 1           | 0.0             | 0               | 0           | 0              | Date Opp                          | W-L      | G/S  | Tackle        | Sack | In |
| Totals              |                   | 1-1             | 2/0             | 1           | 0.0             | 0               | 0           | 0              | None                              | 0-0      | 0/0  | 0             | 0.0  |    |
|                     |                   |                 |                 |             |                 |                 |             |                | Totals                            | U-U      | U/U  | U             | U.U  |    |

TennesseeTitans.com/Media

| Anthony K   | , ,  |   |  |   |   |   |   |  |
|---|--|---|--|---|---|---|---|--|
| Date  | Орр  | W-L   | G/S  | Tackle  | Sack  | Int   | FF  | <u>FR</u>                                |
| None  |  |   |  | _   |   | _   | _   |  |
| Totals  |  | 0-0   | 0/0  | 0   | 0.0   | 0   | 0   | 0  |
|   |  |   |  |   |   |   |   |  |
| Arden Key   | (OLB)  |   |  |   |   |   |   |  |
| Date  | Орр  | W-L   | G/S  | Tackle  | Sack  | Int   | FF  | <u>FR</u>                                |
| 9/23/18   | @Mia   | L   |  | 2   | 0.0   | 0   | 0   | 0  |
| 12/26/20  | Mia  | L   |  | 2   | 0.0   | 0   | 0   | 0  |
| Totals  |  | 0-2   | 2/0  | 4   | 0.0   | 0   | 0   | 0  |
|   |  |   |  |   |   |   |   |  |
| Harold Lan  | dry III (OLE   | 3)  |  |   |   |   |   |  |
| Date  | Opp  | W-L   | G/S  | Tackle  | Sack  | Int   | FF  | FR                                       |
| 1/2/22  | Mia  | W   | LB   | 3   | 1.0   | 0   | 0   | 0  |
| Totals  | IVIIC  | 1-0   | 1/1  | 3   | 1.0   | 0   | 0   | 0  |
| TOTALS  |  | 1-0   | 1/1  | 3   | 1.0   | U   | U   | U  |
| D M - C   | · (OD)   |   |  |   |   |   |   |  |
| Roger McC   |  |   |  |   |   |   |   |  |
| Date  | Орр  | W-L   | G/S  | Tackle  | Sack  | Int   | FF  | <u>FR</u>                                |
| None  |  |   |  |   |   |   |   |  |
| Totals  |  | 0-0   | 0/0  | 0   | 0.0   | 0   | 0   | 0  |
|   |  |   |  |   |   |   |   |  |
| TK McLend   | don Jr. (DE)   | )   |  |   |   |   |   |  |
| Date  | Opp  | W-L   | G/S  | Tackle  | Sack  | Int   | FF  | FR                                       |
| None  |  |   |  |   |   |   |   |  |
| Totals  |  | 0-0   | 0/0  | 0   | 0.0   | 0   | 0   | 0  |
| Totals  |  | 0-0   | 0/0  | U   | 0.0   | U   | U   | U  |
| Elijah Mata   | lon (CP)   |   |  |   |   |   |   |  |
| Elijah Molo   |  |   | - 10                                       |   |   |   |   |  |
| Date  |  | W-L   | G/S  | Tackle  | Sack  | Int   | FF  | <u>FR</u>                                |
| 1/2/22  | Mia  | W   | DB   | 1   | 0.0   | 0   | 0   | 1  |
| Totals  |  | 1-0   | 1/1  | 1   | 0.0   | 0   | 0   | 1  |
|   |  |   |  |   |   |   |   |  |
| Caleb Mur   | ohy (OLB)  |   |  |   |   |   |   |  |
| Date  | QqQ  | W-L   | G/S  | Tackle  | Sack  | Int   | FF  | FR                                       |
| None  | - 1-1-   |   |  |   |   |   |   |  |
| Totals  |  | 0-0   | 0/0  | 0   | 0.0   | 0   | 0   | 0  |
| iotais  |  | 0-0   | 0/0  | U   | 0.0   | U   | U   | U  |
|   |  | (OD)  |  |   |   |   |   |  |
| Sean Murp   | nv-Bunting   | 1 ((.B)   |  |   |   |   |   |  |
| -   |  |   | 0/0  |   |   |   |   |  |
| Date  | Орр  | W-L   | G/S  | Tackle  | Sack  | Int   | FF  | FR                                       |
| Date<br>None  |  | W-L   |  |   |   |   |   |  |
| Date  |  |   | G/S<br>0/0                                 | Tackle<br>0   | Sack<br>0.0   | Int<br>0  | FF<br>0   | FR<br>0                                  |
| Date<br>None<br>Totals  | Орр  | W-L   |  |   |   |   |   |  |
| Date<br>None  | Орр  | W-L   |  |   |   |   |   |  |
| Date<br>None<br>Totals  | Орр  | W-L   |  |   |   |   |   |  |
| Date None Totals Kyle Peko  | Opp<br>(DT)  | 0-0   | 0/0  | 0   | 0.0   | 0   | 0   | 0  |
| None Totals  Kyle Peko Date 12/3/17   | Opp (DT) Opp @Mia  | W-L<br>0-0<br>W-L   | 0/0  | 0<br>Tackle   | 0.0<br>Sack<br>0.0  | 0<br>Int<br>0   | <b>0 FF</b> 0   | <b>o FR</b> 0                            |
| None Totals  Kyle Peko Date 12/3/17 10/20/19  | Opp (DT) Opp @Mia Mia  | W-L 0-0 W-L L W   | 0/0  | 0<br>Tackle<br>2<br>1                                     | 0.0<br>Sack<br>0.0<br>0.0   | 0<br>Int<br>0<br>0  | 0<br>FF<br>0<br>0   | 0<br>FR<br>0<br>0                        |
| None Totals  Kyle Peko Date 12/3/17 10/20/19 1/2/22   | Opp (DT) Opp @Mia  | W-L 0-0 W-L   | 0/0<br>G/S                                 | 0<br>Tackle<br>2<br>1<br>2                                | 0.0<br>Sack<br>0.0<br>0.0<br>1.0                                      | 0<br>Int<br>0<br>0  | 0<br>FF<br>0<br>0   | <b>FR</b> 0 0 0                          |
| None Totals  Kyle Peko Date 12/3/17 10/20/19  | Opp (DT) Opp @Mia Mia  | W-L 0-0 W-L L W   | 0/0  | 0<br>Tackle<br>2<br>1                                     | 0.0<br>Sack<br>0.0<br>0.0   | 0<br>Int<br>0<br>0  | 0<br>FF<br>0<br>0   | 0<br>FR<br>0<br>0                        |
| None Totals  Kyle Peko Date 12/3/17 10/20/19 1/2/22 Totals  | Opp  (DT)  Opp  @Mia  Mia  Mia   | W-L 0-0 W-L   | 0/0<br>G/S                                 | 0<br>Tackle<br>2<br>1<br>2                                | 0.0<br>Sack<br>0.0<br>0.0<br>1.0                                      | 0<br>Int<br>0<br>0  | 0<br>FF<br>0<br>0   | <b>FR</b> 0 0 0                          |
| None Totals  Kyle Peko Date 12/3/17 10/20/19 1/2/22 Totals  Monty Rice  | Opp  (DT) Opp  @Mia Mia Mia  | W-L  0-0  W-L  W  V  1-2  | 0/0<br>G/S<br>3/0                          | 7 Tackle 2 1 2 5  | 0.0<br>Sack<br>0.0<br>0.0<br>1.0<br>1.0                               | 0<br>Int<br>0<br>0<br>0   | <b>o FF</b> 0 0 1 1   | <b>FR</b> 0 0 0 0 0                      |
| None Totals  Kyle Peko Date 12/3/17 10/20/19 1/2/22 Totals  Monty Rice Date   | Opp  (DT) Opp  @Mia Mia Mia  | W-L 0-0 W-L   | 0/0<br>G/S                                 | 0<br>Tackle<br>2<br>1<br>2                                | 0.0<br>Sack<br>0.0<br>0.0<br>1.0<br>1.0                               | 0<br>Int<br>0<br>0  | 0<br>FF<br>0<br>0   | <b>FR</b> 0 0 0                          |
| None Totals  Kyle Peko Date 12/3/17 10/20/19 1/2/22 Totals  Monty Rice  | Opp  (DT) Opp  @Mia Mia Mia  | W-L  0-0  W-L  W  V  1-2  | 0/0<br>G/S<br>3/0                          | 7 Tackle 2 1 2 5  | 0.0<br>Sack<br>0.0<br>0.0<br>1.0<br>1.0                               | 0<br>Int<br>0<br>0<br>0   | <b>o FF</b> 0 0 1 1   | <b>FR</b> 0 0 0 0 0                      |
| None Totals  Kyle Peko Date 12/3/17 10/20/19 1/2/22 Totals  Monty Rice Date   | Opp  (DT) Opp  @Mia Mia Mia  | W-L  0-0  W-L  W  V  1-2  | 0/0<br>G/S<br>3/0                          | 7 Tackle 2 1 2 5  | 0.0<br>Sack<br>0.0<br>0.0<br>1.0<br>1.0                               | 0<br>Int<br>0<br>0<br>0   | <b>o FF</b> 0 0 1 1   | <b>FR</b> 0 0 0 0 0                      |
| None Totals  Kyle Peko Date 12/3/17 10/20/19 1/2/22 Totals  Monty Rice Date None  | Opp  (DT) Opp  @Mia Mia Mia  | W-L 0-0 W-L W V 1-2 W-L   | 0/0<br>G/S<br>3/0<br>G/S                   | Tackle 2 1 2 5 Tackle                                     | 0.0  Sack  0.0  0.0  1.0  1.0  Sack                                   | 0<br>Int<br>0<br>0<br>0<br>0  | 0<br>FF<br>0<br>0<br>1<br>1                                 | 0<br>FR<br>0<br>0<br>0<br>0              |
| None Totals  Kyle Peko Date 12/3/17 10/20/19 1/2/22 Totals  Monty Rice Date None Totals   | Opp Opp Opp @Mia Mia Mia Mia Opp   | W-L 0-0 W-L W V 1-2 W-L   | 0/0<br>G/S<br>3/0<br>G/S                   | Tackle 2 1 2 5 Tackle                                     | 0.0  Sack  0.0  0.0  1.0  1.0  Sack                                   | 0<br>Int<br>0<br>0<br>0<br>0  | 0<br>FF<br>0<br>0<br>1<br>1                                 | 0<br>FR<br>0<br>0<br>0<br>0              |
| None Totals  Kyle Peko Date 12/3/17 10/20/19 1/2/22 Totals  Monty Rice Date None Totals  Jeffery Sim  | Opp Opp Opp OMia Mia Mia Opp Opp   | W-L 0-0 W-L W V 1-2 W-L 0-0   | 0/0<br>G/S<br>3/0<br>G/S<br>0/0            | 0 Tackle 2 1 2 5 Tackle 0                                 | 0.0  Sack  0.0  0.0  1.0  1.0  Sack  0.0                              | 0   Int   0   0   0   0   Int   0   | 0<br>FF<br>0<br>0<br>1<br>1<br>1<br>FF                      | 0<br>FR<br>0<br>0<br>0<br>0<br>FR        |
| None Totals  Kyle Peko Date 12/3/17 10/20/19 1/2/22 Totals  Monty Rice Date None Totals  Jeffery Sim  | Opp Opp @Mia Mia Mia Opp Opp   | W-L 0-0  W-L  W 1-2  W-L  W-L  W-L  | 0/0 G/S 3/0 G/S 0/0 G/S                    | Tackle  2 1 2 5  Tackle 0  Tackle                         | 0.0  Sack  0.0  1.0  1.0  Sack  0.0  Sack                             | 0   Int   0   0   0   Int   0   Int   | 0<br>FF<br>0<br>0<br>1<br>1<br>1<br>FF                      | FR 0 0 FR 0                              |
| None Totals  Kyle Peko Date 12/3/17 10/20/19 1/2/22 Totals  Monty Rice Date None Totals  Jeffery Sim Date 1/2/22  | Opp Opp Opp OMia Mia Mia Opp Opp   | W-L 0-0  W-L  W V 1-2  W-L  0-0  W-L  W   | 0/0 G/S 3/0 G/S 0/0 G/S DT                 | Tackle  2 1 2 5  Tackle 0  Tackle 1                       | Sack 0.0 1.0 1.0 Sack 0.0 Sack 0.0                                    | 0   Int   0   0   0   Int   0   Int   0   Int   0   | 0   FF   0   0   1   1   FF   0   FF   0   0     FF   0   0 | FR 0 0 FR 0 FR 0                         |
| None Totals  Kyle Peko Date 12/3/17 10/20/19 1/2/22 Totals  Monty Rice Date None Totals  Jeffery Sim  | Opp Opp @Mia Mia Mia Opp Opp   | W-L 0-0  W-L  W 1-2  W-L  W-L  W-L  | 0/0 G/S 3/0 G/S 0/0 G/S                    | Tackle  2 1 2 5  Tackle 0  Tackle                         | 0.0  Sack  0.0  1.0  1.0  Sack  0.0  Sack                             | 0   Int   0   0   0   Int   0   Int   | 0<br>FF<br>0<br>0<br>1<br>1<br>1<br>FF                      | FR 0 0 FR 0                              |
| None Totals  Kyle Peko Date 12/3/17 10/20/19 1/2/22 Totals  Monty Rice Date None Totals  Jeffery Sim Date 1/2/22 Totals   | Opp  (DT) Opp  @Mia Mia Mia Opp  ct (LB) Opp  mmons (DT) Opp Mia                         | W-L 0-0  W-L  W V 1-2  W-L  0-0  W-L  W   | 0/0 G/S 3/0 G/S 0/0 G/S DT                 | Tackle 2 1 2 5 Tackle 0 Tackle 1                          | Sack 0.0 1.0 1.0 Sack 0.0 Sack 0.0                                    | 0   Int   0   0   0   Int   0   Int   0   Int   0   | 0   FF   0   0   1   1   FF   0   FF   0   0     FF   0   0 | FR 0 0 FR 0 FR 0                         |
| None Totals  Kyle Peko Date 12/3/17 10/20/19 1/2/22 Totals  Monty Rice Date None Totals  Jeffery Sim Date 1/2/22 Totals  Teair Tart   | Opp  (DT) Opp @Mia Mia Mia Opp  Opp  Opp  Mmons (DT) Opp  Mia                            | W-L  0-0  W-L  W  1-2  W-L  0-0  W-L  W  1-0  | 0/0 G/S 3/0 G/S 0/0 G/S DT 1/1             | Tackle 2 1 2 5 Tackle 0 Tackle 1 1                        | Sack 0.0 1.0 1.0 Sack 0.0 Sack 0.0                                    | Int   0   0     Int   0     Int   0   0   0   0   0   0   0   0   0   | 0  FF 0 0 1 1  FF 0 0 FF 0 0                                | FR 0 0 FR 0 0                            |
| None Totals  Kyle Peko Date 12/3/17 10/20/19 1/2/22 Totals  Monty Rice Date None Totals  Jeffery Sim Date 1/2/22 Totals  Teair Tart   | Opp  (DT) Opp  @Mia Mia Mia Opp  Opp  Mmons (DT) Opp  Mia  (DT) Opp                      | W-L  0-0  W-L  W  1-2  W-L  0-0  W-L  W-L  W-L  | 0/0  G/S  3/0  G/S  0/0  G/S  DT           | Tackle  2 1 2 5  Tackle 0  Tackle 1 1 Tackle              | Sack 0.0 1.0 1.0 Sack 0.0 Sack 0.0 Sack 0.0 Sack 0.0 Sack             | Int   0   0     Int   | 0  FF 0 0 1 1  FF 0 0 FF                                    | FR 0 0 FR 0 0 0 0 0 0 0 0 0 0 0 0 0 0 0  |
| None Totals  Kyle Peko Date 12/3/17 10/20/19 1/2/22 Totals  Monty Rice Date None Totals  Jeffery Sim Date 1/2/22 Totals  Teair Tart Date 1/2/22                                     | Opp  (DT) Opp @Mia Mia Mia Opp  Opp  Opp  Mmons (DT) Opp  Mia                            | W-L  0-0  W-L  W  1-2  W-L  0-0  W-L  W  1-0  | 0/0 G/S 3/0 G/S 0/0 G/S DT 1/1 G/S         | Tackle  2 1 2 5  Tackle 0  Tackle 1 1 Tackle              | Sack 0.0 1.0 1.0 Sack 0.0 Sack 0.0 Sack 0.0 Sack 0.0 Sack 0.0         | Int   0     Int   Int   0     Int   Int | 0   | FR 0 0 FR 0 0 FR 0 0                     |
| None Totals  Kyle Peko Date 12/3/17 10/20/19 1/2/22 Totals  Monty Rice Date None Totals  Jeffery Sim Date 1/2/22 Totals  Teair Tart   | Opp  (DT) Opp  @Mia Mia Mia Opp  Opp  Mmons (DT) Opp  Mia  (DT) Opp                      | W-L  0-0  W-L  W  1-2  W-L  0-0  W-L  W-L  W-L  | 0/0 G/S 3/0 G/S 0/0 G/S DT 1/1             | Tackle  2 1 2 5  Tackle 0  Tackle 1 1 Tackle              | Sack 0.0 1.0 1.0 Sack 0.0 Sack 0.0 Sack 0.0 Sack 0.0 Sack             | Int   0   0     Int   | 0  FF 0 0 1 1  FF 0 0 FF                                    | FR 0 0 FR 0 0 0 0 0 0 0 0 0 0 0 0 0 0 0  |
| None Totals  Kyle Peko Date 12/3/17 10/20/19 1/2/22 Totals  Monty Rice Date None Totals  Jeffery Sim Date 1/2/22 Totals  Teair Tart Date 1/2/22 Totals                              | Opp  (DT) Opp  @Mia Mia Mia Mia Opp  nmons (DT Opp Mia  (DT) Opp Mia                     | W-L  0-0  W-L  W  1-2  W-L  0-0  W-L  W  1-0  | 0/0 G/S 3/0 G/S 0/0 G/S DT 1/1 G/S         | Tackle  2 1 2 5  Tackle 0  Tackle 1 1 Tackle              | Sack 0.0 1.0 1.0 Sack 0.0 Sack 0.0 Sack 0.0 Sack 0.0 Sack 0.0         | Int   0     Int   Int   0     Int   Int | 0   | FR 0 0 FR 0 0 0 FR 0 0 0 0 0 0 0 0 0 0 0 |
| None Totals  Kyle Peko Date 12/3/17 10/20/19 1/2/22 Totals  Monty Rice Date None Totals  Jeffery Sim Date 1/2/22 Totals  Teair Tart Date 1/2/22 Totals  K'Von Wall                  | Opp  (DT) Opp  @Mia Mia Mia Mia Opp  nmons (DT Opp Mia  (DT) Opp Mia                     | W-L  0-0  W-L  W  1-2  W-L  W  1-0  | 0/0 G/S 3/0 G/S 0/0 G/S DT 1/1 G/S         | Tackle  2 1 2 5  Tackle 0  Tackle 1 1  Tackle 0           | Sack 0.0 1.0 1.0 Sack 0.0 Sack 0.0 Sack 0.0 0.0                       | Int   0     Int   0     Int   0     Int   0     Int   0     Int   0     Int   0     Int   0     Int   Int   0     Int   Int | FF  | FR 0 0 FR 0 0 0 0 0 0 0 0 0 0 0 0 0 0 0  |
| None Totals  Kyle Peko Date 12/3/17 10/20/19 1/2/22 Totals  Monty Rice Date None Totals  Jeffery Sim Date 1/2/22 Totals  Teair Tart Date 1/2/22 Totals                              | Opp  (DT) Opp  @Mia Mia Mia Mia Opp  nmons (DT Opp Mia  (DT) Opp Mia                     | W-L  0-0  W-L  W  1-2  W-L  0-0  W-L  W  1-0  | 0/0 G/S 3/0 G/S 0/0 G/S DT 1/1 G/S         | Tackle  2 1 2 5  Tackle 0  Tackle 1 1 Tackle              | Sack 0.0 1.0 1.0 Sack 0.0 Sack 0.0 Sack 0.0 0.0                       | Int   0     Int   Int   0     Int   Int | 0   | FR 0 0 FR 0 0 0 FR 0 0 0 0 0 0 0 0 0 0 0 |
| None Totals  Kyle Peko Date 12/3/17 10/20/19 1/2/22 Totals  Monty Rice Date None Totals  Jeffery Sim Date 1/2/22 Totals  Teair Tart Date 1/2/22 Totals  K'Von Wall                  | Opp  (DT) Opp  @Mia Mia Mia Mia Opp  nmons (DT Opp Mia  (DT) Opp Mia                     | W-L  0-0  W-L  W  1-2  W-L  W  1-0  | 0/0 G/S 3/0 G/S 0/0 G/S DT 1/1 G/S         | Tackle  2 1 2 5  Tackle 0  Tackle 1 1  Tackle 0           | Sack 0.0 1.0 1.0 Sack 0.0 Sack 0.0 Sack 0.0 0.0                       | Int   0     Int   0     Int   0     Int   0     Int   0     Int   0     Int   0     Int   0     Int   Int   0     Int   Int | FF  | FR 0 0 FR 0 0 0 0 0 0 0 0 0 0 0 0 0 0 0  |
| None Totals  Kyle Peko Date 12/3/17 10/20/19 1/2/22 Totals  Monty Rice Date None Totals  Jeffery Sim Date 1/2/22 Totals  Teair Tart Date 1/2/22 Totals  K'Von Wall Date             | Opp  (DT) Opp  @Mia Mia Mia Mia Opp  nmons (DT Opp Mia  (DT) Opp Mia                     | W-L  0-0  W-L  W  1-2  W-L  W  1-0  | 0/0 G/S 3/0 G/S 0/0 G/S DT 1/1 G/S         | Tackle  2 1 2 5  Tackle 0  Tackle 1 1  Tackle 0           | Sack 0.0 1.0 1.0 Sack 0.0 Sack 0.0 Sack 0.0 0.0                       | Int   0     Int   0     Int   0     Int   0     Int   0     Int   0     Int   0     Int   0     Int   Int   0     Int   Int | FF  | FR 0 0 FR 0 0 0 0 0 0 0 0 0 0 0 0 0 0 0  |
| None Totals  Kyle Peko Date 12/3/17 10/20/19 1/2/22 Totals  Monty Rice Date None Totals  Jeffery Sim Date 1/2/22 Totals  Teair Tart Date 1/2/22 Totals  K'Von Wall Date None        | Opp  (DT) Opp  @Mia Mia Mia Mia Opp  nmons (DT Opp Mia  (DT) Opp Mia                     | W-L  0-0  W-L  W  1-2  W-L  W  1-0  W-L  W  W-L   | 0/0 G/S 3/0 G/S 0/0 G/S DT 1/1 G/S 1/0 G/S | Tackle  2 1 2 5  Tackle 0  Tackle 1 1  Tackle 1 Tackle    | Sack 0.0 1.0 1.0 Sack 0.0 Sack 0.0 Sack 0.0 Sack 0.0 Sack 0.0 Sack    | Int   0   0     Int   0   0     Int   0   0     Int   0   0   Int   1   1   1   1   1   1   1   1   1   | FF  | FR 0 0 FR 0 0 0 0 0 0 0 0 0 0 0 0 0 0 0  |
| None Totals  Kyle Peko Date 12/3/17 10/20/19 1/2/22 Totals  Monty Rice Date None Totals  Jeffery Sim Date 1/2/22 Totals  Teair Tart Date 1/2/22 Totals  K'Von Wall Date None Totals | Opp  (DT) Opp  @Mia Mia Mia Mia  (LB) Opp  Mia  (DT) Opp Mia  (DT) Opp Mia  (DT) Opp Opp | W-L  0-0  W-L  W  1-2  W-L  0-0  W-L  W  1-0  W-L  O-0  | 0/0 G/S 3/0 G/S 0/0 G/S DT 1/1 G/S 1/0 G/S | Tackle  2 1 2 5  Tackle 0  Tackle 1 1  Tackle 1 Tackle    | Sack 0.0 1.0 1.0 Sack 0.0 Sack 0.0 Sack 0.0 Sack 0.0 Sack 0.0 Sack    | Int   0   0     Int   0   0     Int   0   0     Int   0   0   Int   1   1   1   1   1   1   1   1   1   | FF  | FR 0 0 FR 0 0 0 0 0 0 0 0 0 0 0 0 0 0 0  |
| None Totals  Kyle Peko Date 12/3/17 10/20/19 1/2/22 Totals  Monty Rice Date None Totals  Jeffery Sim Date 1/2/22 Totals  Teair Tart Date 1/2/22 Totals  K'Von Wall Date None Totals | Opp  (DT) Opp  @Mia Mia Mia Mia  (LB) Opp  mmons (DT Opp Mia  (DT) Opp Mia  acc (S) Opp  | W-L  0-0  W-L  W  1-2  W-L  0-0  W-L  W  1-0  W-L  O-0  O  O  O  O  O  O  O  O  O  O  O  O  O | 0/0 G/S 3/0 G/S 0/0 G/S DT 1/1 G/S 1/0 G/S | Tackle  2 1 2 5  Tackle 0  Tackle 1 1  Tackle 1 0  Tackle | Sack 0.0 1.0 1.0 1.0 Sack 0.0 0.0 Sack 0.0 0.0 Sack 0.0 Sack 0.0 Sack | Int   0     Int   Int   0     Int   Int | FF  | FR 0 FR 0 0 FR 0 0 FR                    |
| None Totals  Kyle Peko Date 12/3/17 10/20/19 1/2/22 Totals  Monty Rice Date None Totals  Jeffery Sim Date 1/2/22 Totals  Teair Tart Date 1/2/22 Totals  K'Von Wall Date None Totals | Opp  (DT) Opp  @Mia Mia Mia Mia  (LB) Opp  mmons (DT) Opp Mia  (DT) Opp Mia  acc (S) Opp | W-L  0-0  W-L  W  1-2  W-L  0-0  W-L  W  1-0  W-L  O-0  O  O  O  O  O  O  O  O  O  O  O  O  O | 0/0 G/S 3/0 G/S 0/0 G/S DT 1/1 G/S 1/0 G/S | Tackle  2 1 2 5  Tackle 0  Tackle 1 1  Tackle 1 Tackle    | Sack 0.0 1.0 1.0 1.0 Sack 0.0 0.0 Sack 0.0 0.0 Sack 0.0 Sack 0.0 Sack | Int   0     Int   Int   0     Int   Int | FF  | FR 0 0 FR 0 0 0 0 0 0 0 0 0 0 0 0 0 0 0  |

# FRANCHISE PRIMETIME SUMMARY

All-time, the Titans are 47-47 in primetime telecasts, which includes regular season games played on Monday, Tuesday, Thursday, Friday, Saturday and Sunday evenings.

This week's game is the Titans' second of two scheduled primetime appearances of the 2023 campaign. Earlier in the season, they lost on the road to the Pittsburgh Steelers on Thursday night, Nov. 2.

### Franchise history in primetime games:

| Day            | Overall | Pct.  | Home  | Road  |
|----------------|---------|-------|-------|-------|
| Monday Night   | 25-19   | .568  | 15-9  | 10-10 |
| Tuesday Night  | 1-0     | 1.000 | 1-0   | 0-0   |
| Thursday Night | 8-12    | .400  | 7-5   | 1-7   |
| Friday Night   | 0-1     | .000  | 0-1   | 0-0   |
| Saturday Night | 1-3     | .250  | 0-2   | 1-1   |
| Sunday Night   | 12-12   | .500  | 8-5   | 4-7   |
| Totals         | 47-47   | .500  | 31-22 | 16-25 |

# **MONDAY NIGHT HISTORY**

The Titans play on Monday Night Football this week for the 45th time in franchise history. The team enters the game with an all-time record of 25-19 on the Monday primetime stage.

Mike Vrabel is 3-2 as a head coach on Monday Night Football.

In the franchise's "Titans era" (since 1999), the Titans are 14-8 on Monday night, including wins on eight of the last 11 occasions.

### All-time Monday night games in Oilers/Titans history:

| Year | Date     | Opponent               | Score | Result |
|------|----------|------------------------|-------|--------|
| 1970 | Dec. 7   | CLEVELAND (ABC)        | 10-21 | L      |
| 1972 | Oct. 9   | OAKLAND (ABC)          | 0-34  | L      |
| 1975 | Nov. 24  | PITTSBURGH (ABC)       | 9-32  | L      |
| 1976 | Nov. 1   | at Baltimore (ABC)     | 14-38 | L      |
| 1978 | Oct. 23  | at Pittsburgh (ABC)    | 24-17 | W      |
| 1978 | Nov. 20  | MIAMI (ABC)            | 35-30 | W      |
| 1979 | Nov. 5   | at Miami (ABC)         | 9-6   | W      |
| 1979 | Dec. 10  | PITTSBURGH (ABC)       | 20-17 | W      |
| 1980 | Sept. 15 | at Cleveland (ABC)     | 16-7  | W      |
| 1980 | Nov. 10  | NEW ENGLAND (ABC)      | 38-34 | W      |
| 1981 | Oct. 26  | at Pittsburgh (ABC)    | 13-26 | L      |
| 1982 | Dec. 13  | DALLAS (ABC)           | 7-37  | L      |
| 1988 | Nov. 7   | CLEVELAND (ABC)        | 24-17 | W      |
| 1989 | Nov. 13  | CINCINNATI (ABC)       | 26-24 | W      |
| 1990 | Nov. 26  | BUFFALO (ABC)          | 27-24 | W      |
| 1991 | Sept. 16 | KANSAS CITY (ABC)      | 17-7  | W      |
| 1991 | Dec. 2   | PHILADELPHIA (ABC)     | 6-13  | L      |
| 1992 | Dec. 7   | CHICAGO (ABC)          | 24-7  | W      |
| 1993 | Oct. 11  | at Buffalo (ABC)       | 7-35  | L      |
| 1994 | Oct. 3   | at Pittsburgh (ABC)    | 14-30 | L      |
| 1994 | Oct. 24  | at Philadelphia (ABC)  | 6-21  | L      |
| 1994 | Nov. 21  | N.Y. GIANTS (ABC)      | 10-13 | L      |
| 2000 | Oct. 16  | JACKSONVILLE (ABC)     | 27-13 | W      |
| 2000 | Oct. 30  | at Washington (ABC)    | 27-21 | W      |
| 2000 | Dec. 25  | DALLAS (ABC)           | 31-0  | W      |
| 2001 | Oct. 29  | at Pittsburgh (ABC)    | 7-34  | L      |
| 2001 | Nov. 12  | BALTIMORE (ABC)        | 10-16 | L      |
| 2002 | Dec. 16  | NEW ENGLAND (ABC)      | 24-7  | W      |
| 2003 | Dec. 1   | at New York Jets (ABC) | 17-24 | L      |
| 2004 | Oct. 11  | at Green Bay (ABC)     | 48-27 | W      |
| 2004 | Dec. 13  | KANSAS CITY (ABC)      | 38-49 | L      |
| 2007 | Sept. 24 | at New Orleans (ESPN)  | 31-14 | W      |
| 2007 | Nov. 19  | at Denver (ESPN)       | 20-34 | L      |
| 2008 | Oct. 27  | INDIANAPOLIS (ESPN)    | 31-21 | W      |
| 2009 | Nov. 23  | at Houston (ESPN)      | 20-17 | W      |
| 2010 | Oct. 18  | at Jacksonville (ESPN) | 30-3  | W      |

| 2012 | Dec. 17  | N.Y. JETS (ESPN)    | 14-10 | W |
|------|----------|---------------------|-------|---|
| 2014 | Nov. 17  | PITTSBURGH (ESPN)   | 24-27 | L |
| 2017 | Oct. 16  | INDIANAPOLIS (ESPN) | 36-22 | W |
| 2018 | Nov. 5   | at Dallas (ESPN)    | 28-14 | W |
| 2018 | Nov. 26  | at Houston (ESPN)   | 17-34 | L |
| 2020 | Sept. 14 | at Denver           | 16-14 | W |
| 2021 | Oct. 18  | BUFFALO (ESPN)      | 34-31 | W |
| 2022 | Sept. 19 | at Buffalo (ESPN)   | 7-41  | L |
| 2023 | Dec. 11  | at Miami (ESPN)     |       |   |

**All-Time Monday Night Record** 

25-19

Page 14

# PRIMETIME GAMES IN THE TITANS ERA

All primetime results in the "Titans era" (since 1999):

| 7 tii | oto rooutto                       | the mans era (since 1999).  |       |        |
|-------|-----------------------------------|-----------------------------|-------|--------|
| Year  | Day, Date                         | Opponent                    | Score | Result |
| 1999  | Sun., Nov. 7                      | at Miami (ESPN)             | 0-17  | L      |
| 1999  | Thurs., Dec. 9                    | OAKLAND (ESPN)              | 21-14 | W      |
| 2000  | Sun., Sept. 3                     | at Buffalo (ESPN)           | 13-16 | L      |
| 2000  | Mon., Oct. 16                     | JACKSONVILLE (ABC)          | 27-13 | W      |
| 2000  | Mon., Oct. 30                     | at Washington (ABC)         | 27-21 | W      |
| 2000  | Mon, Dec. 25                      | DALLAS (ABC)                | 31-0  | W      |
| 2001  | Sun, Sept. 9                      | MIAMI (ESPN)                | 23-31 | L      |
| 2001  | Mon., Oct. 29                     | at Pittsburgh (ABC)         | 7-34  | L      |
| 2001  | Mon., Nov. 12                     | BALTIMORE (ABC)             | 10-16 | L      |
| 2001  | Sat., Dec. 22                     | at Oakland (ABC)            | 13-10 | W      |
| 2002  | Mon., Dec. 16                     | NEW ENGLAND (ABC)           | 24-7  | W      |
| 2003  | Sun., Sept. 7                     | OAKLAND (ESPN)              | 25-20 | W      |
| 2003  | Mon., Dec. 1                      | at New York Jets (ABC)      | 17-24 | L      |
| 2004  | Mon., Oct. 11                     | at Green Bay (ABC)          | 48-27 | W      |
| 2004  | Mon., Dec. 13                     | KANSAS CITY (ABC)           | 38-49 | L      |
| 2004  | Sat., Dec. 25                     | DENVER (ESPN)               | 16-37 |        |
| 2004  | Mon., Sept. 24                    | at New Orleans (ESPN)       | 31-14 | W      |
| 2007  | Mon., Nov. 19                     | at Denver (ESPN)            | 20-34 | L VV   |
| 2007  | Sun., Dec. 30                     | at Indianapolis (NBC)       | 16-10 | W      |
|       | *                                 | INDIANAPOLIS (ESPN)         | 31-21 | W      |
| 2008  | Mon., Oct. 27<br>Thurs., Sept. 10 | ` ` `                       |       |        |
| 2009  | ′ '                               | at Pittsburgh (NBC)         | 10-13 | L (OT) |
| 2009  | Sun., Oct. 11                     | INDIANAPOLIS (NBC)          | 9-31  | L      |
| 2009  | Mon., Nov. 23                     | at Houston (ESPN)           | 20-17 | W      |
| 2009  | Fri., Dec. 25                     | SAN DIEGO (NFLN)            | 17-42 | L      |
| 2010  | Mon., Oct. 18                     | at Jacksonville (ESPN)      | 30-3  | W      |
| 2010  | Thur., Dec. 9                     | INDIANAPOLIS (NFLN)         | 28-30 | L      |
| 2012  | Thur., Oct. 11                    | PITTSBURGH (NFLN)           | 26-23 | W      |
| 2012  | Mon., Dec. 17                     | N.Y. JETS (ESPN)            | 14-10 | W      |
| 2013  | Thur., Nov. 14                    | INDIANAPOLIS (NFLN)         | 27-30 | L      |
| 2014  | Mon., Nov. 17                     | PITTSBURGH (ESPN)           | 24-27 | L      |
| 2014  | Thur., Dec. 18                    | at Jacksonville (NFLN)      | 13-21 | L      |
| 2015  | Thur., Nov. 19                    | at Jacksonville (NFLN)      | 13-19 | L      |
| 2016  | Thur., Oct. 27                    | JACKSONVILLE (NFLN)         | 36-22 | W      |
| 2017  | Mon., Oct. 16                     | INDIANAPOLIS (ESPN)         | 36-22 | W      |
| 2017  | Thur., Nov. 16                    | at Pittsburgh (NBC/NFLN)    | 17-40 | L      |
| 2018  | Mon., Nov. 5                      | at Dallas (ESPN)            | 28-14 | W      |
| 2018  | Mon., Nov. 26                     | at Houston (ESPN)           | 17-34 | L      |
| 2018  | Thur., Dec. 6                     | JACKSONVILLE (FOX/NFLN)     |       | W      |
| 2018  | Sun., Dec. 30                     | INDIANAPOLIS (NBC)          | 17-33 | L      |
| 2019  | Thur., Sept. 19                   | at Jacksonville (NFLN)      | 7-20  | L      |
| 2020  | Mon., Sept. 14                    | at Denver (ESPN)            | 16-14 | W      |
| 2020  | Tues., Oct. 13                    | BUFFALO (CBS)               | 42-16 | W      |
| 2020  | Thur., Nov. 12                    | INDIANAPOLIS (FOX/NFLN)     | 17-34 | L      |
| 2020  | Sun., Dec. 27                     | at Green Bay (NBC)          | 14-40 | L      |
| 2021  | Mon., Oct. 18                     | BUFFALO (ESPN)              | 34-31 | W      |
| 2021  | Sun., Nov. 7                      | at Los Angeles Rams (NBC)   | 28-16 | W      |
| 2021  | Thur., Dec. 23                    | SAN FRANCISCO (NFLN)        | 20-17 | W      |
| 2022  | Mon., Sept. 19                    | at Buffalo (ESPN)           | 7-41  | L      |
| 2022  | Sun., Nov. 6                      | at Kansas City (NBC)        | 17-20 | L (OT) |
| 2022  | Thur., Nov. 17                    | at Green Bay (Prime Video)  | 27-17 | W      |
| 2022  | Thur., Dec. 29                    | DALLAS (Prime Video)        | 13-27 | L      |
| 2022  | Sat., Jan. 7                      | at Jacksonville (ESPN/ABC)  | 16-20 | L      |
| 2023  | Thur., Nov. 2                     | at Pittsburgh (Prime Video) | 16-20 | L      |
| 2023  | Mon., Dec. 11                     | at Miami (ESPN)             | 10 20 | _      |
| 2020  | 141011., DGC. 11                  | at Mianii (LOI N)           |       |        |

# **REGULAR TITANS LINEUP**

### **OFFENSIVE STARTERS**

WR 16-Treylon Burks (6-2, 225, 2nd Year/2nd with Titans, Arkansas) - The 18th overall pick in 2022 tied for third on the team in receiving yards (444) and tied for third in receptions (33) as a rookie. In three years at Arkansas (2019-21), he became the sixth all-time leading receiver in school history (146 receptions for 2,399 yards) and tied for the fifth-most touchdown catches in school annals (18).

|        | G  | GS | Rec | Yds | Avg  | Lg | TD |
|--------|----|----|-----|-----|------|----|----|
| 2023   | 6  | 5  | 8   | 122 | 15.3 | 70 | 0  |
| Career | 17 | 11 | 41  | 566 | 13.8 | 70 | 1  |

TE 88-Trevon Wesco (6-3, 267, 5th year/1st with Titans, West Virginia) - A fourth-round pick in 2019, Wesco began his career with three years at the New York Jets (2019-21) and one season with the Bears (2022) before joining the Titans as an unrestricted free agent in 2023.

|        | G  | GS | Rec | Yds | Avg  | Lg | TD |
|--------|----|----|-----|-----|------|----|----|
| 2023   | 12 | 9  | 1   | 21  | 21.0 | 21 | 0  |
| Career | 66 | 22 | 9   | 134 | 14.9 | 32 | 0  |

LT 79-Jaelyn Duncan (6-6, 306, Rookie, Maryland) - The sixth-round pick (186th overall) played five seasons at Maryland, where he appeared in 42 games with 39 starts at left tackle.

2023 & Career G/GS: 6/2

LG 77-Peter Skoronski (6-4, 313, Rookie, Northwestern) - The 11th overall pick did not miss a game or a start in his three seasons at Northwestern, appearing in 33 contests at left tackle. In his third year, he became the first unanimous first-team All-American in Northwestern history.
2023 & Career G/GS: 9/9

55-<u>Aaron Brewer</u> (6-1, 295, 4th Year/4th with Titans, Texas State) - The former undrafted free agent emerged as a full-time starter in 2022 at left guard before shifting to center for 2023. He started 23 games from 2020-22. 2023 G/GS: 12/12, Career G/GS: 53/35

RG 60-<u>Daniel Brunskill</u> (6-5, 300, 5th Year/1st with Titans, San Diego St.) - After entering the NFL as a rookie free agent in 2017, he spent two years with Atlanta before joining the 49ers in 2019. He started 42 total games at four different positions before arriving in Tennessee.

2023 G/GS: 11/11, Career G/GS: 72/53

RT 75-<u>Dillon Radunz</u> (6-6, 301, 3rd Year/3rd with Titans, North Dakota State)
- The 2021 second-round draft pick appeared in 23 games with five starts in his first two seasons, including four starts in 2022. He started 32 career games at left tackle in college.

2023 G/GS: 11/6, Career G/GS: 34/11

TE 85-<u>Chig Okonkwo</u> (6-3, 238, 2nd Year/2nd with Titans, Maryland) - The 2022 fourth-rounder set the franchise rookie tight end record with 450 receiving yards and tied for the third-best reception total (32) among Titans/ Oilers rookie tight ends. At Maryland (2018-21), he had 77 catches for 717 yards and eight touchdowns.

|        | G  | GS | Rec | Yds | Avg  | Lg | TD |
|--------|----|----|-----|-----|------|----|----|
| 2023   | 12 | 8  | 35  | 313 | 8.9  | 39 | 0  |
| Career | 29 | 16 | 67  | 763 | 11.4 | 48 | 3  |

WR 10-<u>DeAndre Hopkins</u> (6-1, 212, 11th Year/1st with Titans, Clemson) - A first-round pick in 2013, the five-time Pro Bowler played in Houston from 2013-19 and in Arizona from 2020-22. During his first 10 seasons, he led the NFL in receptions (853) and was second in receiving yards (11,298).

|        | G   | GS  | Rec   | Yds   | Avg  | Lg  | TD |
|--------|-----|-----|-------|-------|------|-----|----|
| 2023   | 12  | 12  | 50    | 774   | 15.5 | 61t | 5  |
| Career | 157 | 157 | 903 1 | 2 072 | 13 4 | 76t | 76 |

QB 8-Will Levis (6-4, 229, Rookie, Kentucky) - The second-round pick (33rd overall) spent two years at Kentucky after beginning his collegiate career at Penn State. He was 17-7 as a starter at Kentucky, passing for 5,233 yards and 43 touchdowns with 11 additional rushing touchdowns.

|            | G | GS | Att | Cmp | Pct  | Yds   | TD | Int | Lg  | Sk | Rate |
|------------|---|----|-----|-----|------|-------|----|-----|-----|----|------|
| '23/Career | 6 | 6  | 185 | 107 | 57.8 | 1,266 | 7  | 2   | 61t | 19 | 86.9 |

RB 22-Derrick Henry (6-3, 247, 8th Year/8th with Titans, Alabama) - The former Heisman winner, 2016 second-round pick and two-time NFL rushing champion (2019-20) finished second in the NFL in rushing in 2022 (1,538 yards). No NFL player had more rushing yards (8,335) or rushing touchdowns (78) from 2016 to 2022.

|        | G   | GS | Att   | Yds  | Avg | Lg  | TD | Rec | Yds   | Avg | Lg  | TD |
|--------|-----|----|-------|------|-----|-----|----|-----|-------|-----|-----|----|
| 2023   | 12  | 12 | 197   | 841  | 4.3 | 63  | 8  | 22  | 185   | 8.4 | 46  | 0  |
| Career | 114 | 83 | 1,947 | 9176 | 4.7 | 99t | 86 | 149 | 1,429 | 9.6 | 75t | 3  |

### **OFFENSIVE RESERVES**

T 71-Andre Dillard (6-5, 315, 5th Year/1st with Titans, Washington State) -The 22nd overall pick in 2019 spent four years in Philadelphia before signing with the Titans in 2023. He appeared in 43 games with nine starts for the Eagles.

2023 G/GS: 11/8, Career G/GS: 54/17

WR 14-Colton Dowell (6-3, 312, Rookie, Tennessee-Martin) - The seventh-round pick and native of Lebanon, Tenn., appeared in 47 collegiate games and totaled 177 receptions for 2,796 yards and 19 touchdowns.

 G
 GS
 Rec
 Yds
 Avg
 Lg
 TD

 2023/Career
 6
 0
 0
 0
 0

C/G 62-Corey Levin (6-4, 307, 5th Year/5th with Titans, Chattanooga) - A sixth-round pick in 2017, Levin re-joined the Titans in 2021 after being claimed off waivers from the N.Y. Jets. He also spent time with the Broncos, Bears and Patriots. His 17 games played and three starts in 2022 were career highs. 2023 G/GS: 11/0, Career G/GS: 56/4

WR 11-Chris Moore (6-1, 200, 8th Year/1st with Titans, Cincinnati) - A fourth-round pick in 2016, Moore spent five seasons with the Ravens before playing with the Texans from 2021-22. He had a career-best 48 receptions and 548 yards in 2022.

|        | G   | GS | Kec | Yas   | Avg  | Lg  | עו |
|--------|-----|----|-----|-------|------|-----|----|
| 2023   | 12  | 4  | 13  | 292   | 22.5 | 49  | 0  |
| Career | 101 | 17 | 129 | 1,578 | 12.2 | 67t | 8  |

WR 18-Kyle Philips (5-11, 189, 2nd Year/2nd with Titans, UCLA) - The fifth-round receiver was limited to four games as a rookie due to injuries. At UCLA, he totaled 163 receptions for 1,821 yards and 17 touchdowns, and he added 25 punt returns for 496 yards (19.8 avg.) and two scores.

|        | G  | GS | Rec | Yds | Avg  | Lg | TD |
|--------|----|----|-----|-----|------|----|----|
| 2023   | 7  | 0  | 13  | 166 | 12.8 | 29 | 0  |
| Career | 11 | 0  | 21  | 244 | 11.6 | 29 | 0  |

RB 32-Tyjae Spears (5-11, 195, Rookie, Tulane) - The third-round pick appeared in 33 games with 20 starts at Tulane, totaling 2,910 yards and 31 touchdowns on 427 carries and adding 48 receptions for 564 yards and three scores. He ended his career as the school's all-time leader in yards per carry (6.8).

| G             | GS | Att | Yds | Avg | Lg | TD | Rec | Yds | Avg | Lg | TD |
|---------------|----|-----|-----|-----|----|----|-----|-----|-----|----|----|
| '23/Career 12 | 0  | 66  | 329 | 5.0 | 23 | 1  | 33  | 192 | 5.8 | 48 | 0  |

QB 17-Ryan Tannehill (6-4, 217, 12th Year/5th with Titans, Texas A&M) - Acquired via trade from Miami in 2019, he led the Titans to three consecutive playoff appearances and two division titles in his first three seasons. From the time he took over as the Titans' starter in 2019 through 2022, his 100.7 passer rating ranked fourth in the NFL.

|        | G   | GS  | Att   | Cmp   | Pct  | Yds    | TD  | Int | Lg  | Sk  | Rate |
|--------|-----|-----|-------|-------|------|--------|-----|-----|-----|-----|------|
| 2023   | 7   | 6   | 158   | 98    | 62.0 | 1,128  | 2   | 6   | 70  | 19  | 71.9 |
| Career | 152 | 149 | 4.692 | 3.012 | 64.2 | 34.393 | 214 | 114 | 91t | 402 | 91.2 |

WR 15-Nick Westbrook-Ikhine (6-2, 211, 4th Year/4th with Titans, Indiana) The former undrafted free agent emerged as a regular on offense in 2021, and in 2022, he set a career high in games (17) and starts (13).

|        | G  | GS | Rec | Yds   | Avg  | Lg  | TD |
|--------|----|----|-----|-------|------|-----|----|
| 2023   | 12 | 7  | 25  | 309   | 12.4 | 33t | 3  |
| Career | 59 | 28 | 91  | 1,215 | 13.4 | 63t | 10 |

81-Josh Whyle (6-7, 248, Rookie, Cincinnati) - The fifth-round pick appeared in 52 games with 20 starts over five seasons at Cincinnati, catching 88 passes for 1,062 yards. His 15 career touchdown grabs set the Bearcats' school record for a tight end.

 G
 GS
 Rec
 Yds
 Avg
 Lg
 TD

 2023/Career
 11
 3
 9
 94
 10.4
 24
 1

QB 7-<u>Malik Willis</u> (6-1, 219, 2nd Year/2nd with Titans, Liberty) - The 2022 third-rounder appeared in eight games with three starts as a rookie. In college, he spent three years at Liberty after transferring from Auburn, and during two seasons as Liberty's starter (2020-21), he led the FBS with 74 total passing (47) and rushing (27) touchdowns.

|        | G  | GS | Att | Cmp | Pct  | Yds | TD | Int | Lg | Sk Rate |
|--------|----|----|-----|-----|------|-----|----|-----|----|---------|
| 2023   | 3  | 0  | 5   | 4   | 80.0 | 74  | 0  | 0   | 48 | 4 118.8 |
| Career | 11 | 3  | 66  | 35  | 53.0 | 350 | 0  | 3   | 48 | 14 49.4 |

### **SPECIALISTS**

LS 46-Morgan Cox (6-4, 233, 14th Year/3rd with Titans, Tennessee) - Cox earned his fifth Pro Bowl berth in 2022. He was signed as an unrestricted free agent in 2021 after playing his first 11 seasons in Baltimore, where he was selected to four Pro Bowls.

2023 G/GS: 12/0, Career G/GS: 211/0

### **REGULAR TITANS LINEUP**

6-Nick Folk (6-1, 225, 16th Year/1st with Titans, Arizona) - Folk spent 15 previous seasons with Dallas (2007-09), New York Jets (2010-2016), Tampa Bay (2017) and New England (2019-22) before a 2023 trade sent him from the Patriots to the Titans. He holds the NFL record for consecutive field goals made (64) under 50 yards.

|        | G   | FGM | FGA | Pct  | Lg | XPM | XPA | Pts Pts |  |
|--------|-----|-----|-----|------|----|-----|-----|---------|--|
| 2023   | 12  | 24  | 25  | 96.0 | 53 | 19  | 20  | 91      |  |
| Career | 223 | 377 | 451 | 83.6 | 56 | 477 | 493 | 1,608   |  |

P 4-Ryan Stonehouse (5-10, 193, 2nd Year/2nd with Titans, Colorado State) - The undrafted rookie was named second-team All-Pro in 2022 after setting the NFL record for gross punting average (53.1) as well as the record for rookie net punting average (44.0).

|        | G  | Punt | Yds   | Avg  | TB | In20 | Lg | Blk | NetAvg |
|--------|----|------|-------|------|----|------|----|-----|--------|
| 2023   | 12 | 53   | 2,812 | 53.1 | 10 | 28   | 74 | 1   | 43.8   |
| Career | 29 | 143  | 7,591 | 53.1 | 19 | 58   | 74 | 1   | 44.0   |

### **DEFENSIVE STARTERS**

DE 96-Denico Autry (6-5, 285, 10th Year/3rd with Titans, Mississippi State) - Originally a rookie free agent with the Raiders in 2014, he played for the Raiders (2014-17) and Colts (2018-20) before joining the Titans in 2021. His 17 sacks from 2021-22 led the Titans, as did his eight sacks in 2022.

|        | GP  | GS | Tackle | Sack | QBP | TFL | Int | PD | FF | FR |
|--------|-----|----|--------|------|-----|-----|-----|----|----|----|
| 2023   | 12  | 10 | 38     | 9.0  | 42  | 10  | 0   | 4  | 2  | 0  |
| Career | 137 | 85 | 313    | 56.5 | 184 | 78  | 0   | 33 | 7  | 3  |

NT 93-Teair Tart (6-2, 304, 4th Year/4th with Titans, Florida International) -Originally an undrafted free agent in 2020, his production increased in each of his first three seasons, including career highs with 16 starts, 34 tackles and 1.5 sacks in 2022.

|        | GP | GS | Tackle | Sack | QBP | TFL | Int | PD | FF | FR |
|--------|----|----|--------|------|-----|-----|-----|----|----|----|
| 2023   | 10 | 8  | 20     | 1.0  | 11  | 7   | 0   | 0  | 0  | 0  |
| Career | 44 | 35 | 75     | 2.5  | 38  | 15  | 1   | 7  | 0  | 1  |

OT 98-<u>Jeffery Simmons</u> (6-4, 305, 5th Year/5th with Titans, Mississippi State) - The 19th overall draft pick in 2019 appeared in 56 games with 54 starts in his first four seasons. From 2020-22, he led the team with 19 sacks, including 7.5 sacks in 2022. He earned Pro Bowl berths in 2021 and 2022.

|        | GP | GS | Tackle | Sack | QBP | TFL | Int | PD | FF | FR |
|--------|----|----|--------|------|-----|-----|-----|----|----|----|
| 2023   | 12 | 12 | 44     | 5.5  | 38  | 11  | 0   | 1  | 1  | 1  |
| Career | 68 | 66 | 240    | 26.5 | 173 | 37  | Ω   | 20 | 3  | 4  |

OLB 49-Arden Key (6-5, 240, 6th Year/1st with Titans, Louisiana State) - The former third-round pick signed in Tennessee in 2023 following stops in Oakland/Las Vegas (2018-20), San Francisco (2021) and Jacksonville (2022). He totaled 14 sacks in 71 career games before arriving in Tennessee.

|        | GP | GS | Tackle | Sack | QBP | TFL | Int | PD | FF | FR |
|--------|----|----|--------|------|-----|-----|-----|----|----|----|
| 2023   | 12 | 5  | 20     | 4.0  | 43  | 2   | 0   | 1  | 1  | 0  |
| Career | 83 | 18 | 118    | 18.0 | 161 | 20  | 0   | 6  | 1  | 1  |

LB 2-Azeez Al-Shaair (6-2, 228, 5th Year/1st with Titans, Florida Atlantic) The former undrafted free agent signed with the Titans in 2023 after appearing in 56 games with 31 starts in four seasons with the 49ers (2019-22).

| _      | GP | GS | Tackle | Sack | QBP | TFL | Int | PD | FF | FR |
|--------|----|----|--------|------|-----|-----|-----|----|----|----|
| 2023   | 12 | 12 | 114    | 2.0  | 8   | 4   | 0   | 4  | 0  | 1  |
| Career | 68 | 43 | 305    | 4 0  | 17  | 15  | 2   | 11 | 2  | 4  |

LB 50-Jack Gibbens (6-3, 242, 2nd Year/2nd with Titans, Minnesota) - The 2022 undrafted rookie appeared in four games with one start in 2022. In college, he posted 92 tackles in one season at Minnesota (2021) after playing four seasons at Abilene Christian (2017-20).

|        | GP | GS | lackie | Sack | QBP | IFL | Int | עץ | FF | FR |
|--------|----|----|--------|------|-----|-----|-----|----|----|----|
| 2023   | 12 | 11 | 79     | 1.0  | 6   | 2   | 0   | 3  | 0  | 0  |
| Career | 17 | 13 | 106    | 1.0  | 6   | 2   | 1   | 4  | 0  | 0  |

OLB 58-Harold Landry III (6-2, 252, 6th Year/6th with Titans, Boston College)

- The 41st overall draft pick in 2018 totaled a team-high 31 sacks from 201821. He started every game for the third consecutive season in 2021 and led the defense with a career-high 12 sacks, earning his first Pro Bowl berth. He missed the entire 2022 campaign while on injured reserve.

|        | GP | GS | Tackle | Sack | QBP | TFL | Int | PD | FF | FR |
|--------|----|----|--------|------|-----|-----|-----|----|----|----|
| 2023   | 12 | 8  | 49     | 5.5  | 31  | 6   | 0   | 0  | 0  | 0  |
| Career | 76 | 60 | 320    | 36.5 | 158 | 36  | 2   | 8  | 3  | 2  |

CB 0-Sean Murphy-Bunting (6-0, 195, 5th Year/1st with Titans, Central Michigan) - The 2019 second-rounder spent his first four seasons in Tampa Bay before signing with the Titans in 2023. In 53 career games with the Bucs, he notched 36 starts and six interceptions.

|        | GP | GS | Tackle | Sack | QBP | TFL | Int | PD | FF | FR |
|--------|----|----|--------|------|-----|-----|-----|----|----|----|
| 2023   | 10 | 10 | 40     | 0.0  | 3   | 0   | 1   | 5  | 2  | 1  |
| Career | 63 | 46 | 218    | 1.0  | 10  | 6   | 7   | 26 | 6  | 2  |

CB 21-Roger McCreary (5-11, 190, 2nd Year/2nd with Titans, Auburn) - The 2022 second-rounder started all 17 games as a rookie and ranked third on the team with 85 tackles. He was a two-year starter at Auburn, where he compiled six interceptions and 35 passes defensed in 42 games (23 starts).

|        | GP | GS | Tackle | Sack | QBP | TFL | Int | PD | FF | FR |
|--------|----|----|--------|------|-----|-----|-----|----|----|----|
| 2023   | 10 | 6  | 49     | 2.0  | 4   | 4   | 1   | 3  | 1  | 0  |
| Career | 27 | 23 | 133    | 2.0  | 5   | 6   | 2   | 11 | 1  | 0  |

Page 16

37-<u>Amani Hooker</u> (5-11, 210, 5th Year/5th with Titans, Iowa) - The 2019 fourth-round pick played in 53 games with 24 starts in his first four seasons. His six total interceptions from 2020-22 ranked second on the team. Injuries limited him to nine games in 2022.

|        | GP | GS | Tackle | Sack | QBP | TFL | Int | PD | FF | FR |
|--------|----|----|--------|------|-----|-----|-----|----|----|----|
| 2023   | 11 | 11 | 67     | 0.0  | 2   | 3   | 1   | 6  | 0  | 0  |
| Career | 64 | 35 | 232    | 0.0  | 6   | 6   | 7   | 21 | 2  | 1  |

CB 26-Kristian Fulton (5-11, 197, 4th Year/4th with Titans, Louisiana State)
- The 2020 second-rounder appeared in 30 games with 26 starts over his first three seasons, totaling four interceptions and 20 passes defensed. He produced 48 tackles and one interception in 2022.

|        | GP | GS | Tackle | Sack | QBP | TFL | Int | PD | FF | FR |
|--------|----|----|--------|------|-----|-----|-----|----|----|----|
| 2023   | 11 | 11 | 46     | 0.0  | 0   | 2   | 0   | 5  | 0  | 0  |
| Career | 41 | 37 | 150    | 1.0  | 1   | 6   | 4   | 25 | 1  | 1  |

### **DEFENSIVE RESERVES**

CB 23-<u>Tre Avery</u> (5-11, 181, 2nd Year/2nd with Titans, Rutgers) - As an undrafted rookie in 2022, he appeared in 14 games with three starts and led the team with nine passes defensed. At Rutgers, he played 35 games with 22 starts and totaled four career interceptions.

|        | GP | GS | таскіе | Sack | QBP | IFL | Int | PD | FF | FK |
|--------|----|----|--------|------|-----|-----|-----|----|----|----|
| 2023   | 11 | 0  | 16     | 0.0  | 0   | 1   | 0   | 2  | 0  | 0  |
| Career | 25 | 3  | 39     | 0.0  | 0   | 2   | 0   | 11 | 0  | 0  |

DB 33-<u>Eric Garror</u> (5-8, 174, Rookie, Louisiana-Lafayette) - The undrafted rookie appeared in 62 games in college and totaled nine interceptions. He also returned 93 punts for a 8.4-yard average and three touchdowns.

| GP            | GS | Tackle | Sack | QBP | TFL | Int | PD | FF | FR |
|---------------|----|--------|------|-----|-----|-----|----|----|----|
| 2023/Career 7 | 1  | 12     | 0.0  | 2   | 1   | 0   | 0  | 0  | 0  |

OLB 51-<u>Trevis Gipson</u> (6-4, 263, 4th Year/1st with Titans, Tulsa) - Gipson was signed as a free agent prior to the 2023 season after spending the first three seasons of his career in Chicago, where he totaled 10 sacks in 40 games.

|        | GP | GS | Tackle | Sack | QBP | TFL | Int | PD | FF | <u>FR</u> |
|--------|----|----|--------|------|-----|-----|-----|----|----|-----------|
| 2023   | 7  | 0  | 6      | 1.0  | 6   | 0   | 0   | 0  | 1  | 0         |
| Career | 47 | 19 | 78     | 11.0 | 59  | 11  | 0   | 5  | 6  | 1         |

DB 24-Elijah Molden (5-10, 192, 3rd Year/3rd with Titans, Washington) - The third-round draft pick (100th overall) appeared in 16 games as a rookie in 2021, including seven starts in sub-packages. He was limited to two games and one start in 2022 due to two separate stints on injured reserve.

|        | GP | GS | Tackle | Sack | QBP | TFL | Int | PD | FF | FR |
|--------|----|----|--------|------|-----|-----|-----|----|----|----|
| 2023   | 10 | 5  | 50     | 0.0  | 2   | 1   | 0   | 1  | 0  | 1  |
| Career | 28 | 13 | 115    | 0.0  | 9   | 5   | 1   | 5  | 1  | 2  |

DT 95-Kyle Peko (6-1, 305, 5th Year/2nd with Titans, Oregon State) - Peko rejoined the Titans during the 2023 preseason. He previously spent 2021 in Tennessee in addition to stints with the Broncos (2016-17, 2019), Bills (2018-19), Colts (2019) and Raiders (2022).

|        | GP | GS | Tackle | Sack | QBP | TFL | Int | PD | FF | FR |
|--------|----|----|--------|------|-----|-----|-----|----|----|----|
| 2023   | 12 | 9  | 20     | 0.0  | 3   | 2   | 0   | 1  | 0  | 0  |
| Career | 41 | 12 | 54     | 2.0  | 8   | 4   | Ω   | 2  | 1  | Ω  |

LB 56-Monty Rice (6-0, 233, 3rd Year/3rd with Titans, Georgia) - The Huntsville, Ala., native was selected in the third round of the 2021 NFL Draft after four seasons at Georgia (2017-20). In 2022, he appeared in 13 games with six starts, and his 63 tackles ranked fourth on the team.

|        | GP | GS | Tackle | Sack | QBP | TFL | Int | PD | FF | FR |  |
|--------|----|----|--------|------|-----|-----|-----|----|----|----|--|
| 2023   | 12 | 0  | 17     | 0.0  | 0   | 1   | 0   | 0  | 0  | 0  |  |
| Career | 35 | 10 | 110    | 0.0  | 3   | 5   | 0   | 2  | 0  | 0  |  |

S 35-K'Von Wallace (5-11, 205, 4h Year/1st with Titans, Clemson) - Originally a fourth-round pick by Philadelphia in 2020, he was claimed by the Titans off waivers from Arizona on Oct. 2, 2023. He appeared in 52 games with 12 starts prior to arriving in Tennessee.

|        | GP | GS | Tackle | Sack | QBP | TFL | Int | PD | FF | FR |
|--------|----|----|--------|------|-----|-----|-----|----|----|----|
| 2023   | 13 | 8  | 59     | 0    | 1   | 1   | 1   | 4  | 0  | 0  |
| Carpor | 58 | 15 | 111    | 0.0  | 2   | 2   | 1   | 6  | Λ  | 1  |

OLB 99-Rashad Weaver (6-4, 259, 3rd Year/3rd with Titans, Pittsburgh) - The fourth-round pick recovered from a season-ending injury in 2021 to appear in 16 games in 2022, when his 5.5 sacks ranked fourth on the team.

|        | GP | GS | Tackle | Sack | QBP | TFL | Int | PD | FF | FR |
|--------|----|----|--------|------|-----|-----|-----|----|----|----|
| 2023   | 10 | 0  | 12     | 0.0  | 5   | 3   | 0   | 1  | 0  | 0  |
| Career | 28 | 4  | 41     | 5.5  | 44  | 10  | 0   | 7  | 2  | 1  |

# LAST WEEK VS. THE COLTS



# Week 13: Titans 28, Colts 31 Sunday, Dec. 3, 2023 • 12:00 p.m. CST • Nissan Stadium



In Week 13 of the 2023 season, the Titans hosted division rival Indianapolis Colts and lost in overtime by a score of 31-28.

The Titans scored on the opening possession, stringing together a four-play, 64yard drive highlighted by a 39-yard completion from QB Will Levis to TE Chig Okonkwo to bring the Titans to the Colts 22-yard line. Two plays later RB Derrick Henry busted through the left side for the 22-yard score for an early 7-0 lead.

The Colts answered on the following possession with a three-play, 56-yard touchdown drive just one minute later. WR Isaiah McKenzie returned the kickoff 36 yards to the Indianapolis 44-yard line. A taunting penalty by Tennessee put the Colts at the Tennessee 36-yard line when QB Gardner Minshew found WR Alec Pierce for the 36-yard touchdown to tie the game at 7-7 with 12:05 left in the first.

Later in the first as the Titans were facing third-and-10, Levis was stripped-sacked by DE Samson Ebukam and the fumble was recovered by S Julian Blackmon before he fumbled the ball and it was then recovered by Levis to give the Titans a fresh set of downs at their own 48-yard line. The Titans drove down to the Colts 10-yard line, but ultimately settled for a 24-yard field goal by K Nick Folk to take the 10-7 lead.

Tennessee's defense forced a three-and-out to start the second quarter and the offense took over at the 23-yard line after a 56-yard punt. Levis found WR DeAndre Hopkins twice on the drive for 45 yards to get to the Indianapolis five-yard line where Henry finished it off with the five-yard score to give the Titans a 17-7 lead.

Indianapolis responded with a 24-vard field goal by K Matt Gav on the following possession. Later in the second quarter as the Colts were on the Titans five-yard line, DL Denico Autry strip-sacked Minshew and the fumble was recovered by DB Elijah Molden. But the Colts defense forced a three-and-out and Indianapolis was able to end the quarter with a 46-yard Gay field goal to make it 17-13 going into the half.

The Colts opened the second half with a 19-play, 70-yard drive that took more than 10 minutes off the clock and culminated in a 23-yard field goal by Gay to make it a one-point game.

The Colts were able to take the lead when P Ryan Stonehouse's punt was blocked by S Nick Cross and returned for a touchdown by LB Grant Stuard. On the two-point conversion attempt, S Amani Hooker picked off Minshew and returned it for two points for Tennessee to make it 22-19 Colts at the end of the third quarter.

The Colts stretched the lead to 25-19 after they were able to get to Stonehouse

before he could punt it and recover what was ruled a fumble at the Tennessee seven-yard line. The Titans defense held strong as Colts settled for another field goal.

The Titans tied the game on a three-yard touchdown pass from Levis to Hopkins to cap off an 11-play, 75-yard drive, but the extra point was missed and it was 25-25 with 5:26 left.

The game then went into overtime. The Titans started with the ball and were forced to settle for 46-yard field goal. Indianapolis cashed in on the opportunity. A 55-yard connection from Minshew to Pierce put the Colts at the Titans four-yard line where Minshew ultimately found WR Michael Pittman Jr. for the game-winning touchdown.

|           |       | 1          | 2           | 3          | 4         | ОТ        | Final   |  |
|-----------|-------|------------|-------------|------------|-----------|-----------|---------|--|
| Indianapo | olis  | 7          | 6           | 9          | 3         | 6         | 31      |  |
| Tennesse  | е     | 10         | 7           | 2          | 6         | 3         | 28      |  |
| TEAM      | SCO   | RING PL    | AY          |            |           |           | TIME    |  |
| Titans    | D.He  | nry 22 yd  | . run (N.F  | olk kick)  |           |           | 1-13:20 |  |
| Colts     | A.Pie | rce 36 yc  | l. pass fro | m G.Min    | shew (M.0 | Gay kick) | 1-12:05 |  |
| Titans    | N.Fol | k 24 yd. I | Field Goa   | I          |           |           | 1-0:13  |  |
| Titans    | D.He  | nry 5 yd.  | run (N.Fo   | lk kick)   |           |           | 2-10:22 |  |
| Colts     | M.Ga  | y 23 yd.   | Field Goa   | 1          |           |           | 2-7:39  |  |
| Colts     | M.Ga  | y 46 yd.   | Field Goa   | I          |           |           | 2-0:04  |  |
| Colts     | M.Ga  | y 23 yd.   | Field Goa   | l          |           |           | 3-4:57  |  |
| Colts     | G.Stu | ard 18 ye  | d. return c | of blocked | d punt    |           | 3-0:19  |  |
| Titans    | A.Ho  | oker defe  | nsive two   | point co   | nversion  |           | 3-0:19  |  |
| Colts     | M.Ga  | y 28 yd.   | Field Goa   | Ĺ          |           |           | 4-11:34 |  |
| Titans    | D.Ho  | pkins 3 y  | d. pass fro | om W.Le    | vis       |           | 4-5:26  |  |
| Titans    | N.Fol | k 46 yd. l | Field Goa   | I          |           |           | 5-4:19  |  |
| Colts     | M.Pit | tman 4 yo  | d. pass fro | om G.Mir   | nshew     |           | 5-2:31  |  |

Missed FGs: None Attendance: 62.641 Time of Game: 3:34

Weather: 53°, Partly Sunny, Humidity 77%, Wind W 13 mph

Referee: Craig Wrolstad

CLICK TO WATCH HIGHLIGHTS



### TEAM STATISTICS

|                            | Colts      | Titans     |
|----------------------------|------------|------------|
| TOTAL FIRST DOWNS          | 19         | 25         |
| THIRD DOWN EFFICIENCY      | 3-14-21.4% | 6-17-35.3% |
| FOURTH DOWN EFFICIENCY     | 1-1-100.0% | 0-1-0.0%   |
| TOTAL NET YARDS            | 355        | 381        |
| Plays - Avg.               | 68-5.2     | 81-4.7     |
| NET YARDS RUSHING          | 55         | 177        |
| Rushes - Avg.              | 23-2.4     | 42-4.2     |
| NET YARDS PASSING          | 300        | 204        |
| Sacks - Yards Lost         | 3-12       | 6-20       |
| PASS ATT-COMP-INT          | 42-26-0    | 33-16-0    |
| PUNTS - Avg.               | 5-51.2     | 7-42.7     |
| Net Punting Average        | 44.0       | 36.3       |
| PUNT RETURNS - Yards       | 3-25       | 4-36       |
| KICKOFF RETURNS - Yards    | 1-36       | 2-40       |
| INTERCEPTIONS - Yards      | 0-0        | 0-0        |
| PENALTIES Number and Yards | 4-29       | 9-74       |
| FUMBLES Number and Lost    | 3-2        | 4-2        |
| TOUCHDOWNS                 | 3          | 3          |
| EXTRA POINTS Made-Attempts | 1-2        | 2-3        |
| RED ZONE EFFICIENCY        | 1-5-20.0%  | 2-3-67.7%  |
| GOAL TO GO EFFICIENCY      | 1-5-20.0%  | 2-3-67.7%  |
| SAFETIES                   | 0          | 0          |
| GIVEAWAYS                  | 2          | 2          |
| TAKEAWAYS                  | 2          | 2          |
| TIME OF POSSESSION         | 29:03      | 38:26      |

| COLTS STARTERS  |          |            | TITA | NS  | STARTERS           |      |     |                  |
|-----------------|----------|------------|------|-----|--------------------|------|-----|------------------|
| OFFENSE         | DEFENSE  |            | OFF  | ENS | E                  | DEFE | NSE |                  |
| WR 14 A.Pierce  | DE 52    | S.Ebukam   | WR   | 11  | C.Moore            | NT   | 93  | T.Tart           |
| LT 79 B.Raimann | DT 96    | T.Bryan    | WR   | 15  | N.Westbrook-likhin | еDТ  | 98  | J.Simmons        |
| LG 56 Q.Nelson  | DT 99    | D.Buckner  | LT   | 79  | J.Duncan           | DE   | 96  | D.Autry          |
| C 78 R.Kelly    | DE 51    | K.Paye     | LG   | 77  | P.Skoronski        | OLB  | 49  | A.Key            |
| RG 75 W.Fries   | WLB 45   | E.Speed    | С    | 55  | A.Brewer           | ILB  | 2   | A.Al-Shaair      |
| RT 72 B.Smith   | MLB 44   | Z.Franklin | RG   | 60  | D.Brunskill        | LB   | 50  | J.Gibbens        |
| TE 83 K.Granson | CB 39    | D.Baker    | RT   | 75  | D.Radunz           | CB   | 21  | R.McCreary       |
| WR 6 I.McKenzie | CB 23    | K.Moore    | TE   | 85  | C.Okonkwo          | CB   | 26  | K.Fulton         |
| WR 11 M.Pittman | CB 40    | J.Jones    | WR   | 10  | D.Hopkins          | CB   | 0   | S.Murphy-Bunting |
| QB 10 G.Minshew | FS 25    | R.Thomas   | QB   | 8   | W.Levis            | S    | 35  | K.Wallace        |
| RB 21 Z.Moss    | SS 32    | J.Blackmon | RB   | 22  | D.Henry            | S    | 37  | A.Hooker         |
| COLTS INDIVI    | DUAL STA | TISTICS    |      | Т   | TANS INDIVI        | DUAL | STA | TISTICS          |

Passing

Interceptions

| COLIS         | ) IINL | ישועות | MLS | AIIS | IIC | 3   |      |
|---------------|--------|--------|-----|------|-----|-----|------|
| Rushing       | 1      | Att    | Yds | Avg  |     | Lg  | TD   |
| Z.Moss        |        | 19     | 51  | 2.7  |     | 5   | 0    |
| G.Minshew     |        | 3      | 2   | 0.7  |     | 4   | 0    |
| K.Granson     |        | 1      | 2   | 2.0  |     | 2   | 0    |
| Total         |        | 23     | 55  | 2.4  |     | 5   | 0    |
| Total         |        |        | 00  |      |     | ·   | ·    |
| Passing       | Att    | Cmp    | Yds | TD   | Lg  | IN  | Rt   |
| G.Minshew     | 42     | 26     | 312 | 2    | 55  | 0 1 | 00.5 |
| Total         | 42     | 26     | 312 | 2    | 55  | 0 1 | 00.5 |
|               |        |        |     |      |     |     |      |
| Receiving     |        | No     | Yds | Avg  |     | Lg  | TD   |
| M.Pittman     |        | 11     | 105 | 9.5  |     | 14  | 1    |
| A.Pierce      |        | 3      | 100 | 33.3 |     | 55  | 1    |
| K.Granson     |        | 3      | 72  | 24.0 |     | 46  | 0    |
| J.Downs       |        | 3      | 14  | 4.7  |     | 9   | 0    |
| T.Goodson     |        | 2      | 11  | 5.5  |     | 7   | 0    |
| Z.Moss        |        | 2      | 6   | 3.0  |     | 5   | 0    |
| W.Mallory     |        | 2      | 4   | 2.0  |     | 3   | 0    |
| Total         |        | 26     | 312 | 12.0 |     | 55  | 2    |
|               |        |        |     |      |     |     |      |
| Interceptions |        | No     | Yds | Avg  |     | Lg  | TD   |
| None          |        |        |     |      |     |     |      |

Leading Tacklers (Press Box Totals)

E.Speed 8-6-2; J.Jones 7-6-1; J.Blackmon 7-6-1; K.Moore 7-6-1; D.Odeyingbo 7-3-4

Sacks: S.Ebukam 2; K.Paye 2; J.Martin 1; D.Buckner 0.5; E.Johnson 0.5 FF: K.Payne 2; T.Brown 1; S.Ebukam 1 FR: J.Blackmon 1; S.Olubi 1

| TITANS | ΙΝΟΙVΙΟΠΑΙ | STATISTICS |
|--------|------------|------------|

| Rushing      | Att | Yds | Avq   | Lq  | TD |
|--------------|-----|-----|-------|-----|----|
| D.Henry      | 21  | 102 | 4.9   | 22  | 2  |
| T.Spears     | 16  | 75  | 4.7   | 19  | 0  |
| W.Levis      | 1   | 5   | 2.5   | 6   | 0  |
| D.Hopkins    | 1   | 4   | 4.0   | 4   | 0  |
| C.Okonkwo    | 1   | 2   | 2.0   | 2   | 0  |
| R.Stonehouse | 1   | -11 | -11.0 | -11 | 0  |
| Total        | 42  | 177 | 4.2   | 22  | 2  |

Att Cmp Yds TD Lg IN

| W.Levis         | 33   | •  | 16 | 224 | 1    | 39 | 0  | 80.9 |
|-----------------|------|----|----|-----|------|----|----|------|
| Total           | 33   | •  | 16 | 224 | 1    | 39 | 0  | 80.9 |
|                 |      |    |    |     |      |    |    |      |
| Receiving       |      | No | •  | Yds | Avg  |    | Lg | TD   |
| D.Hopkins       |      | 5  |    | 75  | 15.0 |    | 27 | 1    |
| T.Spears        |      | 4  |    | 13  | 3.3  |    | 7  | 0    |
| C.Okonkwo       |      | 3  |    | 62  | 20.7 |    | 39 | 0    |
| N.Westbrook-lkl | nine | 1  |    | 28  | 28.0 |    | 28 | 0    |
| D.Henry         |      | 1  |    | 18  | 18.0 |    | 18 | 0    |
| J.Whyle         |      | 1  |    | 16  | 16.0 |    | 16 | 0    |
| C.Moore         |      | 1  |    | 12  | 12.0 |    | 12 | 0    |
| Total           |      | 16 |    | 224 | 14.0 |    | 39 | 1    |
|                 |      |    |    |     |      |    |    |      |

# **Leading Tacklers (Press Box Totals)**

J.Gibbens 13-9-4; A.Al-Shaair 12-8-4; H.Landry 8-4-4

No Yds

Avg

Sacks: A.Al-Shaair 1; D.Autry 1; H.Landry 0.5; A.Key 0.5, FF: D.Autry 1, FR: W.Levis 1; E.Molden 1

### NOTES FROM LAST WEEK'S GAME

### **TEAM NOTES – OFFENSE**

- The Titans' 28 points matched their highest point total of the season (28 vs. Atlanta on Oct. 29).
- The offense set season highs in total first downs (25), rushing first downs (12), rushing yards (177) and time of possession (38:26).
- The offense's 381 total yards was the unit's second-best total of the season behind its 400 yards against Cincinnati on Oct. 1.
- The offense scored a touchdown on the opening drive of the game for the first time in 2023, marching 64 yards on four plays. It was the seventh total time they scored on their opening possession, with the previous six occasions ending with a field goal. The last time the Titans scored an opening-drive touchdown was Nov. 17, 2022 at Green Bay.
- The Titans' first touchdown came 1 minute and 40 seconds into the game. It was the fastest the team has scored a touchdown since Oct. 10, 2021 at Jacksonville, when safety **Kevin Byard** recovered a fumble and returned it for a touchdown at the 1-minute mark.
- With **Derrick Henry's** 102 rushing yards and **Tyjae Spears'** 75 rushing yards, the Titans had two players rush for 75-plus yards in the same game for the first time since Henry (219) and **Dontrell Hilliard** (83) accomplished the feat at Houston on Oct. 30, 2022.

### TEAM NOTES - DEFENSE

- The Titans defense limited the Colts offense to three conversions on 14 attempts on third down. The 21.4-percent conversion rate was the defense's second-best performance of the season behind the 14.3 percent it allowed against the Los Angeles Chargers on Sept. 17 (two conversions on 14 attempts).
- The Colts scored one touchdown on five total red-zone possessions—all five were also goal-to-go possessions. The Titans defense improved its season totals to 16 touchdowns allowed on 43 opponent red-zone drives (37.2 percent). The unit entered the week ranked fourth in the NFL in red-zone defense.
- The Titans defense allowed the Colts to rush for only 55 yards on 23 attempts (2.4 yards per carry). It was the lowest rushing yardage total of the season by a Titans opponent.
- The defense's seven passes defensed set a season high.
- The defense totaled three sacks, giving the team eight games in 2023 with at least three sacks.
- When Denico Autry forced a fumble and Elijah Molden recovered the ball for the Titans in the second quarter, the defense recorded its first red-zone takeaway since David Long Jr.'s interception at Washington on Oct. 9, 2022.

### **ILB AZEEZ AL-SHAAIR**

- Finished second on the team with 12 tackles and tied for the team lead with one sack.
- Increased his season total to 114 tackles to establish a new career high, eclipsing the 102 tackles he had as a member of the San Francisco 49ers in 2021.
- Credited with a sack of Gardner Minshew II when he dropped the quarterback for no gain in the second quarter. He notched his second sack of the season to tie his career high and improve his career total to four sacks.

### **DL DENICO AUTRY**

- Totaled four tackles, one sack, one pass defensed and one forced fumble.
- Recorded his fifth career strip-sack (second of 2023) in the second quarter. With the Colts at Tennessee's five-yard line, he knocked the ball out of the hands of **Gardner Minshew II**, and **Elijah Molden** recovered for the Titans. He was credited with his seventh career forced fumble and his second forced fumble in 2023.
- With his ninth sack of 2023, he tied his career high, first set in 2018 and later matched in 2021.

### K NICK FOLK

- Made both field goal attempts and two of his three extra point attempts.
- Made a 24-yard field goal in the first quarter and a 46-yarder in overtime.



- Extended his all-time NFL-record streak to 75 consecutive field goals made on attempts from less than 40 yards.
- Punted in the fourth quarter after Ryan Stonehouse was injured, marking the first time he punted in 16 NFL seasons. He punted two times (40 and 41 yards) for a 40.5-yard gross average and a 39.0-yard net average.

### **CB ERIC GARROR**

Returned four punts for 36 yards (9.0 avg.), including a long return of 15 yards.

### **LB JACK GIBBENS**

Led the team with a career-high 13 tackles and added a pass defensed.

### **RB DERRICK HENRY**

- Led the team with 102 rushing yards and two touchdowns on 21 attempts (4.9 avg.). He added one reception for 18 yards to give him 120 scrimmage yards in the contest. He exited the game in the fourth quarter with an injury.
- Recorded his 40th total 100-yard rushing game, including regular season (37) and playoffs (three). He tied **Earl Campbell** (40) for the most such games in franchise history. His 37th 100-yard rushing performance in the regular season surpassed **Eddie George** (36) for the second-most in franchise history, behind only Campbell (39).
- Went over the 1,000-yard scrimmage mark for the sixth consecutive season (1,026).
- Registered his sixth game of 2023 with 100 or more scrimmage yards and his 48th career game (regular season) with 100-plus scrimmage yards. In franchise history, only **Eddie George** (54) has more.
- Scored on a 22-yard carry in the first quarter and a five-yard carry in the second quarter. It was the fifth time in his career he rushed for multiple touchdowns in the first half of a game. He increased his season total to eight rushing touchdowns.
- Rushed for two touchdowns for the second consecutive week. It gave him six consecutive seasons in which he tallied back-to-back performances with multiple rushing touchdowns.
- Scored his 85th and 86th career rushing touchdowns to move past Marshawn Lynch (85) and tie Priest Holmes (86) for 15th place the NFL's all-time list for career rushing touchdowns. Eric Dickerson and Curtis Martin are next above Henry on the list, tied for 13th place with 90 career rushing touchdowns.
- His 86 career rushing touchdowns put him in a tie with Eric Dickerson (86) and Adrian Peterson (86) for the fifth-most by a player in his first eight career seasons in NFL history. Only LaDainian Tomlinson (126), Emmitt Smith (112), Jim Brown (89) and Shaun Alexander (100) have had more.
- Became the sixth player in NFL history with at least eight rushing touchdowns in six consecutive seasons, joining LaDainian Tomlinson (nine seasons), Jim Brown (seven), Emmitt Smith (seven), Adrian Peterson (seven) and Melvin Gordon (six).

# NOTES FROM LAST WEEK'S GAME



TennesseeTitans.com/Media

### **S AMANI HOOKER**

- Posted three tackles, a team-high two passes defensed and added a special teams tackle.
- On a two-point attempt by the Colts in the third quarter, he picked off a pass from **Gardner Minshew II** and ran the ball to the opposite end zone for a defensive two-point conversion. They were his first career points.

### WR Deandre Hopkins

- Led the team with five receptions and 75 yards, including a touchdown.
- In the second quarter, he gained 27 yards on his 900th career reception. The catch set up a touchdown on the ensuing play. He became the 25th player in NFL history to reach 900 career receptions.
- Caught an 18-yard pass from Will Levis in the second quarter to hit the 12,000-yard career receiving mark. He became the 29th player in NFL history to reach the plateau.
- Scored on a three-yard reception in the fourth quarter. It was his 76th career touchdown catch and his fifth touchdown reception of 2023.
- Registered his eighth career season with at least five touchdown
- Became the fifth NFL player to record 900 receptions (903), 12,000 receiving yards (12,072) and 75 receiving touchdowns (76) within his first 11 seasons, joining Marvin Harrison, Jerry Rice, Brandon Marshall and Larry Fitzgerald. Only 16 previous players have reached all three numbers within their entire careers, regardless of number of seasons accumulated. Hopkins became the only active player on that list.
- Extended his active streak to 157 consecutive games with a reception—every game he has played since he entered the NFL. It is the longest active streak in the NFL. Hopkins' streak is the fourth-longest in NFL history to begin a career behind only Marvin Harrison (190 consecutive games), Keyshawn Johnson (167) and Marshall Faulk (158).
- At 31 years and 180 days old, he became the fourth-youngest player in NFL history to reach 12,000 career receiving yards, trailing only Randy Moss (30 years and 306 days), Julio Jones (30 years and 317 days) and Larry Fitzgerald (31 years and 77 days).
- In his 157th career game, he tied **Brandon Marshall** (157) as the fifth-fastest player in NFL history to reach 900 career receptions. Only **Antonio Brown** (143), **Marvin Harrison** (149), **Andre Johnson** (150) and **Julio Jones** (153) reached the mark in fewer games.

# **OLB ARDEN KEY**

- In the fourth quarter, he teamed with Harold Landry III for a nine-yard sack of Gardner Minshew II. The sack was on third down to force a Colts field goal.
- Increased his season total to four sacks and his career total to 18 sacks.

### **OLB HAROLD LANDRY III**

- Totaled eight tackles, including a half sack.
- In the fourth quarter, he teamed with **Arden Key** for a nine-yard sack of **Gardner Minshew II**. The sack was on third down to force a Colts field goal.
- Increased his season total to 5.5 sacks and his career total to 36.5 sacks, which ranks 12th in franchise history.

### **QB WILL LEVIS**

- Became the fifth rookie quarterback in franchise history to start at least six games, joining Dan Pastorini (1971), Vince Young (2006), Zach Mettenberger (2014) and Marcus Mariota (2015).
- Completed 16 of 33 passes for 224 yards with one touchdown and no interceptions (80.9 passer rating).
- Registered his third consecutive game without throwing an interception.
- Tallied his seventh touchdown pass of the season on a three-yard strike to **DeAndre Hopkins** in the fourth quarter.
- Found Chig Okonkwo for a 39-yard completion during the first drive of the game to help set up a touchdown.
- > Tossed a 27-yard pass to Hopkins in the second quarter, leading to a touchdown on the next snap.
- Completed a 28-yard pass to Nick Westbrook-Ikhine during a touchdown drive in the fourth quarter.
- After losing a fumble to defensive end **Samson Ebukam** in the first quarter, he recovered a fumble by Ebukam to give the Titans possession and a first down.

### **CB ROGER McCREARY**

Totaled five tackles and added a pass defensed.

### **DB ELIJAH MOLDEN**

- Recovered a fumble by quarterback Gardner Minshew II in the second quarter. He recorded his second career fumble recovery and his first fumble recovery in 2023.
- Added a pair of tackles.

### **TE CHIG OKONKWO**

- Finished second on the team with 62 receiving yards and ranked third on the squad with three receptions. His yardage total was the secondbest number of his career.
- Helped set up a touchdown on the game's opening drive with a 39-yard reception. It was the fourth-longest reception of his career.

### **RB TYJAE SPEARS**

- Rushed for 75 yards on 16 attempts and added four receptions for 13 yards.
- His attempts and yardage totals were the most through the first 12 games of his rookie season.
- Rushed for a 19-yard gain on the first play of overtime to help set up a field goal.
- Added 40 total yards on a pair of kickoff returns.

# P RYAN STONEHOUSE

- Punted four times for a 54.5-yard gross average and a 35.2-yard net average with one punt blocked and one punt placed inside the 20. He exited the game in the fourth quarter with a left leg injury.
- ➤ Booted a 63-yard punt in the second quarter to back up the Colts on their 12-yard line. It marked his sixth consecutive game with at least one punt of 60-plus yards the NFL's longest active streak and the team's longest such streak during its "Titans era" (1999–present).

### WR NICK WESTBROOK-IKHINE

> Turned a pass from **Will Levis** into a 28-yard gain in the fourth quarter during a touchdown drive.



# **SELECT TITANS POSTGAME QUOTES**

SUNDAY, DEC. 3, 2023

### **HEAD COACH MIKE VRABEL**

### How does that happen on the punt protection?

Just execution on one. I think they made a really good play and timed up the motion and was able to get in there on the second one. The first one: four guys overloaded and we've got to get some depth. Again, from the picture, I would say that Stoney's (Ryan Stonehouse) got to be able to take it and help us out. I don't know that to be sure. I know that we're angled off into the overload. You can't have punts blocked and think that you're going to win games and all the other things. Punt and give credit to the defense, going out there and playing, and getting stops. I asked the guys to fight at the beginning of the week, and that's exactly what they did. It was unfortunate that they just made one more play than we did.

# It looked like Josh Whyle didn't pick up the motion man on the second one. What needs to happen there?

We just need to make sure that we protect our punter, protect our quarterback, and affect their quarterback, and affect their punter. That's what needs to happen. We got guys that we're responsible for, and making sure that we get those guys blocked, and that the operation is clean.

# Anything you can tell on the extra point as far as Ryan Tannehill being the holder or was is it just a miss?

He just missed, it was on the left hash. Clearly Ryan (Tannehill) did a nice job on the second one. Appreciate his ability to come in there. We're going to talk a lot about mistakes, and those happen. I'm going to try to find a way to continue to get this team to fight like they did today. Because that was, until we obviously lost, it was, I would say a pretty impressive effort to be able to compete in that back-and-forth. Give them credit as well. But proud of the way that we fought, and we lost.

### Was that kind of your message to them in the locker room afterwards?

I asked them to fight at the beginning of the week, and they fought. They didn't give in. Took a bunch of punches, gave some. Unfortunately, there at the end, those add up and they made a play.

# Despite the ending, the team seems to play better here. What can you say about that?

We didn't play well enough to win. But they compete and I'm proud to coach them. When they compete like that, there's some good football in there. I'm going to try to find it and eliminate the stuff that gets you beat, which is certainly missed opportunities, giving up X-plays, letting the quarterback get hit and fumble, and then having punts blocked. But there's also a lot of really good stuff in there as well.

# What do you know about Derrick Henry and what can you say about his game prior to getting hurt?

I thought we executed the ability to run the football there most of the time, most of the day. Derrick (Henry) ran hard. It was fun to watch. Won't know much other than he wasn't able to return.

# You've got a rookie quarterback leading that drive late in the game. What can you say about Will Levis at this point?

That he competes his ass off, just like most everybody else. But you see him finishing and going to cause a fumble, and all the things that you preach, and you talk about finishing longer than the guy with the ball, and somebody made a mistake, and Will (Levis) went and made up for it where they had a positive play. We got a lot of guys like that. Something to rally around and build around.

# Specifically low red zone defense, what was going right for you being one-for-four?

And their success that they've had in the red zone lately and they've done a nice job. Our guys were ready to defend as long as they needed to. And I love that about them. I love that attitude and that approach. They're



Page 20

communicating the different combo plays, and stopping the run and not letting them run it in, and then being good on third down. They tried a screen, probably what they thought maybe four-down territory or slip a screen against pressure, made a play there. Unfortunately, they were able to find him in the end zone there at the end. A little combination beater.

### After you, what goes to the coordinator?

It all is on me. It all, it starts with me. Again, when we lose, you can put it on me. Obviously, that's not good enough. We know we have to be able to protect our punters, our kickers, our quarterbacks. You lose games by having those things happen.

# You lost Jeffery Simmons and you lose Derrick Henry. Arguably the two leaders on both sides of the ball and yet both those units found ways to push forward without those guys. Is that the biggest thing you saw?

I thought they, again, we competed. Tyjae (Spears) competed and guys, they made some plays, we came back, and I'm proud of the football team. We lost. We lost a tough game, hurt for the players because there were opportunities for us to give in, circumstances, situations. Guys were into it on the sidelines. Just unfortunate we didn't win.

# What have you seen from Will Levis as far as his demeanor during games and taking accountability?

I think his demeanor has been great. I think that there's a fine line about accountability. I think, at this point in time, you're trying to fix problems or give him things to look for. 'Hey, we hit this,' 'Be alert for this,' or pressure adjustments and all those things that come with playing a rookie quarterback in just his sixth start or whatever it is, that they come up. I think his demeanor has been great on the sidelines. The ability to be upset and then be able to quickly—upset about the drive—and then get back and talk with Charles (London), talk with Tim (Kelly), talk to receivers, talk to the O-line. So, that's all a process and I think that he's handling it well. Showing emotion is all part of it.

# Was Tyjae Spears maybe a silver lining, the way he kind of stepped up when Derrick Henry went down?

I don't know about a silver lining. We know that Tyjae (Spears) has the ability to make people miss, the ability to catch the ball, and seen him protect. So, again, a lot of confidence in Tyjae and what he can do and how he can help us.

### **QUARTERBACK WILL LEVIS**

# This team seems to do much better here. What can you really say about that?

I've got to thank the fans; they brought it today. I definitely felt on our defensive drives, it was good energy there, we feed off that, and we're definitely comfortable here. But I feel there's not a big difference, it's weird we haven't been able to win one on the road yet.

# **SELECT TITANS POSTGAME QUOTES**

2023 Regular Season Week 14: Titans at Dolphins

How hard is it to walk out of here with a loss, especially after taking the lead in overtime?

It's tough. It's the NFL, it's a battle. Especially in these divisional games, we knew it was going to be a street fight all week. I was proud of how we fought and at the end of the day, they got the best of us. It sucks. But we're going to keep pushing and it's disappointing, but all you can do is keep rolling.

Another week where you guys start pretty strong and then come out of the half kind of flat. You got it going eventually today. But what is it about falling flat at the beginning of the second half of these games?

Yeah, I got to attribute those stagnant drives to my play, especially to the second and third ones, had opportunities to convert there, by either getting my eyes back and progressing a little faster. I had Hop (DeAndre Hopkins) on both of those and it just sucks when you miss those, and you watch it, and see the pictures. I think three three-and-outs in a row and that's just not good football. Got to be better.

Is that something you gain confidence in doing these games, getting after a teammate after a play?

We hold each other to a high standard. I allow him to express his feelings towards me and vice versa. I'm just getting more comfortable with my relationship with him and everyone else on the team. I'm just trying to get us in a spot to win games and if that means getting on somebody that might be how it is. Just trying to find a way to make the relationship with the person make sense to get the best outcome and that might be different from one guy to the other.

You guys scored a touchdown on the first drive, that was the first time all year that had happened. Was that a lot of stuff that was kind of scripted all week on those on those four big plays or how did that all come about?

We were confident in our openers, especially those first two. On the second one was an opportunity to really catch them sleeping, and Chig (Okonkwo) did a good job of getting into the pocket. Had a really clean edge and got it to him, and we were rolling from there. So it's great to start a game off with a touchdown and good job by Tim (Kelly) and our offensive staff for getting a good script of openers for us and just got to be more consistent.

Without (Derrick)Henry and (Josh) Whyle, did you feel kind of the injuries mounting a little bit, especially in overtime?

I think Tyjae (Spears) and everyone else who ended up getting in there stepped up and did a good job. I'm hoping they're able to recover and get back to us soon. But obviously, it doesn't hurt to have Derrick Henry out there. But I think Tyjae (Spears) did a great job and held his own.



Losses are always very difficult. But does this one kind of carry a little bit of extra weight to it, given the injuries and being so close with so many different opportunities to win the game?

Yeah, I think personally, I feel like it's the worst I've played as a Titan. Just watching the film, will make me sick with all the mishaps that I had out there. So, I think just personally for me, that's what makes me feel as bad as it does. And still having a chance, even despite my play, to be able to go away into overtime, it's deflating. It stinks. But I've got to do what I can to be better for this team.

Second week in a row behind this iteration of the offensive line, what's your comfort level with them and how do you evaluate the way that they protected you today?

I thought they did a good job. They gave me opportunities to step up in the pocket today and I need to help them out with my throws and decisions. Our main goal is how I'm moving in the pocket, so they did a good job, got to keep instilling confidence in them, and it's nice we have that continuity going from last week with these guys.

Some of the veterans were basically pushing you to be more of a vocal leader, which you were this week. What are you going to be saying to the team now that you're sitting at 4-8 the rest of the way? What's going to be the message that you're going to give to the guys?

To keep pushing, you can't look at your record to determine how you're going to go out there and play. Circumstances can define your work ethic and how you go out there and standards you hold yourself to that. You're coming to work every single day to dominate for that day, and doing it the next day, and again the next day. And then hopefully, have it translate into Sundays, which we couldn't do today. So, just go out there and try to win every single Sunday and that's all we can do.

### LINEBACKER AZEEZ AL-SHAAIR

Have you ever been involved in a game, as crazy as this one today?

Every game is its own battle, its own thing. It reminded me a lot of how it was when I was in San Fran with Seattle. Those game would go back and forth. Same thing when playing against the Rams. Whenever you play a divisional opponent, it's different. I didn't really understand that the first time we played them, because I didn't have a lot of familiarity with the Colts. But after that first game, and how it felt, this second time around, I felt the same way I did with those rivals back in San Francisco. So, I expected it to be like this, and obviously want to win, and that's what we all expected, so this sucks.

The team kept overcoming so much and fighting. How disappointing is it to not come out on top?

It's as disappointing as you can think. It's tough. Everything that could happen, happened. From fumbles, interceptions turning into forced fumbles, to offense keeping the ball, two blocked punts, to two-point conversions intercepted back for two points. It was everything possible. I think every rule and every play that could possibly happen in the NFL happened today. It just sucks that we didn't come out on top. We've got to pick each other up. We have got to keep fighting and believe in the guys in here. We believe in each other. We just have to continue to do that and stick together.

On that final game-winning drive, you guys were keeping them out of the end zone most of the day. How tough was that to give up the touchdown in overtime?

The same, it was tough as you can see it. It just like sucks because no one play wins you or loses you the game. But as you get to those crucial moments, you can sit there and try to highlight one thing or one play. So, it's tough. Those are guys that— Sean's (Murphy-Bunting) has been great for us all year. Same thing T.A. (Tre Avery), doing a good job coming in. It's tough. Like I said, that one play doesn't define those guys and this one game can't define us. You got to get back to work and keep going. We got a couple of hours to think about it and got to move forward.

Again, what do you what do you see on down the road, after a game

# **SELECT TITANS POSTGAME QUOTES**

### like that, with it just so physically and mentally taxing?

I think it's the National Football League. You can't let one loss beat you twice. And we play again on Monday night. This one stings and probably stings a little more. Good thing we've got one more extra day to feel it out. Got to get ready and go back to work because nobody's going to feel sorry for you. The next team's not going to be like, 'Oh well, they've got some guys hurt. They had a tough game.' They'll come in and try to beat us the way this team did. So we've got to get back to work and keep fighting for each other.

### **DEFENSIVE LINEMAN DENICO AUTRY**

After not losing at home this has got to be tough on everybody, but how are you feeling about everything today?

I thought we played our ass off. They just made more plays than we did and finished the game on us.

Now, defensively, you had to feel good about how you handled the Colts because the Colts can have a good offense, but it was one of those odd game today. So defensively, how do you think it went? What is your overall assessment on how things went today?

I think we did our job for the most part. Like I said, (they) just made more plays than we did, and they made a play when it counted.

How close is was the football on your fingertips to win that thing?

I actually touched it. I just felt it on my hands. I just got yanked back and it just killed everything.

We always hear the game of inches.

Yeah, the game of inches.

When you guys lost Jeff today, how do you guys continue to do this when you have everything stacked against you?

Just play ball and do what we know. We can't change or make nothing up. Just got to do what we do and do what we're coached to do.

How about the way guys were able to step up when Jeffery Simmons went down? Other than that final drive, you guys kept them out of the

That's why those guys are on this team. Next guy up mentality. We've got to be able to handle the game when it's you turn and just play ball.

This is even more disappointing considering you guys had overcome so many injuries, crazy plays on special teams and all that kind of

Like I said, they made more plays than we did, and that's what kind of killed

### OFFENSIVE LINEMAN DANIEL BRUNSKILL

First half, you guys had it rolling with Derrick (Henry) and you get him in the end zone a couple of times. How did they adjust in that second half defensively?

They did bring some more pressure looks, but we just got to be better. We can't be going three-and-out that many times.

4-8, obviously not the record you guys want, but there's still games to play starting next week in Miami. What's got to be the mindset of this team going forward?

Just keep building on the good stuff. I mean, we're doing good stuff. There's plenty of good. We just got to get rid of all the bad stuff. And then just kind of we got to find ways to get drives going and keep going. First half, we kind of had that rolling. And then the second half, we just kind of flat and we can't have three-and-outs. We've got to find a way to get one first down and get to the next one to kind of get help our defense out, get them off the field longer, and then get those drives and I think we should be fine.

Page 22

### SAFETY AMANI HOOKER

How tough was this loss, in a game that was so different with so many different situations that happened today.

Yeah, I mean it hurts. We had done a good job the whole game. We were fighting, and then at the end of the game, they ended up making a play and unfortunately, we're on the short end of it.

You guys overcame so much in this game. Guys going down, and just crazy plays here and there. A couple blocked punts. How disappointing is it to not come out on top, with everything you guys went through

Very disappointing. All week, we knew it was going to be a street fight. We knew guys were going to be throwing punches back-and-forth. They threw more punches and connected more than we did. We've just got to do a better job on our special teams, protecting our punter, protecting guys with the ball, and just got to come out with a victory somehow.

Your pick for the 2-point conversion. Not a lot of players would be aware that you can actually return that for two points for your team. Just tell me about that play. What was going on?

I think he was rolling out to the right. He tried to throw it back to the tight end, who was kind of in the mesh of the o-lineman. It was tipped, popped up and when a ball hits my hands, I'm just going to run it regardless, whether if I know what's going on. I'm just going to try to bring it to the house every single time.

# **CORNERBACK SEAN MURPHY-BUNTING**

The offense gets the field goal in overtime, if you guys get to stop you win the game. How tough is it to give up the touchdown on that drive?

Obviously, it's a critical situation where you don't want to give up that big play that I gave up. But at the same time, I feel like there's only so much that we can do, right? These guys get paid as well and they make a lot of plays. In that critical situation, he made a play on me. And so, as a man I accept that. I understand the game of football and being a competitive player and being in a competitive nature. But ultimately, I got to make that play. And when I make that play, we'll win games like that. So bottom line is that's what's going to happen and that's what's got to happen.

Was that the deal where you got caught peeking in the backfield or what do you think happened?

Nope. Man-on-man he beat me. Released inside and ran a go ball. As a receiver, you're taught to stack the corner, as a corner, you're taught to not get stacked. At the same time, you're taught to stay square at the line. He released inside, he got inside, he stacked me. When you release inside as a receiver, you run a multitude of routes you got curl, you got dig, you got post. And so, he ran an inside release go ball, stacked me and I tried to locate the ball, I couldn't really find it, (he) caught the ball and I had to get him down. So that's just the bottom line of the outcome of what happened. There's no peeking in the backfield. There's no, "Oh this call. I wish I had this call." It was just bottom-line, man-versus-man, he beat me.

# TITANS ROSTER BREAKDOWN

### The following is a breakdown of the 53-man roster as of Dec. 3, 2023:

| Years in NFL (including<br>16th<br>14th | <b>2023):</b><br>1<br>1 | First-Round Draft Picks:<br>OL Peter Skoronski (2023)<br>WR Treylon Burks (2022) |
|---|-------------------------|--|
| 12th                                    | 1                       | CB Caleb Farley (2021) **  |
| 11th                                    | 1                       | T Andre Dillard (2019)   |
| 10th                                    | 1                       | DT Jeffery Simmons (2019)  |
| 8th                                     | 2                       | S Terrell Edmunds (2018)   |
| 7th                                     | 2                       | WR DeAndre Hopkins (2013)  |
| 6th                                     | 3                       | QB Ryan Tannehill (2012)   |
| 5th                                     | 10                      |  |
| 4th                                     | 6                       | Pro Bowl Seasons:  |
| 3rd                                     | 6                       | LS Morgan Cox (2015-16,  |
| 2nd                                     | 7                       | 2019-20, 2022)   |
| 1st                                     | 2                       | K Nick Folk (2007)   |
| Rookie                                  | 10                      | RB Derrick Henry (2019-20, 2022)   |
| By Age:                                 |                         | DeAndre Hopkins (2015, 2017-   |
| 20-24                                   | 19                      | 20)  |
| 25-28                                   | 22                      | DT Jeffery Simmons (2021-22)   |
| 29-32                                   | 8                       | QB Ryan Tannehill (2019)   |
| 33+                                     | 4                       | , , ,  |
|   |                         | Drafted by the Titans: 20  |
| By Position:                            |                         |  |
| OL                                      | 8                       | New players in 2023: 25  |
| WR                                      | 6                       |  |
| CB                                      | 6                       | Oldest player:   |
| DL                                      | 6                       | K Nick Folk (11/5/84)  |
| S                                       | 5                       |  |
| OLB                                     | 5                       | Youngest player:   |
| ILB                                     | 5                       | OL Peter Skoronski (7/31/01)   |
| TE                                      | 4                       |  |
| Specialists                             | 3                       | Tallest player:  |
| QB                                      | 3                       | TE Josh Whyle (6-7)  |
| RB                                      | 2                       |  |
|   |                         | Shortest player:   |
| By Draft Round:                         |                         | DB Eric Garror (5-8)   |
| First Round                             | 7                       |  |
| Second Round                            | 7                       | * Injured Reserve  |
| Third Round                             | 5                       | ** PUP   |
| Fourth Round                            | 7                       |  |
| Fifth Round                             | 3                       |  |
| Sixth Round                             | 3                       |  |
| Seventh Round                           | 1                       |  |
| Undrafted                               | 20                      |  |
|   |                         |  |

### States that produced the most current Titans (high school location):

Florida - 6 (Azeez Al-Shaair, Derrick Henry, Anthony Kendall, Chris Moore, Rashad Weaver, Nick Westbrook-Ikhine)

Georgia - 5 (Mike Brown, Arden Key, Corey Levin, Chig Okonkwo, Malik Willis)

California - 5 (Daniel Brunskill, Nick Folk, Kyle Peko, Kyle Philips, Ryan

Texas - 4 (Aaron Brewer, Jack Gibbens, Trevis Gipson, Ryan Tannehill)

### Universities that produced the most current Titans:

Cincinnati - 2 (Chris Moore, Josh Whyle)

Clemson - 2 (DeAndre Hopkins, K'Von Wallace)

Iowa - 2 (Amani Hooker, Jaleel Johnson)

Louisiana State - 2 (Kristian Fulton, Arden Key) Maryland - 2 (Jaelyn Duncan, Chig Okonkwo)

Mississippi State - 2 (Denico Autry, Jeffery Simmons)

Northwestern - 2 (Joe Jones, Peter Skoronski)

# **NEW FACES IN 2023**

The following lists include executives, coaches and players who joined the Titans after the 2022 season ended. Players listed include only players on the 53-man roster.

### **General Manager and Assistant General Managers**

Ran Carthon General Manager

Chad Brinker Assistant General Manager, Strategy Anthony Robinson Assistant General Manager, Personnel

### **Coaching Staff**

Haley Roberts

| Justin Hamilton | Defensive Quality Control Assistant Coach |
|-----------------|---|
| Chris Harris    | Defensive Passing Game Coordinator        |
| Matt Jones      | Offensive Line Assistant Coach            |
| Anthony Levine  | Special Teams Assistant Coach             |
| Lo Locust       | Defensive Quality Control Assistant Coach |
| Charles London  | Offensive Passing Game Coordinator        |
| Justin Outten   | Run Game Coordinator                      |
| Tom Quinn       | Special Teams Assistant Coach             |
|                 |   |

Sports Performance Assistant

Luke Stocker Offensive Assistant

### Veteran Players with Two or More Years of Experience

| Azeez Al-Shaair     | LB  |
|---------------------|-----|
| Daniel Brunskill    | OL  |
| Andre Dillard       | Τ   |
| Terrell Edmunds     | S   |
| Nick Folk           | K   |
| Luke Gifford        | LB  |
| Trevis Gipson       | OLB |
| DeAndre Hopkins     | WR  |
| Chris Hubbard (IR)  | OL  |
| Jaleel Johnson      | DT  |
| Arden Key           | OLB |
| Chris Moore         | WR  |
| Sean Murphy-Bunting | CB  |
| Kyle Peko           | DT  |
| Calvin Throckmorton | OL  |
| K'Von Wallace       | S   |
| Trevon Wesco        | TE  |
|                     |     |

### **Draft Picks (Round)**

| Peter Skoronski (1) | OL |
|---------------------|----|
| Will Levis (2)      | QE |
| Tyjae Spears (3)    | RE |
| Josh Whyle (5)      | TE |
| Jaelyn Duncan (6)   | OL |
| Colton Dowell (7)   | WF |

### Undrafted Rookies (R) and First-Year Free Agents (1)

| Eric Garror (R)     | DB  |
|---------------------|-----|
| Anthony Kendall (R) | CB  |
| TK McLendon Jr. (R) | DE  |
| Caleb Murphy (R)    | OLB |

As of Dec. 3, 2023



The 2023 Titans draft class: (top row, left to right) OL Peter Skoronski, TE Josh Whyle, OL Jaelyn Duncan, (bottom row, left to right) WR Colton Dowell, QB Will Levis, RB Tyjae Spears

# **GENERAL MANAGER RAN CARTHON**

Ran Carthon, Assistant GMs Brinker and Robinson open 2023 Training Camp

The OTP: Exlusive Interview with Ran Carthon

Video: Ran Carthon 1-on-1 with Mike Keith

Video: Ran Carthon Introduced as Titans GM



Ran Carthon was named the 14th general manager in franchise history on Jan. 18, 2023. He joined the Titans after spending six seasons with the San Francisco 49ers, including the last two as the team's director of player personnel.

"We are excited to add Ran to our organization as our new general manager," Titans controlling owner **Amy Adams Strunk** said upon announcing the hire. "He brings a variety of valuable experiences to our team – as a former player and a successful personnel executive for multiple teams. I was impressed with his natural leadership qualities and his ability to connect with people. With talent evaluation being critical to this role, the roster they have built in San Francisco stands out. He played an important role there constructing one of our league's best teams."

Carthon arrived bringing a range of experience from multiple teams to Tennessee. While in San Francisco, he was the 49ers director of pro personnel for four seasons (2017-20) and then promoted to director of player personnel in 2021, serving in that capacity until joining the Titans. In his role as director of player personnel, Carthon was responsible for evaluating the top college prospects and assisting in the construction of the pro free agent board and evaluations. He joined the 49ers when head coach **Kyle Shanahan** and general manager **John Lynch** took over in 2017 and played a part in the team's three playoff appearances, two division titles and an NFC championship in 2019. Additionally, the 49ers had nine players account for 13 total Pro Bowl selections from 2021 (seven selections) to 2022 (six selections)—evidence of the talented roster the personnel staff amassed.

In his first offseason with the Titans, Carthon re-worked the roster adding wide receiver **DeAndre Hopkins**, tackle **Andre Dillard**, outside linebacker **Arden Key**, linebacker **Azeez Al-Shaair**, cornerback **Sean Murphy-Bunting**, tight end **Trevon Wesco** and linebacker **Luke Gifford** in free agency. In his first draft, offensive lineman **Peter Skoronski** and quarterback **Will Levis** were selected in the first two rounds.

Before joining San Francisco, Carthon spent five seasons (2012-16) with the St. Louis/Los Angeles Rams as their director of pro personnel. He entered the NFL scouting world as a pro scout with the Atlanta Falcons for four years (2008-11).

As a player, Carthon spent three seasons in the NFL (2004-06) primarily with the Indianapolis Colts, after entering the league as an undrafted college free agent. At the University of Florida, he tallied 1,353 career rushing yards over four seasons and was part of the Gators 2000 SEC Championship team.

Carthon was raised in an NFL family with his dad, Maurice, having a distinguished playing and coaching career. His father played for the New York Giants and Indianapolis Colts, and he coached for New England, New York Jets, Detroit, Dallas, Cleveland, Arizona and Kansas City.

Following his playing career, Carthon received his bachelor's degree in sociology from the University of Florida in 2008. As a member of the Rams (2013) and 49ers (2018) he was selected to participate in the NFL Career Development Symposium at the Wharton School of Business. And in 2022, he took part in the inaugural NFL coach and front office accelerator program.

Born Arandic Kornell Carthon in February of 1981, in Osceola, Ark., he attended Key West High School in Key West, Florida.

### **RAN CARTHON'S BACKGROUND:**

2023: Tennessee Titans - General Manager

2021-22: San Francisco 49ers - Director of Player Personnel
2017-20: San Francisco 49ers - Director of Pro Personnel
2012-16: St. Louis/Los Angeles Rams - Director of Pro Personnel

2008-11: Atlanta Falcons - Pro Scout 2004-06: Indianapolis Colts\* - Running Back 1999-03: University of Florida - Running Back

\* Also spent time with the Green Bay Packers, Seattle Seahawks and Detroit Lions

# **TITANS PLAYER PERSONNEL STAFF**

Ran Carthon ..... General Manager

Chad Brinker ..... Assistant General Manager, Football

Strategy

Anthony Robinson. Assistant General Manager, Personnel

Vin Marino ...... Vice President, Football Administration

Sarah Bailey...... Director, Football Research & Development

Brian Gardner ..... Director, Pro Scouting

Jon Salge ...... Director, College Scouting

Kevin Turks ...... Assistant Director, Pro Scouting

Bryce Wasserman . Manager, Football Strategy

Mike Boni ...... National Scout

Dale Thompson.... National Scout

Brandon Taylor . . . Pro Scout
Casey Callahan . . . Area Scout

Patrick Callaway .. Area Scout

TJ Earley..... Area Scout

Matt Miller ..... College Scout

Tom Roth..... Area Scout

Wes Slay ..... Area Scout

Max Curtis ...... Coordinator, Player Personnel Rob Riederer ..... Coordinator, Pro Scouting

Patrick Woo ...... Coordinator, College Scouting

Corey Cooper..... Assistant, Scouting Mical Johnson.... Assistant, Scouting

Aaron Sanders. . . . Assistant, Scouting

Adam Bondi ...... Lead Developer, Football Technology

Matt lammarino ... Assistant Developer, Analytical Football

Research

# FRANCHISE GENERAL MANAGER HISTORY

Ran Carthon became the 14th general manager in franchise history when he was hired in 2023. In the "Titans era," which began in 1999, he is the team's fifth general manager.

Franchise general managers (records include postseason):

| General Manager     | Seasons   | W   | L   | Т | Pct  |  |
|---------------------|-----------|-----|-----|---|------|--|
| Ran Carthon         | 2023      | 4   | 8   | 0 | .333 |  |
| Jon Robinson        | 2016-2022 | 69  | 47  | 0 | .595 |  |
| Ruston Webster      | 2012-2015 | 18  | 46  | 0 | .281 |  |
| Mike Reinfeldt      | 2007-2011 | 46  | 36  | 0 | .561 |  |
| Floyd Reese         | 1994-2006 | 111 | 106 | 0 | .512 |  |
| Mike Holovak        | 1989-1993 | 52  | 34  | 0 | .605 |  |
| Ladd Herzeg         | 1981-1988 | 44  | 80  | 0 | .355 |  |
| O.A. "Bum" Phillips | 1975-1980 | 59  | 38  | 0 | .608 |  |
| Sid Gillman         | 1973-1974 | 8   | 20  | 0 | .286 |  |
| John Breen          | 1971-1972 | 5   | 22  | 1 | .196 |  |
| Don Klosterman      | 1966-1969 | 25  | 30  | 3 | .457 |  |
| Carroll Martin      | 1964-1965 | 8   | 20  | 0 | .286 |  |
| Pop Ivy             | 1963      | 6   | 8   | 0 | .429 |  |
| Don Suman           | 1961-1962 | 22  | 7   | 1 | .750 |  |

Note: No general manager title was held in 1960 or 1970.



### RECENT TITANS FREE AGENCY

### 2023

Free Agents Signed Former Team LB Azeez Al-Shaair San Francisco **OL Daniel Brunskill** San Francisco OL Andre Dillard Philadelphia LB Luke Gifford Dallas WR DeAndre Hopkins Arizona DT Jaleel Johnson Atlanta Jacksonville **OLB Arden Key** WR Chris Moore Houston CB Sean Murphy-Bunting Tampa Bay LB Ben Niemann Arizona TE Trevon Wesco Chicago

Free Agents Lost **New Team OLB Tarell Basham** Cincinnati T Le'Raven Clark Pittsburgh LB Dylan Cole Chicago WR Chris Conley San Francisco T Dennis Daley Arizona G Nate Davis Chicago QB Joshua Dobbs Cleveland Seattle DE Mario Edwards Jr. TE Austin Hooper Las Vegas **New Orleans** DB Lonnie Johnson Jr. LB David Long Jr. Miami DT Kevin Strong Arizona DE DeMarcus Walker Chicago

### 2022

Free Agents Signed Former Team **RB Trenton Cannon** San Francisco TE Austin Hooper Cleveland OL Jamarco Jones Seattle LB Justin Lawler L.A. Rams WR Josh Malone Green Bay DB A.J. Moore Houston DL DeMarcus Walker Houston

Free Agents Lost **New Team** WR Cameron Batson Atlanta FB Khari Blasingame Chicago Las Vegas LB Jayon Brown S Dane Cruikshank Chicago LB Rashaan Evans Atlanta TE Anthony Firkser Atlanta RB D'Onta Foreman Carolina WR Marcus Johnson San Francisco RB Jeremy McNichols Atlanta DT Kyle Peko Las Vegas OL David Quessenberry Buffalo

# 2021

Free Agents Signed Former Team OLB Ola Adeniyi Pittsburgh DL Denico Autry Indianapolis LB B.J. Bello L.A. Chargers WR Fred Brown Denver **DT Trevon Coley** N.Y. Jets LS Morgan Cox Baltimore T Christian DiLauro Pittsburgh **OLB Bud Dupree** Pittsburgh S Matthias Farley N.Y. Jets DT Woodrow Hamilton IV Carolina **DT Bruce Hector** Carolina **RB** Brian Hill Atlanta CB Jackrabbit Jenkins **New Orleans** CB Kevin Johnson Cleveland DT Abry Jones Jacksonville **CB Chris Jones** Minnesota T Kendall Lamm Cleveland WR Kalija Lipscomb Green Bay CB Greg Mabin Jacksonville

LB Justin March-Lillard Dallas
CB Kevin Peterson Arizona
WR Josh Reynolds L.A. Rams

**Free Agents Lost New Team OLB Jadeveon Clowney** Cleveland WR Corey Davis N.Y. Jets DE Matt Dickerson Las Vegas G/C Jamil Douglas Buffalo DT DaQuan Jones Carolina DB Joshua Kalu N.Y. Giants **CB** Desmond King Houston CB Chris Milton N.Y. Giants TE MyCole Pruitt San Francisco WR Kalif Raymond Detroit TE Jonnu Smith New England CB Tye Smith Minnesota

#### 2020

**Free Agents Signed Former Team** OLB Vic Beasley Jr. Atlanta DB Ibraheim Campbell Green Bay DL Jack Crawford Atlanta LB Nick Dzubnar L.A. Chargers Houston CB Johnathan Joseph **RB** Senorise Perry Buffalo T Ty Sambrailo Atlanta

Free Agents Lost New Team T Jack Conklin Cleveland WR Darius Jennings L.A. Chargers DL Austin Johnson N.Y. Giants QB Marcus Mariota Las Vegas CB Logan Ryan **New York Giants** WR Tajaé Sharpe Minnesota CB LeShaun Sims Cincinnati

### 2019

**Former Team** Free Agents Signed DL Frank Herron New England TE Ryan Hewitt Indianapolis WR Cody Hollister New England WR Adam Humphries Tampa Bay G Rodger Saffold L.A. Rams DL Brent Urban Baltimore **OLB Cameron Wake** Miami

Free Agents LostNew TeamTE Luke StockerAtlantaG Quinton SpainBuffalo

### 2018

Free Agents Signed **Former Team CB Malcolm Butler** New England WR Michael Campanaro Baltimore LB Will Compton Washington **QB** Blaine Gabbert Arizona **RB Dion Lewis** New England S Kendrick Lewis Baltimore DL Bennie Logan Kansas City G Kevin Pamphile Tampa Bay OL Xavier Su'a-Filo Houston S Kenny Vaccaro **New Orleans** WR Nick Williams Atlanta

Free Agents LostNew TeamDB Curtis RileyN.Y. GiantsQB Brandon WeedenHoustonLB Avery WilliamsonN.Y. JetsG/C Brian SchwenkeNew EnglandWR Eric DeckerNew England

### **TITANS DRAFTS SINCE 2018**

| 2023 |      |                       |      |                  |  |  |  |  |
|------|------|-----------------------|------|------------------|--|--|--|--|
| Rd.  | Pick | Player                | Pos. | College          |  |  |  |  |
| 1    | 11   | Peter Skoronski       | OL   | Northwestern     |  |  |  |  |
| 2a   | 33   | Will Levis            | QB   | Kentucky         |  |  |  |  |
| 2b   | 41   | (Traded to Arizona)   |      |                  |  |  |  |  |
| 3a   | 72   | (Traded to Arizona)   |      |                  |  |  |  |  |
| 3b   | 81   | Tyjae Spears          | RB   | Tulane           |  |  |  |  |
| 4    | 110  | (Traded to Atlanta)   |      |                  |  |  |  |  |
| 5    | 147  | Josh Whyle            | TE   | Cincinnati       |  |  |  |  |
| 6a   | 186  | Jaelyn Duncan         | OL   | Maryland         |  |  |  |  |
| 6b   | 189  | (Traded to L.A. Rams) |      |                  |  |  |  |  |
| 7    | 228  | Colton Dowell         | WR   | Tennessee-Martin |  |  |  |  |

#### **Draft Notes**

General Manager: Ran Carthon

TennesseeTitans.com/Media

- 2a, 3b Picks acquired from Arizona for 2b, 3a and a third-round pick in
- 4 Pick traded to Atlanta in 2021 (see 2022, 2b)
- 6a Pick acquired from Atlanta in 2021 (see 2022, 2b)
- 6b Pick traded to L.A. Rams in 2022 for WR Robert Woods

### 2022

| Diele | Diamer  | Dan   | Callana   |
|-------|---|---|---|
|       |   |   | College   |
| 18    | Treylon Burks   | WR  | Arkansas  |
| 26    | (Traded to N.Y. Jets)   |   |   |
| 35    | Roger McCreary  | CB  | Auburn  |
| 58    | (Traded to Atlanta)   |   |   |
| 69    | Nicholas Petit-Frere  | OL  | Ohio State  |
| 86    | Malik Willis  | QB  | Liberty   |
| 90    | (Traded to Las Vegas)   |   |   |
| 101   | (Traded to N.Y. Jets)   |   |   |
| 131   | Hassan Haskins  | RB  | Michigan  |
| 143   | Chig Okonkwo  | TE  | Maryland  |
| 163   | Kyle Philips  | WR  | UCLA  |
| 169   | (Traded to Las Vegas)   |   |   |
| 204   | Theo Jackson  | S   | Tennessee   |
| 219   | Chance Campbell   | LB  | Mississippi   |
| 247   | (Traded to Miami)   |   |   |
|       | 35<br>58<br>69<br>86<br>90<br>101<br>131<br>143<br>163<br>169<br>204<br>219 | 18 Treylon Burks 26 (Traded to N.Y. Jets) 35 Roger McCreary 58 (Traded to Atlanta) 69 Nicholas Petit-Frere 86 Malik Willis 90 (Traded to Las Vegas) 101 (Traded to N.Y. Jets) 131 Hassan Haskins 143 Chig Okonkwo 163 Kyle Philips 169 (Traded to Las Vegas) 204 Theo Jackson 219 Chance Campbell | 18 Treylon Burks WR 26 (Traded to N.Y. Jets) 35 Roger McCreary CB 58 (Traded to Atlanta) 69 Nicholas Petit-Frere OL 86 Malik Willis QB 90 (Traded to Las Vegas) 101 (Traded to N.Y. Jets) 131 Hassan Haskins RB 143 Chig Okonkwo TE 163 Kyle Philips WR 169 (Traded to Las Vegas) 204 Theo Jackson S 219 Chance Campbell LB |

### **Draft Notes**

General Manager: Jon Robinson

- 4b, 6b Awarded as a compensatory selections
- 1a, 3d Picks acquired from Philadelphia for WR A.J. Brown
- 2b Pick traded with a fourth-round pick in 2023 to Atlanta for WR Julio Jones and a sixth-round pick in 2023
- 2a, 3a, 5a Picks acquired from N.Y. Jets for 1b, 3d
- 3b Pick acquired from Las Vegas for 3c and 5b
- 7 Pick traded with T Isaiah Wilson to Miami in 2021 (see 2021 7a)

### 2021

| Pick | Player  | Pos.  | College   |  |  |  |  |  |
|------|---|---|---|--|--|--|--|--|
| 22   | Caleb Farley  | CB  | Virginia Tech   |  |  |  |  |  |
| 53   | Dillon Radunz   | OL  | North Dakota State  |  |  |  |  |  |
| 85   | (Traded to Green Bay)   |   |   |  |  |  |  |  |
| 92   | Monty Rice  | LB  | Georgia   |  |  |  |  |  |
| 100  | Elijah Molden   | CB  | Washington  |  |  |  |  |  |
| 109  | Dez Fitzpatrick   | WR  | Louisville  |  |  |  |  |  |
| 126  | (Traded to Carolina)  |   |   |  |  |  |  |  |
| 135  | Rashad Weaver   | OLB   | Pittsburgh  |  |  |  |  |  |
| 166  | (Traded to Carolina)  |   |   |  |  |  |  |  |
| 185  | (Traded to L.A. Chargers)   | )   |   |  |  |  |  |  |
| 205  | Racey McMath  | WR  | Louisiana State   |  |  |  |  |  |
| 215  | Brady Breeze  | S   | Oregon  |  |  |  |  |  |
| 232  | (Traded to Carolina)  | (Traded to Carolina)  |   |  |  |  |  |  |
| 249  | (Traded to L.A. Rams)   |   |   |  |  |  |  |  |
|      | 22<br>53<br>85<br>92<br>100<br>109<br>126<br>135<br>166<br>185<br>205<br>215<br>232 | Pick Player  22 Caleb Farley 53 Dillon Radunz 85 (Traded to Green Bay) 92 Monty Rice 100 Elijah Molden 109 Dez Fitzpatrick 126 (Traded to Carolina) 135 Rashad Weaver 166 (Traded to Carolina) 185 (Traded to L.A. Chargers) 205 Racey McMath 215 Brady Breeze 232 (Traded to Carolina) | PickPlayerPos.22Caleb FarleyCB53Dillon RadunzOL85(Traded to Green Bay)92Monty RiceLB100Elijah MoldenCB109Dez FitzpatrickWR126(Traded to Carolina)135Rashad WeaverOLB166(Traded to Carolina)185(Traded to L.A. Chargers)205Racey McMathWR215Brady BreezeS232(Traded to Carolina) |  |  |  |  |  |

### **Draft Notes**

General Manager: Jon Robinson

- 3b, 4c Picks acquired from Green Bay for 3a
- 3c Awarded as a compensatory selection
- 4a Pick acquired from Carolina for 4b, 5 and 7a
- 6a Pick acquired from Jacksonville in 2020 for OLB Kamalei Correa and 7b; traded to L.A. Chargers in 2020 for CB Desmond King II

- 6c Pick acquired from Kansas City in 2020 (see 2020, 7b)
- 7a Pick originally from Atlanta acquired from Miami for T Isaiah Wilson and a seventh-round choice in 2022; traded to Carolina with 4b and 5 for
- 7b Pick and OLB Kamalei Correa traded to Jacksonville in 2020 for 6a

### 2020

| Rd. | Pick | Player                  | Pos. | College              |
|-----|------|-------------------------|------|----------------------|
| 1   | 29   | Isaiah Wilson           | Т    | Georgia              |
| 2   | 61   | Kristian Fulton         | CB   | Louisiana State      |
| 3   | 93   | Darrynton Evans         | RB   | Appalachian State    |
| 4   | 135  | (Traded to Miami)       |      |                      |
| 5   | 174  | Larrell Murchison       | DL   | North Carolina State |
| 6   | 208  | (Traded to Green Bay)   |      |                      |
| 7a  | 224  | Cole McDonald           | QB   | Hawaii               |
| 7b  | 237  | (Traded to Kansas City) |      |                      |
| 7c  | 243  | Chris Jackson           | DB   | Marshall             |

#### **Draft Notes**

General Manager: Jon Robinson

- 4 Pick traded to Miami in 2019 (see 2019, 6a)
- 6 Pick traded to Green Bay in 2019 for OLB Reggie Gilbert
- 7a Pick acquired in a 2019 trade with Cleveland for WR Taywan Taylor
- 7b Pick acquired in a trade with Denver for DT Jurrell Casey and then traded to Kansas City for a sixth-round choice in 2021

#### 2019

| Rd. | Pick | Player                | Pos. | College           |
|-----|------|-----------------------|------|-------------------|
| 1   | 19   | Jeffery Simmons       | DT   | Mississippi State |
| 2   | 51   | A.J. Brown            | WR   | Mississippi       |
| 3   | 82   | Nate Davis            | OL   | Charlotte         |
| 4a  | 116  | Amani Hooker          | DB   | lowa              |
| 4b  | 121  | (Traded to N.Y. Jets) |      |                   |
| 5a  | 157  | (Traded to N.Y. Jets) |      |                   |
| 5b  | 168  | D'Andre Walker        | OLB  | Georgia           |
| 6a  | 188  | David Long            | LB   | West Virginia     |
| 6b  | 191  | (Traded to Baltimore) |      |                   |
| 7   | 233  | (Traded to Miami)     |      |                   |
|     |      |                       |      |                   |

### **Draft Notes**

General Manager: Jon Robinson

- 4a, 5b Picks acquired in a trade with N.Y. Jets for 4b and 5a
- 6a Pick and QB Ryan Tannehill acquired in a trade with Miami for a seventh-round pick (233 overall) and a fourth-round pick in 2020
- 6b Pick acquired in a trade with Baltimore for LB Kamalei Correa

# 2018

| Rd. | Pick | Player                   | Pos.     | College               |
|-----|------|--------------------------|----------|-----------------------|
| 1a  | 22   | Rashaan Evans            | LB       | Alabama               |
| 1b  | 25   | (traded to Baltimore)    |          |                       |
| 2a  | 41   | Harold Landry III        | OLB      | Boston College        |
| 2b  | 57   | (traded to Oakland)      |          |                       |
| 3   | 89   | (traded to Oakland)      |          |                       |
| 4   | 125  | (traded to Baltimore)    |          |                       |
| 5a  | 152  | Dane Cruikshank          | DB       | Arizona               |
| 5b  | 162  | (traded to Baltimore)    |          |                       |
| 6a  | 199  | Luke Falk                | QB       | Washington State      |
| 6b  | 215  | (acquired from Baltimore | and trad | ed back to Baltimore) |
| 7   | 243  | (traded to Kansas City)  |          |                       |

### **Draft Notes**

General Manager: Jon Robinson

- 1a, 6b Picks acquired in a trade with Baltimore for 1b and 4 (6b later traded back to Baltimore)
- 2a Pick acquired in a trade with Oakland for 2b and 3
- 5a Pick acquired in a trade with Baltimore for 5b and 6b (6b originally traded from Baltimore to Tennessee before being traded back to Balti-
- 7 Pick traded to Kansas City in 2017 for defensive lineman David King

GAME PREVIEW

# RECENT TITANS TRADE HISTORY

TennesseeTitans.com/Media

# **2023 TRADES**

| Trade Date/Teams           | Compensation                                    |  | Overal     | I Player Selected                       | Note  |
|----------------------------|---|--|------------|---|---|
| 1. April 28, 2023 (Draft D | ay Trade)                                       |  |            | -                                       |   |
| Tennessee Receives:        | Draft Choice:<br>Draft Choice:                  | Round 2, 2023<br>Round 3, 2023                     | #33<br>#81 | QB Will Levis<br>RB Tyjae Spears        | Pick originally from Houston Pick originally from Detroit |
| Arizona Receives:          | Draft Choice:<br>Draft Choice:<br>Draft Choice: | Round 2, 2023<br>Round 3, 2023<br>Round 3, 2024    | #41<br>#72 | OLB B.J. Ojulari<br>DB Garrett Williams |   |
| 2. Aug. 29, 2023           |   |  |            |   |   |
| Tennessee Receives:        | Player:   | K Nick Folk  |            |   |   |
| New England Receives:      | Draft Choice:                                   | Round 7, 2025                                      |            |   |   |
| 3. Oct. 23, 2023           |   |  |            |   |   |
| Tennessee Receives:        | Player:<br>Draft Choice:<br>Draft Choice:       | S Terrell Edmund<br>Round 5, 2024<br>Round 6, 2024 | ls         |   |   |
| Philadelphia Receives:     | Player:   | S Kevin Byard                                      |            |   |   |

# **2022 TRADES**

| Trade Date/Teams           | Compensation    |                   | Overall | Player Selected         | Note   |
|----------------------------|-----------------|-------------------|---------|-------------------------|--|
| 1. March 23, 2022          | -               |                   |         |                         |  |
| Tennessee Receives:        | Player:         | WR Robert Wood    | ls      |                         |  |
| L.A. Rams Receive:         | Draft Choice:   | Round 6, 2023     | #189    | OLB Ochaun Mathis       |  |
| 2. April 28, 2022 (Draft I | Doy Trada)      |                   |         |                         |  |
| Tennessee Receives:        | Draft Choice:   | Round 1, 2022     | #18     | WR Treylon Burks        | Diele eriginally from New Orleans  |
| Termessee Receives.        | Draft Choice:   | Round 3, 2022     | #101    | (TE Jeremy Ruckert)     | Pick originally from New Orleans Pick originally a New Orleans compensatory selection; traded to NY Jets |
| Philadelphia Receives:     | Player:         | WR A.J. Brown     |         |                         |  |
| 3. April 28, 2022 (Draft I | Day Trade)      |                   |         |                         |  |
| Tennessee Receives:        | Draft Choice:   | Round 2, 2022     | #35     | CB Roger McCreary       |  |
|                            | Draft Choice:   | Round 3, 2022     | #69     | OL Nicholas Petit-Frere |  |
|                            | Draft Choice:   | Round 5, 2022     | #163    | WR Kyle Philips         | Pick originally from Pittsburgh  |
| N.Y. Jets Receive:         | Draft Choice:   | Round 1, 2022     | #26     | OLB Jermaine Johnson    | 3 , 3  |
|                            | Draft Choice:   | Round 3, 2022     | #101    | TE Jeremy Ruckert       | Pick originally a New Orleans compensatory   |
|                            |                 |                   |         |                         | selection  |
| 4. April 29, 2022 (Draft I | Day Trade)      |                   |         |                         |  |
| Tennessee Receives:        | Draft Choice:   | Round 3, 2022     | #86     | QB Malik Willis         |  |
| Las Vegas Receives:        | Draft Choice:   | Round 3, 2022     | #90     | G Dylan Parham          |  |
|                            | Draft Choice:   | Round 5, 2022     | #169    | (RB Ty Chandler)        | Pick traded to Minnesota   |
| 5. Aug. 17, 2022           |                 |                   |         |                         |  |
| Tennessee Receives:        | Player:         | S Tyree Gillespie |         |                         |  |
| Las Vegas Receives:        | Draft Choice:   | Round 7, 2024     |         |                         | Conditional draft choice   |
|                            | 214.1. 01101001 |                   |         |                         | Germanian anam energy  |
| 6. Aug. 24, 2022           |                 |                   |         |                         |  |
| Tennessee Receives:        | Player:         | DB Ugo Amadi      |         |                         |  |
|                            | Draft Choice:   | Round 7, 2024     |         |                         |  |
| Philadelphia Receives:     | Draft Choice:   | Round 6, 2024     |         |                         |  |
| 7. Aug. 29, 2022           |                 |                   |         |                         |  |
| Tennessee Receives:        | Player:         | OL Dennis Daley   |         |                         |  |
|                            | Draft Choice:   | Round 7, 2024     |         |                         |  |
| Carolina Receives:         | Draft Choice:   | Round 5, 2024     |         |                         |  |
|                            |                 |                   |         |                         |  |

# **2021 TRADES**

| Trade Date/Teams                            | Compensation                      |                                  | Overal      | I Player Selected                   | Note   |
|---|-----------------------------------|----------------------------------|-------------|-------------------------------------|--|
| 1. March 17, 2021                           | •                                 |                                  |             | -                                   |  |
| Tennessee Receives:                         | Draft Choice:                     | Round 7, 2021                    | #232        | (DT Phil Hoskins)                   | Pick originally from Atlanta; traded to Carolina |
| Miami Receives:  2. April 30, 2021 (Draft I | Player: Draft Choice:  Day Trade) | T Isaiah Wilson<br>Round 7, 2022 | #247        | QB Skylar Thompson                  |  |
| Tennessee Receives:                         | Draft Choice:<br>Draft Choice:    | Round 3, 2021<br>Round 4, 2021   | #92<br>#135 | ILB Monty Rice<br>OLB Rashad Weaver |  |
| Green Bay Receives:                         | Draft Choice:                     | Round 3, 2021                    | #85         | WR Amari Rodgers                    |  |

4. August 31, 2019

Tennessee Receives:

Cleveland Receives:

Draft Choice:

Player:

|                            |               | RECENT           | TITAN        | S TRADE HISTO        | RY   |
|----------------------------|---------------|------------------|--------------|----------------------|--|
| 3. May 1, 2021 (Draft Da   | y Trade)      |                  |              |                      |  |
| Tennessee Receives:        | Draft Choice: | Round 4, 2021    | #109         | WR Dez Fitzpatrick   | Pick originally from Houston                         |
| Carolina Receives:         | Draft Choice: | Round 4, 2021    | #126         | RB Chuba Hubbard     | •  |
|                            | Draft Choice: | Round 5, 2021    | #166         | DB Keith Taylor      |  |
|                            | Draft Choice: | Round 7, 2021    | #232         | DT Phil Hoskins      | Pick originally from Atlanta through Miami           |
|                            |               |                  |              |                      | ,  |
| 4. June 6, 2021            |               |                  |              |                      |  |
| Tennessee Receives:        | Player:       | WR Julio Jones   |              |                      |  |
|                            | Draft Choice: | Round 6, 2023    | #186         |                      |  |
| Atlanta Receives:          | Draft Choice: | Round 2, 2022    | #58          | LB Troy Andersen     |  |
|                            | Draft Choice: | Round 4, 2023    | #110         |                      | Conditional draft choice                             |
|                            |               |                  |              |                      |  |
|                            |               |                  | <u>2020</u>  | TRADES               |  |
| Trade Date/Teams           | Compensation  |                  | Overal       | I Player Selected    | Note   |
| 1. March 19, 2020          |               |                  |              |                      |  |
| Tennessee Receives:        | Draft Choice: | Round 7, 2020    | #237         | (CB Thakarius Keyes) | Pick originally from New England; traded to Kansas C |
| Denver Receives:           | Player:       | DT Jurrell Casey | '            |                      |  |
|                            |               |                  |              |                      |  |
| 2. April 25, 2020 (Draft D |               |                  |              |                      |  |
| Tennessee Receives:        | Draft Choice: | Round 6, 2021    | #215         | S Brady Breeze       |  |
| Kansas City Receives:      | Draft Choice: | Round 7, 2020    | #237         | CB Thakarius Keyes   | Pick originally from New England through Denve       |
|                            |               |                  |              |                      |  |
| 3. Oct. 14, 2020           | D 6 01 1      | D 10 0001        | <b>#</b> 40= | #5.5#                |  |
| Tennessee Receives:        | Draft Choice: | Round 6, 2021    | #185         | (LB Nick Niemann)    | Pick traded to L.A. Chargers                         |
| Jacksonville Receives:     | Draft Choice: | Round 7, 2021    | #249         | (WR Ben Skowronek)   | Pick traded to L.A. Rams                             |
|                            | Player:       | OLB Kamalei Co   | rrea         |                      |  |
| 4 N 0 0000                 |               |                  |              |                      |  |
| 4. Nov. 2, 2020            | Dlaver        | CR Doomand Kin   | a II         |                      |  |
| Tennessee Receives:        | Player:       | CB Desmond Kir   | · ·          | LD Niek Niemenn      | Diak ariginally from Jacksonville                    |
| L.A. Chargers Receive:     | Draft Choice: | Round 6, 2021    | #185         | LB Nick Niemann      | Pick originally from Jacksonville                    |
|                            |               |                  | 0040         | TDADEO               |  |
|                            |               |                  | <u>2019</u>  | TRADES               |  |
| Trade Date/Teams           | Compensation  |                  | Overal       | I Player Selected    | Note   |
| 1. March 15, 2019          |               |                  |              |                      |  |
| Tennessee Receives:        | Player:       | QB Ryan Tannel   |              |                      |  |
|                            | Draft Choice: | Round 6, 2019    | #188         | LB David Long Jr.    |  |
| Miami Receives:            | Draft Choice: | Round 7, 2019    | #233         | RB Chandler Cox      |  |
|                            | Draft Choice: | Round 4, 2020    | #135         | (G Kevin Dotson)     | Pick traded to Pittsburgh                            |
|                            |               |                  |              |                      |  |
| 2. April 27, 2019 (Draft D |               |                  |              |                      |  |
| Tennessee Receives:        |               | Round 4, 2019    | #116         | DB Amani Hooker      | Pick originally from Miami through New Orleans       |
|                            | Draft Choice: | Round 5, 2019    | #168         | OLB D'Andre Walker   | Pick originally from New Orleans                     |
| N.Y. Jets Receive:         | Draft Choice: | Round 4, 2019    | #121         | TE Trevon Wesco      |  |
|                            | Draft Choice: | Round 5, 2019    | #157         | LB Blake Cashman     |  |
| 2                          |               |                  |              |                      |  |
| 3. August 29, 2019         | Dlaver        | OLD Dannia Cill  | ort          |                      |  |
| Tennessee Receives:        | Player:       | OLB Reggie Gilb  |              | C Joke Herrer        |  |
| Green Bay Receives:        | Draft Choice: | Round 6, 2020    | #208         | C Jake Hanson        |  |

#224

Round 7, 2020

WR Taywan Taylor

QB Cole McDonald

# **HEAD COACH MIKE VRABEL**

Click For Complete Online Bio

The OTP: Exclusive Interview with Mike Vrabel

Video: Watch "The Mike Vrabel Show"

Video: Watch Mike Vrabel's latest press conference

<u>Video: Introducing Mike Vrabel's Second and Seven</u> Foundation

Mike Vrabel Named AP 2021 NFL Coach of the Year

Video: Igniting the Fire - Who is Mike Vrabel?

**Mike Vrabel** was named head coach of the Titans on Jan. 20, 2018, becoming the 19th head coach in franchise history.

Vrabel, who enters 2023 as the NFL's ninth-longest tenured head coach with his current team, is the organization's fourth head coach to serve for at least five complete seasons, joining **Wally Lemm** (1966–1970), **Bum Phillips** (1975–1980) and **Jeff Fisher** (1994–2010). Measured against each member of the group in years one through five of their respective terms, Vrabel's 50 wins from 2018 to 2022 set a new benchmark, and his .575 winning percentage (50-37) ranked second behind only Phillips, who was 48-32 (.600) in his initial five years with the Oilers.

Vrabel finished the 2022 campaign ranked third in Titans/Oilers history in total career wins among head coaches. His 50 wins trailed only franchise Ring of Honor members Fisher (147) and Phillips (59).

With three playoff appearances in his first five years (2019, 2020 and 2021), Vrabel is the sixth head coach in Oilers/Titans history to coach at least three playoff teams. The others are Fisher (six), **Jack Pardee** (four), Phillips (three), **Jerry Glanville** (three) and Lemm (three). The Titans won back-to-back AFC South titles in 2020 and 2021, marking the first time the organization accomplished the feat since the Oilers won the first three AFL Eastern division titles from 1960 to 1962.

In each of Vrabel's first five seasons, the Titans had a minimum of a win-and-in scenario to reach the postseason entering the final week of the regular season. The two non-playoff seasons under his leadership came down to such circumstances in 2018 and 2022.

Situationally, Vrabel's teams have fared among the NFL leaders in several categories. From 2018 to 2022, the Titans had a .640 winning percentage in three-point games (16-9), which ranked second in the league

# MIKE VRABEL AT A GLANCE

- Year as Titans head coach: 6
- Year as NFL head coach: 6
- Regular season record: 52-42
- Postseason record: 2-3
- Overall record: 54-45
- Regular season home record: 29-18
- Regular season road record: 23-24
- vs. Dolphins: 1-1
- At home vs. Dolphins: 1-0
- On the road vs. Dolphins: 0-1
- vs. Mike McDaniel: 0-0

Mike Vrabel's Career Coaching Ledger:

| Years   | Team                  | Position                     |
|---------|-----------------------|------------------------------|
| 2018-23 | Tennessee Titans      | Head Coach                   |
| 2017    | Houston Texans        | <b>Defensive Coordinator</b> |
| 2014-16 | Houston Texans        | Linebackers Coach            |
| 2012-13 | Ohio State University | <b>Defensive Line Coach</b>  |
| 2011    | Ohio State University | Linebackers Coach            |

# Mike Vrabel's Career Playing Ledger:

| Years   | Team                 | Position   |
|---------|----------------------|------------|
| 2009-10 | Kansas City Chiefs   | Linebacker |
| 2001-08 | New England Patriots | Linebacker |
| 1997-00 | Pittsburgh Steelers  | Linebacker |

behind only the Green Bay Packers (.658). In the same period, their .855 winning percentage (47-8) in regular season games in which they had a fourth-quarter lead tied for sixth in the NFL. Vrabel's team was 5-2 in overtime games from 2018 through 2022, tying the Kansas City Chiefs (5-0) for the second-most overtime wins behind the Las Vegas Raiders (7-3). On the road, the Titans were 28-18 (.561), tying for the league's sixth-best road record.

From 2018 to 2022, the Titans had the NFL's second-best rushing offense, averaging 139.9 yards per game on the ground. Only the Baltimore Ravens were better (170.8). The offense ranked first in the NFL in the red zone, scoring touchdowns on 66.8 percent of drives inside the opponent's 20-yard line (173 of 259), and the Titans also had the NFL's ninth-best team passer rating at 95.8.

On the other side of the ball, the Titans ranked fourth in rushing defense from 2018 to 2022, allowing 100.2 rushing yards per contest. Also Also in that five-year stretch, the Titans were seventh in scoring defense (21.8 opponent points per game).

During the 2022 season, the Titans led the NFL in total number players used for the second consecutive season. A total of 86 players took the field for at least one game, partly as a result of 31 players being placed on injured reserve from the time the roster was cut to 53 players through the end of the campaign. The Titans relied heavily upon their youth, as rookies combined for 145 games played (tied for third in the NFL) and 56 starts (sixth).

The 2022 Titans led the NFL in rushing defense for the first time as a team since 2003. They allowed only 1,307 total rushing yards for a league-best average of 76.9 yards per contest—the second-best finish in franchise history (73.4 in 1960). The Titans also ranked third in third-down defense in 2022, allowing a conversion rate of 34.2 percent (77 of 225).

### Vrabel Honored as NFL's Top Coach in 2021

Vrabel was named the Associated Press NFL Coach of the Year in 2021 after directing the Titans to a 12-5 record during the regular season. The Titans won the AFC South, and they claimed the top seed in the AFC playoff field for the first time since 2008. They did so despite needing to use 91 total players during the season—the most in NFL history in a non-strike year. After the final preseason roster cuts through the end of the season, the team placed 26 different players on injured reserve and 21 different players on the reserve/COVID-19 list, plus additional practice squad players that received those designations.

The 2021 Titans ranked second in rushing defense (84.6 yards allowed per game), 12th in total defense (329.8), sixth on third down (36.7 percent), sixth in scoring defense (20.8 points per game) and ninth in sacks (43). Offensively, the Titans finished fifth in rushing (141.4 yards per game) despite missing **Derrick Henry** for nine games due to injury. The offense also ranked eighth on third down (43.6 percent), fifth in the red zone (63.9 percent) and first in goal-to-go efficiency (87.5 percent).

In 2021, Vrabel joined Pardee and Glanville as the only head coaches in team annals to preside over at least three playoff squads in their initial four seasons as head coach, and he tied Pardee (43-26) for the most total wins by a head coach in his first four seasons with the organization.

### Titans Take the AFC South in Year 3 Under Vrabel

The Titans won the 2020 AFC South title with an 11-5 record in the regular season, claiming their best record and first division title since going 13-3 in 2008. They finished with a 5-1 record within the division and a 6-2 mark in road games, all while navigating the challenges of the COVID-19 pandemic.

The Titans led the NFL in 2020 with a plus-11 turnover differential. Their 23 takeaways ranked seventh in the NFL, while their 12 turnovers were the second-fewest in the league in 2020 and tied for the ninth-lowest number since the NFL went to a 16-game schedule in 1978.

In 2020, the Titans tied for second place in total offense (396.4 yards per game) and ranked fourth in scoring offense (30.7 points per game). They became the first team in NFL history to generate at least 2,500 rushing yards (2,690) and 3,500 net passing yards (3,653) while surrendering 25 or fewer sacks (25). Their 6,343 total yards and 381 first downs established franchise records, while their 491 points amounted to the organization's second-best total.

The 2020 Titans joined the 1997 Detroit Lions as the only teams in NFL history to feature a 2,000-yard rusher, a 3,000-yard passer and a 1,000-yard receiver. Henry led the NFL in rushing for the second consecutive season, and his 2,027 rushing yards gave him the fifth-best total in league history. Meanwhile, **Ryan Tannehill** passed for 3,819 yards, and his 106.5 passer rating was the fifth-best number in the NFL. **A.J. Brown** was named to the



### TITANS 2023 COACHING STAFF

Mike Vrabel ..... Head Coach

Brian Bell ..... Assistant Director of Sports Performance

Scott Booker ..... Safeties

Shane Bowen..... Defensive Coordinator Kylan Butler . . . . . Offensive Assistant

Ryan Crow ..... Outside Linebackers

Tony Dews ..... Tight Ends

Justin Hamilton ..... Defensive Quality Control

Chris Harris ..... Defensive Pass Game Coordinator/

Cornerbacks

Jason Houghtaling... Offensive Line

Matt Jones . . . . . Offensive Line Assistant Tim Kelly..... Offensive Coordinator Bobby King..... Inside Linebackers

Zak Kuhr ..... Inside Linebackers Assistant

Anthony Levine . . . . . Special Teams Assistant

Lori Locust . . . . . Defensive Quality Control

Charles London..... Pass Game Coordinator/Quarterbacks

Clinton McMillan.... Defensive Line Assistant

Rob Moore..... Wide Receivers

Pat O'Hara ..... Passing Game Analyst

Justin Outten..... Run Game Coordinator/Running Backs

Frank Piraino . . . . . Director of Sports Performance

Tom Quinn..... Special Teams Assistant

Haley Roberts ...... Sports Performance Assistant Tyler Rouse ...... Sports Performance Assistant

Luke Stocker . . . . . Offensive Assistant

John Streicher..... Director of Football Administration

Mike Sullivan . . . . . Assistant Offensive Line

Terrell Williams..... Assistant Head Coach-Defense/

**Defensive Line** 

Pro Bowl after recording his second consecutive 1,000-yard season (1,075) and tying for fifth place in the NFL with 11 touchdown catches.

### Titans to AFC Championship Game in Vrabel's Second Season

In 2019, Vrabel became the first head coach in the organization's history to win multiple playoff games within his first two seasons. The Titans won a pair of road games—at New England in the wild card round and at Baltimore in the divisional round-to advance to the 2019 AFC championship game, falling at Kansas City to the eventual Super Bowl champion Chiefs.

The Titans began the 2019 campaign with two wins in their first six games but rallied to win seven of their final 10 games in the regular season. From the time the NFL went to its current playoff format in 1990 through 2019, 345 teams went 2-4 or worse in their first six games of a season. From that group, the Titans became only the third team to advance to a conference championship game, joining the 2002 Titans (2-4) and the 1996 Jacksonville Jaguars (2-4).

The 2019 Titans ranked in the NFL's top 10 in scoring margin (eighth, +71), turnover margin (sixth, +6), offensive yards per play (fourth, 6.12), rushing offense (third, 138.9 yards per game), red zone efficiency (first, 75.6 percent), total touchdowns (tied for third, 54) and third-down defense

In his first season as head coach, Vrabel directed the Titans to a 9-7 record. His nine wins tied for the fourth-highest total in franchise history by a first-year head coach.

With only 82 penalties enforced against the Titans in 2018, Vrabel's team led the NFL and set a franchise record (16-game season) for fewest penalties in a season. The 2018 Titans also placed third in points allowed (18.9 per game), eighth in total defense (333.4 yards per game), sixth in passing defense (216.9), second in red zone defense (44.7 percent touchdown rate) and seventh in rushing offense (126.4) in the league rankings.

#### Background as a Player and Coach

Vrabel arrived in Tennessee with 18 years of NFL experience, including four seasons as a coach and 14 seasons as a player. His distinguished playing career included three Super Bowl wins (2001, 2003 and 2004), one Pro Bowl selection (2007) and an All-Pro honor (2007). Vrabel played in 206 NFL games and totaled 57 sacks, 496 tackles, 11 interceptions, 20 forced fumbles, nine fumble recoveries and 10 touchdown receptions. Additionally, his teams advanced to the playoffs eight times (20 postseason games), with Vrabel recording eight postseason sacks and two postseason touchdown receptions.

Vrabel joined the Titans after four seasons with the Houston Texans, spending the first three seasons (2014-16) coaching linebackers and one year (2017) as the team's defensive coordinator. During his time in Houston, the Texans built one of the best defenses in the NFL and experienced tremendous success as a team - earning two division titles (2015, 2016).

Between 2014-16, the Texans defense ranked third in the NFL in yards allowed per game (319.9) and net passing yards (218.4). Houston also ranked first in third-down defense (33.6), fourth in opponent completion percentage (59.5) and sixth in points allowed per game (19.8). The 2016 defense ranked number one in the NFL, for the first time in franchise history, in yards allowed (301.3).

In 2017, his first year as a defensive coordinator, the Texans finished the campaign with 19 players on injured reserve. Despite the injuries, Vrabel led the defense to the fifth-best third-down percentage in the NFL and a franchise-record 3.97 yards per carry by opponents. Houston also had 18 different players record at least half a sack and 26 players tally at least one tackle for loss.

Vrabel spent his career playing and coaching with accomplished leaders, including Bill Belichick, Bill Cowher, Romeo Crennel, Urban Meyer, Bill O'Brien and Todd Haley.

As the Texans linebackers coach from 2014-16, Vrabel developed several players into top-notch performers, including Jadeveon Clowney (Pro Bowl, 2016), Whitney Mercilus, Benardrick McKinney (secondteam All-Pro, 2016) and Brian Cushing. The 2015 Texans defense had the top third-down defense in the NFL (28.5 percent), which was the lowest percentage in franchise history and the lowest by any NFL team since the 2003 Titans (27.7 percent). The 2015 defense also set a franchise mark for sacks in a season with 45 - 22.5 coming from Vrabel's linebacking corps.

Prior to joining the NFL coaching ranks, Vrabel transitioned immediately from an NFL player to college coach. He started as the linebacker coach at Ohio State in 2011 and coached the defensive line from 2012-2013. The 2012 Buckeyes finished the season undefeated at 12-0. He also was named Big Ten Recruiter of the Year by ESPN.com in 2012.

Vrabel was selected by the Pittsburgh Steelers in the third round (91st overall) of the 1997 NFL Draft, after his playing career at Ohio State, where he earned All-America honors and Big Ten Conference Defensive Lineman of the Year in both 1995 and 1996.

A native of Akron, Ohio, Vrabel attended Walsh Jesuit High School. He and his wife, Jennifer, have two sons: Tyler and Carter.

### MOST WINS IN FRANCHISE HISTORY

In 2022, Mike Vrabel passed Jack Pardee for the third-highest win total in franchise history among head coaches. He trails only Jeff Fisher (147) and Bum Phillips (59).

Vrabel is also the sixth head coach in Oilers/Titans history to coach at least three playoff teams. The others are Fisher (six), Pardee (four), Phillips (three), Jerry Glanville (three) and Wally Lemm (three).

Franchise leaders in career wins among head coaches (including playoffs):

|            |                     |               |     |      |      |      | Playoff |
|------------|---------------------|---------------|-----|------|------|------|---------|
| Head Coach |                     | Years         | Won | Lost | Tied | Pct. | Seasons |
| 1.         | Jeff Fisher         | 1994-2010     | 147 | 126  | 0    | .538 | 6       |
| 2.         | O.A. "Bum" Phillips | 1975-80       | 59  | 38   | 0    | .608 | 3       |
| 3.         | Mike Vrabel         | 2018-23       | 54  | 45   | 0    | .545 | 3       |
| 4.         | Jack Pardee         | 1990-94       | 44  | 35   | 0    | .556 | 4       |
| 5.         | Wally Lemm          | 1961, 1966-70 | 38  | 40   | 4    | .487 | 3       |
| 6.         | Jerry Glanville     | 1985-89       | 35  | 35   | 0    | .500 | 3       |
| 7.         | Mike Munchak        | 2011-13       | 22  | 26   | 0    | .458 | 0       |
| 8.         | Mike Mularkey       | 2015-17       | 21  | 22   | 0    | .488 | 1       |
| 9.         | Frank "Pop" Ivy     | 1962-63       | 17  | 12   | 0    | .586 | 1       |
| 10.        | Lou Rymkus          | 1960-61       | 12  | 7    | 1    | .625 | 1       |

Records include postseason

.625

# **HEAD COACH CLASS OF 2018**

When Mike Vrabel was hired in 2018, he joined six other head coaches who joined (or rejoined) their respective clubs in the same offseason: Jon Gruden (Oakland/Las Vegas Raiders), Matt Nagy (Chicago Bears), Matt Patricia (Detroit Lions), Frank Reich (Indianapolis Colts), Pat Shurmur (New York Giants) and Steve Wilks (Arizona Cardinals). Of those seven coaches, Vrabel was the only one still with his team at the conclusion of 2022 and had the most wins of the group. Vrabel's three playoff appearances also was the highest number among the coaches.

Most total wins from 2018 to 2022 by head coaches hired during the 2018 offseason (through 2022):

|       |               |              |      |        |      |      | Piayon      |
|-------|---------------|--------------|------|--------|------|------|-------------|
| Coach |               | Team         | Wins | Losses | Ties | Pct. | Appearances |
| 1.    | Mike Vrabel   | Tennessee    | 50   | 37     | 0    | .575 | 3           |
| 2.    | Frank Reich   | Indianapolis | 38   | 30     | 0    | .559 | 2           |
| 3.    | Matt Nagy     | Chicago      | 34   | 33     | 0    | .507 | 2           |
| 4.    | Jon Gruden    | Las Vegas    | 22   | 31     | 0    | .415 | 0           |
| 5.    | Matt Patricia | Detroit      | 13   | 29     | 1    | .314 | 0           |
| 6.    | Pat Shurmur   | N.Y. Giants  | 9    | 23     | 0    | .281 | 0           |
| 7.    | Steve Wilks   | Arizona      | 3    | 13     | 0    | .188 | 0           |
|       |               |              |      |        |      |      |             |

# MOST WINS IN FIRST FIVE SEASONS

**Mike Vrabel** won 50 games in his first five seasons after joining the Titans as head coach in 2018. In doing so, he surpassed **Bum Phillips** for the most total wins by a head coach in his first five seasons with the organization. In Phillips' first five seasons as head coach from 1975 through 1979, the Oilers were 48-32, including playoffs.

Most total wins in Titans/Oilers history in a head coach's <u>first five seasons</u>, including playoffs\*:

|     |                     | F          | Playoff Berths |    |    |   |      |
|-----|---------------------|------------|----------------|----|----|---|------|
| Coa | ch                  | Seasons    | Season 1-5     | W  | L  | T | Pct  |
| 1.  | Mike Vrabel         | 2018-2022  | 3              | 50 | 37 | 0 | .575 |
| 2.  | O.A. "Bum" Phillips | 1975-1979  | 2              | 48 | 32 | 0 | .600 |
| 3.  | Jeff Fisher         | 1995-1999* | 1              | 47 | 37 | 0 | .560 |
| 4.  | Jack Pardee         | 1990-1994* | 4              | 44 | 35 | 0 | .557 |
| 5.  | Jerry Glanville     | 1986-1989* | 3              | 35 | 33 | 0 | .515 |
| 6.  | Wally Lemm          | 1966-1970* | 2              | 28 | 40 | 4 | .417 |
| 7.  | Mike Munchak        | 2011-2013  | 0              | 22 | 26 | 0 | .458 |
| 8.  | Mike Mularkey       | 2016-2017* | 1              | 19 | 15 | 0 | .559 |
| 9.  | Frank "Pop" Ivv     | 1962-1963  | 1              | 17 | 12 | 0 | .586 |

<sup>\*</sup> Does not include interim seasons

10. Lou Rymkus

Note: Glanville, Munchak, Mularkey, Ivy and Rymkus coached fewer than five seasons

1960-1961

# TITANS/OILERS HEAD COACH HISTORY

| Head Coach          | Years         | Won | Lost | Tied | Pct. |
|---------------------|---------------|-----|------|------|------|
| Mike Vrabel         | 2018-23       | 54  | 45   | 0    | .545 |
| Mike Mularkey       | 2015-17       | 21  | 22   | 0    | .488 |
| Ken Whisenhunt      | 2014-15       | 3   | 20   | 0    | .130 |
| Mike Munchak        | 2011-13       | 22  | 26   | 0    | .458 |
| Jeff Fisher         | 1994-2010     | 147 | 126  | 0    | .538 |
| Jack Pardee         | 1990-94       | 44  | 35   | 0    | .556 |
| Jerry Glanville     | 1985-89       | 35  | 35   | 0    | .500 |
| Hugh Campbell       | 1984-85       | 8   | 22   | 0    | .266 |
| Chuck Studley       | 1983          | 2   | 8    | 0    | .200 |
| Ed Biles            | 1981-83       | 8   | 23   | 0    | .258 |
| O.A. "Bum" Phillips | 1975-80       | 59  | 38   | 0    | .608 |
| Sid Gillman         | 1973-74       | 8   | 15   | 0    | .347 |
| Bill Peterson       | 1972-73       | 1   | 18   | 0    | .052 |
| Ed Hughes           | 1971          | 4   | 9    | 1    | .321 |
| Wally Lemm          | 1961, 1966-70 | 38  | 40   | 4    | .487 |
| Hugh "Bones" Taylor | 1965          | 4   | 10   | 0    | .285 |
| Sammy Baugh         | 1964          | 4   | 10   | 0    | .285 |
| Frank "Pop" Ivy     | 1962-63       | 17  | 12   | 0    | .586 |
| Lou Rymkus          | 1960-61       | 12  | 7    | 1    | .625 |

# VRABEL'S RECORD VS. THE NFL

Mike Vrabel's record by opponent since becoming Titans head coach in 2018:

|               | Regu | lar Se | ason | Play | offs |  |
|---------------|------|--------|------|------|------|--|
| Opponent      | W    | L      | T    | W    | L    |  |
| Arizona       | 0    | 1      | 0    |      |      |  |
| Atlanta       | 2    | 0      | 0    |      |      |  |
| Baltimore     | 1    | 2      | 0    | 1    | 1    |  |
| Buffalo       | 2    | 3      | 0    |      |      |  |
| Carolina      | 1    | 1      | 0    |      |      |  |
| Chicago       | 1    | 0      | 0    |      |      |  |
| Cincinnati    | 1    | 2      | 0    | 0    | 1    |  |
| Cleveland     | 1    | 2      | 0    |      |      |  |
| Dallas        | 1    | 1      | 0    |      |      |  |
| Denver        | 2    | 1      | 0    |      |      |  |
| Detroit       | 1    | 0      | 0    |      |      |  |
| Green Bay     | 1    | 1      | 0    |      |      |  |
| Houston       | 6    | 4      | 0    |      |      |  |
| Indianapolis  | 6    | 6      | 0    |      |      |  |
| Jacksonville  | 7    | 4      | 0    |      |      |  |
| Kansas City   | 2    | 1      | 0    | 0    | 1    |  |
| L.A. Chargers | 2    | 2      | 0    |      |      |  |
| L.A. Rams     | 1    | 0      | 0    |      |      |  |
| Las Vegas     | 2    | 0      | 0    |      |      |  |
| Miami         | 1    | 1      | 0    |      |      |  |
| Minnesota     | 1    | 0      | 0    |      |      |  |
| N.Y. Giants   | 1    | 1      | 0    |      |      |  |
| N.Y. Jets     | 1    | 1      | 0    |      |      |  |
| New England   | 1    | 11     | 0    | 1    | 0    |  |
| New Orleans   | 1    | 2      | 0    |      |      |  |
| Philadelphia  | 1    | 1      | 0    |      |      |  |
| Pittsburgh    | 0    | 3      | 0    |      |      |  |
| San Francisco | 1    | 0      | 0    |      |      |  |
| Seattle       | 1    | 0      | 0    |      |      |  |
| Tampa Bay     | 1    | 1      | 0    |      |      |  |
| Washington    | 2    | 0      | 0    |      |      |  |
|               |      |        |      |      |      |  |

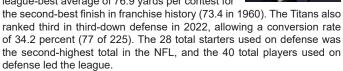


# SHANE BOWEN DEFENSIVE COORDINATOR

🗑 TennesseeTitans.com/Media

Click For Complete Online Bio

- Bowen was promoted to defensive coordinator in 2021 after spending his first three seasons with the Titans as outside linebackers coach.
- In 2022, the Titans led the NFL in rushing defense for the first time since 2003, surrendering a league-best average of 76.9 yards per contest for



- In 2021, the Titans ranked second in rushing defense (84.6), 12th in total defense (329.8 per game), sixth on third down (36.7 percent) and sixth in scoring defense (20.8 points per game). They tied for ninth in sacks (43), while outside linebacker Harold Landry III (12 sacks) and defensive linemen Denico Autry (nine sacks) and Jeffery Simmons (8.5) made the Titans the only NFL team in 2021 to have three players with at least eight sacks. Landry, Simmons and safety Kevin Byard were all named to the Pro Bowl, with Byard adding first-team All-Pro honors.
- In 2020, he added defensive play-caller to his responsibilities as outside linebackers coach. The Titans defense ranked seventh in the NFL with 23 takeaways, which tied for the most by a Titans defense since 2013 (25). The Titans also tallied 15 interceptions, which ranked seventh in the NFL and the most by the Titans since 2012 (19).
- Bowen joined the Titans in 2018 after spending two seasons (2016-17) as a defensive assistant for the Houston Texans. He arrived with nine years of coaching experience.
- ➤ In 2016, Bowen was part of a Texans staff that produced the NFL's number one defense (yards allowed) for the first time in franchise history. In 2017, the defense ranked fifth in third-down defense and set a franchise record for yards per carry by opponents (3.97).
- ➢ He also served at Kennesaw State as linebackers coach (2013-15), at Ohio State as a defensive graduate assistant (2012). He began his coaching career as an assistant at Georgia Tech (2009-11).
- A native of Pickerington, Ohio, Bowen was a three-year letter winner at Georgia Tech as an outside linebacker.

# TIM KELLY OFFENSIVE COORDINATOR

Click For Complete Online Bio

- Kelly was promoted to offensive coordinator in 2023 after initially joining the Titans in 2022 as passing game coordinator. Prior to joining the Titans, he spent three seasons as the offensive coordinator for the Houston Texans.
- Kelly arrived in Tennessee with eight years of NFL experience, all with the Texans. He initially joined the Texans as an offensive quality control coach in 2014 and then was named offensive quality control/assistant offensive line coach in 2016. He was promoted to tight ends coach in 2017 and then elevated to offensive coordinator in 2019.
- In 2021, he guided quarterback Davis Mills to the second-best passer rating (88.8) among all rookie quarterbacks.
- ➤ In 2020, he directed an offense that ranked fourth in passing yards and 13th overall. Quarterback Deshaun Watson led the NFL with a careerbest 4,823 passing yards, while also setting career marks in passing touchdowns (33), passer rating (112.7) and lowest interception total (seven).
- ➤ In 2019, his first season as offensive coordinator, Kelly's offense featured a 3,500-yard passer (Watson), a 1,000-yard receiver (DeAndre Hopkins) and a 1,000-yard rusher (Carlos Hyde).
- ➤ Kelly also has six years of college coaching experience with stops at Penn State (2012-13), Ball State (2011), Minnesota State–Moorhead (2010) and Illinois Wesleyan (2008-09).
- As a college player, Kelly played 48 games at defensive tackle and served as a team captain for Eastern Illinois.



# BRIAN BELL ASSISTANT DIRECTOR OF SPORTS PERFORMANCE

Click For Complete Online Bio

➢ Bell joined the Titans in 2018 after spending three seasons with the Houston Texans as assistant strength and conditioning coach. He was a member of back-to-back AFC South Division Championships in his first two campaigns in Houston.

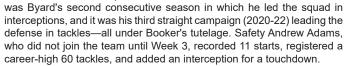


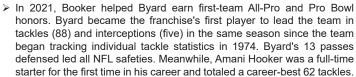
- Bell was an assistant strength and conditioning coach at Penn State from 2012-13 and the head football strength and conditioning coach at his high school alma mater, DeMatha Catholic, in Hyattsville, Md., from 2011-12.
- Bell was a tight end and fullback at Kent State from 2002-06. In 2007, Bell signed with the Washington Commanders as an undrafted free agent and served on the team's practice squad.

### SCOTT BOOKER SAFETIES

Click For Complete Online Bio

- Booker joined the Titans in 2018 after spending 15 seasons in the college coaching ranks. After two seasons as a defensive assistant, he was promoted to safeties coach in 2020.
- In 2022, Booker helped Kevin Byard lead the Titans with four interceptions and 106 tackles. It





- > In 2020, the Titans defense ranked seventh in the NFL with 15 interceptions, which was most by the Titans since 2012. Byard led the defense and set a career high with 111 tackles.
- > He spent the 2017 season as the safeties coach/special teams coordinator at Nebraska.
- Previously, Booker spent seven years (2010-16) at Notre Dame, as a tight ends/special teams coordinator (2012-16) and offensive intern (2010-11). He coached the secondary at Western Kentucky for one season (2009).
- ➤ Booker began his coaching career at his alma mater Kent State as a graduate assistant (2003-04) and secondary coach (2005-08).
- > The Pittsburgh, Pa., native played collegiately at Kent State.

### KYLAN BUTLER OFFENSIVE ASSISTANT

- Butler joined the Titans for 2021 as part of the The NFL Bill Walsh Diversity Coaching Fellowship after seven years coaching at the collegiate level.
- Before arriving in Tennessee, he spent two seasons coaching wide receivers at Morehead State University. He also served as co-special
  - teams coordinator in 2019 and was promoted to associate head coach for 2020-21. After the fall 2020 season was postponed due to the COVID-19 pandemic, Butler helped coach the team in its games during the spring of 2021.
- He spent two years at Glenville (W.Va.) State College, first as running backs coach in 2017 and then as offensive coordinator/wide receivers coach in 2018.
- > Butler began his coaching career in 2014 at his alma mater, the University of Arizona, and spent three total seasons as an offensive graduate assistant.



A native of Antioch, Calif., he appeared in 35 career games as a running back and on special teams for the Arizona Wildcats.

### **RYAN CROW OUTSIDE LINEBACKERS**

TennesseeTitans.com/Media

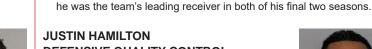
#### Click For Complete Online Bio

- Crow was promoted to outside linebackers coach in 2021 after initially joining the Titans in 2018. He arrived with seven previous seasons of coaching experience in the college ranks.
- In 2022, Crow worked with versatile defender Denico Autry, who led the defense with eight sacks and a career-high 45 quarterback pressures despite being limited to 12 games. Autry, Rashad Weaver (5.5) and Bud Dupree (four) combined for 17.5 of the defense's 39 sacks.
- In 2021, Titans outside linebackers accounted for 19 total sacks, including 12 sacks by Harold Landry III, who led the team, set a career high and ranked 10th in the NFL. Landry was named to his first career Pro Bowl.
- After serving as a defensive assistant for his first two seasons with the Titans, his title was changed to assistant special teams coach in 2020.
- Crow served as a graduate assistant at Ohio State (2017) and worked primarily with linebackers.
- > Crow spent three seasons at Baldwin Wallace University as offensive coordinator/offensive line coach (2015-16) and offensive line coach (2014). He also spent three seasons at Purdue as a graduate assistant working with the offensive line (2012-13) and one season as assistant strength coach (2011).
- > A native of Findlay, Ohio, Crow played linebacker at Bowling Green and earned a scholarship after initially walking on.

### **TONY DEWS TIGHT ENDS**

### Click For Complete Online Bio

- > Dews joined the Titans in 2018 with 20 previous years of coaching in the college ranks. He spent his first five years with the club as running backs coach before moving to tight ends coach in 2023.
- With Dews as his position coach from 2018 to 2022, Derrick Henry led the NFL with 7,101 rushing yards and 55 rushing touchdowns. During that time, Henry led the NFL in rushing two times (2019 and 2020) and was selected to three
- In 2022, Henry was named to the Pro Bowl after finishing the season with 1,538 yards and 13 touchdowns. He finished second in the NFL in rushing yards behind Las Vegas Raiders tailback Josh Jacobs (1,653). With a career-high 398 receiving yards, Henry's 1,936 scrimmage yards ranked fifth in franchise history and was the second-best number of his career (2,141 in 2020).
- ➤ In 2021, the Titans were fifth in rushing offense, averaging 141.4 rushing yards per game. Henry ranked ninth in the NFL with 937 rushing yards despite missing nine games. With Henry out, D'Onta Foreman (566 rushing yards) and Dontrell Hilliard (350) each set career highs in rushing yards.
- In 2020, the Titans had the NFL's second-ranked rushing offense (168.1 yards per game). Henry led the NFL in rushing for the second consecutive season and produced the eighth 2,000-yard rushing season in league history. Henry's 2,027 rushing yards ranked fifth in NFL history.
- ▶ In 2019, the Titans finished third in the NFL in rushing offense with Henry leading the league with 1,540 rushing yards.
- In 2018, the Titans finished with the NFL's seventh-ranked rushing offense, as Henry ranked second in the AFC with 1,059 rushing yards.
- > Prior to his arrival in Tennessee, Dews coached running backs at West Virginia in 2017.
- Dews had stints coaching wide receivers at Arizona (2012-16), tight ends at Pittsburgh (2011), wide receivers at Michigan (2008-10), wide receivers at West Virginia (2007), linebackers at UNLV (2006), special teams (2005) and tackles/tight ends (2004) at Central Michigan, defensive line at Holy Cross (2002), offensive line at California (Pa.) and defensive line at Millersville (1998). He was a graduate assistant at West Virginia from 1999-2001.



# **DEFENSIVE QUALITY CONTROL**

#### Click For Complete Online Bio

- > Hamilton ioined the Titans in 2023 after 11 seasons coaching in the college ranks.
- He was the defensive coordinator at Virginia Tech from 2020 to 2021. He initially joined the Hokies in 2018 as director of player development-defense and was then promoted to safeties coach in 2019.
- Prior to his time in Blacksburg, he coached four seasons at VMI, first as outside linebackers/co-special teams coach (2014-16) and one season (2017) as inside linebackers/co-special teams coach. He started his coaching career at Virginia-Wise for three seasons (2011-13).

> A native of Clifton, Va., Dews played tight end at Liberty University, where

- > Hamilton played 12 games in the NFL with Cleveland (10 games in 2006) and Washington (two games in 2008), after being a seventh-round selection by the Browns in the 2006 NFL Draft.
- > As a college player at Virginia Tech (2002-05), Hamilton played in 52 career games as a defensive back, running back and wide receiver.

### **CHRIS HARRIS DEFENSIVE PASS GAME COORDINATOR/ CORNERBACKS**

- > Harris was hired in 2023 as defensive pass game coordinator/cornerbacks coach.
- > He arrived in Tennessee with nine previous seasons in the NFL as a coach in addition to eight NFL seasons as a player.
- From 2020 to 2022, he was the defensive backs coach for the Washington Commanders.
- From 2020-22, the Commanders defense ranked eighth in the NFL in passing yards allowed (213.1 yards per game) and fourth in total yards allowed (323.4 yards per game).
- The Commanders ended the 2022 season in the top 10 in a number of categories, including total defense (third), passing yards allowed (fourth), points allowed (seventh), third-down defense (first) and redzone defense (eighth).
- > Prior to his time in Washington, Harris spent four seasons (2016-19) with the Los Angeles Chargers as assistant defensive backs coach.
- > He began his coaching career as a defensive quality control coach for the Chicago Bears from 2013 to 2014.
- ➤ Harris played eight seasons at safety with Chicago (2005-06, 2010-11), Carolina (2007-08), Detroit (2011) and Jacksonville (2012). He earned Associated Press second-team All-Pro honors in 2010 with the Bears. His career totals included 16 interceptions in 101 games (88 starts).
- Harris was selected by the Bears in the sixth round of the 2005 NFL Draft following his collegiate playing career at Louisiana-Monroe.





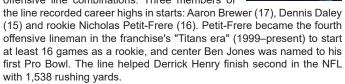


# JASON HOUGHTALING OFFENSIVE LINE

### Click For Complete Online Bio

🕡 TennesseeTitans.com/Media

- Houghtaling (pronounced "HO-tail-ing") was promoted to offensive line coach in 2023. He initially joined the Titans in 2021 as offensive line assistant.
- In 2022, the Titans used six different starting offensive line combinations. Three members of



- In 2021, injuries forced the Titans to use seven different starting offensive line combinations, including five different starters at left tackle. However, the offense managed to finish fifth in rushing, averaging 141.4 rushing yards per game. Left guard Rodger Saffold III was named to his first career Pro Bowl.
- Prior to arriving in Tennessee, he spent 2020 as the offensive line coach at Colgate.
- Houghtaling spent 12 total seasons over three stints at Wagner College (2006-09, 2011-12, 2014-19), including serving as head coach for the Seahawks from 2015 to 2019.
- ➢ He also served as head coach at Hudson Valley Community College in 2010 and as the offensive coordinator at Cornell in 2013.
- ➤ A native of Windsor, N.Y., he attended Lafayette College and played defensive line before injuries ended his career. He graduated from the University of Binghamton.

# MATT JONES OFFENSIVE LINE ASSISTANT

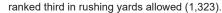
### Click For Complete Online Bio

- Jones joined the Titans in 2023 after spending four seasons (2019-22) at the University of Tennessee-Martin, as the team's run game coordinator and tight end/offensive tackle coach.
- He helped the UT-Martin Skyhawks to back-toback Ohio Valley Conference titles in 2021 and 2022.
- Prior to joining UT-Martin, Jones had stops as an offensive line coach at Texas Southern (2017-18), Jackson State (2016), Tulane (2014-15), Villanova (tight ends, 2013), Avila University (2011-12) and the University of Saint Francis (Illinois) (2009-10).
- > A native of Chicago, Ill., Jones attended Eastern Illinois University.

# BOBBY KING INSIDE LINEBACKERS

### Click For Complete Online Bio

- King joined the Titans in 2022 after spending the previous five seasons with the Houston Texans.
- In 2022, five different players started multiple games at inside linebacker: Zach Cunningham, David Long Jr., Dylan Cole, Monty Rice and Jack Gibbens. Long set career highs with 12 starts
  - and 86 tackles, while Cole established career bests with eight starts and 51 tackles. The unit helped the Titans finish first in the NFL in rushing defense (76.9 opponent rushing yards per game).
- King arrived in Tennessee with 12 years of NFL coaching experience, including eight total seasons with the Houston Texans (2017-21, 2011-13). He coached the defensive line in 2021 after leading the inside linebackers from 2017 to 2020.
- In 2020, linebacker Zach Cunningham led the NFL with a career-high 163 tackles on the season.
- In 2018, linebacker Benardrick McKinney earned Pro Bowl honors after posting 105 stops, seven passes defensed, five tackles for loss, 1.5 sacks, a forced fumble and an interception. The Texans 2018 defense led the league in opponent average rushing yards per carry (3.44) and



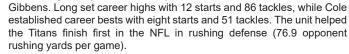
- ➢ Before returning to the Texans in 2017, King spent three seasons (2014-16) with the San Diego Chargers as assistant linebackers coach. His first stint in Houston was as assistant linebackers coach (2012-13) and defensive assistant (2011). He entered the NFL as defensive quality control/assistant linebackers coach for Dallas in 2010.
- King spent seven seasons in the college game with stops at West Texas A&M (2008-09, 2005), Baylor (2006-07) and his alma mater, Texas–El Paso (2002-03), where he previously was a two-year starter on the defensive line.

#### **ZAK KUHR**

### **INSIDE LINEBACKERS ASSISTANT**

### Click For Complete Online Bio

- Kuhr joined the Titans in 2020 after a season as offensive analyst at the University of Texas in 2019.
- In 2022, five different players started multiple games at inside linebacker: Zach Cunningham, David Long Jr., Dylan Cole, Monty Rice and Jack



- In 2021, the rotation at inside linebacker included Rashaan Evans, Jayon Brown, David Long Jr. and Zach Cunningham. The quartet accounted for 212 total tackles and five interceptions, including Long's career highs of 75 tackles and two interceptions.
- ➤ He spent two seasons at Texas State. In addition to coaching running backs for the Bobcats from 2017-18, he was the co-offensive coordinator in 2017 and the offensive coordinator/assistant head coach in 2018.
- He coached running backs at Rutgers in 2016.
- Following the 2013 season as a graduate assistant at Old Dominion, he spent two years at James Madison, where he coached running backs in 2014 and added co-offensive coordinator to his title in 2015.
- He interned under Urban Meyer at Ohio State from 2011 to 2012 after a two-year stint as a special teams coordinator at Edward Waters College.
- > A native of Jacksonville, Fla., he attended the University of Florida.

# ANTHONY LEVINE SPECIAL TEAMS ASSISTANT

- ➤ Levine joined the Titans in 2023 after spending the 2022 campaign working in coaching and scouting for the Baltimore Ravens.
- He spent 10 years playing for the Ravens (2012-21), gaining notoriety as one of the league's top performers on special teams.
- He originally entered the NFL in 2010 as an undrafted rookie with the Green Bay Packers and spent two campaigns on Green Bay's practice squad
- During his playing career, he appeared in 146 games and recorded 62 special teams stops, one forced fumble and one fumble recovery. As a defensive back/linebacker, he additionally tallied five starts, 149 tackles and two interceptions.
- ➤ In Baltimore, he earned the nickname "Co-Cap" for his status as special teams captain.
- ➤ A native of Abbeville, La., Levine was a defensive back for four seasons at Tennessee State University (2006-09).

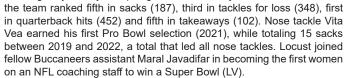


# LORI LOCUST DEFENSIVE QUALITY CONTROL

TennesseeTitans.com/Media

### Click For Complete Online Bio

- Locust joined the Titans in 2023 after four seasons (2019-22) as the assistant defensive line coach for the Tampa Bay Buccaneers.
- During her four-year tenure in Tampa Bay, the Buccaneers led the NFL in rushing defense, allowing only 92.3 yards per game. Additionally,



- Prior to joining Tampa Bay, Locust served as the assistant defensive line coach for the Birmingham Iron of the Alliance of American Football and served as a coaching intern with the Baltimore Ravens during their 2018 training camp.
- Locust also spent time coaching with the Lehigh Valley Steelhawks (National Arena League), Central Penn Capitals (NAL), the York Capitals (American Indoor Football), the Central Penn Piranha (semiprofessional) and her high school alma mater, Susquehanna Township (Harrisburg, Pa.) High School.
- She attended Temple University and also played football (2004-08) for the Central Penn Vipers in the Independent Women's Football League.

# CHARLES LONDON PASS GAME COORDINATOR/ QUARTERBACKS

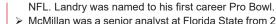
#### Click For Complete Online Bio

- ➤ London re-joined the Titans in 2023 after spending the 2021 and 2022 seasons with the Atlanta Falcons as quarterbacks coach. He previously served on the Titans staff in 2011.
- In 2022, he worked with Falcons rookie quarterback Desmond Ridder, who started the final four games of the season and posted a quarterback rating of 86.4 with each game seeing a higher rating than the previous game. As an offense, the Falcons ranked 10th on third down and 14th in the red zone.
- ➢ Prior to joining the Falcons, London spent three seasons (2018-20) with the Chicago Bears as running backs coach. During his time with the Bears, he worked with a trio of running backs who reached 1,000 scrimmage yards in at least one season − Jordan Howard (2018), Tarik Cohen (2018) and David Montgomery (2019 and 2020). Cohen and Montgomery posted career-high rushing totals under his tutelage.
- London spent four seasons with the Houston Texans (2014-17) as running backs coach after two seasons at Penn State (2012-13) as running backs coach/recruiting coordinator.
- ➤ He entered the coaching profession as a graduate assistant (2004-05) and then running backs coach (2006) at his alma mater, Duke, followed by a stint as offensive quality control coach in Chicago (2007-09), a season as a pro scout in Philadelphia (2010) and one season with the Titans as offensive assistant/quality control coach (2011).

# CLINTON McMILLAN DEFENSIVE LINE ASSISTANT

### Click For Complete Online Bio

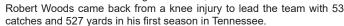
- McMillan initially joined the Titans in 2021 as part of the NFL's Bill Walsh Coaching Fellowship.
- Working with the defensive line in 2022, he helped the Titans finish first in the NFL in rushing defense (76.9 opponent rushing yards per game). Defensive tackle Jeffery Simmons was named to
  - the Pro Bowl after posting 7.5 sacks, while nose tackle Teair Tart recorded a career-high 16 starts. Defensive end DeMarcus Walker established career highs in several categories, including 32 tackles and seven sacks.
- In 2021, McMillan primarily worked with the Titans outside linebackers. The group accounted for 19 total sacks, including 12 sacks by Harold Landry III, who led the team, set a career high and ranked 10th in the



- McMillan was a senior analyst at Florida State from 2020 until joining the Titans in 2021.
- McMillan was defensive line coach at the University of Tennessee at Martin from 2017-19 and also held the titles of defensive run game coordinator and co-special teams coordinator in his time with the Skyhawks. He coached four all-conference performers during his tenure and in 2019 helped UTM lead the conference with 25 sacks.
- He began his coaching career at Sanford Seminole High School and Winter Park High School before stints at Weber State (2012-14), Marshall (2014-16) and Ohio Dominican (2017).
- McMillan played four years at defensive tackle for the University of Florida, appearing in 48 games and helping the Gators win the 2006 national championship.

# ROB MOORE WIDE RECEIVERS

- Moore joined the Titans in 2018 with 16 years of NFL experience as a player and coach.
- In 2022, rookie wide receiver Treylon Burks ranked ninth among NFL rookies with 444 receiving yards on 33 catches. Nick Westbrooklkhine recorded a career-high 13 starts, while



- ➤ In 2021, A.J. Brown posted a team-best 63 receptions, 869 receiving yards and five touchdown catches, becoming the first player in franchise annals to begin his career with at least 50 receptions and five touchdown receptions in three consecutive seasons. Nick Westbrook-Ikhine set career highs with 38 receptions, 476 receiving yards and four touchdown catches, helping to make up for significant time lost in 2021 by the receiving corps due to injuries. Brown, Julio Jones, Marcus Johnson, Cameron Batson and Racey McMath all had at least one stint on injured reserve.
- In 2020, Brown was selected to the Pro Bowl in his second year after posting 70 receptions for 1,075 yards and 11 touchdowns. Corey Davis set career highs with 984 receiving yards and five touchdowns and tied his career high with 65 catches.
- In 2019, Brown led the 2019 NFL rookie class in receiving yards (1,051), tied for the rookie lead in touchdown receptions (eight), ranked fifth among rookies in receptions (52) and ranked second among all NFL players in receiving average (20.2).
- In 2018, Davis, led the offense in his second season with 65 receptions, 891 receiving yards and four touchdowns, seeing dramatic increases from his rookie campaign.
- Moore spent three seasons (2015-17) as the wide receivers coach for the Oakland Raiders and one year (2014) with the Buffalo Bills.
- > During his three years in Oakland, he worked with Amari Cooper and Michael Crabtree, who totaled 435 receptions, 5,556 receiving yards and 43 touchdowns in that time.
- > During his one year in Buffalo, he worked with Sammy Watkins, who set franchise records for a rookie with 65 receptions for 982 yards.
- Moore also spent time coaching at Syracuse (2010-13), Phoenix (Ariz.) Junior College (2009) and Montclair (N.J.) High School (2002-03).
- A native of Hempstead, N.Y., Moore had a 12-year NFL career playing for the New York Jets (1990-94) and Arizona Cardinals (1995-2001).



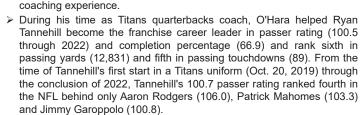


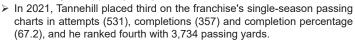
### **PAT O'HARA** PASSING GAME ANALYST

🗑 TennesseeTitans.com/Media

Click For Complete Online Bio

- > O'Hara became the passing game analyst in 2023 after serving as quarterbacks coach from 2018 through 2022.
- ➤ He arrived in Tennessee in 2018 after spending three seasons (2015-17) with the Houston Texans as an offensive assistant who helped coach quarterbacks. He arrived in Tennessee with 19 previous seasons of





- In 2020, Tannehill ranked fifth in the NFL with a 106.5 passer rating, which was second in franchise history behind Tannehill's own 2019 record of 117.5. Tannehill produced top-five numbers on several other franchise single-season lists in 2020, including 40 total touchdowns (first), 3,819 passing yards (third), 33 touchdown passes (tied for second), 65.5 completion percentage (fourth) and 7.9 yards per attempt (tied for fifth).
- In 2019, Tannehill led the NFL in passer rating (117.5—fourth in NFL history) and passing average (9.6). Tannehill set franchise records in both categories in addition to the team's completion percentage benchmark (70.3).
- In 2018, guarterback Marcus Mariota set a then-franchise record with a 68.9 completion percentage. He also finished with a career-best average of 7.64 yards per attempt and a career-low eight interceptions.
- > O'Hara spent 10 years coaching in the Arena Football League, including stints as a head coach for the Los Angeles Avengers (2009), Tri-Cities Fever (AF2, 2009), Orlando Predators (2010-11) and New Orleans Voo-Doo (2012-14).
- He was an offensive coordinator for the AFL's Tampa Bay Storm for three seasons (2005, 2007-08).
- A native of Santa Monica, Calif., O'Hara was a 10th round selection for the Tampa Bay Buccaneers in the 1991 NFL Draft.

### **JUSTIN OUTTEN RUN GAME COORDINATOR/ RUNNING BACKS**

Click For Complete Online Bio

- Outten (pronounced "OW-ten") joined the Titans coaching staff in 2023 after one season as the offensive coordinator for the Denver Broncos.
- > Outten arrived in Tennessee with 17 years of coaching experience, including seven seasons in the NFL.
- ➤ In 2022, the Broncos tied for fifth place in the NFL in completions of 25plus vards, trailing only Kansas City (49), Philadelphia (38), Miami (37) and New England (36). Outten, who called plays for the Broncos in the last two games of the season, helped the offense post 471 total yards of offense in Week 18, which was the most by the team in a single game since Jan. 3, 2016.
- Outten coached tight ends with the Green Bay Packers from 2019 through 2021, during which time the unit collectively tallied 60-plus catches and 700-plus receiving yards in each of his three seasons. During his tenure in Green Bay, six different tight ends registered at least one touchdown reception, which tied for the second-most in the NFL during that span.
- In 2020, Outten coached tight end Robert Tonyan, who recorded 52 receptions for 586 yards (11.3 avg.). Tonyan totaled 11 touchdown receptions to set the single-season franchise mark for the position and tie All-Pro Travis Kelce for the league lead among tight ends.
- > Outten joined the Atlanta Falcons in 2016 as an offensive intern and then as an offensive assistant in 2017 and 2018, helping to coach the



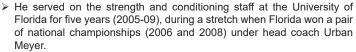
- In addition to his time in the NFL, Outten spent eight seasons (2008-15) coaching at Westfield High School in Houston after beginning his coaching career at his alma mater, Syracuse University (2007).
- The Doylestown, Pa., native was a three-year letterwinner at Syracuse, and over his final two seasons as a player (2005-06), he appeared in all 23 games (22 starts) at center and was named team captain as a senior.

### **FRANK PIRAINO**

### **DIRECTOR OF SPORTS PERFORMANCE**

Click For Complete Online Bio

- > Piraino joined the Titans in 2019 after serving as head strength and conditioning coach for football at Boston College, where he spent six total seasons (2013-18).
- > Piraino joined head coach Steve Addazio at Boston College after spending two seasons (2011-12) as his head strength and conditioning coach at Temple and one year as the head strength and conditioning coach for football at Marshall (2010).



- ➤ He also spent time at Notre Dame (2004), Michigan State (2003-04) and Walsh Jesuit (Cuyahoga Falls, Ohio) High School (2000-03), as well as an internship with the Cleveland Indians (2000-01).
- > Piraino graduated from the University of Akron and later earned a master's degree from Michigan State.

### **TOM QUINN SPECIAL TEAMS**

Click For Complete Online Bio

- > Quinn joined the Titans in 2023 after one season on the staff at Army.
- ➤ He totaled 16 seasons (2006-21) on the staff at the New York Giants working with special teams. He first arrived in New York in 2006 as assistant special teams coach, and the following year he
- was elevated to special teams coordinator, a position he held for 11 years (2007-17) before spending his final four seasons with the Giants (2018-21) as assistant special teams coach.
- > During his Giants tenure, he worked under four different head coaches, starting with Tom Coughlin and ending with Joe Judge, and he helped the team capture two Super Bowl titles.
- > Before joining the NFL coaching ranks, he served 15 seasons in college coaching, including four seasons (2002-05) at Stanford coaching special teams. He also had stints at Davidson, James Madison, Boston University, Holy Cross and San Jose State.
- > A native of Pasadena, Calif., he played linebacker at Arizona from 1986 to 1990.

### **TYLER ROUSE** SPORTS PERFORMANCE ASSISTANT

Click For Complete Online Bio

- > Rouse joined the Titans in 2022 as sports performance assistant after five seasons coaching in the collegiate ranks.
- > In 2021, Rouse was on the staff at Colorado State University as assistant strength and conditioning coach. He spent the previous four seasons (2017-
  - 20) with the same title at his alma mater, Boston College.
- > During a four-year playing career as a running back at Boston College, Rouse appeared in 48 games and rushed for 852 yards and 12 touchdowns on 199 attempts. A three-year starter, he added 22 receptions for 284 yards and a score and also returned 24 punts for 313
- The Baldwinsville, N.Y., native received his bachelor's degree from Boston College in 2017 and added a master's in sport administration in 2019.



Page 36



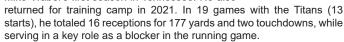
# TITANS 2023 ASSISTANT COACHES

# LUKE STOCKER OFFENSIVE ASSISTANT

TennesseeTitans.com/Media

Click For Complete Online Bio

- Stocker joined the coaching staff in 2023 following 11 years in the NFL as a player.
- As a player, Stocker was signed by the Titans as a free agent during the 2017 campaign and stayed with the club through 2018, head coach Mike Vrabel's first season in Tennessee. He also



- A fourth-round pick by the Tampa Bay Buccaneers in the 2011 NFL Draft, Stocker spent six-plus seasons with the Buccaneers until joining the Titans. He later appeared in games for the Atlanta Falcons (2019-20) and Minnesota Vikings (2021). In 142 career games, he registered 91 starts and 85 receptions for 705 yards and five touchdowns. He also participated in two playoff games with the Titans in 2017.
- The Berea, Ky., native attended the University of Tennessee (2007-10), where he tied a then-school record with 52 career games played, totaling 85 receptions for 956 yards and eight touchdowns.

# JOHN STREICHER DIRECTOR OF FOOTBALL ADMINISTRATION

Click For Complete Online Bio

Streicher was promoted to director of football administration in 2023. He served as the coordinator of football development from 2020 to 2022 after beginning his tenure with the team as assistant to head coach Mike Vrabel from 2018 to 2019.

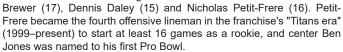


- Working closely with Vrabel, Streicher helped the Titans finish with four winning records and three postseason appearances in his first five seasons with the organization (2018-22). Vrabel finished the 2022 campaign ranked third in Titans/Oilers history among head coaches with 50 career wins, including postseason.
- Streicher joined the Titans in 2018 following two years (2016-17) as Texas State's director of football operations. There he managed the dayto-day operations of the program and oversaw recruiting under Bobcats head coach Everett Withers.
- From 2014-15, Streicher served on James Madison's football staff. He was promoted to the director of football operations and player personnel in 2015 after originally joining JMU as special assistant to the head coach.
- > A native of Cincinnati, Ohio, Streicher went to James Madison after spending six seasons on the football staff at Ohio State.

#### MIKE SULLIVAN ASSISTANT OFFENSIVE LINE

Click For Complete Online Bio

- Sullivan joined the Titans in 2014 and has worked with the offensive line since that time.
- In 2022, Sullivan completed his ninth season with the team. The Titans used six starting offensive line combinations, while three members of the line recorded career highs in starts: Aaron



- In 2021, injuries forced the team to use seven starting offensive line combinations, including five different starters at left tackle. The offense still managed to finish fifth in rushing (141.4 rushing yards per game). Left guard Rodger Saffold III was named to his first career Pro Bowl.
- In 2020, the Titans ranked second in rushing (168.1 yards per game) and sixth in sacks allowed (25). Henry recorded the fifth-highest single-

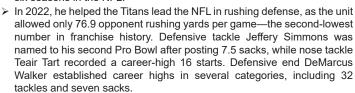
- season rushing total in NFL history with an NFL-high 2,027 rushing yards.

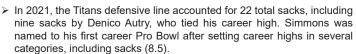
  In 2019, the Titans finished third in the NFL in rushing offense with Henry
- leading the league in rushing yards (1,540). Rookie Nate Davis started 15 consecutive games (including playoffs) at right guard.
- ➤ He joined the Titans in 2014 after one season as offensive line coach for the Cleveland Browns (2013). He had two other stints with the Browns (2001-04 and 2007-08) and also spent four seasons (2009-12) as offensive line coach for the San Diego Chargers.
- ➢ He has three seasons of college experience, as offensive line coach for Western Michigan (2005-06) and as a graduate assistant for his alma mater, the University of Miami (Fla.) (2000). He began his coaching career in 1997, spending five seasons coaching in Europe.
- A native of Chicago, Ill., Sullivan played in 48 games for the Tampa Bay Buccaneers from 1992-95.

# TERRELL WILLIAMS ASSISTANT HEAD COACH-DEFENSE/ DEFENSIVE LINE

Click For Complete Online Bio

- Williams was promoted to assistant head coachdefense/defensive line in 2023 after spending five seasons as defensive line coach.
- He initially joined the Titans in 2018 with 20 previous years of coaching experience, including six seasons in the NFL.





- In 2020, Simmons became the first player in the franchise's "Titans era" (since 1999) to post at least three fumble recoveries, three sacks and five passes defensed in the same season.
- In 2018 and 2019, Williams helped Jurrell Casey earn his fourth and fifth Pro Bowl berths.
- Williams spent three seasons coaching the defensive line with the Miami Dolphins (2015-17). During that time, Cameron Wake tallied 29 sacks, the eighth-highest total by a player, and Ndamukong Suh posted 15.5 sacks, the eighth-highest number of sacks among defensive tackles.
- Williams also spent three seasons coaching the defensive line with the Oakland Raiders (2012-14).
- Williams also spent time at Texas A&M (2010-11), Purdue (2006-09), Akron (2004-05), Youngstown State (2002-03), North Carolina A&T (1999-2001) and Fort Scott Community College (1998).
- A native of Los Angeles, Calif., Williams played collegiately at East Carolina as a nose tackle.





## **NISSAN STADIUM**

In 2015, the Titans and Nissan North America announced the formation of an exclusive naming-rights partnership that rebranded

# NISSAN

Nashville's downtown stadium as Nissan Stadium.

Eight years later, on Nov. 17, 2023, the Titans and Nissan North America announced a new agreement: a 20-year, exclusive naming-rights partnership that brands the new Titans home venue as 'Nissan Stadium.'

Slated for completion in 2027, the new Nissan Stadium will host Titans home games, Tennessee State University football games, concerts, large-scale events and other community events.

"This partnership is a natural extension of our already longstanding friendship with Nissan," said Burke Nihill, Titans President and CEO. "Our mission at the Titans is to Win, Serve, and Entertain. We pride ourselves on collaborating with organizations who love this city and state as much as we do, and for the past 40 years, Nissan has invested more than \$10.5 billion statewide, serving as a great example of an outstanding corporate steward and community advocate. We look forward to the continued positive impact of this relationship for the Titans organization and the City of Nashville."

"Since 2015 our fans and organization have called our home 'Nissan Stadium,' and we are proud to continue that tradition in the new stadium as we deepen and expand our relationship with them," said Titans Chief Revenue Officer Adam Nuse. "The new stadium will host the world's largest events, as well as serve as a community hub for our local neighbors. We're excited to have a partner like Nissan embark on this journey with us as we look towards the future."

The partnership will feature dedicated areas in the new stadium for brand experiences and displays, innovative technology integration, and involvement in Titans broadcast platforms. Nissan also will support a to-be-determined program in the Titans' ONE Community philanthropic platform, which reaches Nashville's most underrepresented and marginalized communities with a focus on three areas – Opportunity, Neighborhoods and Education.

"Nissan Stadium is a centerpiece of the Nashville skyline and has become a household name in Middle Tennessee. It is important for Nissan to keep our name on the new stadium," said Jérémie Papin, chairperson, Nissan Americas. "As more people come to Nashville both to visit and to live in this wonderful city, Nissan Stadium is true showcase for our brand and for the career opportunities we've offered here for more than four decades. This partnership sends a strong message about the bright future for Nissan, the Titans, Nashville and the State of Tennessee."

Nissan's ever-growing footprint in Tennessee includes vehicle and powertrain manufacturing facilities in Smyrna and Decherd respectively, along with its North American headquarters in Franklin. Nissan is home to more than 11,000 employees across all three locations.

"Nissan has been a strong partner to middle Tennessee for four decades, and I'm thrilled that the Titans have united with a partner that invests in our community and its people," said Nashville Mayor Freddie O'Connell. "The familiarity and trust they've established with the Titans in the last eight years will undoubtedly be a great asset as we plan for the stadium's opening in 2027."

The new Nissan stadium will be built on the east side of the current stadium campus, along Nashville's East Bank. Features of the building include: a circular translucent roof; exterior porches with panoramic views of Nashville; improved sightlines for all spectators through a range of diverse



seating experiences; and a 12,000 square foot community space available for use year-round. A waitlist for those interested in purchasing PSLs or suites is now open at <a href="NewNissanStadium.com">NewNissanStadium.com</a>.

Page 38

#### Titans/Oilers all-time regular-season record by home venue:

| Stadium                           | Seasons   | W-L-T     | Pct. |
|-----------------------------------|-----------|-----------|------|
| Jeppesen Stadium                  | 1960-1964 | 25-11-0   | .694 |
| Rice Stadium                      | 1965-1967 | 11-10-0   | .524 |
| Astrodome                         | 1968-1996 | 113-103-2 | .523 |
| Liberty Bowl                      | 1997      | 6-2-0     | .750 |
| Dudley Field (Vanderbilt Stadium) | 1998      | 3-5-0     | .375 |
| Nissan Stadium                    | 1999-2023 | 114-84-0  | .576 |

# **NISSAN STADIUM RECORD WHEN...**

The Titans at Nissan Stadium (1999-present):

|                | Games | Record | Pct. |  |
|----------------|-------|--------|------|--|
| Regular Season | 198   | 114-84 | .576 |  |
| Postseason     | 6     | 2-4    | .333 |  |
| Combined       | 204   | 116-88 | .569 |  |

| Record When              | Reg. Season | Playoffs |
|--------------------------|-------------|----------|
| September                | 23-17       | -        |
| October                  | 28-21       |          |
| November                 | 26-19       |          |
| December                 | 34-26       |          |
| January                  | 3-1         | 2-4      |
| Thursday                 | 5-4         |          |
| Friday                   | 0-1         |          |
| Saturday                 | 2-2         | 2-2      |
| Sunday                   | 99-74       | 0-2      |
| Monday                   | 7-3         |          |
| Tuesday                  | 1-0         |          |
| Against own division     | 44-35       | 0-1      |
| Against AFC              | 82-65       | 2-4      |
| Against NFC              | 32-19       |          |
| Overtime games           | 8-7         | 1-0      |
| In primetime             | 14-12       |          |
| Temperature 80+          | 8-6         |          |
| Temperature <40          | 10-11       | 1-2      |
| Titans score 20 points   | 94-35       | 2-0      |
| Titans score 30 points   | 39-6        | 1-0      |
| Titans allow <20 points  | 73-14       | 1-2      |
| Titans allow <10 points  | 17-0        |          |
| Titans net 300 yards     | 84-51       | 1-3      |
| Opponents net <300 yard  | ds 54-12    | 1-2      |
| Titans commit 0 turnover | s 39-12     |          |
| Titans force 2 turnovers | 71-26       |          |

# **WINNING AT HOME**

Since the 2016 season, the Titans have been one of the NFL's most successful teams at home. From 2016 through 2023, their 40-23 record at home is tied for the league's 10th-best mark.

# Highest winning percentage in home games (regular season) since 2016:

| Tea | m                   | Wins | Losses | Ties | Win Pct |
|-----|---------------------|------|--------|------|---------|
| 1.  | Kansas City Chiefs  | 48   | 15     | 0    | .762    |
| 2.  | Green Bay Packers   | 46   | 16     | 1    | .738    |
| 3.  | Dallas Cowboys      | 45   | 18     | 0    | .714    |
| 4.  | Baltimore Ravens    | 43   | 20     | 0    | .683    |
| 5.  | Pittsburgh Steelers | 43   | 20     | 1    | .680    |
| 6.  | Buffalo Bills       | 43   | 21     | 0    | .672    |
| 7.  | Miami Dolphins      | 41   | 21     | 0    | .661    |
| 8.  | Philadelphia Eagles | 41   | 21     | 1    | .659    |
| 9.  | Minnesota Vikings   | 41   | 22     | 0    | .651    |
| 10. | Tennessee Titans    | 40   | 23     | 0    | .635    |
|     | Seattle Seahawks    | 40   | 23     | 0    | .635    |

# TITANS/OILERS ALL-TIME RECORD

TennesseeTitans.com/Media

|                          | W   | L   | Т |  |
|--------------------------|-----|-----|---|--|
| Regular Season:          | 474 | 498 | 6 |  |
| Home                     | 272 | 215 | 2 |  |
| Road                     | 202 | 283 | 4 |  |
| As Titans (1999-present) | 207 | 191 | 0 |  |
| As Oilers (1960-1998)    | 267 | 307 | 6 |  |
| Postseason:              | 17  | 23  | 0 |  |
| Home                     | 6   | 7   | 0 |  |
| Road                     | 11  | 15  | 0 |  |
| Super Bowl (XXXIV)       | 0   | 1   | 0 |  |
| As Titans (1999-present) | 8   | 10  | 0 |  |
| As Oilers (1960-1998)    | 9   | 13  | 0 |  |

**All-time playoff appearances by the Oilers/Titans:** 1960, 1961, 1962, 1967, 1969, 1978, 1979, 1980, 1987, 1988, 1989, 1990, 1991, 1992, 1993, 1999, 2000, 2002, 2003, 2007, 2008, 2017, 2019, 2020, 2021

**All-time division titles by the Oilers/Titans:** 1960, 1961, 1962, 1967, 1991, 1993, 2000, 2002, 2008, 2020, 2021

## WINNING IN THE AFC SOUTH

Since **Mike Vrabel** arrived as head coach in 2018, the Titans have built the best division record in the AFC South.

Best division winning percentage in the AFC South, 2018-2023:

| Team |                      | Wins | Losses | Ties | Win % |
|------|----------------------|------|--------|------|-------|
| 1.   | Tennessee Titans     | 19   | 14     | 0    | .576  |
| 2.   | Houston Texans       | 17   | 15     | 1    | .530  |
| 3.   | Indianapolis Colts   | 18   | 16     | 1    | .529  |
| 4.   | Jacksonville Jaguars | 13   | 22     | 0    | .371  |

# SEVEN-POINT COMEBACKS UNDER VRABEL

**Mike Vrabel's** Titans have won seven times after trailing by at least seven points in the fourth quarter, most recently accomplishing the feat twice in 2021. Since Vrabel's tenure began in 2018, only the Green Bay Packers and Pittsburgh Steelers have had more fourth-quarter comebacks of seven or more points than the Titans.

Most victories since 2018 after trailing by seven or more points in the fourth quarter:

| Tea | m                     | Wins |  |
|-----|-----------------------|------|--|
| 1.  | Green Bay Packers     | 9    |  |
| 2.  | Pittsburgh Steelers   | 8    |  |
| 3.  | Tennessee Titans      | 7    |  |
|     | Minnesota Vikings     | 7    |  |
| 5.  | Kansas City Chiefs    | 6    |  |
|     | Tampa Bay Buccaneers  | 6    |  |
|     | New York Jets         | 6    |  |
| 8.  | New Orleans Saints    | 5    |  |
|     | Washington Commanders | 5    |  |
|     | Las Vegas Raiders     | 5    |  |
|     | New York Giants       | 5    |  |
|     | Los Angeles Chargers  | 5    |  |
|     | Philadelphia Eagles   | 5    |  |

Titans wins from 2018 to 2023 after trailing by seven or more points in the fourth quarter:

|                |              | Largest 4th     |             |  |
|----------------|--------------|-----------------|-------------|--|
| Date           | Opponent     | Quarter Deficit | Final Score |  |
| Sept. 30, 2018 | Philadelphia | 10-17           | 26-23 (OT)  |  |
| Dec. 2, 2018   | N.Y. Jets    | 13-22           | 26-22       |  |
| Nov. 10, 2019  | Kansas City  | 20-29           | 35-32       |  |
| Oct. 18, 2020  | Houston      | 29-36           | 42-36 (OT)  |  |
| Nov. 22, 2020  | at Baltimore | 13-21           | 30-24 (OT)  |  |
| Sept. 19, 2021 | at Seattle   | 16-30           | 33-30 (OT)  |  |
| Oct. 18, 2021  | Buffalo      | 24-31           | 34-31       |  |



# **WINNING CLOSE GAMES**

Since the beginning of the 2018 season, when **Mike Vrabel** began his tenure as Titans head coach, no NFL team has more wins than the Titans in games decided by three points or less. They won 16 games by three points or less from 2018 to 2022 and had a .640 winning percentage in such contests (16-9).

Most wins in games decided by three points or less, 2018-2023:

| Tea | m                    | W  | L  | Т | Win% |  |
|-----|----------------------|----|----|---|------|--|
| 1.  | Tennessee Titans     | 17 | 11 | 0 | .607 |  |
| 2.  | New Orleans Saints   | 15 | 10 | 0 | .600 |  |
|     | Cleveland Browns     | 15 | 10 | 1 | .596 |  |
|     | Los Angeles Chargers | 15 | 19 | 0 | .441 |  |
| 5.  | Kansas City Chiefs   | 14 | 9  | 0 | .609 |  |
|     | Green Bay Packers    | 14 | 8  | 1 | .630 |  |
|     | Baltimore Ravens     | 14 | 13 | 0 | .519 |  |
|     | Seattle Seahawks     | 14 | 10 | 0 | .583 |  |
| 9.  | Pittsburgh Steelers  | 13 | 9  | 2 | .583 |  |
|     | Houston Texans       | 13 | 12 | 1 | .519 |  |

# **TITANS ON LONG REST**

Since **Mike Vrabel** became the head coach of the Titans in 2018, the Titans are 6-0 following their bye. That includes a Week 8 win over the Atlanta Falcons following the Titans' bye in 2023.

Additionally, the Titans are 4-2 since 2018 on Sundays following a Thursday game the previous week.

Best winning percentage from 2018 to 2023 with nine or more rest days between games (regular season):

| Tea | m                    | Games | Wins | Losses | Ties | Win Pct |
|-----|----------------------|-------|------|--------|------|---------|
| 1.  | Pittsburgh Steelers  | 12    | 11   | 1      | 0    | .917    |
| 2.  | Tennessee Titans     | 12    | 10   | 2      | 0    | .833    |
| 3.  | Baltimore Ravens     | 11    | 9    | 2      | 0    | .818    |
| 4.  | Atlanta Falcons      | 12    | 9    | 3      | 0    | .750    |
| 5.  | Buffalo Bills        | 11    | 8    | 3      | 0    | .727    |
|     | Indianapolis Colts   | 11    | 8    | 3      | 0    | .727    |
|     | New Orleans Saints   | 11    | 8    | 3      | 0    | .727    |
| 8.  | Kansas City Chiefs   | 13    | 9    | 4      | 0    | .692    |
|     | Dallas Cowboys       | 13    | 9    | 4      | 0    | .692    |
| 10. | New England Patriots | : 11  | 7    | 4      | 0    | .636    |

Note: Does not include season openers; nine-day rest period does not include game days



TennesseeTitans.com/Media

# **TOP RUSHING OFFENSES SINCE 2018**

Since **Mike Vrabel** was hired as head coach in 2018, the Titans have had one of the NFL's most productive rushing offenses. From 2018 through 2022, their 139.9 rushing yards per game ranked second in the NFL behind only the Baltimore Ravens (170.8).

NFL's top-ranked <u>rushing offenses</u> from 2018 to 2023 (yards per game):

| Tea | m                   | Rush Yards Per Game |
|-----|---------------------|---------------------|
| 1.  | Baltimore Ravens    | 169.3               |
| 2.  | Tennessee Titans    | 135.9               |
| 3.  | Cleveland Browns    | 135.6               |
| 4.  | Philadelphia Eagles | 130.6               |
| 5.  | San Francisco 49ers | 130.5               |
| 6.  | Seattle Seahawks    | 127.4               |
| 7.  | Buffalo Bills       | 125.5               |
| 8.  | Chicago Bears       | 124.8               |
| 9.  | Dallas Cowboys      | 124.7               |
| 10. | Indianapolis Colts  | 123.8               |

# **RED ZONE SUCCESS SINCE 2019**

During the last five seasons, the Titans have fielded one of the NFL's most efficient offenses in the red zone. From 2019 to 2022, they had 148 touchdowns in 212 possessions inside their opponent's 20-yard line (69.8 percent).

During the 2019 campaign alone, they scored touchdowns on 75.6 percent (34 of 45) of their drives inside the opponent's 20-yard line to lead the league. That was the third-best figure in the NFL since 1991 and the highest since the 2013 Denver Broncos (76.1 percent).

In 2022, the Titans ranked sixth in the NFL with a red-zone efficiency of 64.3 percent. They scored 27 touchdowns on 42 drives inside the 20.

#### Top red zone offenses (touchdown percentage) from 2019-2023:

| Tear | m                   | RZ Drives | Touchdowns | TD Pct. |  |
|------|---------------------|-----------|------------|---------|--|
| 1.   | Tennessee Titans    | 246       | 162        | 65.9%   |  |
| 2.   | Philadelphia Eagles | 267       | 171        | 64.0%   |  |
| 3.   | Minnesota Vikings   | 270       | 168        | 62.2%   |  |
| 4.   | Green Bay Packers   | 276       | 171        | 62.0%   |  |
| 5.   | Buffalo Bills       | 293       | 181        | 61.8%   |  |
| 6.   | Miami Dolphins      | 247       | 152        | 61.5%   |  |
| 7.   | Tampa Bay Buccanee  | rs 267    | 164        | 61.4%   |  |
| 8.   | Kansas City Chiefs  | 294       | 179        | 60.9%   |  |
| 9.   | Cleveland Browns    | 244       | 148        | 60.7%   |  |
| 10.  | San Francisco 49ers | 282       | 171        | 60.6%   |  |

# **GOAL-TO-GO SINCE 2019**

From 2019 through 2022, the Titans were the most efficient NFL team in scoring in goal-to-go situations. Over that time period, they reached the end zone 97 times in 107 total goal-to-go possessions (90.7 percent).

In 2022, they led the NFL in the category for the fourth consecutive season, crossing the goal line 15 times in 16 opportunities for a rate of 93.8 percent.

Since 2000, the Titans own the best two single-season goal-to-go percentages in the NFL. The 2020 squad established the best mark in that period with a 94.1 percentage (32 of 34), followed by their 2022 effort.

#### Best goal-to-go touchdown efficiency from 2019-2023:

| Tea | m                    | Poss | TD  | Pct   |  |
|-----|----------------------|------|-----|-------|--|
| 1.  | Tennessee Titans     | 120  | 105 | 87.5% |  |
| 2.  | Seattle Seahawks     | 124  | 96  | 77.4% |  |
| 3.  | Philadelphia Eagles  | 163  | 126 | 77.3% |  |
| 4.  | Green Bay Packers    | 142  | 109 | 76.8% |  |
| 5.  | Los Angeles Rams     | 150  | 115 | 76.7% |  |
| 6.  | Kansas City Chiefs   | 175  | 134 | 76.6% |  |
| 7.  | Tampa Bay Buccaneers | 170  | 129 | 75.9% |  |
| 8.  | New York Giants      | 99   | 75  | 75.8% |  |
| 9.  | Buffalo Bills        | 152  | 115 | 75.7% |  |
| 10. | Detroit Lions        | 143  | 108 | 75.5% |  |

## **RUSHING DEFENSE SINCE 2021**

Since the beginning of the 2021 season, the Titans have had one of the NFL's stingiest defenses against the run.

In 2022, the Titans led the NFL in rushing defense for the first time since 2003. They allowed only 1,307 total rushing yards in 17 games for a league-best average of 76.9 yards per contest.

In 2021, the Titans placed second in the NFL in rushing defense. Their opponents rushed for an average of 84.6 yards per contest. Only the Baltimore Ravens (84.5) defense allowed fewer yards on the ground.

From 2021 through 2022, the Titans allowed a total of two individual 100-yard rushers—one each season. In 2021, they did not allow a 100-yard individual rushing performance after Jacksonville's **James Robinson** had 149 rushing yards in Week 5 (Oct. 10). In 2022, the New York Giants' **Saquon Barkley** opened the campaign with 164 rushing yards against the Titans, marking the first and only 100-yard game of the season by a Titans opponent.

#### Top rushing defenses from 2021 to 2023 (yards per game):

| Tear | m                     | Opp Rush Yards | Per Game |
|------|-----------------------|----------------|----------|
| 1.   | Tennessee Titans      | 4,019          | 87.4     |
| 2.   | San Francisco 49ers   | 4,029          | 87.6     |
| 3.   | Baltimore Ravens      | 4,229          | 91.9     |
| 4.   | Miami Dolphins        | 4,777          | 103.8    |
| 5.   | Tampa Bay Buccaneers  | 4,813          | 104.6    |
| 6.   | New England Patriots  | 4,960          | 107.8    |
| 7.   | Philadelphia Eagles   | 4,986          | 108.4    |
| 8.   | Los Angeles Rams      | 5,043          | 109.6    |
| 9.   | Buffalo Bills         | 4,939          | 109.8    |
| 10.  | Washington Commanders | s 5,181        | 110.2    |



# **THIRD-DOWN DEFENSE SINCE 2021**

The Titans have fielded one of the NFL's best third-down defenses since the start of the 2021 season.

The Titans placed third in third-down defense in 2022. Opponents converted 77 of 225 attempts for a rate of 34.2 percent. Only the Washington Commanders (31.9) and Denver Broncos (34.1) were better.

They concluded 2021 ranked sixth on third down, allowing opponents to convert on 77 of their 210 chances for a rate of 36.7 percent. Over the final month of the 2021 campaign (Weeks 15-18), the Titans ranked third in the NFL by allowing opponents to convert only 28.6 percent on third down (12 of 42).

#### Top third-down defenses from 2021 to 2023:

|      |                      | Орро | nents Third- | Down  |  |
|------|----------------------|------|--------------|-------|--|
| Tear | n                    | Att  | Conv         | Pct   |  |
| 1.   | Baltimore Ravens     | 587  | 207          | 35.3% |  |
|      | Buffalo Bills        | 578  | 204          | 35.3% |  |
| 3.   | Tennessee Titans     | 600  | 217          | 36.2% |  |
|      | Dallas Cowboys       | 611  | 221          | 36.2% |  |
| 5.   | Cleveland Browns     | 586  | 213          | 36.3% |  |
| 6.   | New York Giants      | 585  | 216          | 36.9% |  |
| 7.   | Denver Broncos       | 588  | 226          | 38.4% |  |
|      | New England Patriots | 619  | 238          | 38.4% |  |
| 9.   | Carolina Panthers    | 600  | 231          | 38.5% |  |
| 10.  | Minnesota Vikings    | 599  | 231          | 38.6% |  |
|      | New Orleans Saints   | 632  | 244          | 38.6% |  |

# **RED-ZONE DEFENSE IN 2023**

With opposing offenses in the red zone, the Titans defense has been among the NFL's stingiest units during the 2023 season.

Since the beginning of the season, the Titans defense is allowing opponents to score touchdowns on 39.5 percent of drives inside the 20. That is the fourth-best defensive rate in the NFL.

#### Top red-zone defenses (touchdown percentage) in 2023:

| Tea | m                    | Opp.<br>RZ Drives | Opp.<br>Touchdowns | Opp.<br>TD Pct. |
|-----|----------------------|-------------------|--------------------|-----------------|
| 1.  | Atlanta Falcons      | 35                | 13                 | 37.1%           |
| 2.  | Tennessee Titans     | 43                | 16                 | 37.2%           |
| 3.  | Baltimore Ravens     | 32                | 12                 | 37.5%           |
| 4.  | Tampa Bay Buccaneers | 40                | 16                 | 40.0%           |
| 5.  | New York Jets        | 33                | 14                 | 42.4%           |
| 6.  | Pittsburgh Steelers  | 35                | 16                 | 45.7%           |
|     | New England Patriots | 35                | 16                 | 45.7%           |
| 8.  | Green Bay Packers    | 41                | 20                 | 48.8%           |
| 9.  | Minnesota Vikings    | 32                | 16                 | 50.0%           |
| 10. | Cincinnati Bengals   | 43                | 22                 | 51.2%           |



## **KEY NUMBERS**

## 8

Number of different starting offensive line combinations used by the Titans through 12 games in 2023.

## 11.83

Average yards per completion by **Will Levis** in the past six weeks. The number ranks seventh in the NFL and third in the AFC from Week 8 to Week 13

# 25

Seasons the franchise has played as the Tennessee Titans, including 2023, since changing the team name and opening Nissan Stadium in 1999.

# 26.5

Career sacks by defensive tackle **Jeffery Simmons**, including 7.5 sacks in 2022 and 5.5 sacks in 2023.

# 53.1

Gross punting average by **Ryan Stonehouse** since the beginning of his 2022 rookie campaign. He leads the NFL in gross punting average during that time.

# 54

Total wins, including playoffs, by Titans head coach **Mike Vrabel**, who is in his sixth season with the franchise. He passed **Jack Pardee** (44-35) for the third-highest win total in franchise history.

# 75

Consecutive field goals made by **Nick Folk** on attempts from less than 40 yards. In Week 9, he broke **Justin Tucker's** mark for the NFL's all-time longest such streak (70).

#### 86

Career rushing touchdowns by **Derrick Henry**, who in Week 13 moved into a tie for 15th place in NFL history.

#### 99

Career games as a head coach by **Mike Vrabel**, who surpassed **Bum Phillips** (97) for second place on the team's all-time list for games by a head coach. Only **Jeff Fisher** (273) has more.

#### 157

Consecutive games to begin his career with at least one reception by **DeAndre Hopkins**.

#### 177

Total rushing yards by the Titans last week against the Colts. Led by **Derrick Henry** (102 rushing yards) and **Tyjae Spears** (75), the Titans set a season high through 12 games.

#### **521**

Scrimmage yards by **Tyjae Spears**, who ranks fourth in 2023 among rookie running backs.

#### 903

NFL-leading number of receptions by **DeAndre Hopkins** since 2013. Since then he also leads the league in receiving yards (12,072) and receptions for first downs (630), and he is tied for third in receiving touchdowns (76).

# 9,176

Career rushing yards by **Derrick Henry**, who in Week 4 moved past **Earl Campbell** (8,574) and into second place on the franchise's all-time rushing list behind only **Eddie George** (10,009). Henry ranks 38th in NFL history in career rushing yards.



TennesseeTitans.com/Media

# TITANS QUARTERBACKS

| No. | Name            | Ht  | Wt  | Exp | College   |
|-----|-----------------|-----|-----|-----|-----------|
| 8   | Levis, Will     | 6-4 | 229 | R   | Kentucky  |
| 17  | Tannehill, Ryan | 6-4 | 217 | 12  | Texas A&M |
| 7   | Willis, Malik   | 6-1 | 219 | 2   | Liberty   |

# #17 • QB RYAN TANNEHILL

6-4, 207, 12th Year (5th with Titans), Texas A&M Click for complete bio

Quarterback **Ryan Tannehill** is in his 12th NFL season and his fifth campaign with the Titans in 2023

During his first four seasons in Tennessee, Tannehill built a 36-19 record as a starting quarterback and led the team to the postseason three times (2019 to 2021), becoming the franchise's



first starting quarterback since **Warren Moon** (1987 to 1993) to direct his team to the playoffs in at least three consecutive seasons. After appearing in the AFC championship game as a wild card team in 2019, the Titans won consecutive division titles in 2020 and 2021, a first for the franchise since the Oilers took the first three AFL Eastern Division titles from 1960 to 1962.

Tannehill's 36 wins as a starting quarterback at the end of the 2022 season ranked fifth in franchise history and were more than any other player in team annals in his first four years with the club. His win total trailed only that of **Steve McNair** (76), Moon (70), **Dan Pastorini** (53) and **George Blanda** (44).

At the conclusion of 2022, Tannehill ranked among the franchise career leaders in several categories: first in passer rating (100.5), first in completion percentage (66.9), sixth in passing yards (12,831), fifth in passing touchdowns (89), sixth in passing attempts (1,623) and sixth in completions (1,085).

Since the week of Tannehill's first start in a Titans uniform (Oct. 20, 2019) through the conclusion of 2022, Tannehill's 100.7 passer rating ranked fourth in the NFL behind only **Aaron Rodgers** (106.0), **Patrick Mahomes** (103.3) and **Jimmy Garoppolo** (100.8).

Tannehill started every game from Week 7 of the 2019 campaign through the sixth game of 2022. His 49 consecutive starts in the regular season broke McNair's record (2001-03) for the most in franchise history by a starting guarterback.

In 2021, he placed third on the franchise's single-season passing charts in attempts (531), completions (357) and completion percentage (67.2), and he ranked fourth with 3,734 passing yards. He became the only quarterback other than Moon (1989–1991) to record multiple seasons with at least 3,500 passing yards with the franchise. Additionally, he rushed for 270 yards, and his seven rushing touchdowns ranked second among NFL signal callers behind **Jalen Hurts'** 10. Tannehill was the first quarterback in franchise annals with at least seven rushing touchdowns in back-to-back seasons.

After receiving a multi-year contract extension during the 2020 offseason, Tannehill responded with 16 starts for the first time since 2015 and produced one of the best seasons of any quarterback in franchise history. A Titans team captain for the first time, his statistics finished in the top five of several of the organization's single-season record lists, including 40 total touchdowns (first), a 106.5 passer rating (second), 3,819 passing yards (third), 33 touchdown passes (tied for second), 65.5 completion percentage (fourth) and 7.9 yards per attempt (tied for fifth). Tannehill became the fourth player in NFL history with a passer rating of at least 106.0 in consecutive seasons, joining **Drew Brees** (2018-20), **Russell Wilson** (2018-19) and Rodgers (2011-12).

Also in 2020, Tannehill and Buffalo's **Josh Allen** became the fourth and fifth quarterbacks in NFL history with at least 3,800 passing yards, 33 passing touchdowns and seven rushing touchdowns in the same season. Only **Cam Newton** (2015), **Daunte Culpepper** (2000) and **Steve Young** (1994) had done so previously.

In 2019, Tannehill set single-season franchise records and led the NFL with a 117.5 passer rating and a passing average of 9.6 yards per

attempt. His passer rating was the fourth-highest figure in NFL history among qualifiers. Additionally, he set a club record and placed third in the NFL with a 70.3 completion percentage.

Tannehill was named AFC Offensive Player of the Month for December 2019 and was named to his first career Pro Bowl. He also won the Associated Press Comeback Player of the Year Award.

Originally a first-round selection (eighth overall) by the Miami Dolphins in the 2012 NFL Draft, Tannehill was acquired by the Titans in a trade with the Dolphins on March 15, 2019. The Titans sent a 2019 seventh-round pick and a 2020 fourth-round selection to Miami in exchange for Tannehill and a 2019 sixth-rounder.

Over his seven seasons in Miami, he started 88 games, threw for 20,434 yards and 123 touchdowns, and rushed for 1,210 yards and six scores. When he left Miami, he ranked second in franchise history behind **Chad Pennington** in both career completion percentage (62.8) and career passer rating (87.0). He authored 13 game-winning drives for the Dolphins.

From 2012 through 2015, Tannehill's passing yardage total—15,460 yards—was the third highest mark in NFL history for a player's first four seasons, behind only **Peyton Manning** and **Dan Marino**. Tannehill's two 4,000-yard passing seasons (2015 and 2014) were the only ones recorded by a Dolphins quarterback other than Marino (six times). The Dolphins reached the playoffs in 2016, breaking an eight-year postseason drought.

A native of Big Spring, Texas, Tannehill attended Texas A&M, where he earned honorable mention All-America honors as a senior. He played both quarterback and wide receiver, passing for 5,450 yards and 42 touchdowns and adding 112 receptions for 1,596 yards and 10 scores.

#### 2023 Game Notes:

- > At New Orleans (9/10), completed 16 of 34 passes for 198 yards with three interceptions and added three rushing attempts for five yards. In the second quarter, he completed a screen pass to Derrick Henry for a 46-yard gain.
- > Against the Los Angeles Chargers (9/17), completed 20 of 24 passes for 246 yards and one touchdown. He set a new career high and ranked fourth in franchise history in single-game completion percentage (minimum 20 attempts) with a rate of 83.3 percent. In leading an overtime win, he was credited with his 27th career game-winning drive (14th with the Titans), including the regular season and postseason. His 123.3 passer rating against the Chargers gave him 23 career games with a passer rating of 120.0 or better (minimum 20 attempts). He registered the 16th game of his career in which he completed at least one touchdown pass and rushed for at least one touchdown. In the second quarter, he completed a 70yard pass to Treylon Burks for the ninth-longest pass of his career and the team's longest completion since Tannehill and Corey Davis connected for a 75-yard touchdown against Detroit on Dec. 20, 2020. In the third quarter, he rushed for a 12-yard touchdown, his first of the season and the 27th rushing touchdown of his career. He completed a 49-yard pass to Chris Moore in the fourth quarter to help set up his four-yard touchdown pass to Nick Westbrook-Ikhine. During the contest, he surpassed Marcus Mariota (1,110 completions) for fourth place on the franchise's all-time completions list and also eclipsed Mariota (13,207 passing yards) for fifth place on the franchise's all-time passing yards list.



# TennesseeTitans.com/Media

| Tannehill's | Fannehill's Career Regular Season Statistics (2012-18 with Miami): |       |       |       |      |         |        |     |          |        |      |     |      |       |       |     |       |        |    |    |
|-------------|--|-------|-------|-------|------|---------|--------|-----|----------|--------|------|-----|------|-------|-------|-----|-------|--------|----|----|
|             |  |       |       |       | F    | Passing |        |     |          |        |      |     |      |       |       |     | R     | ushing |    |    |
| Year        | G  | S     | Att   | Cmp   | Pct  | Yds     | Yd/Att | TD  | TD%      | Int    | Int% | Lg  | Sack | Lost  | Rate  | Att | Yds   | Avg    | Lg | TD |
| 2012        | 16   | 16    | 484   | 282   | 58.3 | 3,294   | 6.8    | 12  | 2.5      | 13     | 2.7  | 80  | 35   | 234   | 76.1  | 49  | 211   | 4.3    | 31 | 2  |
| 2013        | 16   | 16    | 588   | 355   | 60.4 | 3,913   | 6.7    | 24  | 4.1      | 17     | 2.9  | 67  | 58   | 399   | 81.7  | 40  | 238   | 6.0    | 48 | 1  |
| 2014        | 16   | 16    | 590   | 392   | 66.4 | 4,045   | 6.9    | 27  | 4.6      | 12     | 2.0  | 50  | 46   | 337   | 92.8  | 56  | 311   | 5.6    | 40 | 1  |
| 2015        | 16   | 16    | 586   | 363   | 61.9 | 4,208   | 7.2    | 24  | 4.1      | 12     | 2.0  | 54  | 45   | 420   | 88.7  | 32  | 141   | 4.4    | 28 | 1  |
| 2016        | 13   | 13    | 389   | 261   | 67.1 | 2,995   | 7.7    | 19  | 4.9      | 12     | 3.1  | 74  | 29   | 216   | 93.5  | 39  | 164   | 4.2    | 18 | 1  |
| 2017        | 0  | 0     |       |       |      |         |        | Ir  | njured F | Reserv | /e   |     |      |       |       |     |       |        |    |    |
| 2018        | 11   | 11    | 274   | 176   | 64.2 | 1,979   | 7.2    | 17  | 6.2      | 9      | 3.3  | 75  | 35   | 279   | 92.7  | 32  | 145   | 4.5    | 20 | 0  |
| 2019        | 12   | 10    | 286   | 201   | 70.3 | 2,742   | 9.6    | 22  | 7.7      | 6      | 2.1  | 91  | 31   | 212   | 117.5 | 43  | 185   | 4.3    | 25 | 4  |
| 2020        | 16   | 16    | 481   | 315   | 65.5 | 3,819   | 7.9    | 33  | 6.9      | 7      | 1.5  | 75  | 24   | 173   | 106.5 | 43  | 266   | 6.2    | 45 | 7  |
| 2021        | 17   | 17    | 531   | 357   | 67.2 | 3,734   | 7.0    | 21  | 4.0      | 14     | 2.6  | 57t | 47   | 327   | 89.6  | 55  | 270   | 4.9    | 28 | 7  |
| 2022        | 12   | 12    | 325   | 212   | 65.2 | 2,536   | 7.8    | 13  | 4.0      | 6      | 1.8  | 69  | 33   | 238   | 94.6  | 34  | 98    | 2.9    | 17 | 2  |
| 2023        | 7  | 6     | 158   | 98    | 62.0 | 1,128   | 7.1    | 2   | 1.3      | 6      | 3.8  | 70  | 19   | 135   | 71.9  | 12  | 40    | 3.3    | 13 | 1  |
| Totals      | 152  | 149 4 | 1,692 | 3,012 | 64.2 | 34,393  | 7.3    | 214 | 4.6      | 114    | 2.4  | 91t | 402  | 2,970 | 91.2  | 435 | 2,069 | 4.8    | 48 | 27 |

#### Tannehill's Career Postseason Statistics:

|        |   |   |     |     | P    | assing |        |    |     |     |      |     |      |      |      |     | R   | ushing |    |    |
|--------|---|---|-----|-----|------|--------|--------|----|-----|-----|------|-----|------|------|------|-----|-----|--------|----|----|
| Year   | G | S | Att | Cmp | Pct  | Yds    | Yd/Att | TD | TD% | Int | Int% | Lg  | Sack | Lost | Rate | Att | Yds | Avg    | Lg | TD |
| 2016   | 0 | 0 | 0   | 0   | -    | 0      | -      | 0  | -   | 0   | -    | -   | 0    | 0    | -    | 0   | 0   | -      | -  | 0  |
| 2019   | 3 | 3 | 60  | 36  | 60.0 | 369    | 6.2    | 5  | 8.3 | 1   | 1.7  | 45  | 5    | 40   | 98.5 | 13  | 35  | 2.7    | 9  | 1  |
| 2020   | 1 | 1 | 26  | 18  | 69.2 | 165    | 6.3    | 1  | 3.8 | 1   | 3.8  | 35  | 1    | 7    | 83.0 | 2   | 6   | 3.0    | 4  | 0  |
| 2021   | 1 | 1 | 24  | 15  | 62.5 | 220    | 9.2    | 1  | 4.2 | 3   | 12.5 | 41  | 1    | 7    | 66.7 | 3   | 12  | 4.0    | 8  | 0  |
| Totals | 5 | 5 | 110 | 69  | 62.7 | 754    | 6.9    | 7  | 6.4 | 5   | 4.5  | 45t | 7    | 54   | 85.2 | 18  | 53  | 2.9    | 9  | 1  |

#### Tannehill's Regular Season Single-Game Highs:

Attempts - 58 at N.Y. Jets (11/29/15)

Completions - 35 (Twice, last vs. Houston, 11/21/21)

Passing Yards - 431 at Arizona (9/30/12)

Touchdown Passes - 4 (Five times, last at Houston, 1/9/22)

Long Completion - 91t at Oakland (12/8/19)

Completion Percentage - 83.3 vs. L.A. Chargers (9/17/23)

**Passer Rating -** 155.3 vs. Oakland (9/23/18)

Rushing Attempts - 8 (Twice, last at N.Y. Jets, 9/16/18)

Rushing Yards - 56 (Twice, last vs. Indianapolis, 9/26/21)

Long Rush - 48 at Pittsburgh (12/8/13)

Rushing Touchdowns - 2 (Three times, last at Houston, 1/3/21)

#### Tannehill's Playoff Single-Game Highs:

Attempts - 31 at Kansas City (1/19/20)

Completions - 21 at Kansas City (1/19/20)

Passing Yards - 220 vs. Cincinnati (1/22/22)

Touchdown Passes - 2 (Twice, last at Kansas City, 1/19/20)

Long Completion - 45t at Baltimore (1/11/20)

Completion Percentage - 69.2 vs. Baltimore (1/10/21)

Passer Rating - 108.1 at Kansas City (1/19/20)

Rushing Attempts - 6 at Baltimore (1/11/20)

**Rushing Yards -** 13 at Baltimore (1/11/20)

Long Rush - 9 at Baltimore (1/11/20)

Rushing Touchdowns - 1 at Baltimore (1/11/20)

- ➤ At Cleveland (9/24), completed 13 of 25 passes for 104 yards. During a two-minute drive near the end of the first half, he completed a 26-yard pass to DeAndre Hopkins to convert a third down and a 33-yard pass to Chris Moore to convert a fourth down.
- ➤ Against Cincinnati (10/1), completed 18 of 25 passes for 240 yards with one touchdown and one interception for a 98.8 passer rating. He also rushed for 11 yards on six attempts. On three consecutive plays in the second quarter, he completed a 38-yard pass to DeAndre Hopkins to convert a third down, a 24-yard pass to Josh Whyle and a 13-yard touchdown pass to Nick Westbrook-Ikhine. He added a 44-yard pass to Chris Moore in the second quarter. It was the 51st game of his career with a passer rating of at least 98.0 (minimum 20 attempts).
- ➤ At Indianapolis (10/8), appeared in his 150th career game (regular season) and completed 23 of 34 passes for 264 yards. He helped convert a third-and-one with a 21-yard pass to Trevon Wesco in the first quarter. In the third quarter, he completed consecutive passes to DeAndre Hopkins of 16 yards and 36 yards, leading to a Titans touchdown on the next play. He became the seventh active NFL quarterback to reach 3,000 career completions, joining Aaron Rodgers, Matthew Stafford, Russell Wilson, Andy Dalton, Kirk Cousins and Derek Carr.
- ➤ Against Baltimore (10/15), completed eight of 16 passes for 76 yards before exiting in the fourth quarter with an injury. He surpassed Marcus Mariota (1,765) for fifth place on the franchise's all-time passing attempts list, trailing only Warren Moon (4,546), Steve McNair (3,871), George Blanda (2,784) and Dan Pastorini (2,768).
- > Against Atlanta (10/29) and at Pittsburgh (11/2), he was inactive with an ankle injury.
- > At Tampa Bay (11/12), he was the inactive/third quarterback.

# **ALL-TIME FRANCHISE PASSING LEADERS**

**Ryan Tannehill** now ranks among the Titans/Oilers career passing leaders in several categories. He owns the franchise's top passer rating and top completion percentage among all qualifiers (minimum 1,500 attempts).

#### Franchise career passer rating leaders (min. 1,500 attempts):

| Pla | yer            | Years     | Passer Rating |  |
|-----|----------------|-----------|---------------|--|
| 1.  | Ryan Tannehill | 2019-2023 | 98.0          |  |
| 2.  | Marcus Mariota | 2015-2019 | 89.6          |  |
| 3.  | Steve McNair   | 1995–2005 | 83.3          |  |
| 4.  | Warren Moon    | 1984–1993 | 80.4          |  |
| 5.  | George Blanda  | 1960-1966 | 62.5          |  |
| 6.  | Dan Pastorini  | 1971–1979 | 61.0          |  |

#### Franchise career completion percentage leaders (min. 1,500 attempts):

| Pla | yer            | Years     | Completion % |  |
|-----|----------------|-----------|--------------|--|
| 1.  | Ryan Tannehill | 2019-2023 | 66.4         |  |
| 2.  | Marcus Mariota | 2015-2019 | 62.9         |  |
| 3.  | Steve McNair   | 1995-2005 | 59.5         |  |
| 4.  | Warren Moon    | 1984-1993 | 57.9         |  |
| 5.  | Dan Pastorini  | 1971-1979 | 51.5         |  |
| 6.  | George Blanda  | 1960-1966 | 48.4         |  |
|     | -              |           |              |  |



#### Franchise career passing yardage leaders:

TennesseeTitans.com/Media

| Play | yer            | Years     | Passing Yards |
|------|----------------|-----------|---------------|
| 1.   | Warren Moon    | 1984-1993 | 33,685        |
| 2.   | Steve McNair   | 1995-2005 | 27,141        |
| 3.   | George Blanda  | 1960-1966 | 19,149        |
| 4.   | Dan Pastorini  | 1971–1979 | 16,846        |
| 5.   | Ryan Tannehill | 2019-2023 | 13,959        |
| 6.   | Marcus Mariota | 2015-2019 | 13,207        |

#### Franchise career passing touchdown leaders:

| Pla | yer            | Years     | Passing TDs |
|-----|----------------|-----------|-------------|
| 1.  | Warren Moon    | 1984-1993 | 196         |
| 2.  | George Blanda  | 1960-1966 | 165         |
| 3.  | Steve McNair   | 1995-2005 | 156         |
| 4.  | Dan Pastorini  | 1971-1979 | 96          |
| 5.  | Ryan Tannehill | 2019-2023 | 91          |
| 6.  | Marcus Mariota | 2015-2019 | 76          |

#### Franchise career completion leaders:

| Pla | yer            | Years     | Completions |  |
|-----|----------------|-----------|-------------|--|
| 1.  | Warren Moon    | 1984-1993 | 2,632       |  |
| 2.  | Steve McNair   | 1995-2005 | 2,305       |  |
| 3.  | Dan Pastorini  | 1971-1979 | 1,426       |  |
| 4.  | Ryan Tannehill | 2019-2023 | 1,183       |  |
| 5.  | Marcus Mariota | 2015-2019 | 1,110       |  |
| 6.  | Vince Young    | 2006-2010 | 689         |  |

## **A NEW START**

Since **Ryan Tannehill's** first start with the Titans, which took place Oct. 20, 2019 against the Los Angeles Chargers, he has been one of the NFL's passing leaders in several categories. From that week through the 2022 season, his 100.7 passer rating ranked fourth in the NFL behind only **Aaron Rodgers** (106.0), **Patrick Mahomes** (103.3) and **Jimmy Garoppolo** (100.8).

Highest passer rating among active players since Ryan Tannehill became the Titans starter in Week 7 of 2019 (minimum 1,000 attempts):

| Play | /er             | Att   | Cmp   | Pct   | Yds    | TD  | Int | Rating |
|------|-----------------|-------|-------|-------|--------|-----|-----|--------|
| 1.   | Aaron Rodgers   | 1,950 | 1,304 | 66.9% | 14,521 | 129 | 23  | 106.0  |
| 2.   | Patrick Mahomes | 2,592 | 1,734 | 66.9% | 19,883 | 150 | 45  | 101.9  |
| 3.   | Kirk Cousins    | 2,320 | 1,560 | 67.2% | 17,593 | 132 | 42  | 101.1  |
| 4.   | Dak Prescott    | 2,008 | 1,351 | 67.3% | 15,417 | 114 | 40  | 100.8  |
| 5.   | Joe Burrow      | 1,895 | 1,288 | 68.0% | 14,083 | 97  | 37  | 98.6   |
| 6.   | Lamar Jackson   | 1,624 | 1,057 | 65.1% | 12,119 | 97  | 35  | 98.3   |
| 7.   | Deshaun Watson  | 1,179 | 779   | 66.1% | 9,248  | 61  | 25  | 98.2   |
|      | Ryan Tannehill  | 1,765 | 1,170 | 66.3% | 13,815 | 91  | 38  | 98.2   |
| 9.   | Jimmy Garoppolo | 1,387 | 939   | 67.7% | 11,363 | 70  | 38  | 98.0   |
| 10.  | Tua Tagovailoa  | 1,479 | 989   | 66.9% | 11,472 | 76  | 33  | 98.0   |

# RYAN TANNEHILL'S STARTING RECORD WHEN ...

|                               | R    | egular Seas | on     | Playoff |
|-------------------------------|------|-------------|--------|---------|
| Record When Tannehill         | 2023 | 2019-23     | Career | Career  |
| Starts at quarterback         | 2-4  | 38-23       | 80-69  | 2-3     |
| Starts vs. division opponents | 0-1  | 15-5        | 28-24  | 0-0     |
| Passes for 300 or more yards  | 0-0  | 6-3         | 12-13  | 0-0     |
| Completes 1 or more TD passes | 2-0  | 33-15       | 70-46  | 2-3     |
| Completes 2 or more TD passes | 0-0  | 22-7        | 49-19  | 1-1     |
| Completes 3 or more TD passes | 0-0  | 9-2         | 20-5   | 0-0     |
| Starts and passes for no INTs |      | 25-8        | 50-23  | 1-1     |
| Completes 70.0% of his passes | 2-0  | 21-1        | 40-6   | 0-0     |
| Has a passer rating of 80.0+  | 2-0  | 35-12       | 72-32  | 1-1     |
| Has a passer rating of 90.0+  | 2-0  | 33-9        | 65-17  | 1-1     |
| Has a passer rating of 100.0+ | 1-0  | 25-4        | 43-8   | 1-1     |
| Sacked 0 times                | 0-0  | 4-0         | 7-3    | 0-0     |
| Rushes for 1 or more TDs      |      | 12-6        | 14-10  | 1-0     |
| Rushes for 2 or more TDs      | 0-0  | 3-0         | 3-0    | 0-0     |
| Rushes and Passes for 1 TD    | 1-0  | 10-4        | 11-5   | 1-0     |

# **QB WINNING PERCENTAGE SINCE 2019**

Since the time he took over as the starting quarterback for the Titans in Week 7 of the 2019 season, **Ryan Tannehill** built one of the NFL's best records. From 2019 through 2022, his .655 winning percentage ranked eighth in the NFL among all signal callers with at least 25 starts during that time

Highest winning percentage by starting quarterbacks from 2019 to 2023 (minimum 35 starts):

| Quarterback |                 | Starts | W  | L  | Т | Win Pct. |
|-------------|-----------------|--------|----|----|---|----------|
| 1.          | Patrick Mahomes | 75     | 59 | 16 | 0 | .787     |
| 2.          | Aaron Rodgers   | 66     | 48 | 18 | 0 | .727     |
|             | Lamar Jackson   | 66     | 48 | 18 | 0 | .727     |
| 4.          | Jalen Hurts     | 46     | 33 | 13 | 0 | .717     |
| 5.          | Josh Allen      | 77     | 53 | 24 | 0 | .688     |
| 6.          | Tom Brady       | 66     | 44 | 22 | 0 | .667     |
| 7.          | Jimmy Garoppolo | 53     | 35 | 18 | 0 | .660     |
| 8.          | Tua Tagovailoa  | 46     | 30 | 16 | 0 | .652     |
| 9.          | Ryan Tannehill  | 61     | 38 | 23 | 0 | .623     |
| 10.         | Dak Prescott    | 61     | 38 | 23 | 0 | .623     |

# **QB WINS, FIRST FOUR SEASONS**

In 2022, Titans quarterback **Ryan Tannehill** improved to 36-19 as a starter since he was traded from the Dolphins to the Titans in 2019.

Tannehill is off to arguably the best beginning to any quarterback's tenure in franchise history. He has more regular season wins—36—than any other starting signal caller in franchise history over the player's first four years with the club, surpassing **George Blanda**, who won 34 regular season starts for the Oilers from 1960 to 1963.

Tannehill moved past **Vince Young** (30 wins) for fifth place on the team's all-time wins list for starting quarterbacks. He trails only **Steve McNair** (76), **Warren Moon** (70), **Dan Pastorini** (53) and Blanda (44).

Most wins by a starting quarterback in his first four regular seasons with the Titans/Oilers franchise:

|     |                |           |        | V      | vins in . |        |       |  |
|-----|----------------|-----------|--------|--------|-----------|--------|-------|--|
| Qua | rterback       | Years 1-4 | Year 1 | Year 2 | Year 3    | Year 4 | Total |  |
| 1.  | Ryan Tannehill | 2019-2022 | 7      | 11     | 12        | 6      | 36    |  |
| 2.  | George Blanda  | 1960-1963 | 8      | 9      | 11        | 6      | 34    |  |
| 3.  | Marcus Mariota | 2015-2018 | 3      | 8      | 9         | 7      | 27    |  |
| 4.  | Vince Young    | 2006-2009 | 8      | 9      | 1         | 8      | 26    |  |
| 5.  | Steve McNair   | 1995-1998 | 2      | 2      | 8         | 8      | 20    |  |
|     | Warren Moon    | 1984-1987 | 3      | 4      | 5         | 7      | 19    |  |



# **2020 NFL PASSING LEADERS**

Ryan Tannehill finished among the 2020 NFL passing leaders in several categories.

#### Highest passer rating in 2020 (qualifiers only):

| Play | /er             | Team               | Passer Rating |
|------|-----------------|--------------------|---------------|
| 1.   | Aaron Rodgers   | Green Bay Packers  | 121.5         |
| 2.   | Deshaun Watson  | Houston Texans     | 112.4         |
| 3.   | Patrick Mahomes | Kansas City Chiefs | 108.2         |
| 4.   | Josh Allen      | Buffalo Bills      | 107.2         |
| 5.   | Ryan Tannehill  | Tennessee Titans   | 106.5         |
| 6.   | Drew Brees      | New Orleans Saints | 106.4         |
| 7.   | Russell Wilson  | Seattle Seahawks   | 105.1         |
| 8.   | Kirk Cousins    | Minnesota Vikings  | 105.0         |
| 9.   | Tom Brady       | Tampa Bay Buccanee | ers 102.2     |
| 10.  | Derek Carr      | Las Vegas Raiders  | 101.4         |

#### Most touchdown passes in 2020:

| Play | /er                | Team                 | TD Passes |
|------|--------------------|----------------------|-----------|
| 1.   | Aaron Rodgers      | Green Bay Packers    | 48        |
| 2.   | Russell Wilson     | Seattle Seahawks     | 40        |
|      | Tom Brady          | Tampa Bay Buccaneer  | s 40      |
| 4.   | Patrick Mahomes    | Kansas City Chiefs   | 38        |
| 5.   | Josh Allen         | Buffalo Bills        | 37        |
| 6.   | Kirk Cousins       | Minnesota Vikings    | 35        |
| 7.   | Ryan Tannehill     | Tennessee Titans     | 33        |
|      | Deshaun Watson     | Houston Texans       | 33        |
|      | Ben Roethlisberger | Pittsburgh Steelers  | 33        |
| 10.  | Justin Herbert     | Los Angeles Chargers | 31        |

#### Highest passing average in 2020 (yards per attempt):

| Pla | yer              | Team               | Yards/Att |  |
|-----|------------------|--------------------|-----------|--|
| 1.  | Deshaun Watson   | Houston Texans     | 8.9       |  |
| 2.  | Kirk Cousins     | Minnesota Vikings  | 8.3       |  |
| 3.  | Aaron Rodgers    | Green Bay Packers  | 8.2       |  |
| 4.  | Patrick Mahomes  | Kansas City Chiefs | 8.1       |  |
| 5.  | Josh Allen       | Buffalo Bills      | 7.9       |  |
|     | Ryan Tannehill   | Tennessee Titans   | 7.9       |  |
|     | Derek Carr       | Las Vegas Raiders  | 7.9       |  |
| 8.  | Ryan Fitzpatrick | Miami Dolphins     | 7.8       |  |
| 9.  | Matthew Stafford | Detroit Lions      | 7.7       |  |
|     | Philip Rivers    | Indianapolis Colts | 7.7       |  |

#### Highest touchdown-to-interception ratio in 2020:

| Player |                    | Team                 | TDs per INT |
|--------|--------------------|----------------------|-------------|
| 1.     | Aaron Rodgers      | Green Bay Packers    | 9.60        |
| 2.     | Patrick Mahomes    | Kansas City Chiefs   | 6.33        |
| 3.     | Ryan Tannehill     | Tennessee Titans     | 4.71        |
|        | Deshaun Watson     | Houston Texans       | 4.71        |
| 5.     | Drew Brees         | New Orleans Saints   | 4.00        |
| 6.     | Josh Allen         | Buffalo Bills        | 3.70        |
| 7.     | Tom Brady          | Tampa Bay Buccaneer  | rs 3.33     |
| 8.     | Ben Roethlisberger | Pittsburgh Steelers  | 3.30        |
| 9.     | Baker Mayfield     | Cleveland Browns     | 3.25        |
| 10.    | Gardner Minshew    | Jacksonville Jaguars | 3.20        |

# **SINGLE-SEASON FRANCHISE RECORDS**

**Ryan Tannehill** has enjoyed one of the finest three-year statistical runs of any quarterback in Titans/Oilers franchise history. His performances have ranked among the franchise greats in several passing categories, including his 3,734 passing yards in 2021 (fourth in franchise history) and 67.2 completion percentage (third).

In 2019, Tannehill's passer rating of 117.5 ranked first in the NFL and was one of three major single-season passing records he set for the franchise. He also established new benchmarks for completion percentage (70.3) and passing average (9.6).

#### Single-season <u>passing yardage</u> leaders, franchise history:

| Pla | yer            | Season | Pass Yards |  |
|-----|----------------|--------|------------|--|
| 1.  | Warren Moon    | 1991   | 4,690      |  |
| 2.  | Warren Moon    | 1990   | 4,689      |  |
| 3.  | Ryan Tannehill | 2020   | 3,819      |  |
| 4.  | Ryan Tannehill | 2021   | 3,734      |  |
| 5.  | Warren Moon    | 1989   | 3,631      |  |

#### Single-season touchdown pass leaders, franchise history:

| Player |                | Season | TD Passes |  |
|--------|----------------|--------|-----------|--|
| 1.     | George Blanda  | 1961   | 36        |  |
| 2.     | Ryan Tannehill | 2020   | 33        |  |
|        | Warren Moon    | 1990   | 33        |  |
| 4.     | George Blanda  | 1962   | 27        |  |
| 5.     | Marcus Mariota | 2016   | 26        |  |
|        |                |        |           |  |

#### Single-season passer rating leaders, franchise history:

| Play | ver .          | Season | Rating |  |
|------|----------------|--------|--------|--|
| 1.   | Ryan Tannehill | 2019   | 117.5  |  |
| 2.   | Ryan Tannehill | 2020   | 106.5  |  |
| 3.   | Steve McNair   | 2003   | 100.4  |  |
| 4.   | Warren Moon    | 1990   | 96.8   |  |
| 5.   | Marcus Mariota | 2016   | 95.6   |  |

#### Single-season completion percentage leaders, franchise history:

| Pla | yer            | Season | Comp Pct |  |
|-----|----------------|--------|----------|--|
| 1.  | Ryan Tannehill | 2019   | 70.3     |  |
| 2.  | Marcus Mariota | 2018   | 68.9     |  |
| 3.  | Ryan Tannehill | 2021   | 67.2     |  |
| 4.  | Cody Carlson   | 1992   | 65.6     |  |
| 5.  | Ryan Tannehill | 2020   | 65.5     |  |

# Single-season <u>passing average</u> leaders (yards per attempt), franchise history:

| Pla | yer            | Season | Yards/Att |  |
|-----|----------------|--------|-----------|--|
| 1.  | Ryan Tannehill | 2019   | 9.6       |  |
| 2.  | George Blanda  | 1961   | 9.2       |  |
| 3.  | Steve McNair   | 2003   | 8.0       |  |
|     | Warren Moon    | 1990   | 8.0       |  |
| 5.  | Ryan Tannehill | 2020   | 7.9       |  |
|     | Warren Moon    | 1988   | 7.9       |  |

# Single-season <u>combined passing and rushing touchdown</u> leaders, franchise history:

| Pla | yer            | Season | Pass + Rush TD |  |
|-----|----------------|--------|----------------|--|
| 1.  | Ryan Tannehill | 2020   | 40             |  |
| 2.  | George Blanda  | 1961   | 36             |  |
| 3.  | Warren Moon    | 1990   | 35             |  |
| 4.  | Ryan Tannehill | 2021   | 28             |  |
|     | Steve McNair   | 2003   | 28             |  |
|     | Marcus Mariota | 2016   | 28             |  |
|     | George Blanda  | 1960   | 28             |  |
|     |                |        |                |  |

# TANNEHILL'S CAREER 300-YARD PASSING GAMES

🕡 TennesseeTitans.com/Media

| Date     | Орр             | W/L | Att | Cmp | Pct  | Yds | TD | Int | Rtg   |
|----------|-----------------|-----|-----|-----|------|-----|----|-----|-------|
| 9/30/12  | at Arizona      | L   | 41  | 26  | 63.4 | 431 | 1  | 2   | 86.5  |
| 12/21/14 | Minnesota       | W   | 47  | 35  | 74.5 | 396 | 4  | 1   | 118.7 |
| 12/8/19  | at Oakland      | W   | 27  | 21  | 77.8 | 391 | 3  | 1   | 140.4 |
| 12/6/20  | Cleveland       | L   | 45  | 29  | 64.4 | 389 | 3  |     | 104.8 |
| 9/18/16  | at New England  | L   | 45  | 32  | 71.1 | 387 | 2  | 2   | 93.5  |
| 10/18/20 | Houston         | W   | 41  | 30  | 73.2 | 366 | 4  | 1   | 122.6 |
| 9/20/15  | at Jacksonville | L   | 44  | 30  | 68.2 | 359 | 2  | 0   | 108.0 |
| 11/29/15 | at N.Y. Jets    | L   | 58  | 33  | 56.9 | 351 | 3  |     | 84.8  |
| 1/3/16   | New England     | W   | 38  | 25  | 65.8 | 350 | 2  | 0   | 112.8 |
| 9/19/21  | at Seattle      | W   | 40  | 27  | 67.5 | 347 | 0  | 0   | 94.5  |
| 12/14/14 | at New England  | L   | 47  | 29  | 61.7 | 346 | 1  | 2   | 73.5  |
| 11/17/22 | at Green Bay    | W   | 27  | 22  | 81.5 | 333 | 2  | 1   | 127.3 |
| 11/3/19  | at Carolina     | L   | 39  | 27  | 69.2 | 331 | 1  | 2   | 82.3  |
| 12/1/13  | at N.Y. Jets    | W   | 43  | 28  | 65.1 | 331 | 2  | 1   | 94.2  |
| 12/27/15 | Indianapolis    | L   | 38  | 26  | 68.4 | 329 | 0  | 1   | 84.2  |
| 11/21/21 | Houston         | L   | 52  | 35  | 67.3 | 323 |    | 4   | 58.4  |
| 9/27/20  | at Minnesota    | W   | 37  | 23  | 62.2 | 321 | 0  |     | 78.8  |
| 9/25/16  | Cleveland       | W   | 39  | 25  | 64.1 | 319 | 3  | 2   | 93.9  |
| 9/15/13  | at Indianapolis | W   | 34  | 23  | 67.6 | 319 |    | 0   | 107.4 |
| 10/20/19 | L.A. Chargers   | W   | 29  | 23  | 79.3 | 312 | 2  |     | 120.1 |
| 12/15/13 | New England     | W   | 37  | 25  | 67.6 | 312 | 3  | 0   | 120.6 |
| 11/24/13 | Carolina        | L   | 42  | 28  | 66.7 | 310 | 1  | 1   | 86.4  |
| 11/8/15  | at Buffalo      | L   | 35  | 26  | 74.3 | 307 | 0  | 0   | 100.5 |
| 10/6/13  | Baltimore       | L   | 40  | 21  | 52.5 | 307 | 1  | 0   | 86.1  |
| 10/29/15 | at New England  | L   | 44  | 28  | 63.6 | 300 | 0  | 2   | 64.6  |
|          |                 |     |     |     |      |     |    |     |       |

# **TEAM SINGLE-GAME PASSER RATING**

On Dec. 20, 2020, **Ryan Tannehill** recorded a 145.8 passer rating against the Detroit Lions. It qualified as the seventh best single-game passer rating in franchise history (minimum 20 attempts) and was Tannehill's second-highest passer rating in a qualifying game (155.3 vs. Oakland on Sept. 23, 2018).

On Sept. 20, 2020, Tannehill posted a 145.7 passer rating against the Jacksonville Jaguars that at the time ranked seventh in team history.

Highest single-game passer ratings in franchise history (min. 20 attempts):

| Play | /er            | Opp    | Date     | Att | Cmp | Yds | TD | Int | Rtg   |
|------|----------------|--------|----------|-----|-----|-----|----|-----|-------|
| 1.   | Chris Chandler | at Cin | 9/24/95  | 26  | 23  | 352 | 4  | 0   | 158.3 |
| 2.   | Marcus Mariota | GB     | 11/13/16 | 26  | 19  | 295 | 4  | 0   | 149.8 |
| 3.   | Marcus Mariota | Jax    | 10/27/16 | 22  | 18  | 270 | 2  | 0   | 148.1 |
| 4.   | Marcus Mariota | at Hou | 11/26/18 | 23  | 22  | 303 | 2  | 0   | 147.7 |
| 5.   | Steve McNair   | Hou    | 10/12/03 | 27  | 18  | 421 | 3  | 0   | 146.8 |
| 6.   | Warren Moon    | at Cle | 11/18/90 | 32  | 24  | 322 | 5  | 0   | 146.1 |
| 7.   | Ryan Tannehill | Det    | 12/20/20 | 27  | 21  | 273 | 3  | 0   | 145.8 |
| 8.   | Ryan Tannehill | Jax    | 9/20/20  | 24  | 18  | 239 | 4  | 0   | 145.7 |
| 9.   | Warren Moon    | Buf    | 11/26/90 | 22  | 16  | 300 | 2  | 0   | 145.1 |
| 10.  | Chris Chandler | Den    | 11/26/95 | 26  | 18  | 280 | 3  | 0   | 143.1 |



# **LEADING VETERAN QBS ON NEW TEAMS**

In 2019, **Ryan Tannehill** set a new standard for veteran quarterbacks in their first year with a new team. Tannehill, who was acquired in a trade after seven years with the Miami Dolphins, had a passer rating of 117.5. No quarterback has ever finished with a passer rating that high in his first season with a new team after playing at least one year with another team.

**Brett Favre** held the distinction until 2019. In 2009, Favre's 107.2 passer rating with the Minnesota Vikings became the best figure in league annals by a veteran in his first campaign with a new club.

Highest passer rating in a veteran's first season with a new team (through 2019):

| Play | /er              | Season | New Team      | Former Team  | Rating |
|------|------------------|--------|---------------|--------------|--------|
| 1.   | Ryan Tannehill   | 2019   | Tennessee     | Miami        | 117.5  |
| 2.   | Brett Favre      | 2009   | Minnesota     | N.Y. Jets    | 107.2  |
| 3.   | Peyton Manning   | 2012   | Denver        | Indianapolis | 105.8  |
| 4.   | Vinny Testaverde | 1998   | N.Y. Jets     | Baltimore    | 101.6  |
| 5.   | Kirk Cousins     | 2018   | Minnesota     | Washington   | 99.7   |
| 6.   | Tyrod Taylor     | 2015   | Buffalo       | Baltimore    | 99.4   |
| 7.   | Sam Bradford     | 2016   | Minnesota     | Philadelphia | 99.3   |
| 8.   | Len Dawson       | 1962   | Dallas Texans | Cleveland    | 98.3   |
|      | Case Keenum      | 2017   | Minnesota     | L.A. Rams    | 98.3   |
| 10.  | Brian Griese     | 2004   | Tampa Bay     | Miami        | 97.5   |

# **SINGLE-SEASON NFL LEADERS**

**Ryan Tannehill** established the fourth-highest single-season passer rating in NFL history in 2019. His 117.5 passer rating is surpassed in league annals by only **Aaron Rodgers**' 122.5 passer rating in 2011, **Peyton Manning's** 121.1 in 2004 and **Nick Foles**' 119.2 in 2013.

Meanwhile, his 9.6-yard passing average tied for eighth in NFL annals.

NFL all-time single-season passer rating leaders (through 2019):

| Play | yer             | Team                 | Season | Rating |
|------|-----------------|----------------------|--------|--------|
| 1.   | Aaron Rodgers   | Green Bay Packers    | 2011   | 122.5  |
| 2.   | Peyton Manning  | Indianapolis Colts   | 2004   | 121.1  |
| 3.   | Nick Foles      | Philadelphia Eagles  | 2013   | 119.2  |
| 4.   | Ryan Tannehill  | Tennessee Titans     | 2019   | 117.5  |
| 5.   | Tom Brady       | New England Patriots | 2007   | 117.2  |
| 6.   | Matt Ryan       | Atlanta Falcons      | 2016   | 117.1  |
| 7.   | Drew Brees      | New Orleans Saints   | 2019   | 116.3  |
| 8.   | Drew Brees      | New Orleans Saints   | 2018   | 115.7  |
| 9.   | Peyton Manning  | Denver Broncos       | 2013   | 115.1  |
| 10.  | Patrick Mahomes | Kansas City Chiefs   | 2018   | 113.8  |

#### NFL all-time single-season passing average leaders (through 2019):

| Play | yer               | Team                 | Season | Yds/Att |
|------|-------------------|----------------------|--------|---------|
| 1.   | Sid Luckman       | Chicago Bears        | 1943   | 10.9    |
| 2.   | Otto Graham       | Cleveland Browns     | 1953   | 10.6    |
| 3.   | Otto Graham       | Cleveland Browns     | 1947   | 10.2    |
| 4.   | Norm Van Brocklin | Los Angeles Rams     | 1954   | 10.1    |
| 5.   | Ed Brown          | Chicago Bears        | 1956   | 9.9     |
|      | Kurt Warner       | St. Louis Rams       | 2000   | 9.9     |
| 7.   | Otto Graham       | Cleveland Browns     | 1949   | 9.8     |
| 8.   | Chris Chandler    | Atlanta Falcons      | 1998   | 9.6     |
|      | Ryan Fitzpatrick  | Tampa Bay Buccaneers | 2018   | 9.6     |
|      | Ryan Tannehill    | Tennessee Titans     | 2019   | 9.6     |

**GAME PREVIEW** 

# **2019 NFL PASSING LEADERS**

**Ryan Tannehill** led the NFL in 2019 with a 117.5 passer rating and a 9.6-yard passing average. He also placed third in completion percentage (70.3) and second in touchdown percentage (7.7).

Tannehill became the organization's only quarterback other than **Steve McNair** in 2003 to lead the NFL in passer rating. New Orleans' **Drew Brees** finished in second place behind Tannehill with a 116.3 passer rating.

#### Highest passer rating in 2019 (qualifiers only):

| Pla | yer              | Team                | Passer Rating |  |
|-----|------------------|---------------------|---------------|--|
| 1.  | Ryan Tannehill   | Tennessee Titans    | 117.5         |  |
| 2.  | Drew Brees       | New Orleans Saints  | 116.3         |  |
| 3.  | Lamar Jackson    | Baltimore Ravens    | 113.3         |  |
| 4.  | Kirk Cousins     | Minnesota Vikings   | 107.4         |  |
| 5.  | Russell Wilson   | Seattle Seahawks    | 106.3         |  |
| 6.  | Matthew Stafford | Detroit Lions       | 106.0         |  |
| 7.  | Patrick Mahomes  | Kansas City Chiefs  | 105.3         |  |
| 8.  | Jimmy Garoppolo  | San Francisco 49ers | 102.0         |  |
| 9.  | Derek Carr       | Oakland Raiders     | 100.8         |  |
| 10. | Dak Prescott     | Dallas Cowboys      | 99.7          |  |
|     |                  |                     |               |  |

#### Highest completion percentage in 2019 (qualifiers only):

| Play | yer             | Team                 | Comp. Pct. |
|------|-----------------|----------------------|------------|
| 1.   | Drew Brees      | New Orleans Saints   | 74.3       |
| 2.   | Derek Carr      | Oakland Raiders      | 70.4       |
| 3.   | Ryan Tannehill  | Tennessee Titans     | 70.3       |
| 4.   | Kirk Cousins    | Minnesota Vikings    | 69.1       |
|      | Jimmy Garoppolo | San Francisco 49ers  | 69.1       |
| 6.   | Deshaun Watson  | Houston Texans       | 67.3       |
| 7.   | Matt Ryan       | Atlanta Falcons      | 66.2       |
| 8.   | Russell Wilson  | Seattle Seahawks     | 66.1       |
|      | Lamar Jackson   | Baltimore Ravens     | 66.1       |
| 10.  | Philip Rivers   | Los Angeles Chargers | 66.0       |

#### Highest passing average in 2019 (yards per attempt; qualifiers only):

| Pla | yer              | Team                 | Yards/Att. |  |
|-----|------------------|----------------------|------------|--|
| 1.  | Ryan Tannehill   | Tennessee Titans     | 9.6        |  |
| 2.  | Matthew Stafford | Detroit Lions        | 8.6        |  |
| 3.  | Jimmy Garoppolo  | San Francisco 49ers  | 8.4        |  |
| 4.  | Patrick Mahomes  | Kansas City Chiefs   | 8.3        |  |
| 5.  | Dak Prescott     | Dallas Cowboys       | 8.2        |  |
|     | Jameis Winston   | Tampa Bay Buccaneers | 8.2        |  |
| 7.  | Kirk Cousins     | Minnesota Vikings    | 8.1        |  |
| 8.  | Russell Wilson   | Seattle Seahawks     | 8.0        |  |
| 9.  | Derek Carr       | Oakland Raiders      | 7.9        |  |
|     | Drew Brees       | New Orleans Saints   | 7.9        |  |

#### Highest touchdown percentage in 2019 (qualifiers only):

| Pla | yer              | Team                 | TD Pct. |  |
|-----|------------------|----------------------|---------|--|
| 1.  | Lamar Jackson    | Baltimore Ravens     | 9.0     |  |
| 2.  | Ryan Tannehill   | Tennessee Titans     | 7.7     |  |
| 3.  | Drew Brees       | New Orleans Saints   | 7.1     |  |
| 4.  | Matthew Stafford | Detroit Lions        | 6.5     |  |
| 5.  | Russell Wilson   | Seattle Seahawks     | 6.0     |  |
| 6.  | Kirk Cousins     | Minnesota Vikings    | 5.9     |  |
| 7.  | Jimmy Garoppolo  | San Francisco 49ers  | 5.7     |  |
| 8.  | Patrick Mahomes  | Kansas City Chiefs   | 5.4     |  |
| 9.  | Jameis Winston   | Tampa Bay Buccaneers | 5.3     |  |
|     | Deshaun Watson   | Houston Texans       | 5.3     |  |

# **GAMES WITH A 130 PASSER RATING**

During the 2019 campaign, **Ryan Tannehill** produced a streak of four consecutive games with a passer rating greater than 130. The run included a 133.9 passer rating against the Kansas City Chiefs (Nov. 10), a 155.8 against the Jacksonville Jaguars (Nov. 24), a 131.2 at the Indianapolis Colts (Dec. 1) and a 140.4 at the Oakland Raiders (Dec. 8).

In franchise history, no quarterback prior to Tannehill had ever produced four consecutive starts with a passer rating of 130 or better (minimum 10 attempts per game). **Marcus Mariota** (2016) was the most recent of six Titans/Oilers signal callers to do so for three games before Tannehill.

Most consecutive games in a single season with a 130 passer rating, franchise history (minimum 10 attempts each game):

| Pla | ıyer             | Dates                 | Games |  |
|-----|------------------|-----------------------|-------|--|
| 1.  | Ryan Tannehill   | Nov. 10-Dec. 8, 2019  | 4     |  |
| 2.  | Marcus Mariota   | Nov. 13-Nov. 27, 2016 | 3     |  |
|     | Ryan Fitzpatrick | Nov. 10-Nov. 24, 2013 | 3     |  |
|     | Steve McNair     | Dec. 2-Dec. 16, 2001  | 3     |  |
|     | Warren Moon      | Oct. 22-Nov. 5, 1989  | 3     |  |
|     | Dan Pastorini    | Nov. 11-Nov. 22, 1979 | 3     |  |
|     | George Blanda    | Dec. 3-Dec. 17, 1961  | 3     |  |

Tannehill joined **Russell Wilson** (2015) and **John Hadl** (1973) as the only players in NFL history to register four consecutive games with a minimum of 10 pass attempts and a passer rating of at least 130.

Most consecutive games in a single season with a 130 passer rating, NFL history (through 2019; minimum 10 attempts each game):

| Pla | yer            | Team      | Dates                 | Games |  |
|-----|----------------|-----------|-----------------------|-------|--|
| 1.  | Ryan Tannehill | Tennessee | Nov. 10-Dec. 8, 2019  | 4     |  |
|     | Russell Wilson | Seattle   | Nov. 22-Dec. 13, 2015 | 4     |  |
|     | John Hadl      | L.A. Rams | Sept. 16-Oct. 7, 1973 | 4     |  |
| 4.  | (several tied) |           | ·                     | 3     |  |

Tannehill registered a total of six single-game passer ratings of 130 or greater in only 10 starts during the 2019 regular season. He tied Wilson with the most such performances in 2019 and also tied for the most by any NFL starting quarterback in any season since 1960. Green Bay's **Aaron Rodgers** (2011) and Dallas' **Tony Romo** (2014) are the only other quarterbacks to accomplish the feat.

In franchise history, former Oilers quarterback **Chris Chandler** previously had the most season games with a 130-plus passer rating, with four in 1995.

Most starts in a season by a quarterback with a passer rating of 130.0 or greater, 1960–2019:

| Pla | yer            | Season | Team              | Games |
|-----|----------------|--------|-------------------|-------|
| 1.  | Ryan Tannehill | 2019   | Tennessee Titans  | 6     |
|     | Russell Wilson | 2019   | Seattle Seahawks  | 6     |
|     | Tony Romo      | 2014   | Dallas Cowboys    | 6     |
|     | Aaron Rodgers  | 2011   | Green Bay Packers | 6     |
| 5.  | (seven tied)   |        |                   | 5     |

# **MOST TD PASSES IN A POSTSEASON**

During the 2019 playoffs, **Ryan Tannehill** completed at least one touchdown pass in all three of the team's games and totaled five touchdown passes. Tannehill tied **Warren Moon's** 1991 franchise record for the most touchdown passes in a single postseason.

Most touchdown passes in a single postseason, franchise history:

| Pla | yer            | Season | TD Passes |  |
|-----|----------------|--------|-----------|--|
| 1.  | Ryan Tannehill | 2019   | 5         |  |
|     | Warren Moon    | 1991   | 5         |  |
| 3.  | Marcus Mariota | 2017   | 4         |  |
|     | Warren Moon    | 1992   | 4         |  |
|     | Dan Pastorini  | 1978   | 4         |  |
| 6.  | Steve McNair   | 2002   | 3         |  |
|     | George Blanda  | 1960   | 3         |  |



# RYAN TANNEHILL'S GAME-WINNING DRIVES

In his NFL career, quarterback **Ryan Tannehill** has led 27 game-winning drives in the fourth quarter or overtime, including the regular season and postseason. That includes 14 total games with the Titans from 2019 to 2023.

Per the Elias Sports Bureau, a game-winning drive is defined as when a quarterback's team scores on an offensive possession to put the team ahead (whether tied or from behind) for good in the fourth quarter or overtime.

#### Ryan Tannehill's game-winning drives:

|                 | Largest 4th<br>Qtr Deficit/Tie | Score, Sta<br>of Drive | rt Drive<br>Start | Tannehill's Drive<br>Stats (Att-Cmp-Yds, TD, Rushing) | Drive<br>Totals | Drive<br>End | Game-Winning Scoring Play                     | Final<br>Score |
|-----------------|--------------------------------|------------------------|-------------------|---|-----------------|--------------|---|----------------|
| Dolphins Care   | er:                            |                        |                   |   |                 |              |   |                |
| 11/25/12 at Se  | a 14-21                        | 21-21                  | 1:32              | 4-3-51, 0 TD, 1 rush for 15 yds                       | 7-65-1:32       | 0:00         | D. Carpenter 43-yard FG                       | 24-21          |
| 9/22/13 vs. Atl | 20-23                          | 20-23                  | 4:46              | 12-9-69, 1 TD, 0 rushes                               | 13-75-4:08      | 0:38         | Tannehill 1-yard pass to D. Sims              | 27-23          |
| 12/8/13 at Pit  | 24-28                          | 24-28                  | 4:31              | 3-3-25, 1 TD, 0 rushes                                | 4-80-1:38       | 2:53         | Tannehill 12-yard pass to C. Clay             | 34-28          |
| 12/15/13 vs. N  | E 17-20                        | 17-20                  | 4:07              | 8-6-66, 1 TD, 0 rushes                                | 9-60-2:52       | 1:15         | Tannehill 14-yard pass to M. Thigpen          | 24-20          |
| 12/1/14 at NYJ  | 6-13                           | 13-13                  | 5:42              | 5-4-43, 0 TD, 0 rushes                                | 9-57-3:45       | 1:57         | C. Sturgis 26-yard FG                         | 16-13          |
| 11/15/15 at Ph  | i 13-16                        | 13-16                  | 3:09 (3rd Q)      | 3-3-62, 1 TD, 0 rushes                                | 7-87-3:14       | 14:55        | Tannehill 4-yard pass to J. Landry            | 20-19          |
| 1/3/16 vs. NE   | 10-10                          | 10-10                  | 9:50              | 4-4-77, 1 TD, 0 rushes                                | 6-82-2:52       | 6:58         | Tannehill 2-yard pass to J. Cameron           | 20-10          |
| 9/25/16 vs. Cle | 24-24                          | 24-24                  | 9:39 (OT)         | 1-1-32, 0 TD, 0 rushes                                | 3-44-1:13       | 8:26         | J. Ajayi 11-yard run                          | 30-24          |
| 10/23/16 vs. B  | uf 14-17                       | 14-17                  | 7:45              | 1-1-18, 0 TD, 0 rushes                                | 6-64-3:49       | 3:56         | D. Williams 12-yard run                       | 28-25          |
| 11/20/16 at LA  | R 0-10                         | 7-10                   | 2:11              | 5-5-53, 1 TD, 0 rushes                                | 7-75-1:35       | 0:36         | Tannehill 9-yard pass to D. Parker            | 14-10          |
| 9/23/18 vs. Oa  | k 14-17                        | 14-17                  | 8:06              | 0-0-0, 0 TD, 1 rush for 18 yds                        | 2-70-0:48       | 7:18         | A. Wilson end around 52-yard pass to J. Grant | 28-20          |
| 12/2/18 vs. Bu  | f 14-17                        | 14-17                  | 12:00             | 3-3-25, 1 TD, 0 rushes                                | 6-75-3:18       | 8:42         | Tannehill 13-yard pass to K. Stllls           | 21-17          |
| 12/9/18 vs. NE  | 28-33                          | 28-33                  | 0:07              | 1-1-69, 1 TD, 0 rushes                                | 1-69-0:07       | 0:00         | K. Drake 69-yard pass play by R. Tannehill    | 34-33          |
| Titans Career   | :                              |                        |                   |   |                 |              |   |                |
| 10/20/19 vs. L  | AC 10-10                       | 10-10                  | 5:20 (3rd Q)      | 8-6-76, 1 TD, 1 rush for 2 yds                        | 14-85-7:09      | 13:11        | Tannehill 5-yard pass to T. Sharpe            | 23-20          |
| 10/27/19 vs. Tl | 3 20-23                        | 20-23                  | 13:49             | 11-9-85, 1 TD, 0 rushes                               | 12-90-6:54      | 6:55         | Tannehill 8-yard pass to A. Brown             | 27-23          |
| 11/10/19 vs. K  | C 20-29                        | 27-32                  | 1:21              | 3-2-43, 1 TD, 1 rush for 18 yds                       | 4-61-0:58       | 14:37        | Tannehill 23-yard pass to A. Humphries        | 35-32          |
| 9/14/20 at Den  | 13-14                          | 13-14                  | 3:05              | 7-5-40, 0 TD, 0 rushes                                | 12-83-2:48      | 0:17         | Gostkowski 25-yard FG                         | 16-14          |
| 9/20/20 vs. Jax | 30-30                          | 30-30                  | 3:29              | 4-2-10, 0 TD, 0 rushes                                | 8-29-1:53       | 1:36         | Gostkowski 49-yard FG                         | 33-30          |
| 9/27/20 at Min  | 25-30                          | 28-30                  | 3:42              | 5-4-34, 0 TD, 0 rushes                                | 9-44-1:58       | 1:44         | Gostkowski 55-yard FG                         | 31-30          |
| 10/18/20 vs. H  | ou 29-36                       | 36-36                  | 10:00 (OT)        | 2-2-55, 0 TD, 0 rushes                                | 6-82-3:30       | 6:30         | Henry 5-yard run                              | 42-36          |
| 11/22/20 at Ba  | l 13-21                        | 24-24                  | 7:58 (OT)         | 3-3-36, 0 TD, 0 rushes                                | 6-73-2:37       | 5:21         | Henry 29-yard run                             | 30-24          |
| 1/3/21 at Hou   | 31-35                          | 38-38                  | 0:18              | 1-1-52, 0 TD, 0 rushes                                | 3-56-0:18       | 0:00         | Sloman 37-yard FG                             | 41-38          |
| 9/19/21 at Sea  | 16-30                          | 30-30                  | 7:19 (OT)         | 0-0-0, 0 TD, 0 rushes                                 | 5-21-2:34       | 4:45         | Bullock 36-yard FG                            | 33-30          |
| 10/18/21 vs. B  | uf 24-31                       | 27-31                  | 8:01              | 5-5-58, 0 TD, 0 rushes                                | 8-70-4:56       | 3:05         | Henry 13-yard run                             | 34-31          |
| 10/31/21 at Inc | 1 21-24                        | 31-31                  | 5:48 (OT)         | 1-2-13, 0 TD, 0 rushes                                | 4-5-1:45        | 4:03         | Bullock 44-yard FG                            | 34-31          |
| 12/23/21 vs. S  | F 17-17                        | 17-17                  | 2:16              | 2-2-10, 0 TD, 2 rushes for 22 yds                     | 8-49-2:16       | 0:04         | Bullock 44-yard FG                            | 20-17          |
| 9/17/23 vs. LA  | C 27-24                        | 24-24                  | 9:32 (OT)         | 2-2-20, 0 TD, 0 rushes                                | 8-38-4:30       | 5:02         | Folk 41-yard FG                               | 27-24          |

# **GAME-WINNING DRIVES FROM 2019-2023**

Since the time Ryan Tannehill joined the Titans in 2019, he has directed 14 total game-winning drives. Only Raiders quarterback **Derek Carr** (14), Vikings quarterback **Kirk Cousins** and Broncos quarterback **Russell Wilson** have more in that time period.

In 2023, Tannehill has been credited with one game-winning drive: against the Los Angeles Chargers (Sept. 17).

Per the Elias Sports Bureau, a game-winning drive is defined as when a quarterback's team scores on an offensive possession to put the team ahead (whether tied or from behind) for good in the fourth quarter or overtime

# Quarterbacks with the most game-winning drives from 2019 to 2023 (regular season):

| Pla | yer                | GW Drives |  |
|-----|--------------------|-----------|--|
| 1.  | Derek Carr         | 18        |  |
| 2.  | Kirk Cousins       | 16        |  |
|     | Russell Wilson     | 16        |  |
| 4.  | Ryan Tannehill     | 14        |  |
|     | Tom Brady          | 14        |  |
|     | Justin Herbert     | 14        |  |
| 7.  | Josh Allen         | 13        |  |
| 8.  | Patrick Mahomes    | 12        |  |
| 9.  | Aaron Rodgers      | 11        |  |
|     | Ben Roethlisberger | 11        |  |
|     | Matthew Stafford   | 11        |  |
|     | Jared Goff         | 11        |  |
|     |                    |           |  |

# **BAUGH, MONTANA & TANNEHILL**

During the 2019 season, Titans quarterback **Ryan Tannehill** accomplished a statistical feat only reached previously by a pair of Pro Football Hall of Fame quarterbacks.

Tannehill's season statistics included a 70.3 completion percentage and an average of 9.6 yards per passing attempt.

In the history of the NFL, only two previous qualifying passers have enjoyed a season in which they completed at least 70.0 percent of their passes and averaged at least 9.0 yards per attempt: **Sammy Baugh** and **Joe Montana**.

Montana led the San Francisco 49ers to a Super Bowl XXIV title and won the NFL MVP award following a 1989 season in which he completed 70.2 percent of his passes (271 of 386) and averaged 9.1 yards per attempt (3,521 yards).

Baugh directed the Washington Redskins to the NFL Championship game in 1945, while completing 70.3 percent of his passes (128 of 182) and averaging 9.2 yards per attempt (1,669 yards).

Players in NFL history (through 2019) with a completion rate of at least 70.0 percent and a passing average of at least 9.0 yards per attempt (qualifiers only):

| Player         | Team          | Year | Comp % | Yards/Att |  |
|----------------|---------------|------|--------|-----------|--|
| Ryan Tannehill | Tennessee     | 2019 | 70.3   | 9.6       |  |
| Joe Montana    | San Francisco | 1989 | 70.2   | 9.1       |  |
| Sammy Baugh    | Washington    | 1945 | 70.3   | 9.2       |  |

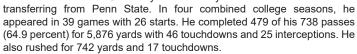
# #8 • QB WILL LEVIS

6-4, 229, Rookie, Kentucky Click for complete bio

TennesseeTitans.com/Media

Quarterback **Will Levis** was selected by the Titans in the second round (33rd overall) of the 2023 NFL Draft. He was the fourth quarterback chosen in the draft after the Titans traded up in the second round to select him.

Prior to entering the NFL, Levis spent two seasons at the University of Kentucky after



At Kentucky, Levis went 17-7 as a starter, tying Terry Wilson for the second-most quarterback wins since 1993. The two-time team captain completed 418 of 636 passes for 5,233 yards with 43 passing touchdowns and 11 rushing scores for the Wildcats. His six 300-yard passing games were the fourth-most in school history.


As a senior in 2022, he started 11 games at quarterback and connected on 185 of 283 passes for 2,406 yards with 19 passing scores, while ranking fourth in the SEC in pass efficiency (151.9). He finished fifth in the SEC with 19 passing scores.

As a junior in 2021, he transferred from Penn State to Kentucky and started in all 13 games, helping to lead UK to 10 wins for the fourth time in school history. He totaled 3,203 yards total offense, becoming the seventh player in school history to reach 3,000 yards of total offense in a season. He was 233-of-353 passing for 2,826 yards and 24 touchdowns, and he also registered 107 rushes for 376 yards and a team-high tying nine rushing touchdowns.

He is a native of Madison, Conn.

#### 2023 Game Notes:

> Against Atlanta (10/29), recorded a start in the first game of his NFL career, becoming the 12th rookie starting quarterback in franchise history and the first since Malik Willis at Houston on Oct. 30, 2022. He completed 19 of 29 passes for 238 yards and four touchdowns without throwing an interception. His passer rating of 130.5 was the best in franchise history among qualifying players (minimum 20 attempts) in the first start of a rookie season. He became the fifth player in NFL history with a minimum 20 attempts and a passer rating of 130.0 or better in his first NFL game, joining San Francisco's Nick Mullens (151.9 vs. Oakland on Nov. 1, 2018),



Minnesota's Fran Tarkenton (148.6 vs. Chicago on Sept. 17, 1961), Washington's Robert Griffin III (139.9 at New Orleans on Sept. 9, 2012) and St. Louis' Marc Bulger (134.1 vs. Oakland on Oct. 13, 2002). Levis also became the third player to record four touchdown passes in his NFL debut, joining Tarkenton and the Titans' Marcus Mariota. He registered his first NFL touchdown pass in the first quarter on a 47-vard bomb to DeAndre Hopkins. He added touchdown passes to Hopkins of 16 yards in the second quarter and 61 yards in the third quarter. He also tossed a 33-yard touchdown pass to Nick Westbrook-Ikhine in the fourth quarter to join San Francisco's Brock Purdy (Oct. 8 vs. Dallas) and Miami's Tua Tagovailoa (Sept. 24 vs. Denver) as the NFL's only quarterbacks to date in 2023 to complete a touchdown pass in all four quarters of a game. Levis became the first Titans quarterback to accomplish the feat since at least the beginning of the 2000 season. Levis was the first Titans quarterback with four touchdown passes in a game since Ryan Tannehill at Houston on Jan. 9, 2022. He also rushed for 11 yards on seven attempts, including quarterback sneaks for first downs on each of his first two career rushing attempts. He was named the NFL Rookie of the Week for Week 8.

- > At Pittsburgh (11/2), registered his second career start, becoming the 11th rookie in franchise history with two starts at quarterback. Within the franchise's "Titans era" (1999–present), he joined Vince Young (2006), Zach Mettenberger (2014), Marcus Mariota (2015) and Malik Willis (2022) as the only two-game rookie starters at quarterback. On Thursday Night Football, he completed 22 of 39 passes for 262 yards with one interception and had seven completions of 20-plus yards. During a touchdown drive in the second quarter, he delivered a 23-yard pass to Nick Westbrook-Ikhine. In the final minute of the first half, he recorded completions of 24 and 21 yards to Kyle Philips on consecutive plays to help set up a field goal. In the fourth quarter, he completed a 21-yard pass to Treylon Burks from the team's own eight-yard line and added a 29-yard pass to Chris Moore. Levis directed at least one scoring drive in each of his first seven quarters after entering the starting lineup on Oct. 29 against Atlanta. The streak ended in the fourth quarter at Pittsburgh.
- ➤ At Tampa Bay (11/12), became the eighth rookie quarterback in franchise history to start at least three games. He completed 19 of 39 passes for 199 yards with one interception. In the fourth quarter, he found Kyle Philips for gains of 23 and 29 yards. Among eight rookies in franchise history with at least three starts at quarterback, his 699 passing yards through his first three starts ranked third behind only Marcus Mariota's 833 yards (2015) and Zach Mettenberger's 741 yards (2014).
- ➤ At Jacksonville (11/19), completed 13 of 17 passes for 158 yards with two touchdowns and no interceptions for a passer rating of 143.8. On the final play of the third quarter, he connected with DeAndre Hopkins on a 43-yard touchdown pass. In the fourth quarter, he tossed a two-yard touchdown pass to Jeffery Simmons. It gave him six touchdown passes through four games.
- ➤ Against Carolina (11/26), completed 18 of 28 passes for 185 yards without throwing an interception (83.2 passer rating). In the first quarter, he delivered a 25-yard pass to Chig Okonkwo to set up a touchdown. In the fourth quarter, he found Chris Moore for a 22-yard connection. He also completed a pair of 19-yard strikes to DeAndre Hopkins.
- ➤ Against Indianapolis (12/3), completed 16 of 33 passes for 224 yards with one touchdown and no interceptions (80.9 passer rating). He became the fifth rookie quarterback in franchise history to start at least six games, joining Dan Pastorini (1971), Vince Young (2006), Zach Mettenberger (2014) and Marcus Mariota (2015). He registered his third consecutive game without throwing an interception. In the fourth quarter, he tallied his seventh touchdown pass of the season on a three-yard strike to DeAndre Hopkins. During the first drive of the game, he found Chig Okonkwo for a 39-yard completion to help set up a touchdown. In the second quarter, he tossed a 27-yard pass to Hopkins, leading to a touchdown on the next snap. In the fourth quarter, Levis completed a 28-yard pass to Nick Westbrook-Ikhine during a touchdown drive. After losing a fumble to defensive end Samson Ebukam in the first quarter, he recovered a fumble by Ebukam to give the Titans possession and a first down.

#### Levis' 2023/Career Regular Season Passing Statistics:

 Year
 G
 GS
 Att
 Cmp
 Pct
 Yds
 TD
 Int
 Lg
 Sack
 Rate

 2023
 6
 6
 185
 107
 57.8
 1,266
 7
 2
 61t
 19
 86.9

Levis' Regular Season Single-Game Highs:

Attempts - 39 (Twice, last at Tampa Bay, 11/12/23)

Completions - 22 at Pittsburgh (11/2/23)

Passing Yards - 262 at Pittsburgh (11/2/23)

Touchdown Passes - 4 vs. Atlanta (10/29/23)

Long Completion - 61t vs. Atlanta (10/29/23) Completion Percentage - 65.5 vs. Atlanta (10/29/23) Levis' College Passing Statistics:

| Year  | Team      | G  | GS | Att | Cmp | Pct  | Yds   | Yd/Att | TD | INT | Lg  |
|-------|-----------|----|----|-----|-----|------|-------|--------|----|-----|-----|
| 2019  | Penn St   | 7  | 1  | 47  | 28  | 59.6 | 223   | 4.74   | 2  | 2   | 44t |
| 2020  | Penn St   | 8  | 1  | 55  | 33  | 60.0 | 421   | 7.65   | 1  | 0   | 74  |
| 2021  | Kentucky  | 13 | 13 | 353 | 233 | 66.0 | 2,826 | 8.01   | 24 | 13  | 79  |
| 2022  | Kentucky  | 11 | 11 | 283 | 185 | 65.4 | 2,406 | 8.50   | 19 | 10  | 70t |
| Colle | ge Totals | 39 | 26 | 738 | 479 | 64.9 | 5,876 | 7.96   | 46 | 25  | 79  |

# **MORE TITANS QUARTERBACKS**

#### 7 - QB MALIK WILLIS 6-1, 219, 2nd Year, Liberty

- > Malik Willis was selected by the Titans in the third round (86th overall) of the 2022 NFL Draft.
- ➤ In 2022, he appeared in eight games with three starts as a rookie. He completed 31 of 61 passes for 276 yards with three interceptions and also rushed for 123 yards and a touchdown.
- > He was the third quarterback drafted in 2022 after the Titans traded up four spots in the third round to select him.
- ➤ Willis spent three total years at Liberty, including a 2019 redshirt campaign, after transferring from Auburn. In four total seasons, he registered 38 games played with 23 starts, completing 388 of 618 passes for 5,186 yards and 48 touchdowns with 18 interceptions. He also rushed for 2,131 yards and 29 touchdowns on 366 career rushing attempts.
- > During his two seasons as Liberty's starting signal caller, he directed the Flames to a 17-6 record in 23 starts, including two bowl victories. During those two seasons he led the FBS with 74 total passing (47) and rushing (27) touchdowns.
- ➤ In his final season at Liberty in 2021, Willis led the Flames to an 8-5 record and a bowl win. He completed 207 of 339 passes for 2,857 yards and 27 touchdowns to go along with 197 rushing attempts for 878 yards and 13 touchdowns.
- > Willis was named the 2021 Bobby Bowden Trophy winner. The award is presented annually to "a college football player who epitomizes a student-athlete of faith and conducts himself as an exemplary model in the classroom, on the field, on the campus and in the community."
- ➤ As a junior in 2020, he started all 10 games in which he played in his first season as Liberty's quarterback after sitting out 2019 due to transfer rules. He won each of his first seven career starts and completed 170 of 265 passes for 2,260 yards, 20 touchdowns and six interceptions during the season. He added 141 rushing attempts for 944 yards and 14 touchdowns, leading all FBS quarterbacks in rushing yards and touchdowns.
- > He is a native of Atlanta, Ga.

#### 2023 Game Notes:

- > Against Baltimore (10/15), entered the game with 12:49 on the clock in the fourth quarter and completed four of his five passes for 74 yards, including a 48-yard completion to Tyjae Spears. He added 17 rushing yards on three attempts.
- Against Atlanta (10/29), rushed for four yards on two attempts.



# TITANS RUNNING BACKS

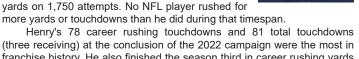
| No. | Name                  | Ht   | Wt  | Exp | College      |
|-----|-----------------------|------|-----|-----|--------------|
| 36  | Chestnut, Julius (IR) | 5-11 | 228 | 2   | Sacred Heart |
| 25  | Haskins, Hassan (IR)  | 6-2  | 228 | 2   | Michigan     |
| 22  | Henry, Derrick        | 6-3  | 247 | 8   | Alabama      |
| 32  | Spears, Tyjae         | 5-11 | 195 | R   | Tulane       |
|     |                       |      |     |     |              |

# **#22 • RB DERRICK HENRY**

6-3, 247, 8th Year, Alabama Click for complete bio

Running back **Derrick Henry** is in his eighth NFL season in 2023. He was selected by the Titans with the 45th overall pick in the second round of the 2016 NFL Draft.

From the time he entered the NFL in 2016 through 2022, Henry rushed for 8,335 yards and 78 yards on 1,750 attempts. No NFL player rushed for



franchise history. He also finished the season third in career rushing yards behind only **Eddie George** (10,009) and **Earl Campbell** (8,574).

Henry tallied 34 100-yard rushing games from 2016 to 2022 (regular season), which ranks fourth in team annals behind Campbell (39), George (36) and **Chris Johnson** (35). Additionally, Henry has authored three

career postseason performances with 100-plus rushing yards. Henry's six career 200-yard rushing games are tied with **O.J. Simpson** and **Adrian Peterson** for the most in NFL history, and his six career games with at least 200 rushing yards and at least two rushing touchdowns are the most.

Henry was named to his third Pro Bowl in 2022 after finishing the season with 1,538 yards and 13 touchdowns on 349 rushing attempts (4.4 avg.). He finished second in the NFL in rushing yards behind Las Vegas

Henry was named to his third Pro Bowl in 2022 after finishing the season with 1,538 yards and 13 touchdowns on 349 rushing attempts (4.4 avg.). He finished second in the NFL in rushing yards behind Las Vegas Raiders tailback **Josh Jacobs** (1,653). His yardage total was the third-best of his career and ranked sixth in franchise history. With a career-high 398 receiving yards, his 1,936 scrimmage yards ranked fifth in franchise history and was the second-best number of his career (2,141 in 2020). His nine 100-yard rushing games ranked fifth in franchise history.

In 2021, Henry's season was affected by a foot injury that caused him to be placed on injured reserve for the final nine games of the regular season. Prior to the injury, he was leading the NFL with 937 rushing yards and 10 rushing touchdowns, numbers that still ranked ninth and tied for sixth, respectively, at the conclusion of the regular season. He returned to start in the team's divisional playoff contest and rushed for 62 yards and one score.

Henry was honored in 2021 with his first career nomination for the NFL's Walter Payton Man of the Year Award.

In 2020, Henry was named the Associated Press NFL Offensive Player of the Year after an historic campaign in which he totaled 378 rushing attempts for 2,027 yards and 17 touchdowns. His rushing yardage total established a new franchise record and led the NFL. As the eighth player in NFL annals to hit the 2,000-yard mark, his 2,027 yards finished fifth on the all-time single-season rushing charts. He was recognized with his second consecutive Pro Bowl, named first-team Associated Press All-Pro, and won the FedEx Ground Player of the Year Award for the second consecutive year.

Henry was a first-time team captain in 2020. He started all 16 regular season games for the first time and became the first player since Tomlinson (2006-07) to lead the NFL in rushing yards in consecutive years. He was the first player in more than 50 years to lead the league in rushing yards, attempts and rushing touchdowns in consecutive seasons and the fifth player ever to do so. The most recent prior to him was Cleveland's **Leroy Kelly** from 1967 to 1968.

Henry's 17 rushing touchdowns in 2020 set a career high and finished

as the second-best total in franchise history behind Campbell's 19 rushing touchdowns in 1979.

In 2019, Henry was named to his first Pro Bowl and added second-team Associated Press All-Pro honors after leading the NFL in rushing. In 15 games, he totaled 1,540 yards on 303 carries (5.1 avg.), joining **Billy Cannon** (AFL, 1961), Campbell (1978-80) and Johnson (2009) as the only running backs in franchise history to lead their respective leagues in rushing. At the time, Henry's single-season total ranked fourth in franchise annals behind Johnson's 2009 total (2,006) and Campbell's 1979 (1,697) and 1980 (1,934) performances.

With 16 rushing touchdowns in 2019, Henry tied for the NFL lead (**Aaron Jones**). Adding his two receiving touchdowns, his 18 total touchdowns were third in the NFL and tied for second in franchise annals (19 by Campbell in 1979; 18 by **Bill Groman** in 1961).

Henry's performance late in the 2019 season was instrumental in the team's run to the AFC championship game. Over the final six games of the regular season plus three playoff appearances, Henry registered seven 100-yard games. During a three-game stretch (Dec. 29 at Houston, Jan. 4 at New England and Jan. 11 at Baltimore), he became the first player in NFL history to rush for at least 180 yards in three consecutive regular season and/or postseason games.

Henry authored his first career 1,000-yard season in 2018 and the 28th 1,000-yard rushing season in franchise history, totaling 1,059 yards and 12 touchdowns on 215 carries—all then-career highs.

His 2018 rushing yardage ranked second in the AFC to **Joe Mixon's** 1,168 yards, and he finished seventh in the NFL. Henry's 12 rushing touchdowns tied **James Connor** for third place in the NFL behind **Todd Gurley** (17) and **Alvin Kamara** (14).

Henry was named AFC Offensive Player of the Month for December 2018. His 625 rushing yards in the month were the most by any NFL player in any month during the season.

Against the Jacksonville Jaguars on Dec. 6, 2018, Henry recorded one of the greatest single games in franchise history in front of a national primetime television audience. He broke Johnson's single-game franchise record (228) with 238 rushing yards, including a 99-yard touchdown run—one of his four touchdowns in the contest. He joined **Tony Dorsett** as the only two players in NFL history to rush for a 99-yard score.

In 2017, Henry shared time in the Titans backfield with **DeMarco Murray**. Henry led the team with 744 rushing yards on 176 carries, and he added 11 receptions for 136 yards and a touchdown. His five rushing touchdowns tied for second on the club.

As a rookie in 2016, Henry played in 15 games with one start, splitting reps in the backfield with Murray. He carried the ball 110 times for 490 yards and five touchdowns and added 137 yards on 13 receptions. Henry became the third rookie for the franchise in the "Titans era" to score at least five touchdowns in a season, joining **Vince Young** (seven rushing touchdowns in 2006) and Johnson (nine rushing and one receiving in 2008).

The Heisman Trophy winner played three seasons (2013–2015) at the University of Alabama, where he set numerous school and SEC records while helping his team win a National Championship in 2015. He played in 39



games and totaled 602 carries for 3,591 yards and 42 rushing touchdowns and added 285 yards on 17 career receptions with three receiving scores. During Alabama's victory over Clemson in the 2016 College Football Playoff National Championship, he broke **Shaun Alexander's** record for most career rushing yards in Alabama history.

In his final collegiate season, Henry rushed for an Alabama and Southeastern Conference record 2,219 yards, which led the nation and ranked fifth in FBS history. He recorded 100-yard rushing games 10 times and had four 200-yard games during the season. His 28 rushing touchdowns were a national best and an SEC record, snapping **Tim Tebow** and **Tre Mason's** old mark of 23. In addition to the Heisman, he also won the Doak Walker Award, Walter Camp Award and Maxwell Award, among a multitude of other honors.

Henry is a native of Yulee, Fla.

#### 2023 Game Notes:

- > At New Orleans (9/10), led the team with 119 scrimmage yards, including 63 rushing yards on 15 carries and 56 receiving yards on a pair of catches. He registered his 43rd career game with at least 100 scrimmage yards. His 18-yard run in the first quarter helped set up a Titans field goal. In the second quarter, he took a screen pass 46 yards to record the fifthlongest reception of his career.
- > Against the Los Angeles Chargers (9/17), led the team with 95 scrimmage yards, including a team-high 80 rushing yards on 25 attempts and three receptions for 15 yards. It was the 36th regular-season game of his career with a minimum of 80 rushing yards and a rushing touchdown. He scored his first touchdown of the season and the 79th rushing touchdown of his career on a one-yard plunge in the second quarter.
- At Cleveland (9/24), rushed for 20 yards on 11 attempts.
- > Against Cincinnati (10/1), totaled 122 rushing yards and one touchdown on 22 carries (5.5 avg.) and added one reception for 11 yards. He also completed a two-yard touchdown pass. Early in the third quarter, he moved past Earl Campbell (8,574 rushing yards with the franchise) for second place on the franchise's all-time rushing list behind only Eddie George (10,009). In the second quarter, he rushed for a 29-yard touchdown to give him a franchise-best 80 career rushing touchdowns. He became the seventh NFL player in the Super Bowl era (1966-present) to reach 8,000 rushing yards and 80 rushing touchdowns within his first eight seasons, joining Eric Dickerson, Barry Sanders, Emmitt Smith, Shaun Alexander, LaDainian Tomlinson and Adrian Peterson. Henry took a shotgun snap and completed a two-yard touchdown pass to tight end Josh Whyle with 10 seconds remaining in the first half. It was Henry's third career touchdown pass in the regular season in addition to one in the postseason. He became the sixth running back in NFL history to rush for at least one touchdown and pass for at least one touchdown in multiple games during his career (at Green Bay on Nov. 17, 2022), joining Tomlinson (five games), Chuck Muncie (three), Walter Payton (three), Jerome Bettis (two) and Clinton Portis (two). His 38th career 100-yard rushing game, including regular season (35) and playoffs (three), tied Eddie George (38 total) for the second-most such games in franchise history, trailing only Earl Campbell (40). His 35th 100-yard rushing performance in the regular season tied Chris Johnson's mark for the thirdmost in franchise history, behind only Campbell (39) and George (36).
- ➤ At Indianapolis (10/8), led the offense with 43 rushing yards on 13 carries and added three receptions for 19 yards. In the first half, he moved into second place in franchise history in career scrimmage yards, surpassing Chris Johnson's career total (9,968). Henry finished the game with 10,008 career scrimmage yards, second only to Eddie George (12,153) in franchise annals.
- ➤ Against Baltimore (10/15), led the team with 97 yards on 12 rushing attempts, including a touchdown. He added 16 yards on a pair of receptions to account for 113 scrimmage yards. In the third quarter, he took a shotgun snap and raced 64 yards to set up a field goal. It was his ninth career rushing attempt of 60-plus yards, the highest total in the NFL since 2016. He also scored on a 15-yard run in the third quarter. His 81st career rushing touchdown matched Ottis Anderson and Frank Gore for the 19th-highest total in NFL history.
- > Against Atlanta (10/29), led the team with 101 rushing yards on 22 carries (4.6 avg.) and added four receptions for 21 yards. He registered his 39th total 100-yard rushing game, including regular season (36) and playoffs (three). He surpassed Eddie George (38 total) for the second-most such games in franchise history, trailing only Earl Campbell (40). His 36th such regular-season game eclipsed Chris Johnson's mark (35) and tied George (36) for the second-most in franchise history, behind only Campbell (39). He logged his fourth game of 2023 (46th career game) with at least 100 scrimmage yards.
- > At Pittsburgh (11/2), led the team with 75 rushing yards and one

TennesseeTitans.com/Media

touchdown on 17 carries. He added three receptions for 27 yards to give him 102 total scrimmage yards. In the second quarter, he scored on a twoyard run for his 82nd career rushing touchdown, tying Corey Dillon for the 18th highest total in NFL history. He tallied his third consecutive game with 100 or more scrimmage yards and his 47th career game (regular season) with 100-plus scrimmage yards. In doing so, he surpassed Chris Johnson (46) for the second-most 100-yard scrimmage games in franchise history behind only Eddie George (54). He caught a screen pass for a 23-yard gain in the third quarter.

- > At Tampa Bay (11/12), led the team with 24 rushing yards on 11 attempts.
- At Jacksonville (11/19), tied for the team lead with 38 rushing yards on 10 attempts. He added one reception for six yards. In the fourth quarter, he helped set up a Titans touchdown with a 16-yard rushing attempt.
- > Against Carolina (11/26), led the team with 76 yards and two touchdowns on 18 attempts. He reached the end zone on a one-yard rushing attempt in the first guarter and scored his second touchdown of the game and his sixth rushing touchdown of the season on a 10-yard run in the second quarter. With his 83rd and 84th career rushing touchdowns, he surpassed Corey Dillon (82) and Jim Taylor (83) for the 17th highest total in NFL history. In the first quarter, he moved past the 9,000-yard career rushing mark to become the 38th player in NFL history to reach the plateau. He also became the eighth player in NFL history to reach 9,000 rushing yards and 80 rushing touchdowns before celebrating his 30th birthday, joining Adrian Peterson, Barry Sanders, Emmitt Smith, Jim Brown, LaDainian Tomlinson, Eric Dickerson and Marshall Faulk. It was his 21st career game with at least two rushing touchdowns, equaling Barry Sanders and Marshall Faulk for the 11th-highest total by a player since the 1970 NFL-AFL merger. He joined Marshall Faulk, LaDainian Tomlinson, Eddie George and Ricky Watters as the only NFL players in the Super Bowl era (since 1966) with at least five rushing touchdowns in each of their first eight career seasons.
- > Against Indianapolis (12/3), led the team with 102 rushing yards and two touchdowns on 21 attempts (4.9 avg.). He added one reception for 18 yards to give him 120 scrimmage yards in the contest. He exited the game in the fourth quarter with an injury. It was his 40th total 100-yard rushing game, including regular season (37) and playoffs (three), which tied Earl Campbell (40) for the most such games in franchise history. His 37th 100yard rushing performance in the regular season surpassed Eddie George (36) for the second-most in franchise history, behind only Campbell (39). Henry went over the 1,000-yard scrimmage mark for the sixth consecutive season, logging his sixth game of 2023 with 100 or more scrimmage yards and his 48th career game (regular season) with 100-plus scrimmage yards. In franchise history, only Eddie George (54) has more. He scored on a 22yard carry in the first quarter and a five-yard carry in the second quarter, marking the fifth time in his career he rushed for multiple touchdowns in the first half of a game. It was the second consecutive week in which he rushed for two touchdowns. With his 85th and 86th career rushing touchdowns, he moved past Marshawn Lynch (85) and tied Priest Holmes (86) for 15th place the NFL's all-time list for career rushing touchdowns. His 86 career rushing touchdowns put him in a tie with Eric Dickerson (86) and Adrian Peterson



(86) for the fifth-most by a player in his first eight career seasons in NFL history, behind only LaDainian Tomlinson (126), Emmitt Smith (112), Jim Brown (89) and Shaun Alexander (100). Henry also became the sixth player in NFL annals with at least eight rushing touchdowns in six consecutive seasons, joining LaDainian Tomlinson (nine seasons), Jim Brown (seven), Emmitt Smith (seven), Adrian Peterson (seven) and Melvin Gordon (six).

Page 52

#### Henry's Career Regular Season Statistics:

| Year          | GP  | GS | Att   | Yds   | Avg | Lg  | TD | Rec | Yds   | Avg  | Lg  | <u>TD</u> |
|---------------|-----|----|-------|-------|-----|-----|----|-----|-------|------|-----|-----------|
| 2016          | 15  | 2  | 110   | 490   | 4.5 | 22  | 5  | 13  | 137   | 10.5 | 29  | 0         |
| 2017          | 16  | 2  | 176   | 744   | 4.2 | 75t | 5  | 11  | 136   | 12.4 | 66t | 1         |
| 2018          | 16  | 12 | 215   | 1,059 | 4.9 | 99t | 12 | 15  | 99    | 6.6  | 21  | 0         |
| 2019          | 15  | 15 | 303   | 1,540 | 5.1 | 74t | 16 | 18  | 206   | 11.4 | 75t | 2         |
| 2020          | 16  | 16 | 378   | 2,027 | 5.4 | 94t | 17 | 19  | 114   | 6.0  | 53  | 0         |
| 2021          | 8   | 8  | 219   | 937   | 4.3 | 76t | 10 | 18  | 154   | 8.6  | 16  | 0         |
| 2022          | 16  | 16 | 349   | 1,538 | 4.4 | 56  | 13 | 33  | 398   | 12.1 | 69  | 0         |
| 2023          | 12  | 12 | 197   | 841   | 4.3 | 63  | 8  | 22  | 185   | 8.4  | 46  | 0         |
| <b>Totals</b> | 114 | 83 | 1.947 | 9.176 | 4.7 | 99t | 86 | 149 | 1.429 | 9.6  | 75t | 3         |

#### Henry's Career Postseason Statistics:

| Year   | GP | GS | Att | Yds | Avg | Lg  | TD | Rec | Yds | Avg  | Lg | TD |
|--------|----|----|-----|-----|-----|-----|----|-----|-----|------|----|----|
| 2017   | 2  | 2  | 35  | 184 | 5.3 | 35t | 1  | 5   | 56  | 11.2 | 29 | 0  |
| 2019   | 3  | 3  | 83  | 446 | 5.4 | 66  | 2  | 5   | 21  | 4.2  | 22 | 0  |
| 2020   | 1  | 1  | 18  | 40  | 2.2 | 8   | 0  | 3   | 11  | 3.7  | 7  | 0  |
| 2021   | 1  | 1  | 20  | 62  | 3.1 | 9   | 1  | 0   | 0   | -    | -  | 0  |
| Totals | 7  | 7  | 156 | 732 | 4.7 | 66  | 4  | 13  | 88  | 6.8  | 29 | 0  |

#### Henry's Regular Season Single-Game Highs:

Rushing Attempts - 35 at Seattle (9/19/21)

Rushing Yards - 250 at Houston (1/3/21)

Long Rush - 99t vs. Jacksonville (12/6/18)

Rushing Touchdowns - 4 vs. Jacksonville (12/6/18)

Receptions - 6 at Seattle (9/19/21)

Receiving Yards - 79 vs. Cincinnati (11/27/22)

Long Reception - 75t at Cleveland (9/8/19)

Receiving Touchdowns - 1 (Three times, last at Carolina, 11/3/19)

#### Henry's Playoff Single-Game Highs:

Rushing Attempts - 34 at New England (1/4/20)

Rushing Yards - 195 at Baltimore (1/11/20)

Long Rush - 66 at Baltimore (1/11/20)

Rushing Touchdowns - 1 (Four times, last vs. Cincinnati, 1/22/22)

Receptions - 3 (Twice, last vs. Baltimore, 1/10/21)

Receiving Yards - 35 at Kansas City (1/6/18)

Long Reception - 29 at Kansas City (1/6/18)

Receiving Touchdowns - (none)

# FRANCHISE ALL-TIME LEADERS

On Oct. 1, 2023, Derrick Henry passed Earl Campbell (8,574) for second place on the franchise's all-time rushing list. He trails only Eddie George (10,009) in franchise annals. On Dec. 11, 2022, Henry passed Chris Johnson (7,965 career rushing yards) for third place on the list.

#### Franchise all-time rushing leaders:

| Play | er                | Seasons        | Rushing Yards |
|------|-------------------|----------------|---------------|
| 1.   | Eddie George      | 1996-2003      | 10,009        |
| 2.   | Derrick Henry     | 2016-2023      | 9,176         |
| 3.   | Earl Campbell     | 1978-1984      | 8,574         |
| 4.   | Chris Johnson     | 2008-2013      | 7,965         |
| 5.   | Lorenzo White     | 1988-1994      | 4,079         |
| 6.   | Hoyle Granger     | 1966-1970,1972 | 3,514         |
| 7.   | Steve McNair (QB) | 1995-2005      | 3,439         |
| 8.   | Mike Rozier       | 1985-1990      | 3,426         |
| 9.   | Charles Tolar     | 1960-1966      | 3,277         |
| 10.  | Ronnie Coleman    | 1974–1981      | 2,769         |

On Nov. 6, 2022, Henry moved into first place in franchise history for career rushing touchdowns. With his 74th rushing touchdown, he passed Campbell (73 career rushing touchdowns) for the franchise lead.

#### Most career rushing touchdowns in franchise history:

| Play | ver           | Seasons   | Rushing TDs |
|------|---------------|-----------|-------------|
| 1.   | Derrick Henry | 2016-2023 | 86          |
| 2.   | Earl Campbell | 1978-1984 | 73          |
| 3.   | Eddie George  | 1996-2003 | 64          |
| 4.   | Chris Johnson | 2008-2013 | 50          |
| 5.   | Steve McNair  | 1995-2005 | 36          |
| 6.   | Lorenzo White | 1988-1994 | 29          |
| 7.   | Mike Rozier   | 1985-1990 | 27          |
| 8.   | LenDale White | 2006-2009 | 24          |
| 9.   | (three tied)  |           | 21          |

On Oct. 30, 2022, Henry scored two touchdowns at Houston to establish the franchise's all-time career touchdown record. His 75th career touchdown broke George's mark of 74 (64 rushing, 10 receiving), followed Campbell (73 rushing) with 73.

#### Most total touchdowns in franchise history:

|        |                  |           | Rush | Rec | Ret | Total |
|--------|------------------|-----------|------|-----|-----|-------|
| Player |                  | Seasons   | TDs  | TDs | TDs | TDs   |
| 1.     | Derrick Henry    | 2016-2023 | 86   | 3   | 0   | 89    |
| 2.     | Eddie George     | 1996-2003 | 64   | 10  | 0   | 74    |
| 3.     | Earl Campbell    | 1978-1984 | 73   | 0   | 0   | 73    |
| 4.     | Chris Johnson    | 2008-2013 | 50   | 8   | 0   | 58    |
| 5.     | Charlie Hennigan | 1960-1966 | 0    | 51  | 0   | 51    |
| 6.     | Ken Burrough     | 1971–1981 | 1    | 47  | 0   | 48    |
|        | Ernest Givins    | 1986–1994 | 1    | 46  | 1   | 48    |
| 8.     | Drew Hill        | 1985–1991 | 0    | 47  | 0   | 47    |
|        | Haywood Jeffires | 1987-1995 | 0    | 47  | 0   | 47    |
| 10.    | Derrick Mason    | 1997–2004 | 0    | 37  | 3   | 40    |

On Oct. 8, 2023, Henry surpassed Johnson (9,968 scrimmage yards) for second place on the franchise's all-time scrimmage yards list. Only George (12,153) has more than Henry.

#### Most career scrimmage yards in franchise history:

|        |                  |           | Rushing | Receiving | Scrimmage |
|--------|------------------|-----------|---------|-----------|-----------|
| Player |                  | Seasons   | Yards   | Yards     | Yards     |
| 1.     | Eddie George     | 1996-2003 | 10,009  | 2,144     | 12,153    |
| 2.     | Derrick Henry    | 2016-2023 | 9,176   | 1,429     | 10,605    |
| 3.     | Chris Johnson    | 2008-2013 | 7,965   | 2,003     | 9,968     |
| 4.     | Earl Campbell    | 1978-1984 | 8,574   | 718       | 9,292     |
| 5.     | Ernest Givins    | 1986-1994 | 345     | 7,935     | 8,280     |
| 6.     | Drew Hill        | 1985-1991 | 1       | 7,477     | 7,478     |
| 7.     | Ken Burrough     | 1971-1981 | 59      | 6,906     | 6,965     |
| 8.     | Charlie Hennigan | 1960-1966 | 0       | 6,823     | 6,823     |
| 9.     | Haywood Jeffires | 1987-1995 | 0       | 6,119     | 6,119     |
| 10.    | Derrick Mason    | 1997–2004 | 2       | 6,114     | 6,116     |

## **2023 RUSHING LEADERS**

Titans running back **Derrick Henry** once again ranks among the top rushers in the NFL. Prior to 2023, he had five consecutive top-10 finishes on the rushing yardage list (2018–2022), including three top-three finishes (first in 2019 and 2020; second in 2022).

#### NFL rushing <u>vardage</u> leaders in 2023:

| Play | er                  | Team                 | Rushing Yards |
|------|---------------------|----------------------|---------------|
| 1.   | Christian McCaffrey | San Francisco 49ers  | 1,032         |
| 2.   | Derrick Henry       | Tennessee Titans     | 841           |
| 3.   | Raheem Mostert      | Miami Dolphins       | 828           |
| 4.   | D'Andre Swift       | Philadelphia Eagles  | 783           |
| 5.   | Isiah Pacheco       | Kansas City Chiefs   | 779           |
| 6.   | Josh Jacobs         | Las Vegas Raiders    | 771           |
| 7.   | Bijan Robinson      | Atlanta Falcons      | 756           |
| 8.   | Tony Pollard        | Dallas Cowboys       | 737           |
| 9.   | James Cook          | Buffalo Bills        | 731           |
| 10.  | Travis Etienne      | Jacksonville Jaguars | 726           |



# **NFL LEADERS SINCE HENRY'S ROOKIE YEAR**

Since he entered the NFL as a second-round draft pick in 2016, **Derrick Henry** leads the NFL in rushing yards. Henry has accomplished the feat despite not being the Titans' regular starter until 2018.

#### NFL rushing yards leaders since 2016:

| Play | /er                 | Rushing Yards |  |  |
|------|---------------------|---------------|--|--|
| 1.   | Derrick Henry       | 9,176         |  |  |
| 2.   | Ezekiel Elliott     | 8,691         |  |  |
| 3.   | Nick Chubb          | 6,511         |  |  |
| 4.   | Dalvin Cook         | 6,190         |  |  |
| 5.   | Joe Mixon           | 5,999         |  |  |
| 6.   | Melvin Gordon       | 5,874         |  |  |
| 7.   | Christian McCaffrey | 5,758         |  |  |
| 8.   | Alvin Kamara        | 5,643         |  |  |
| 9.   | Aaron Jones         | 5,529         |  |  |
| 10.  | Josh Jacobs         | 5,511         |  |  |

Henry leads the NFL in rushing touchdowns since entering the league. From 2016 to 2022, his 78 rushing touchdowns were 10 more than the next-closest rusher on the list, **Ezekiel Elliott** (68).

#### NFL rushing touchdown leaders since 2016:

| Player |                     | Rushing TDs |  |
|--------|---------------------|-------------|--|
| 1.     | Derrick Henry       | 86          |  |
| 2.     | Ezekiel Elliott     | 70          |  |
| 3.     | Todd Gurley         | 57          |  |
| 4.     | Melvin Gordon       | 55          |  |
| 5.     | Alvin Kamara        | 53          |  |
| 6.     | Latavius Murray     | 50          |  |
|        | Christian McCaffrey | 50          |  |
| 8.     | Nick Chubb          | 48          |  |
|        | James Conner        | 48          |  |
| 10.    | Josh Allen          | 47          |  |
|        | Dalvin Cook         | 47          |  |

# **2022 RUSHING LEADERS**

Titans running back **Derrick Henry** ranked second in the NFL in rushing in 2022 with 1,538 yards. He trailed only Raiders running back **Josh Jacobs** (1,653).

# NFL rushing <u>yardage</u> leaders in 2022:

| Play | yer                 | Team                 | Rushing Yards |
|------|---------------------|----------------------|---------------|
| 1.   | Josh Jacobs         | Las Vegas Raiders    | 1,653         |
| 2.   | Derrick Henry       | Tennessee Titans     | 1,538         |
| 3.   | Nick Chubb          | Cleveland Browns     | 1,525         |
| 4.   | Saquon Barkley      | New York Giants      | 1,312         |
| 5.   | Miles Sanders       | Philadelphia Eagles  | 1,269         |
| 6.   | Dalvin Cook         | Minnesota Vikings    | 1,173         |
| 7.   | Justin Fields       | Chicago Bears        | 1,143         |
| 8.   | Christian McCaffrey | San Francisco 49ers  | 1,139         |
| 9.   | Travis Etienne      | Jacksonville Jaguars | 1,125         |
| 10.  | Aaron Jones         | Green Bay Packers    | 1,121         |



# 1,000 SCRIMMAGE YARDS/10 RUSHING TDs

In 2022, Titans running back **Derrick Henry** became the organization's third player to reach the 1,000-yard scrimmage mark in five consecutive seasons, joining **Eddie George** (eight consecutive seasons) and **Chris Johnson** (six). Henry's 2022 statistics included 1,538 rushing yards and 398 receiving yards for a total of 1,936 scrimmage yards.

With 13 rushing touchdowns in 2022, Henry recorded his fifth consecutive campaign with at least 10 rushing touchdowns. In NFL history, only Henry, LaDainian Tomlinson (nine consecutive seasons), Adrian Peterson (seven), Shaun Alexander (five) and Michael Turner (five) have done so

Furthermore, Henry joined Tomlinson (eight), Peterson (seven) and Alexander (five) as the NFL's only players to reach both the 1,000-yard scrimmage mark and 10 rushing touchdowns in five consecutive seasons.

Players who have accumulated at least 1,000 scrimmage yards and 10 rushing touchdowns for five consecutive seasons:

| Player |                     | Team               | Seasons   | Total |
|--------|---------------------|--------------------|-----------|-------|
| 1.     | LaDainian Tomlinson | San Diego Chargers | 2001-2008 | 8     |
| 2.     | Adrian Peterson     | Minnesota Vikings  | 2007-2013 | 7     |
| 3.     | Derrick Henry       | Tennessee Titans   | 2018-2022 | 5     |
|        | Shaun Alexander     | Seattle Seahawks   | 2001-2005 | 5     |

# 1,000 RUSH YARDS/12 TOUCHDOWNS

From 2018 to 2022, **Derrick Henry** reached the 1,000-yard and 12-touchdown rushing marks in four out of five seasons, including rushing for 1,538 yards and 13 scores in 2022. He became the eighth player in NFL history to tally four or more seasons in which he rushed for at least 1,000 rushing yards and 12 touchdowns. He joined **Emmitt Smith** (six), **LaDainian Tomlinson** (six), **Shaun Alexander** (five), **Adrian Peterson** (four), **Eric Dickerson** (four), **Earl Campbell** (four) and **Jim Brown** (four).

Most seasons in NFL history with 1,000 rushing yards and 12 rushing touchdowns:

| Player |                     | Seasons |  |
|--------|---------------------|---------|--|
| 1.     | LaDainian Tomlinson | 6       |  |
|        | Emmitt Smith        | 6       |  |
| 3.     | Shaun Alexander     | 5       |  |
| 4.     | Derrick Henry       | 4       |  |
|        | Adrian Peterson     | 4       |  |
|        | Eric Dickerson      | 4       |  |
|        | Earl Campbell       | 4       |  |
|        | Jim Brown           | 4       |  |

From 2018 to 2020, Henry accomplished the feat in three consecutive seasons. He became the first NFL player since Tomlinson (2002-07) and the ninth player in NFL history to record at least three consecutive seasons in which he rushed for at least 1,000 yards and 12 touchdowns. His streak was broken in 2021 with 937 yards and 10 rushing touchdowns when he was placed on injured reserve after eight games.

Players in NFL history with 1,000 rushing yards and 12 rushing touchdowns in three consecutive seasons:

| Player              | Team       | Seasons   | Total |  |
|---------------------|------------|-----------|-------|--|
| Derrick Henry       | Tennessee  | 2018-2020 | 3     |  |
| LaDainian Tomlinson | San Diego  | 2002-2007 | 6     |  |
| Rudi Johnson        | Cincinnati | 2004-2006 | 3     |  |
| Shaun Alexander     | Seattle    | 2001-2005 | 5     |  |
| Terrell Davis       | Denver     | 1996-1998 | 3     |  |
| Emmitt Smith        | Dallas     | 1994-1996 | 3     |  |
| Barry Sanders       | Detroit    | 1989-1991 | 3     |  |
| Eric Dickerson      | L.A. Rams  | 1983-1985 | 3     |  |
| Farl Campbell       | Houston    | 1978-1980 | 3     |  |

# HENRY'S CAREER 100-YARD RUSHING GAMES

Page 54

| Date       | Орр              | W/L | No. | Yds. | Avg. | Lg  | TD |
|------------|------------------|-----|-----|------|------|-----|----|
| 1/3/21     | at Houston       | W   | 34  | 250  | 7.4  | 52t | 2  |
| 12/6/18    | Jacksonville     | W   | 17  | 238  | 14.0 | 99t | 4  |
| 10/30/22   | at Houston       | W   | 32  | 219  | 6.8  | 41  | 2  |
| 12/13/20   | at Jacksonville  | W   | 26  | 215  | 8.3  | 47  | 2  |
| 10/18/20   | Houston          | W   | 22  | 212  | 9.6  | 94t | 2  |
| 12/29/19   | at Houston       | W   | 32  | 211  | 6.6  | 53t | 3  |
| 1/11/20    | at Baltimore*    | W   | 30  | 195  | 6.5  | 66  | 0  |
| 11/10/19   | Kansas City      | W   | 23  | 188  | 8.2  | 68t | 2  |
| 9/19/21    | at Seattle       | W   | 35  | 182  | 5.2  | 60t | 3  |
| 1/4/20     | at New England   | * W | 34  | 182  | 5.4  | 29  | 1  |
| 11/29/20   | at Indianapolis  | W   | 27  | 178  | 6.6  | 31  | 3  |
| 12/16/18   | at N.Y. Giants   | W   | 33  | 170  | 5.2  | 22  | 2  |
| 11/24/19   | Jacksonville     | W   | 19  | 159  | 8.4  | 74t | 2  |
| 10/3/21    | at N.Y. Jets     | L   | 33  | 157  | 4.8  | 22  |    |
| 1/6/18     | at Kansas City*  | W   | 23  | 156  | 6.8  | 35t | 1  |
| 12/1/19    | at Indianapolis  | W   | 26  | 149  | 5.7  | 34  | 1  |
| 12/20/20   | Detroit          | W   | 24  | 147  | 6.1  | 33  |    |
| 10/18/21   | Buffalo          | W   | 20  | 143  | 7.2  | 76t | 3  |
| 11/22/20   | at Baltimore     | W   | 28  | 133  | 4.8  | 29t | 1  |
| 10/16/17   | Indianapolis     | W   | 19  | 131  | 6.9  | 72t | 1  |
| 10/10/21   | at Jacksonville  | W   | 29  | 130  | 4.5  | 15  | 3  |
| 10/23/22   | Indianapolis     | W   | 30  | 128  | 4.3  | 23  | 0  |
| 12/24/22   | Houston          | L   | 23  | 126  | 5.5  | 48t |    |
| 10/1/23    | Cincinnati       | W   | 22  | 122  | 5.5  | 29t | 1  |
| 12/11/22   | Jacksonville     | L   | 17  | 121  | 7.1  | 50  | 1  |
| 9/27/20    | at Minnesota     | W   | 26  | 119  | 4.6  | 16  | 2  |
| 9/14/20    | at Denver        | W   | 31  | 116  | 3.7  | 13  | 0  |
| 11/6/22    | at Kansas City   | L   | 17  | 115  | 6.8  | 56  | 2  |
| 10/2/22    | at Indianapolis  | W   | 22  | 114  | 5.2  | 19t | 1  |
| 9/26/21    | Indianapolis     | W   | 28  | 113  | 4.0  | 19  | 0  |
| 11/1/20    | at Cincinnati    | - L | 18  | 112  | 6.2  | 21  | 1  |
| 1/7/23     | at Jacksonville  | L   | 30  | 109  | 3.6  | 14  | 0  |
| 12/3/17    | Houston          | W   | 11  | 109  | 9.9  | 75t | 1  |
| 12/18/22   | at L.A. Chargers | L   | 21  | 104  | 5.0  | 13  | 1  |
| 11/12/20   | Indianapolis     | L   | 19  | 103  | 5.4  | 20  | 0  |
| 12/8/19    | at Oakland       | W   | 18  | 103  | 5.7  | 24  | 2  |
| 12/3/23    | Indianapolis     |     | 21  | 102  | 4.9  | 22t | 2  |
| 10/9/22    | at Washington    | W   | 28  | 102  | 3.6  | 15  | 2  |
| 10/29/23   | Atlanta          | W   | 22  | 101  | 4.6  | 14  | 0  |
| 9/29/19    | at Atlanta       | W   | 27  | 100  | 3.7  | 16  | 0  |
| * Plavoffs |                  |     |     |      |      |     |    |

#### Playoffs

# **RUSHING TDs IN FIRST 7 SEASONS**

**Derrick Henry's** 13 rushing touchdowns in 2022 gave him 78 total rushing touchdowns in the first seven seasons of his career. In NFL history, only six players reached the end zone more times in their first seven seasons than Henry: **LaDainian Tomlinson** (115), **Emmitt Smith** (108), **Shaun Alexander** (96), **Adrian Peterson** (86), **Jim Brown** (82) and **Eric Dickerson** (82).

Most rushing touchdowns in a player's first seven NFL seasons:

| Plav | ver                 | Team(s)                         | Rushing<br>Fouchdowns |
|------|---------------------|---------------------------------|-----------------------|
| 1.   | LaDainian Tomlinson | San Diego Chargers              | 115                   |
| 2.   | Emmitt Smith        | Dallas Cowboys                  | 108                   |
| 3.   | Shaun Alexander     | Seattle Seahawks                | 96                    |
| 4.   | Adrian Peterson     | Minnesota Vikings               | 86                    |
| 5.   | Jim Brown           | Cleveland Browns                | 82                    |
|      | Eric Dickerson      | Indianapolis Colts/L.A. Rams    | 82                    |
| 7.   | Derrick Henry       | Tennessee Titans                | 78                    |
| 8.   | Earl Campbell       | Houston Oilers/New Orleans Sair | nts 73                |
|      | Barry Sanders       | Detroit Lions                   | 73                    |
|      | Jim Taylor          | Green Bay Packers               | 73                    |



# 65+ YARD SCRIMMAGE TOUCHDOWNS

Since the beginning of the 2017 campaign, Derrick Henry has scored nine total touchdowns—seven rushing and two receiving—that went for 65

Most scrimmage touchdowns of 65-plus yards, 2017-23:

| 5+ | Yar | d S | crim | mage |  |
|----|-----|-----|------|------|--|
|    |     |     |      |      |  |

| Player |                          | uchdowns |  |
|--------|--------------------------|----------|--|
| 1.     | Derrick Henry            | 9        |  |
|        | Tyreek Hill              | 9        |  |
| 3.     | Robbie Chosen            | 6        |  |
| 4.     | A.J. Brown               | 5        |  |
| 5.     | Jonathan Taylor          | 4        |  |
|        | Marquez Valdes-Scantling | 4        |  |
|        | JuJu Smith-Schuster      | 4        |  |
|        | Kenyan Drake             | 4        |  |
|        | Saquon Barkley           | 4        |  |
|        | Cooper Kupp              | 4        |  |
|        | Ja'Marr Chase            | 4        |  |

# Derrick Henry's career scrimmage touchdowns of 65-plus yards:

| Date          | Opponent     | Rush/Rec  | Yards |
|---------------|--------------|-----------|-------|
| Dec. 6, 2018  | Jacksonville | Rushing   | 99    |
| Oct. 18, 2020 | Houston      | Rushing   | 94    |
| Oct. 18, 2021 | Buffalo      | Rushing   | 76    |
| Sept. 9, 2019 | at Cleveland | Receiving | 75    |
| Dec. 3, 2017  | Houston      | Rushing   | 75    |
| Nov. 24, 2019 | Jacksonville | Rushing   | 74    |
| Oct. 16, 2017 | Indianapolis | Rushing   | 72    |
| Nov. 10, 2019 | Kansas City  | Rushing   | 68    |
| Dec. 31, 2017 | Jacksonville | Receiving | 66    |

# **RUSHING TDS OF 50+ YARDS**

Since he entered the NFL as a second-round draft pick in 2016, Derrick Henry has had a league-high 11 touchdown runs of at least 50

Chris Johnson (11) and DeMarco Murray (two) are the only other Tennessee players in the "Titans era" (1999-present) with more than one total rushing touchdown of at least 50 yards.

Most rushing touchdowns of 50 yards or more from 2016-2023:

| Player |                     | Rushing TDs |  |
|--------|---------------------|-------------|--|
| 1.     | Derrick Henry       | 11          |  |
| 2.     | Saquon Barkley      | 6           |  |
| 3.     | Nick Chubb          | 5           |  |
| 4.     | Kenyan Drake        | 4           |  |
|        | Christian McCaffrey | 4           |  |
|        | Jonathan Taylor     | 4           |  |
|        | Dalvin Cook         | 4           |  |
| 8.     | Isaiah Crowell      | 3           |  |
|        | Justin Fields       | 3           |  |
|        | Aaron Jones         | 3           |  |
|        | Tony Pollard        | 3           |  |
|        | Miles Sanders       | 3           |  |
|        |                     |             |  |

# **RUSHING YARDS SINCE WEEK 14 OF 2018**

Since Dec. 6, 2018, when Derrick Henry set a then-franchise record with 238 rushing yards in a game against Jacksonville, he has been the NFL's rushing leader. He is more than 1,000 yards ahead of any other player since that time.

NFL rushing yards leaders since Week 14 of 2018:

| Play | er                  | Rushing Yards |  |
|------|---------------------|---------------|--|
| 1.   | Derrick Henry       | 7,468         |  |
| 2.   | Nick Chubb          | 5,817         |  |
| 3.   | Dalvin Cook         | 5,524         |  |
| 4.   | Josh Jacobs         | 5,511         |  |
| 5.   | Ezekiel Elliott     | 4,928         |  |
| 6.   | Joe Mixon           | 4,618         |  |
| 7.   | Lamar Jackson       | 4,607         |  |
| 8.   | Christian McCaffrey | 4,460         |  |
| 9.   | Aaron Jones         | 4,439         |  |
| 10.  | David Montgomery    | 4,313         |  |

# **RUSHING IN THE FOURTH QUARTER**

Since 2017, running back Derrick Henry has accumulated more rushing yards in the fourth quarter than any other NFL running back, including a league-high 523 fourth-quarter rushing yards in 2020.

Most fourth-quarter rushing yards from 2017-2023:

| Play | /er             | Att | Yards | Avg | TD |
|------|-----------------|-----|-------|-----|----|
| 1.   | Derrick Henry   | 466 | 2,281 | 4.9 | 16 |
| 2.   | Nick Chubb      | 303 | 1,847 | 6.1 | 17 |
| 3.   | Ezekiel Elliott | 361 | 1,489 | 4.1 | 14 |
| 4.   | Kareem Hunt     | 326 | 1,446 | 4.4 | 15 |
| 5.   | Joe Mixon       | 341 | 1,283 | 3.8 | 14 |
| 6.   | Alvin Kamara    | 318 | 1,276 | 4.0 | 13 |
| 7.   | Dalvin Cook     | 284 | 1,235 | 4.3 | 11 |
| 8.   | Melvin Gordon   | 266 | 1,192 | 4.5 | 9  |
| 9.   | Kenyan Drake    | 243 | 1,159 | 4.8 | 11 |
| 10.  | Aaron Jones     | 224 | 1,112 | 5.0 | 7  |

## **ACTIVE RUSHING AVERAGE LEADERS BY RBs**

Among active NFL running backs, Derrick Henry ranks among the career leaders in rushing average (min. 750 career rushing attempts).

Best career rushing average among all active NFL running backs (minimum 750 career attempts):

| Pla | yer                 | Rushing Average |  |
|-----|---------------------|-----------------|--|
| 1.  | Nick Chubb          | 5.3             |  |
| 2.  | Aaron Jones         | 5.0             |  |
|     | Jonathan Taylor     | 5.0             |  |
| 4.  | Miles Sanders       | 4.8             |  |
| 5.  | Derrick Henry       | 4.7             |  |
|     | Christian McCaffrey | 4.7             |  |
| 7.  | Dalvin Cook         | 4.6             |  |
|     | Devin Singletary    | 4.6             |  |
| 9.  | Austin Ekeler       | 4.5             |  |
|     | Alvin Kamara        | 4.5             |  |
|     |                     |                 |  |



# FRANCHISE SINGLE-SEASON RUSHING

**Derrick Henry** recorded the top rushing season in franchise history with 2,027 rushing yards in 2020. He now owns three of the top six rushing seasons in franchise annals.

In 2019, Henry led the NFL with 1,540 yards, which is the fifth-best total for a single Titans/Oilers season. His 2022 total of 1,538 yards ranks sixth

Most rushing yards in a season, franchise history:

| Play | /er                  | Season | Att | Yds   | Avg | Long | TD |
|------|----------------------|--------|-----|-------|-----|------|----|
| 1.   | <b>Derrick Henry</b> | 2020   | 378 | 2,027 | 5.4 | 94t  | 17 |
| 2.   | Chris Johnson        | 2009   | 358 | 2,006 | 5.6 | 91   | 14 |
| 3.   | Earl Campbell        | 1980   | 373 | 1,934 | 5.2 | 55   | 13 |
| 4.   | Earl Campbell        | 1979   | 368 | 1,697 | 4.6 | 61   | 19 |
| 5.   | <b>Derrick Henry</b> | 2019   | 303 | 1,540 | 5.1 | 74   | 16 |
| 6.   | Derrick Henry        | 2022   | 349 | 1,538 | 4.4 | 56   | 13 |
| 7.   | Eddie George         | 2000   | 403 | 1,509 | 3.7 | 35   | 14 |
| 8.   | Earl Campbell        | 1978   | 302 | 1,450 | 4.8 | 81   | 13 |
| 9.   | Eddie George         | 1997   | 357 | 1,399 | 3.9 | 30   | 6  |
| 10.  | Earl Campbell        | 1981   | 361 | 1,376 | 3.8 | 43   | 10 |
|      |                      |        |     |       |     |      |    |

# FRANCHISE SINGLE-SEASON RUSHING TDs

**Derrick Henry's** 17 rushing touchdowns in 2020 gave him the second-highest single-season total in team history. Only **Earl Campbell**—with 19 rushing touchdowns in 1979—had more.

Most rushing touchdowns in a season, franchise history:

| Play | /er           | Season | Rushing TDs |
|------|---------------|--------|-------------|
| 1.   | Earl Campbell | 1979   | 19          |
| 2.   | Derrick Henry | 2020   | 17          |
| 3.   | Derrick Henry | 2019   | 16          |
| 4.   | LenDale White | 2008   | 15          |
| 5.   | Eddie George  | 2000   | 14          |
|      | Chris Johnson | 2009   | 14          |
| 7.   | Derrick Henry | 2022   | 13          |
|      | Earl Campbell | 1978   | 13          |
|      | Earl Campbell | 1980   | 13          |
| 10.  | Derrick Henry | 2018   | 12          |
|      | Earl Campbell | 1983   | 12          |
|      | Eddie George  | 2002   | 12          |
|      |               |        |             |

# **SINGLE-SEASON SCRIMMAGE YARDS**

**Derrick Henry** owns three of the top 10 seasons in franchise history in scrimmage yards production. His 2020 campaign in which he totaled 2,141 scrimmage yards ranks second for the franchise behind only **Chris Johnson's** NFL record-setting 2,509 yards in 2009. Henry's 1,936 scrimmage yards in 2022, including 1,538 rushing and 398 receiving yards, ranks fifth for the organization.

Most scrimmage yards in a season, franchise history:

|     |                  |        | Rusning | Receiving | Scrimmage |
|-----|------------------|--------|---------|-----------|-----------|
| Pla | yer              | Season | Yards   | Yards     | Yards     |
| 1.  | Chris Johnson    | 2009   | 2,006   | 503       | 2,509     |
| 2.  | Derrick Henry    | 2020   | 2,027   | 114       | 2,141     |
| 3.  | Earl Campbell    | 1980   | 1,934   | 47        | 1,981     |
| 4.  | Eddie George     | 2000   | 1,509   | 453       | 1,962     |
| 5.  | Derrick Henry    | 2022   | 1,538   | 398       | 1,936     |
| 6.  | Lorenzo White    | 1992   | 1,226   | 641       | 1,867     |
| 7.  | Earl Campbell    | 1979   | 1,697   | 94        | 1,791     |
| 8.  | Eddie George     | 1999   | 1,304   | 458       | 1,762     |
| 9.  | Derrick Henry    | 2019   | 1,540   | 206       | 1,746     |
|     | Charley Hennigan | 1961   | 0       | 1,746     | 1,746     |
|     |                  |        |         |           |           |



# SINGLE-GAME FRANCHISE RUSHING

On Jan. 3, 2021, **Derrick Henry** rushed for 250 yards to break his own franchise single-game record. He now owns six of the top nine single-game rushing totals in team annals.

Most rushing yards in a game, franchise history:

|      |               |          |                 | Rushing |  |
|------|---------------|----------|-----------------|---------|--|
| Play | yer           | Date     | Opponent        | Yards   |  |
| 1.   | Derrick Henry | 1/3/21   | at Houston      | 250     |  |
| 2.   | Derrick Henry | 12/6/18  | Jacksonville    | 238     |  |
| 3.   | Chris Johnson | 11/1/09  | Jacksonville    | 228     |  |
| 4.   | Derrick Henry | 10/30/22 | at Houston      | 219     |  |
| 5.   | Eddie George  | 8/31/97  | Oakland         | 216     |  |
|      | Billy Cannon  | 12/10/61 | at New York     | 216     |  |
| 7.   | Derrick Henry | 12/13/20 | at Jacksonville | 215     |  |
| 8.   | Derrick Henry | 10/18/20 | Houston         | 212     |  |
| 9.   | Derrick Henry | 12/29/19 | at Houston      | 211     |  |
| 10.  | Earl Campbell | 11/16/80 | at Chicago      | 203     |  |
|      | Earl Campbell | 10/19/80 | Tampa Bay       | 203     |  |
|      |               |          |                 |         |  |

# **2021 NFL RUSHING LEADERS**

Despite having not played from Week 9 to Week 18 due to injury, Titans running back **Derrick Henry** ranked ninth in the NFL in rushing in 2021 after taking the league's rushing crown for the 2019 and 2020 seasons.

Henry also tied for sixth place in the NFL in 2021 with 10 rushing touchdowns.

#### NFL rushing leaders in 2021:

|      | -               |                          |       | Rushing |
|------|-----------------|--------------------------|-------|---------|
| Play | /er             | Team                     | Games | Yards   |
| 1.   | Jonathan Taylor | Indianapolis Colts       | 17    | 1,811   |
| 2.   | Nick Chubb      | Cleveland Browns         | 14    | 1,259   |
| 3.   | Joe Mixon       | Cincinnati Bengals       | 16    | 1,205   |
| 4.   | Najee Harris    | Pittsburgh Steelers      | 17    | 1,200   |
| 5.   | Dalvin Cook     | Minnesota Vikings        | 13    | 1,159   |
| 6.   | Antonio Gibson  | Washington Football Team | 16    | 1,037   |
| 7.   | Ezekiel Elliott | Dallas Cowboys           | 17    | 1,002   |
| 8.   | Elijah Mitchell | San Francisco 49ers      | 11    | 963     |
| 9.   | Derrick Henry   | Tennessee Titans         | 8     | 937     |
| 10.  | Damien Harris   | New England Patriots     | 15    | 929     |

**GAME PREVIEW** 



# **2020 NFL RUSHING LEADERS**

2023 Regular Season Week 14: Titans at Dolphins

Titans running back Derrick Henry won the NFL's 2020 rushing title with 2,027 yards in 2020, outdistancing the next-closest competitor by 470 yards (1,557 by Dalvin Cook).

Henry became the first player to lead the NFL in rushing in consecutive seasons since LaDainian Tomlinson in 2006 and 2007. Since the 1970 AFL-NFL merger, Henry is the eighth different player to lead the league in rushing in back-to-back seasons. The list includes Tomlinson, O.J. Simpson (1972-73, 1975-76), Earl Campbell (1978-80), Eric Dickerson (1983-84), Emmitt Smith (1991-93), Barry Sanders (1996-97) and Edgerrin James (1999-2000).

#### NFL rushing <u>yardage</u> leaders in 2020:

| Play | yer              | Team                 | Rushing Yards |
|------|------------------|----------------------|---------------|
| 1.   | Derrick Henry    | Tennessee Titans     | 2,027         |
| 2.   | Dalvin Cook      | Minnesota Vikings    | 1,557         |
| 3.   | Jonathan Taylor  | Indianapolis Colts   | 1,169         |
| 4.   | Aaron Jones      | Green Bay Packers    | 1,104         |
| 5.   | James Robinson   | Jacksonville Jaguars | 1,070         |
|      | David Montgomery | Chicago Bears        | 1,070         |
| 7.   | Nick Chubb       | Cleveland Browns     | 1,067         |
| 8.   | Josh Jacobs      | Las Vegas Raiders    | 1,065         |
| 9.   | Lamar Jackson    | Baltimore Ravens     | 1,005         |
| 10.  | Melvin Gordon    | Denver Broncos       | 986           |

Henry also led the NFL with 17 rushing touchdowns in 2020. The total was tied for the second most in the NFL in a 10-year span (2011-20). In that time, only LeGarrette Blount (18 in 2016) had more than Henry, Todd Gurley (17 in 2018) and LeSean McCoy (17 in 2011).

#### NFL rushing touchdown leaders in 2020:

| Play | yer             | Team R                  | ushing TDs |
|------|-----------------|-------------------------|------------|
| 1.   | Derrick Henry   | Tennessee Titans        | 17         |
| 2.   | Alvin Kamara    | New Orleans Saints      | 16         |
|      | Dalvin Cook     | Minnesota Vikings       | 16         |
| 4.   | Josh Jacobs     | Las Vegas Raiders       | 12         |
|      | Cam Newton      | New England Patriots    | 12         |
|      | Nick Chubb      | Cleveland Browns        | 12         |
| 7.   | Jonathan Taylor | Indianapolis Colts      | 11         |
|      | Antonio Gibson  | Washington Football Tea | am 11      |
|      | Kyler Murray    | Arizona Cardinals       | 11         |
| 10.  | Kenyan Drake    | Arizona Cardinals       | 10         |

# THE 2,000-YARD CLUB

Derrick Henry was the eighth player in NFL history to reach the 2,000yard rushing mark in a season. His 2,027 yards rank fifth all-time.

#### All-time NFL single-season rushing leaders:

| Pla | ver             | Team              | Season | Rushing<br>Yards |
|-----|-----------------|-------------------|--------|------------------|
|     |                 |                   |        |                  |
| 1.  | Eric Dickerson  | Los Angeles Rams  | 1984   | 2,105            |
| 2.  | Adrian Peterson | Minnesota Vikings | 2012   | 2,097            |
|     |                 | · ·               |        |                  |
| 3.  | Jamal Lewis     | Baltimore Ravens  | 2003   | 2,066            |
| 4.  | Barry Sanders   | Detroit Lions     | 1997   | 2,053            |
| 5.  | Derrick Henry   | Tennessee Titans  | 2020   | 2,027            |
| 6.  | Terrell Davis   | Denver Broncos    | 1998   | 2,008            |
| 7.  | Chris Johnson   | Tennessee Titans  | 2009   | 2,006            |
| 8.  | O.J. Simpson    | Buffalo Bills     | 1973   | 2,003            |



# **DERRICK HENRY IN 2020**

- Led the NFL and set a franchise record with 2.027 rushing vards in 2020, becoming the eighth player in league annals to rush for at least 2,000 yards in a season. His 2,027 rushing yards gave him the fifth-highest total in NFL history behind Eric Dickerson's 2,105 (1984), Adrian Peterson's 2,097 (2012), Jamal Lewis' 2,066 (2003) and Barry Sanders' 2,053 (1997). Henry broke Chris Johnson's franchise mark of 2,006 rushing yards in 2009.
- Named the Associated Press NFL Offensive Player of the Year and was named to his second consecutive Pro Bowl. He won his second consecutive FedEx Ground Player of the Year Award and added firstteam AP All-Pro honors. Additionally, he earned first-team All-Pro honors from Pro Football Focus, Pro Football Writers of America and Sporting News and was the 101 Awards AFC Offensive Player of the
- Became the first player since LaDainian Tomlinson (2006-07) to lead the NFL in rushing yards in consecutive seasons. Henry previously led the league in 2019 with 1,540 rushing yards.
- Became the fifth all-time NFL player to lead the NFL in rushing yards, attempts and rushing touchdowns in consecutive seasons. It is a feat that had not been attained since Cleveland's Leroy Kelly did it from 1967 to 1968. The only other players to achieve it are Jim Brown (1958-59), Steve Van Buren (1947-49) and Bill Paschal (1943-44).
- Established a single-game franchise record with 250 rushing yards on Jan. 3 at Houston. He broke his own club record of 238 rushing yards, established against the Jacksonville Jaguars on Dec. 6, 2018. Henry's 250 rushing yards tied for the 13th-best single-game total in the NFL since 1948.
- Became the first player in NFL history with five career games with at least 200 rushing yards and two rushing touchdowns.
- Became the fourth player in NFL history with at least five career 200yard rushing games, joining O.J. Simpson (six), Adrian Peterson (six) and Tiki Barber (five).
- Set a career high with 17 rushing touchdowns in 2020, finishing with the second-best total in franchise history behind Earl Campbell's 19 rushing touchdowns in 1979.
- Finished the 2020 season with 1,221 rushing yards in road games, the most by any NFL running back since 1948. The previous high was held by Eric Dickerson, who had 1,087 rushing yards in road games for the Los Angeles Rams in 1984.
- Dating back to 2019, he had a streak of nine consecutive road games with at least 100 rushing yards, passing Chris Johnson (eight games from 2009-10) for the second-longest such streak in NFL history behind only Barry Sanders' 10-game road streak from 1996-97).
- Became the fifth player in NFL history with three 200-yard rushing games in a season, joining Earl Campbell (four in 1980), O.J. Simpson (1973), Tiki Barber (2005) and Jay Ajayi (2016).
- Became the first NFL player since LaDainian Tomlinson (2002-07) and the ninth player in NFL history to record at least three consecutive seasons in which he rushed for at least 1,000 yards and 12 touchdowns.
- Finished the season with 2,141 scrimmage yards (2,027 rushing and 114 receiving), which ranks second in franchise history behind Chris Johnson's 2,509 scrimmage yards in 2009.
- Registered 10 games in 2020 with at least 100 rushing yards to tie **Earl Campbell** (1980) for the third-most in franchise history. Only Campbell in 1979 (11) and Chris Johnson in 2009 (12) had more 100-yard rushing games in a Titans/Oilers season than Henry. Henry's 10 100-yard games in 2020 were the most in the NFL since Dallas running back DeMarco Murray had 12 in 2014.
- Became the NFL's first player to rush for at least 175 and two touchdowns four times in a season.
- Joined Terrell Davis (1997-98), Shaun Alexander (2004-05) and Larry Johnson (2005-06) as the only players in NFL history to rush for 1,500 yards and 15 touchdowns in two consecutive seasons.
- Established a streak of 20 consecutive games in the regular season and playoffs with at least 18 rushing attempts, the second-longest streak of its kind in the NFL since 1948. The only player with more consecutive 18-carry games in the regular season and postseason

Cowboys from 1995 to 1996.



was Emmitt Smith, whose streak was 23 games with the Dallas

- Became the first player in NFL history to produce more than one overtime touchdown run in a season. He joined LaDainian Tomlinson as the NFL's only players with multiple career touchdown runs in overtime. Tomlinson had three during his career.
- Joined Bo Jackson, Ahman Green, Chris Johnson and Lamar Miller as the only NFL players to record two career rushing touchdowns of at least 90 yards. Henry joined Miller (two 97-yard touchdown runs) as the only players to ever record multiple touchdown runs of at least 94

# 300 CARRIES/15 TOUCHDOWNS/5.0 AVG

Derrick Henry won the NFL's rushing title with 303 carries for 1,540 yards and 16 touchdowns in 2019. He followed in 2020 with 378 carries for 2,027 yards and 17 touchdowns.

He became the first player in NFL history to produce multiple seasons with a minimum of 300 rushing attempts, a rushing average of at least 5.0 yards per carry and a minimum of 15 rushing touchdowns

The only other players to do so once in their careers are **O.J. Simpson** (1975), Terrell Davis (1998), Priest Holmes (2002), Ahman Green (2003), Larry Johnson (2005), Shaun Alexander (2005), LaDainian Tomlinson (2016), Ezekiel Elliott (2016) and Dalvin Cook (2020).

Individual seasons in NFL history with a minimum of 300 rushing attempts, 15 rushing touchdowns and a 5.0 rushing average in a single season:

| <u>Player</u>       | Team        | Season | Att | Yards | Avg | <u>TD</u> |
|---------------------|-------------|--------|-----|-------|-----|-----------|
| Derrick Henry       | Tennessee   | 2020   | 378 | 2,027 | 5.4 | 17        |
| Dalvin Cook         | Minnesota   | 2020   | 312 | 1,557 | 5.0 | 16        |
| Derrick Henry       | Tennessee   | 2019   | 303 | 1,540 | 5.1 | 16        |
| Ezekiel Elliott     | Dallas      | 2016   | 322 | 1,631 | 5.1 | 15        |
| LaDainian Tomlinson | San Diego   | 2006   | 348 | 1,815 | 5.2 | 28        |
| Shaun Alexander     | Seattle     | 2005   | 370 | 1,880 | 5.1 | 27        |
| Larry Johnson       | Kansas City | 2005   | 336 | 1,750 | 5.2 | 20        |
| Ahman Green         | Green Bay   | 2003   | 355 | 1,883 | 5.3 | 15        |
| Priest Holmes       | Kansas City | 2002   | 313 | 1,615 | 5.2 | 21        |
| Terrell Davis       | Denver      | 1998   | 392 | 2,008 | 5.1 | 21        |
| O.J. Simpson        | Buffalo     | 1975   | 329 | 1,817 | 5.5 | 16        |
|                     |             |        |     |       |     |           |

# **CONSECUTIVE 100-YARD ROAD GAMES**

2023 Regular Season Week 14: Titans at Dolphins

Titans running back Derrick Henry recorded 149 rushing yards at Indianapolis on Dec. 1, 2019. Over the course of the next year, he registered at least 100 rushing yards in eight more consecutive regular season road games, increasing his streak to nine games before it ended with a 98-yard effort at Green Bay on Dec. 27, 2020.

In NFL history, Henry's streak is the second-longest continuous stretch of its kind. Detroit's Barry Sanders had 10 road games in a row with 100plus yards from 1996 to 1997.

Most consecutive road games with at least 100 rushing yards in NFL

| Play | er             | Team         | Dates                 | Games |
|------|----------------|--------------|-----------------------|-------|
| 1.   | Barry Sanders  | Detroit      | 11/24/1996-12/14/1997 | 10    |
| 2.   | Derrick Henry  | Tennessee    | 12/1/2019-12/13/2020  | 9     |
| 3.   | Chris Johnson  | Tennessee    | 10/18/2009-10/18/2010 | 8     |
| 4.   | Marcus Allen   | L.A. Raiders | 11/3/1985–9/14/1986   | 7     |
| 5.   | Arian Foster   | Houston      | 12/22/2011-11/22/2012 | 6     |
|      | Gerald Riggs   | Atlanta      | 10/13/1985-12/22/1985 | 6     |
|      | DeMarco Murray | Dallas       | 9/14/2014—12/4/2014   | 6     |

## FIVE CONSEC. TEAM GAMES WITH RUSHING TD

Derrick Henry recorded a streak in 2020 of at least one rushing touchdown in five consecutive team games. It was his second such streak in as many seasons and tied for the longest such streak in franchise history. DeMarco Murray (2016) and Earl Campbell (twice—1979 and 1983) are the only other franchise players with five consecutive team games with a rushing touchdown.

Most consecutive team games with a rushing touchdown, franchise history:

Consec. Team Games

| Pla | yer            | Season | with a Rushing TD |
|-----|----------------|--------|-------------------|
| 1.  | Derrick Henry  | 2020   | 5                 |
|     | Derrick Henry  | 2019   | 5                 |
|     | DeMarco Murray | 2016   | 5                 |
|     | Earl Campbell  | 1983   | 5                 |
|     | Earl Campbell  | 1979   | 5                 |
| 6.  | (eight tied)   |        | 4                 |

# **2019 NFL RUSHING LEADERS**

Titans running back Derrick Henry claimed the NFL's 2019 rushing title with 1,540 yards on 303 carries (5.1 avg.). The next-closest finisher was Cleveland's Nick Chubb, who had 1,494 rushing yards.

Henry joined Billy Cannon (AFL, 1961), Earl Campbell (1978-80) and Chris Johnson (2009) as the only running backs in franchise history to lead their respective leagues in rushing.

#### NFL rushing leaders in 2019:

| Play | yer                 | Team                 | Rushing Yards |
|------|---------------------|----------------------|---------------|
| 1.   | Derrick Henry       | Tennessee Titans     | 1,540         |
| 2.   | Nick Chubb          | Cleveland Browns     | 1,494         |
| 3.   | Christian McCaffrey | Carolina Panthers    | 1,387         |
| 4.   | Ezekiel Elliott     | Dallas Cowboys       | 1,357         |
| 5.   | Chris Carson        | Seattle Seahawks     | 1,230         |
| 6.   | Lamar Jackson       | Baltimore Ravens     | 1,206         |
| 7.   | Leonard Fournette   | Jacksonville Jaguars | 1,152         |
| 8.   | Josh Jacobs         | Oakland Raiders      | 1,150         |
| 9.   | Joe Mixon           | Cincinnati Bengals   | 1,137         |
| 10.  | Dalvin Cook         | Minnesota Vikings    | 1,135         |



# **2019 TOUCHDOWN LEADERS**

Titans running back **Derrick Henry** tied Green Bay's **Aaron Jones** for the NFL lead with 16 rushing touchdowns in 2019.

Additionally, Henry ranked third in the NFL with 18 total touchdowns behind Carolina's **Christian McCaffrey** and Jones, who each scored 19 total touchdowns.

#### NFL leaders in rushing touchdowns in 2019:

| Pla | yer                 | Team              | Rushing TDs |
|-----|---------------------|-------------------|-------------|
| 1.  | Derrick Henry       | Tennessee Titans  | 16          |
|     | Aaron Jones         | Green Bay Packers | 16          |
| 3.  | Christian McCaffrey | Carolina Panthers | 15          |
| 4.  | Dalvin Cook         | Minnesota Vikings | 13          |
| 5.  | Todd Gurley         | Los Angeles Rams  | 12          |
|     | Ezekiel Elliott     | Dallas Cowboys    | 12          |

#### NFL leaders in total touchdowns in 2019:

| Pla | yer                 | Team              | Total TDs |  |
|-----|---------------------|-------------------|-----------|--|
| 1.  | Christian McCaffrey | Carolina Panthers | 19        |  |
|     | Aaron Jones         | Green Bay Packers | 19        |  |
| 3.  | Derrick Henry       | Tennessee Titans  | 18        |  |
| 4.  | Mark Ingram         | Baltimore Ravens  | 15        |  |
| 5.  | Ezekiel Elliott     | Dallas Cowboys    | 14        |  |
|     | Todd Gurley         | Los Angeles Rams  | 14        |  |

#### 3 CONSEC. GAMES W/ 200 SCRIMMAGE YDS

From the final week of the 2019 regular season (Dec. 29 at Houston) through the Titans' first two playoff games (Jan. 4 at New England and Jan. 11 at Baltimore), **Derrick Henry** became the **first player in NFL history** to rush for at least 180 yards in three consecutive regular season or postseason games.

He also became only the third player since the 1970 NFL-AFL merger to have 200 scrimmage yards in three consecutive games. The other two players to accomplish the feat were Chicago Bears running back **Walter Payton** (1977) and Pittsburgh Steelers running back **Le'Veon Bell** (2014).

During the 2019 regular season and playoffs, Henry and Carolina Panthers running back **Christian McCaffrey** (two) were the only two players with multiple 200-yard scrimmage games. Together they accounted for five of the 14 such individual performances.

Most consecutive games with at least 200 scrimmage yards in the regular season and/or postseason, 1970–2022:

| Pla | yer            | Team       | Dates                       | Games |
|-----|----------------|------------|-----------------------------|-------|
| 1.  | Derrick Henry  | Tennessee  | Dec. 29, 2019-Jan. 11, 2020 | 3     |
|     | Le'Veon Bell   | Pittsburgh | Nov. 17-Dec. 7, 2014        | 3     |
|     | Walter Payton  | Chicago    | Nov. 13-Nov. 24, 1977       | 3     |
| 4.  | (several tied) |            |                             | 2     |

# **2018 NFL RUSHING LEADERS**

**Derrick Henry** recorded 215 carries in 2018 for 1,059 yards. He ranked second in the AFC in rushing yardage behind Cincinnati's **Joe Mixon** (1,168) and ranked seventh overall in the NFL.

#### NFL rushing leaders in 2018 (rushing yards):

| Play | er er               | Team                | Rushing Yards |
|------|---------------------|---------------------|---------------|
| 1.   | Ezekiel Elliott     | Dallas Cowboys      | 1,434         |
| 2.   | Saquon Barkley      | New York Giants     | 1,307         |
| 3.   | Todd Gurley         | Los Angeles Rams    | 1,251         |
| 4.   | Joe Mixon           | Cincinnati Bengals  | 1,168         |
| 5.   | Chris Carson        | Seattle Seahawks    | 1,151         |
| 6.   | Christian McCaffrey | Carolina Panthers   | 1,098         |
| 7.   | Derrick Henry       | Tennessee Titans    | 1,059         |
| 8.   | Adrian Peterson     | Washington Redskins | 1,042         |
| 9.   | Phillip Lindsay     | Denver Broncos      | 1,037         |
| 10.  | Nick Chubb          | Cleveland Browns    | 996           |

# **2018 RUSHING TOUCHDOWN LEADERS**

**Derrick Henry's** scored a career-high 12 rushing touchdowns in 2018. He tied for the third-highest rushing touchdown total in the NFL.

Henry became the first Titans player with 12 rushing touchdowns in a season since **Chris Johnson** had 14 rushing touchdowns in 2009.

### Most rushing touchdowns in 2018:

| Play | /er             | Team                 | Rushing TDs |
|------|-----------------|----------------------|-------------|
| 1.   | Todd Gurley     | Los Angeles Rams     | 17          |
| 2.   | Alvin Kamara    | New Orleans Saints   | 14          |
| 3.   | Derrick Henry   | Tennessee Titans     | 12          |
|      | James Conner    | Pittsburgh Steelers  | 12          |
| 5.   | Saquon Barkley  | New York Giants      | 11          |
| 6.   | Melvin Gordon   | Los Angeles Chargers | 10          |
| 7.   | Phillip Lindsay | Denver Broncos       | 9           |
|      | Chris Carson    | Seattle Seahawks     | 9           |
|      | Marlon Mack     | Indianapolis Colts   | 9           |
|      | Jordan Howard   | Chicago Bears        | 9           |

## **DECEMBER TO REMEMBER**

In five games in the month of December 2018, **Derrick Henry's** rushing totals included 97 carries for 625 yards and eight touchdowns. His 625 yards were the most by any NFL player in any calendar month in 2018.

Additionally, Henry authored one of only four calendar months for the franchise since 1970 in which a player rushed for at least 600 yards. **Chris Johnson** (800 rushing yards in November 2009) and **Earl Campbell** (633 in October 1980; 662 in November 1980) were the organization's only other players to accomplish the feat in that timespan.

Henry's December rushing totals included 40 yards against the New York Jets (Dec. 2), a franchise-record 238 yards against the Jacksonville Jaguars (Dec. 6), 170 yards at the New York Giants (Dec. 16), 84 yards against the Washington Redskins (Dec. 22) and 93 yards against the Indianapolis Colts (Dec. 30).

For his efforts, Henry was named AFC Offensive Player of the Month.

Titans/Oilers with 500 rushing yards in any calendar month from 1970-2021 (includes playoffs):

| Play | er             | Season | Month     | Rushing Yards |
|------|----------------|--------|-----------|---------------|
| 1.   | Chris Johnson  | 2009   | November  | 800           |
| 2.   | Earl Campbell  | 1980   | November  | 662           |
| 3.   | Earl Campbell  | 1980   | October   | 633           |
| 4.   | Derrick Henry  | 2018   | December  | 625           |
| 5.   | Derrick Henry  | 2020   | November  | 594           |
| 6.   | Derrick Henry  | 2021   | October   | 584           |
| 7.   | Earl Campbell  | 1979   | September | 569           |
| 8.   | Derrick Henry  | 2019   | December  | 549           |
| 9.   | Eddie George   | 2000   | October   | 548           |
| 10.  | Earl Campbell  | 1979   | November  | 534           |
| 11.  | Derrick Henry  | 2020   | December  | 520           |
| 12.  | DeMarco Murray | 2016   | October   | 511           |
| 13.  | Earl Campbell  | 1981   | October   | 510           |

# **RUSHING YARDS IN A TWO-GAME SPAN**

Following a franchise-record 238 rushing yards against the Jackson-ville Jaguars on Dec. 6, 2018, **Derrick Henry** then totaled 170 rushing yards at the New York Giants on Dec. 16 to give him a franchise record of 408 rushing yards in a two-game span.

The previous record of 405 rushing yards in two games was set by **Earl Campbell** in 1980, when Campbell posted 203 yards against Tampa Bay (Oct. 19) and 202 yards against Cincinnati (Oct. 26).

Most total rushing yards in two consecutive games, franchise history:

| Player               | Game 1          | Yds | Game 2           | Yds | Total |
|----------------------|-----------------|-----|------------------|-----|-------|
| <b>Derrick Henry</b> | 12/6/18 vs. Jax | 238 | 12/16/18 at NYG  | 170 | 408   |
| Earl Campbell        | 10/19/80 vs. TB | 203 | 10/26/80 vs. Cin | 202 | 405   |

# **RECORD-SETTING NIGHT**

On Dec. 6, 2018, Derrick Henry had one of the most memorable rushing performances in NFL history on Thursday Night Football. He rushed for a then-team-record 238 yards and four touchdowns (tied franchise record), including a 99-yard touchdown run.

#### WATCH: Highlights from Derrick Henry's performance on 12/6/18

Henry's 238 rushing yards set a new franchise record, breaking Chris Johnson's mark of 228 yards against the Jaguars on Nov. 1, 2009. It was the highest single-game rushing total in the NFL in 2018 and the league's highest total since Doug Martin's 251 rushing yards for the Tampa Bay Buccaneers against the Oakland Raiders on Nov. 4, 2012.

Henry later broke his own record with 250 rushing yard at Houston on Jan. 3, 2021 to take possession of five of the top eight single-game rushing totals in team annals.

#### Most rushing yards in a game, franchise history:

TennesseeTitans.com/Media

|      | 0,            | ,        | r               | ushing |
|------|---------------|----------|-----------------|--------|
| Play | yer           | Date     | Opponent        | Yards  |
| 1.   | Derrick Henry | 1/3/21   | at Houston      | 250    |
| 2.   | Derrick Henry | 12/6/18  | Jacksonville    | 238    |
| 3.   | Chris Johnson | 11/1/09  | Jacksonville    | 228    |
| 4.   | Eddie George  | 8/31/97  | Oakland         | 216    |
|      | Billy Cannon  | 12/10/61 | at New York     | 216    |
| 6.   | Derrick Henry | 12/13/20 | at Jacksonville | 215    |
| 7.   | Derrick Henry | 10/18/20 | Houston         | 212    |
| 8.   | Derrick Henry | 12/29/19 | at Houston      | 211    |
| 9.   | Earl Campbell | 11/16/80 | at Chicago      | 203    |
|      | Earl Campbell | 10/19/80 | Tampa Bay       | 203    |

In the second quarter, Henry took a handoff from Marcus Mariota inside his own one-yard line and raced 99 yards for a touchdown. It was the second 99-yard run in NFL history, tying Tony Dorsett's record-setting touchdown run for the Dallas Cowboys against the Minnesota Vikings on Jan. 3, 1983. It was also the team record, topping Johnson's 94-yard touchdown run against the New York Jets on Dec. 17, 2012. The only other runs in franchise history of at least 90 yards were Johnson's 91-yard rush against the Houston Texans on Sept. 20, 2009 and a 91-yarder by Sid Blanks against the Jets on Dec. 13, 1964.

Henry's 99-yard touchdown run tied for the longest scrimmage play in NFL history. It was the 15th such play, including his and Dorsett's runs and 13 passing plays. The last 99-yard scrimmage play before Henry's was New York Giants wide receiver Victor Cruz's 99-yard reception from Eli Manning against the New York Jets on Dec. 24, 2011.

#### Longest runs from scrimmage in NFL history:

|     |               |            |          |                | Rushing |
|-----|---------------|------------|----------|----------------|---------|
| Pla | yer           | Team       | Date     | Opponent       | Yards   |
| 1.  | Derrick Henry | Tennessee  | 12/6/18  | Jacksonville   | 99t     |
|     | Tony Dorsett  | Dallas     | 1/3/83   | Minnesota      | 99t     |
| 3.  | Ronald Jones  | Tampa Bay  | 11/15/20 | Carolina       | 98t     |
|     | Ahman Green   | Green Bay  | 12/28/03 | Denver         | 98t     |
| 5.  | Lamar Miller  | Houston    | 11/26/18 | Tennessee      | 97t     |
|     | Lamar Miller  | Miami      | 12/28/14 | N.Y. Jets      | 97t     |
|     | Andy Uram     | Green Bay  | 10/8/39  | Chi. Cardinals | 97t     |
|     | Bob Gage      | Pittsburgh | 12/4/49  | Chi. Bears     | 97t     |

Henry scored on a three-yard run in the first quarter, a 99-yard run in the second quarter, a 16-yard run in the third quarter, and finally a 54yard run in the third quarter. He tied the franchise record and became the third player in franchise history to rush for four touchdowns in a game, joining Earl Campbell (against Miami on Nov. 20, 1978) and Lorenzo White (against Cleveland on Dec. 9, 1990).

The only franchise player with more overall touchdowns in a game than Henry was Oilers running back Billy Cannon, who had five total touchdowns (three rushing, two receiving) at the New York Titans on Dec. 10, 1961. Henry became the first NFL player with four rushing touchdowns in a game since New England Patriots running back Jonas Gray at Indianapolis on Nov. 16, 2014.

Most rushing touchdowns in a game, franchise history:

|     |                |          |              | Rusning    |  |
|-----|----------------|----------|--------------|------------|--|
| Pla | yer            | Date     | Opponent     | Touchdowns |  |
| 1.  | Derrick Henry  | 12/6/18  | Jacksonville | 4          |  |
|     | Lorenzo White  | 12/9/90  | Cleveland    | 4          |  |
|     | Earl Campbell  | 11/20/78 | Miami        | 4          |  |
| 4.  | (several tied) |          |              | 3          |  |

Additionally, Henry's rushing performance against the Jaguars accomplished the following:

- > He became the ninth NFL player since 1975 with at least one 90-yard run and at least one 60-yard reception in his career. The others were Tony Dorsett, Garrison Hearst, Tiki Barber, Chris Johnson, Jamaal Charles, Herschel Walker, Warrick Dunn and Adrian Peterson.
- ➤ Henry became the seventh NFL player since the 1970 AFL-NFL merger with at least four rushing touchdowns and at least 200 rushing yards in a game, joining Clinton Portis, Barry Sanders, Doug Martin, Jonas Gray, Mike Anderson and Corey Dillon. Henry became the first to accomplish the feat in fewer than 20 carries (17).
- He matched former Titans running back Chris Johnson as the only players in NFL history with a rushing touchdown of at least 90 yards and a rushing touchdown of at least 50 yards in the same game. Johnson accomplished the feat against the Houston Texans on Sept. 20, 2009.
- > His 24 points tied for the fourth-highest single-game total in franchise history, trailing only Billy Cannon (30 on Dec. 10, 1961), Rob Bironas (26 on Oct. 21, 2007) and George Blanda (26 on Sept. 18, 1960). Earl Campbell (Nov. 20, 1978) and Lorenzo White (Dec. 9, 1990) also had 24 points on four touchdowns in a single game.
- ➤ His 238 rushing yards and four rushing touchdowns were each the most in any Thursday Night Football game in history.

# **RUSHING YARDS IN A SINGLE POSTSEASON**

Derrick Henry accumulated 446 rushing yards during the 2019 playoffs. He had 182 yards on 34 carries in the wild card round at New England, followed by 195 yards on 30 attempts in the divisional round at Baltimore. In the AFC championship game, he had 69 yards on 19 rushing attempts.

Henry's average of 148.7 rushing yards per game ranked fourth in NFL history for players with at least two games played. Only a trio of Pro Football Hall of Fame members-Denver Broncos running back Terrell Davis (156.0 in 1998), Los Angeles Raiders running back Marcus Allen (155.3 in 1983) and Washington Redskins running back John Riggins (152.5 in 1982) have averaged more rushing yards in a single postseason

In Titans/Oilers history, Eddie George established the previous record for average rushing yards in a single postseason during the 1999 playoffs. In four games, George carried the ball 108 times for 449 yards, or an average of 112.3 yards per contest.

#### Most rushing yards per game in a single NFL postseason (minimum two games):

|        |                 |              |        |       | Rush  | Per   |
|--------|-----------------|--------------|--------|-------|-------|-------|
| Player |                 | Team         | Season | Games | Yards | Game  |
| 1.     | Terrell Davis   | Denver       | 1998   | 3     | 468   | 156.0 |
| 2.     | Marcus Allen    | L.A. Raiders | 1983   | 3     | 466   | 155.3 |
| 3.     | John Riggins    | Washington   | 1982   | 4     | 610   | 152.5 |
| 4.     | Derrick Henry   | Tennessee    | 2019   | 3     | 446   | 148.7 |
| 5.     | Eric Dickerson  | L.A. Rams    | 1985   | 2     | 294   | 147.0 |
| 6.     | Terrell Davis   | Denver       | 1997   | 4     | 581   | 145.3 |
| 7.     | Arian Foster    | Houston      | 2011   | 2     | 285   | 142.5 |
| 8.     | Thurman Thomas  | Buffalo      | 1990   | 3     | 390   | 130.0 |
| 9.     | Brian Westbrook | Philadelphia | 2006   | 2     | 257   | 128.5 |
| 10.    | Fred Taylor     | Jacksonville | 1998   | 2     | 248   | 124.0 |

**GAME PREVIEW** 

George's 449 yards during the team's run to Super Bowl XXXIV also established the franchise benchmark for most total rushing yards in a single postseason. Henry came within three yards of the mark in one fewer game.

#### Most rushing yards in a single postseason, franchise history:

| Pla | yer                  | Season | Games | Rush Yards |  |
|-----|----------------------|--------|-------|------------|--|
| 1.  | Eddie George         | 1999   | 4     | 449        |  |
| 2.  | <b>Derrick Henry</b> | 2019   | 3     | 446        |  |
| 3.  | Earl Campbell        | 1978   | 3     | 264        |  |
| 4.  | Steve McNair         | 1999   | 4     | 209        |  |
| 5.  | Derrick Henry        | 2017   | 2     | 184        |  |

Henry's 2019 playoff rushing yardage total ranked sixth in NFL history. It was the most by any NFL player since George's 1999 postseason.

#### Most total rushing yards in a single NFL postseason:

|                |  |   |   | Rush  |   |
|----------------|--|---|---|---|---|
| yer            | Team   | Season  | Games   | Yards   |   |
| John Riggins   | Washington   | 1982  | 4   | 610   |   |
| Terrell Davis  | Denver   | 1997  | 4   | 581   |   |
| Terrell Davis  | Denver   | 1998  | 3   | 468   |   |
| Marcus Allen   | L.A. Raiders   | 1983  | 3   | 466   |   |
| Eddie George   | Tennessee  | 1999  | 4   | 449   |   |
| Derrick Henry  | Tennessee  | 2019  | 3   | 446   |   |
| Thurman Thomas | Buffalo  | 1990  | 3   | 390   |   |
| Natrone Means  | Jacksonville   | 1996  | 3   | 358   |   |
| Le'Veon Bell   | Pittsburgh   | 2016  | 3   | 357   |   |
| Freeman McNeil | N.Y. Jets  | 1982  | 3   | 349   |   |
|                | John Riggins Terrell Davis Terrell Davis Marcus Allen Eddie George Derrick Henry Thurman Thomas Natrone Means Le'Veon Bell | John Riggins Terrell Davis Denver Terrell Davis Marcus Allen Eddie George Derrick Henry Thurman Thomas Natrone Means Le'Veon Bell Venture Denver L.A. Raiders Tennessee Tennessee Buffalo Jacksonville Pittsburgh | John Riggins         Washington         1982           Terrell Davis         Denver         1997           Terrell Davis         Denver         1998           Marcus Allen         L.A. Raiders         1983           Eddie George         Tennessee         1999           Derrick Henry         Tennessee         2019           Thurman Thomas         Buffalo         1990           Natrone Means         Jacksonville         1996           Le'Veon Bell         Pittsburgh         2016 | John Riggins         Washington         1982         4           Terrell Davis         Denver         1997         4           Terrell Davis         Denver         1998         3           Marcus Allen         L.A. Raiders         1983         3           Eddie George         Tennessee         1999         4           Derrick Henry         Tennessee         2019         3           Thurman Thomas         Buffalo         1990         3           Natrone Means         Jacksonville         1996         3           Le'Veon Bell         Pittsburgh         2016         3 | yer         Team         Season         Games         Yards           John Riggins         Washington         1982         4         610           Terrell Davis         Denver         1997         4         581           Terrell Davis         Denver         1998         3         468           Marcus Allen         L.A. Raiders         1983         3         466           Eddie George         Tennessee         1999         4         449           Derrick Henry         Tennessee         2019         3         446           Thurman Thomas         Buffalo         1990         3         390           Natrone Means         Jacksonville         1996         3         358           Le'Veon Bell         Pittsburgh         2016         3         357 |

# FRANCHISE PLAYOFF RUSHING LEADERS

In the 2021 postseason, Derrick Henry increased his career playoff totals to 732 rushing yards on 156 attempts. He is second on the franchise's all-time postseason rushing list behind only **Eddie George** (776).

Henry is tied with Earl Campbell for third place on the franchise's alltime postseason leaderboard with four rushing touchdowns, trailing Steve McNair (six) and George (five).

#### Franchise career postseason rushing leaders:

| Play | yer                  | Games | Att | Yards | Avg | TD |  |
|------|----------------------|-------|-----|-------|-----|----|--|
| 1.   | Eddie George         | 9     | 206 | 776   | 3.8 | 5  |  |
| 2.   | <b>Derrick Henry</b> | 7     | 156 | 732   | 4.7 | 4  |  |
| 3.   | Earl Campbell        | 6     | 135 | 420   | 3.1 | 4  |  |
| 4.   | Steve McNair         | 9     | 54  | 349   | 6.5 | 6  |  |
| 5.   | Lorenzo White        | 7     | 76  | 264   | 3.5 | 1  |  |

# **RUSHING YARDS IN A TITANS PLAYOFF GAME**

On Jan. 4, 2020, Derrick Henry rushed for 182 yards and one touchdown on 34 attempts in a wild card playoff victory at New England. In doing so, he set a new franchise single-game postseason record for rushing yards in a game, surpassing Eddie George's 162 yards at Indianapolis on Jan. 16, 2000.

One week later, on Jan. 11, 2020, Henry broke his own record, going for 195 rushing yards on 30 carries at Baltimore.

Henry now owns two of the top three rushing games in franchise postseason history.

#### Most single-game rushing yards in franchise postseason history:

| Player |                      | Date     | Орр      | Att | Yds | Avg | TD |
|--------|----------------------|----------|----------|-----|-----|-----|----|
| 1.     | Derrick Henry        | 1/11/20  | at Bal   | 30  | 195 | 6.5 | 0  |
| 2.     | Derrick Henry        | 1/4/20   | at NE    | 34  | 182 | 5.4 | 1  |
| 3.     | Eddie George         | 1/16/00  | at Ind   | 26  | 162 | 6.2 | 1  |
| 4.     | <b>Derrick Henry</b> | 1/6/18   | at KC    | 23  | 156 | 6.8 | 1  |
| 5.     | Earl Campbell        | 12/31/78 | at NE    | 27  | 118 | 4.4 | 1  |
| 6.     | Eddie George         | 1/8/00   | Buf      | 29  | 106 | 3.7 | 0  |
| 7.     | Eddie George         | 1/30/00  | StL (SB) | 28  | 95  | 3.4 | 2  |

# **SCRIMMAGE YARDS IN A TITANS PLAYOFF GAME**

Derrick Henry's 182 rushing yards and 22 receiving yards in the team's wild card playoff victory at New England on Jan. 4, 2020 gave him a franchise-record 204 scrimmage yards.

Henry broke his own record of 191 scrimmage yards in a wild card playoff contest at Kansas City on Jan. 6, 2018 (156 rushing, 35 receiving).

On Jan. 11, 2020, one week after establishing the current record, Henry had 202 scrimmage yards (195 rushing, seven receiving) at Baltimore, giving him the three biggest scrimmage yards totals in franchise postseason history.

Prior to Henry, the organization record stood for 57 years. It was set on Jan. 1, 1961, when Billy Cannon had 178 scrimmage yards against the Los Angeles Chargers.

#### Most single-game scrimmage yards in franchise postseason history:

|     |               |          |        | Rush  | Rec   | Scrim |
|-----|---------------|----------|--------|-------|-------|-------|
| Pla | yer           | Date     | Орр    | Yards | Yards | Yards |
| 1.  | Derrick Henry | 1/4/20   | at NE  | 182   | 22    | 204   |
| 2.  | Derrick Henry | 1/11/20  | at Bal | 195   | 7     | 202   |
| 3.  | Derrick Henry | 1/6/18   | at KC  | 156   | 35    | 191   |
| 4.  | Billy Cannon  | 1/1/61   | LAC    | 50    | 128   | 178   |
| 5.  | Eddie George  | 1/16/00  | at Ind | 162   | 14    | 176   |
| 6.  | Eddie George  | 1/7/01   | Bal    | 91    | 52    | 143   |
| 7.  | Ernest Givins | 12/31/89 | at Pit | 0     | 136   | 136   |

# #32 • RB TYJAE SPEARS

5-11, 195, Rookie, Tulane Click for complete bio

2023 Regular Season Week 14: Titans at Dolphins

Running back Tyjae Spears was selected by the Titans in the third round (81st overall) of the 2023 NFL Draft.

Spears spent four years at Tulane (2019-22) prior to entering the NFL. He appeared in 33 games with 20 starts at running back for the Green Wave, totaling 2,910 yards and 31 touchdowns



on 427 carries with an additional 48 receptions for 564 yards and three scores. He ended his career as the school's all-time leader in yards per carry (6.8), tied for second in 100-yard rushing games (15), tied for third in rushing touchdowns (31), fourth in rushing yards per game (85.6) and sixth in rushing yards (2,910) and total touchdowns (34). yards per carry from 2019 to 2022 ranked second in the FBS behind only Alabama-Birmingham running back DeWayne McBride's 7.3-yard average (minimum 400 attempts).

As a junior in 2022, he started all 14 games for the Green Wave, totaling 1,581 yards and 19 touchdowns on 229 rushing attempts and adding 22 receptions for 256 yards and two touchdowns. He tied for the national lead with 21 total touchdowns and tied for third in the country with 19 rushing touchdowns, a total that ranked second in Tulane single-season history. His 1,581 rushing yards led the conference and made up the Green Wave's all-time second-highest single-season total. His nine 100-yard rushing games included eight consecutive such efforts to finish the season. He was named the American Athletic Conference Offensive Player of the Year and also earned first-team All-AAC honors. His efforts helped Tulane earn a 12-2 record and win an American Athletic Conference title.

He is a native of Ponchatoula, La.

#### 2023 Game Notes:

- > At New Orleans (9/10), rushed for 27 yards on three carries and added a one-vard reception in his NFL debut.
- > Against the Los Angeles Chargers (9/17), totaled 49 rushing yards on eight attempts and added six yards on a pair of receptions. His 14-yard run in overtime helped lead to the game-winning field goal.
- > At Cleveland (9/24), recorded a team-high four receptions for three yards and added four rushing attempts for six yards. He also registered his first career kickoff return for 21 yards.
- > Against Cincinnati (10/1), rushed for 40 yards on five attempts (8.0 avg.) and added 18 yards on three receptions. He also had a 16-yard kickoff return. In the second quarter, he rushed for a 22-yard gain, which led to a Titans touchdown two plays later.
- > At Indianapolis (10/8), totaled 34 yards and a touchdown on seven rushing attempts and added four receptions for 35 yards to give him



TennesseeTitans.com/Media

# a total of 69 scrimmage yards. In the third quarter, he scored his first NFL touchdown, rushing for a 19-yard score. In the second quarter, he converted a third-and-eight with a 14-yard reception. He added a 12-yard kickoff return.

- > Against Baltimore (10/15), took a short pass from Malik Willis in the fourth quarter and raced 48 yards to help set up a field goal. He added four rushing attempts for 15 yards.
- ➤ Against Atlanta (10/29), rushed for 27 yards on three carries and added three receptions for nine yards. He rushed for a 23-yard gain on an attempt in the fourth quarter. It was his longest rushing attempt through seven career games.
- > At Pittsburgh (11/2), totaled 18 yards on five rushing attempts, four receptions for four yards, and two kickoff returns for 46 yards. In the fourth quarter, he recorded a 29-yard kickoff return.
- > At Tampa Bay (11/12), totaled 60 scrimmage yards, which ranked second on the team. He rushed for 18 yards on five attempts and added a team-high four receptions for 42 yards. In the third quarter, he converted a third-and-four with a 15-yard reception and converted a third-and-two with a 13-yard catch.
- > At Jacksonville (11/19), totaled 14 rushing yards on four attempts, two receptions for 12 yards, and four kickoff returns for 81 yards (20.3 avg.).
- ➤ Against Carolina (11/26), returned two kickoffs for 54 yards, including a 33-yarder. He added six yards on two rushing attempts as well as one yard on a reception.
- > Against Indianapolis (12/3), rushed for 75 yards on 16 attempts and added four receptions for 13 yards. His attempts and yardage totals were the most through the first 12 games of his rookie season. On the first play of overtime, he rushed for a 19-yard gain to help set up a field goal. He added 40 total yards on a pair of kickoff returns.

#### Spears' 2023/Career Regular Season Statistics:

| Year | GP | GS | Att | Yds | Avg | Lg | TD | Rec | Yds | Avg | Lg | TD |
|------|----|----|-----|-----|-----|----|----|-----|-----|-----|----|----|
| 2023 |    |    |     |     |     |    |    |     |     |     |    |    |

#### Spears' Regular Season Single-Game Highs:

Rushing Attempts - 16 vs. Indianapolis (12/3/23)

Rushing Yards - 75 vs. Indianapolis (12/3/23)

**Long Rush -** 23 vs. Atlanta (10/29/23)

Rushing Touchdowns - 1 at Indianapolis (10/8/23)

Receptions - 4 (Five times, last vs. Indianapolis, 12/3/23)

Receiving Yards - 48 vs. Baltimore (10/15/23)

Long Reception - 48 vs. Baltimore (10/15/23)

Receiving Touchdowns - (none)

#### Spears' College Statistics (Tulane):

| Opears | pears conege statistics (Tulane). |    |     |       |     |     |    |     |     |      |     |    |
|--------|-----------------------------------|----|-----|-------|-----|-----|----|-----|-----|------|-----|----|
| Year   | GP                                | GS | Att | Yds   | Avg | Lg  | TD | Rec | Yds | Avg  | Lg  | TD |
| 2019   | 4                                 | 0  | 32  | 192   | 6.0 | 52t | 1  | 5   | 133 | 26.6 | 88t | 1  |
| 2020   | 3                                 | 3  | 37  | 274   | 7.4 | 42  | 2  | 2   | 30  | 15.0 | 16  | 0  |
| 2021   | 12                                | 3  | 129 | 863   | 6.7 | 69t | 9  | 19  | 145 | 7.6  | 44  | 0  |
| 2022   | 14                                | 14 | 229 | 1,581 | 6.9 | 75t | 19 | 22  | 256 | 11.6 | 30  | 2  |
| Totals | 33                                | 20 | 427 | 2 910 | 6.8 | 75t | 31 | 48  | 564 | 11 8 | 88t | 3  |

# **MORE TITANS RUNNING BACKS**

#### 36 - RB JULIUS CHESTNUT

#### 5-11, 228, 2nd Year, Sacred Heart

> Julius Chestnut was signed by the Titans as an undrafted free agent on May 13, 2022. He spent the first three games of his rookie season on the 53-man roster before being added to the practice squad on Oct. 4, 2022.



➤ In 2022, he appeared in six games as a rookie. He rushed for 12 yards on nine attempts and added

41 yards on three catches. He also ranked second on the team with 10 kickoff returns for 215 yards (21.5 avg.).

- ➤ In four seasons at Sacred Heart (2018-21), he saw action in 32 games and logged 593 carries for 3,467 yards (5.8 avg.) and 29 touchdowns. He added 28 receptions for 412 yards (14.7 avg.) and five scores, plus 10 kickoff returns for 108 yards and two punt returns for 10 yards.
- > As a senior in 2021, played in five games and posted 91 rushes for 542 yards (6.0 avg.) and three touchdowns.
- > As a junior in 2020, appeared in four games and rushed 93 times for 717 yards (7.7 avg.) and eight scores.
- > He is a native of Bowie, Md.

#### 2023 Game Notes:

- > Against the Los Angeles Chargers (9/17), led the team with two special teams tackles.
- At Cleveland (9/24), left the game with an injury during the first quarter.
- Placed on injured reserve on Sept. 26, 2023.



# TITANS TIGHT ENDS

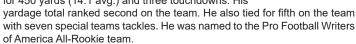
| No. | Name          | Ht  | Wt  | Exp | College          |
|-----|---------------|-----|-----|-----|------------------|
| 85  | Okonkwo, Chig | 6-3 | 238 | 2   | Maryland         |
| 86  | Rader, Kevin  | 6-4 | 250 | 3   | Youngstown State |
| 88  | Wesco, Trevon | 6-3 | 267 | 5   | West Virginia    |
| 81  | Whyle, Josh   | 6-7 | 248 | R   | Cincinnati       |
|     | •             |     |     |     |                  |

# #85 • TE CHIG OKONKWO

6-3, 238, 2nd Year, Maryland Click for complete bio

Tight end **Chig Okonkwo** (pronounced "CHIGG oh-KAHN-kwoh") is in his second NFL season in 2023. He was selected by the Titans in the fourth round (143rd overall) of the 2022 NFL Draft.

During his rookie season, he appeared in all 17 games with eight starts and totaled 32 receptions for 450 yards (14.1 avg.) and three touchdowns. His



Okonkwo's 450 receiving yards in 2022 established a new record for franchise rookie tight ends, surpassing **Ben Troupe's** 329 yards in 2004. Okonkwo tied **Chris Dressel** (32 receptions in 1983) for the third-best reception total among all Titans/Oilers rookie tight ends, trailing only **Bo Scaife** (37 in 2005) and Troupe (33 in 2004), and he became the second rookie tight end in franchise history with at least three touchdown catches, joining Dressel (four in 1983).

The Powder Springs, Ga., native appeared in 37 games with 20 starts over four seasons (2018-21) at Maryland and caught 77 passes for 717 yards and eight touchdowns. He added three carries for 72 yards and three touchdowns, including a career-long rush of 54 yards.

As a senior in 2021, he started all 13 games and posted career-high marks with 52 catches for 447 yards and a team-leading five touchdowns. His 52 receptions ranked second in Terrapins history for a single season by a tight end, behind only former Titans tight end **Frank Wycheck** (58 in 1990). Okonkwo's 447 receiving yards were the most by a Terps tight end in a season since **Vernon Davis** (871 in 2005).

He sat out the 2020 season with myocarditis due to COVID-19. Prior to then, he saw action in 12 games (four starts) as a freshman and 12 games (three starts) as a sophomore.

#### 2023 Game Notes:

- > Against the Los Angeles Chargers (9/17), tied for the team lead with four receptions for a total of 35 yards. He gained 20 yards on a reception during a third-quarter touchdown drive.
- > At Cleveland (9/24), totaled seven yards on three receptions.
- Against Cincinnati (10/1), caught three passes for 29 yards.
- > At Indianapolis (10/8), caught five passes for 33 yards. His five receptions gave him the second-highest total of his career.
- > Against Baltimore (10/15), totaled 18 yards on a pair of receptions.
- > Against Atlanta (10/29), tied for the team lead with four receptions and totaled 23 receiving yards. He took a handoff and rushed for four yards and a first down on third-and-one in the second quarter.
- > At Pittsburgh (11/2), totaled 28 yards on three receptions.
- > At Tampa Bay (11/12), totaled three receptions for 27 yards.
- ➤ At Jacksonville (11/19), caught one pass for six yards.
- > Against Carolina (11/26), tied for the team lead with four receptions and ranked second on the team with 45 receiving yards. In the first quarter, he caught a 25-yard pass from Will Levis to move the ball to the one-yard line, and the Titans scored a touchdown two plays later.
- > Against Indianapolis (12/3), finished second on the team with 62 receiving yards and ranked third on the squad with three receptions. His yardage total was the second-best number of his career. He helped set up a touchdown on the game's opening drive with a 39-yard reception. It was the fourth-longest reception of his career.

#### Okonkwo's Career Regular Season Statistics:

| Year   | Team | GP | GS | Rec | Yds | Avg  | Lg | TD |
|--------|------|----|----|-----|-----|------|----|----|
| 2022   | Ten  | 17 | 8  | 32  | 450 | 14.1 | 48 | 3  |
| 2023   | Ten  | 12 | 8  | 35  | 313 | 8.9  | 39 | 0  |
| Totals |      | 29 | 16 | 67  | 763 | 11.4 | 48 | 3  |

Okonkwo's Regular Season Single-Game Highs:

Receptions - 6 vs. Jacksonville (12/11/22)

Receiving Yards - 68 at Philadelphia (12/4/22)

Long Reception - 48 at Kansas City (11/6/22)

Receiving Touchdowns - 1 (Three times, last at Jacksonville, 1/7/23)

# NFL TIGHT ENDS IN 2022, WEEK 9-18

In 2022, Titans rookie **Chig Okonkwo** was one of the NFL's most productive tight ends during the second half of his rookie season. From Week 9 through the end of the season, his 398 receiving yards ranked fifth in the NFL behind only four veterans: **Travis Kelce** (785), **T.J. Hockenson** (519), **George Kittle** (446) and **Evan Engram** (436).

Most receiving yards among NFL tight ends in 2022 from Week 9 to Week 18:

| Play | /er            | Team                 | Rec | Yards | Avg  | Lg  | TD |
|------|----------------|----------------------|-----|-------|------|-----|----|
| 1.   | Travis Kelce   | Kansas City Chiefs   | 63  | 785   | 12.5 | 52  | 5  |
| 2.   | T.J. Hockenson | Minnesota Vikings    | 60  | 519   | 8.7  | 21  | 3  |
| 3.   | George Kittle  | San Francisco 49ers  | 32  | 446   | 13.9 | 54t | 9  |
| 4.   | Evan Engram    | Jacksonville Jaguars | 41  | 436   | 10.6 | 36  | 3  |
| 5.   | Chig Okonkwo   | Tennessee Titans     | 27  | 398   | 14.7 | 48  | 2  |
| 6.   | Cole Kmet      | Chicago Bears        | 36  | 385   | 10.7 | 50t | 6  |
| 7.   | Dalton Schultz | Dallas Cowboys       | 37  | 374   | 10.1 | 22  | 5  |
| 8.   | Pat Freiermuth | Pittsburgh Steelers  | 31  | 365   | 11.8 | 57  | 1  |
| 9.   | Dawson Knox    | Buffalo Bills        | 31  | 359   | 11.6 | 45  | 4  |
| 10.  | Mark Andrews   | Baltimore Ravens     | 31  | 359   | 11.6 | 36  | 0  |
|      |                |                      |     |       |      |     |    |

# **ROOKIE TIGHT ENDS IN 2022**

Chig Okonkwo was selected by the Titans in the fourth round of the 2022 NFL Draft. He was the 143rd overall pick and the 10th tight end selected in the draft. Nevertheless, he led all tight ends in his rookie class with 450 receiving yards. His 32 receptions ranked fourth within the group, while his three touchdown catches tied for the lead (Isaiah Likely and Jelani Woods).

Among rookies at all positions, Okonkwo's 450 receiving yards ranked eighth.

Most receiving yards by rookie tight ends in 2022:

|      | Draft Round       |      |           |     |       |      |    |  |  |  |
|------|-------------------|------|-----------|-----|-------|------|----|--|--|--|
| Play | /er               | Team | (Overall) | Rec | Yards | Avg  | TD |  |  |  |
| 1.   | Chig Okonkwo      | Ten  | 4 (143)   | 32  | 450   | 14.1 | 3  |  |  |  |
| 2.   | Greg Dulcich      | Den  | 3 (80)    | 33  | 411   | 12.5 | 2  |  |  |  |
| 3.   | Cade Otton        | TB   | 4 (106)   | 42  | 391   | 9.3  | 2  |  |  |  |
| 4.   | Isaiah Likely     | Bal  | 4 (139)   | 36  | 373   | 10.4 | 3  |  |  |  |
| 5.   | Jelani Woods      | Ind  | 3 (73)    | 25  | 312   | 12.5 | 3  |  |  |  |
| 6.   | Daniel Bellinger  | NYG  | 4 (112)   | 30  | 268   | 8.9  | 2  |  |  |  |
| 7.   | Trey McBride      | Ari  | 2 (55)    | 29  | 265   | 9.1  | 1  |  |  |  |
| 8.   | Jake Ferguson     | Dal  | 4 (129)   | 19  | 174   | 9.2  | 2  |  |  |  |
| 9.   | Connor Heyward    | Pit  | 6 (208)   | 12  | 151   | 12.6 | 1  |  |  |  |
| 10.  | Teagan Quitoriano | Hou  | 5 (170)   | 7   | 113   | 16.1 | 2  |  |  |  |
|      | James Mitchell    | Det  | 5 (177)   | 11  | 113   | 10.3 | 1  |  |  |  |



# FRANCHISE ROOKIE TIGHT ENDS

In 2022, **Chig Okonkwo** had one of the most productive seasons in franchise history by a rookie tight end. His 450 receiving yards established a new record for Titans/Oilers rookies at his position, while his 32 receptions tied for the third-best total among the organization's rookies at his position. The fourth-round pick from the University of Maryland also became the second Titans/Oilers rookie tight end with three or more touchdown receptions, joining **Chris Dressel**, who had four touchdown catches after entering the NFL in 1983.

Most receiving yards by a rookie tight end in franchise history:

| Pla | yer            | Rookie Year | Receiving Yards |  |
|-----|----------------|-------------|-----------------|--|
| 1.  | Chig Okonkwo   | 2022        | 450             |  |
| 2.  | Ben Troupe     | 2004        | 329             |  |
| 3.  | Chris Dressel  | 1983        | 316             |  |
| 4.  | Bo Scaife      | 2005        | 273             |  |
| 5.  | Willie Frazier | 1964        | 227             |  |

Most <u>receptions</u> by a rookie tight end in franchise history:

| Player |               | Rookie Year | Receptions |  |
|--------|---------------|-------------|------------|--|
| 1.     | Bo Scaife     | 2005        | 37         |  |
| 2.     | Ben Troupe    | 2004        | 33         |  |
| 3.     | Chig Okonkwo  | 2022        | 32         |  |
|        | Chris Dressel | 1983        | 32         |  |
| 5.     | Erron Kinney  | 2000        | 19         |  |

Most touchdown receptions by a rookie tight end in franchise history:

| Pla | yer            | Rookie Year | TD Receptions |  |
|-----|----------------|-------------|---------------|--|
| 1.  | Chris Dressel  | 1983        | 4             |  |
| 2.  | Chig Okonkwo   | 2022        | 3             |  |
| 3.  | Jonnu Smith    | 2017        | 2             |  |
|     | Bo Scaife      | 2005        | 2             |  |
|     | Willie Frazier | 1964        | 2             |  |

# **MORE TITANS TIGHT ENDS**

#### 86 - TE KEVIN RADER

#### 6-4, 250, 2nd Year, Youngstown State

- > Kevin Rader was signed from the practice squad to the 53-man roster on Oct. 4, 2022.
- ➤ Rader initially joined the Titans in 2022, signing to the practice squad on Sept. 1 and then to the 53-man roster on Sept. 22. During the 2022 season, he appeared in 14 games with two starts and ranked fourth on the team with nine special teams tackles.

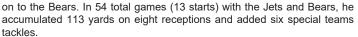


- ➤ Prior to joining the Titans, Rader appeared in seven career NFL games, all with the Pittsburgh Steelers. His totals included two receptions for eight yards and three special teams tackles.
- > In 2021, Rader registered six games played, one start and two receptions for eight yards with the Steelers.
- > After originally entering the NFL as an undrafted free agent with the Green Bay Packers in 2018, Rader spent the majority of 2019 and 2020 on the Steelers practice squad.
- > A native of Pittsburgh, Pa., Rader played 42 games for Youngstown State University, totaling 44 receptions for 601 yards and four touchdowns during his college career.

#### 88 - TE TREVON WESCO

#### 6-3, 267, 5th Year/1st with Titans, West Virginia

- > Trevon Wesco (name pronounced "tray-VON WESK-oh") was signed by the Titans as an unrestricted free agent on March 31, 2023.
- > Joined the Titans after one season with the Chicago Bears.
- > After he was selected by the New York Jets in the fourth round (121st overall) of the 2019 NFL Draft, he spent three seasons with the Jets before moving



- ➤ Prior to the 2022 season, Wesco was acquired by the Bears off waivers from the Jets. He saw action in 14 games with one start for Chicago, catching two passes for 26 yards and adding a special teams stop. He also caught a pass for a two-point conversion.
- ➤ Wesco played three seasons at West Virginia University (2016-18) after transferring from Lackawanna College (2014-15). At West Virginia, he appeared in 35 games, totaling 28 receptions for 373 yards and two touchdowns. He was a first-team All-Big 12 selection as a senior after registering 26 catches for 366 yards and a score.
- He is a native of Martinsburg, W.Va.

#### 2023 Game Notes:

- > At New Orleans (9/10), started in his Titans debut.
- ➤ At Indianapolis (10/8), kept a drive alive with a 21-yard reception to convert a third-and-one during the team's opening possession, leading to a field goal. The catch, which was his first of the season, was his longest reception since a 23-yarder as a member of the Chicago Bears at the New York Giants on Oct. 2, 2022.

# 81 - TE JOSH WHYLE

#### 6-7, 248, Rookie, Cincinnati

- > Josh Whyle (last name pronounced "WHY-lee") was selected by the Titans in the fifth round (147th overall) of the 2023 NFL Draft.
- ➤ In five seasons at Cincinnati (2018-22), Whyle appeared in 52 games with 20 starts and tallied 88 receptions for 1,062 yards with 15 touchdowns with all but two catches coming in his final three seasons. He set the Cincinnati school record for career



- touchdown receptions by a tight end (15), breaking Brent Celek's mark.
- > As a senior in 2022, he appeared in 12 games with 10 starts and collected All-AAC first-team honors. As a team captain, he hauled in 32 passes for 326 yards with three touchdowns.
- > As a junior in 2021, he played in 14 games with eight starts and earned All-AAC honorable mention accolades. He finished second on the squad with six touchdowns to go along with his 332 receiving yards on 26 catches. He scored five touchdowns in four weeks from Oct. 23 to Nov. 12.
- > He is a native of Cincinnati, Ohio.

#### 2023 Game Notes:

- > At New Orleans (9/10), made his NFL debut.
- > Against Cincinnati (10/1), totaled two receptions for 26 yards and a touchdown. In the second quarter, he gained 24 yards on his first career reception on a pass from Ryan Tannehill to set up a Titans touchdown on the ensuing snap. With 10 seconds remaining in the first half, he scored his first career touchdown on a two-yard toss from running back Derrick Henry.
- > At Indianapolis (10/8), logged his first career start and caught one pass for seven yards. He added a special teams tackle.
- > Against Atlanta (10/29), he was inactive with a concussion.
- > Against Indianapolis (12/3), he contributed to a touchdown drive in the third quarter with a 16-yard reception.



# **TITANS** WIDE RECEIVERS

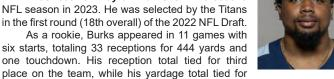
| No. | Name                   | Ht   | Wt  | Exp | College          |
|-----|------------------------|------|-----|-----|------------------|
| 16  | Burks, Treylon         | 6-2  | 225 | 2   | Arkansas         |
| 14  | Dowell, Colton         | 6-3  | 212 | R   | Tennessee-Martin |
| 10  | Hopkins, DeAndre       | 6-1  | 212 | 11  | Clemson          |
| 5   | Jackson, Kearis (IR)   | 5-11 | 196 | R   | Georgia          |
| 11  | Moore, Chris           | 6-1  | 200 | 8   | Cincinnati       |
| 18  | Philips, Kyle          | 5-11 | 189 | 2   | UCLA             |
| 15  | Westbrook-Ikhine, Nick | 6-2  | 211 | 4   | Indiana          |

## #16 • WR TREYLON BURKS

6-2, 225, 2nd Year, Arkansas Click for complete bio

Wide receiver Treylon Burks is in his second NFL season in 2023. He was selected by the Titans

in the first round (18th overall) of the 2022 NFL Draft. As a rookie, Burks appeared in 11 games with six starts, totaling 33 receptions for 444 yards and one touchdown. His reception total tied for third



third on the squad. Among NFL rookies in 2022, Burks' 444 receiving yards ranked ninth.

In three seasons (2019-21) at the University of Arkansas, Burks appeared in 32 career games with 30 starts. He totaled 146 receptions for 2,399 yards and 18 touchdowns to go along with 32 rushing attempts for 222 vards and one score. He returned 13 punts for 134 vards (10.3-vard average) and returned 11 kickoff returns for 226 yards (20.5 avg.).

At the conclusion of his collegiate career, he ranked sixth in Razorbacks history in career receptions and receiving yards, and his touchdown reception total tied for fifth all-time. He set an Arkansas record with 10 career 100-yard receiving games, including a school-record six 100yard receiving performances in his final year.

Burks earned All-SEC honors in each of his three seasons: in 2019, second-team All-SEC as a returner and All-Freshman as a receiver; secondteam All-SEC in 2020; and first-team All-SEC in 2021.

The Warren, Ark., native was drafted with the highest pick of any Arkansas player since **Darren McFadden** was taken fourth overall in 2008. and Burks was the first Arkansas wide receiver to be selected in the first round since Matt Jones was taken 21st overall by Jacksonville in 2006.

As a junior in 2021, Burks was named first-team All-SEC after totaling 66 receptions (seventh in the SEC) for 1,104 yards (fourth) and 11 touchdowns (fourth). His 92.0 receiving yards per game ranked third in the SEC behind only Jameson Williams (104.8) and Wan'Dale Robinson



(102.6).

2023 Regular Season Week 14: Titans at Dolphins

As a sophomore in 2020, he was named second-team All-SEC after contributing 51 receptions for 820 yards and seven touchdowns. His 91.1 receiving yards per game ranked third in the SEC behind only Elijah Moore (149.1) and **DeVonta Smith** (142.8).

#### 2023 Game Notes:

- > At New Orleans (9/10), caught two passes for 18 yards and rushed once for nine yards.
- > Against the Los Angeles Chargers (9/17), led the offense with 76 receiving yards on three catches. He registered a career-long 70-yard catch in the second quarter, leading to a touchdown two plays later. It was the team's longest reception since a 75-yard touchdown catch by Corey Davis against Detroit on Dec. 20, 2020.
- > At Cleveland (9/24), caught one pass for five yards and forced a 26-yard pass interference penalty in the second quarter.
- Against Cincinnati (10/1), at Indianapolis (10/8) and against Baltimore (10/15), he was inactive with a knee injury.
- > Against Atlanta (10/29), returned to the lineup but did not record a
- > At Pittsburgh (11/2), posted two receptions for 23 yards before leaving the game late in the fourth quarter with an injury. In the fourth quarter, he caught a 21-yard pass from Will Levis from the Titans' eight-yard line.
- > At Tampa Bay (11/12), at Jacksonville (11/19) and against Carolina (11/26), he was inactive with a concussion.
- Against Indianapolis (12/3), he returned after missing three games.

#### **Burks' Career Regular Season Statistics:**

| Year   | Team | GP | GS | Rec | Yds | Avg  | Lg | TD |
|--------|------|----|----|-----|-----|------|----|----|
| 2022   | Ten  | 11 | 6  | 33  | 444 | 13.5 | 51 | 1  |
| 2023   | Ten  | 6  | 5  | 8   | 122 | 15.3 | 70 | 0  |
| Totals |      | 17 | 11 | 41  | 566 | 13.8 | 70 | 1  |

Burks' Regular Season Single-Game Highs:

Receptions - 7 at Green Bay (11/17/22)

Receiving Yards - 111 at Green Bay (11/17/22)

Long Reception - 70 vs. Los Angeles Chargers (9/17/23)

Receiving Touchdowns - 1 at Philadelphia (12/4/22)

## **#10 • WR DeANDRE HOPKINS**

6-1, 212, 11th Year/1st with Titans, Clemson Click for complete bio

Wide receiver **DeAndre Hopkins** is in his 11th NFL season and his first campaign with the Titans in 2023. He was signed by the team prior to training

Hopkins entered the league as the 27th overall pick in the 2013 NFL Draft out of Clemson and spent his first seven seasons with the Houston Texans before being traded to the Arizona Cardinals in 2020.



In his first 10 seasons, Hopkins established himself as one of the premier receivers in NFL history. During that 10-year period, he ranked first in receptions (853), first in first-down receptions (594), second in receiving yards (11,298), fourth in receiving touchdowns (71), and first in receptions of 25-plus yards (102).

From 2013 through 2022, Hopkins surpassed 100 receptions four times, had six seasons reaching 1,000 receiving yards, recorded three seasons with at least 10 touchdowns, and posted 100 or more receiving yards in a game 40 times.

He has been named to five Pro Bowls (2015, 2017-20) and received AP All-Pro honors four times—first-team All-Pro from 2017 to 2019 and second-team All-Pro in 2020.

Through 2022, he had at least one reception in all 145 career games he played during the regular season. That represents the longest active streak in the NFL at the conclusion of 2022 and the fourth-longest streak in the Super Bowl era to begin a career. Hopkins was the only NFL player to have 100-plus receptions every season between 2018-20.

During the 2022 campaign with the Cardinals, Hopkins finished with a team-high 64 receptions for 717 yards (second on the team) and three touchdowns despite being limited to nine contests. His average of 7.1 receptions per game ranked fourth in the NFL among all players. His three games with 10-plus receptions matched the second most in franchise annals behind Larry Fitzgerald's four such performances in 2017.

TennesseeTitans.com/Media

At the conclusion of his tenure with the Texans (2013-19), Hopkins owned several franchise records, including franchise marks for career receiving average (13.6), receptions in a season (115 in 2018; tied Andre Johnson, 2008), receiving touchdowns in a season (13 in 2017) and receiving first downs in a season (83 in 2015). When he left Houston, he ranked second on the franchise's all-time career charts in receptions (632), receiving yards (8,602) and touchdown catches (54), trailing only **Andre Johnson** in each category.

The Central, S.C., native appeared in 39 games with 32 starts over three seasons (2010-12) at Clemson and totaled 206 receptions for 3,020 yards and 27 touchdowns. He left Clemson ranked first in school history in receiving yards, first in receiving touchdowns, first in 100-yard receiving games (12) and second in receptions. As a junior (2012), he led the team with 82 receptions for 1,405 yards and 18 touchdowns.

#### 2023 Game Notes:

- > At New Orleans (9/10), made his Titans debut and led the team with seven receptions for 65 yards, including a 16-yard catch to convert a third-and-10 in the fourth quarter. He was the first Titans player with seven receptions in a contest since Treylon Burks (seven) at Green Bay on Nov. 17, 2022
- > Against the Los Angeles Chargers (9/17), tied for the team lead with four receptions and ranked third on the squad with 40 receiving yards. In the fourth quarter, he helped set up a go-ahead touchdown with a 14-yard catch to convert a third down. In overtime, he helped set up the game-winning field goal with another 14-yard grab.
- > At Cleveland (9/24), totaled a team-best 48 receiving yards on three receptions. All three of his receptions resulted in first downs, including a 26-yarder in the second quarter.
- > Against Cincinnati (10/1), registered a team-high 63 receiving yards on four receptions. In the second quarter, he caught a 38-yard pass from Ryan Tannehill to convert a third down, leading to a Titans touchdown two plays later.
- > At Indianapolis (10/8), appeared in his 150th career game (regular season) and led the Titans with eight receptions and 140 receiving yards, averaging 17.5 yards per catch. In the third quarter, he recorded catches of 16 yards and 36 yards on consecutive plays, leading to a Titans touchdown on the following play. He hauled in a 20-yard pass later in the third quarter during a drive that ended in a field goal, and he caught a 25-yard pass in the fourth quarter. He registered his 40th career 100-yard receiving game, his first as a member of the Titans, and his first since Oct. 30, 2022 at Minnesota as a member of the Arizona Cardinals. It was the Titans' first individual 100yard receiving effort since Treylon Burks had 111 yards at Green Bay on Nov. 17, 2022, and Hopkins' 140 yards were the most by any Titans player in a game since A.J. Brown's 145 yards against the San Francisco 49ers on Dec. 23, 2021. Hopkins' eight receptions were his most in a game since a nine-catch effort against the San Francisco 49ers on Nov. 21, 2022 as a member of the Arizona Cardinals. It was the Titans' highest single-game total since A.J. Brown's 11 receptions against the 49ers on Dec. 23, 2021. Concluding the game with career totals of 879 receptions for 11,654 yards and 71 touchdowns, Hopkins recorded the fifth-highest total of receptions in a player's first 150 career games in NFL history. The only players to catch



more passes in their first 150 games were Antonio Brown (928 receptions in 146 games), Marvin Harrison (907), Andre Johnson (900) and Julio Jones (890). He became the fourth player in NFL history with at least one catch in each of his first 150 games, joining Marvin Harrison (190 consecutive games), Keyshawn Johnson (167) and Marshall Faulk (158).

- > Against Baltimore (10/15), caught one pass for 20 yards.
- ➤ Against Atlanta (10/29), led the team with 128 receiving yards and three touchdowns on four catches (32.0 avg.). It was his first career game with at least 100 receiving yards and three touchdown receptions. He logged his 13th career game with at least two touchdown receptions and his second career game with three touchdown receptions (Oct. 8, 2017 vs. Kansas City). It was his 41st career 100-yard receiving game and his second as a member of the Titans. In the first quarter, he caught his first touchdown as a member of the Titans on a 47-yard pass from Will Levis. It was Levis' first career touchdown pass, and Hopkins became the third player in NFL history to catch the first career touchdown pass of four different players, joining Marvin Harrison and Joey Galloway. He added a 16-yard touchdown reception in the second quarter and a 61-yard touchdown catch in the third quarter. The latter tied for the fourth-longest reception of his career.
- ➤ At Pittsburgh (11/2), tied for the team lead with four receptions for 60 yards. He added a five-yard rushing attempt. In the first quarter, he converted a first-and-23 with a 29-yard reception. His 546 receiving yards ranked third for the franchise in its "Titans era" (1999 to present) for a player in the team's first eight games of a season, trailing only Derrick Mason's 599 yards in 2004 and Mason's 592 yards in 2003.
- ➤ At Tampa Bay (11/12), totaled three receptions for 27 yards, including a 15-yard reception on the first offensive play of the game.
- > At Jacksonville (11/19), led the team with four receptions and 59 receiving yards, including a touchdown. On the final play of the third quarter, he caught a 43-yard touchdown pass from Will Levis. He became the 40th player in NFL history with 75 or more touchdown catches.
- > Against Carolina (11/26), led the team with 49 receiving yards and tied for third on the team with three receptions, including a pair of 19-yard grabs. He had a 19-yard reception on the first offensive play of the game.
- > Against Indianapolis (12/3), led the team with five receptions and 75 yards, including a touchdown. In the second quarter, he gained 27 yards on his 900th career reception, setting up a touchdown on the ensuing play. He became the 25th player in NFL history to reach 900 career receptions. Later in the second quarter, he caught an 18-yard pass from Will Levis to become the 29th player in NFL history to reach the 12,000-yard career receiving mark. In the fourth quarter, he scored on a three-yard reception to secure his eighth career season with at least five touchdown catches. He became the fifth NFL player to record 900 receptions (903), 12,000 receiving yards (12,072) and 75 receiving touchdowns (76) within his first 11 seasons, joining Marvin Harrison, Jerry Rice, Brandon Marshall and Larry Fitzgerald. He became the 17th all-time player and the only active player to hit all three numbers within a career, regardless of number of seasons accumulated. He also extended his active streak to 157 consecutive games with a reception—every game he has played since he entered the NFL. It is the longest active streak in the NFL. Hopkins' streak is the fourth-longest in NFL history to begin a career behind only Harrison (190 consecutive games), Keyshawn Johnson (167) and Marshall Faulk (158). At 31 years and 180 days old, he became the fourth-youngest player in NFL history to reach 12,000 career receiving yards, trailing only Randy Moss (30 years and 306 days), Julio Jones (30 years and 317 days) and Fitzgerald (31 years and 77 days). In his 157th career game, he tied Marshall (157) as the fifth-fastest player in NFL history to reach 900 career receptions. Only Antonio Brown (143), Harrison (149), Andre Johnson (150) and Jones (153) reached the mark in fewer games.

#### Hopkins' Career Regular Season Statistics:

| Year   | Team | GP  | GS  | Rec | Yds    | Avg  | Lg  | TD |
|--------|------|-----|-----|-----|--------|------|-----|----|
| 2013   | Hou  | 16  | 16  | 52  | 802    | 15.4 | 66  | 2  |
| 2014   | Hou  | 16  | 16  | 76  | 1,210  | 15.9 | 76t | 6  |
| 2015   | Hou  | 16  | 16  | 111 | 1,521  | 13.7 | 61t | 11 |
| 2016   | Hou  | 16  | 16  | 78  | 954    | 12.2 | 51  | 4  |
| 2017   | Hou  | 15  | 15  | 96  | 1,378  | 14.4 | 72t | 13 |
| 2018   | Hou  | 16  | 16  | 115 | 1,572  | 13.7 | 49t | 11 |
| 2019   | Hou  | 15  | 15  | 104 | 1,165  | 11.2 | 43t | 7  |
| 2020   | Ari  | 16  | 16  | 115 | 1,407  | 12.2 | 60  | 6  |
| 2021   | Ari  | 10  | 10  | 42  | 572    | 13.6 | 55  | 8  |
| 2022   | Ari  | 9   | 9   | 64  | 717    | 11.2 | 33t | 3  |
| 2023   | Ten  | 12  | 12  | 50  | 774    | 15.5 | 61t | 5  |
| Totals |      | 157 | 157 | 903 | 12,072 | 13.4 | 76t | 76 |

| Hopkin  | s' Caree | r <u>Posts</u> | <u>seasor</u> | <u>ı</u> Statisi | tics: |      |    |    |
|---------|----------|----------------|---------------|------------------|-------|------|----|----|
| Year    | Team     | GP             | GS            | Rec              | Yds   | Avg  | Lg | TD |
| 2015    | Hou      | 1              | 1             | 6                | 69    | 11.5 | 17 | 0  |
| 2016    | Hou      | 2              | 2             | 11               | 132   | 12.0 | 38 | 1  |
| 2018    | Hou      | 1              | 1             | 5                | 37    | 7.4  | 13 | 0  |
| 2019    | Hou      | 2              | 2             | 15               | 208   | 13.9 | 41 | 0  |
| Playoff | Totals   | 6              | 6             | 37               | 446   | 12.1 | 41 | 1  |

Hopkins' Regular Season Single-Game Highs:

Receptions - 14 at San Francisco (9/13/20)
Receiving Yards - 238 vs. Tennessee (11/30/14)
Long Reception - 76t vs. Washington (9/7/14)
Touchdowns - 3 (Twice, last vs. Atlanta, 10/29/23)

Hopkins' Playoff Single-Game Highs: Receptions - 9 at Kansas City (1/12/20) Receiving Yards - 118 at Kansas City (1/12/20) Long Reception - 41 vs. Buffalo (1/4/20) Touchdowns - 1 vs. Oakland (1/7/17)

# **NFL LEADERS SINCE 2013**

Since entering the NFL as a first-round pick in 2013, Titans wide receiver **DeAndre Hopkins** ranks among the league leaders in several receiving categories.

#### Most receptions since 2013:

| Player |                        | Current/Last Team    | Receptions |
|--------|------------------------|----------------------|------------|
| 1.     | <b>DeAndre Hopkins</b> | Tennessee Titans     | 903        |
| 2.     | Keenan Allen           | Los Angeles Chargers | 898        |
| 3.     | Travis Kelce           | Kansas City Chiefs   | 888        |
| 4.     | Davante Adams          | Las Vegas Raiders    | 838        |
| 5.     | Stefon Diggs           | Buffalo Bills        | 786        |
| 6.     | Antonio Brown          | Tampa Bay Buccaneers | 777        |
| 7.     | Julio Jones            | Philadelphia Eagles  | 775        |
| 8.     | Mike Evans             | Tampa Bay Buccaneers | 744        |
| 9.     | Jarvis Landry          | New Orleans Saints   | 713        |
| 10.    | Zach Ertz              | Arizona Cardinals    | 709        |

#### Most receiving yards since 2013:

| Player         |  | Current/Last Team                                       | Receiving Yards          |
|----------------|--|---|--------------------------|
| 1.             | DeAndre Hopkins                              | Tennessee Titans  | 12,072                   |
| 2.             | Julio Jones                                  | Philadelphia Eagles                                     | 11,488                   |
| 3.             | Mike Evans                                   | Tampa Bay Buccaneers                                    | 11,437                   |
| 4.             | Travis Kelce                                 | Kansas City Chiefs                                      | 11,157                   |
| 5.             | Keenan Allen                                 | Los Angeles Chargers                                    | 10,462                   |
| 6.             | Davante Adams                                | Las Vegas Raiders                                       | 10,451                   |
| 7.             | Antonio Brown                                | Tampa Bay Buccaneers                                    | 10,229                   |
| 8.             | Tyreek Hill                                  | Miami Dolphins  | 9,821                    |
| 9.             | Stefon Diggs                                 | Buffalo Bills   | 9,781                    |
| 10.            | Brandin Cooks                                | Dallas Cowboys  | 9,113                    |
| 7.<br>8.<br>9. | Antonio Brown<br>Tyreek Hill<br>Stefon Diggs | Tampa Bay Buccaneers<br>Miami Dolphins<br>Buffalo Bills | 10,229<br>9,821<br>9,781 |

# Most receiving touchdowns since 2013:

| Play | yer                    | Current/Last Team    | Receiving TDs |  |
|------|------------------------|----------------------|---------------|--|
| 1.   | Mike Evans             | Tampa Bay Buccaneers | 91            |  |
|      | Davante Adams          | Las Vegas Raiders    | 91            |  |
| 3.   | <b>DeAndre Hopkins</b> | Tennessee Titans     | 76            |  |
|      | Antonio Brown          | Tampa Bay Buccaneers | 76            |  |
| 5.   | Tyreek Hill            | Miami Dolphins       | 75            |  |
| 6.   | Travis Kelce           | Kansas City Chiefs   | 74            |  |
| 7.   | Stefon Diggs           | Buffalo Bills        | 67            |  |
| 8.   | Jimmy Graham           | New Orleans Saints   | 62            |  |
| 9.   | Keenan Allen           | Los Angeles Chargers | 59            |  |
|      | Adam Thielen           | Carolina Panthers    | 59            |  |



#### Most 100-yard receiving games since 2013:

|      |                 |                      | 100-Yard  |
|------|-----------------|----------------------|-----------|
| Play | yer             | Current/Last Team    | Rec Games |
| 1.   | Julio Jones     | Philadelphia Eagles  | 50        |
| 2.   | Antonio Brown   | Tampa Bay Buccaneers | 43        |
| 3.   | DeAndre Hopkins | Tennessee Titans     | 41        |
| 4.   | Davante Adams   | Las Vegas Raiders    | 40        |
| 5.   | Keenan Allen    | Los Angeles Chargers | 38        |
| 6.   | Travis Kelce    | Kansas City Chiefs   | 37        |
| 7.   | Stefon Diggs    | Buffalo Bills        | 36        |
|      | Mike Evans      | Tampa Bay Buccaneers | 36        |
| 9.   | Amari Cooper    | Cleveland Browns     | 33        |
|      | Tyreek Hill     | Miami Dolphins       | 33        |

# **CONSECUTIVE GAMES WITH RECEPTION**

**DeAndre Hopkins** has at least one reception in every game he has played during his career. He owns the longest active streak in the NFL and the fourth-longest streak to begin a career in the Super Bowl era (since 1966).

Most consecutive games with at least one reception, active streak:

| Player |                 | Current Team         | Games |  |
|--------|-----------------|----------------------|-------|--|
| 1.     | DeAndre Hopkins | Tennessee Titans     | 157   |  |
| 2.     | Travis Kelce    | Kansas City Chiefs   | 154   |  |
| 3.     | Stefon Diggs    | Buffalo Bills        | 131   |  |
| 4.     | Davante Adams   | Las Vegas Raiders    | 126   |  |
| 5.     | Zach Ertz       | Arizona Cardinals    | 123   |  |
| 6.     | George Kittle   | San Francisco 49ers  | 94    |  |
| 7.     | Evan Engram     | Jacksonville Jaguars | 88    |  |
| 8.     | Keenan Allen    | Los Angeles Chargers | 70    |  |
| 9.     | Mike Evans      | Tampa Bay Buccaneers | 67    |  |
| 10.    | Tyreek Hill     | Miami Dolphins       | 66    |  |

Consecutive games with a reception to begin a career, Super Bowl era (1966–present):

| Player |                  | Position | Games        |  |
|--------|------------------|----------|--------------|--|
| 1.     | Marvin Harrison  | WR       | 190          |  |
| 2.     | Keyshawn Johnson | WR       | 167          |  |
| 3.     | Marshall Faulk   | RB       | 158          |  |
| 4.     | DeAndre Hopkins  | WR       | 157 (active) |  |
| 5.     | Jeremy Shockey   | TE       | 136          |  |
| 6.     | Calvin Johnson   | WR       | 135          |  |
| 7.     | Stefon Diggs     | WR       | 131 (active) |  |
| 8.     | Michael Crabtree | WR       | 120          |  |
| 9.     | Allen Robinson   | WR       | 116          |  |
| 10.    | Randy Moss       | WR       | 101          |  |

# TennesseeTitans.com/Media

# PLAYERS WITH 900/12,000/75

Wide receiver **DeAndre Hopkins** is one of 17 players in NFL history to reach 900 receptions, 112,000 receiving yards and 75 touchdown catches during a career.

Players in NFL history with 900 receptions, 12,000 receiving yards and 75 touchdown catches:

| Player              | Games | Receptions | Yards  | Rec TDs |
|---------------------|-------|------------|--------|---------|
| Jerry Rice HOF      | 303   | 1,549      | 22,895 | 197     |
| Larry Fitzgerald    | 263   | 1,432      | 17,492 | 121     |
| Tony Gonzalez HOF   | 270   | 1,325      | 15,127 | 111     |
| Marvin Harrison HOF | 190   | 1,102      | 14,580 | 128     |
| Cris Carter HOF     | 234   | 1,101      | 13,899 | 130     |
| Tim Brown HOF       | 255   | 1,094      | 14,934 | 100     |
| Terrell Owens HOF   | 219   | 1,078      | 15,934 | 153     |
| Anquan Boldin       | 202   | 1,076      | 13,779 | 82      |
| Reggie Wayne        | 211   | 1,070      | 14,345 | 82      |
| Steve Smith Sr.     | 219   | 1,031      | 14,731 | 81      |
| Isaac Bruce HOF     | 223   | 1,024      | 15,208 | 91      |
| Hines Ward          | 217   | 1,000      | 12,083 | 85      |
| Randy Moss HOF      | 218   | 982        | 15,292 | 156     |
| Brandon Marshall    | 179   | 970        | 12,351 | 83      |
| Andre Reed HOF      | 234   | 951        | 13,198 | 87      |
| Antonio Brown       | 146   | 928        | 12,291 | 83      |
| DeAndre Hopkins     | 157   | 903        | 12,072 | 76      |

HOF - Member of the Pro Football Hall of Fame

Among the players to accomplish the feat, Hopkins joined Marvin Harrison, Jerry Rice, Brandon Marshall and Larry Fitzgerald as the NFL's only players to reach each of the milestones—900 receptions, 12,000 receiving yards and 75 receiving touchdowns—within his first 11 seasons.

Players in NFL history with 900 receptions, 12,000 receiving yards and 75 receiving touchdowns in their first 11 seasons:

First 11 Rec TDs **Player Seasons** Receptions Yards Marvin Harrison 1996-2006 1,022 13,697 122 Jerry Rice 1985-1995 942 15,123 146 Brandon Marshall 2006-2016 941 12,061 82 Larry Fitzgerald 2004-2014 909 12.151 89 DeAndre Hopkins 2013-2023 903 12,072 76

# **QUICKEST TO 900**

On Dec. 3, 2023 against the Indianapolis Colts, DeAndre Hopkins recorded his 900th career reception in his 157th career game. He tied Brandon Marshall for the fifth-fewest games needed to reach the mark in NEI history.

Fewest games needed to reach 900 career receptions, NFL history:

| Player |    | /er             | Games to Reach 900 Receptions |  |
|--------|----|-----------------|-------------------------------|--|
|        | 1. | Antonio Brown   | 143                           |  |
|        | 2. | Marvin Harrison | 149                           |  |
|        | 3. | Andre Johnson   | 150                           |  |
|        | 4. | Julio Jones     | 153                           |  |
|        | 5. | DeAndre Hopkin  | is 157                        |  |
|        |    | Brandon Marshal | l 157                         |  |
|        |    |                 |                               |  |

# HOPKINS' CAREER 100-YARD RECEIVING GAMES

Page 68

| <u>Date</u> | Орр              | W/L | Rec. | Yds. | Avg. | Lg  | <u>TD</u> |
|-------------|------------------|-----|------|------|------|-----|-----------|
| 11/30/14    | Tennessee        | W   | 9    | 238  | 26.4 | 58t | 2         |
| 10/29/17    | at Seattle       | L   | 8    | 224  | 28.0 | 72t | 1         |
| 12/15/18    | at NY Jets       | W   | 10   | 170  | 17.0 | 45t | 2         |
| 10/8/15     | Indianapolis     | L   | 11   | 169  | 15.4 | 34  | 0         |
| 9/30/18     | at Indianapolis  | W   | 10   | 169  | 16.9 | 30  | 1         |
| 12/20/20    | Philadelphia     | W   | 9    | 169  | 18.8 | 45  | 1         |
| 10/30/22    | at Minnesota     | L   | 12   | 159  | 13.3 | 33  | 1         |
| 10/4/15     | at Atlanta       | L   | 9    | 157  | 17.4 | 28  | 0         |
| 10/7/18     | Dallas           | W   | 9    | 151  | 16.8 | 49  | 0         |
| 9/13/20     | at San Francisco | o W | 14   | 151  | 10.8 | 33  | 0         |
| 12/10/17    | San Francisco    | L   | 11   | 149  | 13.5 | 29t | 2         |
| 10/18/15    | at Jacksonville  | W   | 10   | 148  | 14.8 | 29  | 2         |
| 12/30/18    | Jacksonville     | W   | 12   | 147  | 12.3 | 43  | 0         |
| 10/8/23     | at Indianapolis  | s L | 8    | 140  | 17.5 | 36  | 0         |
| 9/27/20     | Detroit          | L   | 10   | 137  | 13.7 | 30  | 0         |
| 12/13/20    | at NY Giants     | W   | 9    | 136  | 15.1 | 41  | 0         |
| 10/11/20    | at NY Jets       | W   | 6    | 131  | 21.8 | 45  | 1         |
| 10/29/23    | Atlanta          | W   | 4    | 128  | 32.0 | 61t | 3         |
| 11/15/20    | Buffalo          | W   | 7    | 127  | 18.1 | 43t | 1         |
| 11/27/17    | at Baltimore     | L   | 7    | 125  | 17.9 | 39  | 0         |
| 1/1/17      | at Tennessee     | L   | 7    | 123  | 17.6 | 51  | 0         |
| 12/8/19     | Denver           | L   | 7    | 120  | 17.1 | 43t |           |
| 12/15/19    | at Tennessee     | W   | 6    | 119  | 19.8 | 35  | 0         |
| 11/22/15    | NY Jets          | W   | 5    | 118  | 23.6 | 61t | 2         |
| 1/12/20 *   | at Kansas City   | L   | 9    | 118  | 13.1 | 38  | 0         |
| 9/15/13     | Tennessee        | W   | 7    | 117  | 16.7 | 28  | 1         |
| 12/27/15    | at Tennessee     | W   | 7    | 117  | 16.7 | 44  | 1         |
| 9/21/14     | at NY Giants     | L   | 6    | 116  | 19.3 | 49  | 0         |
| 11/2/14     | Philadelphia     | L   | 6    | 115  | 19.2 | 45  | 1         |
| 9/18/16     | Kansas City      | W   | 7    | 113  | 16.1 | 35  | 1         |
| 11/12/17    | at LA Rams       | L   | 7.   | 111  | 15.9 | 36  | 0         |
| 9/9/19      | at New Orleans   | L.  | 8    | 111  | 13.9 | 38  | 2         |
| 9/16/18     | at Tennessee     | L   | 6    | 110  | 18.3 | 31  | 1         |
| 10/27/19    | Oakland          | W   | 11   | 109  | 9.9  | 21  | 0         |
| 10/20/14    | at Pittsburgh    | L   | 6    | 108  | 18.0 | 32  | 0         |
| 10/1/17     | Tennessee        | W   | 10   | 107  | 10.7 | 21  | 1         |
| 10/20/19    | at Indianapolis  | L   | 9    | 106  | 11.8 | 21  | 1         |
| 11/4/18     | at Denver        | W   | 10   | 105  | 10.5 | 16t | 1         |
| 12/23/18    | at Philadelphia  | L   | 9    | 104  | 11.6 | 18  | 0         |
| 10/25/20    | Seattle          | W   | 10   | 103  | 10.3 | 35t | 1         |
| 10/20/22    | New Orleans      | W   | 10   | 103  | 10.3 | 18  | 0         |
| 9/27/15     | Tampa Bay        | W   | 8    | 101  | 12.6 | 29  | 1         |
|             |                  |     |      |      |      |     |           |

<sup>\*</sup> Playoffs

# **YOUNGEST TO 12,000**

On Dec. 3, 2023, **DeAndre Hopkins** had 75 yards against the Indianapolis Colts to surpass 12,000 receiving yards for his career. At 31 years, 180 days old, he became the fourth-youngest player in NFL history to reach the milestone.

Youngest players in NFL history to reach 12,000 career receiving yards:

| Pla | yer              | Age Reaching 12,000 |
|-----|------------------|---------------------|
| 1.  | Randy Moss       | 30 years, 306 days  |
| 2.  | Julio Jones      | 30 years, 317 days  |
| 3.  | Larry Fitzgerald | 31 years, 77 days   |
| 4.  | DeAndre Hopkins  | 31 years, 180 days  |

# **RECEPTIONS PER GAME IN 2022**

**DeAndre Hopkins** totaled 64 receptions for 717 yards and three touchdowns in 2022 despite being limited to nine games. His average of 7.1 receptions per game ranked fourth in the NFL among all players.

#### Most receptions per game in 2022:

|      |                   |             |       |            | Receptions |
|------|-------------------|-------------|-------|------------|------------|
| Play | er                | Team        | Games | Receptions | Per Game   |
| 1.   | Cooper Kupp       | LA Rams     | 9     | 75         | 8.3        |
| 2.   | Justin Jefferson  | Minnesota   | 17    | 128        | 7.5        |
| 3.   | Ja'Marr Chase     | Cincinnati  | 12    | 87         | 7.3        |
| 4.   | DeAndre Hopkins   | Arizona     | 9     | 64         | 7.1        |
| 5.   | Tyreek Hill       | Miami       | 17    | 119        | 7.0        |
| 6.   | Chris Godwin      | Tampa Bay   | 15    | 104        | 6.9        |
| 7.   | Stefon Diggs      | Buffalo     | 16    | 108        | 6.8        |
| 8.   | Amon-Ra St. Brown | Detroit     | 16    | 106        | 6.6        |
|      | Keenan Allen      | LA Chargers | 10    | 66         | 6.6        |
| 10.  | Travis Kelce (TE) | Kansas City | 17    | 110        | 6.5        |



# #15 • WR NICK WESTBROOK-IKHINE

6-2, 211, 4th Year, Indiana Click for complete bio

Wide receiver **Nick Westbrook-Ikhine** is in his fourth NFL season in 2023. He was originally signed by the Titans as a rookie free agent on May 7, 2020.

From the beginning of 2021, his second year in the NFL, through his third year, Westbrook-Ikhine led the Titans in receiving yards (873) and touchdown catches (seven), and his 63 receptions in that time tied for first place.



In 2022, Westbrook-Ikhine appeared in all 17 games with a careerhigh 13 starts. He posted 25 catches for 397 yards and three touchdowns.

In 2021, he played in 16 games with seven starts. He ranked second on the team and set career highs with 38 receptions, 476 receiving yards and four touchdown catches, and he added three tackles on special teams. Westbrook-Ikhine was named the team's 2021 recipient of the Ed Block Courage Award.

As a rookie in 2020, he appeared in 14 games with one start and totaled three receptions for 33 yards, two special teams tackles and one reception for a two-point conversion. In one playoff game, he registered two catches for 17 yards and a special teams tackle.

A native of Lake Mary, Fla., he appeared in 52 games with 36 starts at Indiana University, where he totaled 144 receptions for 2,226 yards with 16 touchdowns over four seasons. He ranked sixth in school history in catches, seventh in yardage and touchdowns, and tied for seventh in 100-yard receiving games (six). He became the seventh Hoosier to reach 125 receptions and 2,000 yards. As a senior in 2019, he caught 42 passes for 572 yards and five touchdowns.

#### 2023 Game Notes:

- ➤ At New Orleans (9/10), ranked second on the team with four receptions and 58 receiving yards. He recorded catches of 21 and 24 yards in a span of three plays in the fourth quarter to help set up a field goal.
- > Against the Los Angeles Chargers (9/17), caught three passes for 25 yards, including a four-yard touchdown with 2 minutes and 22 seconds remaining in the fourth quarter. It was his first touchdown reception of the season and his eighth career touchdown reception.
- ➤ Against Cincinnati (10/1), led the team with five receptions and finished second on the squad with 51 receiving yards. In the second quarter, he caught a 13-yard touchdown pass from Ryan Tannehill for his ninth career touchdown catch. Later in the second quarter, he added a 22-yard reception that preceded a Titans touchdown on the following play. During the contest he reached the 1,000-yard career receiving plateau.
- > At Indianapolis (10/8), caught one pass for nine yards.
- ➤ Against Baltimore (10/15), led the offense with three receptions for 25 yards.
- Against Atlanta (10/29), hauled in a 33-yard touchdown pass from Will Levis in the fourth quarter. The play ultimately provided the winning margin in the 28-23 victory. It was his third touchdown reception of 2023 and his 10th career touchdown catch.
- > At Pittsburgh (11/2), hauled in a 23-yard pass from Will Levis in the second quarter during a touchdown drive.
- > At Tampa Bay (11/12), caught one pass for nine yards.
- > At Jacksonville (11/19), registered one catch for seven yards.
- ➤ Against Carolina (11/26), tied for the team lead with four receptions and tied for third on the team with 41 receiving yards. He helped set up a field goal at the end of the first half with an 18-yard reception.
- Against Indianapolis (12/3), turned a pass from Will Levis into a 28-yard gain in the fourth quarter during a touchdown drive.

#### Westbrook-Ikhine's Career Regular Season Statistics:

| Year   | Team | GP | GS | Rec | Yds   | Avg  | Lg  | TD |
|--------|------|----|----|-----|-------|------|-----|----|
| 2020   | Ten  | 14 | 1  | 3   | 33    | 11.0 | 19  | 0  |
| 2021   | Ten  | 16 | 7  | 38  | 476   | 12.5 | 46  | 4  |
| 2022   | Ten  | 17 | 13 | 25  | 397   | 15.9 | 63t | 3  |
| 2023   | Ten  | 12 | 7  | 25  | 309   | 12.4 | 33t | 3  |
| Totals |      | 59 | 28 | 91  | 1,215 | 13.4 | 63t | 10 |



#### Westbrook-Ikhine's Career Postseason Statistics:

TennesseeTitans.com/Media

| Year          | Team | GP | GS | Rec | Yds | Avg | Lg | TD |
|---------------|------|----|----|-----|-----|-----|----|----|
| 2020          | Ten  | 1  | 0  | 2   | 17  | 8.5 | 12 | 0  |
| 2021          | Ten  | 1  | 0  | 0   | 0   | -   | 0  | 0  |
| <b>Totals</b> |      | 2  | 0  | 2   | 17  | 8.5 | 12 | 0  |

Westbrook-Ikhine's Regular Season Single-Game Highs:

Receptions - 7 vs. Houston (11/21/21)
Receiving Yards - 119 vs. Denver (11/13/22)
Long Reception - 63t vs. Denver (11/13/22)
Receiving Touchdowns - 2 vs. Denver (11/13/22)

#### Westbrook-Ikhine's Playoff Single-Game Highs:

Receptions - 2 vs. Baltimore (1/10/21) Receiving Yards - 17 vs. Baltimore (1/10/21) Long Reception - 12 vs. Baltimore (1/10/21)

# **MORE TITANS WIDE RECEIVERS**

#### 14 - WR COLTON DOWELL 6-3, 312, Rookie, Tennessee-Martin

- > The Titans selected Colton Dowell with the 228th overall pick in the seventh round of the 2023 NFL Draft.
- > During six seasons at Tennessee-Martin, Dowell appeared in 47 games with 34 starts and recorded 177 receptions for 2,796 yards and 19 touchdowns. He established a new UT-Martin record for career receiving yardage and also registered 11 career 100-yard receiving performances.



- > He earned first-team All-OVC honors in 2020 and 2022 and second-team All-OVC honors in 2019 and 2021.
- ➤ As a graduate in 2022, he started all 11 games for the Skyhawks at wide receiver and tallied 67 receptions for 1,036 yards and six touchdowns to lead the team to an OVC Championship. He became the fourth player in program history to eclipse 1,000 receiving yards in a season, averaging 15.5 yards per reception and 94.7 all-purpose yards per game. Within the conference, he finished in the top five in receptions (second), receiving yards (second), receiving yards per game (second) and touchdowns (fourth). Among all FCS players, he ranked ninth in receiving yards per game, 13th in receiving yards and 19th in receptions per game.
- > As a senior in 2021, he started six games for the Skyhawks before suffering a season-ending injury. His totals included 22 receptions for 398 yards and two touchdowns.
- > He is a native of Lebanon, Tenn.

#### 2023 Game Notes:

- > Against Cincinnati (10/1), made his NFL debut.
- ➤ Against Carolina (11/26), led the team with two special teams tackles.

#### <u>5 - WR KEARIS JACKSON</u> 5-11, 196, Rookie, Georgia

- ➤ Kearis Jackson (first name pronounced "key-AIR-iss") was signed by the Titans as a rookie free agent following the 2023 NFL Draft.
- > Jackson appeared in 55 games with 14 starts over five seasons at Georgia (2018-22). His career totals included 78 receptions for 1,107 yards and four touchdowns, and he also returned 35 kickoffs for 805 yards and 42 punts for 338 yards.



- As a graduate in 2022, he played in all 15 games with three starts and finished with 21 receptions for 320 yards. He also returned 18 kickoffs for 391 yards. His efforts helped the Bulldogs to a perfect 15-0 record, an SEC championship and a second consecutive national championship.
- ➤ As a senior in 2021, he played in 15 games with two starts, totaling 16 receptions for 194 yards and one touchdown to go along with 22 punt returns for 189 yards (8.6-yard average) and six kickoff returns for 116 yards. He helped the Bulldogs to an FBS championship.
- > He is a native of Fort Valley, Ga.

#### 2023 Game Notes:

- > At New Orleans (9/10), returned four punts for 37 yards (9.3 avg.), including a 14-yard return, in his NFL debut.
- > Placed on injured reserve on Sept. 22, 2023.

#### 11 - WR CHRIS MOORE

#### 6-1, 200, 4th Year/1st with Titans, Cincinnati

- ➤ Chris Moore was signed by the Titans as an unrestricted free agent on April 19, 2023 after spending five seasons with the Baltimore Ravens (2016-20) and two seasons with the Houston Texans (2021-22).
- In 2022, he appeared in 16 games with seven starts for the Texans and tallied career highs in receptions (48) and receiving yards (548) to go along with two receiving scores.



- > After being selected by the Ravens in the fourth round (107th overall) of the 2016 NFL Draft, Moore recorded 47 receptions for 511 yards with four touchdowns in five seasons with the team. He also excelled on special teams with the Ravens in returning kicks, as well as in punt coverage where he scored two touchdowns, one on a block return in 2016 and one recovering a loose ball in 2017.
- ➤ Moore played four seasons at the University of Cincinnati (2012-15), where he amassed 119 receptions for 2,301 yards and 26 touchdowns in 50 games played (34 starts). He left the school as the Bearcats' all-time leader in touchdown receptions and ranked sixth in receiving yards in program history
- > He is a native of Tampa, Fla.

#### 2023 Game Notes:

- > At New Orleans (9/10), made his Titans debut.
- > Against the Los Angeles Chargers (9/17), caught a 49-yard pass from Ryan Tannehill in the fourth quarter to help set up a touchdown six plays later. It was the third-longest reception of his career.
- > At Cleveland (9/24), totaled 41 yards on a pair of receptions, including a 33-yard catch on a pass from Ryan Tannehill late in the second quarter to convert a fourth down.



**GAME PREVIEW** 

- 🕡 TennesseeTitans.com/Media
- Against Cincinnati (10/1), caught a 44-yard pass from Ryan Tannehill in the second quarter. It was his third consecutive games with a reception of at least 33 yards.
- > At Pittsburgh (11/2), caught a 29-yard pass from Will Levis in the fourth quarter.
- > At Jacksonville (11/19), led the Titans with 87 scrimmage yards, including 38 rushing yards and 49 receiving yards. His scrimmage yardage total was the third-best figure of his career. In the first quarter, he rushed for a 38-yard gain on a reverse, logging the longest rushing attempt of his career. In the fourth quarter, his 49-yard reception helped set up a Titans touchdown. It tied for his longest reception of the season and tied for the third-longest catch of his career. It was also his third reception of the season of 40-plus yards.
- > Against Carolina (11/26), appeared in his 100th NFL game (regular season) and totaled three receptions for 41 yards. He added a 21-yard kickoff return—his first kickoff return as a member of the Titans and his first since 2019 as a member of the Baltimore Ravens. In the fourth guarter, he caught a 22-yard pass from Will Levis in the fourth quarter.

#### **18 - WR KYLE PHILIPS** 5-11, 189, 2nd Year, UCLA

- > The Titans selected Kyle Philips with the 163rd overall pick in the fifth round of the 2022 NFL Draft.
- > As a rookie in 2022, Philips appeared in four games before ending the campaign on injured reserve. He totaled eight receptions for 78 yards and five punt returns for 62 yards (12.4 avg.).
- > Started 23 of his 34 games during a four-year career at UCLA, where he totaled 163 receptions for 1,821 yards and 17 touchdowns. He added 25 punt returns for 496 yards (19.8 avg.) with two
- > He registered at least one reception in 32 of his 34 college games, including a streak of 29 straight games to end his career.
- > At the end of his UCLA career, he ranked fourth on the school's all-time career receptions list. He was the first Bruin to lead the team in receptions in three straight seasons since Craig Bragg from 2001 to 2004.
- > As a junior in 2021, he led the Bruins in receptions (59), receiving yards (739) and receiving touchdowns (10). He also led the team in punt returns (nine) and punt return average (22.6).
- ➤ As a redshirt freshman in 2019, he posted a career-high 60 receptions for 681 yards and five touchdowns.
- He is a native of San Marcos, Calif.

#### 2023 Game Notes:

- > Placed on injured reserve on Aug. 31, 2023.
- > Activated from injured reserve on Oct. 7, 2023.
- At Indianapolis (10/8), saw his first action of the season after spending the first four games on injured reserve. He gained 12 yards in the first quarter on his only punt return.
- > Against Atlanta (10/29), caught three passes for 24 yards.
- > At Pittsburgh (11/2), tied for the team lead with four receptions and led the team with 68 receiving yards. His yardage total established a new career high. In the final minute of the first half, he recorded catches of 24 and 21 yards on consecutive plays to help set up a field goal.
- > At Tampa Bay (11/12), led the team in receiving yards for the second consecutive week, catching three passes for 61 yards. He hauled in passes from Will Levis of 29 and 23 yards in the fourth quarter.
- At Jacksonville (11/19), caught one pass for 10 yards.



2023 Regular Season Week 14: Titans at Dolphins

# TITANS OFFENSIVE **LINEMEN**

| No. | Name          | Ht  | Wt  | Exp | College     |
|-----|---------------|-----|-----|-----|-------------|
| 55  | Brewer, Aaron | 6-1 | 295 | 4   | Texas State |
| 62  | Levin, Corey  | 6-4 | 307 | 5   | Chattanooga |

#### **GUARDS**

| No. | Name                 | Ht  | Wt  | Exp | College            |
|-----|----------------------|-----|-----|-----|--------------------|
| 60  | Brunskill, Daniel    | 6-5 | 300 | 5   | San Diego State    |
| 75  | Radunz, Dillon       | 6-6 | 301 | 3   | North Dakota State |
| 77  | Skoronski, Peter     | 6-4 | 313 | R   | Northwestern       |
| 72  | Throckmorton, Calvin | 6-5 | 311 | 3   | Oregon             |

#### **TACKLES**

| 17.0 | /I L L U                  |        |     |     |                    |
|------|---------------------------|--------|-----|-----|--------------------|
| No.  | Name                      | Ht     | Wt  | Exp | College            |
| 71   | Dillard, Andre            | 6-5    | 315 | 5   | Washington State   |
| 79   | Duncan, Jaelyn            | 6-6    | 306 | R   | Maryland           |
| 66   | Hubbard, Chris (IR)       | 6-4    | 295 | 10  | Alabama-Birmingham |
| 78   | Petit-Frere, Nicholas (IR | ?) 6-5 | 316 | 2   | Ohio State         |
|      |                           |        |     |     |                    |

# #55 • OL AARON BREWER

6-1, 295, 4th Year, Texas State Click for complete bio

Aaron Brewer is in his fourth NFL season in 2023. He was signed by the Titans as an undrafted free agent on May 7, 2020.

In 2022, Brewer played in every game and started every game for the first time in his career. He started 15 contests at left guard and two games at center, and he helped running back Derrick Henry



In 2021, he appeared in 12 games with a career-high five starts, including three starts at right guard and two starts at left guard.

As a rookie in 2020, he appeared in 12 games with one start at left guard (Nov. 22 at Baltimore) before landing on reserve/COVID-19 for the postseason.

The Dallas, Texas, native appeared in 48 games with 47 consecutive starts in four seasons at Texas State. During his college career, he started at least five games at every position on the offensive line. He totaled eight starts at left tackle, seven starts at left guard, 15 starts at center, five starts at right guard and 12 starts at right tackle.

As a senior, he started all 12 contests at right tackle and earned All-Sun Belt second-team recognition. He was the highest-graded offensive lineman in the Sun Belt Conference (82.8) by Pro Football Focus, surrendering just three combined sacks and hits in 496 snaps in pass protection.

Brewer's Career Regular Season Games Played/Games Started:

| Year   | Team | GP | GS | Starts by Position |  |
|--------|------|----|----|--------------------|--|
| 2020   | Ten  | 12 | 1  | LG-1               |  |
| 2021   | Ten  | 12 | 5  | LG-2, RG-3         |  |
| 2022   | Ten  | 17 | 17 | LG-15, C-2         |  |
| 2023   | Ten  | 12 | 12 | C-12               |  |
| NFL To | tals | 53 | 35 | LG-18, RG-3, C-14  |  |

#### Brewer's Career Postseason Games Played/Games Started:

| Year   | Team     | GP | GS | Starts by Position |
|--------|----------|----|----|--------------------|
| 2020   | Ten      | 0  | 0  | -                  |
| 2021   | Ten      | 1  | 0  |                    |
| Playof | f Totals | 1  | 0  |                    |

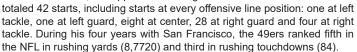
# #60 • OL DANIEL BRUNSKILL

6-5, 300, 5th Year/1st with Titans, San Diego State Click for complete bio

TennesseeTitans.com/Media

**Daniel Brunskill** is in his fifth NFL season and his first campaign with the Titans in 2023. He was signed as an unrestricted free agent on March 20, 2023.

Brunskill joined the Titans after spending four seasons (2019-22) with the San Francisco 49ers. In San Francisco, he appeared in 61 games and



Brunskill also arrived in Tennessee with nine games of postseason experience, including a Super Bowl appearance during the 2019 season.

In 2022, Brunskill played in 14 contests with one start at left guard and one start at right guard. He contributed to an offense that ranked fifth in the league in total yards and sixth in scoring.

In 2021, he recorded a career-high 17 starts, all at right guard.

In 2017, Brunskill entered the NFL as an undrafted college free agent with the Atlanta Falcons. He spent two years on Atlanta's practice squad before signing with San Francisco in 2019.

The Valley Center, Calif., native played four seasons at San Diego State University (2013-16), where he appeared in 54 games with 32 starts. He switched from tight end to offensive line prior to his senior season and finished his college career with 15 receptions for 143 yards and three touchdowns.

Brunskill's Career Regular Season Games Played/Games Started:

| Year   | Team | GP | GS | Starts by Position           |
|--------|------|----|----|------------------------------|
| 2019   | SF   | 14 | 7  | RT-4, RG-2, LT-1             |
| 2020   | SF   | 16 | 16 | RG-8, C-8                    |
| 2021   | SF   | 17 | 17 | RG-17                        |
| 2022   | SF   | 14 | 2  | RG-1, LG-1                   |
| 2023   | Ten  | 11 | 11 | RG-11                        |
| NFL To | tals | 72 | 53 | RG-39, C-8, RT-4, LG-1, LT-1 |

Brunskill's Career <u>Postseason</u> Games Played/Games Started:

| Year    | Team   | GP | GS | Starts by Position |  |
|---------|--------|----|----|--------------------|--|
| 2019    | SF     | 3  | 0  |                    |  |
| 2021    | SF     | 3  | 3  | RG-3               |  |
| 2022    | SF     | 3  | 0  |                    |  |
| Playoff | Totals | 9  | 3  | RG-3               |  |

## **#71 • OL ANDRE DILLARD**

6-5, 315, 5th Year/1st with Titans, Washington State Click for complete bio

**Andre Dillard** is in his fifth NFL season and his first campaign with the Titans in 2023. He was signed as an unrestricted free agent on March 20, 2023.

Dillard joined the Titans after spending four seasons (2019-22) with the Philadelphia Eagles. In Philadelphia, he played in 43 games with nine starts,

including eight starts at left tackle and one start at right tackle.

In 2022, he appeared in 12 games and added three games played during the postseason. He was part of a team that won the NFC and advanced to Super Bowl LVII.

In 2021, the Eagles led the NFL in rushing offense (159.7 yards/game). Dillard recorded 15 games played and five starts.

As a rookie in 2019, Dillard played in every game and notched four starts—three at left tackle and one at right tackle.

The Eagles selected Dillard in the first round (22nd overall) of the 2019 NFL Draft following his career at Washington State, where he earned All-America honors as a senior after allowing one sack in 722 pass-blocking snaps. He played 42 games during his college career, including 39 starts at left tackle to end his college career for the Cougars.

He is a native of Woodinville, Wash.



#### Dillard's Career Regular Season Games Played/Games Started:

| Year   | Team | GP | GS | Starts by Position | _ |
|--------|------|----|----|--------------------|---|
| 2019   | Phi  | 16 | 4  | LT-3, RT-1         |   |
| 2020   | Phi  | 0  | 0  |                    |   |
| 2021   | Phi  | 15 | 5  | LT-5               |   |
| 2022   | Phi  | 12 | 0  |                    |   |
| 2023   | Ten  | 11 | 8  | LT-8               | _ |
| NEL TO | tale | 54 | 17 | IT-16 DT-1         |   |

Dillard's Career Postseason Games Played/Games Started:

| Year    | leam   | GP | GS | Starts by Position |
|---------|--------|----|----|--------------------|
| 2019    | Phi    | 1  | 0  | -                  |
| 2021    | Phi    | 1  | 0  |                    |
| 2022    | Phi    | 3  | 0  |                    |
| Plavoff | Totals | 5  | 0  |                    |

# **#78 • OL NICHOLAS PETIT-FRERE**

6-5, 316, 2nd Year, Ohio State Click for complete bio

**Nicholas Petit-Frere** (pronounced "puh-TEET FRAIR") is in his second NFL season in 2023. He was selected by the Titans with the 69th overall pick in the third round of the 2022 NFL Draft.

As a rookie, Petit-Frere started 16 games at right tackle. He joined **Michael Roos** (2005), **Chance Warmack** (2013) and **Jack Conklin** (2016)

as the only offensive linemen in the franchise's "Titans era" (1999–present) to start at least 16 games as a rookie. Petit-Frere helped running back **Derrick Henry** rush for 1,538 yards, which ranked second in the NFL.

In four seasons at Ohio State, Petit-Frere saw action in 35 career games with 20 starts. He was a member of three consecutive Big Ten Conference championship teams (2018-20) and was a part of two Ohio State teams that qualified for the College Football Playoffs (2019-2020).

As a junior in 2021, he was named first team All-Big Ten by both the coaches and media after starting all 12 games at left tackle, helping Ohio State lead the nation in total offense and scoring offense. He added first-team All-American honors by the Football Writers Association of America and CBS Sports.

As a sophomore in 2020, he received second-team All-Big Ten honors after starting seven games at right tackle for the eighth-ranked rushing attack in the country. He was an Academic All-Big Ten selection.

Petit-Frere is a native of Tampa, Fla.

#### 2023 Notes:

> Placed on injured reserve on Nov. 11, 2023.

#### Petit-Frere's Career Regular Season Games Played/Games Started:

| Year   | Team  | GP | GS | Starts by Position |  |
|--------|-------|----|----|--------------------|--|
| 2022   | Ten   | 16 | 16 | RT-16              |  |
| 2023   | Ten   | 3  | 2  | RT-1, LT-1         |  |
| NFL To | otals | 19 | 18 | RT-17. LT-1        |  |

# **#77 • OL PETER SKORONSKI**

6-4, 313, Rookie, Northwestern Click for complete bio

**Peter Skoronski** was selected by the Titans with the 11th overall pick in the first round of the 2023 NFL Draft.

During a three-year career at Northwestern University, Skoronski started all 33 games at left tackle without missing a game. He earned second-

tackle without missing a game. He earned secondteam All-Big Ten honors as a freshman and first-team recognition in each of the next two seasons. He became the first offensive

lineman in program history to earn two All-Big Ten first-team awards. While he was a three-year starter at left tackle, he possesses the

While he was a three-year starter at left tackle, he possesses the versatility to move inside to guard.

As a junior in 2022, he was named the Rimington-Pace Big Ten Offensive Lineman of the Year—the first ever by a Northwestern lineman—after starting all 12 games at left tackle. He was the first player in school history to become a unanimous first-team All-American and was named first-team All-Big Ten by coaches and media. He finished as a finalist for the







2022 Outland Trophy, recognizing nation's best college interior lineman on both offense and defense.

When the Titans drafted Skoronski, he became Northwestern's highest draft selection since guard Chris Hinton went to Denver with the fourth pick in 1983, and he was the 11th player in program history to be picked in the first round.

His grandfather, Bob Skoronski Sr., was a left tackle for the Green Bay Packers, playing nine total seasons with the franchise. He was a permanent offensive captain for the Packers under Vince Lombardi and played on five NFL championship teams. In 1976, he was inducted into the Packers Hall of Fame. Bob Skoronski Jr., Peter's father, was an All-Ivy League football player at Yale.

Peter Skoronski attended Maine South High School in Park Ridge, III.

#### Skoronski's 2023/Career Regular Season Games Played/Games Started:

| Year | Team | GP | GS | Starts by Position |  |
|------|------|----|----|--------------------|--|
| 2023 | Ten  | a  | a  | I G-0              |  |

#### Skoronski's College Games Played/Games Started:

| Year    | Team         | GP | GS | Starts by Position |
|---------|--------------|----|----|--------------------|
| 2020    | Northwestern | 9  | 9  | LT-9               |
| 2021    | Northwestern | 12 | 12 | LT-12              |
| 2022    | Northwestern | 12 | 12 | LT-12              |
| Playoff | Totals       | 33 | 33 | I T-33             |

#### MORE TITANS OFFENSIVE LINEMEN

#### 79 - OL JAELYN DUNCAN 6-6, 306, Rookie, Maryland

- > Jaelyn Duncan was selected by the Tennessee Titans in the sixth round (186th overall) of the 2023 NFL Draft.
- In five seasons at Maryland (2018-22), Duncan appeared in 42 games with 39 starts. A four-year starter on the offensive line, he won the starting left tackle position one game into his redshirt freshman campaign and went on to earn All-Big Ten honorable mention three times during his career (2020-22).

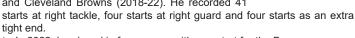


- As a senior in 2022, he played and started in 12 games at left tackle. He blocked for a Maryland passing offense that ranked third in the Big Ten in 2022 by averaging 259.8 yards per game through the air. Following the season, he was named honorable mention All-Big Ten and selected to participate in the Reese's Senior Bowl.
- As a junior in 2021, Duncan appeared in all 13 games with 11 starts at left tackle. He was part of an offense that set a program record for most passing yards in a season with 3,960, protecting quarterback Taulia Tagovailoa, who broke program records in passing yards (3,860), passing touchdowns (26), completions (328), completion percentage (69.2%) and 300-yard passing games (seven). Duncan was named honorable mention All-Big Ten.
- Duncan is a native of New Carrollton, Md.

#### 66 - OL CHRIS HUBBARD

#### 6-4, 295, 10th Year/1st with Titans, Alabama-Birmingham

- > Chris Hubbard was signed by the Titans as a free agent on July 28, 2023.
- > Hubbard entered the NFL as an undrafted rookie free agent with the Steelers in 2013. Over the next nine seasons, he played in 85 total games with 49 starts during his time with the Steelers (2013-17) and Cleveland Browns (2018-22). He recorded 41



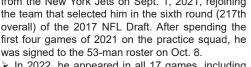
- In 2022, he played in four games with one start for the Browns.
- In 2019, Hubbard started 13 games at right tackle with the Browns.
- ➤ In 2018, he started a career-high 16 games in his first year in Cleveland.
- > During his college career at Alabama-Birmingham, he appeared in 40 games and notched 29 starts.
- > A native of Columbus, Ga., Hubbard's uncle is former NFL player Brentson Buckner, currently the defensive line coach for the Jacksonville
- > He is a native of Columbus, Ga.

#### 2023 Notes:

Placed on injured reserve on Nov. 25, 2023.

#### 62 - C/G COREY LEVIN 6-4, 307, 5th year, Chattanooga

Corey Levin was claimed by the Titans off waivers from the New York Jets on Sept. 1, 2021, rejoining the team that selected him in the sixth round (217th overall) of the 2017 NFL Draft. After spending the first four games of 2021 on the practice squad, he



- In 2022, he appeared in all 17 games, including starts at center in the final three games of the season.
- ➤ In 2021, he appeared in 12 games as a reserve.
- He played in 16 games during his previous stint with the Titans (2017-18) before spending time with Denver and Chicago in 2019 and New England in 2020. He signed with the Jets during the 2021 offseason and was there through the 2021 preseason.
- In 2018, he appeared in all 16 games for the Titans with one start (Oct. 21 vs. the Chargers in London).
- > As a rookie in 2017, Levin spent the entire season on the 53-man roster but did not see game action. He was inactive 14 times and did not play in two other contests.
- > A native of Dacula, Ga., he appeared in 52 career games with 51 starts at Chattanooga, 45 of which were consecutive. He developed versatility over his four-year collegiate career, making starts at left guard, and both tackle spots.

#### 75 - OL DILLON RADUNZ 6-6, 301, 3rd Year, North Dakota State

- > The Titans selected Dillon Radunz with the 53rd overall pick in the second round of the 2021 NFL Draft.
- ➤ In 2022, he appeared in 11 games, including four starts. He started two games at left guard and two games at right guard. His season came to an end on Dec. 21 when he was placed on injured reserve.
- > As a rookie in 2021, he appeared in 12 games with one start at left tackle.
- > A native of Becker, Minn., Radunz declared for the NFL Draft after North Dakota State's lone fall game his senior season, choosing to forego the Bisons' spring football schedule.
- > He started 32 collegiate games at NDSU and was a member of four Missouri Valley Football Conference championship teams and three NCAA Division I football national championships.
- In 2020, he made his 32nd consecutive and final start at left tackle for the Bison in the Oct. 3 season opener against Central Arkansas and helped the Bison rush for 276 yards in the 39-28 victory.
- As a junior in 2019, he started all 16 games at left tackle. In 12 regular season games, he played 682 snaps with 63 knockdowns and zero sacks allowed. NDSU rushed for a school-record 4,601 yards.
- He is a native of Becker, Minn.

#### 72 - OL CALVIN THROCKMORTON 6-5, 311, 3rd Year, Oregon

- > Claimed off waivers from the Carolina Panthers on Nov. 15, 2023.
- > Prior to joining the Titans, played in 40 total games for the New Orleans Saints (2021-22) and Carolina Panthers (2023).
- > Started seven games for the Panthers in 2023: four at right guard and three at left guard.
- > Originally signed by Saints as a free agent rookie
- in 2020. He spent his entire rookie season on New Orleans' practice squad before playing in 31 games with 20 starts from 2021-22.
- Played collegiately at Oregon, where he made 52 consecutive starts for the Ducks at every offensive line position except left guard.
- > Native of Bellevue, Wash.









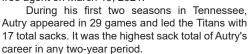
| No. | Name               | Ht  | Wt  | Exp | College               |
|-----|--------------------|-----|-----|-----|-----------------------|
| 96  | Autry, Denico      | 6-5 | 285 | 10  | Mississippi State     |
| 91  | Brown, Shakel (IR) | 6-3 | 295 | R   | Troy                  |
| 94  | Johnson, Jaleel    | 6-3 | 316 | 7   | lowa                  |
| 69  | McLendon Jr., TK   | 6-4 | 275 | R   | Eastern Kentucky      |
| 95  | Peko, Kyle         | 6-1 | 305 | 5   | Oregon State          |
| 98  | Simmons, Jeffery   | 6-4 | 305 | 5   | Mississippi State     |
| 93  | Tart, Teair        | 6-2 | 304 | 4   | Florida International |
|     |                    |     |     |     |                       |

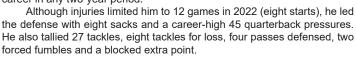
### #96 • DL DENICO AUTRY

6-5, 285, 10th Year, Mississippi State Click for complete bio

TennesseeTitans.com/Media

Defensive lineman **Denico Autry** is in his 10th NFL season and his third season with the Titans in 2023. He was signed by the Titans as an unrestricted free agent on March 19, 2021.





Autry has been one of the NFL's best in blocking opponent kicks and punts. From 2014 to 2022, he recorded a league-high total of 10 blocks, including three field goals, six extra points and one punt. He blocked an extra point in 2022.

In 2021, Autry appeared in all 17 games with 11 starts and finished second on the team with nine sacks. His sack total tied his career high, matching the nine sacks he had in 2018 as a member of the Indianapolis Colts. He added 32 tackles, 44 quarterback pressures, 10 tackles for loss and six passes defensed.

After entering the NFL as a rookie free agent with the Oakland Raiders in 2014, Autry played four seasons with the Raiders (2014-17) and then three seasons with the Indianapolis Colts (2018-20). During that time he appeared in 96 games with 56 starts and amassed 200 tackles, 30.5 sacks, 53 quarterback hits, 17 passes defensed, three forced fumbles and three fumble recoveries.

In 2020, Autry collected 33 tackles, 7.5 sacks, 10 quarterback pressures and nine tackles for loss in 14 games with the Colts. His 13 starts were the second-highest total of his career (14 in 2019).

In 2018, Autry led the Colts with a career-best nine sacks in his first season in Indianapolis. He also posted career highs with 13 tackles for loss and two forced fumbles.

The Albemarle, N.C., native played in 26 games (23 starts) in two seasons at Mississippi State University, totaling 73 tackles, 16 tackles for loss, six sacks and three forced fumbles. He spent his first two collegiate seasons at East Mississippi Community College where he was an NJCAA All-American and national champion.

#### 2023 Game Notes:

- > At New Orleans (9/10), totaled 1.5 sacks, five total tackles and six quarterback pressures. He registered his 14th career game with at least 1.5 sacks and his third career game with at least 1.5 sacks and five tackles. He split a seven-yard sack of Derek Carr with Arden Key in the second quarter and added a seven-yard solo sack later in the second quarter.
- ➤ Against the Los Angeles Chargers (9/17), notched five tackles, including a sack, and added two quarterback pressures. He ended the Chargers' first drive with a sack on third down, dropping Justin Herbert for a seven-yard loss. It was the 50th sack of Autry's 10-year NFL career, and it gave him 2.5 sacks in 2023. He became the 33rd NFL player to reach 50 sacks since he entered the NFL in 2014 and the 25th active player to do so.
- > At Cleveland (9/24), totaled two tackles, one sack, three quarterback

- pressures and a forced fumble. In the second quarter, he was credited with a forced fumble and a 16-yard sack of Deshaun Watson. He notched his sixth career forced fumble (second in 2023). It was his third consecutive game with at least one sack, which tied for the second-longest such streak of his career.
- > Against Cincinnati (10/1), contributed four tackles, a half sack and two quarterback pressures.
- > At Indianapolis (10/8), tied for the team lead with three quarterback pressures and added two tackles.
- ➤ Against Baltimore (10/15), blocked an extra point attempt by Justin Tucker in the second quarter to notch his NFL-leading 11th total blocked kick since entering the NFL in 2014, including seven blocks on extra points, three on field goals and one on a punt. His blocked extra point was the team's first blocked kick since Autry blocked an extra point attempt at Green Bay on Nov. 17, 2022. He added four tackles, including a tackle for loss, and two quarterback pressures.
- > Against Atlanta (10/29), totaled four tackles, one sack, three quarterback pressures and a team-high two passes defensed. In the second quarter, he sacked Desmond Ridder for a 10-yard loss to secure his sixth career season and his fourth consecutive season with at least five sacks.
- > At Pittsburgh (11/2), tallied three tackles, one quarterback pressure and one pass defensed.
- > At Tampa Bay (11/12), registered three tackles, including a sack, and led the team with five quarterback pressures. In the second quarter, he dropped Baker Mayfield for a one-yard loss. He secured his sixth career season and his fifth consecutive season with at least six sacks.
- > At Jacksonville (11/19), registered a tackle for loss and tied for the team lead with three quarterback pressures.
- ➤ Against Carolina (11/26), led the team with two sacks and seven quarterback pressures and tied for the team lead with three tackles for loss. He registered his 11th career game with at least two sacks, including four such performances since joining the Titans in 2021. He helped stop Carolina's first drive with an eight-yard tackle for loss on third down against running back Miles Sanders. In the third quarter, he helped end a Carolina drive with a nine-yard sack of Bryce Young on third down. In the fourth quarter, he added an eight-yard sack for his eighth sack of 2023. In doing so, he became the franchise's first player since Jevon Kearse (1999 to 2001) to record eight or more sacks in three consecutive seasons.
- ➤ Against Indianapolis (12/3), totaled four tackles, one sack, five quarterback pressures, one pass defensed and one forced fumble. He recorded his fifth career strip-sack (second of 2023) in the second quarter. With the Colts at Tennessee's five-yard line, he knocked the ball out of the hands of Gardner Minshew II, and Elijah Molden recovered for the Titans. He was credited with his seventh career forced fumble and his second forced fumble in 2023. With his ninth sack of 2023, he tied his career high, first set in 2018 and later matched in 2021.



#### Autry's Career Regular Season Statistics:

| Adily's Career <u>Regular Season</u> Statistics. |      |     |    |        |      |     |     |     |    |    |    |  |
|--|------|-----|----|--------|------|-----|-----|-----|----|----|----|--|
| Year   | Team | GP  | GS | Tackle | Sack | QBP | TFL | Int | PD | FF | FR |  |
| 2014   | Oak  | 10  | 0  | 13     | 0.0  | 1   | 3   | 0   | 0  | 0  | 0  |  |
| 2015   | Oak  | 14  | 8  | 29     | 3.0  | 7   | 6   | 0   | 4  | 0  | 0  |  |
| 2017   | Oak  | 16  | 3  | 35     | 5.0  | 9   | 9   | 0   | 7  | 0  | 0  |  |
| 2018   | Ind  | 12  | 11 | 37     | 9.0  | 11  | 13  | 0   | 1  | 2  | 1  |  |
| 2019   | Ind  | 14  | 14 | 32     | 3.5  | 11  | 4   | 0   | 4  | 1  | 0  |  |
| 2020   | Ind  | 14  | 13 | 33     | 7.5  | 10  | 9   | 0   | 0  | 0  | 0  |  |
| 2021   | Ten  | 17  | 11 | 32     | 9.0  | 44  | 10  | 0   | 6  | 0  | 0  |  |
| 2022   | Ten  | 12  | 8  | 27     | 8.0  | 45  | 8   | 0   | 4  | 2  | 0  |  |
| 2023   | Ten  | 12  | 10 | 38     | 9.0  | 42  | 10  | 0   | 4  | 2  | 0  |  |
| Totals   |      | 137 | 85 | 313    | 56.5 | 184 | 78  | 0   | 33 | 7  | 3  |  |

#### Autry's Career Postseason Statistics:

| Year          | Team | GP | GS ' | Tackle | Sack | QBP | TFL | Int | PD | FF | FR |
|---------------|------|----|------|--------|------|-----|-----|-----|----|----|----|
| 2016          | Oak  | 1  | 0    | 3      | 0.0  | 0   | 2   | 0   | 1  | 0  | 0  |
| 2018          | Ind  | 2  | 2    | 4      | 1.0  | 3   | 2   | 0   | 0  | 0  | 0  |
| 2020          | Ind  | 1  | 1    | 4      | 1.5  | 2   | 1   | 0   | 0  | 1  | 0  |
| 2021          | Ten  | 1  | 1    | 3      | 1.5  | 2   | 0   | 0   | 1  | 0  | 0  |
| <b>Totals</b> |      | 1  | 1    | 3      | 1.5  | 2   | 0   | 0   | 1  | 0  | 0  |

#### Autry's Regular Season Single-Game Highs:

**Tackles -** 9 vs. Houston (9/30/18)

Sacks - 3 at Jacksonville (12/2/18)

Forced Fumbles - 2 at Jacksonville (12/2/18)

Fumble Recovery - 1 (Three times, last vs. Miami, 11/25/18)

Pass Defensed - 2 (Four times, last vs. Atlanta, 10/29/23)

Tackles for Loss - 4 vs. Houston (9/30/18)

#### Autry's Playoff Single-Game Highs:

**Tackles -** 4 (Three times, last at Buffalo, 1/9/21)

Sacks - 1.5 (Twice, last vs. Cincinnati, 1/22/22)

Forced Fumbles - 1 at Buffalo (1/9/21)

Passes Defensed - 1 (Twice, last vs. Cincinnati, 1/22/22)

Tackles for Loss - 2 (Twice, last at Kansas City, 1/12/19)

#### MOST TOTAL BLOCKS FROM 2014-2023

Since entering the NFL in 2014, **Denico Autry** has recorded a total of 11 blocks, getting a hand on seven extra point attempts, three field goals and one punt. Autry leads the NFL in total blocks during that time.

Autry has blocked a kick in each of his first three seasons in Tennessee: a blocked field goal against Miami on Jan. 2, 2022; a blocked extra point at Green Bay on Nov. 17, 2022; and a blocked extra point against Baltimore on Oct. 15, 2023.

## Most total blocked field goals, extra points and punts, 2014 to 2023:

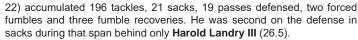
|        |                  | Dioonea |     |      |       |  |  |  |  |
|--------|------------------|---------|-----|------|-------|--|--|--|--|
| Player |                  | FG      | PAT | Punt | Total |  |  |  |  |
| 1.     | Denico Autry     | 3       | 7   | 1    | 11    |  |  |  |  |
| 2.     | Rasheem Green    | 3       | 2   | 0    | 5     |  |  |  |  |
|        | Henry Anderson   | 3       | 1   | 1    | 5     |  |  |  |  |
|        | Margus Hunt      | 2       | 3   | 0    | 5     |  |  |  |  |
|        | Ra'Shede Hageman | 1       | 4   | 0    | 5     |  |  |  |  |
| 6.     | William Gholston | 2       | 2   | 0    | 4     |  |  |  |  |
|        | Vincent Taylor   | 3       | 1   | 0    | 4     |  |  |  |  |
|        | Shelby Harris    | 4       | 0   | 0    | 4     |  |  |  |  |
|        | Cory Littleton   | 0       | 0   | 4    | 4     |  |  |  |  |
|        | Derek Barnett    | 2       | 2   | 0    | 4     |  |  |  |  |
|        | Miles Killebrew  | 0       | 0   | 4    | 4     |  |  |  |  |
|        |                  |         |     |      |       |  |  |  |  |

#### **#98 • DT JEFFERY SIMMONS**

6-4, 305, 5th Year, Mississippi State Click for complete bio

Defensive lineman **Jeffery Simmons** is in his fifth NFL season in 2023. He was selected by the Titans in the first round (19th overall) of the 2019 NFL Draft.

During his first four seasons, Simmons appeared in 56 games with 54 starts and earned two Pro Bowl berths. The two-time team captain (2021-



In 2022, Simmons appeared in 15 games and anchored a unit that ranked first in the NFL in rushing defense (76.9 opponent rushing yards per game). En route to his second consecutive Pro Bowl appearance, he totaled 53 tackles, 7.5 sacks, 43 quarterback pressures, nine tackles for loss, one forced fumble and a career-high seven passes defensed, which tied for the fourth-best mark among all NFL defensive linemen. Simmons and Arizona's J.J. Watt were the NFL's only players in 2022 with at least seven sacks and seven passes defensed.

Before the start of the 2021 season, Simmons was named a team captain for the first time in his career, and he went on to become one of six players on the roster to start all 17 games. He was named to his first career Pro Bowl and added Associated Press second-team All-Pro honors after setting career highs in several categories, including sacks (8.5), tackles (54), quarterback pressures (58), tackles for loss (12) and passes defensed (six). He led the squad in pressures and placed third in sacks. Among all defensive tackles in the NFL, his 8.5 sacks ranked sixth. In the divisional playoffs, he set a franchise postseason record with three sacks.

In 2020, Simmons appeared and started in 15 games. With three defensive fumble recoveries, he tied **Chase Young** for the most in the NFL in 2020 and was the first Titans defender with three fumble recoveries in a season since 2005, when linebacker **Brad Kassell** accomplished the feat. Simmons ranked second on the team with 19 quarterback pressures and added 49 tackles, three sacks, three tackles for loss, five passes defensed and one forced fumble. In the franchise's "Titans era" (since 1999), he became the first player to post at least three fumble recoveries, three sacks and five passes defensed in the same season. He also had three tackles and a tackle for loss in one playoff contest.

Simmons began his rookie season on the non-football injury list due to a knee injury he suffered during training in February 2019. He missed the first six games of the season before joining the 53-man roster in Week 7.





His rookie totals included 40 tackles, two sacks, two tackles for loss, 14 quarterback pressures and one pass defensed in nine games (seven starts). He added four tackles, three quarterback pressures and a fumble recovery in three playoff contests.

During a three-year career as a defensive tackle at Mississippi State, Simmons appeared in 38 contests with 28 starts. He finished his career ranked sixth in school history with 32.5 tackles for loss. He also tied for sixth in MSU annals with five forced fumbles and tied for fourth with three blocked kicks. His totals also included 163 tackles, seven sacks, seven passes defensed and two defensive touchdowns.

He was a first-team All-SEC selection as a sophomore and junior and was one of two players in the nation to be named a Bednarik Award Semifinalist in both 2017 and 2018.

As a junior in 2018, Simmons was named second-team All-American after totaling 63 tackles, 17 tackles for loss and two sacks. His 17 tackles for loss led the team, ranked fourth in the SEC and were the third-most in single-season school history.

During his sophomore season (2017), he set a career high with five sacks and added 12 tackles for loss. With three total blocked kicks and punts, he became the first SEC player since 2004 to lead the nation in the category.

Simmons is a native of Macon, Miss.

TennesseeTitans.com/Media

#### 2023 Game Notes:

- > At New Orleans (9/10), totaled five tackles, one sack, two tackles for loss and three quarterback pressures. He recorded his first sack of the season in the second quarter, dropping Derek Carr for a three-yard loss. It was his third consecutive Week 1 game with at least one sack.
- > Against the Los Angeles Chargers (9/17), credited with five tackles, including a sack, and also tied for the team lead with four quarterback pressures. In the third quarter, he ended a Chargers drive with a nine-yard sack on third down. It marked the first time in his career he posted at least one sack in Week 1 and Week 2.
- > At Cleveland (9/24), led the team with four quarterback pressures and added a pair of tackles.
- > Against Cincinnati (10/1), totaled two tackles, including a half sack, and led the team with five quarterback pressures. In the second quarter, he helped end a Bengals drive by combining with Denico Autry for an eightyard sack of Joe Burrow. He recorded at least a half sack in three of the team's first four games of the season.
- > At Indianapolis (10/8), tied for the team lead with three quarterback pressures and added three tackles.
- > Against Baltimore (10/15), tallied two tackles and two quarterback pressures
- ➤ Against Atlanta (10/29), tied for the team high with two sacks, led the team with six quarterback pressures, and added six total tackles and one forced fumble. In the first quarter, he dropped Desmond Ridder for a 10-yard sack. In the second quarter, he forced a turnover on his second career strip-sack. He stripped the ball from Ridder, and Azeez Al-Shaair recovered for the Titans, leading to a Titans touchdown on the ensuing drive. Simmons became the 11th Titans/Oilers player to reach 25 career sacks since individual sacks became an official NFL statistic in 1982.
- > At Pittsburgh (11/2), posted seven tackles, one quarterback pressure and one tackle for loss. He also entered the game on offense and served as a blocker on Derrick Henry's two-yard touchdown run in the second quarter.
- > At Tampa Bay (11/12), tallied four tackles, two quarterback pressures and one pass defensed.
- ➤ At Jacksonville (11/19), tallied two tackles, a tackle for loss and two quarterback pressures on defense. He also lined up on the offensive side of the ball and scored a touchdown on the first reception of his career—a two-yard touchdown reception on a pass from Will Levis in the fourth quarter. He became the Titans' first primarily-defensive player with a touchdown reception since safety Dane Cruikshank's touchdown catch on a fake punt against the Houston Texans on Sept. 16, 2018. Simmons also became the NFL's first defensive lineman with a touchdown reception since Miami's Christian Wilkins against the New York Jets on Dec. 19, 2021. He also served as a lead back on offense for Derrick Henry's fourth-and-one conversion on a five-yard run in the second quarter. Also in the second quarter, he helped stall a Jaguars drive with a one-yard tackle for loss on Travis Etienne on third-and-one.
- ➤ Against Carolina (11/26), accumulated five tackles, one sack, three tackles for loss and one fumble recovery. It was the first game of his career in which he reached all of those numbers, and he became the first NFL player to do so in 2023. The most recent was the New York Giants' Kayvon Thibodeaux at Washington on Dec. 18, 2022. His three tackles for loss tied his career high, matching his output at the Los Angeles Rams on



Nov. 7, 2021. In the second quarter, he recorded a takeaway, recovering a fumble by Bryce Young to set up a Titans touchdown on the ensuing drive. It was Simmons' fourth career fumble recovery and his first in 2023. In the third quarter, he sacked Bryce Young for a seven-yard loss to secure his third consecutive season with at least five sacks. He also notched five quarterback pressures in the contest.

> Against Indianapolis (12/3), posted two tackles and one quarterback pressure before exiting in the third quarter with an injury.

#### Simmons' Career Regular Season Statistics:

| Year   | GP | GS | Tackle | Sack | QBP | TFL | Int | PD | FF | FR |
|--------|----|----|--------|------|-----|-----|-----|----|----|----|
| 2019   | 9  | 7  | 40     | 2.0  | 14  | 2   | 0   | 1  | 0  | 0  |
| 2020   | 15 | 15 | 49     | 3.0  | 20  | 3   | 0   | 5  | 1  | 3  |
| 2021   | 17 | 17 | 54     | 8.5  | 58  | 12  | 0   | 6  | 0  | 0  |
| 2022   | 15 | 15 | 53     | 7.5  | 43  | 9   | 0   | 7  | 1  | 0  |
| 2023   | 12 | 12 | 44     | 5.5  | 38  | 11  | 0   | 1  | 1  | 1  |
| Totals | 68 | 66 | 240    | 26.5 | 173 | 37  | 0   | 20 | 3  | 4  |

#### Simmons' Career Postseason Statistics:

| Year   | GP | GS | Tackle | Sack | QBP | TFL | Int | PD | FF | FR |
|--------|----|----|--------|------|-----|-----|-----|----|----|----|
| 2019   | 3  | 0  | 4      | 0.0  | 3   | 0   | 0   | 0  | 0  | 1  |
| 2020   | 1  | 1  | 3      | 0.0  | 0   | 1   | 0   | 0  | 0  | 0  |
| 2021   | 1  | 1  | 8      | 3.0  | 3   | 3   | 0   | 0  | 0  | 0  |
| Totals | 5  | 2  | 15     | 3.0  | 6   | 4   | 0   | 0  | 0  | 1  |

#### Simmons' Regular Season Single-Game Highs:

Tackles - 7 vs. Cleveland (12/6/20)

Sacks - 3 at Los Angeles Rams (11/7/21)

Forced Fumbles - 1 (Twice, last vs. N.Y. Giants, 9/11/22)

Fumble Recoveries - 1 (Four times, last vs. Carolina, 11/26/23)

#### Simmons' Playoff Single-Game Highs:

Tackles - 8 vs. Cincinnati (1/22/22)

Sacks - 3 vs. Cincinnati (1/22/22)

Forced Fumbles - 1 (Twice, last vs. N.Y. Giants, 9/11/22)

Fumble Recoveries - 1 at Baltimore (1/11/20)

#### 2021-22 TACKLES, SACKS & PASSES DEFENSED

**Jeffery Simmons** earned his first two Pro Bowl berths in 2021 and 2022. Over those two seasons, he was one of only four NFL players with at least 100 total tackles, 15 sacks and 10 passes defensed. The rest of the group included **Maxx Crosby, Cameron Heyward** and **T.J. Watt.** Simmons and Heyward were the only interior defensive linemen in the league to accomplish the feat.

NFL players with a minimum of 100 tackles, 15 sacks and 10 passes defensed from 2021 to 2022:

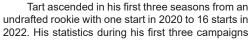
|                 |            | Total   |       | Passes   |  |
|-----------------|------------|---------|-------|----------|--|
| Player          | Team       | Tackles | Sacks | Defensed |  |
| Jeffery Simmons | Tennessee  | 107     | 16.0  | 13       |  |
| Maxx Crosby     | Las Vegas  | 144     | 20.5  | 11       |  |
| Cameron Heyward | Pittsburgh | 163     | 20.5  | 13       |  |
| T.J. Watt       | Pittsburgh | 103     | 28.0  | 12       |  |

## #93 • NT TEAIR TART

## 6-2, 304, 4th Year, Florida International *Click for complete bio*

TennesseeTitans.com/Media

Nose tackle **Teair Tart** (first name pronounced "tee-AIR") is in his fourth NFL season in 2023. He joined the Titans as a rookie free agent following the 2020 NFL Draft.



included 55 tackles, 1.5 sacks, one interception and six passes defensed.

In 2022, Tart's 16 starts at nose tackle established a career high. He also established career-best totals with 34 tackles, 1.5 sacks, 22 quarterback pressures, five tackles for loss, one interception, six passes defensed and one fumble recovery. He helped the Titans finish with the NFL's top rushing defense (76.9 opponent rushing yards per game).

In 2021, he appeared in 11 games with 10 starts. His totals included 16 tackles, three quarterback pressures and two tackles for loss, giving him career highs in each category.

In 2020, he appeared in seven games as a rookie and totaled five tackles, two quarterback pressures, one tackle for loss, one pass defensed.

The Philadelphia, Pa., native appeared in 23 games with 10 starts over two seasons at Florida International, totaling 51 tackles, 19.0 tackles for loss, six sacks, one pass defensed, five quarterback pressures and two forced fumbles.

Tart also played at Ellsworth (Iowa) Community College in 2017 and ASA (N.Y.) College in 2016.

#### 2023 Game Notes:

- > At New Orleans (9/10), totaled five tackles, including a tackle for loss.
- > Against the Los Angeles Chargers (9/17), tallied two tackles, one tackle for loss and one quarterback pressure.
- > At Cleveland (9/24), tallied three tackles, two quarterback pressures and one tackle for loss.
- > Against Cincinnati (10/1), finished second on the team and tied a career high with four quarterback pressures.
- > At Indianapolis (10/8) and against Baltimore (10/15), he was inactive due to a toe injury.
- > Against Atlanta (10/29), returned to the lineup and posted one tackle and one quarterback pressure.
- > At Pittsburgh (11/2), posted one tackle for loss and one quarterback pressure
- > At Tampa Bay (11/12), totaled three tackles, one sack and two tackles for loss. He sacked Baker Mayfield for a seven-yard loss in the first quarter.
- > At Jacksonville (11/19), posted three tackles, a tackle for loss and a quarterback pressure.
- Against Carolina (11/26), credited with a tackle for loss.
- > Against Indianapolis (12/3), registered one tackle.

#### Tart's Career Regular Season Statistics:

| Year   | GP | GS | Tackle | Sack | QBP | TFL | Int | PD | FF | FR |
|--------|----|----|--------|------|-----|-----|-----|----|----|----|
| 2020   | 7  | 1  | 5      | 0.0  | 2   | 1   | 0   | 1  | 0  | 0  |
| 2021   | 11 | 10 | 16     | 0.0  | 3   | 2   | 0   | 0  | 0  | 0  |
| 2022   | 16 | 16 | 34     | 1.5  | 22  | 5   | 1   | 6  | 0  | 1  |
| 2023   | 10 | 8  | 20     | 1.0  | 11  | 7   | 0   | 0  | 0  | 0  |
| Totals | 44 | 35 | 75     | 2.5  | 38  | 15  | 1   | 7  | 0  | 1  |

#### Tart's Career Postseason Statistics:

| Year   | GP | GS | Tackle | Sack | QBP | TFL | Int | PD | FF | FR |
|--------|----|----|--------|------|-----|-----|-----|----|----|----|
| 2020   | 0  | 0  | 0      | 0.0  | 0   | 0   | 0   | 0  | 0  | 0  |
| 2021   | 0  | 0  | 0      | 0.0  | 0   | 0   | 0   | 0  | 0  | 0  |
| Totals | 0  | 0  | 0      | 0.0  | 0   | 0   | 0   | 0  | 0  | 0  |

#### Tart's Regular Season Single-Game Highs:

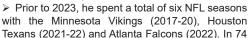
**Tackles** - 6 vs. Dallas (12/29/22)

Sacks - 1 (Twice, last at Tampa Bay, 11/12/23) Interceptions - 1 at Indianapolis (10/2/22) Fumble Recoveries - 1 vs. Dallas (12/29/22)

#### **MORE TITANS DEFENSIVE LINEMEN**

#### 94 - DT JALEEL JOHNSON 6-3, 316, 7th Year, Iowa

➤ Jaleel Johnson was re-signed to the practice squad on Sept. 20, 2023 after initially spending time with the Titans during the 2023 offseason and training camp. He was promoted to the 53-man roster on Oct. 28, 2023.



career games during that time, he logged 21 starts, 125 tackles, 6.5 sacks, 11 tackles for loss, one forced fumble and two fumble recoveries.

- ➤ In 2022, he split the season between Atlanta (six games) and Houston (three games, one start). He totaled 15 tackles, one sack and one fumble recovery.
- > In 2020, Johnson started all 16 games for the Vikings and totaled 44 tackles, 1.5 sacks and three tackles for loss.
- > The Brooklyn, N.Y., native entered the NFL as a fourth-round selection by the Vikings in the 2017 NFL Draft from the University of Iowa, where he earned first-team All-Big 10 honors as a senior. During his Hawkeye career, he tallied 112 tackles and 13 sacks in 47 games.

#### 69 - DE TK McLENDON JR. 6-4, 275, Rookie, Eastern Kentucky

- > TK McLendon Jr. was signed by the Titans as a rookie free agent on May 12, 2023.
- ➤ In two seasons at Eastern Kentucky (2021-22), he appeared in 21 games with 15 starts. He transferred to Eastern Kentucky from Louisiana State after the 2020 season and switched positions from tight end to defensive end.
- ➤ As a graduate in 2022, started all 12 games for Eastern Kentucky and led the team with 11.5 tackles for loss and six sacks. He added 58 tackles, two pass breakups, one forced fumble and one fumble recovery. He was an All-ASUN selection.
- > He appeared in three games over two seasons at Louisiana State (2019-20).
- ➤ Prior to attending Louisiana State, he was a tight end at Copiah-Lincoln Community College (2017-18), where he appeared in 18 games over two years and recorded eight receptions for 106 yards and two touchdowns.
- He is a native of Soperton, Ga.

#### 2023 Game Notes:

- > At Tampa Bay (11/12), registered two tackles in his NFL debut.
- > Against Carolina (11/26), registered his first career start and recorded one tackle.

#### 95 - DT KYLE PEKO 6-1, 305, 5th Year, Oregon State

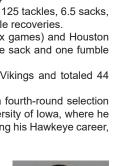
- ➤ Kyle Peko (last name pronounced "PECK-oh") rejoined the Titans as a free agent on August 14, 2023.
- ➤ Prior to rejoining the Titans in 2023, Peko appeared in 29 career NFL games with three starts, totaling two sacks, 34 tackles and one forced fumble.
- ➤ Most recently, he played in eight games for the Raiders in 2022 after spending time with the Denver

Broncos (2016-18, 2019-20), Buffalo Bills (2018-19), Indianapolis Colts (2019) and Titans (2021).

- In 2022, he notched 11 tackles in eight games for the Raiders.
- > In 2021, Peko appeared in eight games for the Titans, making three starts. He finished the year with 10 tackles and two sacks. He also recorded a half sack in the Titans' postseason game.
- ➤ He initially signed with Denver as an undrafted free agent in 2016.
- ➤ In one season at Oregon State, Peko started 12 games and was named Pac-12 All-Conference Honorable Mention. In that season, he was the top tackler among defensive lineman (45), recorded 4.5 tackles for loss, and blocked two kicks.
- ➤ A native of La Habra, Calif., he is the cousin of NFL players Domata Peko (Bengals, 2006-20) and Siitupe Peko (Colts, 2001-06).

#### 2023 Game Notes:

> At Tampa Bay (11/12), tied a career high with four tackles.







| No. | Name                  | Ht  | Wt  | Exp | College          |
|-----|-----------------------|-----|-----|-----|------------------|
| 2   | Al-Shaair, Azeez      | 6-2 | 228 | 5   | Florida Atlantic |
| 45  | Campbell, Chance (IR) | 6-2 | 232 | 2   | Mississippi      |
| 50  | Gibbens, Jack         | 6-3 | 242 | 1   | Minnesota        |
| 57  | Gifford, Luke         | 6-3 | 243 | 5   | Nebraska         |
| 52  | Jones, Joe            | 6-0 | 240 | 7   | Northwestern     |
| 56  | Rice, Monty           | 6-0 | 233 | 3   | Georgia          |

#### #2 • LB AZEEZ AL-SHAAIR

6-2, 228, 5th Year/1st with Titans, Florida Atlantic Click for complete bio

TennesseeTitans.com/Media

Linebacker **Azeez Al-Shaair** (name pronounced "uh-ZEEZ al-SHY-er") is in his fifth NFL season and his first campaign with the Titans in 2023. He was signed as an unrestricted free agent on March 20, 2023.



Prior to joining the Titans, Al-Shaair played 56 games with 31 starts in four seasons (2019-22) with

the San Francisco 49ers. He totaled 199 tackles, two sacks, 11 tackles for loss, two interceptions, seven passes defensed, two forced fumbles and three fumble recoveries.

In 2022, he appeared in 12 games with nine starts. San Francisco boasted the league's top-ranked defense, allowing only 300.6 yards and 16.2 points per game, both of which led the NFL.

In 2021, he set career marks with 13 starts, 103 tackles, two fumble recoveries and two sacks. He matched career highs with one interception and one forced fumble.

The Tampa, Fla., native entered the NFL in 2019 as undrafted college free agent from Florida Atlantic. During college, he was a four-year starter and recorded 397 tackles, 32.5 tackles for loss, 7.5 sacks, two forced fumbles and one interception. He earned all-conference honors following his junior season.

#### 2023 Game Notes:

- > At New Orleans (9/10), started and was credited with six tackles in his Titans debut.
- > Against the Los Angeles Chargers (9/17), tied for second place on the defense with eight tackles.
- > At Cleveland (9/24), tied for third on the defense with nine total tackles, including a sack and two tackles for loss. In the first quarter, he recorded his first sack of the season, dropping Deshaun Watson for a two-yard loss. It was his third career sack.
- > Against Cincinnati (10/1), finished second on the defense with nine tackles, including a tackle for loss. He added a team-high two passes defensed and two quarterback pressures.
- > At Indianapolis (10/8), led the defense and tied his career high with 15 tackles. The only previous time he reached the 15-tackle mark was as a member of the San Francisco 49ers at Seattle on Dec. 5, 2021. He became the first Titans defender to record 15 tackles in a game (press box tally) since Jayon Brown registered 15 total stops against the Jacksonville Jaguars on Nov. 24, 2019.
- ➤ Against Baltimore (10/15), led the defense and tied his career high with 15 tackles for the second consecutive week. He became the first Titans defender to record 15 tackles in back-to-back games (press box tackle statistics) since at least the beginning of the 2000 season, and he became the NFL's first player in 2023 to accomplish the feat. He added a quarterback pressure against the Ravens.
- > Against Atlanta (10/29), led the defense with 11 tackles and added a fumble recovery and a quarterback pressure. He recorded a takeaway in the second quarter, pouncing on the ball after a Desmond Ridder fumble. It was his first fumble recovery of 2023 and his fourth career fumble recovery. The turnover led to a Titans touchdown on the ensuing drive.
- > At Pittsburgh (11/2), led the team in tackles for the fourth consecutive week. He totaled 10 tackles and added a pass defensed.
- > At Tampa Bay (11/12), ranked third on the defense with six tackles.

- > At Jacksonville (11/19), totaled five tackles.
- > Against Carolina (11/26), tied for second on the defense with eight tackles to reach the 100-tackle mark on the season (102) for the second time in his career (102 tackles in 2021).
- ➤ Against Indianapolis (12/3), finished second on the team with 12 tackles and tied for the team lead with one sack. He increased his season total to 114 tackles to establish a new career high, eclipsing the 102 tackles he had as a member of the San Francisco 49ers in 2021. He was credited with a sack of Gardner Minshew II when he dropped the quarterback for no gain in the second quarter. He notched his second sack of the season to tie his career high and improve his career total to four sacks.

#### Al-Shaair's Career Regular Season Statistics:

| Year   | Team | GP | GS | Tackle | Sack | QBP | TFL | Int | PD | FF | FR |
|--------|------|----|----|--------|------|-----|-----|-----|----|----|----|
| 2019   | SF   | 15 | 4  | 11     | 0.0  | 0   | 0   | 0   | 0  | 0  | 0  |
| 2020   | SF   | 16 | 5  | 34     | 0.0  | 1   | 1   | 1   | 2  | 1  | 0  |
| 2021   | SF   | 13 | 13 | 102    | 2.0  | 5   | 9   | 1   | 5  | 1  | 2  |
| 2022   | SF   | 12 | 9  | 44     | 0.0  | 3   | 1   | 0   | 0  | 0  | 1  |
| 2023   | Ten  | 12 | 12 | 114    | 2.0  | 8   | 4   | 0   | 4  | 0  | 1  |
| Totals |      | 68 | 43 | 305    | 4.0  | 17  | 15  | 2   | 11 | 2  | 4  |

#### Al-Shaair's Career Postseason Statistics:

| Year   | Team | GP | GS | Tackle | Sack | QBP | TFL | Int | PD | FF | FR |
|--------|------|----|----|--------|------|-----|-----|-----|----|----|----|
| 2021   | SF   | 3  | 1  | 13     | 0.0  | 2   | 0   | 0   | 0  | 0  | 0  |
| 2022   | SF   | 3  | 3  | 12     | 0.0  | 0   | 0   | 0   | 0  | 0  | 0  |
| Totals |      | 6  | 4  | 25     | 0.0  | 2   | 0   | 0   | 0  | 0  | 0  |

#### Al-Shaair's Regular Season Single-Game Highs:

Tackles - 15 (Three times, last vs. Baltimore, 10/15/23)

Sacks - 1 (Four times, last vs. Indianapolis, 12/3/23)

Tackle For Loss - 3 at Cincinnati (12/12/21)

Interceptions - 1 (Twice, last vs. Minnesota, 11/28/21)

Passes Defensed - 2 (Twice, last vs. Cincinnati, 10/1/23)

Forced Fumbles - 1 (Twice, last at Seattle, 12/5/21)

Fumble Recoveries - 1 (Four times, last vs. Atlanta, 10/29/23)

#### Al-Shaair's Playoff Single-Game Highs:

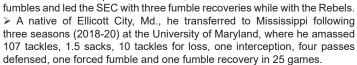
Tackles - 7 vs. Dallas (1/22/23)



#### MORE TITANS INSIDE LINEBACKERS

#### 45 - LB CHANCE CAMPBELL 6-2, 232, 2nd Year, Mississippi

- > The Titans selected Chance Campbell in the sixth round (219th overall) of the 2022 NFL Draft.
- In 2022, he spent his entire rookie season on injured reserve.
- In one season at Mississippi (2021), Campbell started all 13 games and led the team with 109 tackles. He added six sacks, 11 quarterback pressures, 12.5 tackles for loss, two passes defensed, three forced



> As a junior in 2020, he saw action in five games and made four starts for the Terrapins, leading the squad with 43 tackles. He earned All-Big Ten honorable mention.

#### 2023 Game Notes:

- > At Cleveland (9/24), made his NFL debut. He totaled two tackles on defense and one tackle on special teams.
- Placed on injured reserve on Nov. 15, 2023.

#### 50 - LB JACK GIBBENS

#### 6-3, 242, 2nd Year, Minnesota

- > Jack Gibbens was originally signed by the Titans as an undrafted free agent on May 13, 2022. He rejoined the team on the practice squad on Sept. 12 after being waived in the final roster cutdown.
- ➤ As a rookie in 2022, he appeared in five games with two starts. His totals included 27 tackles, one interception and one special teams tackle.
- > Prior to reaching the NFL, he appeared in 13 games with 13 starts in one season at Minnesota (2021), totaling 92 tackles, 4.5 tackles for loss, three passes defensed and one forced fumble.
- > Transferred to Minnesota after playing four seasons at Abilene Christian (2017-20) where he saw action in 39 games and recorded 257 tackles, 22 tackles for loss, seven sacks, five interceptions, 11 passes defensed, one forced fumble, three fumble recoveries and one blocked kick.
- Gibbens is a native of Bulverde, Texas.

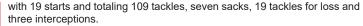
#### 2023 Game Notes:

- > At New Orleans (9/10), started and ranked third on the defense with seven tackles, including a tackle for loss.
- > At Cleveland (9/24), started and posted seven tackles, two quarterback pressures and one special teams tackle.
- Against Cincinnati (10/1), led the team and tied his career high with 10 tackles. He added a pass defensed.
- > At Indianapolis (10/8), finished second on the team and matched his career high with 10 tackles.
- > Against Baltimore (10/15), registered nine tackles and a quarterback pressure.
- > Against Atlanta (10/29), totaled five tackles, including a sack. In the second quarter, he registered his first career sack, dropping Desmond Ridder for a nine-yard loss.
- > At Pittsburgh (11/2), posted six tackles.
- Against Indianapolis (12/3), led the team with a career-high 13 tackles and added a pass defensed and a quarterback pressure.

#### **57 - LB LUKE GIFFORD**

#### 6-3, 243, 5th Year/1st with Titans, Nebraska

- > Luke Gifford was signed by the Titans as an unrestricted free agent on March 20, 2023.
- Gifford joined the Titans after playing four years (2019-22) with the Dallas Cowboys as a standout special teams player. He totaled 40 tackles on defense and 30 special teams stops in 46 games.
- In 2022, he led the Cowboys with 12 special teams tackles and forced a fumble.
- In both 2021 and 2020, he was second on the team in special teams tackles with a combined 12 stops and a blocked punt.
- ➤ He played four seasons at Nebraska (2015-18), appearing in 29 games



- As a senior captain, he tallied 62 tackles, 13 tackles for loss, 5.5 sacks, two interceptions and a forced fumble in 12 games, earning All-Big Ten honorable mention. His 5.5 sacks were the most by a Cornhusker linebacker since 2005.
- He is a native of Lincoln, Neb.

#### 2023 Game Notes:

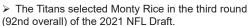
> At New Orleans (9/10), saw action on special teams in his Titans debut. > At Cleveland (9/24), recorded his first career start, opening the game at outside linebacker. He led the team with two special teams tackles.

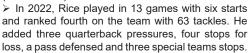
## 52 - LB JOE JONES

#### 6-0, 240, 7th Year, Northwestern

- > Re-signed with the Titans as a free agent on Oct. 24, 2023.
- > Prior to 2023, played in 73 career games and tallied 47 special teams tackles.
- > Jones spent the 2021 and 2022 seasons with the Titans, where he played in 24 games and led the team in special teams tackles in 2022, good for second-highest in the league.
- > Before joining the Titans, Jones spent four seasons (2017-20) with
- Jones originally signed with the Cowboys as a rookie free agent in 2017. He has also spent with the Chargers, Seahawks and Buccaneers.
- ➤ Appeared in 27 games at Northwestern (2013-16), where he totaled 70 tackles, three sacks, two passes defensed and one fumble recovery as a Wildcat.
- A native of Plano, Ill., Jones' father, Joseph, was a hurdler at Penn State.

#### 56 - LB MONTY RICE 6-0, 233, 2nd Year, Georgia





➤ In 2021, he appeared in 10 games with four starts before finishing the season on injured reserve. He registered 30 tackles and one pass defensed.

- The Huntsville, Ala., native played four seasons at Georgia (2017-20) where he appeared in 47 games with 28 starts and tallied 219 tackles, 10.5 tackles for loss, two sacks, 21 quarterback pressures, five passes defensed, three forced fumbles and one fumble recovery returned for a touchdown for the Bulldogs.
- In 2020, Rice was named a finalist for the Butkus Award, which recognizes the nation's best linebacker, after amassing 49 tackles, four tackles for loss, one sack, one pass defensed, two forced fumbles and one fumble recovery returned for a score.
- > As a junior in 2019, Rice was Georgia's leading tackler with 89 total stops.
- In 2018, he played in nine games and made five starts. Finished as Georgia's third-leading tackler with 59 stops. Also posted 1.5 tackles for loss, one sack, two quarterback pressures, one pass defensed and one forced fumble.

#### 2023 Game Notes:

- > At New Orleans (9/10), recorded two stops on special teams.
- > At Pittsburgh (11/2), led the team and established a career high with three special teams tackles.
- > At Jacksonville (11/19), led the defense with eight tackles, including a tackle for loss.







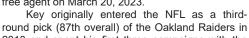


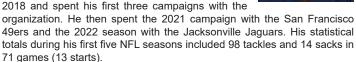
| No. | Name               | Ht  | Wt  | Exp | College         |
|-----|--------------------|-----|-----|-----|-----------------|
| 51  | Gipson, Trevis     | 6-4 | 263 | 4   | Tulsa           |
| 49  | Key, Arden         | 6-5 | 240 | 6   | Louisiana State |
| 58  | Landry III, Harold | 6-2 | 252 | 6   | Boston College  |
| 42  | Murphy, Caleb      | 6-3 | 254 | R   | Ferris State    |
| 99  | Weaver, Rashad     | 6-4 | 259 | 3   | Pittsburgh      |
|     |                    |     |     |     |                 |

#### #49 • OLB ARDEN KEY

6-5, 240, 6th Year/1st with Titans, Louisiana State Click for complete bio

Outside linebacker **Arden Key** is in his sixth NFL season and his first campaign with the Titans in 2023. He was signed by the Titans as an unrestricted free agent on March 20, 2023.





In 2022, Key played 17 games with three starts for the Jaguars and totaled 27 tackles, 4.5 sacks, 38 quarterback pressures, five tackles for loss and a fumble recovery. His 38 pressures ranked second for the Jaguars, and over the last five weeks of the season, he posted 25 pressures, which ranked second in the league behind Nick Bosa over that time frame. He was a key figure in helping the Jaguars win the AFC South and advance to the divisional round of the playoffs.

In 2021, Key notched a career-best 6.5 sacks to go along with 22 tackles and 25 quarterback pressures in his lone season with the 49ers.

During a three-year career at Louisiana State University, Key totaled 21 sacks and 26.5 tackles for loss. As a sophomore, he earned all-conference honors, while setting the school record for sacks in a season (12.0).

He is a native of Atlanta, Ga.

#### 2023 Game Notes:

- > At New Orleans (9/10), made his Titans debut and tied for the team lead with 1.5 sacks. He also led the team with a career-high 11 quarterback pressures, the most by any NFL player in Week 1 through Sunday, Sept. 10. He tied his career high in sacks, equaling his previous high of 1.5 sacks against Dallas as a member of the Jacksonville Jaguars on Dec. 18, 2022. In the second quarter, he tallied his first sack of the season, dropping Derek Carr for a six-yard loss. Later in the second quarter he shared a seven-yard sack with Denico Autry later in the second quarter. His totals also included four total tackles, which tied his career high, and one pass defensed.
- > Against the Los Angeles Chargers (9/17), tied for the team lead with four quarterback pressures.
- > At Cleveland (9/24), tallied three tackles and three quarterback pressures.
- > Against Cincinnati (10/1), sacked Joe Burrow for a 10-yard loss in the fourth quarter. He also totaled two quarterback pressures.
- > At Indianapolis (10/8), posted two tackles and two quarterback pressures.
- > Against Baltimore (10/15), led the defense with four quarterback pressures.
- > Against Atlanta (10/29), registered two tackles and four quarterback
- > At Pittsburgh (11/2), registered two tackles and one quarterback pressure.
- > At Jacksonville (11/19), posted three tackles and tied for the team lead with three quarterback pressures.
- > Against Carolina (11/26), totaled two tackles, four quarterback pressures, one sack and one forced fumble. In the second quarter, he recorded a strip-sack of Bryce Young to force a turnover. It was his first career forced fumble and his first career strip-sack. The ball was recovered

by defensive tackle Jeffery Simmons to set up a Titans touchdown on the ensuing drive.

> Against Indianapolis (12/3), teamed with Harold Landry III for a nineyard sack of Gardner Minshew II in the fourth quarter. The sack was on third down to force a Colts field goal. He also contributed five quarterback pressures.

#### Key's Career Regular Season Statistics:

| Year   | leam  | GP | GS | Tackle | Sack | QBP | TFL | Int | PD | FF | FR |
|--------|-------|----|----|--------|------|-----|-----|-----|----|----|----|
| 2018   | Oak   | 16 | 10 | 30     | 1.0  | 13  | 4   | 0   | 0  | 0  | 0  |
| 2019   | Oak   | 7  | 0  | 4      | 2.0  | 14  | 2   | 0   | 0  | 0  | 0  |
| 2020   | LV    | 14 | 0  | 15     | 0.0  | 28  | 2   | 0   | 2  | 0  | 0  |
| 2021   | SF    | 17 | 0  | 22     | 6.5  | 25  | 5   | 0   | 1  | 0  | 0  |
| 2022   | Jax   | 17 | 3  | 27     | 4.5  | 38  | 5   | 0   | 2  | 0  | 1  |
| 2023   | Ten   | 12 | 5  | 20     | 4.0  | 43  | 2   | 0   | 1  | 1  | 0  |
| NFL To | otals | 83 | 18 | 118    | 18.0 | 161 | 20  | 0   | 6  | 1  | 1  |

#### Key's Career Postseason Statistics:

| Year   | Team     | GP | GS | Tackle | Sack | QBP | TFL | Int | PD | FF | FR |
|--------|----------|----|----|--------|------|-----|-----|-----|----|----|----|
| 2021   | SF       | 3  | 0  | 2      | 0.0  | 3   | 0   | 0   | 0  | 0  | 0  |
| 2022   | Jax      | 2  | 0  | 2      | 0.0  | 2   | 0   | 0   | 1  | 0  | 0  |
| Playof | f Totals | 5  | 0  | 4      | 0.0  | 5   | 0   | 0   | 1  | 0  | 0  |

#### Key's Regular Season Single-Game Highs:

Tackles - 4 (Four times, last at New Orleans, 9/10/23)
Sacks - 1.5 (Two times, last at New Orleans, 9/10/23)
Quarterback Pressures - 11 at New Orleans (9/10/23)
Forced Fumbles - 1 vs. Carolina (11/26/23)

Fumble Recovery - 1 at Tennessee 12/11/22)

Passes Defensed - 1 (Six times, last at New Orleans, 9/10/23)

#### Key's Playoff Single-Game Highs:

**Tackles -** 1 (Four times, last at Kansas City, 1/21/23) **Passes Defensed -** 1 vs. L.A. Chargers (1/14/23)

#### **#58 • OLB HAROLD LANDRY III**

6-2, 252, 6th Year, Boston College Click for complete bio

Outside linebacker **Harold Landry III** is in his sixth NFL season in 2023. He was selected by the Titans in the second round (41st overall) of the 2018 NFL Draft after the Titans traded up 16 spots in the second round (57 to 41) in order to take the former Boston College standout.



Landry was placed on injured reserve on Sept. 2, 2022, ending his fifth NFL season before Week 1.

From the start of his rookie campaign through 2021, Landry's 31 total sacks led the Titans. Other than **Jevon Kearse** (37), Landry produced the highest sack total by a Titans/Oilers player in his first four NFL seasons since individual sacks became an official NFL statistic in 1982.

From 2018 to 2021, Landry joined Pittsburgh's **Cameron Heyward** as the NFL's only players to be credited with at least 250 tackles (press box statistics), 30 sacks and two interceptions.

In 2021, Landry was named to his first Pro Bowl after starting all 17 games. He registered his third consecutive season to start every contest, extending his streaks to 64 consecutive games played and 52 consecutive starts. At the conclusion of 2021, his starting streak was the sixth-longest active streak in the NFL among all defensive players.

Landry's 12 sacks in 2021 led the Titans, ranked 10th in the NFL and established a career high. He became the first Titans player to record double-digit sacks in a season since **Brian Orakpo** (10.5) in 2016 and the first Titans player with 12 sacks in a season since **Jason Babin** (12.5) in 2010. Landry tied for second on the squad with 75 tackles, ranked second with a career-high 49 quarterback pressures, led the team with 14 tackles for loss, and added a forced fumble. He joined **Micah Parsons**, **Aaron Donald** and Heyward as the only NFL players in 2021 to post at least 75 tackles and 10 sacks.

Then, in the team's 2021 divisional playoff contest, he recorded 1.5 sacks. He improved his postseason career total to 4.5 sacks, becoming the organization's first player with at least four career postseason sacks since individual sacks became an official statistic in 1982.

In 2020, Landry recorded 16 starts for the second consecutive season. He led the team with 5.5 sacks, a then-career-high 32 quarterback pressures and a then-career-high 10 tackles for loss. He totaled 69 tackles

TennesseeTitans.com/Media

and added one interception and a career-high five passes defensed. In one playoff contest, he led the team with 10 tackles and two sacks.

Landry started all 16 games in 2019 and led the Titans with nine sacks. His 28 quarterback pressures ranked second, and he added 81 tackles, four tackles for loss, one pass defensed, one forced fumble and two fumble recoveries. He also started all three postseason games and registered a sack and a team-high eight quarterback pressures.

As a rookie in 2018, he played in 15 games with three starts. His 4.5 sacks tied for third place on the team, and he also tied for second on the defense with 18 quarterback pressures.

In 46 career games playing defensive end for Boston College, Landry totaled 160 tackles, 26 sacks, 47.5 tackles for loss, seven passes defensed, 10 forced fumbles, one fumble recovery and one interception. His 26 career sacks were exceeded in school history by only **Mathias Kiwanuka** (37.5 from 2002-05).

As a senior in 2017, Landry played and started eight games before a season-ending ankle injury ended his year. He finished second on the team with five sacks and totaled 38 tackles, 8.5 tackles for loss and two passes defensed

In 2016, Landry set the school's single-season record with 16.5 sacks, which led the nation. He added seven forced fumbles, which also led the country, while his 22 tackles for loss ranked fifth nationally and ranked second all-time for the Eagles. His numerous honors included Walter Camp second-team All-America, AP second-team All-America and second-team All-ACC by the Atlantic Coast Sports Media Association and the league's head coaches.

He is a native of Spring Lake, N.C.

#### 2023 Game Notes:

- ➤ At New Orleans (9/10), made his first appearance in the regular season since 2021 and recorded one tackle and four quarterback pressures. He missed the entire 2022 campaign due to injury.
- ➤ Against the Los Angeles Chargers (9/17), posted three tackles, including a sack. In the final minute of the fourth quarter, he dropped Justin Herbert for an eight-yard sack on third down. It forced the Chargers to attempt a game-tying field goal to extend the game to overtime, when the Titans would win the game. Landry notched his 32nd career sack and his first sack since missing the 2022 campaign due to injury. He added three quarterback pressures against the Chargers.
- > At Cleveland (9/24), registered two tackles.
- > Against Cincinnati (10/1), posted two tackles and one quarterback pressure.
- > At Indianapolis (10/8), credited with four tackles.
- > Against Baltimore (10/15), tallied five tackles, including a sack and two tackles for loss. In the third quarter, he ended a Baltimore drive with a two-yard sack of Lamar Jackson on third down.
- Against Atlanta (10/29), tied for the team lead with two sacks and added five tackles and five quarterback pressures. In the first quarter, he helped stall a Falcons drive with a three-yard sack of Desmond Ridder on third



down. In the fourth quarter, he sacked Taylor Heinicke for an eight-yard loss. He matched his career high and registered his fourth career game with two sacks. The last time he accomplished the feat was against Buffalo on Oct. 18, 2021.

- > At Pittsburgh (11/2), led the defense with two quarterback pressures and added a tackle.
- > At Tampa Bay (11/12), led the defense and set a career high with nine tackles, including a sack, and totaled three quarterback pressures. He helped end a Tampa Bay drive in the fourth quarter with a seven-yard sack of Baker Mayfield on third down. The play gave him four sacks in a fourgame span.
- At Jacksonville (11/19), tied for second on the team with six total tackles and tied for the team lead with three quarterback pressures.
- > Against Carolina (11/26), tallied three tackles and one quarterback pressure.
- ➤ Against Indianapolis (12/3), led the defense with eight quarterback pressures and ranked third on the squad with eight tackles. In the fourth quarter, he teamed with Arden Key for a nine-yard sack of Gardner Minshew II. The sack was on third down to force a Colts field goal.

#### Landry's Career Regular Season Statistics:

| Year   | GP | GS | Tackle | Sack  | QBP    | TFL    | Int | PD | FF | <u>FR</u> |  |
|--------|----|----|--------|-------|--------|--------|-----|----|----|-----------|--|
| 2018   | 15 | 3  | 46     | 4.5   | 18     | 2      | 0   | 2  | 1  | 0         |  |
| 2019   | 16 | 16 | 81     | 9.0   | 28     | 4      | 1   | 1  | 1  | 2         |  |
| 2020   | 16 | 16 | 69     | 5.5   | 29     | 10     | 1   | 5  | 0  | 0         |  |
| 2021   | 17 | 17 | 75     | 12.0  | 49     | 14     | 0   | 0  | 1  | 0         |  |
| 2022   | 0  | 0  |        | li li | njured | Reserv | /e  |    |    |           |  |
| 2023   | 12 | 8  | 49     | 5.5   | 31     | 6      | 0   | 0  | 0  | 0         |  |
| Totals | 76 | 60 | 320    | 36.5  | 158    | 36     | 2   | 8  | 3  | 2         |  |

#### Landry's Career Postseason Statistics:

| Year   | GP | GS | Tackle | Sack | QBP | TFL | Int | PD | FF | <u>FR</u> |
|--------|----|----|--------|------|-----|-----|-----|----|----|-----------|
| 2019   | 3  | 3  | 8      | 1.0  | 8   | 1   | 0   | 1  | 0  | 0         |
| 2020   | 1  | 1  | 10     | 2.0  | 4   | 1   | 0   | 0  | 0  | 0         |
| 2021   | 1  | 1  | 6      | 1.5  | 5   | 1   | 0   | 0  | 0  | 0         |
| Totals | 5  | 5  | 24     | 4.5  | 17  | 3   | 0   | 1  | 0  | 0         |

#### Landry's Regular Season Single-Game Highs:

**Tackles -** 9 at Tampa Bay (11/12/23)

Sacks - 2 (Four times, last vs. Atlanta, 10/29/23)

Quarterback Pressures - 9 at N.Y. Giants (12/16/18)

Interceptions - 1 (Twice, last vs. Jacksonville, 9/20/20)

Forced Fumbles - 1 (Three times, last at Indianapolis, 10/31/21)

Fumble Recovery - 1 (Twice, last vs. Tampa Bay, 10/27/19)

#### Landry's Playoff Single-Game Highs:

Tackles - 10 vs. Baltimore (1/10/21)

**Sacks -** 2 vs. Baltimore (1/10/21)

Quarterback Pressures - 5 vs. Cincinnati (1/22/22)

#### FRANCHISE SACK LEADERS

In his sixth NFL season, **Harold Landry III** ranks in the top 12 in franchise history in career sacks. In the franchise's "Titans era" (1999–present), his sack total ranks behind only **Jevon Kearse** (52), **Jurrell Casey** (51), **Derrick Morgan** (44.5) and **Kyle Vanden Bosch** (38.5).

#### Franchise career sack leaders\*:

| Play | yer               | Seasons              | Sacks |
|------|-------------------|----------------------|-------|
| 1.   | Elvin Bethea      | 1968–1983            | 105.0 |
| 2.   | Ray Childress     | 1985–1995            | 75.5  |
| 3.   | Jesse Baker       | 1979–1987            | 66.0  |
| 4.   | William Fuller    | 1986–1993            | 59.0  |
| 5.   | Sean Jones        | 1988–1993            | 57.5  |
| 6.   | Jevon Kearse      | 1999–2003, 2008–2009 | 52.0  |
| 7.   | Jurrell Casey     | 2011–2019            | 51.0  |
| 8.   | Robert Brazile    | 1975–1984            | 48.0  |
| 9.   | Ted Washington    | 1973–1982            | 45.0  |
| 10.  | Derrick Morgan    | 2010–2018            | 44.5  |
| 11.  | Kyle Vanden Bosch | 2005–2009            | 38.5  |
| 12.  | Harold Landry III | 2018–2023            | 36.5  |
| 13.  | Curley Culp       | 1974–1980            | 31.0  |

<sup>\*</sup> Individual sacks did not become an official NFL statistic until 1982.

Consecutive



#### **2021 NFL SACK LEADERS**

With a career-high 12 sacks in 2021, Titans outside linebacker Harold Landry III ranked fifth in the AFC and 10th in the NFL.

In the franchise's "Titans era" (1999-present), his 12 sacks tied for the fourth-highest single-season total and were the most since Jason Babin produced 12.5 sacks in 2010.

#### Most sacks in 2021:

TennesseeTitans.com/Media

| Play | yer               | Team                 | Sacks |
|------|-------------------|----------------------|-------|
| 1.   | T.J. Watt         | Pittsburgh Steelers  | 22.5  |
| 2.   | Robert Quinn      | Chicago Bears        | 18.5  |
| 3.   | Myles Garrett     | Cleveland Browns     | 16.0  |
| 4.   | Nick Bosa         | San Francisco 49ers  | 15.5  |
| 5.   | Trey Hendrickson  | Cincinnati Bengals   | 14.0  |
| 6.   | Micah Parsons     | Dallas Cowboys       | 13.0  |
| 7.   | Cameron Jordan    | New Orleans Saints   | 12.5  |
|      | Matt Judon        | New England Patriots | 12.5  |
|      | Aaron Donald      | Los Angeles Rams     | 12.5  |
| 10.  | Harold Landry III | Tennessee Titans     | 12.0  |

#### SACKS IN FIRST FOUR SEASONS

From the start of his rookie season in 2018 through 2021, Harold Landry III's 31 total sacks led the Titans. Other than Jevon Kearse (37.0 sacks from 1999 through 2001), Landry produced the highest sack total by a Titans/Oilers player in his first four NFL seasons since individual sacks became an official NFL statistic in 1982.

Most sacks for the Titans/Oilers in a player's first three NFL seasons, 1982-2020:

| Pla | yer               | Seasons   | Sacks |
|-----|-------------------|-----------|-------|
| 1.  | Jevon Kearse      | 1999-2002 | 37.0  |
| 2.  | Harold Landry III | 2018-2021 | 31.0  |
| 3.  | Ray Childress     | 1985-1988 | 23.0  |
| 4.  | Kenny Holmes      | 1997-2000 | 22.5  |
| 5.  | Jurrell Casey     | 2011-2014 | 21.0  |
| 6.  | Travis LaBoy      | 2004-2007 | 19.5  |
| 7.  | Derrick Morgan    | 2010-2013 | 16.5  |
| 8.  | Gary Walker       | 1995-1998 | 16.0  |
| 9.  | (two tied)        |           | 15.5  |

## CONSECUTIVE GAMES WITH A HALF SACK

When Harold Landry III registered a sack against the New Orleans Saints on Nov. 14, he joined Jevon Kearse as the only Titans/Oilers players since individual sacks became an official NFL statistic in 1982 to produce at least a half sack in eight consecutive games. Kearse had a half sack or more in each of the final 10 games of his 1999 NFL Defensive Rookie of the Year campaign and in the first two games of his second season.

In 2019, Landry recorded five consecutive games with at least a half

Most consecutive games with at least a half sack for the Titans/Oilers (1982-present):

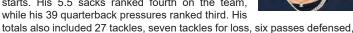
|     |                   |                              | Consecutive |  |  |
|-----|-------------------|------------------------------|-------------|--|--|
| Pla | yer               | Dates                        | Games       |  |  |
| 1.  | Jevon Kearse      | Oct. 31, 1999-Sept. 10, 2000 | 12          |  |  |
| 2.  | Harold Landry III | Sept. 26, 2021-Nov. 14, 2021 | 8           |  |  |
| 3.  | Sean Jones        | Nov. 4, 1990-Dec. 23, 1990   | 7           |  |  |
|     | Kevin Carter      | Dec. 16, 2002-Sept. 28, 2003 | 7           |  |  |
| 5.  | Jevon Kearse      | Sept. 28, 2003-Nov. 9, 2003  | 6           |  |  |
|     | William Fuller    | Sept. 8, 1991-Oct. 20, 1991  | 6           |  |  |
| 7.  | Harold Landry III | Oct. 27, 2019-Dec. 1, 2019   | 5           |  |  |
|     | Brian Orakpo      | Sept. 18, 2016-Oct. 16, 2016 | 5           |  |  |
|     | Sean Jones        | Nov. 1, 1992-Nov. 26, 1992   | 5           |  |  |
|     | Lee Williams      | Sept. 13, 1992-Oct. 18, 1992 | 5           |  |  |
|     |                   |                              |             |  |  |

#### **#99 • OLB RASHAD WEAVER**

6-4, 259, 3rd Year, Pittsburgh Click for complete bio

Outside linebacker Rashad Weaver is in his third NFL season in 2023. He was selected by the Titans in the fourth round (135th overall) of the 2021 NFL Draft.

In 2022, he appeared in 16 games with four starts. His 5.5 sacks ranked fourth on the team, while his 39 quarterback pressures ranked third. His



two forced fumbles and one fumble recovery. As a rookie in 2021, Weaver totaled two tackles in two games before

being placed on injured reserve on Sept. 28.

In four seasons at the University of Pittsburgh (2017-20), Weaver appeared in 35 games with 28 starts. He tallied 110 tackles, 34.5 tackles for loss, 17.0 sacks, nine passes defensed, 28 quarterback pressures, five forced fumbles and four fumble recoveries.

As a senior in 2020, he started nine games and totaled 35 tackles, 14.5 tackles for loss, 7.5 sacks, 12 quarterback pressures, two passes defensed, three forced fumbles and one fumble recovery. Weaver was also Awarded first team All-ACC honors and was a semifinalist for the Bednarik Award.

He is a native of Fort Lauderdale, Fla.

#### 2023 Game Notes:

- Against Cincinnati (10/1), recorded a tackle for loss.
- > At Jacksonville (11/19), posted two tackles, a tackle for loss and two quarterback pressures.
- Against Carolina (11/26), tied his career high with four tackles, including a tackle for loss, and added two quarterback pressures.

#### Weaver's Career Regular Season Statistics:

| Year   | GP | GS | Tackle | Sack | QBP | TFL | Int | PD | FF | FR |
|--------|----|----|--------|------|-----|-----|-----|----|----|----|
| 2021   | 2  | 0  | 2      | 0.0  | 0   | 0   | 0   | 0  | 0  | 0  |
| 2022   | 16 | 4  | 27     | 5.5  | 39  | 7   | 0   | 6  | 2  | 1  |
| 2023   | 10 | 0  | 12     | 0.0  | 5   | 3   | 0   | 1  | 0  | 0  |
| Totale | 28 | 1  | //1    | 5.5  | 11  | 10  | 0   | 7  | 2  | 1  |

#### Weaver's Regular Season Single-Game Highs:

Tackles - 4 (Twice, last vs. Carolina, 11/26/23)

Sacks - 2 vs. N.Y. Giants (9/11/22)

Tackles for Loss - 2 vs. N.Y. Giants (9/11/22)

Forced Fumbles - 1 (Twice, last vs. Denver 11/13/22)

Fumble Recoveries - 1 at Jacksonville (1/7/23)

Passes Defensed - 2 vs. Jacksonville (12/11/22)

## MORE TITANS OUTSIDE LINEBACKERS

#### 51 - OLB TREVIS GIPSON

TennesseeTitans.com/Media

#### 6-4, 263, 4th Year/1st with Titans, Tulsa

- > Trevis Gipson was signed by the Titans as a free agent on Aug. 31, 2023.
- ➤ Prior to joining the Titans, he played in 40 games with 19 starts in three seasons with the Chicago Bears (2020-22), totaling 72 tackles, 11 tackles for loss, five passes defensed and 10 sacks.
- ➤ In 2022, he played in 17 games with 10 starts for the Bears. He totaled 31 tackles, four tackles for loss, 11 quarterback hits and three sacks.
- ➤ In 2021, he recorded a career-high seven sacks, along with 37 tackles, five forced fumbles, and one fumble recovery.
- > Gipson was selected by Chicago in the fifth round (155th overall) of the 2020 NFL Draft after four collegiate seasons at Tulsa.
- ➤ At Tulsa, Gipson finished with 114 tackles, 25.5 tackles for loss, eight forced fumbles and 13 sacks in 49 games and 24 starts. He was a four-year letterwinner and two-year starter for the Golden Hurricane.
- ➤ He is a native of Cedar Hill, Texas.

#### 2023 Game Notes:

- > At New Orleans (9/10), played in his first game as a member of the Titans.
- ➤ Against Cincinnati (10/1), notched his fourth career strip-sack, forcing a turnover against Joe Burrow in the third quarter. Kevin Byard recovered the fumble for the Titans. It was Gipson's 11th career sack and his first in a Titans uniform.
- > At Pittsburgh (11/2), totaled four tackles and one quarterback pressure.

#### 42 - OLB CALEB MURPHY

#### 6-3, 254, Rookie, Ferris State

- > Caleb Murphy was signed by the Titans as a rookie free agent on May 12, 2023.
- ➤ Murphy played in 29 games over three seasons at Ferris State (2020-22), where he totaled 156 tackles, 40 sacks, 60.5 tackles for loss and eight forced fumbles.
- > As a senior in 2022, he started in 15 games at Ferris State and accumulated 93 tackles, 25.5
- sacks, 39 tackles for loss and three forced fumbles. His 25.5 sacks set an NCAA single-season record. He also tied the NCAA record with 39 tackles for loss. His efforts helped Ferris State repeat as DII national champions.
- ➤ Murphy became the first DII player ever to win the Ted Hendricks Award, given to the nation's top defensive end. He also was named GLIAC Player of the Year; won the Gene Upshaw Award, given to the best DII lineman; and won the Cliff Harris award as the nation's small college defensive player of the year.
- As a junior in 2021, he recorded 63 tackles, 14.5 sacks, 21.5 tackles for loss, five forced fumbles and one interception en route to being named the GLIAC Defensive Lineman of the Year and helping his team to the DII title.
- ➤ In 2019, he transferred to Ferris State from Grand Valley State, where he played in eight games and recorded 13 tackles and one sack.
- He is a native of Dowagiac, Mich.

#### 2023 Game Notes:

> Against Cincinnati (10/1), made his NFL debut.





## TITANS CORNERBACKS

| No. | Name                 | Ht   | Wt  | Exp | College             |
|-----|----------------------|------|-----|-----|---------------------|
| 23  | Avery, Tre           | 5-11 | 181 | 2   | Rutgers             |
| 3   | Farley, Caleb *      | 6-2  | 197 | 3   | Virginia Tech       |
| 26  | Fulton, Kristian     | 5-11 | 197 | 4   | Louisiana State     |
| 33  | Garror, Eric         | 5-8  | 174 | R   | Louisiana-Lafayette |
| 40  | Kendall, Anthony     | 5-10 | 177 | R   | Baldwin Wallace     |
| 21  | McCreary, Roger      | 5-11 | 190 | 2   | Auburn              |
| 0   | Murphy-Bunting, Sean | 6-0  | 195 | 5   | Central Michigan    |
|     |                      |      |     |     |                     |

\* Reserve/PUP

#### **#26 • CB KRISTIAN FULTON**

5-11, 197, 4th Year, Louisiana State Click for complete bio

Cornerback **Kristian Fulton** is in his fourth NFL season in 2023. He was selected by the Titans in the second round (61st overall) of the 2020 NFL Draft.

In 2022, Fulton appeared and started in 11 games and established a career high with 48 tackles. He added one interception, five passes defensed, three tackles for loss, one forced fumble and one



fumble recovery. His five passes defensed gave him 20 for his career, which ranked second on the team from 2020 to 2022 behind only **Kevin Byard** (26)

In 2021, Fulton became a mainstay in the Titans lineup, starting all 13 games in which he played. He contributed two interceptions and tied for 11th in the NFL with a team-high 14 passes defensed. Among all players in their first two NFL seasons, his 14 passes defensed in 2021 tied for the league's fourth-highest total. He also contributed 40 tackles during the regular season and added six stops in the team's divisional playoff contest.

In 2020, Fulton appeared in six games with two starts as a rookie. He totaled 16 tackles, one interception, one pass defensed, one sack, one quarterback pressure and one tackle for loss. He also played in one postseason contest.

Prior to entering the NFL, the New Orleans, La., native was a twoyear starter at Louisiana State. He appeared in 28 games with 25 starts and finished his career with 65 tackles, 25 passes defensed and two interceptions.

As a senior in 2019, he started all 15 games and posted 38 tackles, one tackle for loss, 15 passes defensed and one interception. He was recognized with second-team All-SEC honors from the Associated



Press. In his final collegiate game, Fulton helped LSU secure a National Championship victory over Clemson with a career-high six tackles and one pass defensed.

#### 2023 Game Notes:

> At New Orleans (9/10), registered two tackles.

TennesseeTitans.com/Media

- > Against the Los Angeles Chargers (9/17), he was inactive due to injury.
- > At Cleveland (9/24), established a career high and tied for third on the defense with nine total tackles, including a tackle for loss.
- > Against Cincinnati (10/1), contributed two tackles and one pass
- > At Indianapolis (10/8), tallied seven tackles and one pass defensed.
- ➤ Against Baltimore (10/15), posted four tackles and one pass defensed.
- > Against Atlanta (10/29), finished second on the defense with eight tackles and added a pass defensed.
- > At Pittsburgh (11/2), totaled five tackles, one tackle for loss and one pass defensed. It was his second career game with at least five tackles, one tackle for loss and one pass defensed (Sept. 25, 2022 vs. Las Vegas).
- > At Tampa Bay (11/12), posted one tackle.
- At Jacksonville (11/19), tallied five tackles.
- Against Carolina (11/26), recorded one tackle.
- Against Indianapolis (12/3), recorded one tackle prior to exiting with an injury during overtime.

#### Fulton's Career Regular Season Statistics:

| Year   | GP | GS | Tackle | Sack | QBP | TFL | Int | PD | FF | FR |
|--------|----|----|--------|------|-----|-----|-----|----|----|----|
| 2020   | 6  | 2  | 16     | 1.0  | 1   | 1   | 1   | 1  | 0  | 0  |
| 2021   | 13 | 13 | 40     | 0.0  | 0   | 0   | 2   | 14 | 0  | 0  |
| 2022   | 11 | 11 | 48     | 0.0  | 0   | 3   | 1   | 5  | 1  | 1  |
| 2023   | 11 | 11 | 46     | 0.0  | 0   | 2   | 0   | 5  | 0  | 0  |
| Totals | 41 | 37 | 150    | 1.0  | 1   | 6   | 4   | 25 | 1  | 1  |

#### Fulton's Career Postseason Statistics:

| Year   | GP | GS | Tackle | Sack | QBP | TFL | Int | PD | FF | FR |
|--------|----|----|--------|------|-----|-----|-----|----|----|----|
| 2020   | 1  | 0  | 0      | 0.0  | 0   | 0   | 0   | 0  | 0  | 0  |
| 2021   | 1  | 1  | 6      | 0.0  | 0   | 0   | 0   | 0  | 0  | 0  |
| Totals | 2  | 1  | 6      | 0.0  | 0   | 0   | 0   | 0  | 0  | 0  |

#### Fulton's Regular Season Single-Game Highs:

Tackles - 9 at Cleveland (9/24/23)

**Sacks -** 1 at Minnesota (9/27/20)

Interceptions - 1 (Four times, last at Houston, 10/30/22)

Fumble Recoveries - 1 at Indianapolis (10/2/22)

#### Fulton's Playoff Single-Game Highs:

Tackles - 6 vs. Cincinnati (1/22/22)

#### **MOST PASSES DEFENSED IN 2021**

In his second NFL season, cornerback Kristian Fulton tied for 11th place in the NFL and led the Titans defense with 14 passes defensed. Among all players in their first two NFL seasons in 2021, he tied for the fourth-highest total behind only Trevon Diggs (21), A.J. Terrell (16) and Bryce Hall (16).

#### Most passes defensed in 2021:

| Pla | yer               | Team I                  | Passes Defensed |
|-----|-------------------|-------------------------|-----------------|
| 1.  | J.C. Jackson      | New England Patriots    | 23              |
| 2.  | Trevon Diggs *    | Dallas Cowboys          | 21              |
| 3.  | Marshon Lattimore | New Orleans Saints      | 19              |
| 4.  | James Bradberry   | New York Giants         | 17              |
|     | Anthony Brown     | Dallas Cowboys          | 17              |
| 6.  | Jalen Ramsey      | Los Angeles Rams        | 16              |
|     | Kendall Fuller    | Washington Football Tea | am 16           |
|     | A.J. Terrell *    | Atlanta Falcons         | 16              |
|     | Bryce Hall *      | New York Jets           | 16              |
|     | Xavien Howard     | Miami Dolphins          | 16              |
| 11. | Kristian Fulton * | Tennessee Titans        | 14              |
|     | Chidobe Awuzie    | Cincinnati Bengals      | 14              |
|     | Pat Surtain II *  | Denver Broncos          | 14              |
|     | Eric Stokes *     | Green Bay Packers       | 14              |

<sup>\*</sup> Rookie, first-year or second-year player in 2021

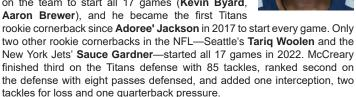
## **#21 • CB ROGER McCREARY**

Page 84

5-11, 190, 2nd Year, Auburn Click for complete bio

Cornerback Roger McCreary is in his second NFL season in 2023. He was selected by the Titans in the second round (35th overall) of the 2022 NFL Draft.

As a rookie, McCreary was one of three players on the team to start all 17 games (Kevin Byard,



During four seasons at Auburn (2018-21), McCreary appeared in 43 games with 23 starts and posted 135 tackles, five interceptions, 35 passes defensed, 10 stops for loss, a forced fumble and two fumble recoveries.

As a senior in 2021, McCreary started 12 games at cornerback for the Tigers and collected a career-best 49 tackles, an interception, a sack, two stops for loss and a team-best 16 passes defensed. He was a first-team All-America selection by The Athletic, Associated Press, ESPN and Reese's Senior Bowl.

As a junior in 2020, he established career highs with three interceptions and seven tackles for loss.

McCreary is a native of Mobile, Ala.

#### 2023 Game Notes:

- Against the Los Angeles Chargers (9/17), posted six tackles, including a tackle for loss.
- > At Cleveland (9/24), finished second on the defense with 10 tackles, including a sack. He notched his first career sack by dropping Deshaun Watson for an eight-yard loss in the third quarter. He also totaled two quarterback pressures.
- ➤ Against Cincinnati (10/1), credited with six tackles, including a tackle for loss.
- > At Indianapolis (10/8), totaled eight tackles with a sack and a forced fumble. In the second quarter, he was credited with a 17-yard sack and his first career forced fumble against Anthony Richardson.
- > Against Baltimore (10/15), registered one tackle and one quarterback pressure.
- Against Atlanta (10/29) and at Pittsburgh (11/2), he was inactive with a hamstring injury.
- > At Tampa Bay (11/12), intercepted a pass by Baker Mayfield and returned the ball 18 yards in the first quarter. It was his second career interception and his first in 2023. He added five tackles.
- > At Jacksonville (11/19), tallied four tackles.
- Against Carolina (11/26), totaled four tackles, including a tackle for loss, and added one pass defensed.



> Against Indianapolis (12/3), totaled five tackles and added a pass defensed.

McCreary's Career Regular Season Statistics:

| Year   | GP | GS | Tackle | Sack | QBP | TFL | Int | PD | FF | FR |  |
|--------|----|----|--------|------|-----|-----|-----|----|----|----|--|
| 2022   | 17 | 17 | 85     | 0.0  | 1   | 2   | 1   | 8  | 0  | 0  |  |
| 2023   | 10 | 6  | 49     | 2.0  | 4   | 4   | 1   | 3  | 1  | 0  |  |
| Totals | 27 | 23 | 133    | 2.0  | 5   | 6   | 2   | 11 | 1  | 0  |  |

McCreary's Regular Season Single-Game Highs:

Tackles - 11 at Buffalo (9/19/22)

Sacks - 1 (Twice, last at Indianapolis, 10/8/23)

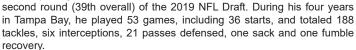
Interceptions - 1 (Twice, last at Tampa Bay, 11/12/23)
Passes Defensed - 2 at L.A. Chargers (12/18/22)

#### **#0 • CB SEAN MURPHY-BUNTING**

6-0, 195, 5th Year/1st with Titans, Central Michigan Click for complete bio

Cornerback **Sean Murphy-Bunting** is in his fifth NFL season and his first campaign with the Titans in 2023. He was signed by the Titans as an unrestricted free agent on March 21, 2023.

Murphy-Bunting joined the Titans after spending his first four NFL seasons (2019-22) with the Tampa Bay Buccaneers, who selected him in the



In 2022, he accounted for 31 tackles, two interceptions and seven passes defensed for a unit that ranked ninth in yards allowed, ninth in pass yards allowed and sixth in third-down defense.

He also appeared in six playoff games with the Buccaneers, including a win in Super Bowl LV. During the Buccaneers' championship run, he tallied three postseason interceptions—one in each of his first three playoff games.

The Macomb, Mich., native played three seasons at Central Michigan University. Over his collegiate career, he tallied 104 tackles, seven interceptions, 15 passes defensed, four forced fumbles and a fumble recovery. During his junior season (2018), he earned all-conference honors and was named the Chippewas' Defensive Player of the Year.

#### 2023 Game Notes:

- > At New Orleans (9/10), posted six tackles and a forced fumble in his Titans debut. He was credited with a forced fumble on a carry by Jamaal Williams in the fourth quarter, but Williams recovered the ball.
- > Against the Los Angeles Chargers (9/17), led the team and set a new career high with three passes defensed. He added five tackles.
- ➤ At Cleveland (9/24), totaled six tackles, one forced fumble and one fumble recovery. In the first quarter, he forced wide receiver Elijah Moore to fumble and then recovered the ball to give the Titans possession at Cleveland's 17-yard line. The takeaway resulted in a field goal. He tallied his sixth career forced fumble (second of 2023) and his second career fumble recovery (first of 2023).
- Against Cincinnati (10/1), credited with five tackles.
- > At Indianapolis (10/8), posted four tackles and added a quarterback pressure.
- > Against Baltimore (10/15), intercepted a Lamar Jackson pass in the third quarter. It was his seventh career interception and his first as a member of the Titans. His interception and 10-yard return gave the Titans possession at Baltimore's 25-yard line, leading to a touchdown. He added three tackles.
- > Against Atlanta (10/29), registered two tackles.
- > At Pittsburgh (11/2), contributed one tackle before exiting the game in the first quarter with a thumb injury.
- > At Tampa Bay (11/12) and at Jacksonville (11/19), he was inactive with a thumb injury.
- > Against Carolina (11/26), returned to the lineup after a two-game absence due to injury. He collected three tackles and one pass defensed.
- > Against Indianapolis (12/3), totaled five tackles and a quarterback pressure.



Murphy-Bunting's Career Regular Season Statistics:

| Year  | Team  | GP | GS | Tackle | Sack | QBP | TFL | Int | PD | FF | FR |
|-------|-------|----|----|--------|------|-----|-----|-----|----|----|----|
| 2019  | TB    | 16 | 10 | 43     | 1.0  | 1   | 1   | 3   | 8  | 1  | 0  |
| 2020  | TB    | 16 | 13 | 66     | 0.0  | 5   | 3   | 1   | 3  | 1  | 1  |
| 2021  | TB    | 9  | 8  | 42     | 0.0  | 0   | 1   | 0   | 3  | 1  | 0  |
| 2022  | TB    | 12 | 5  | 27     | 0.0  | 1   | 1   | 2   | 7  | 1  | 0  |
| 2023  | Ten   | 10 | 10 | 40     | 0.0  | 3   | 0   | 1   | 5  | 2  | 1  |
| NFL T | otals | 63 | 46 | 218    | 1.0  | 10  | 6   | 7   | 26 | 6  | 2  |

Murphy-Bunting's Career Postseason Statistics:

| Year   | Team     | GP | GS | Tackle | Sack | QBP | TFL | Int | PD | FF | FR |
|--------|----------|----|----|--------|------|-----|-----|-----|----|----|----|
| 2020   | TB       | 4  | 4  | 19     | 0.0  | 0   | 1   | 3   | 5  | 0  | 0  |
| 2021   | TB       | 1  | 0  | 4      | 0.0  | 0   | 0   | 0   | 0  | 0  | 1  |
| 2022   | TB       | 1  | 1  | 6      | 0.0  | 0   | 0   | 0   | 0  | 0  | 0  |
| Playof | f Totals | 6  | 5  | 29     | 0.0  | 0   | 1   | 3   | 5  | 0  | 1  |

Murphy-Bunting's Regular Season Single-Game Highs:

Tackles - 10 vs. L.A. Rams (11/23/20)

Interceptions - 1 (Seven times, last vs. Baltimore, 10/15/23)

Passes Defensed - 3 vs. L.A. Chargers (9/17/23)

Quarterback Pressures - 2 at Las Vegas (10/25/20)

Forced Fumble - 1 (Five times, last at Cleveland, 9/24/23)

Fumble Recovery - 1 (Twice, last at Cleveland, 9/24/23)

#### Murphy-Bunting's Playoff Single-Game Highs:

Tackles - 6 (Three times, last vs. Dallas, 1/16/23)

Interceptions - 1 (Three times, last at Green Bay, 1/24/21)

Passes Defensed - 2 at New Orleans (1/17/21)

#### **MORE TITANS CORNERBACKS**

## 23 - CB TRE AVERY

5-11, 181, 2nd Year, Rutgers

- > Tre Avery was signed by the Titans as a rookie free agent on May 13, 2022.
- ➤ In 2022, Avery appeared in 14 games with three starts as a rookie. He led the team with nine passes defensed, a total that ranked sixth in the NFL among all rookies. He also contributed 23 tackles, one tackle for loss, six special teams tackles and one fumble recovery on coverage units.
- In four seasons at Rutgers (2018-21), Avery appeared in 35 games with 22 starts. He totaled 92 career tackles, 4.5 tackles for loss, one sack, four interceptions, 17 passes defensed and one forced fumble. He added eight kick returns for 169 yards.
- > As a senior in 2021, he appeared in 12 games with nine starts and tallied a career-high-tying 37 tackles to go along with 1.5 tackles for loss, one interception and six passes defensed.
- As a junior in 2020, he started all nine games and recorded career-bests



with 37 tackles, two tackles for loss and a team-high-tying eight passes defensed. He also had an interception and was named third-team All-Big Ten by the league's coaches and media.

- > Transferred to Rutgers in 2017 from Toledo, where he did not appear in a game.
- > He is a native of Baltimore, Md.

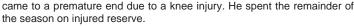
TennesseeTitans.com/Media

#### 2023 Game Notes:

> Against the Los Angeles Chargers (9/17), tied for second place on the team with a career-high eight tackles, including a tackle for loss. He added a pass defensed.

#### 3 - CB CALEB FARLEY 6-2, 197, 3rd Year, Virginia Tech

- > Caleb Farley was selected by the Titans in the first round (22nd overall) of the 2021 NFL Draft.
- ➤ In 2022, Farley appeared in nine games with one start before landing on injured reserve to conclude the campaign. He totaled 10 tackles.
- > Farley appeared in three games with one start during his rookie season. He finished with four tackles and one pass defensed before his season



- ➤ Farley played two seasons at Virginia Tech, appearing in 24 games with 23 starts. His career totals included six interceptions, 25 passes defensed, 56 tackles, one sack, two quarterback hits and seven kickoff returns for 152 yards (21.7 avg.).
- ➤ In 2019, he started all 11 games in which he appeared for the Hokies and was named first team All-ACC after leading the conference with 16 passes defensed. His four interceptions tied for second place in the conference. He also totaled 20 tackles and a quarterback hit.
- > Farley redshirted as a wide receiver in 2017 and then began playing cornerback for the first time in his redshirt freshman campaign in 2018. He continued playing for the Hokies in 2019 and then opted out of the 2020 campaign due to COVID-19 concerns.
- He is a native of Maiden, N.C.

#### 2023 Game Notes:

> He was placed on reserve/physically unable to perform on Aug. 29, 2023.

#### 33 - DB ERIC GARROR 5-8, 174, Rookie, Louisiana-Lafayette

- > Eric Garror (last name pronounced "GAIR-er") was signed by the Titans as a rookie free agent on May 15, 2023 after a rookie camp tryout.
- ➤ In four seasons at Louisiana-Lafayette (2018-22), he appeared in 62 games and recorded 129 tackles, three tackles for loss, 35 passes defensed, one sack and nine interceptions. He also returned 93 punts for 778 yards and three touchdowns.



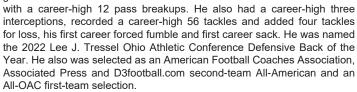
- ➤ As a graduate in 2022, he played in 13 games and recorded 26 tackles, two interceptions and eight passes defense. He returned 26 punts for 392 yards and two touchdowns, ranking third in the nation with an average of 15.1 yards per punt return. He also returned three kickoffs for 51 yards. he was a first-team All-Sun Belt Conference selection.
- ➤ As a senior in 2021, he appeared in 14 games and tallied 23 tackles, two interceptions and nine passes defensed. He also returned 24 punts for 139 yards and three kickoffs for 38 yards. He earned second-team All-Sun Belt Conference honors.
- > He is a native of Mobile, Ala.

#### 2023 Game Notes:

- > Against the Los Angeles Chargers (9/17), made his NFL debut.
- > Against Atlanta (10/29), registered his first career start in the nickel defensive package and registered four tackles. He also served as the team's punt returner, totaling 32 yards on five returns for a 6.4-yard average. In the first quarter, he gained 15 yards on his first career punt return.
- > Against Atlanta (10/29), registered his first career start in the nickel defensive package and registered four tackles. He also served as the team's punt returner, totaling 32 yards on five returns for a 6.4-yard average. In the first quarter, he gained 15 yards on his first career punt return.
- > At Tampa Bay (11/12), posted five tackles, including a tackle for loss, and a quarterback pressure. He also totaled 23 yards on three punt returns, including a 15-yarder.
- > Against Indianapolis (12/3), returned four punts for 36 yards (9.0 avg.), including a long return of 15 yards.

#### 40 - CB ANTHONY KENDALL 5-10, 177, Rookie, Baldwin Wallace

- > Anthony Kendall was signed by the Titans as a rookie free agent on May 12, 2023.
- ➤ In five seasons at Baldwin Wallace University (2018-22), he appeared in 31 games and recorded 127 tackles, 20 pass breakups, six interceptions, one forced fumble and one sack.
- > As a graduate in 2022, Kendall started in 10 games and led the Yellow Jackets and the OAC



 $\succ$  As a senior in 2021, he appeared in seven games and recorded 11 tackles, two tackles for loss and one pass breakup.

He is a native of Port Richey, Fla.

#### 2023 Game Notes:

> At New Orleans (9/10), led the team with three total special teams tackles in his NFL debut.





## TITANS SAFETIES

| No. | Name             | Ht   | Wt  | Exp | College       |
|-----|------------------|------|-----|-----|---------------|
| 44  | Brown, Mike      | 6-1  | 215 | 1   | Miami (Ohio)  |
| 38  | Edmunds, Terrell | 6-1  | 217 | 6   | Virginia Tech |
| 37  | Hooker, Amani    | 5-11 | 210 | 5   | lowa          |
| 24  | Molden, Elijah   | 5-10 | 192 | 3   | Washington    |
| 35  | Wallace, K'Von   | 5-11 | 205 | 4   | Clemson       |
|     |                  |      |     |     |               |

#### #37 • S AMANI HOOKER

5-11, 210, 5th Year, Iowa Click for complete bio

Safety **Amani Hooker** is in his fifth NFL season in 2023. He was selected by the Titans in the fourth round (116th overall) of the 2019 NFL Draft.

In 2022, Hooker was limited to nine games due to injuries. He contributed 46 tackles, one interception, three passes defensed, one forced fumble, one fumble recovery, four quarterback pressures and one tackle for loss.



2023 Regular Season Week 14: Titans at Dolphins

Hooker appeared in 12 games in 2021 with a career-high 12 starts. He totaled a career-best 62 tackles, one tackle for loss, one interception, four passes defensed and one forced fumble. He added seven tackles and an interception in the team's divisional playoff contest.

In 2020, Hooker played 16 games with three starts. He tied **Malcolm Butler** for the team lead with four interceptions and ranked fourth on the team with seven special teams tackles. Additionally, he totaled one tackle for loss and eight passes defensed.

As a rookie in 2019, Hooker played as a reserve safety in all 16 games and collected 13 tackles while ranking third on the team with eight special teams tackles.

During a three-year career at lowa, Hooker played in 36 games with 19 starts and totaled 125 tackles, six interceptions, a sack, 3.5 tackles for loss and nine passes defensed. He declared for the NFL Draft following his iunior campaign.

Hooker is a native of Minneapolis, Minn.

#### 2023 Game Notes:

- ➤ At New Orleans (9/10), recorded two takeaways: a fumble recovery on kickoff coverage and an interception. His game totals also included four tackles, one tackle for loss and a team-high two passes defensed. He forced and recovered a fumble on the opening kickoff of the game, stripping the ball from Rashid Shaheed to set up a field goal on the ensuing possession. It was Hooker's first career special teams forced fumble and special teams fumble recovery. It was the team's first time having a special teams forced fumble and recovery by the same player since Daren Bates did so on kickoff coverage against the Jacksonville Jaguars on Nov. 24, 2019. Hooker notched his seventh career interception when he picked off a pass by Derek Carr to end a Saints drive late in the first half. He returned the ball 10 yards.
- > Against the Los Angeles Chargers (9/17), he was inactive due to injury.
- > At Cleveland (9/24), led the team with 11 total tackles.
- > Against Cincinnati (10/1), posted five tackles, one tackle for loss and one pass defensed.
- > At Indianapolis (10/8), registered four tackles.
- > Against Baltimore (10/15), totaled seven tackles, one tackle for loss and one special teams tackle.
- > Against Atlanta (10/29), tied for third on the team with seven tackles and added a pass defensed. He also converted a fake punt for a first down with a two-yard rushing attempt on fourth-and-one in the first quarter.
- > At Pittsburgh (11/2), tied for second on the team with seven tackles.
- At Tampa Bay (11/12), recorded five tackles.
- > At Jacksonville (11/19), posted four tackles.
- > Against Carolina (11/26), led the defense with 10 tackles and added one tackle on special teams. He was credited with the game-sealing tackle



late in the fourth quarter, dropping DJ Chark for no gain on fourth down. > Against Indianapolis (12/3), posted three tackles, a team-high two passes defensed and added a special teams tackle. On a two-point attempt by the Colts in the third quarter, he picked off a pass from Gardner Minshew II and ran the ball to the opposite end zone for a defensive two-point conversion, scoring his first career points. It was the first defensive two-point conversion in franchise history and the NFL's first defensive two-point conversion since Nov. 29, 2021, when Seattle's Rasheem Green accomplished the feat against Washington.

Hooker's Career Regular Season Statistics:

| Year          | GP | GS | Tackle | Sack | QBP | TFL | Int | PD | FF | FR |
|---------------|----|----|--------|------|-----|-----|-----|----|----|----|
| 2019          | 16 | 0  | 13     | 0.0  | 0   | 0   | 0   | 0  | 0  | 0  |
| 2020          | 16 | 3  | 44     | 0.0  | 0   | 1   | 4   | 8  | 0  | 0  |
| 2021          | 12 | 12 | 62     | 0.0  | 0   | 1   | 1   | 4  | 1  | 0  |
| 2022          | 9  | 9  | 46     | 0.0  | 4   | 1   | 1   | 3  | 1  | 1  |
| 2023          | 11 | 11 | 67     | 0.0  | 2   | 3   | 1   | 6  | 0  | 0  |
| <b>Totals</b> | 64 | 35 | 232    | 0.0  | 6   | 6   | 7   | 21 | 2  | 1  |

#### Hooker's Career Postseason Statistics:

| Year   | GP | GS  | Tackle | Sack | QBP | TFL | Int | PD | FF | FR |  |
|--------|----|-----|--------|------|-----|-----|-----|----|----|----|--|
| 2019   | 3  | 0   | 3      | 0.0  | 0   | 0   | 0   | 0  | 0  | 0  |  |
| 2020   | 1  | 0   | 0      | 0.0  | 0   | 0   | 0   | 0  | 0  | 0  |  |
| 2021   | 1  | 1   | 7      | 0.0  | 0   | 0   | 1   | 2  | 0  | 0  |  |
| Totals | 5  | - 1 | 10     | 0.0  | 0   | 0   | - 1 | 2  | 0  |    |  |

Hooker's Regular Season Single-Game Highs:

Tackles - 12 at L.A. Rams (11/7/21)

Interceptions - 1 (Seven times, last at New Orleans, 9/10/23)

Passes Defensed - 2 (Three times, last vs. Indianapolis, 12/3/23)

**Hooker's Playoff Single-Game Highs:** 

**Tackles -** 7 vs. Cincinnati (1/22/22) **Interceptions -** 1 vs. Cincinnati (1/22/22)

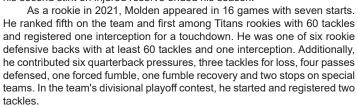
Passes Defensed - 2 vs. Cincinnati (1/22/22)

#### TennesseeTitans.com/Media

#### 5-10, 192, 3rd Year, Washington Click for complete bio

Defensive back Elijah Molden is in his third NFL season in 2023. He was selected by the Titans in the third round (100th overall) of the 2021 NFL

In 2022, Molden was limited by injuries to two games and one start. He totaled five tackles, one quarterback pressure and one tackle for loss before his second stint on injured reserve ended his season.



#24 • DB ELIJAH MOLDEN

Prior to arriving in Tennessee, Molden totaled 153 tackles, five interceptions, 25 passes defensed, four forced fumbles and two fumble recoveries in 44 games at the University of Washington. He earned first team All-Pac-12 honors on defense as a junior and senior and was named second team All-Pac-12 as an all-purpose/special teams player as a sophomore.

In 2020, Washington's football season was limited to four games due to the COVID-19 pandemic. Molden started all four contests and finished third on the squad with 26 tackles to go with one interception and two passes defensed.

In 2019, Molden set career highs with a team-high 79 tackles, four interceptions and three forced fumbles with the Huskies.

He is a native of West Linn, Oregon.

#### 2023 Game Notes:

- > At New Orleans (9/10), tied for the team lead with eight tackles and added a pass defensed in his first regular-season action since Nov. 27, 2022. His eight tackles tied his career high.
- > Against the Los Angeles Chargers (9/17), posted four tackles and added a stop on special teams.
- At Cleveland (9/24), tallied four tackles, including a tackle for loss.
- Against Cincinnati (10/1), he was inactive with a hamstring injury.
- > At Indianapolis (10/8), notched three tackles and added a quarterback
- Against Baltimore (10/15), he was inactive with a hamstring injury.
- Against Atlanta (10/29), started at safety and tied for third on the defense with seven tackles.
- > At Pittsburgh (11/2), registered five tackles.
- > At Tampa Bay (11/12), ranked second on the team and tied his career high with eight tackles.
- > At Jacksonville (11/19), posted five tackles and a quarterback pressure.



- Against Carolina (11/26), tallied four tackles.
- Against Indianapolis (12/3), posted two tackles and a fumble recovery. In the second quarter, he recovered a fumble by quarterback Gardner Minshew II to notch his second career fumble recovery and his first fumble recovery in 2023.

Molden's Career Regular Season Statistics:

| Year   | GP | GS | Tackle | Sack | QBP | TFL | Int | PD | FF | <u>FR</u> |
|--------|----|----|--------|------|-----|-----|-----|----|----|-----------|
| 2021   | 16 | 7  | 60     | 0.0  | 6   | 3   | 1   | 4  | 1  | 1         |
| 2022   | 2  | 1  | 5      | 0.0  | 1   | 1   | 0   | 0  | 0  | 0         |
| 2023   | 10 | 5  | 50     | 0.0  | 2   | 1   | 0   | 1  | 0  | 1         |
| Totals | 28 | 13 | 115    | 0.0  | 9   | 5   | 1   | 5  | 1  | 2         |

#### Molden's Career Postseason Statistics:

| Year   | GP | GS | Tackle | Sack | QBP | TFL | Int | PD | FF | FR |
|--------|----|----|--------|------|-----|-----|-----|----|----|----|
| 2021   | 1  | 1  | 2      | 0.0  | 0   | 0   | 0   | 0  | 0  | 0  |
| Totals | 1  | 1  | 2      | 0.0  | 0   | 0   | 0   | 0  | 0  | 0  |

#### Molden's Regular Season Single-Game Highs:

Tackles - 8 (Five times, last at Tampa Bay, 11/12/23)

**Interceptions -** 1 at Indianapolis (10/31/21)

Passes Defensed - 2 at Indianapolis (10/31/21)

Forced Fumbles - 1 at Jacksonville (10/10/21)

Fumble Recoveries - 1 vs. Miami (1/2/22)

#### Molden's Playoff Single-Game Highs:

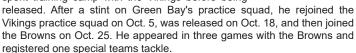
Tackles - 2 vs. Cincinnati (1/22/22)

#### **MORE TITANS SAFETIES**

#### 44 - S MIKE BROWN

6-1, 215, 1st Year, Miami (Ohio)

- > Mike Brown was signed by the Titans off the practice squad of the Cleveland Browns on Jan. 2, 2023.
- ➤ With the Titans in 2022, he was inactive for the only game he was on the 53-man roster.
- > Brown originally signed with the Minnesota Vikings as a rookie free agent on May 1, 2022. He spent training camp with the Vikings before being



- > During his career at the Miami University (Ohio), he played in 54 games, tallying 196 total tackles, 15.5 tackles for loss and four interceptions.
- > As a senior in 2021, he appeared in 13 games and posted a career high in tackles (64), tackles for loss (9.5) and sacks (1.5).
- > He is a native of Grand Rapids, Mich.

#### 2023 Game Notes:

- > Placed on injured reserve on Sept. 26, 2023.
- Activated from injured reserve on Nov. 18, 2023.
- > At Jacksonville (11/19), set a career high with two total tackles on defense.

#### 38 - S TERRELL EDMUNDS 6-1, 217, 6th Year, Virginia Tech

- > The Titans acquired Terrell Edmunds in a trade with the Philadelphia Eagles on Oct. 23, 2023.
- > Prior to joining the Titans, Edmunds joined the Eagles as an unrestricted free agent during the 2023 offseason. He appeared in seven games for the Eagles before being dealt to the Titans.
- > Edmunds spent the first five seasons of his NFL career with the Pittsburgh Steelers, amassing
- 405 tackles, five sacks, five interceptions, 15 tackles for loss, 26 passes defensed and a fumble recovery.
- ➤ In 2022, he started 15 games at safety for the Steelers and totaled 70 tackles, two sacks, five passes defensed and three tackles for loss.
- ➤ He was originally selected by the Steelers in the first round (28th overall) of the 2018 NFL Draft.
- In three collegiate seasons at Virginia Tech (2015-17), he appeared in 37 games with 31 starts. He totaled 196 tackles, 14 passes defensed, 6.5





tackles for loss and six interceptions with the Hokies.

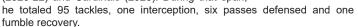
> A native of Danville, Va., he is one of three brothers to play in the NFL along with running back Trey Edmunds and linebacker Tremaine Edmunds.

#### 2023 Game Notes:

- > Against Atlanta (10/29), recorded one tackle at safety and one stop on special teams in his Titans debut.
- At Pittsburgh (11/2), notched his first start as a member of the Titans and totaled four tackles.
- > At Jacksonville (11/19), tallied four tackles, including a sack, and added a stop on special teams. In the second quarter, he was credited with a one-yard sack of Trevor Lawrence after he forced the quarterback out of bounds. It was his first sack of the season and the sixth sack of his career.

#### 35 - S K'VON WALLACE 5-11, 205, 4th Year, Clemson

- > Claimed by the Titans off waivers from the Arizona Cardinals on Oct. 25, 2023.
- ➤ Entered the NFL as a fourth-round selection (127th overall) by the Philadelphia Eagles in the 2020 NFL Draft.
- ➤ Prior to joining the Titans, he appeared in 52 games with 12 starts during time with the Eagles (2020-22) and Cardinals (2023). During that span,



- > Following training camp in 2023, he was waived by the Eagles and claimed by Arizona, where he played seven games with five starts. His totals with the Cardinals included 43 tackles, one interception and four passes defensed.
- > In three seasons with the Eagles (2020-22), he appeared in 45 games with seven starts.
- ➤ Wallace was a captain and two-time national champion during his career at Clemson. From 2016 to 2019, he totaled 178 tackles, two sacks, five interceptions, 21 passes defensed and two fumble recoveries for the Tigers.

#### 2023 Game Notes:

- > Against Atlanta (10/29), recorded one tackle on special teams in his Titans debut.
- > At Jacksonville (11/19), logged his first start in a Titans uniform, opening the contest at safety. He tied for second on the team with six tackles.
- > Against Carolina (11/26), started and tied for second on the defense with eight tackles. He added a stop on special teams.



## TITANS SPECIALISTS

#### UNTERS

| No. | Name             | Ht   | Wt  | Exp | College        |
|-----|------------------|------|-----|-----|----------------|
| 4   | Stonehouse, Ryan | 5-10 | 193 | 2   | Colorado State |
|     |                  |      |     |     |                |
| KIC | KERS             |      |     |     |                |
| No. | Name             | Ht   | Wt  | Exp | College        |
| 6   | Folk, Nick       | 6-1  | 225 | 16  | Arizona        |
|     |                  |      |     |     |                |
| LON | IG SNAPPERS      |      |     |     |                |
| No. | Name             | Ht   | Wt  | Exp | College        |
| 46  | Cox. Morgan      | 6-4  | 233 | 14  | Tennessee      |

#### #46 • LS MORGAN COX

6-4, 233, 14th Year/3rd with Titans, Tennessee Click for complete bio

Long snapper **Morgan Cox** is in his 14th NFL season and his third campaign with the Titans in 2023. He was signed by the Titans as an unrestricted free agent on March 19, 2021.

In 2022, Cox handled all of the team's long snapping duties for the second consecutive season and was named to his fifth career Pro Bowl. He has



more Pro Bowl appearances than any other player at his position since the league began naming long snappers to the Pro Bowl in 2004.

His steady play in 2022 helped rookie punter **Ryan Stonehouse** lead the league and set a new NFL record with a 53.1-yard gross punting average. Stonehouse also finished fourth in the NFL and set a rookie record with a 44.0-yard net average. Meanwhile, kicker **Randy Bullock** made 17 of 20 field goals (85.0 percent) and made all 28 extra point attempts.

In 2021, Cox handled all of the team's long snapping duties in 17 regular season games and one postseason game. He helped Bullock finish ninth in franchise history with 120 points in a single season, including three game-winning field goals (Sept. 19 at Seattle, Oct. 31 at Indianapolis and Dec. 23 against San Francisco). He also snapped for punter **Brett Kern**, who had the league's third-best ratio of punts inside the 20 to touchbacks (18:1).

In his first 11 seasons, Cox appeared in 165 regular season games for the Baltimore Ravens, serving as the team's primary long snapper after entering the NFL as an undrafted free agent in 2010. He was selected to four Pro Bowls and was a part of five playoff teams in Baltimore, totaling 10 postseason games played.

In 2020, he earned his fourth career Pro Bowl selection. He helped kicker Justin Tucker record his fifth consecutive season with at least 130 points, tying the NFL record of consecutive seasons with 130-plus points. Tucker connected on 26 of 29 field goals (89.7 percent) and was 52 of 53 on extra points (98.1 percent). Cox also snapped on all 51 of **Sam Koch's** 51 punts, as Koch was the NFL's only punter to place at least 20 punts (22) inside in the 20-yard line and have no more than one touchback.

A native of Collierville, Tenn., Cox played 38 games in three seasons (2007-09) as the primary long snapper at the University of Tennessee.

#### 2023 Game Notes:

> At New Orleans (9/10), appeared in his 200th career regular-season game. He became the 11th active NFL player to do so and the third active long snapper to do so, joining Carolina's J.J. Jansen and Houston's Jon Weeks. He snapped for five field goals on five attempts by Nick Folk in the contest.



#### Cox's Career Regular Season Statistics:

TennesseeTitans.com/Media

| COX 3  | Career | <u>negulai s</u> | eason 3 | เลเเรเเธร.  |
|--------|--------|------------------|---------|-------------|
| Year   | Team   | GP               | GS      | SpT Tackles |
| 2010   | Bal    | 15               | 0       | 1           |
| 2011   | Bal    | 16               | 0       | 0           |
| 2012   | Bal    | 16               | 0       | 2           |
| 2013   | Bal    | 16               | 0       | 2           |
| 2014   | Bal    | 7                | 0       | 0           |
| 2015   | Bal    | 16               | 0       | 0           |
| 2016   | Bal    | 16               | 0       | 2           |
| 2017   | Bal    | 16               | 0       | 1           |
| 2018   | Bal    | 16               | 0       | 1           |
| 2019   | Bal    | 16               | 0       | 0           |
| 2020   | Bal    | 15               | 0       | 2           |
| 2021   | Ten    | 17               | 0       | 1           |
| 2022   | Ten    | 17               | 0       | 1           |
| 2023   | Ten    | 12               | 0       | 0           |
| NFL To | otals  | 211              | 0       | 13          |

#### Cox's Career Postseason Statistics:

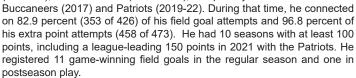
| Year   | Team     | GP | GS | SpT Tackles |
|--------|----------|----|----|-------------|
| 2011   | Bal      | 2  | 0  | 0           |
| 2012   | Bal      | 4  | 0  | 0           |
| 2018   | Bal      | 1  | 0  | 0           |
| 2019   | Bal      | 1  | 0  | 0           |
| 2020   | Bal      | 2  | 0  | 0           |
| 2021   | Ten      | 1  | 0  | 0           |
| Playof | f Totals | 11 | 0  | 0           |

#### #6 • K NICK FOLK

#### 6-1, 225, 16th Year/1st with Titans, Arizona Click for complete bio

Kicker **Nick Folk** is in his 16th NFL season and his first campaign with the Titans in 2023. He was acquired by the Titans in a trade with the New England Patriots on Aug. 29, 2023.

In his first 15 NFL seasons, Folk appeared in 211 games during his time with the Dallas Cowboys (2007-09), New York Jets (2010-2016), Tampa Bay



Folk ended the 2022 campaign with an active streak of 60 straight field goals made under 40 yards—every attempt in the regular season since his last miss on Oct. 5, 2017 against New England as a member of the Buccaneers. Through 2022, the NFL record was 70 by **Justin Tucker** of Baltimore (2016-20).

Over his four years with New England, Folk made 108 of his 121 field goal attempts (89.3 percent) in 57 games. He departed the Patriots in fifth place on the New England all-time field goal list and tied for seventh place on the franchise's all-time scoring list with 440 total points.

In 2022, he played in all 17 games for New England and totaled 128 points on 32-of-37 field goal attempts. He was also 32-of-35 on extra points. Folk became one of six all-time NFL players to have at least five seasons with 30 field goals, joining Justin Tucker (eight), Stephen Gostkowski (five), Robbie Gould (five), John Carney (five) and David Akers (five).

Folk established the NFL record for consecutive field goals made under 50 yards with a streak of 64 such kicks from Oct. 5, 2017 to Oct. 16, 2022. He broke the record (56 consecutive) set by **Ryan Succop** of the Titans from 2014 to 2017.

While with the Patriots, he also set the franchise mark for consecutive field goals made (36) during a streak that spanned from 2020 to 2021 and posted the third-highest field goal percentage for a season by a Patriot in 2020 (92.9)

Folk entered the NFL as a sixth-round selection by the Dallas in the 2007 NFL Draft. As a rookie for the Cowboys, he earned a Pro Bowl selection and all-rookie honors.

A native of Sherman Oaks, Calif., Folk attended the University of Arizona, where he earned All-PAC 10 accolades in his final season.

#### 2023 Game Notes:

- ➤ At New Orleans (9/10), made his Titans debut and tied his career high with five field goals. It was his sixth career game with five field goals and the fifth occasion in which he connected on five field goals without a miss. He made a 50-yard field goal to cap the Titans' opening possession and a 27-yarder to end their second drive. In the second quarter, he booted a 31-yard field goal, and he added both a 45-yarder and a 29-yarder in the fourth quarter. He became the first Titans kicker with five field goals in a game since Stephen Gostkowski made six at Minnesota on Sept. 27, 2020. It was his 19th career game with four or more field goals.
- ➤ Against the Los Angeles Chargers (9/17), made both field goal attempts, including a 33-yarder as time expired in the first half and a 41-yard, game-winning field goal in overtime. The latter was the 13th game-winning field goal of his career, including 12 in the regular season and one game-winner in the postseason. It was the organization's 54th all-time game winning field goal and the team's first since Randy Bullock's 44-yarder to beat the San Francisco 49ers on Dec. 23, 2021.
- > At Cleveland (9/24), made a 44-yard field goal in the second quarter to improve his streak to 16 consecutive field goals made.
- ➤ Against Cincinnati (10/1), made both of his field goal attempts (53 and 35 yards) and all three of his extra point attempts. His 53-yard field goal in the first quarter was the team's longest since a 53-yarder by Stephen Gostkowski at Jacksonville on Dec. 13, 2020. He improved his active streak to 18 consecutive field goals made, giving him his fourth career streak in which he made at least 18 field goals in a row (36 from 2020-21; 23 in 2013; 19 from 2010-11). His 35-yarder was his 65th consecutive field goal on attempts from less than 40 yards.
- ➤ At Indianapolis (10/8), made all three field goals (27, 53 and 34 yards) and his only extra point attempt. His 53-yarder in the second quarter was his seventh consecutive made field goal from 50-plus yards, including his first three such attempts as a member of the Titans in 2023. He improved his streak to 21 consecutive field goals made, marking the third time in his career he made at least 21 field goals in a row (36 from 2020-21; 23 in 2013).
- > Against Baltimore (10/15), made all three of his field goal attempts (26, 27 and 38 yards) and his only extra point attempt, increasing his streak to 24 consecutive successful field goals, including 16 consecutive field goals with the Titans. He established the second-longest streak of his 16-year career (36 from 2020-21). He made his 68th, 69th and 70th consecutive field goals from under 40 yards, tying Justin Tucker's NFL record. His 369 career field goals gave him sole possession of 20th place in NFL history, surpassing Norm Johnson (366).
- Against Atlanta (10/29), made all four extra point attempts.
- ➤ At Pittsburgh (11/2), succeeded on all three field goal attempts and his only extra point attempt. He made a 36-yard field goal in the first quarter, another 36-yard field goal as time expired in the second quarter, and a 48-yarder in the third quarter, notching his 51st career game with three or more field goals. He improved his streak to 27 consecutive field goals made, which is the second-longest streak of his 16-year career (36 from 2020-21). With his 36-yard field goal in the first quarter, he set a new NFL record for the most consecutive field goals made under 40 yards. It was his 71st such field goal without a miss, breaking the mark established by Justin Tucker from 2016 to 2020. His second field goal of the evening increased the streak to 72. Folk's streak of 19 consecutive field goals as a member of the Titans tied for the fifth-longest such streak in franchise history behind the 20 consecutive field goals by Al Del Greco (1998-99), later matched three times by Rob Bironas (2007-08, 2010, 2011-12). His 19 consecutive field goals to start a season extended his franchise record.
- ➤ At Tampa Bay (11/12), made two of his three field goal attempts, including a 38-yarder in the first quarter that extended his streak to 28 consecutive field goals without a miss. The streak was broken in the second quarter on a 51-yard attempt. That also ended a streak of 20 consecutive field goals as a member of the Titans, which tied for the longest streak in franchise history. The record was first established by Al Del Greco (1998-99) and later matched three times by Rob Bironas (2007-08, 2010, 2011-12). In the fourth quarter, he added a 27-yard field goal, increasing his all-time NFL-record streak to 74 consecutive field goals made on attempts from less than 40 yards. With 374 career field goals, he surpassed Jan Stenerud (373) for 19th place in NFL history in career field goals.
- > At Jacksonville (11/19), made both of his extra point attempts.
- > Against Carolina (11/26), made his only field goal attempt and both of his extra point attempts. As time expired in the first half, he made a 53-yard field goal.
- > Against Indianapolis (12/3), made both field goal attempts and two of his three extra point attempts. He made a 24-yard field goal in the first quarter and a 46-yarder in overtime. His 24-yarder extended his all-time

NFL-record streak to 75 consecutive field goals made on attempts from less than 40 yards. In the fourth quarter, he was used as the team's punter after Ryan Stonehouse was injured, marking the first time he punted in 16 NFL seasons. He punted two times (40 and 41 yards) for a 40.5-yard gross average and a 39.0-yard net average.

#### Folk's Career Regular Season Statistics:

| Year  | Team  | GP  | FGM | FGA | Pct  | Lg | XPM | XPA | Pts   |
|-------|-------|-----|-----|-----|------|----|-----|-----|-------|
| 2007  | Dal   | 16  | 26  | 31  | 83.9 | 53 | 53  | 53  | 131   |
| 2008  | Dal   | 16  | 20  | 22  | 90.9 | 52 | 42  | 42  | 102   |
| 2009  | Dal   | 14  | 18  | 28  | 64.3 | 51 | 36  | 36  | 90    |
| 2010  | NYJ   | 16  | 30  | 39  | 76.9 | 56 | 37  | 37  | 127   |
| 2011  | NYJ   | 16  | 19  | 25  | 76.0 | 51 | 44  | 44  | 101   |
| 2012  | NYJ   | 16  | 21  | 27  | 77.8 | 54 | 30  | 30  | 93    |
| 2013  | NYJ   | 16  | 33  | 36  | 91.7 | 54 | 27  | 27  | 126   |
| 2014  | NYJ   | 16  | 32  | 39  | 82.1 | 55 | 23  | 23  | 119   |
| 2015  | NYJ   | 8   | 13  | 16  | 81.3 | 55 | 19  | 19  | 58    |
| 2016  | NYJ   | 16  | 27  | 31  | 87.1 | 51 | 24  | 26  | 105   |
| 2017  | TB    | 4   | 6   | 11  | 54.5 | 50 | 7   | 9   | 25    |
| 2019  | NE    | 7   | 14  | 17  | 82.4 | 51 | 12  | 12  | 54    |
| 2020  | NE    | 16  | 26  | 28  | 92.9 | 51 | 30  | 33  | 108   |
| 2021  | NE    | 17  | 36  | 39  | 92.3 | 53 | 42  | 47  | 150   |
| 2022  | NE    | 17  | 32  | 37  | 86.5 | 54 | 32  | 35  | 128   |
| 2023  | Ten   | 12  | 24  | 25  | 96.0 | 53 | 19  | 20  | 91    |
| NFL T | otals | 223 | 377 | 451 | 83.6 | 56 | 477 | 493 | 1,608 |

#### Folk's Career Postseason Statistics:

| Year  | Team      | GP | FGM | FGA | Pct   | Lg | XPM | XPA | Pts |
|-------|-----------|----|-----|-----|-------|----|-----|-----|-----|
| 2007  | Dal       | 1  | 1   | 1   | 100.0 | 34 | 2   | 2   | 5   |
| 2010  | NYJ       | 3  | 2   | 3   | 66.7  | 42 | 8   | 8   | 14  |
| 2019  | NE        | 1  | 2   | 2   | 100.0 | 36 | 1   | 1   | 7   |
| 2021  | NE        | 1  | 1   | 1   | 100.0 | 44 | 2   | 2   | 5   |
| Playo | ff Totals | 6  | 6   | 7   | 85.7  | 44 | 13  | 13  | 31  |

#### Folk's Regular Season Single-Game Highs:

Field Goals Made - 5 (six times, last at New Orleans, 9/10/23)

Field Goal Attempts - 6 vs. Tennessee (11/28/21)

Longest Field Goal - 56 at Denver (10/17/10)

PATs Made - 6 (five times, last vs. Cleveland, 11/14/21)

PATs Attempted - 7 vs. N.Y. Jets (10/24/21)

**Points -** 18 vs. Tennessee (11/28/21)

#### Folk's Playoff Single-Game Highs:

Field Goals Made - 2 vs. Tennessee (1/4/20)

Field Goal Attempts - 2 vs. Tennessee (1/4/20)

**Longest Field Goal -** 44 at Buffalo (1/15/22)

PATs Made - 4 at New England (1/16/11)

PATs Attempted - 4 at New England (1/16/11)

Points - 6 vs. Tennessee (1/4/20)

#### FIELD GOAL LEADERS, ACTIVE PLAYERS

Among all active NFL kickers (currently on an active roster, practice squad or reserve list), **Nick Folk** ranks third in career field goals. Only Arizona's **Matt Prater** and Baltimore's **Justin Tucker** have more.

Through 2022, Folk's 353 career field goals put him in a tie with **Eddie Money** for 23rd in NFL history.

#### Most field goals among active NFL players:

| Kicker |                 | Current Team         | Career FGs |  |
|--------|-----------------|----------------------|------------|--|
| 1.     | Matt Prater     | Arizona Cardinals    | 393        |  |
| 2.     | Justin Tucker   | Baltimore Ravens     | 384        |  |
| 3.     | Nick Folk       | Tennessee Titans     | 377        |  |
| 4.     | Graham Gano     | New York Giants      | 324        |  |
| 5.     | Greg Zuerlein   | New York Jets        | 318        |  |
| 6.     | Brandon McManus | Jacksonville Jaguars | 246        |  |
| 7.     | Chris Boswell   | Pittsburgh Steelers  | 224        |  |
| 8.     | Dustin Hopkins  | Cleveland Browns     | 220        |  |
|        | Jason Myers     | Seattle Seahawks     | 220        |  |
| 10.    | Randy Bullock   | New York Giants      | 214        |  |

#### **CONSECUTIVE FGs, FRANCHISE HISTORY**

After joining the Titans in a trade on Aug. 29, 2023, **Nick Folk** made his first 20 field goals he attempted before his first miss from 51 yards at Tampa Bay on Nov. 12, 2023. His 20 straight field goals tied for the longest streak in franchise history. **Al Del Greco** established the benchmark from 1998 to 1999, and **Rob Bironas** later matched the record on three different occasions.

Folk's 20 consecutive field goals made to start a season are the most in franchise history.

#### Most consecutive field goals made, franchise history:

| Player |              | Dates                        | Consecutive<br>Field Goals |
|--------|--------------|------------------------------|----------------------------|
| 1.     | Nick Folk    | Sept. 10, 2023-Nov. 12, 2023 | 20                         |
|        | Rob Bironas  | Nov. 27, 2011-Sept. 23, 2012 | 20                         |
|        | Rob Bironas  | Oct. 3, 2010-Jan. 2, 2011    | 20                         |
|        | Rob Bironas  | Dec. 16, 2007-Oct. 27, 2008  | 20                         |
|        | Al Del Greco | Nov. 15, 1998-Sept. 19, 1999 | 20                         |
| 6.     | Ryan Succop  | Oct. 23, 2016-Sept. 10, 2017 | 19                         |
|        | Rob Bironas  | Oct. 14, 2007-Nov. 25, 2007  | 19                         |
| 8.     | Al Del Greco | Oct. 29, 1995-Sept. 1, 1996  | 18                         |
| 9.     | Ryan Succop  | Sept. 17, 2017-Oct. 22, 2017 | 16                         |
| 10.    | Ryan Succop  | Dec. 14, 2014-Nov. 8, 2015   | 15                         |

<sup>\*</sup> Franchise record for consecutive field goals made to start a season

#### CONSECUTIVE FGs FROM UNDER 40 YARDS

Titans kicker **Nick Folk** has continued a streak that began six years ago by making his last 75 field goals from under 40 yards. His last miss in that range was a 31-yarder against New England on Oct. 5, 2017, when he played for the Tampa Bay Buccaneers.

On Nov. 2 at Pittsburgh, Folk broke the NFL record for most consecutive field goals made from under 40 yards. Baltimore's **Justin Tucker** previously owned the record with 70 straight under-40-yarders from 2016 to 2020.

#### Most consecutive field goals made from under 40 yards, NFL history:

# Field Goals Player Seasons Under 40 Yards 1. Nick Folk Justin Tucker 2017–2023 75 active streak 3. Shayne Graham 2009–2015 67





#### **FIVE SEASONS WITH 30 FIELD GOALS**

As a member of the Patriots in 2022, Titans kicker **Nick Folk** became one of six NFL players to have at least five seasons with 30 field goals.

#### Most NFL seasons with 30 or more field goals:

| Pla | yer                | Seasons |
|-----|--------------------|---------|
| 1.  | Justin Tucker      | 8       |
| 2.  | Nick Folk          | 5       |
|     | Stephen Gostkowski | 5       |
|     | Robbie Gould       | 5       |
|     | John Carney        | 5       |
|     | David Akers        | 5       |
| 7.  | Graham Gano        | 4       |
|     | Adam Vinatieri     | 4       |
|     | Matt Prater        | 4       |
|     | Jay Feely          | 4       |
|     | Matt Stover        | 4       |
|     | Matt Bryant        | 4       |

#### **CONSECUTIVE FGs, NFL HISTORY**

From 2020 to 2021, Nick Folk made 36 consecutive field goals as a member of the New England Patriots. Through the 2022 campaign, Folk's streak was tied for the sixth-longest such streak in NFL history.

#### Most consecutive field goals in NFL history (through 2022):

| Plaver |                | Team                    | Season(s) | Consecutive<br>Field Goals |
|--------|----------------|-------------------------|-----------|----------------------------|
| 1.     | Adam Vinatieri | Indianapolis            | 2015–2016 | 44                         |
| 2.     | Mike Vaderjagt | Indianapolis            | 2002-2004 | 42                         |
| 3.     | Gary Anderson  | San Francisco/Minnesota | 1997-1998 | 40                         |
| 4.     | Graham Gano    | New York Giants         | 2020-2021 | 37                         |
|        | Jason Myers    | Seattle                 | 2019-2021 | 37                         |
| 6.     | Nick Folk      | New England             | 2020-2021 | 36                         |
|        | Matt Stover    | Baltimore               | 2005-2006 | 36                         |
| 8.     | Justin Tucker  | Baltimore               | 2015-2016 | 35                         |
|        | Adam Vinatieri | Indianapolis            | 2013-2014 | 35                         |
| 10.    | Robbie Gould   | San Francisco           | 2017-2018 | 33                         |
|        | Justin Tucker  | Baltimore               | 2013      | 33                         |

#### **#4 • P RYAN STONEHOUSE**

5-10, 193, 2nd Year, Colorado State

Click for complete bio

Punter **Ryan Stonehouse** is in his second NFL season in 2023. He was signed by the Titans as a rookie free agent on May 13, 2022.

In 2022, Stonehouse finished the season with a gross average of 53.10 yards per punt on 90 total punts (4,779 total yards). In doing so, he broke **Sammy Baugh's** single-season NFL record of 51.40

yards per punt, which was established in 1940 and was never matched among qualifiers (2.5 punts per team game) until Stonehouse's rookie campaign. Stonehouse's mark also surpassed **Brett Kern's** franchise record of 49.7 yards per punt in 2017.

With a net punting average of 44.03 yards per punt in 2022, Stonehouse also established a new NFL record for the highest net average by a rookie punter. He broke the record set by Indianapolis' **Rigoberto Sanchez**, who averaged 42.64 net yards per punt as a rookie in 2017. Stonehouse finished fourth in the NFL in net punting behind veterans **Tommy Townsend** (45.6), **Michael Dickson** (44.5) and **Johnny Hekker** (44.1). In franchise history, his net average ranked second for a single season, trailing only Kern's 44.6 net average in 2017.

Stonehouse's 90 punts in 2022 made up the NFL's second-highest total. Only Denver's **Corliss Waitman** (96) had more. The 90 punts by Stonehouse tied **Craig Hentrich's** 1999 number for the fourth-highest total in team annals behind **Rich Camarillo** (96 punts in 1994) and Cliff Parsley (93 in 1979; 91 in 1978).

Stonehouse appeared in 53 games over five seasons at Colorado State (2017-21) and set an NCAA career record with a 47.8-yard gross punting average. His career totals included 244 punts for 11,656 yards with 91 punts

inside the 20. He totaled 106 punts of 50-plus yards and became the first player in Colorado State history to log 11,000 punting yards in a career.

During his final college season in 2021, Stonehouse appeared in 12 games and averaged 50.9 yards per attempt on 58 punts, including a careerlong 81-yard punt. He placed 27 punts inside the 20-yard line and totaled 32 punts of 50-plus yards en route to being named a second-team All-Mountain West selection and a Ray Guy Award semifinalist.

He is a native of La Verne, Calif.

#### 2023 Game Notes:

- > At New Orleans (9/10), used a 62-yard punt to pin the Saints on their own 13-yard line to end the first quarter.
- ➤ Against Los Angeles Chargers (9/17), established a new franchise single-game record with a gross average of 61.2 yards per punt (minimum four punts to qualify), totaling 306 yards on five punts. It topped Brett Kern's previous franchise record of 60.5 yards, set on Oct. 25, 2020 against Pittsburgh. Since 1960, Stonehouse registered the NFL's second-best gross average in an NFL game (minimum four attempts) behind only Carolina punter Andy Lee's 63.0 yards per punt against Denver on Sept. 8, 2016. Stonehouse recorded punts of 60, 63, 63, 58 and 62 yards and also averaged 44.6 net yards per attempt with one punt placed inside the 20.
- > At Cleveland (9/24), punted seven times for a 53.4-yard gross average and a 46.1-yard net average. He tied his career high (three previous games) with four punts placed inside the 20. In the fourth quarter, he tied his career long (Nov. 13, 2022 vs. Denver) with a 74-yard punt to flip the field.
- > Against Cincinnati (10/1), placed both of his punts inside the 20, averaging 46.5 gross yards and 45.5 net yards per punt.
- > At Indianapolis (10/8), recorded one punt for 43 yards. It was the first time in his career with no more than one punt.
- > Against Baltimore (10/15), averaged 52.6 yards on five punts (34.4 net) with two punts placed inside the 20. In the second quarter, he tallied a special teams tackle by forcing Ravens returner Devin Duvernay out of bounds to help prevent a touchdown.
- ➤ Against Atlanta (10/29), tied his career high with eight punts. It was his fourth career game with eight attempts. He averaged 52.5 yards per punt with a career-high six punts placed inside the 20. His net average was 46.8 yards per punt. He became the first punter for the team to place six punts inside the 20 in a game since Brett Kern's eight-such punts at Denver on Oct. 13, 2019. In the second quarter, he helped pin the Falcons on their seven-yard line with a 64-yard punt. On his next attempt, he hit a 54-yarder to the seven-vard line.
- > At Pittsburgh (11/2), averaged 57.0 gross yards and 52.7 net yards on three punts. He placed all three punts inside the 20. His first attempt was a 59-yarder in the second quarter, followed a 61-yarder in the third quarter and 51-yarder in the fourth quarter to pin the Steelers at their own eight-vard line.
- ➤ At Tampa Bay (11/12), tied the eighth-best single-game gross punting average in franchise history (minimum four punts), averaging 56.8 yards on four punts with two placed inside the 20. His net average of 48.0 yards per punt ranked second in his career (minimum four punts). He hit a 62-yard punt in the first quarter and then booted three consecutive punts that went 55 yards.
- > At Jacksonville (11/19), averaged 53.5 gross yards and 48.5 net yards on four punts with two punts placed inside the 20. His 48.5-yard net average set a career high and tied for the 10th-best single-game figure in team history (minimum four punts). In the first quarter, he booted a 61-yard punt. He punted 73 yards for a touchback in the third quarter to record the third-longest punt of his career.
- ➤ Against Carolina (11/26), punted seven times for a 53.7-yard gross average and a 46.7-yard net average with five punts placed inside the 20. It was his fifth consecutive game with at least one punt of 60-plus yards for the NFL's longest such active streak. In the second quarter, he pinned the Panthers on their four-yard line with a 71-yard punt—his seventh punt of at least 70 yards in two NFL seasons. Through 12 weeks of the NFL season, his 53.7-yard average was the NFL's second best in any game for a punter with at least seven attempts (58.6 by Corey Bojorquez on Nov. 5). He earned his second career AFC Special Teams Player of the Week Award, becoming the franchise's second punter to win two of the awards (Craig Hentrich).
- ➤ Against Indianapolis (12/3), punted four times for a 54.5-yard gross average and a 35.2-yard net average with one punt blocked and one punt placed inside the 20. He exited the game in the fourth quarter with a season-ending left leg injury. In the second quarter, he booted a 63-yard punt to back up the Colts on their 12-yard line. It marked his sixth consecutive game with at least one punt of 60-plus yards—the NFL's longest active streak and the team's longest such streak during its "Titans era" (1999–present).

Stonehouse's Career Regular Season Statistics:

| Year   | Team | GP | No  | Yds   | Avg  | TB | In20 | Lg | Blk | Net  |
|--------|------|----|-----|-------|------|----|------|----|-----|------|
| 2022   | Ten  | 17 | 90  | 4,779 | 53.1 | 9  | 30   | 74 | 0   | 44.0 |
| 2023   | Ten  | 12 | 53  | 2,812 | 53.1 | 10 | 28   | 74 | 1   | 43.8 |
| Totals |      | 29 | 143 | 7,591 | 53.1 | 19 | 58   | 74 | 1   | 44.0 |

#### Stonehouse's Regular Season Single-Game Highs:

Punts - 8 (Four times, last vs. Atlanta, 10/29/23)

Gross Avg. - 61.2 vs. L.A. Chargers (9/17/23)

**Net Avg. -** 48.5 at Jacksonville (11/19/23)

Long Punt - 74 (Twice, last at Cleveland, 9/24/23)

In20 - 6 vs. Atlanta (10/29/23)

#### **NFL RECORD: SINGLE-SEASON AVERAGE**

In 1940, Washington's Sammy Baugh punted 35 times for 1,799 yards, averaging 51.40 yards per punt. Eighty-two seasons later, the mark still stood as the best qualifying single-season punting average in NFL history, until Titans rookie punter Ryan Stonehouse broke the record in

Stonehouse, an undrafted rookie from Colorado State University, averaged 53.10 yards per attempt on 90 total punts—1.70 yards per punt ahead of Baugh's number.

Prior to Stonehouse's rookie campaign. Baugh's mark was one of the NFL's longest-held records. In the 2022 NFL Record & Fact Book, only three single-season individual records predated Baugh's punting mark, and all three of those were later tied: most safeties in a season (two by Green Bay's **Tom Nash** in 1932 and subsequently tied 18 times), most fumbles returned for a touchdown in a season (two by Boston's Harold McPhail in 1934 and tied 44 times), and most opponent fumbles returned for a touchdown in a season (two by McPhail in 1934 and tied 41 times).

To qualify for the single-season average record, a punter needs a minimum of 2.5 attempts per team game.

Highest single-season punting average (gross average) in NFL history (minimum 2.5 punts per team game):

|      |                 |               |        |       |       | Punting |
|------|-----------------|---------------|--------|-------|-------|---------|
| Play | /er             | Team          | Season | Punts | Yards | Average |
| 1.   | Ryan Stonehouse | Tennessee     | 2022   | 90    | 4,779 | 53.10   |
| 2.   | Sammy Baugh     | Washington    | 1940   | 35    | 1,799 | 51.40   |
| 3.   | Shane Lechler   | Oakland       | 2009   | 96    | 4,909 | 51.14   |
| 4.   | Andy Lee        | San Francisco | 2011   | 78    | 3,970 | 50.90   |
| 5.   | Corey Bojorquez | Buffalo       | 2020   | 41    | 2,082 | 50.78   |
| 6.   | Shane Lechler   | Oakland       | 2011   | 78    | 3,960 | 50.77   |
| 7.   | Tommy Townsend  | Kansas City   | 2022   | 53    | 2,672 | 50.42   |
| 8.   | Brandon Fields  | Miami         | 2012   | 74    | 3,715 | 50.20   |
| 9.   | Thomas Morstead | New Orleans   | 2012   | 74    | 3,707 | 50.09   |
| 10.  | A.J. Cole       | Las Vegas     | 2021   | 64    | 3,202 | 50.03   |
|      |                 |               |        |       |       |         |

#### **NFL ROOKIE RECORD: NET AVERAGE**

In addition to the NFL single-season gross punting average record he set in 2022, Titans punter Ryan Stonehouse also established a new record for net punting average in a season by a rookie. His 44.03 net yards per attempt exceeded the previous record of 42.64 yards, set by Indianapolis Colts rookie punter Rigoberto Sanchez in 2017.

Highest net punting average by a rookie, NFL history:

| Player |                   | Team               | Season | Net Avg |
|--------|-------------------|--------------------|--------|---------|
| 1.     | Ryan Stonehouse   | Tennessee Titans   | 2022   | 44.03   |
| 2.     | Rigoberto Sanchez | Indianapolis Colts | 2017   | 42.64   |
| 3.     | Michael Dickson   | Seattle Seahawks   | 2018   | 42.47   |
| 4.     | Jamie Gillan      | Cleveland Browns   | 2019   | 41.59   |

#### **2022 NFL PUNTING LEADERS**

Despite being a rookie, Titans punter Ryan Stonehouse led the NFL in punting average in 2022 and ranked fourth among the leaders in net punting average. He maintained his gross and net averages despite being ranked second in the NFL with 90 total punts. Only Denver's Corliss Waitman (96) had more punts than Stonehouse in 2022.

#### NFL gross punting average leaders in 2022:

2023 Regular Season Week 14: Titans at Dolphins

| Player |                 | Team                 | Gross Punt Avg. |
|--------|-----------------|----------------------|-----------------|
| 1.     | Ryan Stonehouse | Tennessee Titans     | 53.10           |
| 2.     | Tommy Townsend  | Kansas City Chiefs   | 50.42           |
| 3.     | Logan Cooke     | Jacksonville Jaguars | 49.34           |
| 4.     | AJ Cole         | Las Vegas Raiders    | 48.88           |
| 5.     | Jake Camarda    | Tampa Bay Buccanee   | ers 48.85       |
| 6.     | Jack Fox        | Detroit Lions        | 48.56           |
| 7.     | Corey Bojorquez | Cleveland Browns     | 48.51           |
| 8.     | Michael Dickson | Seattle Seahawks     | 48.47           |
| 9.     | Johnny Hekker   | Carolina Panthers    | 48.46           |
| 10.    | Bryan Anger     | Dallas Cowboys       | 48.40           |

#### NFL net punting average leaders in 2022:

| Player |                  | Team I               | Net Punt Avg. |
|--------|------------------|----------------------|---------------|
| 1.     | Tommy Townsend   | Kansas City Chiefs   | 45.58         |
| 2.     | Michael Dickson  | Seattle Seahawks     | 44.42         |
| 3.     | Johnny Hekker    | Carolina Panthers    | 44.12         |
| 4.     | Ryan Stonehouse  | Tennessee Titans     | 44.03         |
| 5.     | AJ Cole          | Las Vegas Raiders    | 43.90         |
| 6.     | Logan Cooke      | Jacksonville Jaguars | 43.78         |
| 7.     | Tress Way        | Washington Commande  | rs 42.89      |
| 8.     | Bryan Anger      | Dallas Cowboys       | 42.84         |
| 9.     | Cameron Johnston | Houston Texans       | 42.59         |
| 10.    | Drue Chrisman    | Cincinnati Bengals   | 42.57         |

#### SINGLE-GAME GROSS AVERAGE, TEAM HISTORY

Against the Los Angeles Chargers on Sept. 17, 2023. Rvan Stonehouse established a new franchise single-game record with a gross average of 61.2 yards per punt (minimum four punts to qualify), totaling 306 yards on five punts. It topped Brett Kern's previous franchise record of 60.5 yards, set on Oct. 25, 2020 against Pittsburgh.

In only his second season, Stonehouse has recorded six of the franchise's top 12 single-game gross punting averages (minimum four punts).

Highest single-game gross punting average, franchise history (min. 4 punts):

| Play | ver             | Date     | Opponent         | Punts | Gross<br>Avg |
|------|-----------------|----------|------------------|-------|--------------|
| 1.   | Ryan Stonehouse | 9/17/23  | L.A. Chargers    | 5     | 61.2         |
| 2.   | Brett Kern      | 10/25/20 | Pittsburgh       | 4     | 60.5         |
| 3.   | Greg Montgomery | 12/27/92 | Buffalo          | 5     | 59.2         |
| 4.   | Greg Montgomery | 9/19/93  | at San Diego     | 5     | 57.6         |
| 5.   | Craig Hentrich  | 11/4/01  | Jacksonville     | 4     | 57.5         |
| 6.   | Ryan Stonehouse | 12/4/22  | at Philadelphia  | 7     | 57.3         |
| 7.   | Ryan Stonehouse | 9/11/22  | N.Y. Giants      | 6     | 57.0         |
| 8.   | Ryan Stonehouse | 11/12/23 | at Tampa Bay     | 4     | 56.8         |
|      | Brett Kern      | 9/24/17  | Seattle          | 6     | 56.8         |
| 10.  | Brett Kern      | 11/12/17 | Cincinnati       | 6     | 56.5         |
| 11.  | Ryan Stonehouse | 12/18/22 | at L.A. Chargers | 7     | 56.0         |
| 12.  | Ryan Stonehouse | 9/19/22  | at Buffalo       | 6     | 55.5         |



TennesseeTitans.com/Media

Since he entered the NFL in 2022, Tennessee's **Ryan Stonehouse** has a higher gross punting average than every other NFL punter.

#### NFL gross punting average leaders from 2022 to 2023:

| Pla | yer             | <b>Current Team</b>  | Gross Punt Avg. |
|-----|-----------------|----------------------|-----------------|
| 1.  | Ryan Stonehouse | Tennessee Titans     | 53.1            |
| 2.  | AJ Cole         | Las Vegas Raiders    | 49.8            |
| 3.  | Ethan Evans     | Los Angeles Rams     | 49.5            |
| 4.  | Tommy Townsend  | Kansas City Chiefs   | 49.4            |
| 5.  | Corey Bojorquez | Cleveland Browns     | 49.3            |
| 6.  | Bryan Anger     | Dallas Cowboys       | 49.2            |
|     | Jake Camarda    | Tampa Bay Buccanee   | rs 49.2         |
| 8.  | Logan Cooke     | Jacksonville Jaguars | 48.8            |
| 9.  | Michael Dickson | Seattle Seahawks     | 48.7            |
| 10. | Thomas Morstead | New York Jets        | 47.9            |
|     | Johnny Hekker   | Carolina Panthers    | 47.9            |

#### FRANCHISE SINGLE-SEASON LEADERS

As a rookie in 2022, **Ryan Stonehouse** set franchise and NFL records with a 53.10 gross punting average. His 44.03 net average ranked second in franchise history, while his 90 punts tied for the fourth-highest figure for the organization.

#### Highest gross punting average in a season, franchise history:

| Play | /er             | Season | Gross Average |  |
|------|-----------------|--------|---------------|--|
| 1.   | Ryan Stonehouse | 2022   | 53.10         |  |
| 2.   | Brett Kern      | 2017   | 49.71         |  |
| 3.   | Brett Kern      | 2012   | 47.59         |  |
| 4.   | Brett Kern      | 2015   | 47.44         |  |
| 5.   | Craig Hentrich  | 1998   | 47.22         |  |
| 6.   | Brett Kern      | 2019   | 47.08         |  |
| 7.   | Brett Kern      | 2018   | 47.07         |  |
| 8.   | Greg Montgomery | 1992   | 46.92         |  |
| 9.   | Brett Kern      | 2014   | 46.80         |  |
| 10.  | Greg Montgomery | 1993   | 45.59         |  |

#### Highest net punting average in a season, franchise history:

| Play | yer             | Season | Net Average |  |
|------|-----------------|--------|-------------|--|
| 1.   | Brett Kern      | 2017   | 44.56       |  |
| 2.   | Ryan Stonehouse | 2022   | 44.03       |  |
| 3.   | Brett Kern      | 2019   | 43.12       |  |
| 4.   | Brett Kern      | 2018   | 41.69       |  |
| 5.   | Brett Kern      | 2014   | 40.76       |  |
| 6.   | Brett Kern      | 2021   | 40.43       |  |
| 7.   | Brett Kern      | 2012   | 40.36       |  |
| 8.   | Brett Kern      | 2015   | 40.34       |  |
| 9.   | Brett Kern      | 2013   | 39.70       |  |
| 10.  | Brett Kern      | 2011   | 39.37       |  |

#### Most punts in a season, franchise history:

| Pla | yer             | Season | Punt |  |
|-----|-----------------|--------|------|--|
| 1.  | Rich Camarillo  | 1994   | 96   |  |
| 2.  | Cliff Parsley   | 1979   | 93   |  |
| 3.  | Cliff Parsley   | 1978   | 91   |  |
| 4.  | Ryan Stonehouse | 2022   | 90   |  |
|     | Craig Hentrich  | 1999   | 90   |  |
| 6.  | Craig Hentrich  | 2006   | 88   |  |
|     | John James      | 1984   | 88   |  |
|     | Lee Johnson     | 1986   | 88   |  |
|     | Brett Kern      | 2015   | 88   |  |
|     | Brett Kern      | 2014   | 88   |  |

### TITANS PRACTICE SQUAD CAPSULES



# TITANS PRACTICE SQUAD

| No. 90 28 92 30 82 39 12 89 61 41 76 48 73 | Name Blacklock, Ross Carter, Shyheim Davidson, Marlon Gowan, Tay Harrison, Tre'Shaun Jackson, Matthew Kinsey, Mason Odukoya, Thomas Ojukwu, John Reese IV, Otis Rupcich, Andrew Rush, Thomas Simmons, Lachavious | Pos<br>DT<br>DB<br>DT<br>DB<br>WR<br>S<br>WR<br>TE<br>OL<br>LB<br>OL<br>OLB | Ht 6-5<br>5-10<br>6-3<br>6-2<br>5-11<br>6-1<br>5-11<br>6-6<br>6-5<br>6-3<br>6-3 | 303<br>185<br>188<br>209<br>200<br>253<br>309<br>214<br>318<br>251 | 4<br>1<br>4<br>2<br>R<br>R<br>1<br>1<br>R<br>R<br>1<br>R<br>R | College Texas Christian Alabama Auburn Central Florida Oregon State Eastern Kentucky Berry College Eastern Michigan Boise State Mississippi Culver-Stockton Minnessea State |
|--|--|---|---|--|---|---|
| 76   | Rupcich, Andrew  | OL  | 6-6   | 318  | 1   | Culver-Stockton   |
| 73<br>80<br>29<br>20                       | Simmons, Lachavious<br>Smith, Shi<br>Thompson, Josh<br>Ward, Jonathan  |   | 6-5<br>5-10<br>6-0<br>6-0   | 315<br>190<br>194<br>202   | 3<br>3<br>2<br>4  | Tennessee State<br>South Carolina<br>Texas<br>Central Michigan  |

#### 90 - DT ROSS BLACKLOCK

#### 6-5, 307, 4th Year, Texas Christian

- > Signed to practice squad on Nov. 15, 2023.
- > Arrived in Tennessee with 41 games of experience, including three starts. He played games for the Houston Texans (2020-21), Minnesota Vikings (2022) and Jacksonville Jaguars (2023). His career totals prior to joining the Titans included 38 tackles, three sacks and one forced fumble.
- ➤ Appeared in one game for the Jaguars in 2023, after appearing in 11 games for the Vikings in 2022 and registering one sack.
- > Initially drafted by the Texans in the second round (40th overall) of the 2020 NFL Draft. Played in 29 games for as a Texans with three starts, totaling 36 tackles, two sacks and three tackles for loss.
- > Played collegiately at Texas Christian University, where he played in 26 total games and finished his college career with 67 total tackles, 15.5 tackles for loss and 5.5 sacks.
- > Native of Missouri City, Texas.

#### 2023 Game Notes:

> Against Carolina (11/26), made his Titans debut and posted one tackle.

#### 28 - DB SHYHEIM CARTER

#### 5-10, 194, 2nd Year, Alabama

- ➤ The Titans re-signed Carter to the practice squad on Jan. 3, 2023 after he previously served on the practice squad from Week 5 to Week 9 of 2023. He also spent time on the team's practice squad in 2021.
- In 2022, he spent a total of six games on the practice squad.
- > Carter originally entered the NFL as an undrafted college free agent with the New York Jets in 2020.
- ➤ He also spent time with Atlanta (2020) and Houston (2021).
- > The Kentwood, La., native tallied 101 tackles, three interceptions, two of which were returned for touchdowns, 18 passes defensed and two forced fumbles in 50 games at the University of Alabama.

#### 2023 Game Notes:

> Against Cincinnati (10/1), made his NFL debut and recorded a special teams tackle.

## 92 - DT MARLON DAVIDSON

#### 6-3, 303, 4th NFL Season, Auburn

- > Signed as a free agent on October 25, 2023.
- > Prior to joining the Falcons, Davidson played in 19 games with the



#### TITANS PRACTICE SQUAD CAPSULES

Falcons and totaled 29 tackles, one sack, one tackle for loss, two passes defensed and one fumble recovery.

- > Also spent time with San Francisco in 2023 during the offseason and during the regular season as a member of the practice squad.
- > Originally drafted by the Falcons in the second-round (47th overall) of the 2020 NFL Draft.
- ➤ Played collegiately at Auburn (2016-2019), where he started 51 games and earned second-team All-America honors in his final campaign. He tallied 175 tackles, 29.5 tackles for loss, 17 sacks, nine passes defensed, four forces fumbles, four fumbles recovered and three blocked kicks as a Tiger.
- > Native of Greenville, Ala.

#### 30 - DB TAY GOWAN

#### 6-2, 185, 2nd Year, Central Florida

- > Signed to the practice squad on Oct. 9, 2023.
- ➤ Gowan was originally drafted by the Cardinals in the sixth round (223rd overall) of the 2021 NFL Draft. He was traded to the Eagles during the 2021 season.
- > Prior to joining the Titans, he played in five games, most recently for the Vikings (three games) in 2022.
- > Gowan finished his college career at Central Florida after playing at Miami (Ohio) and Butler Community College. During his last season at Central Florida, he finished with 31 tackles, two interceptions, eight passes defensed, one fumble recovery and one tackle for loss.
- He is a native of Covington, Ga.

#### 82 - WR TRE'SHAUN HARRISON

#### 5-11, 188, Rookie, Oregon State

- > Tre'Shaun Harrison was signed by the Titans as a rookie free agent on May 12, 2023.
- ➤ In three seasons at Oregon State (2020-22), he played in 27 games with 17 starts. His career totals included 90 receptions for 1,147 yards and eight touchdowns. His yardage total tied for 29th in the Oregon State record books.
- > As a senior in 2022, he started all 12 games for the Beavers and led the offense with 52 receptions for 604 yards (11.6-yard average) and scored four touchdowns. He earned All-Pac-12 honorable mention.
- ➤ He transferred to Oregon State after two seasons at Florida State (2018-19), where he saw action in 24 games. He recorded 37 receptions for 355 yards and three touchdowns with the Seminoles and also had nine kickoff returns for 174 yards.
- > He is a native of Seattle, Wash.

#### 39 - S MATTHEW JACKSON

#### 6-1, 209, Rookie, Eastern Kentucky

- > Matthew Jackson was signed by the Titans as an undrafted free agent on May 12, 2023.
- > Jackson appeared in 50 games with 27 starts over five seasons at Eastern Kentucky (2018-22). His totals there included 294 tackles, 27.5 tackles for loss, eight sacks, two interceptions, 14 passes defensed, three forced fumbles and five fumble recoveries.
- > As a graduate in 2022, he started in 10 games and led the team with 87 tackles. He added 7.5 tackles for loss, two sacks, four passes defensed, one forced fumble and two fumble recoveries. He was named a third-team Stats Perform All-American, fourth-team Phil Steele/DraftScout All-American, Phil Steele first-team All-ASUN and an ASUN All-Conference selection.
- > As a senior in 2021, started all 11 games and tied for the team high with 102 tackles, while also leading the squad with 11 tackles for loss and tallying a pair of interceptions. He was an ASUN All-Conference selection.
- ➤ A Nashville native, Jackson attended Hillsboro High School, where he was a team captain and the school's leading tackler as a senior in 2016. He was also a member of the track team, winning the city championship in the long jump.

#### 2023 Game Notes:

> At New Orleans (9/10), made his NFL debut on special teams.

#### 12 - WR MASON KINSEY

#### 5-10, 198, 1st Year, Berry College

- > Mason Kinsey rejoined the Titans during the 2021 offseason after previously signing with the team as a rookie free agent following the 2020 NFL Draft.
- > In 2022, he spent the entire season with the Titans on the practice squad. He appeared in two games, totaling one reception for three yards and two punt returns for no yards.
- ➤ In 2021, he spent the entire season on the Titans practice squad. He saw action in one contest (Oct. 24 against Kansas City).
- > He also spent time in 2020 on the New England Patriots' practice squad.
- ➤ A native of Demorest, Ga., he appeared in 43 games with 35 starts over four seasons at Berry College (2016-19). Totaled 203 receptions for 3,343 yards and 50 touchdowns, all of which rank first in program history. His career receiving yardage and touchdowns set Southern Athletic Association records.
- ➤ As a senior (2019), he started all 11 games and caught 65 passes for 1,221 yards and 16 touchdowns. Returned 13 kicks for 375 yards and one touchdown and returned 17 punts for 181 yards. Earned All-SAA first team recognition.

#### 2023 Game Notes:

> Against Cincinnati (10/1), averaged 12.3 yards on three punt returns, including a career-long 21-yard punt return in the second quarter. It was the team's longest punt return since Robert Woods returned a punt 21 yards against Las Vegas on Sept. 25, 2022.

#### 89 - TE THOMAS ODUKOYA

#### 6-6, 253, 1st Year, Eastern Michigan

- > Thomas Odukoya joined the Titans on May 13, 2022 as part of the NFL's International Player Pathway program, which allows participating teams a practice squad roster exemption.
- ➤ In 2022, Odukoya spent the entire season on the Titans practice squad as an international allocation.
- > A native of Almere, Netherlands, Odukoya played four seasons at Eastern Michigan University (2018-21), where he saw action in 40 games with 30 starts. His career totals included 21 catches for 194 yards and four touchdowns.
- > As a graduate in 2021, he started all 13 games and tallied career-best marks in receptions (13) and receiving yards (130) and tied his career-high mark with two touchdowns.
- ➤ He earned a scholarship to Eastern Michigan after competing at Garden City (Kan.) and West Hills-Coalinga (Calif.) junior colleges.

#### 61 - OL JOHN OJUKWU

#### 6-5, 309, Rookie, Boise State

- > John Ojukwu (last name pronounced "oh-JOO-koo") was signed by the Titans as a rookie free agent on May 12, 2023.
- ➤ In six seasons at Boise State (2017-22), he played in 56 games with 51 starts. He made 18 starts as a right tackle during his first two seasons and then transitioned to left tackle and started in all 33 games he played in his final three seasons. He ended his career with 43 consecutive starts.
- > As a graduate in 2022, he was the only Bronco to start all 14 games on offense. He did not allow a sack and did not commit a false start or a holding penalty. He was a team captain and was named to the All-Mountain West first team.
- > As a senior in 2021, he started all 12 games at left tackle and was named to the All-Mountain West first team.
- > He is a native of Boise, Idaho.

#### 🕡 TennesseeTitans.com/Media

#### TITANS PRACTICE SQUAD CAPSULES

#### 41 - LB OTIS REESE IV

#### 6-3, 214, Rookie, Mississippi

- Otis Reese IV was signed by the Titans as a rookie free agent on May 12, 2023
- ➤ In three seasons at Mississippi (2020-22), he played in 29 games with 27 starts and recorded 198 tackles, 10 tackles for loss, 4.5 sacks, two interceptions, eight passes defensed, one forced fumble and one fumble recovery.
- > As a graduate in 2022, he started all 11 games and finished second on the team with 84 total tackles, including eight tackles for loss. He added three sacks, one interception, one fumble recovery and four passes defensed.
- ➤ He transferred to Mississippi from Georgia following the 2019 season. At Georgia, he saw action in 25 games with one start over two seasons (2018-19) and recorded 16 tackles.
- > He is a native of Leesburg, Ga.

#### 2023 Game Notes:

> At New Orleans (9/10), recorded a special teams tackle in his NFL debut.

#### 76 - OL ANDREW RUPCICH

#### 6-6, 318, 1st Year, Culver-Stockton

- > Andrew Rupcich (last name pronounced "RUPP-sitch") was signed by the Titans as a rookie free agent on May 13, 2022.
- In 2022, he spent all 17 games on the Titans practice squad.
- > During his college career, Rupcich appeared in 48 games, registering 48 consecutive starts at left tackle. He became the first three-time All-American at the same position in the NAIA.
- > As a fifth-year senior in 2021, he started all 11 games at left tackle and earned first-team All-American honors from the Associated Press, NAIA, and the American Football Coaches Association.
- > He is a native of Wonder Lake, III.

#### 48 - OLB THOMAS RUSH

#### 6-3, 251, Rookie, Minnesota

- > Thomas Rush was signed by the Titans as a rookie free agent on May 12, 2023.
- > In five seasons at the University of Minnesota (2018-22), Rush played in 58 games with 19 starts and recorded 86 tackles, 13.5 tackles for loss, 8.5 sacks, five passes defensed, one forced fumble and one fumble recovery.
- ➤ As a graduate in 2022, he started all 13 games and tallied 34 tackles, 2.5 tackles for loss, 1.5 sacks, two passes defensed and one forced fumble. He was named All-Big Ten honorable mention.
- > As a senior in 2021, he appeared in 13 games with five starts and notched 31 tackles, 7.5 tackles for loss, 5.5 sacks and one pass defensed.
- > He is a native of Marysville, Ohio.

#### 73 - OL LACHAVIOUS SIMMONS

#### 6-5, 315, 3rd NFL Season, Tennessee State

- Signed to practice squad on November 7, 2023.
- > Simmons joins the Titans with two games of NFL experience and three years of experience on the Bears (2020-22) and Cardinals (2022-23) practice squads.
- $\succ$  Originally drafted by the Bears in the seventh-round (227th overall) of the 2020 NFL Draft.
- ➤ Played collegiately at Tennessee State (2015-19), where he started 26 of 41 games played and made starts are right guard, right tackle, left guard and left tackle during his college career.
- Native of Selma, Ala.

#### 80 - WR SHI SMITH

5-10, 190, 3rd Year, South Carolina

- Signed to the practice squad on Sept. 26, 2023.
- > Smith was originally drafted by the Panthers in the sixth round (204th overall) of the 2021 NFL Draft and played two seasons in Carolina (2021-22).

Page 96

- ➤ In 23 career games and six starts prior to joining the Titans, Smith totaled 28 receptions for 400 yards and two touchdowns.
- ➤ In 2022, Smith caught 22 passes for 296 yards and two touchdowns in 17 games played, all career highs.
- ➤ He appeared in 43 games at South Carolina and started 35 games for the Gamecocks. He totaled 174 catches (fourth in school history) for 2,204 yards (eighth in school history) and 13 touchdowns in four seasons (2017–2020).
- > He is a native of Union, S.C.

#### 29 - DB JOSH THOMPSON

#### 6-0, 194, 2nd NFL Season, Texas

- > Signed to practice squad on November 7, 2023.
- ➤ Rejoined the Titans after playing six games with the team in 2022. He was waived following 2023 training camp.
- ➤ Initially signed as a rookie free agent by the Jaguars in 2022. Was signed to the Titans active roster on October 17, 2022. Registered four special teams tackles in his rookie campaign.
- ➤ Played collegiately at Texas (2017-21), where he appeared in 45 games with 22 starts and totaled 109 tackles, 5.5 tackles for loss, two interceptions, nine passes defensed and a fumble recovery.
- > Native of Nacogdoches, Texas.

#### 20 - RB JONATHAN WARD

#### 6-0, 202, 4th NFL Season, Central Michigan

- > Signed as a free agent on October 24, 2023.
- > Rejoined the Titans after being waived-injured at the end of 2023 training
- > Played in three games for the Titans in 2022, totaling five rushes for 25 yards along with two receptions for seven yards.
- > Originally signed by the Cardinals as an undrafted free agent in 2020.
- > Played in 41 games at Central Michigan (2016-2019) and rushed for 2,539 yards and 28 touchdowns on 472 carries.
- > Native of Kankakee, III.

## **CONTACT INFORMATION**

Titans Practice Facility/Training Camp Site: Ascension Saint Thomas Sports Park 460 Great Circle Road Nashville, TN 37228

Nissan Stadium: One Titans Way Nashville, TN 37213

TennesseeTitans.com/Media

Media Resources: www.TennesseeTitans.com/media

#### Phone:

(615) 565-4000 (main) (615) 565-4100 (media relations) (615) 565-4200 (ticket office)

#### **Titans Football Communications:**

**Robbie Bohren** 

Vice President of Football Communications rbohren@titans.nfl.com

Jim Wyatt

Senior Writer/Editor jwyatt@titans.nfl.com

**Dwight Spradlin** 

Director of Football Communications dspradlin@titans.nfl.com

**Jared Puffer** 

Associate Director of Football Communications jpuffer@titans.nfl.com

**Kaylee Connors** 

Coordinator of Football Communications

kconnors@titans.nfl.com

**Travis McDaniel** 

Football Communications Seasonal Assistant tmcdaniel@titans.nfl.com



#### **TITANS TV RATINGS**

2023 Titans television ratings in the Nashville market:

|                        |                |                   | Rating/ | HH    |      |
|------------------------|----------------|-------------------|---------|-------|------|
| Date/Opp               | Day/Time       | Network           | Share   | (000) | Rank |
| 9/10 at NO             | Sun. noon      | CBS               | 20.2/55 | 236   | 1    |
| 9/17 vs. LAC           | Sun. noon      | CBS               | 19.8/55 | 231   | 1    |
| 9/24 at Cle            | Sun. noon      | CBS               | 16.5/48 | 193   | 1    |
| 10/1 vs. Cin           | Sun. noon      | FOX               | 19.0/57 | 222   | 1    |
| 10/8 at Ind            | Sun. noon      | CBS               | 18.8/57 | 220   | 1    |
| 10/15 vs. Bal (London) | Sun. 8:30 a.m. | NFLN/WTVF         | 16.8/55 | 197   | 1    |
| 10/29 vs. Atl          | Sun. noon      | CBS               | 21.0/60 | 250   | 1    |
| 11/2 at Pit            | Thu. 7:15 p.m. | Prime Video/WTVF# | 15.2/36 | 181   | 1    |
| 11/12 at TB            | Sun. noon      | CBS               | 17.1/48 | 204   | 1    |
| 11/19 at Jax           | Sun. noon      | CBS               | 16.9/53 | 202   | 1    |
| 11/26 vs. Car          | Sun. noon      | FOX               | 17.8/49 | 213   | 1    |
| 12/3 vs. Ind           | Sun. noon      | CBS               | TBA     | TBA   | TBA  |
| 12/11 at Mia           | Mon. 7:15 p.m. | ESPN              |         |       |      |
| 12/17 vs. Hou          | Sun. noon      | CBS               |         |       |      |
| 12/24 vs. Sea          | Sun. noon      | CBS               |         |       |      |
| 12/31 at Hou           | Sun. noon      | FOX               |         |       |      |
| TBD vs. Jax            | TBD            | TBD               |         |       |      |
| 2023 Regular Se        | ason Average   | 18.1/52           | 214     |       |      |

<sup>#</sup> Numbers for 11/2 at Pittsburgh are for WTVF only and do not include Prime Video streaming audience

Previous yearly Titans television ratings in the Nashville market (regular season only):

| Season | Rtg/Shr/(000) | Season | Rtg/Shr/(000) | Season | Rtg/Shr |
|--------|---------------|--------|---------------|--------|---------|
| 2022*  | 21.2/50/245   | 2013   | 25.0/41/259   | 2005   | 21.8/42 |
| 2021   | 27.1/50/239   | 2012   | 23.5/39/239   | 2004   | 26.5/48 |
| 2020   | 25.8/47/239   | 2011   | 27.7/46/285   | 2003   | 33.4/57 |
| 2019   | 24.1/44/238   | 2010   | 30.2/50/313   | 2002   | 26.8/49 |
| 2018   | 22.7/39/232   | 2009   | 30.9/50/315   | 2001   | 24.5/42 |
| 2017   | 19.9/35/204   | 2008   | 32.4/55/327   | 2000   | 29.1/50 |
| 2016   | 22.0/38/221   | 2007   | 28.6/49/276   | 1999   | 19.8/35 |
| 2015   | 21.3/37/211   | 2006   | 23.0/42/217   |        |         |
| 2014   | 20.7/36/209   |        |               |        |         |

<sup>\*</sup> New ratings methodology instituted in January 2022, resulting in less meaningful comparisons to prior years across all programming.

#### **TITANS PODCAST**



The OTP: Official Titans Podcast

Hosted by Mike Keith and Amie Wells, The OTP features contributions from TennesseeTitans.com senior writer/editor Jim Wyatt, Titans Radio analyst Dave McGinnis and various Titans players and guests each week.

#### **TITANS TV PROGRAMMING**

TennesseeTitans.com/Media



#### **Titans All Access**

Airs locally throughout the season on Nashville's FOX 17 on Friday nights at 11:05 p.m., on MyTV 30 on Saturdays at 10;30 a.m., and on CW58 on Saturdays at 3 p.m.

Titans All Access also has affiliates in Chattanooga, Knoxville, Memphis, Jackson, Huntsville, Ala., and Paducah, Ky.



#### The Mike Vrabel Show

Airs throughout the season on Tuesday nights at 6:30 p.m. CT on WKRN Channel 2.



# Titans Gameday

Chris Harris, Dave McGinnis and Mike Keith get you the last word before kickoff on Titans Gameday, Sundays at 10:30am on WSMV4.

SPORTSBOOK

#### **TITANS RADIO**



Titans Radio brings football to fans across the Mid-South in one of the NFL's largest radio networks, including Nashville flagship 104.5 The Zone. Play-by-play announcer **Mike Keith** connection with pro football across the Mid-South dates back to 1996, a year before the Oilers arrived in Tennessee, and he became the "Voice of the Titans" in 1999. Former Titans assistant coach and NFL head coach **Dave McGinnis** began serving as Titans Radio's color analyst in 2017, while Titans Radio gameday host **Rhett Bryan's** involvement with the broadcast dates back to 1997. **Amie Wells** has been reporting on the sidelines since 2018. Former Tennessee Volunteer and NFL offensive lineman **Ramon Foster** joins the Titans Radio crew in 2023.

#### TITANS RADIO WEEKLY PROGRAMMING

#### Monday:

"The Mike Vrabel Show" | 6-7 p.m. | Titans Radio/104.5 The Zone

#### Tuesday:

"Mac Talk" with Dave McGinnis & Rhett Bryan | 6-7 p.m. | 104.5 The Zone

#### Wednesday:

"Titans Tonight" with Keith Bulluck | 6-7 p.m. | Titans Radio/104.5 The Zone

#### Sunday (Noon Kickoff):

"Countdown to Kickoff" | 10-11 a.m. | 104.5 The Zone

"Titans Countdown" | 11 a.m.-12 p.m. | Titans Radio/104.5 The Zone

"Titans Talkback" | 3-5 p.m. | 104.5 The Zone

#### **TITANS RADIO AFFILIATES**

| Et a control          |          |      |       |
|-----------------------|----------|------|-------|
| Flagship<br>Nashville | WGFX     | FM   | 104 5 |
| ivasnville            | WGFX     | FIVI | 104.5 |
| Tennessee             |          |      |       |
| Camden                | WRJB     | FM   | 95.9  |
| Camuen                |          |      |       |
|                       | WFWL     | AM   | 1220  |
| Chattanooga           | WGOW     | FM   | 102.3 |
|                       |          | AM   | 1150  |
| Clarksville           | WKFN     | AM   | 540   |
|                       |          | FM   | 104.1 |
| Cleveland             | WCLE     | FM   | 104.1 |
| Columbia              | WKOM     | FM   | 101.7 |
| Cookeville            | WKXD     | FM   | 106.9 |
| Dickson               | WDKN     | AM   | 1260  |
| Franklin              | WAKM     | AM   | 950   |
| Greeneville           | WIKQ     | FM   | 103.1 |
| Jackson               | WZDQ     | FM   | 102.3 |
| Knoxville             | WOKI     | FM   | 98.7  |
| Lebanon               | WANT     | FM   | 98.9  |
| Lebanon               | WCOR     | AM   | 1490  |
| Lewisburg             | WJJM     | FM   | 94.3  |
| Manchester            | WMSR     | FM   | 107.9 |
|                       |          | AM   | 1320  |
| Memphis               | WKIM     | FM   | 98.9  |
| Morristown            | WCRK     | FM   | 105.7 |
| Nashville             | WGFX     | FM   | 104.5 |
| Shelbyville           | WZNG     | FM   | 100.9 |
| Choloy villo          | . 12.110 | AM   | 1400  |
| Tri-Cities            | WXSM     | AM   | 640   |
| Union City            | WQAK     | FM   | 105.7 |
| Official City         | VVQAN    | LIVI | 103.7 |

| Tennessee     |      |    |       |
|---------------|------|----|-------|
| Waverly       | WQMV | FM | 93.5  |
| •             |      | AM | 1060  |
| Winchester    | WCDT | AM | 1340  |
|               |      |    |       |
| Alabama       |      |    |       |
| Birmingham    | WJOX | FM | 94.5  |
| Bridgeport    | WJTW | AM | 1480  |
| Florence      | WQLT | FM | 107.3 |
| Huntsville    | WUMP | AM | 730   |
|               |      | FM | 103.9 |
| Huntsville    | WVNN | AM | 770   |
|               |      | FM | 92.5  |
| Scottsboro    | WWIC | AM | 1050  |
| Kentucky      |      |    |       |
| Benton        | WCBL | AM | 1290  |
| Bowling Green | WPTQ | FM | 105.3 |
| Cadiz         | WKDZ | FM | 106.5 |
| Columbia      | WAIN | FM | 101.9 |
|               |      | AM | 1270  |
| Henderson     | WSON | AM | 860   |
|               |      | FM | 96.5  |
| Madisonville  | WWKY | FM | 97.7  |
| Owensboro     | WVJS | FM | 92.9  |
|               |      | AM | 1420  |
|               |      |    |       |

#### TennesseeTitans.com/Media

#### **NISSAN STADIUM GAMEDAY MEDIA INFORMATION**

#### **MEDIA RELATIONS CONTACTS**

Titans Media Relations (Press Box Seats 1-7): (615) 565-4450

Robbie Bohren, Vice President, Football Communications

Dwight Spradlin, Director of Football Communications

Jared Puffer, Associate Director of Football Communications (Field Contact)

Kaylee Connors, Coordinator of Football Communications

Travis McDaniel, Football Communications Seasonal Assistant (Media Will Call) Visiting Team Media Relations (Press Box Seats 29-32): (615) 565-4452

#### **DIRECTIONS TO NISSAN STADIUM**

FROM AIRPORT TO NISSAN STADIUM (APPROXIMATELY 15 MINUTES): Take I-40 West toward Nashville/Memphis to I-24 West (before downtown). Exit at James Robertson Parkway (Exit 48). Turn left at first light (Interstate Drive). Turn right on Woodland Street. Nissan Stadium will be on the left. Follow signs to parking lot ("M" lot on northwest corner/river side of stadium).

#### NISSAN STADIUM MEDIA WILL CALL/MEDIA ENTRANCE

The media will call window and media entrance are located in the northwest corner of Nissan Stadium near Gate 6. The media will call window opens three hours prior to kickoff.

#### **FIELD MEDIA VESTS**

All members of the media with field access during the game must wear a media vest. Still and video photographers will be issued tan vests, while team-affiliated photographers and videographers (scoreboard, social, coaches' shows, etc.) will be issued gray vests. Additionally, media with in-game field access will be issued an armband. All vests and armbands must be obtained prior to each game at the checkin table. Vest check-in is located on the third-floor landing near the press box. All vests must be returned at the conclusion of the game to Titans personnel or to the vest check-in table.

#### NISSAN STADIUM PRESS BOX INTERNET ACCESS

Wireless internet access is available free of charge in the Nissan Stadium press box. The login information will be available upon arrival in the press box. A limited number of ethernet lines also are available. Accessing the wireless network works the same in the Nissan Stadium press box as it does in most areas with free connectivity. Titans staff may be able to assist in a limited manner, but you should first contact your company's I.T. department with any questions.

#### FROM NISSAN STADIUM PRESS BOX TO INTERVIEW ROOMS

Take the press box elevator (Level 3) to field level (Level 1). The Titans interview room is immediately on the right. Turn left and continue straight along the concourse to reach the visiting team's interview room (white line).

#### POSTGAME POLICIES

Reporters with press box credentials will not be allowed on the field during pre-game activities or during the game itself. Press box credentials do NOT provide access to the field at the two-minute warning in the fourth quarter. Media will be allowed to gather in the Titans interview room to watch the end of the game or remain in the press box to make the short walk down to the field level at the conclusion of the game. Interviews with Titans players are not permitted on the field following the game. The press conference will begin approximately 10 minutes following the conclusion of the game and will be held in the interview room across from the Titans locker room. Key players also will be brought to the interview room. Simultaneously, the locker room will open to credentialed media members with a working function. The press conference audio will be played live over the press box speakers.

#### **POSTGAME QUOTES**

Quotes from each team's head coach and key players will be transcribed and distributed throughout the Nissan Stadium press box following the game. The quotes also will be available at <a href="https://www.TennesseeTitans.com/media">www.TennesseeTitans.com/media</a>.

#### POOL REPORTS

Pool reporters are assigned by the Pro Football Writers of America. Requests for pool reports with game officials must be made in advance through the home team's media relations. Interviews will be conducted virtually. Pool reports will be recorded, transcribed and then distributed in the press box.

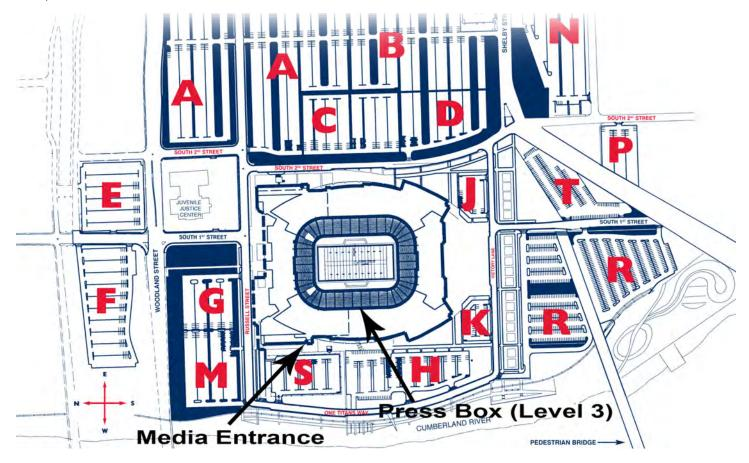
#### **EXITING NISSAN STADIUM**

FROM NISSAN STADIUM PRESS BOX TO STADIUM EXIT: Cross the press box catwalk to the third floor lobby. Take the stairs or elevator one floor down to Level 2. Exit through the doors and walk right to get to the "M" lot.

FROM NISSAN STADIUM TO AIRPORT (APPROXIMATELY 15 MINUTES): Take I-24 East toward Chattanooga to I-40 East toward Knoxville. The airport is at Exit 2164

#### **NISSAN STADIUM PARKING AND MEDIA ENTRANCE**

The media will call window and media entrance are located in the northwest corner of Nissan Stadium near Gate 6. The media will call window opens three hours prior to kickoff.



#### TennesseeTitans.com/Media

#### 2023 NFL SCHEDULE

Games grouped by start times and listed alphabetically by home team. Times listed are local.

#### WEEK 1

| Thursday, | September | 7, 2023 |
|-----------|-----------|---------|
|-----------|-----------|---------|

Det at KC (Thu) Detroit, 21-20

#### Sunday, September 10, 2023

Car at Atl Atlanta, 24-10 Hou at Bal Baltimore, 25-9 Cin at Cle Cleveland, 24-3 Jax at Ind Jacksonville, 31-21 TB at Min Tampa Bay, 20-17 Ten at NO New Orleans, 16-15 SF at Pit San Francisco, 30-7 Ari at Was Washington, 20-16 GB at Chi Green Bay, 38-20 IV at Den Las Vegas, 17-16 Mia at LAC Miami. 36-34 Philadelphia, 25-20 Phi at NF LAR at Sea LA Rams, 30-13 Dal at NYG Dallas, 40-0

#### Monday, September 11, 2023

Buf at NYJ (Mon) NY Jets, 22-16 (OT)

#### WEEK 2

#### Thursday, September 14, 2023

Min at Phi (Thu) Philadelphia, 34-28

#### Sunday, September 17, 2023

GB at Atl Atlanta, 25-24 LV at Buf Buffalo, 38-10 Bal at Cin Baltimore, 27-24 Sea at Det Seattle, 37-31 (OT) Ind at Hou Indianapolis, 31-20 KC at Jax Kansas City, 17-9 Chi at TB Tampa Bay, 27-17 LAC at Ten Tennessee, 27-24 (OT) NYG at Ari NY Giants, 31-28 SF at LAR San Francisco, 30-23 NYJ at Dal Dallas, 30-10 Was at Den Washington, 35-33 Mia at NE Miami, 24-17

#### Monday, September 18, 2023

NO at Car (Mon) New Orleans, 20-17 Cle at Pit (Mon) Pittsburgh, 26-22

#### WEEK 3

#### Thursday, September 21, 2023

NYG at SF (Thu) San Francisco, 30-12

#### Sunday, September 24, 2023

Ind at Bal Indianapolis, 22-19 (OT) Ten at Cle Cleveland, 27-3 Atl at Det Detroit, 20-6 NO at GB Green Bay, 18-17 Houston, 37-17 Hou at Jax Den at Mia Miami, 70-20 LAC at Min LA Chargers, 28-24 NE at NYJ New England, 15-10 Buf at Was Buffalo, 37-3 Seattle, 37-27 Car at Sea Dal at Ari Arizona, 28-16 Chi at KC Kansas City, 41-10 Pit at LV Pittsburgh, 23-18

#### Monday, September 25, 2023

Phi at TB (Mon) Philadelphia, 25-11

LAR at Cin (Mon) Cincinnati, 19-16

#### WEEK 4

Thursday, September 28, 2023

Det at GB (Thu) Detroit, 34-20

#### Sunday, October 1, 2023

Atl vs Jax (Wembley) Jacksonville, 23-7 Mia at Buf Buffalo, 48-20 Min at Car Minnesota, 21-13 Den at Chi Denver, 31-28 Bal at Cle Baltimore, 28-3 Pit at Hou Houston, 30-6 LAR at Ind LA Rams, 29-23 (OT) TB at NO Tampa Bay, 26-9 Was at Phi Philadelphia, 34-31 (OT) Cin at Ten Tennessee, 27-3 LV at LAC LA Chargers, 24-17 NE at Dal Dallas, 38-3 Ari at SF San Francisco, 35-16 KC at NYJ Kansas City, 23-20

#### Monday, October 2, 2023

Sea at NYG (Mon) Seattle, 24-3

#### WEEK 5

#### Thursday, October 5, 2023

Chi at Was (Thu) Chicago, 40-20

#### Sunday, October 8, 2023

Jax vs Buf (Tottenham) Jacksonville, 25-20 Hou at Atl Atlanta, 21-19 Car at Det Detroit, 42-24 Ten at Ind Indianapolis, 23-16 Miami, 31-16 NYG at Mia NO at NE New Orleans, 34-0 Bal at Pit Pittsburgh, 17-10 Cin at Ari Cincinnati, 34-20 Phi at LAR Philadelphia, 23-14 NYJ at Den NY Jets, 31-21 KC at Min Kansas City, 27-20 Dal at SF San Francisco, 42-10

#### Monday, October 9, 2023

GB at LV (Mon) Las Vegas, 17-13

#### WEEK 6

#### Thursday, October 12, 2023

Den at KC (Thu) Kansas City, 19-8

#### Sunday, October 15, 2023

Bal vs Ten (Tottenham) Baltimore, 24-16 Was at Atl Washington, 24-16 Min at Chi Minnesota, 19-13 Sea at Cin Cincinnati, 17-13 SF at Cle Cleveland, 19-17 NO at Hou Houston, 20-13 Ind at Jax Jacksonville, 37-20 Car at Mia Miami, 42-21 NF at IV Las Vegas, 21-17 LA Rams, 26-9 Ari at LAR Phi at NYJ NY Jets, 20-14 Det at TB Detroit, 20-6 NYG at Buf Buffalo, 14-9

#### Monday, October 16, 2023

Dal at LAC (Mon) Dallas, 20-17

#### WEEK 7

#### Thursday, October 19, 2023

Jax at NO (Thu) Jacksonville, 31-24

#### Sunday, October 22, 2023

Det at Bal Baltimore, 38-6 LV at Chi Chicago, 30-12 Cle at Ind Cleveland, 39-38 Buf at NE New England, 29-25 Was at NYG NY Giants, 14-7 Atl at TB Atlanta, 16-13 Pit at LAR Pittsburgh, 24-17 Ari at Sea Seattle, 20-10 GB at Den Denver, 19-17 LAC at KC Kansas City, 31-17 Mia at Phi Philadelphia, 31-17

#### Monday, October 23, 2023

SF at Min (Mon) Minnesota, 22-17

#### WEEK 8

#### Thursday, October 26, 2023

TB at Buf (Thu) Buffalo, 24-18

#### Sunday, October 29, 2023 Hou at Car Carolina, 15-13

LAR at Dal Dallas, 43-20 Min at GB Minnesota, 24-10 NO at Ind New Orleans, 38-27 NE at Mia Miami, 31-17 NYJ at NYG NY Jets, 13-10 (OT) Jax at Pit Jacksonville, 20-10 Atl at Ten Tennessee, 28-23 Phi at Was Philadelphia, 38-31 Cle at Sea Seattle, 24-20 Bal at Ari Baltimore, 31-24 KC at Den Denver, 24-9 Cin at SF Cincinnati, 31-17 Chi at LAC LA Chargers, 30-13

#### Monday, October 30, 2023

LV at Det (Mon) Detroit, 26-14

#### WEEK 9

#### Thursday, November 2, 2023

Ten at Pit (Thu) Pittsburgh, 20-16

#### Sunday, November 5, 2023

Mia vs KC (Frankfurt) Kansas City, 21-14 Min at Atl Minnesota, 31-28 Sea at Bal Baltimore, 37-3 Ari at Cle Cleveland, 27-0 LAR at GB Green Bay, 20-3 TB at Hou Houston, 39-37 Was at NE Washington, 20-17 Chi at NO New Orleans, 24-17 Ind at Car Indianapolis, 27-13 NYG at LV Las Vegas, 30-6 Dal at Phi Philadelphia, 28-23 Buf at Cin Cincinnati, 24-18

#### Monday, November 6, 2023

LAC at NYJ (Mon) LA Chargers, 27-6

#### WEEK 10

#### Thursday, November 9, 2023

Car at Chi (Thu) Chicago, 16-13

Sunday, November 12, 2023

Ind vs NE (Frankfurt) Indianapolis, 10-6 Cle at Bal Cleveland, 33-31

**TBD** 

**TBD** 

**TBD** 

**TBD** 

**TBD** 

**TBD** 

**TBD** 

TBD

**TBD** 

**TBD** 

**TBD** 

TBD

#### TennesseeTitans.com/Media 2023 Regular Season Week 14: Titans at Dolphins Page 101 2023 NFL SCHEDULE Houston, 30-27 Hou at Cin Mia at Was Miami, 45-15 Ari at Chi 3:25p (CT) FOX FOX SF at Jax San Francisco, 34-3 Car at TR Tampa Bay, 21-18 Dal at Mia 4:25p (ET) NO at Min Minnesota, 27-19 Cle at LAR LA Rams, 36-19 NE at Den 6:15p (MT) NFLN GB at Pit Pittsburgh, 23-19 SF at Phi San Francisco, 42-19 Monday, December 25, 2023 Ten at TB Tampa Bay, 20-6 KC at GB Green Bay, 27-19 LV at KC (Mon) 12:00p (CT) **CBS** Atl at Ari Arizona, 25-23 Monday, December 4, 2023 NYG at Phi (Mon) 4:30p (ET) FOX Det at LAC Detroit. 41-38 Cin at Jax (Mon) 8:15p (ET) **ESPN** Bal at SF (Mon) 5:15p (PT) ABC NYG at Dal Dallas, 49-17 Was at Sea Seattle, 29-26 **WEEK 14 WEEK 17** NYJ at LV Las Vegas, 16-12 Thursday, December 7, 2023 Thursday, December 28, 2023 Monday, November 13, 2023 NE at Pit (Thu) 8:15p (ET) Prime Video NYJ at Cle (Thu) 8:15p (ET) Prime Video Den at Buf (Mon) Denver, 24-22 Sunday, December 10, 2023 Saturday, December 30, 2023 **CBS** TB at Atl 1:00p (ET) Det at Dal (Sat) 7:15p (CT) ESPN/ABC **WEEK 11** LAR at Bal FOX 1:00p (ET) Sunday, December 31, 2023 Thursday, November 16, 2023 Det at Chi 12:00p (CT) FOX Mia at Bal 1:00p (ET) **CBS** CBS CBS Baltimore, 34-20 Ind at Cin NF at Buf Cin at Bal (Thu) 1:00p (ET) 1:00p (ET) **CBS** Atl at Chi **CBS** Sunday, November 19, 2023 Jax at Cle 1:00p (ET) 12:00p (CT) Dal at Car Dallas, 33-10 Car at NO 12:00p (CT) FOX Ten at Hou 12:00p (CT) FOX Pit at Cle Cleveland, 13-10 CBS LV at Ind **CBS** Hou at NYJ 1:00p (ET) 1:00p (ET) Chi at Det Detroit, 31-26 Min at LV 1:05p (PT) FOX Car at Jax 1:00p (ET) **CBS** LAC at GB Green Bay, 23-20 Sea at SF FOX LAR at NYG FOX 1:05p (PT) 1:00p (ET) Ari at Phi FOX Ari at Hou Houston, 21-16 Buf at KC **CBS** 3:25p (CT) 1:00p (ET) Ten at Jax Jacksonville, 34-14 Den at LAC 1:25p (PT) **CBS** NO at TB 1:00p (ET) FOX **NBC** SF at Was FOX LV at Mia Miami, 20-13 Phi at Dal 7:20p (CT) 1:00p (ET) NYG at Was NY Giants, 31-19 Monday, December 11, 2023 Pit at Sea FOX 1:05p (PT) **ESPN** LAC at Den CBS TR at SF San Francisco, 27-14 Ten at Mia (Mon) 8:15p (ET) 2:25p (MT) ABC **CBS** NYJ at Buf Buffalo, 32-6 GB at NYG (Mon) Cin at KC 8:15p (ET) 3:25p (CT) Sea at LAR LA Rams, 17-16 GB at Min 7:20p (CT) NBC\* Denver, 21-20 Min at Den **WEEK 15** Monday, November 20, 2023 Thursday, December 14, 2023 **WEEK 18** Prime Video Saturday, January 6, 2024 Phi at KC (Mon) Philadelphia, 21-17 LAC at LV (Thu) 5:15p (PT) Game TBD TBD FSPN/ABC\* Saturday, December 16, 2023 **WEEK 12** Min at Cin 1:00p (ET) NFLN Game TBD TBD ESPN/ABC\* Thursday, November 23, 2023 Pit at Ind 4:30p (ET) NFLN Sunday, January 7, 2024 GB at Det Green Bay, 29-22 Den at Det 8:15p (ET) **NFLN** Games TBD TBD CBS\* Was at Dal Dallas, 45-10 Sunday, December 17, 2023 Games TRD TBD FOX\* FOX SF at Sea San Francisco, 31-13 Atl at Car 1:00p (ET) Games TBD TBD CBS\* Friday, November 24, 2023 Chi at Cle 1:00p (ET) FOX Games TBD TBD FOX\* Mia at NYJ Miami. 34-13 TB at GB 12:00p (CT) FOX Game TBD TBD NBC\* Sunday, November 26, 2023 NYJ at Mia **CBS** Week 18 Game Pool Date/Time/Network TBD 1:00p (ET) KC at NE FOX Sea at Ari TRD NO at Atl Atlanta, 24-15 1:00p (ET) TBD Pit at Bal Pittsburgh, 16-10 NYG at NO FOX TBD **TBD** Pit at Cin 12:00p (CT) Jax at Hou Jacksonville, 24-21 Hou at Ten 12:00p (CT) **CBS** TB at Car **TBD TBD** TB at Ind Indianapolis, 27-20 SF at Ari 2:05p (MST) **CBS** Cle at Cin TBD **TBD**

Sunday, November 26, 2023

NO at Atl
Pit at Cin
Jax at Hou
Jacksonville, 24-21

TB at Ind
Indianapolis, 27-20

NE at NYG
NY Giants, 10-7

Car at Ten
LAR at Ari
Cle at Den
LAR at Ari
Cle at Den
Extra Cle at LV
Sunday, November 27, 2023

Notation, 34-15

Notation, 34-16

Notation, 34-15

Notation, 34-16

Notation

**WEEK 13** 

Chicago, 12-10

Chi at Min (Mon)

Thursday, November 30, 2023 Sea at Dal (Thu) Dallas, 41-35 Sunday, December 3, 2023 LAC at NE LA Chargers, 6-0 Det at NO Detroit, 33-28 Atl at NYJ Atlanta, 13-8 Ari at Pit Arizona, 24-10 Houston, 22-17 Den at Hou Ind at Ten Indianapolis, 31-28 (OT) Phi at Sea 5:15p (PT) ESPN/ABC **WEEK 16** Thursday, December 21, 2023 NO at LAR (Thu) 5:15p (PT) Prime Video Saturday, December 23, 2023 **NBC** Cin at Pit (Sat) 4:30p (ET) Buf at LAC (Sat) Peacock 5:00p (PT) Sunday, December 24, 2023 Ind at Atl 1:00p (ET) FOX GB at Car 1:00p (ET) FOX Cle at Hou 12:00p (CT) **CBS** Det at Min 12:00p (CT) **FOX** Was at NYJ 1:00p (ET) **CBS** Sea at Ten CBS 12:00p (CT)

4:05p (ET)

1:05p (PT)

4:25p (ET)

8:20p (ET)

**CBS** 

FOX

**NBC** 

CBS

Min at Det

Chi at GB

Hou at Ind

KC at LAC

Den at LV

Buf at Mia

NYJ at NE

Phi at NYG

LAR at SF

Jax at Ten

Dal at Was

Atl at NO

Was at LAR

Dal at Buf

Bal at Jax

Jax at TB

Monday, December 18, 2023

\* - Select Prime Time games subject to change; Week 18 games TBD

**TBD** 

TBD

**TBD** 

**TBD** 

TBD

TBD

TBD

TBD

**TBD** 

**TBD** 

TBD

TBD



|   | 2023 NFL DIVISIONAL STANDINGS                      |   |   |      |       |       |                 |                       |                      |    |      |       |       |       |       |       |       |
|---|--|---|---|------|-------|-------|-----------------|-----------------------|----------------------|----|------|-------|-------|-------|-------|-------|-------|
| AFC East  | W  | L | Т | Pct  | Home  | Road  | Conf            | Div                   | NFC East             | W  | L    | Т     | Pct   | Home  | Road  | Conf  | Div   |
| Miami Dolphins  | 9  | 3 | 0 | .750 | 5-0-0 | 4-3-0 | 6-2-0           | 3-1-0                 | Philadelphia Eagles  | 10 | 2    | 0     | .833  | 5-1-0 | 5-1-0 | 6-1-0 | 3-0-0 |
|   |  |   |   |      |       |       | Dallas Cowboys  | 9                     | 3                    | 0  | .750 | 6-0-0 | 3-3-0 | 6-3-0 | 3-1-0 |       |       |
| New York Jets   | 4 8 0 .333 2-5-0 2-3-0 2-6-0 1-3-0 New York Giants |   |   |      |       |       | New York Giants | 4                     | 8                    | 0  | .333 | 2-3-0 | 2-5-0 | 3-4-0 | 2-2-0 |       |       |
| New England Patriots 2 10 0 .167 1-6-0 1-4-0 2-5-0 2-2-0 Washington           |  |   |   |      |       |       |                 | Washington Commanders | 4                    | 9  | 0    | .308  | 1-5-0 | 3-4-0 | 2-7-0 | 0-5-0 |       |
| AFC North W L T Pct Home Road Conf Div NFC North W L T Pct Home Road Conf Div |  |   |   |      |       |       |                 |                       |                      |    |      |       |       |       |       |       |       |
| Baltimore Ravens  | 9  | 3 | 0 | .750 | 4-2-0 | 5-1-0 | 6-3-0           | 3-2-0                 | Detroit Lions        | 9  | 3    | 0     | .750  | 4-2-0 | 5-1-0 | 6-2-0 | 2-1-0 |
| Pittsburgh Steelers   | 7  | 5 | 0 | .583 | 4-3-0 | 3-2-0 | 5-3-0           | 3-1-0                 | Minnesota Vikings    | 6  | 6    | 0     | .500  | 2-4-0 | 4-2-0 | 6-3-0 | 2-1-0 |
| Cleveland Browns  | 7  | 5 | 0 | .583 | 5-1-0 | 2-4-0 | 5-3-0           | 3-2-0                 | Green Bay Packers    | 6  | 6    | 0     | .500  | 4-2-0 | 2-4-0 | 4-3-0 | 2-2-0 |
| Cincinnati Bengals  | 5  | 6 | 0 | .455 | 3-3-0 | 2-3-0 | 1-6-0           | 0-4-0                 | Chicago Bears        | 4  | 8    | 0     | .333  | 2-3-0 | 2-5-0 | 3-5-0 | 1-3-0 |
| AFC South   | W  | L | Т | Pct  | Home  | Road  | Conf            | Div                   | NFC South            | W  | L    | Т     | Pct   | Home  | Road  | Conf  | Div   |
| Jacksonville Jaguars  | 8  | 3 | 0 | .727 | 3-3-0 | 5-0-0 | 6-2-0           | 4-1-0                 | Atlanta Falcons      | 6  | 6    | 0     | .500  | 4-2-0 | 2-4-0 | 4-4-0 | 3-0-0 |
| Indianapolis Colts  | 7  | 5 | 0 | .583 | 2-4-0 | 5-1-0 | 5-3-0           | 3-2-0                 | Tampa Bay Buccaneers | 5  | 7    | 0     | .417  | 3-3-0 | 2-4-0 | 4-4-0 | 2-1-0 |
| Houston Texans  | 7  | 5 | 0 | .583 | 5-2-0 | 2-3-0 | 4-3-0           | 1-2-0                 | New Orleans Saints   | 5  | 7    | 0     | .417  | 2-3-0 | 3-4-0 | 2-5-0 | 1-2-0 |
| Tennessee Titans  | 4  | 8 | 0 | .333 | 4-2-0 | 0-6-0 | 2-6-0           | 0-3-0                 | Carolina Panthers    | 1  | 11   | 0     | .083  | 1-4-0 | 0-7-0 | 0-8-0 | 0-3-0 |
| AFC West  | W  | L | Т | Pct  | Home  | Road  | Conf            | Div                   | NFC West             | W  | L    | Т     | Pct   | Home  | Road  | Conf  | Div   |
| Kansas City Chiefs  | 8  | 4 | 0 | .667 | 4-2-0 | 4-2-0 | 6-1-0           | 3-1-0                 | San Francisco 49ers  | 9  | 3    | 0     | .750  | 4-1-0 | 5-2-0 | 7-1-0 | 3-0-0 |
| Denver Broncos  | 6  | 6 | 0 | .500 | 4-3-0 | 2-3-0 | 3-5-0           | 1-2-0                 | Los Angeles Rams     | 6  | 6    | 0     | .500  | 3-3-0 | 3-3-0 | 4-4-0 | 4-1-0 |
| Los Angeles Chargers  | 5  | 7 | 0 | .417 | 2-4-0 | 3-3-0 | 3-4-0           | 1-1-0                 | Seattle Seahawks     | 6  | 6    | 0     | .500  | 4-2-0 | 2-4-0 | 5-4-0 | 1-3-0 |
| Las Vegas Raiders   | 5  | 7 | 0 | .417 | 4-2-0 | 1-5-0 | 3-5-0           | 1-2-0                 | Arizona Cardinals    | 3  | 10   | 0     | .231  | 2-4-0 | 1-6-0 | 2-6-0 | 0-4-0 |

x - Clinched Playoffs; y - Clinched Division; z - Clinched Home Field

Page 102

| TITANS OFFENSIVE AND DEFENSIVE RA |                    |          |                |           |         |               |            |         | S BY TH            | HE WE     | EK AN          | ID BY.    | THE S   | EASO    | N          |
|-----------------------------------|--------------------|----------|----------------|-----------|---------|---------------|------------|---------|--------------------|-----------|----------------|-----------|---------|---------|------------|
| 2023 S                            | Season             | NF       | L <u>OFFEN</u> | <u>SE</u> | AF      | C OFFEN       | <u>ISE</u> | 2023 \$ | Season             |           | L <u>DEFEN</u> | <u>SE</u> | AF      | C DEFEN | <u>ISE</u> |
| Week                              |                    | Tot      | Rush           | Pass      | Tot     | Rush          | Pass       | Week    |                    | Tot       | Rush           | Pass      | Tot     | Rush    | Pass       |
| 1                                 | at NO              | 14       | 12             | 17        | 7       | 5             | 10         | 1       | at NO              | 23        | 5              | 26        | 10      | 3       | 13         |
| 2                                 | LAC                | 21       | 11             | 22        | 11      | 5             | 13         | 2       | LAC                | 20        | 3T             | 28        | 9       | 1       | 14         |
| 3                                 | at Cle             | 30       | 25T            | 29        | 14      | 12            | 14         | 3       | at Cle             | 17        | 5              | 27        | 7       | 2       | 14         |
| 4                                 | Cin                | 28       | 15             | 28        | 13      | 8             | 14         | 4       | Cin                | 12        | 4              | 23        | 6       | 1       | 11         |
| 5                                 | at Ind             | 24       | 18             | 28        | 11      | 10            | 14         | 5       | at Ind             | 15        | 9              | 23        | 6       | 4       | 11         |
| 6                                 | Bal                | 26       | 17             | 29        | 12      | 10            | 14         | 6       | Bal                | 18        | 13             | 21        | 7       | 5       | 10         |
| 7                                 | Bye                | 28       | 19             | 30        | 13      | 11            | 14         | 7       | Bye                | 17        | 14             | 22        | 7       | 6       | 11         |
| 8                                 | Atl                | 24       | 13             | 29        | 11      | 6             | 14         | 8       | Atl                | 22        | 16             | 19        | 10      | 7       | 9          |
| 9                                 | at Pit             | 23       | 12             | 26        | 11      | 6             | 13         | 9       | at Pit             | 20        | 19             | 16        | 10      | 10      | 8          |
| 10                                | at TB              | 27       | 16             | 27T       | 13      | 8             | 14         | 10      | at TB              | 19        | 16             | 17        | 9       | 8       | 8          |
| 11                                | at Jax             | 27       | 18             | 27        | 13      | 10            | 14         | 11      | at Jax             | 22        | 18             | 20        | 11      | 10      | 10         |
| 12                                | Car                | 28T      | 21T            | 26        | 14T     | 11            | 13         | 12      | Car                | 17        | 15             | 18        | 8       | 8       | 10         |
| 13                                | Ind                | 26       | 17             | 27        | 12      | 9             | 14         | 13      | Ind                | 17        | 13             | 22        | 8       | 6       | 11         |
| 14                                | at Mia             |          |                |           |         |               |            | 14      | at Mia             |           |                |           |         |         |            |
| 15                                | Hou                |          |                |           |         |               |            | 15      | Hou                |           |                |           |         |         |            |
| 16                                | Sea                |          |                |           |         |               |            | 16      | Sea                |           |                |           |         |         |            |
| 17                                | at Hou             |          |                |           |         |               |            | 17      | at Hou             |           |                |           |         |         |            |
| 18                                | Jax<br>•           |          |                |           |         |               |            | 18      | Jax                |           |                |           |         |         |            |
|                                   | egular se          |          |                | _         | 4.5     |               | 40         |         | regular se         |           |                | _         | 40      |         | 40         |
|                                   | in 2022            | 30       | 13             | 30        | 15      | 4             | 16         |         | in 2022            | 23        | 1              | 32        | 13      | 1       | 16<br>12   |
|                                   | in 2021            | 17<br>2T | 5              | 24        | 9<br>2T | 4             | 13         | 1       | in 2021            | 12        | 2              | 25        | 5       | 2       |            |
|                                   | in 2020            | 2T       | 2              | 23        |         | 2             | 10         | 1       | in 2020            | 28        | 19<br>12       | 29        | 14      | 9<br>7  | 16         |
|                                   | in 2019            | 12       | 3<br>7         | 21        | 5       | 2             | 9          | 1       | in 2019            | 21        | 18             | 24<br>6   | 11<br>5 | -       | 13<br>4    |
|                                   | in 2018            | 25<br>23 | 7<br>15        | 29<br>23  | 11      | 8             | 14         | 1       | in 2018            | 8         |                | -         | _       | 8       | -          |
|                                   | in 2017            |          | 3              | 23<br>25  | 9<br>5  | 2             | 11         | 1       | in 2017            | 13        | 4<br>2         | 25        | 5       | 1       | 12<br>16   |
|                                   | in 2016            | 11<br>30 | 3<br>25        |           | 16      | ∠<br>10       | 11         | 1       | in 2016            | 20        | ∠<br>18        | 30<br>7   | 11<br>8 | 1<br>12 | 3          |
|                                   | in 2015<br>in 2014 | 30<br>29 | 25<br>26       | 25T<br>22 | 14      | 10            | 14<br>11   | 1       | in 2015<br>in 2014 | 12<br>27  | 31             | 7<br>15   | 16      | 15      | 9          |
|                                   |                    | 29<br>22 |                | 22        | 11      | 7             |            | 1       |                    |           |                | 11        |         | 8       | 6          |
|                                   | in 2013<br>in 2012 | 26       | 14<br>21       | 22        | 12      | ,<br>10       | 11<br>11   |         | in 2013<br>in 2012 | 14<br>27  | 20<br>24       | 26        | 8<br>15 | o<br>11 | 14         |
|                                   | in 2012<br>in 2011 | 26<br>17 | 31             | 12        | 8       | 16            | 5          | 1       | in 2012            | 27<br>18T | 24<br>24       | 26<br>14  | 11      | 11      | 10         |
|                                   | in 2011            | 27       | 17             | 25        | 15      | 10            | 13         | 1       | in 2011            | 26        | 20             | 29        | 13      | 10      | 14         |
|                                   | in 2010            | 12       | 2              | 23        | 6       | 2             | 10         | 1       | in 2009            | 28        | 20<br>11T      | 31        | 14      | 5T      | 16         |
|                                   | in 2009            | 21       | 7              | 23<br>27  | 10      | 3             | 12         | 1       | in 2009            | 7         | 6              | 9         | 3       | 3       | 4          |
|                                   | in 2006<br>in 2007 | 21       | 5              | 27        | 10      | 3             | 14         | 1       | in 2006            | ,<br>5    | 5              | 10        | 4       | 3       | 9          |
|                                   | in 2007            | 27       | 5<br>5         | 30        | 12      | 3<br>3        | 15         |         | in 2007            | 32        | 30             | 27        | 16      | ა<br>15 | 9<br>15    |
|                                   | in 2005            | 17       | 23             | 9         | 10      | 3<br>12       | 5          | 1       | in 2005            | 32<br>19  | 22             | 17        | 10      | 11      | 7          |
|                                   | in 2005<br>in 2004 | 17       | 23<br>14       | 9<br>10   | 6       | 10            | 5<br>5     | 1       | in 2005            | 27        | 22<br>18       | 26        | 13      | 11      | 7<br>12    |
|                                   |                    | 8        | 14<br>26       | 5         | 4       | 14            | 3          | 1       |                    | 27<br>12  | 10             | 30        | 9       | 1       | 15         |
|                                   | in 2003<br>in 2002 | 8<br>17  | ∠6<br>11       | 5<br>20   | 9       | 7             | 3<br>11    | 1       | in 2003<br>in 2002 | 12        | 2              | 30<br>25  | 5       | 2       | 13         |
|                                   | in 2002<br>in 2001 | 8        | 12             | 20<br>8T  | 5       | <i>7</i><br>8 | 4          | 1       | in 2002            | 10<br>25  | 2<br>5         | 25<br>31  | 15      | 3       | 16         |
|                                   | in 2001            | o<br>14  | 7              | 16        | 8       | 6             | 8          | 1       | in 2001            | 25<br>1   | 3              | 3 i       | 1       | 3<br>2  | 1          |
|                                   | in 2000<br>in 1999 | 13       | 7<br>13        | 16<br>13T | 6       | 9             | 8<br>5T    | 1       | in 2000<br>in 1999 | 17        | 3<br>10        | 25        | 12      | 6       | 15         |
| mans                              | 111 1999           | 13       | 13             | 131       | 0       | 9             | 31         | Hitans  | 111 1999           | 17        | 10             | 20        | 12      | О       | 10         |

TennesseeTitans.com/Media

Rushina

Passing

Returns

9

29 24

3 0

14 18 14

36

1

25 21

0 2

9 5

27

10 11 17

25 34

21

15 31 21

4 8 3 2

28

6 3

16

8

5

10 26

3

#### TENNESSEE TITANS OFFENSIVE AND DEFENSIVE STATS, 1999-2022 (REGULAR SEASON) 1999-2022 TITANS - OFFENSE **OFFENSE** 2022 2021 2020 2019 2018 2017 2016 2015 2014 2013 2012 2011 | 2010 2009 2008 2007 | 2006 2005 2004 2003 2002 2001 2000 13-3 GAMES (Won-Lost) 7-10 12-5 11-5 9-7 9-7 9-7 9-7 3-13 2-14 7-9 6-10 9-7 6-10 8-8 13-3 10-6 8-8 4-12 5-11 12-4 11-5 7-9 13-3 381 290 322 299 294 FIRST DOWNS 362 317 289 298 258 311 260 28 252 288 268 306 261 279 308 310 312 288 97 71 87 107 109 104 134 142 106 115 66 75 103 70 73 115 108 118 105 72 85 84 112 Rushina 104 Passing 153 194 203 177 156 157 175 195 159 172 166 185 155 154 143 171 133 191 200 211 182 179 167 167 Penalty 20 36 27 36 37 24 36 24 25 24 19 23 16 23 18 22 25 18 YDS GAINED (tot) 5.352 5.045 5.822 6.343 5.805 4.998 5.024 5.728 4.988 4.859 5.390 5.010 5.361 4.834 5.623 5.018 4.987 4.810 5.122 5.487 5.501 5.272 5.350 5.296 296.8 342 5 396 4 362.8 3124 314 0 358.0 311.8 303.7 336.9 313 1 335.1 302 1 3514 313.6 311.7 300.6 320 1 342 9 343 8 329.5 334 5 334 4 331.0 Avg per Game RUSHING (net) 2.131 2.404 2.223 2.023 1.833 2.187 1.485 1.447 1.894 1.687 1.438 1.727 2.199 2.109 1.525 1.871 1.623 1.952 1.794 2.085 1.811 Avg per Game 125.4 141.4 168.1 138.9 126.4 114.6 136.7 92.8 90.4 118.4 105.4 89.9 107.9 162.0 137.4 131.8 138.4 95.3 116.9 101.4 122.0 112.1 130.3 113.2 Rushes 487 551 521 445 454 443 476 371 356 462 378 376 406 499 508 543 469 397 420 486 511 468 546 459 4.5 4.1 4.1 4.1 4.5 3.8 4.4 5.2 5.0 4.6 4.0 4.5 3.8 4.3 5.2 4.3 3.9 4.7 3.8 3.3 3.8 3.8 3.9 Yards per Rush 4.4 PASSING (net) 2,914 3.418 3.653 3.582 2.975 3,191 3.541 3.503 3.412 3.496 3.323 3.923 3.107 3.031 2.819 2,878 2.596 3.597 3.616 3.878 3.320 3.558 3.265 3.485 Avg per Game 201.1 228.3 223.9 185.9 221.3 218.9 213.3 218.5 245.2 194.2 189.4 176.2 162.3 226.0 242.4 207.5 222.4 204.1 217.8 456 474 476 453 500 527 Passes Att 535 485 448 437 496 504 551 513 533 540 584 464 447 594 589 502 515 462 285 359 316 297 293 306 307 342 299 328 318 353 273 271 265 288 226 358 356 315 306 307 286 304 Completed Pct Completed 62.5 67.1 65.2 66.3 67.0 61.7 60.9 62.1 58.3 61.5 58.9 60.4 57.6 56.9 58.5 62.1 50.6 60.3 60.4 62.7 61.2 59.6 57.7 Yards Gained 3.227 3.745 3.826 3.956 3.255 3.394 3.720 3.893 3.738 3.710 3.577 4.113 3.278 3.104 2.902 3.077 2.748 3.797 3.933 4.031 3.441 3.867 3.430 3.622 29 25 49 47 25 56 47 35 28 54 50 37 39 24 27 15 12 30 31 44 25 21 43 28 313 374 203 390 326 214 254 171 73 200 317 121 309 Yards Lost 327 173 280 179 190 83 199 152 153 165 137 Had intercepted 11 14 7 8 12 17 11 17 16 16 16 14 15 15 9 17 19 14 19 9 15 17 16 13 ards Opp Ref 179 252 81 204 219 262 203 263 214 132 260 167 120 121 88 116 250 293 306 264 179 163 236 227 Opp TDs on Inf 0 0 3 2 0 0 0 **PUNTS** 90 58 50 78 75 75 77 88 89 79 83 86 77 69 87 73 88 78 79 71 66 85 76 90 53.1 44.3 45.1 47. 46.4 49.7 44.2 47.4 46.3 42.9 46.4 43.6 42.9 43.4 42.8 41.9 42.7 43.2 42.9 43.9 42.0 40.8 42.5 Avg Yards **PUNT RETURNS** 36 30 23 22 27 36 30 38 30 31 31 47 27 33 34 42 37 45 40 37 28 36 53 40 9.0 8.5 7.9 8.1 6.9 7.7 15.3 10.4 12.2 9.7 8.7 12.6 9.3 4.3 7.8 7.8 12.7 9.0 Avg Return 8.4 9.8 7.7 8.8 6.7 11.6 0 0 0 0 0 0 0 0 0 0 0 3 0 0 0 Returned for TD 0 0 3 KICKOFF RETURNS 37 40 38 30 23 28 33 33 48 44 63 32 64 69 52 52 79 70 79 68 50 71 47 56 Avg Return 21.4 19.5 20.2 21.3 32.0 22.1 19.1 20.6 23.4 24.9 23.6 26.0 24.3 20.5 25.4 21.1 23.2 24.2 19.7 19.1 19.6 19.9 26.1 18.6 Returned for TD 0 0 0 0 0 0 0 0 0 0 0 0 0 0 0 0 0 0 **PENALTIES** 111 103 86 99 82 85 110 93 111 101 106 104 128 98 108 101 94 125 110 110 112 119 107 114 Yards Penalized 1.012 779 960 1.040 923 887 1.025 1.069 **FUMBLES BY** 23 25 15 21 18 10 17 25 23 27 21 17 22 27 18 32 29 27 33 24 20 18 24 17 12 11 5 9 6 7 16 10 9 12 8 14 16 8 17 7 12 12 12 10 11 14 9 Fumbles Lost 8 Opp Fumbles 19 21 21 16 14 23 12 16 24 15 20 25 20 28 26 19 20 22 21 22 21 39 39 Opp Fum Lost 6 6 8 9 6 8 12 5 12 8 11 12 11 11 12 13 11 11 13 24 POSS. TIME (avg) 29:16 32:40 28:31 29:51 30:32 29:25 27:31 30:00 27:18 27:52 25:54 28:27 29:09 31:38 31:40 32:52 28:28 29:28 27:17 31:13 32:47 31:29 33:48 31:30 34 TOUCHDOWNS 49 62 54 34 33 46 37 28 41 36 34 40 39 41 28 36 33 41 48 42 39 38 46 Rushing 16 23 26 21 15 18 16 10 6 16 10 8 13 19 24 17 15 8 12 11 16 12 14 19 16 22 33 29 16 14 29 25 20 22 17 22 24 16 13 9 13 20 27 30 22 23 18 23 Returns 3 3 3 3 8 6 EXTRA-PT KICKS 32/33 43/47 51/53 50/52 28/31 31/33 39/41 29/31 27/27 41/41 35/35 34/34 38/38 37/37 40/40 28/28 32/32 30/32 39/39 43/44 36/36 34/35 37/38 43/43 1/1 2/2 4/7 1/2 0/1 0/0 0/5 3/5 0/1 0/0 1/1 0/0 1/2 1/2 1/1 0/0 3/3 0/1 1/2 3/4 2/6 3/4 0/0 1/3 FIELD GOALS/FGA 20/24 26/32 20/28 8/18 26/30 35/42 22/24 14/16 19/22 25/29 25/31 29/32 24/26 27/32 29/33 35/39 22/28 23/29 19/27 32/37 25/31 20/28 27/33 21/25 POINTS SCORED 419 402 334 254 330 356 375 324 344 367 336 346 392 298 491 310 381 299 362 325 354 301 299 435 TURNOVER DIFF. -10 0 0 +13 0 +19 -3 +11 +6 1999-2022 TITANS - DEFENSE DEFENSE 2022 2021 2020 2019 2018 2017 2016 2015 2014 2013 2012 2011 2010 2009 2008 2007 2006 2005 2004 2003 2002 2001 2000 1999 POINTS ALLOWED 354 439 331 303 356 378 423 438 381 471 317 339 402 234 297 400 421 439 324 324 388 191 324 359 OPP FIRST DOWNS 339 331 391 335 298 323 324 317 357 329 358 324 356 323 276 268 329 294 318 275 297 300 215 300 121 Rushina 93 90 113 95 98 68 70 101 119 108 122 111 107 89 81 80 89 99 79 75 79 62 81 215 204 247 213 182 231 227 192 211 191 210 187 214 210 166 165 181 180 189 167 197 192 134 193 37 25 31 31 27 18 24 30 26 26 35 24 29 27 25 30 29 26 Penalty 24 19 OPP YARDS GAINED 5.978 5.607 6.372 5.752 5.334 5.248 5.720 5.475 5.968 5.407 5.999 5.682 5.883 5.850 4.698 4.665 5.915 5.110 5.724 4.901 4.964 5.515 3.814 5.245 329.8 398.3 359.5 333.4 328.0 357.5 342.2 373.0 337.9 374.9 355.1 367.7 365.6 293.6 291.6 369.7 319.4 357.8 306.3 310.3 238.4 327.8 2,053 OPP RUSHING(net) 1,438 1,797 2,035 1,711 1,390 1,307 1,933 1,672 1,863 1,420 1,413 2.195 1,795 1,851 1,502 1,478 2.313 1.894 1,917 1,295 1.424 1,431 1,550 76.9 84.6 104.5 116.4 88.3 112.3 112.2 128.3 106.9 93.9 92.4 118.4 119.8 80.9 89.0 89 4 86.9 96.9 Avg per Game 120.8 88.88 137.2 127.2 115.7 144.6 390 427 415 429 356 462 515 483 461 474 402 403 506 449 421 372 405 387 383 4.0 4.2 Yards per Rush 3.4 3.9 4.5 4.0 4.3 3.6 4.0 3.9 4.3 4.2 4.5 39 4.3 3.7 4.0 46 4.6 3.8 3.8 3.5 3.6 4.0 OPP PASSING(net) 4.671 4,439 3.471 3,828 4.307 3.678 3,773 3.612 3.964 4.032 4,139 3,187 3.602 3,216 3,807 3,606 3.540 4.084 2.424 4.169 4.080 3.629 3.196 3.695 269.2 235.8 252.0 258.7 274.8 245.2 277.4 255.0 216.9 239.3 229.9 225.8 247.8 226.8 199.8 199.2 225.1 201.0 237.9 225.4 221.3 255.3 151.5 230.9 Avg per Game Passes Att 671 628 630 598 533 605 635 502 545 545 564 591 625 604 575 569 530 470 524 546 562 559 466 557 Completed 439 395 423 386 337 369 388 319 347 344 374 369 410 404 342 349 335 296 333 332 339 328 242 312 64.5 63.2 61.0 61.1 63.5 63.7 63.1 66.3 66.9 59.5 61.3 63.2 63.0 63.5 60.8 60.3 58.7 56.0 Pct Completed 65.4 62.9 67.1 62.4 65.6 51.9 39 43 19 43 39 43 40 39 39 36 39 28 40 32 44 4١ 26 41 32 38 40 32 55 54 Sacked Yards Los 264 316 154 276 248 272 278 271 222 227 241 180 272 224 262 241 148 246 220 223 213 175 337 305 INTERCEPTED BY 12 16 14 16 15 14 11 12 11 12 13 19 11 17 20 20 22 17 9 18 21 18 13 17 149 128 189 158 120 154 68 164 122 113 358 179 198 433 351 358 282 129 285 312 198 78 285 257 Yards Returned Returned for TD 0 0 0 3 3 0 OPP PUNT RETURNS 59 22 20 30 33 41 36 47 43 35 39 36 35 29 32 31 33 32 31 30 28 36 28 45 Avg return 9.0 9.0 9.6 12.9 8.1 6.0 10.4 7.2 9.1 6.3 9.2 13.9 7.3 7.4 10.8 10.1 8.6 7.0 6.1 6.1 8.8 8.4 4.5 5.7 76 **OPP KICKOFF RET** 32 37 32 21 22 33 30 56 61 58 58 57 81 74 57 76 40 37 25 31 45 71 69 20.3 23.4 22.0 24.4 26.1 24.8 24.1 25.0 24.2 22.6 20.1 18.8 20.0 24.9 20.9 21.0 Avg return 20.3 22.2 23.7 27.8 27.2 27.6 22.7 21.8 OPP TOUCHDOWNS 41 38 55 39 32 36 43 51 48 40 55 34 32 48 25 35 46 51 52 35 40 46 20 39

7

23 31

10

12

12

1

16

20

12

18

29

10 7

20 27 27

5 6 2

17 7

11

21 24 33

3 2

🗑 TennesseeTitans.com/Media

Completion Pct.

Had Intercepted

Punts/Average
Net Punting Avg.

Fumbles/Ball Lost

Penalties/Yards

Rushing

Passing

Returns

**Touchdowns** 

|           |              |       | 2  | 023 TEI      | NNESSE  | E TITANS F | REGULAR SEAS     | SON | STAT | ISTIC | cs   |    |           |    |
|-----------|--------------|-------|----|--------------|---------|------------|------------------|-----|------|-------|------|----|-----------|----|
| Won 4, L  | ost 8        |       |    |              |         |            | Rushing          | No. | Yds  | Avq   | Long | TD |           |    |
| Date      | W-L          | Score | ОТ | Opponent     |         | Attendance | Henry            | 197 | 841  | 4.3   | 63   | 8  |           |    |
| 9/10      | L            | 15-16 |    | at New Orle  | ans     | 70,024     | Spears           | 66  | 329  | 5.0   | 23   | 1  |           |    |
| 9/17      | W            | 27-24 | OT | L.A. Charge  | ers     | 67,438     | Tannehill        | 12  | 40   | 3.3   | 13   | 1  |           |    |
| )9/24     | L            | 3-27  |    | at Cleveland | b       | 67,919     | Moore            | 2   | 39   | 19.5  | 38   | 0  |           |    |
| 10/01     | W            | 27-3  |    | Cincinnati   |         | 68,951     | Willis           | 5   | 21   | 4.2   | 11   | 0  |           |    |
| 10/08     | L            | 16-23 |    | at Indianapo | olis    | 65,287     | Levis            | 17  | 17   | 1.0   | 6    | 0  |           |    |
| 10/15     | L            | 16-24 |    | Baltimore    |         | 61,011     | Burks            | 2   | 14   | 7.0   | 9    | 0  |           |    |
| 10/29     | W            | 28-23 |    | Atlanta      |         | 68,008     | Hopkins          | 2   | 9    | 4.5   | 5    | 0  |           |    |
| 11/02     | L            | 16-20 |    | at Pittsburg | h       | 65,969     | Okonkwo          | 2   | 6    | 3.0   | 4    | 0  |           |    |
| 11/12     | L            | 6-20  |    | at Tampa B   | ay      | 62,725     | Hooker           | 1   | 2    | 2.0   | 2    | 0  |           |    |
| 11/19     | L            | 14-34 |    | at Jacksonv  | ille    | 67,175     | Stonehouse       | 1   | -11  | -11.0 | -11  | 0  |           |    |
| 11/26     | W            | 17-10 |    | Carolina     |         | 62,493     | Team             | 307 | 1307 | 4.3   | 63   | 10 |           |    |
| 12/03     | L            | 28-31 | OT | Indianapolis | ;       | 62,641     | Opponents        | 346 | 1274 | 3.7   | 56t  | 8  |           |    |
| 12/11     |              |       |    | at Miami     |         |            |                  |     |      |       |      |    |           |    |
| 12/17     |              |       |    | Houston      |         |            | Receiving        | No. | Yds  | Avg   | Long | TD |           |    |
| 12/24     |              |       |    | Seattle      |         |            | Hopkins          | 50  | 774  | 15.5  | 61t  | 5  |           |    |
| 12/31     |              |       |    | at Houston   |         |            | Okonkwo          | 35  | 313  | 8.9   | 39   | 0  |           |    |
| 01/07     |              |       |    | Jacksonville | )       |            | Spears           | 33  | 192  | 5.8   | 48   | 0  |           |    |
| Statistic |              |       | т. | enn.         | Opp.    |            | Westbrook-Ikhine | 25  | 309  | 12.4  | 33t  | 3  |           |    |
|           | rst Downs    |       |    | 09           | 232     |            | Henry            | 22  | 185  | 8.4   | 46   | 0  |           |    |
|           | shing        |       | 7  |              | 73      |            | Moore            | 13  | 292  | 22.5  | 49   | 0  |           |    |
|           | sing         |       |    | 07           | 130     |            | Philips          | 13  | 166  | 12.8  | 29   | 0  |           |    |
| Pen       |              |       | 3  |              | 29      |            | Whyle            | 9   | 94   | 10.4  | 24   | 1  |           |    |
|           | Down: Made   | ο/Λ#t |    | 8/149        | 63/165  |            | Burks            | 8   | 122  | 15.3  | 70   | 0  |           |    |
|           | Down Pct.    | C/All |    | 2.2          | 38.2    |            | Wesco            | 1   | 21   | 21.0  | 21   | 0  |           |    |
|           | Down: Made   | o/Δtt |    | /13          | 11/16   |            | J. Simmons       | 1   | 2    | 2.0   | 2t   | 1  |           |    |
|           | Down Pct.    | 6/All |    | 3.8          | 68.8    |            | Team             | 210 | 2470 | 11.8  | 70   | 10 |           |    |
|           | sion Avg.    |       |    | 9:21         | 30:39   |            | Opponents        | 263 | 2992 | 11.4  | 55   | 14 |           |    |
| Total Ne  |              |       |    | 505          | 4044    |            |                  |     |      |       |      |    |           |    |
|           | . Per Game   |       |    | 92.1         | 337.0   |            | Interceptions    | No. | Yds  | Avg   | Long |    |           |    |
|           | al Plays     |       |    | 99           | 769     |            | McCreary         | 1   | 18   | 18.0  | 18   | 0  |           |    |
|           | . Per Play   |       |    | .0           | 5.3     |            | Hooker           | 1   | 10   | 10.0  | 10   | 0  |           |    |
|           | ds Rushing   |       |    | 3 <b>07</b>  | 1274    |            | Murphy-Bunting   | 1   | 10   | 10.0  | 10   | 0  |           |    |
|           | . Per Game   |       | -  | 08.9         | 106.2   |            | Team             | 3   | 38   | 12.7  | 18   | 0  |           |    |
|           | l Rushes     |       |    | 07           | 346     |            | Opponents        | 8   | 67   | 8.4   | 28   | 0  |           |    |
|           | ds Passing   |       |    | 1 <b>98</b>  | 2770    |            |                  |     |      |       |      |    |           |    |
|           | . Per Game   |       |    | 83.2         | 230.8   |            | Punting          | No. | Yds  | Avg   | Net  | TB | <u>In</u> | Lg |
|           | ked/Yards L  |       |    | 2/272        | 32/222  |            | Stonehouse       | 53  | 2812 | 53.1  | 43.9 | 10 | 28        | 74 |
|           | ss Yards     | .001  |    | 470          | 2992    |            | Folk             | 2   | 81   | 40.5  | 39.0 | 0  | 0         | 41 |
|           | Completion:  | 9     |    | 50/210       | 391/263 |            | Team             | 56  | 2893 | 51.7  | 43.7 | 10 | 28        | 74 |
|           | anlation Dat |       |    | 00/210       | 67.2    |            | Opponents        | 51  | 2384 | 46.7  | 41.1 | 2  | 18        | 62 |

| Score By Periods | Q1 | Q2 | Q3 | Q4 | ОТ | PTS |
|------------------|----|----|----|----|----|-----|
| Team             | 45 | 74 | 49 | 39 | 6  | 213 |
| Opponents        | 49 | 64 | 73 | 63 | 6  | 255 |
|                  |    |    |    |    |    |     |

60.0

56/51.7

56/43.7

78/632

12/6

20

10

10

0

67.3

51/46.7

51/41.1

70/555

14/7

23

14

8

1

| Scoring          | TD     | Rush   | Rec | Ret | K-PAT | FG    | S | PTS |
|------------------|--------|--------|-----|-----|-------|-------|---|-----|
| Folk             | 0      | 0      | 0   | 0   | 19/20 | 24/25 | 0 | 91  |
| Henry            | 8      | 8      | 0   | 0   |       |       | 0 | 48  |
| Hopkins          | 5      | 0      | 5   | 0   |       |       | 0 | 30  |
| Westbrook-Ikhine | 3      | 0      | 3   | 0   |       |       | 0 | 18  |
| J. Simmons       | 1      | 0      | 1   | 0   |       |       | 0 | 6   |
| Spears           | 1      | 1      | 0   | 0   |       |       | 0 | 6   |
| Tannehill        | 1      | 1      | 0   | 0   |       |       | 0 | 6   |
| Whyle            | 1      | 0      | 1   | 0   |       |       | 0 | 6   |
| Hooker           | 0      | 0      | 0   | 0   |       |       | 0 | 2   |
| Team             | 20     | 10     | 10  | 0   | 19/20 | 24/25 | 0 | 213 |
| Team             | 20     | 10     | 10  | 0   | 19/20 | 24/25 | 0 | 213 |
| Opponents        | 23     | 8      | 14  | 1   | 19/20 | 32/32 | 0 | 255 |
| 2-Pt Conv: TM    | 0-0, O | PP 1-2 |     |     |       |       |   |     |

Sacks: Autry 9, Landry 5.5, J. Simmons 5.5, Key 4, Al-Shaair 2, McCreary 2, Edmunds LG 1, Edmunds TM 1, Gibbens 1, Gipson 1, Tart 1, TM 32, OPP 42 FUM/Lost: Levis 4/2, Tannehill 3/0, Garror 1/1, Moore 1/0, Philips 1/1, Stonehouse 1/1, Willis 1/1

| Eally: (EDC 27C 24C 4EC 20C)/22C 44C)/44C)/E2C 2EC)/27C E2C 24C)       |
|--|
| Folk: (50G,27G,31G,45G,29G)(33G,41G)(44G)(53G, 35G)(27G,53G,34G)       |
| (26G,27G,38G)()(36G,36G,48G) (38G,51N,27G)()(53G)(24G,46G)             |
| OPP:(26G,33G,52G)(27G,30G,33G)(48G,52G)(21G)(43G,35G,28G)              |
| (41G,28G,23G,29G,20G,36G)(29G,49G,39G)(29G,30G)(25G,35G)(30G,25G)(50G) |
| (23G 46G 23G 28G)  |

6

4

4

31

23

No

13

15

20

1-19

0/0

0/0

K. Jackson

Opponents

**Kickoff Returns** 

Garror

Kinsey

Philips

Team

Spears Moore

Philips

Team

Folk

Team

Opponents

Field Goals

Opponents

Punt Returns

3

0

8

Yds

270

21

13

304

20-29

15/15

7/7

7/7

Yds

129

48

50

23

250

246

Avg

20.8

21.0

13.0

20.3

22.6

30-39

8/8

8/8

8.0

12.5

5.8

8.1

10.7

33

21

13

33

5/5

5/5

Long

15

14

21

12

21

70

TD Long

0

0

0

0

0

<del>50+</del>

4/5

4/5

3/3

TD

0

0

0

0

0

| Passing   | Att | Cmp | Yds  | Cmp% | Yds/Att | TD | TD%  | Int | Int% | Long | Sack/Lost | Rating |
|-----------|-----|-----|------|------|---------|----|------|-----|------|------|-----------|--------|
| Levis     | 185 | 107 | 1266 | 57.8 | 6.84    | 7  | 3.8  | 2   | 1.1  | 61t  | 19/107    | 86.9   |
| Tannehill | 158 | 98  | 1128 | 62.0 | 7.14    | 2  | 1.3  | 6   | 3.8  | 70   | 19/135    | 71.9   |
| Willis    | 5   | 4   | 74   | 80.0 | 14.80   | 0  | 0.0  | 0   | 0.0  | 48   | 4/30      | 118.8  |
| Henry     | 2   | 1   | 2    | 50.0 | 1.00    | 1  | 50.0 | 0   | 0.0  | 2t   | 0/0       | 95.8   |
| Team      | 350 | 210 | 2470 | 60.0 | 7.06    | 10 | 2.9  | 8   | 2.3  | 70   | 42/272    | 81.5   |
| Opponents | 391 | 263 | 2992 | 67.3 | 7.65    | 14 | 3.6  | 3   | 0.8  | 55   | 32/222    | 98.8   |

# 2023 TENNESSEE TITANS REGULAR SEASON DEFENSIVE STATISTICS

|                     | TACKLES YER Tot Solo A |      |      |      |       | SACKS |     |    |     | INTERCEPTIONS |    |    |    | FUMBLES |     |  |  |
|---------------------|------------------------|------|------|------|-------|-------|-----|----|-----|---------------|----|----|----|---------|-----|--|--|
| PLAYER              | Tot                    | Solo | Asst | Sk   | Yds   | QBP   | TFL | No | Yds | Lg            | TD | PD | FF | FR      | Yds |  |  |
| Al-Shaair, Azeez    | 114                    | 57   | 57   | 2.0  | 2.0   | 8     | 4   | 0  | 0   | 0             | 0  | 4  | 0  | 1       | 0   |  |  |
| Gibbens, Jack       | 79                     | 49   | 30   | 1.0  | 9.0   | 6     | 2   | 0  | 0   | 0             | 0  | 3  | 0  | 0       | 0   |  |  |
| Hooker, Amani       | 67                     | 53   | 14   | 0.0  | 0.0   | 2     | 3   | 1  | 10  | 10            | 0  | 6  | 0  | 0       | 0   |  |  |
| Molden, Elijah      | 50                     | 31   | 19   | 0.0  | 0.0   | 2     | 1   | 0  | 0   | 0             | 0  | 1  | 0  | 1       | 1   |  |  |
| Landry III, Harold  | 49                     | 30   | 19   | 5.5  | 32.5  | 31    | 6   | 0  | 0   | 0             | 0  | 0  | 0  | 0       | 0   |  |  |
| McCreary, Roger     | 49                     | 33   | 16   | 2.0  | 25.0  | 4     | 4   | 1  | 18  | 18            | 0  | 3  | 1  | 0       | 0   |  |  |
| Byard, Kevin        | 47                     | 30   | 17   | 0.0  | 0.0   | 1     | 0   | 0  | 0   | 0             | 0  | 0  | 0  | 1       | 0   |  |  |
| Fulton, Kristian    | 46                     | 37   | 9    | 0.0  | 0.0   | 0     | 2   | 0  | 0   | 0             | 0  | 5  | 0  | 0       | 0   |  |  |
| Simmons, Jeffery    | 44                     | 30   | 14   | 5.5  | 37.0  | 38    | 11  | 0  | 0   | 0             | 0  | 1  | 1  | 1       | 2   |  |  |
| Murphy-Bunting, Sea | an40                   | 28   | 12   | 0.0  | 0.0   | 3     | 0   | 1  | 10  | 10            | 0  | 5  | 2  | 1       | 5   |  |  |
| Autry, Denico       | 38                     | 23   | 15   | 9.0  | 68.5  | 42    | 10  | 0  | 0   | 0             | 0  | 4  | 2  | 0       | 0   |  |  |
| Key, Arden          | 20                     | 8    | 12   | 4.0  | 32.0  | 43    | 2   | 0  | 0   | 0             | 0  | 1  | 1  | 0       | 0   |  |  |
| Peko, Kyle          | 20                     | 10   | 10   | 0.0  | 0.0   | 3     | 2   | 0  | 0   | 0             | 0  | 1  | 0  | 0       | 0   |  |  |
| Tart, Teair         | 20                     | 14   | 6    | 1.0  | 7.0   | 11    | 7   | 0  | 0   | 0             | 0  | 0  | 0  | 0       | 0   |  |  |
| Rice, Monty         | 17                     | 8    | 9    | 0.0  | 0.0   | 0     | 1   | 0  | 0   | 0             | 0  | 0  | 0  | 0       | 0   |  |  |
| Avery, Tre          | 16                     | 14   | 2    | 0.0  | 0.0   | 0     | 1   | 0  | 0   | 0             | 0  | 2  | 0  | 0       | 0   |  |  |
| Wallace, K'Von      | 16                     | 14   | 2    | 0.0  | 0.0   | 0     | 0   | 0  | 0   | 0             | 0  | 0  | 0  | 0       | 0   |  |  |
| Johnson, Jaleel     | 13                     | 7    | 6    | 0.0  | 0.0   | 0     | 0   | 0  | 0   | 0             | 0  | 0  | 0  | 0       | 0   |  |  |
| Garror, Eric        | 12                     | 10   | 2    | 0.0  | 0.0   | 2     | 1   | 0  | 0   | 0             | 0  | 0  | 0  | 0       | 0   |  |  |
| Weaver, Rashad      | 12                     | 6    | 6    | 0.0  | 0.0   | 5     | 3   | 0  | 0   | 0             | 0  | 1  | 0  | 0       | 0   |  |  |
| Edmunds, Terrell    | 9                      | 8    | 1    | 1.0  | 1.0   | 2     | 1   | 0  | 0   | 0             | 0  | 0  | 0  | 0       | 0   |  |  |
| Jones, Naquan       | 8                      | 0    | 8    | 0.0  | 0.0   | 4     | 0   | 0  | 0   | 0             | 0  | 0  | 0  | 0       | 0   |  |  |
| Gipson, Trevis      | 6                      | 1    | 5    | 1.0  | 8.0   | 6     | 0   | 0  | 0   | 0             | 0  | 0  | 1  | 0       | 0   |  |  |
| Brown, Mike         | 2                      | 1    | 1    | 0.0  | 0.0   | 0     | 0   | 0  | 0   | 0             | 0  | 1  | 0  | 0       | 0   |  |  |
| Campbell, Chance    | 2                      | 1    | 1    | 0.0  | 0.0   | 0     | 0   | 0  | 0   | 0             | 0  | 0  | 0  | 0       | 0   |  |  |
| Carter, Shyheim     | 2                      | 1    | 1    | 0.0  | 0.0   | 0     | 0   | 0  | 0   | 0             | 0  | 0  | 0  | 0       | 0   |  |  |
| Jackson, Matthew    | 1                      | 0    | 1    | 0.0  | 0.0   | 0     | 0   | 0  | 0   | 0             | 0  | 0  | 0  | 0       | 0   |  |  |
| Vildor, Kindle      | 1                      | 1    | 0    | 0.0  | 0.0   | 0     | 0   | 0  | 0   | 0             | 0  | 0  | 0  | 0       | 0   |  |  |
| Stallworth, Taylor  | 0                      | 0    | 0    | 0.0  | 0.0   | 1     | 0   | 0  | 0   | 0             | 0  | 0  | 0  | 0       | 0   |  |  |
| TEAM TOTALS:        | 800                    | 505  | 295  | 32.0 | 222.0 | 214   | 61  | 3  | 38  | 10            | 0  | 38 | 8  | 5       | 8   |  |  |

## TITANS SPECIAL TEAMS STATISTICS

TennesseeTitans.com/Media

|                  |     |                          |      |    |      |     |      | _    |
|------------------|-----|--------------------------|------|----|------|-----|------|------|
|                  |     | TACKLES<br>Tot Solo Asst |      |    | BLES |     | LOCK |      |
| PLAYER           | Tot | Solo                     | Asst | FF | FR   | PAT | FG   | PUNT |
| Rice, Monty      | 9   | 6                        | 3    | 0  | 0    | 0   | 0    | 0    |
| Kendall, Anthony | 8   | 4                        | 4    | 0  | 0    | 0   | 0    | 0    |
| Gifford, Luke    | 5   | 2                        | 3    | 0  | 0    | 0   | 0    | 0    |
| Hooker, Amani    | 4   | 3                        | 1    | 1  | 1    | 0   | 0    | 0    |
| Jackson, Matthew | 4   | 2                        | 2    | 0  | 0    | 0   | 0    | 0    |
| Rader, Kevin     | 4   | 2                        | 2    | 0  | 0    | 0   | 0    | 0    |
| Dowell, Colton   | 3   | 2                        | 1    | 0  | 0    | 0   | 0    | 0    |
| Chestnut, Julius | 2   | 1                        | 1    | 0  | 0    | 0   | 0    | 0    |
| Edmunds, Terrell | 2   | 1                        | 1    | 0  | 0    | 0   | 0    | 0    |
| Gibbens, Jack    | 2   | 1                        | 1    | 0  | 0    | 0   | 0    | 0    |
| Jones, Joe       | 2   | 0                        | 2    | 0  | 0    | 0   | 0    | 0    |
| Wallace, K'Von   | 2   | 2                        | 0    | 0  | 0    | 0   | 0    | 0    |
| Campbell, Chance | 1   | 0                        | 1    | 0  | 0    | 0   | 0    | 0    |
| Carter, Shyheim  | 1   | 0                        | 1    | 0  | 0    | 0   | 0    | 0    |
| Molden, Elijah   | 1   | 1                        | 0    | 0  | 0    | 0   | 0    | 0    |
| Moore, Chris     | 1   | 1                        | 0    | 1  | 0    | 0   | 0    | 0    |
| Okonkwo, Chig    | 1   | 0                        | 1    | 0  | 0    | 0   | 0    | 0    |
| Reese IV, Otis   | 1   | 0                        | 1    | 0  | 0    | 0   | 0    | 0    |
| Stonehouse, Ryan | 1   | 1                        | 0    | 0  | 0    | 0   | 0    | 0    |
| Weaver, Rashad   | 1   | 1                        | 0    | 0  | 0    | 0   | 0    | 0    |
| Whyle, Josh      | 1   | 1                        | 0    | 0  | 0    | 0   | 0    | 0    |
| Autry, Denico    | 0   | 0                        | 0    | 0  | 0    | 1   | 0    | 0    |
| TEAM TOTALS:     | 56  | 31                       | 25   | 2  | 1    | 1   | 0    | 0    |

#### **MISCELLANEOUS STATISTICS**

|                  |     | TACKLI | ES   | FUM | BLES |
|------------------|-----|--------|------|-----|------|
| PLAYER           | Tot | Solo   | Asst | FF  | FR   |
| Hopkins, DeAndre | 2   | 2      | 0    | 0   | 0    |
| Spears, Tyjae    | 2   | 2      | 0    | 0   | 1    |
| Dowell, Colton   | 1   | 1      | 0    | 0   | 0    |
| Hooker, Amani    | 1   | 1      | 0    | 0   | 0    |
| Moore, Chris     | 1   | 1      | 0    | 0   | 0    |
| Henry, Derrick   | 0   | 0      | 0    | 0   | 1    |
| Levis, Will      | 0   | 0      | 0    | 0   | 2    |
| Okonkwo, Chig    | 0   | 0      | 0    | 0   | 1    |
| Tannehill, Ryan  | 0   | 0      | 0    | 0   | 1    |
| TEAM TOTALS:     | 7   | 7      | 0    | 0   | 6    |

<u>Legend</u>:

Tot. Total Tackles
Solo Unassisted Tackles
Asst. Assisted Tackles
Sk. Quarterback Sacks
Yds Yards Lost on Sack
QBP. Quarterback Pressure
TFL Tackle for Loss
Int. Interceptions

Yds . . . . Interception Return Yards TD . . . . . Interceptions Return Touchdowns

PD ..... Passes Defensed

FF .... Forced Fumble

FR .... Fumble Recoveries

Yds .... Yards on Fumble Returns

Page 106

TennesseeTitans.com/Media

T. Hill 1/1 \* PASSING

Tagovailoa

C. Wilson

OPPONENTS

White

TEAM

## **2023 MIAMI DOLPHINS REGULAR SEASON STATISTICS**

| WON 9, LOST 3                   |             |       |             |          |          |            |      | * RUSHING           |           | No                     | . Yds    | λπα         | Long        | מידי |
|---------------------------------|-------------|-------|-------------|----------|----------|------------|------|---------------------|-----------|------------------------|----------|-------------|-------------|------|
| 09/10 W 36-34                   | at L        | .A.   | Charg       | ers      |          | 70,        | 240  | Mostert             |           | 162                    |          | 5.1         | 49          | 14   |
| 09/17 W 24-17                   |             |       | Inglar      |          |          |            |      | Achane              |           | 56                     | 534      | 9.5         | 76t         |      |
| 09/24 W 70-20                   | Denv        | er    |             |          |          | 65,        | 522  | Evans               | LG        | 32                     | 121      | 3.8         | 13          | 1    |
| 10/01 L 20-48                   | at B        | uffal | -0          |          |          | 70,        | 881  | Evans               | TM        | 2                      | 16       | 8.0         | 13          | 0    |
| 10/08 W 31-16                   | N.Y.        | Gia   | ints        |          |          | 65,        | 654  | J. Wilson           |           | 22                     | 96       | 4.4         | 14          | 0    |
| 10/15 W 42-21                   | Caro        |       |             |          |          | -          |      | Brooks              |           | 15                     |          | 6.3         | 52          | 0    |
| 10/22 L 17-31                   |             |       | delph       | nia      |          | -          |      | Ahmed               |           | 22                     |          | 2.8         | 10          | 1    |
| 10/29 W 31-17                   | New         | _     |             |          |          |            |      | Tagovailo           | a.        | 27                     | 40       | 1.5         | 8           | 0    |
| 11/05 L 14-21                   |             |       | s Cit       | y        |          | -          |      | Ezukanma            |           | 5                      | 22       | 4.4         | 12          | 0    |
| 11/19 W 20-13                   | Las         | _     |             |          |          |            |      | T. Hill             |           | 5                      | 15       | 3.0         | 14          | 0    |
| 11/24 W 34-13                   |             |       | Jets        |          |          |            |      | Berrios             | T. C.     | 1 2                    |          | 11.0        | 11<br>7     | 0    |
| 12/03 W 45-15<br>12/11          | Tenn        |       | ingtor      | 1        |          | 03,        | ,439 | Funk<br>Waddle      | LG        | 2                      |          | 5.0<br>5.0  | 12          | 0    |
| 12/17                           | N.Y.        |       |             |          |          |            |      | Ingold              |           | 2                      | 10       | 0.0         | 0           | 0    |
| 12/24                           | Dall        |       | .5          |          |          |            |      | White               |           | 5                      | -7       | -1.4        | -1          | 0    |
| 12/31                           |             |       | more        |          |          |            |      | TEAM                |           |                        | 1720     | 5.3         | 76t         |      |
| 01/07                           | Buffa       |       |             |          |          |            |      | OPPONENTS           |           |                        | 1159     | 3.9         | 55          | 11   |
| 0-707                           |             | Mia   | mi          |          | Opp.     |            |      | * RECEIVII          | NG        |                        | . Yds    |             | Long        |      |
| TOTAL FIRST DOWN                | S           |       | 266         |          |          | 219        |      | T. Hill             |           |                        | 1481     | 15.9        | 78t         |      |
| Rushing                         |             |       | 83          |          |          | 78         |      | Waddle              |           | 57                     | 743      | 13.0        | 35          | 3    |
| Passing                         |             |       | 167         |          | :        | L23        |      | Mostert             |           | 21                     | 166      | 7.9         | 22          | 2    |
| Penalty                         |             |       | 16          |          |          | 18         |      | Berrios             |           | 20                     | 194      | 9.7         | 22          | 1    |
| 3rd Down: Made                  | /Att        | 59    | 9/136       |          | 57/2     | L56        |      | Smythe              |           | 18                     | 178      | 9.9         | 22          | 0    |
| 3rd Down Pct.                   |             |       | 43.         | 4        |          | 36.        | . 5  | Ahmed               |           | 16                     | 88       | 5.5         | 20          | 1    |
| 4th Down: Made                  | /Att        |       | 7/17        |          | 10,      | /22        |      | Achane              |           | 13                     | 101      | 7.8         | 21          | 2    |
| 4th Down Pct.                   |             |       | 41.         | 2        |          | 45.        | . 5  | C. Wilson           |           | 12                     | 171      | 14.3        | 31t         |      |
| POSSESSION AVG.                 |             | 3     | 30:19       |          |          | :42        |      | Ingold              |           | 9                      | 76       | 8.4         | 23          | 0    |
| TOTAL NET YARDS                 |             |       | 5141        |          |          | 502        |      | J. Wilson           |           | 9                      | 67       | 7.4         | 12          | 0    |
| Avg. Per Game                   |             |       | 428.        | 4        |          | 300.       | . 2  | Cracraft            |           | 8                      | 103      | 12.9        | 24          | 1    |
| Total Plays                     |             |       | 749         | _        |          | 741        | _    | Evans               | LG        | 7                      | 49       | 7.0         | 17          | 0    |
| Avg. Per Play                   | <b>a</b>    |       | 6.          | 9        |          | 4.         | . 9  | Claypool            | LG        | 5                      | 66       | 13.2        | 20t         |      |
| NET YARDS RUSHIN                | G           |       | 1720        | 2        | 1.       | L59<br>96. | _    | Claypool<br>J. Hill | TM        | 1 4                    | 15<br>37 | 15.0<br>9.3 | 15<br>18    | 0    |
| Avg. Per Game<br>Total Rushes   |             |       | 143.<br>326 | . 3      |          | 96.<br>299 | . 0  | Chosen              |           | 3                      | 107      | 35.7        | 68t         |      |
| NET YARDS PASSIN                | G           |       | 3421        |          |          | 143        |      | Funk                | LG        | 1                      | 12       | 12.0        | 12          | 0    |
| Avg. Per Game                   | 9           |       | 285.        | 1        |          | 203.       | 6    | TEAM                | Ц         |                        | 3527     | 12.4        | 78t         |      |
| Sacked/Yards L                  | ost         | 18    | 3/106       | _        | 41/2     |            |      | OPPONENTS           |           |                        | 2717     | 10.1        | 55t         |      |
| Gross Yards                     |             |       | 3527        |          |          | 717        |      | * INTERCE           | PTIONS    |                        | Yds      | Avg         | Long        |      |
| Att./Completio                  | ns          | 405   | 5/284       |          | 401/2    |            |      | Ramsey              |           | 3                      | 52       | 17.3        | 49          | 0    |
| Completion Pct                  |             |       | 70.         | 1        |          | 67.        | . 3  | Baker               |           | 2                      | 23       | 11.5        | 22t         | 1    |
| Had Intercepte                  | d           |       | 11          |          |          | 10         |      | Holland             |           | 1                      | 99       | 99.0        | 99t         | 1    |
| PUNTS/AVERAGE                   |             | 3     | 34/45.      | 2        | 51,      | /48.       | . 7  | Van Ginke           | 1         | 1                      | 33       | 33.0        | 33t         | 1    |
| NET PUNTING AVG.                |             | 3     | 34/41.      | 9        | 51,      | /44.       | . 0  | Ogbah               |           | 1                      | 5        | 5.0         | 5           | 0    |
| PENALTIES/YARDS                 |             | 67    | 7/542       |          | 61/4     | 181        |      | Phillips            |           | 1                      | 5        | 5.0         | 5           | 0    |
| FUMBLES/BALL LOS                | T           |       | 20/8        |          | 1:       | L/5        |      | Howard              |           | 1                      | 0        | 0.0         | 0           | 0    |
| TOUCHDOWNS                      |             |       | 50          |          |          | 32         |      | TEAM                |           | 10                     | 217      | 21.7        | 99t         |      |
| Rushing                         |             |       | 22          |          |          | 11         |      | OPPONENTS           |           | 11                     | 263      | 23.9        | 102t        |      |
| Passing                         |             |       | 25          |          |          | 16         |      | * PUNTING           |           |                        |          | Net TB      |             |      |
| Returns                         | <b>D</b> .  | 01    | 3           |          | 0.4      | 5          | ъ    | Bailey              |           | 34 1538 4              |          |             | 12 6        |      |
| * SCORE BY PERIO                | פע          | Q1    |             | Q3<br>92 | Q4<br>79 |            |      | TEAM<br>OPPONENTS   |           | 34 1538 4<br>51 2484 4 |          |             |             |      |
| TEAM<br>OPPONENTS               |             | 69    | 138<br>90   | 38       | 69       |            |      | * PUNT RE           | TIIDNG    | Ret F                  |          |             | Long        |      |
|                                 | D-R11-      |       | ≀t K-I      |          |          |            |      | Berrios             | 101010    | 17 1                   |          |             |             |      |
|                                 | 6 14        | 2     | 0           |          |          | 0          |      | C. Wilson           |           | 4                      |          |             |             |      |
|                                 | 0 0         |       | 0 48/       | 49       | 12/1     |            |      | TEAM                |           | 21 2                   |          |             |             |      |
| T. Hill 1                       |             |       | 0           |          |          | 0          |      | OPPONENTS           |           | 10 1                   |          |             |             |      |
| Achane                          | 9 7         | 2     | 0           |          |          | 0          |      | * KICKOFF           | RETURNS   | No.                    | Yds      | Avg I       |             | TD   |
| Waddle                          | 3 0         | 3     | 0           |          |          | 0          | 18   | Berrios             |           | 11                     | 268      | 24.4        | 33          | 0    |
| Ahmed                           | 2 1         | 1     | 0           |          |          | 0          | 12   | TEAM                |           | 11                     | 268      | 24.4        | 33          | 0    |
| C. Wilson                       | 2 0         | 2     | 0           |          |          | 0          | 12   | OPPONENTS           |           | 11                     | 332      | 30.2        | 99t         | 1    |
| Baker                           | 1 0         | 0     | 1           |          |          | 0          | 6    | * FIELD GO          | OALS      | 1-19 20-2              | 9 30-3   | 39 40-4     | 19 <u>5</u> | 0+   |
| Berrios                         | 1 0         | 1     | 0           |          |          | 0          | 6    | J. Sanders          | S         | 0/02/                  | 2 2/     | 2 6/        | 7 2         | / 4  |
| Chosen                          | 1 0         | 1     | 0           |          |          | 0          | 6    | TEAM                |           | 0/02/                  |          |             | 7 2         | / 4  |
|                                 | 1 0         | 1     | 0           |          |          | 0          |      | OPPONENTS           |           | 0/ 0 3/                |          |             |             | / 5  |
|                                 | 1 0         | 1     | 0           |          |          | 0          |      |                     |           | 1G,45G)(23             |          |             |             | 0G)  |
|                                 | 1 1         |       | 0           |          |          | 0          |      |                     |           | ,41G,51G)(             |          |             |             | ~    |
|                                 | 1 0         |       | 1           |          |          | 0          |      |                     |           | )(31G,25G)             |          |             |             | Ġ,   |
|                                 | 1 0         |       | 1           | 40       | 10/      | 0          |      |                     |           | (38G)()(34             | 47G)     | )()(531     | ۱)          |      |
|                                 | 0 22        |       |             |          |          |            |      | 2-Pt Conv           | : TM 0-1, | OPP 1-1                |          |             |             |      |
| OPPONENTS 3<br>SACKS: Chubb 6.5 | 2 11<br>Phi |       | 5 30/       |          |          |            |      | Wilking 6           | 5 Ochah   | 4 5 Wan C              | inkal    | 4 0-1       | zor 1       | 5    |
| R. Davis 1, Hand                |             |       |             |          |          |            |      |                     |           |                        | TIIVET   | ı, Dal      | rer I       | ,    |
| FUM/LOST: Tagova                |             |       |             |          |          |            |      |                     |           |                        | os 1/0   | ) , т. т    | Hill '      | 1/1. |
| T. Hill 1/1                     |             | / 1   | ,           |          | /-       |            |      |                     | ,         | ,                      | / (      | ,           |             | /    |

Att Cmp Yds Cmp% Yds/Att TD

405 284 3527 70.1 8.71 25

401 270 2717 67.3 6.78 16

4

0

TD% Int Int% Long Sack/Lost Rating

2.5 55t 41/ 274

2.7 78t 18/ 106 106.1

89.3

Att Cmp rds Cmp% rds/Att TD TD% Int Int% Long Sack/Lost Rating 401 281 3457 70.1 8.62 24 6.0 10 2.5 78t 17/ 99 106.0

3 70 75.0 17.50 1 25.0 1 25.0 68t 0/ 0 116.7 0 0 --- 0 --- 1/ 7 ---

6.2 11

4.0 10

#### REGULAR SEASON: THE LAST TIME THE TENNESSEE TITANS ...

#### **GAMES WON**

# WON BY SCORING IN THE LAST TWO MINUTES OF REGULATION

**By Titans**—Randy Bullock 44-yard FG (0:04 remaining) vs. San Francisco, 12/23/21 (W)

**By Opponents**—Cameron Dicker 43-yard field goal (0:04 remaining), at Los Angeles Chargers, 12/18/22 (L)

#### **WON OVERTIME GAME**

**By Titans**—at Tennessee 27, L.A. Chargers 24, 9/17/23 (W)

**By Opponents**—Indianapolis 31, at Tennessee 28, 12/3/23 (L)

#### **WON BY 20 OR MORE POINTS**

**By Titans**—at Tennessee 27, Cincinnati 3, 10/1/23 (W)

**By Opponents**—Tennessee 14, at Jacksonville 34, 11/19/23 (L)

#### **WON BY SHUTOUT**

By Titans—at Tennessee 20, Jacksonville 0, 12/12/21 (W)

**By Opponents**—at Denver 16, Tennessee 0, 10/13/19 (L)

#### **TEAM SCORING**

#### **SCORED 50 POINTS**

By Titans—Never in Titans era (since 1999)

By Oilers—Houston 58, vs. Cleveland 14, 12/9/90 (W)

By Opponents—at Houston 57, Tennessee 14, 10/1/17 (L)

#### **SCORED 40 POINTS**

**By Titans**—at Houston 38, Tennessee 41, 1/3/21 (W)

**By Opponents**—Tennessee 7, at Buffalo 41, 9/19/22 (L)

#### **SCORED 20 POINTS IN A QUARTER**

**By Titans**—21 points in second quarter, vs. Cincinnati, 10/1/23 (W)

**By Opponents**—24 points in third quarter, at Buffalo, 9/19/22 (L)

#### **SCORED 30 POINTS IN A HALF**

**By Titans**—35 points in first half, at Indianapolis, 11/29/20 (W)

**By Opponents**—38 points in first half, vs. Cleveland, 12/6/20 (L)

## SCORED TOUCHDOWNS ON OFFENSE, DEFENSE AND SPECIAL TEAMS

**By Titans**—One rushing, two interception returns, two punt returns, vs. Jacksonville, 12/30/12 (W)

By Opponents—Four passing, one interception return, two punt returns, at Oakland, 9/29/02 (L)

## SCORED A TOUCHDOWN ON FIRST OFFENSIVE POSSESSION

**By Titans**—Derrick Henry 22-yard run, vs. Indianapolis, 12/3/23 (L)

**By Opponents**—Alec Pierce 36-yard reception, vs. Indianapolis, 12/3/23 (L)

#### TEAM YARDAGE TOTALS

#### **500 TOTAL NET YARDS**

By Titans—at Seattle (532 yards), 9/19/21 (W)
By Opponents—vs. Kansas City (530 yards), 11/10/19 (W)

#### **400 TOTAL NET YARDS**

**By Titans**—vs. Cincinnati (400 yards), 10/1/23 (W)

By Opponents—at Indianapolis (429 yards), 10/8/23 (L)

#### **TEAM DEFENSE**

#### HELD OPPONENT WITHOUT A TOUCHDOWN

**By Titans**—at Tennessee 27, Cincinnati 3, 10/1/23 (W)

By Opponents—at Tampa Bay 20, Tennessee 6, 11/12/23 (L)

## HELD OPPONENT TO 200 OR FEWER NET YARDS OF OFFENSE

**By Titans**—at Houston (161 yards), 10/30/22 (W)

By Opponents—at Cleveland (94 net yards), 9/24/23 (L)

## HELD OPPONENT TO 50 OR FEWER YARDS RUSHING

By Titans—at Jacksonville (19 yards), 1/7/23 (L)

By Opponents—at Tampa Bay (42 yards), 11/12/23 (L)

# HELD OPPONENT TO 100 OR FEWER NET YARDS PASSING

**By Titans**—at Miami (78 net yards), 10/8/17 (L) **By Opponents**—at Cleveland (68 net yards), 9/24/23 (L)

#### SEVEN OR MORE SACKS BY TEAM

By Titans—at Arizona (8 sacks), 12/10/17 (L)

By Opponents—at N.Y. Jets (7 sacks), 10/3/21

#### **SIX OR MORE SACKS BY TEAM**

By Titans—vs. Atlanta (6 sacks), 10/29/23 (W)

**By Opponents**—vs. Indianapolis (6 sacks), 12/3/23 (L)

#### **FIVE OR MORE SACKS BY TEAM**

By Titans—vs. Atlanta (6 sacks), 10/29/23 (W)

**By Opponents**—vs. Indianapolis (6 sacks), 12/3/23 (L)

## FORCED FIVE OR MORE OPPONENT TURNOVERS

By Titans—vs. N.Y. Jets (4 interceptions, 1 fumble), 12/17/12 (W)

**By Opponents**—vs. Houston (4 interceptions, 1 fumble), 11/21/21 (L)

## FORCED FOUR OR MORE OPPONENT TURNOVERS

**By Titans**—vs. Jacksonville (4 interceptions, 0 fumbles), 12/12/21 (W)

**By Opponents**—vs. Jacksonville (1 interception, 3 fumbles), 12/11/22 (L)

#### **SPECIAL TEAMS**

#### **KICKOFF RETURNED FOR TOUCHDOWN**

**By Titans**—A.J. Brown (42 yards) at Indianapolis, 11/29/20 (W)

By Opponents—Jakeem Grant (102 yards) at Miami, 9/9/18 (L)

#### **OPENING KICKOFF RETURNED FOR TOUCHDOWN**

**By Titans**—Derrick Mason (101 yards) at Cincinnati, 11/18/01 (W)

**By Opponents**—Josh Huff (107 yards) at Philadelphia, 11/23/14 (L)

#### PUNT RETURNED FOR TOUCHDOWN

By Titans—Darius Reynaud (twice—69 yards and 81 yards) vs. Jacksonville, 12/30/12 (W)

By Opponents—Jakeem Grant (74 yards) at Miami, 10/9/16 (W)

#### FIELD GOAL BLOCKED

**By Titans**—Denico Autry vs. Miami (Jason Sanders), 1/2/22 (W)

**By Opponents**—Justin Reid, vs. Houston (Stephen Gostkowski), 10/18/20 (W)

#### FIELD GOAL BLOCKED, RETURNED FOR TD

**By Titans**—Tye Smith (63 yards) at Indianapolis (Adam Vinatieri's FG blocked by Dane Cruikshank), 12/1/19 (W)

**By Opponents**—Rob Morris (68 yards) at Indianapolis (Gary Anderson's FG blocked by Montae Reagor), 12/5/04 (L)

#### **PUNT BLOCKED**

**By Titans**—Tim Shaw vs. Pittsburgh (Drew Butler), 10/11/12 (W)

**By Opponents**—Nick Cross, vs. Indianapolis (Ryan Stonehouse), 12/3/23 (L)

#### PUNT BLOCKED AND RETURNED FOR TD

**By Titans**—Jason McCourty vs. Indianapolis (Pat McAfee's punt blocked by Patrick Bailey and recovered in end zone by McCourty), 10/30/11 (W)

By Opponents—Grant Stuard (18 yards), vs. Indianapolis (Ryan Stonehouse's punt blocked by Nick Cross), 12/3/23 (L)

#### **FIVE FIELD GOALS**

**By Titans**—Nick Folk (5) at New Orleans, 9/10/23 (L)

**By Opponents**—Justin Tucker (6), vs. Baltimore, 10/15/23 (L)

#### **FOUR FIELD GOALS**

By Titans—Nick Folk (5) at New Orleans, 9/10/23 (L)

**By Opponents**—Matt Gay (4), vs. Indianapolis, 12/3/23 (L)

#### THREE FIELD GOALS

By Titans—Nick Folk (3) at Pittsburgh, 11/2/23

**By Opponents**—Matt Gay (4), vs. Indianapolis, 12/3/23 (L)

#### REGULAR SEASON: THE LAST TIME THE TENNESSEE TITANS ...

#### SUCCESSFUL ONSIDE KICK

TennesseeTitans.com/Media

By Titans-Rob Bironas kicks and Daimion Stafford recovers, vs. Arizona, 12/15/13 (L)

By Opponents—Connar Barth kicks and Adrian Amos recovers, at Chicago, 11/27/16 (W)

#### MISSED PAT

By Titans-Nick Folk vs. Indianapolis, 12/3/23

By Opponents— Justin Tucker (kick blocked), vs. Baltimore, 10/15/23 (L)

#### TWO-POINT CONVERSIONS

#### **TWO-POINT CONVERSION MADE**

By Titans-Chig Okonkwo (pass from Ryan Tannehill) vs. Jacksonville, 12/11/22 (L)

By Opponents—Trey Pipkins (pass from Justin Herbert), vs. L.A. Chargers, 9/17/23 (W)

#### **TWO-POINT CONVERSION FAILED**

By Titans-vs. Cleveland (run failed), 12/6/20 (L)

By Opponents-vs. Houston (pass failed, 12/24/22 (L)

#### **DEFENSIVE TWO-POINT CONVERSION**

By Titans—Amani Hooker vs. Indianapolis, 12/3/23 (L)

#### INDIVIDUAL OFFENSIVE **PERFORMANCES**

#### **INDIVIDUAL WITH 200 SCRIMMAGE YARDS**

By Titans-Derrick Henry (228 yards) at Houston, 10/30/22 (W)

By Opponents-Todd Gurley (276 yards), vs. Los Angeles Rams, 12/24/17 (L)

#### RUSHING TOUCHDOWN AND RECEIVING **TOUCHDOWN**

By Titans—Derrick Henry (1 rushing, 1 receiving) at Carolina, 11/3/19 (L)

By Opponents—Jerome Ford (1 rushing, 1 receiving), at Cleveland, 9/24/23 (L)

#### RUSHING TOUCHDOWN AND PASSING TOUCHDOWN

By Titans—Derrick Henry (1 passing, 1 rushing) vs. Cincinnati, 10/1/23 (W)

By Opponents—Trevor Lawrence (2 passing, 2 rushing), at Jacksonville, 11/19/23 (L)

#### INDIVIDUAL RUSHING

#### 200 YARDS RUSHING

By Titans-Derrick Henry (219 yards) at Houston, 10/30/22 (W)

By Opponents-Le'Veon Bell (204 yards) vs. Pittsburgh, 11/17/14 (L)

#### **150 YARDS RUSHING**

By Titans-Derrick Henry (219 yards) at Houston, 10/30/22 (W)

By Opponents-Zack Moss (165 yards), at Indianapolis, 10/8/23 (L)

#### **100 YARDS RUSHING**

By Titans—Derrick Henry (102 yards) vs. Indianapolis, 12/3/23 (L)

By Opponents-Zack Moss (165 yards), at Indianapolis, 10/8/23 (L)

#### **CONSECUTIVE 100-YARD RUSHING GAMES**

By Titans- Derrick Henry vs. Jacksonville, 12/11/22 (L); at Los Angeles Chargers, 12/18/22 (L); vs. Houston, 12/24/22 (L)

#### 30 OR MORE CARRIES

By Titans-Derrick Henry (30 carries) at Jacksonville, 1/7/23 (L)

By Opponents-Melvin Gordon (32 carries) at San Diego, 11/6/16 (L)

#### **RUSHING PLAY OF 80 OR MORE YARDS**

By Titans-Derrick Henry (94 yards) vs. Houston, 10/18/20 (W)

By Opponents-Lamar Miller (97 yards), at Houston, 11/26/18 (L)

#### **RUSHING PLAY OF 50 OR MORE YARDS**

By Titans-Derrick Henry (63 yards) vs. Baltimore, 10/15/23 (L)

By Opponents—Zack Moss (56 yards), at Indianapolis, 10/8/23 (L)

#### THREE TOUCHDOWNS RUSHING

By Titans-Derrick Henry (3) vs. Buffalo, 10/18/21 (W)

By Opponents—Corey Dillon (4) at Cincinnati, 12/4/97 (L)

#### TWO TOUCHDOWNS RUSHING

By Titans-Derrick Henry (2) vs. Indianapolis, 12/3/23 (L)

By Opponents-Trevor Lawrence (2), at Jacksonville, 11/19/23 (L)

#### INDIVIDUAL PASSING

#### **400 YARDS PASSING**

By Titans-Ryan Fitzpatrick (402 yards) vs. Arizona, 12/15/13 (L)

By Opponents—Patrick Mahomes (446 yards), at Kansas City, 11/6/22 (L)

#### 300 YARDS PASSING

By Titans—Ryan Tannehill (333 yards) at Green Bay, 11/17/22 (W)

By Opponents—Gardner Minshew II (312 yards), vs. Indianapolis, 12/3/23 (L)

#### CONSECUTIVE 300-YARD PASSING GAMES

By Titans—Matt Hasselbeck vs. Baltimore (358 yards), 9/18/11 (W), vs. Denver (311 yards), 9/25/11 (W)

#### **FIVE TOUCHDOWN PASSES**

By Titans-Steve McNair vs. Jacksonville, 12/26/99 (W)

By Opponents-Blake Bortles vs. Jacksonville, 12/6/15 (W)

#### **FOUR TOUCHDOWN PASSES**

By Titans—Will Levis vs. Atlanta, 10/29/23 (W)

By Opponents—Josh Allen, at Buffalo, 9/19/22

#### **50 OR MORE PASS ATTEMPTS**

By Titans—Ryan Tannehill (52 att) vs. Houston, 11/21/21 (L)

By Opponents-Patrick Mahomes (68), at Kansas City, 11/6/22 (L)

#### 40 OR MORE PASS ATTEMPTS

By Titans—Ryan Tannehill (52 att) vs. Houston, 11/21/21 (L)

By Opponents-Gardner Minshew II (42), vs. Indianapolis, 12/3/23 (L)

#### 30 OR MORE COMPLETIONS

By Titans-Ryan Tannehill (35 comp) vs. Houston, 11/21/21 (L)

By Opponents—Trevor Lawrence (30 comp), vs. Jacksonville, 12/11/22 (L)

#### NO SACKS ALLOWED

By Titans—vs. Buffalo, 10/18/21 (W)

By Opponents—at Pittsburgh, 11/2/23 (L)

#### **COMPLETION OF 80 OR MORE YARDS**

By Titans-Ryan Tannehill (91 yards) at Oakland, 12/8/19 (W)

By Opponents-Jared Goff (80 yards), vs. Los Angeles Rams, 12/24/17 (L)

#### **COMPLETION OF 50 OR MORE YARDS**

By Titans-Will Levis (61 yards) vs. Atlanta, 10/29/23 (W)

By Opponents—Gardner Minshew II (55 yards), vs. Indianapolis, 12/3/23 (L)

#### INDIVIDUAL RECEIVING

#### 200 YARDS RECEIVING

By Titans-Kenny Britt (225 yards) vs. Philadelphia, 10/24/10 (W)

By Opponents—DeAndre Hopkins (238 yards) at Houston, 11/30/14 (L)

#### **150 YARDS RECEIVING**

By Titans-A.J. Brown (155 yards) at Indianapolis, 10/31/21 (W)

By Opponents-Evan Engram (162 yards), vs. Jacksonville, 12/11/22 (L)

#### **100 YARDS RECEIVING**

By Titans-DeAndre Hopkins (128 yards) vs. Atlanta, 10/29/23 (W)

By Opponents—Michael Pittman Jr. (105 yards) and Alec Pierce (100 yards), vs. Indianapolis, 12/3/23 (L)

#### **CONSECUTIVE 100-YARD RECEIVING GAMES**

By Titans-A.J. Brown vs. Kansas City (133 yards), 10/24/21 (W), at Indianapolis (155 yards), 10/31/21 (W)

#### **10 OR MORE RECEPTIONS**

By Titans-A.J. Brown (11 rec.) vs. San Francisco, 12/23/21 (W)

By Opponents-Michael Pittman Jr. (11 rec.), vs. Indianapolis, 12/3/23 (L)

## REGULAR SEASON: THE LAST TIME THE TENNESSEE TITANS ...

#### **RECEPTION OF 80 OR MORE YARDS**

By Titans—A.J. Brown (91 yards) at Oakland, 12/8/19 (W)

**By Opponents**—Todd Gurley (80 yards), vs. Los Angeles Rams, 12/24/17 (L)

#### **RECEPTION OF 50 OR MORE YARDS**

**By Titans**—DeAndre Hopkins (61 yards) vs. Atlanta, 10/29/23 (W)

**By Opponents**—Alec Pierce (55 yards), vs. Indianapolis, 12/3/23 (L)

#### THREE TOUCHDOWN RECEPTIONS

**By Titans**—DeAndre Hopkins vs. Atlanta, 10/29/23 (W)

**By Opponents**—Stefon Diggs, at Buffalo, 9/19/22 (L)

#### **TWO TOUCHDOWN RECEPTIONS**

By Titans—DeAndre Hopkins (3) vs. Atlanta, 10/29/23 (W)

**By Opponents**—Calvin Ridley (2), at Jacksonville, 11/19/23 (L)

## COMBINED OFFENSIVE PERFORMANCES BY TEAMMATES

# 100-YARD RUSHER AND 100-YARD RECEIVER IN A GAME

**By Titans**—Derrick Henry (101 rush.) and DeAndre Hopkins (128 rec.) DeAndre Hopkins vs. Atlanta, 10/29/23 (W)

**By Opponents**—AJ Dillon (124 rush.) and Davante Adams (142 rec.), at Green Bay, 12/27/20 (L)

By One Player (Opponent)—Todd Gurley (118 rush. and 158 receiving), vs. Los Angeles Rams, 12/24/17 (L)

# 100-YARD RUSHER, 100-YARD RECEIVER AND 300-YARD PASSER IN A GAME

**By Titans**—Derrick Henry (182 rush.), Julio Jones (128 rec.) and Ryan Tannehill (347 pass.) at Seattle, 9/19/21 (W)

**By Opponents**—Todd Gurley (118 rush. and 158 rec.) and Jared Goff (301 pass.), vs. Los Angeles Rams, 12/24/17 (L)

# 300-YARD PASSER AND 100-YARD RECEIVER IN A GAME

**By Titans**— Ryan Tannehill (333 pass.) and Treylon Burks (111 rec.) at Green Bay, 11/17/22 (W)

By Opponents—Gardner Minshew II (312 pass.), Michael Pittman Jr. (105 rec.) and Alec Pierce (100 rec.), vs. Indianapolis, 12/3/23 (L)

# 100-YARD RUSHER AND 300-YARD PASSER IN A GAME

**By Titans**—Derrick Henry (182 rush.) and Ryan Tannehill (347 pass.) at Seattle, 9/19/21 (W)

By Opponents— Gardner Minshew II (339 pass.) and James Robinson (102 rush.), vs. Jacksonville, 9/20/20 (W)

#### **TWO 100-YARD RUSHERS IN A GAME**

**By Titans**—Dontrell Hilliard (131 yards) and D'Onta Foreman (109), at New England, 11/28/21 (L)

**By Opponents**—Arian Foster (115 yards) and Ben Tate (104 yards) vs. Houston, 10/23/11 (L)

### TWO 100-YARD RECEIVERS IN A GAME

**By Titans**—Justin Hunter (109 yards) and Kendall Wright (103 yards) at Oakland, 11/24/13 (W)

**By Opponents**—Michael Pittman Jr. (105 rec.) and Alec Pierce (100 rec.), vs. Indianapolis, 12/3/23 (L)

### **INDIVIDUAL DEFENSE**

### INTERCEPTION RETURNED FOR TOUCHDOWN

**By Titans**— Andrew Adams (76 yards) against Indianapolis, 10/23/22 (W)

**By Opponents**—Matt Milano (43 yards), at Buffalo, 9/19/22 (L)

### **FUMBLE RETURNED FOR TOUCHDOWN**

**By Titans**—Kevin Byard (30 yards) at Jacksonville, 10/10/21 (W)

**By Opponents**—Josh Allen (37 yards) at Jacksonville, 1/7/23 (L)

#### **SAFETY SCORED**

**By Titans**—Browns quarterback Baker Mayfield sacked in end zone by Cameron Wake, at Cleveland, 9/8/19 (W)

**By Opponents**—Ryan Tannehill sacked in end zone by Romeo Okwara vs. Detroit, 12/20/20 (W)

### THREE INTERCEPTIONS

**By Titans**—Kevin Byard (3) at Cleveland, 10/22/17 (W)

By Opponents—Glover Quin (3) at Houston, 11/28/10 (L)

#### **TWO INTERCEPTIONS**

By Titans—Kevin Byard (2) vs. Dallas, 12/29/22 (L)

**By Opponents**—Desmond King (2), vs. Houston, 11/21/21 (L)

#### THREE SACKS

**By Titans**—Jeffery Simmons (3.0) at L.A. Rams, 11/7/21 (W)

**By Opponents**—Myles Garrett (3.5), at Cleveland, 9/24/23 (L)

## POSTSEASON: THE LAST TIME THE TENNESSEE TITANS ...

### **GAMES WON (PLAYOFFS)**

# WON BY SCORING IN THE LAST TWO MINUTES OF REGULATION

**By Titans**—Gary Anderson 46-yard field goal with 0:29 remaining, at Baltimore, 1/3/04 (W)

By Opponents—Evan McPherson 52-yard field goal with 0:00 remaining, vs. Cincinnati, 1/22/22 (L)

### **WON OVERTIME GAME**

By Titans—Tennessee 34, vs. Pittsburgh 31, 1/11/03 (W)

**By Opponents**—at Buffalo 41, Houston 38, 1/3/93 (L)

### **WON BY 20 OR MORE POINTS**

By Titans/Oilers—Never Happened

**By Opponents**—at New England 35, Tennessee 14, 1/13/18 (L)

### **WON BY SHUTOUT**

By Titans/Oilers—Never Happened

By Opponents—Never Happened

## **TEAM SCORING (PLAYOFFS)**

### SCORED 50 POINTS

By Titans/Oilers—Never Happened

**By Opponents**—at Oakland 56, Houston 7, 12/21/69 (L)

### **SCORED 40 POINTS**

By Titans/Oilers—Never Happened

By Opponents—at Oakland 41, Tennessee 24, 1/19/03 (L)

### **SCORED 20 POINTS IN A QUARTER**

By Titans—Never in Titans era (since 1999)

By Oilers—21 points in second quarter, at Buffalo, 1/3/93 (L)

**By Opponents**—21 points in second quarter, at New England, 1/13/18 (L)

### SCORED 30 POINTS IN A HALF

By Titans/Oilers—Never Happened

**By Opponents**—35 points in second half, at Buffalo, 1/3/93 (L)

# SCORED TOUCHDOWNS ON OFFENSE DEFENSE AND SPECIAL TEAMS

By Titans/Oilers—Never Happened

By Opponents—Never Happened

# SCORED A TOUCHDOWN ON FIRST OFFENSIVE POSSESSION

**By Titans**—Anthony Firkser 12-yard pass from Ryan Tannehill, at New England, 1/4/20 (W)

**By Opponents**—Bethel Johnson 41-yard pass from Tom Brady, at New England, 1/10/04 (L)

## TEAM YARDAGE TOTALS (PLAYOFFS)

### **500 TOTAL NET YARDS**

By Titans/Oilers—Never Happened

**By Opponents**—at Baltimore (530 yards), 1/11/20 (W)

#### **400 TOTAL NET YARDS**

**By Titans**—vs. Pittsburgh (430 yards), 1/11/03

**By Opponents**—vs Baltimore (401 yards), 1/10/21 (L)

## POSTSEASON: THE LAST TIME THE TENNESSEE TITANS ...

### **TEAM DEFENSE (PLAYOFFS)**

### **HELD OPPONENT WITHOUT A TOUCHDOWN**

🗑 TennesseeTitans.com/Media

By Titans—Never in Titans era (since 1999)

By Oilers-Houston 10, at San Diego 3, 12/24/61 (W)

By Opponents—at San Diego 17, Tennessee 6, 1/6/08 (L)

#### HELD OPPONENT TO 200 OR FEWER NET YARDS OF OFFENSE

By Titans—vs. Baltimore (134 net yards), 1/7/01

By Opponents-vs. Buffalo (194 net yards), 1/8/00 (W)

#### HELD OPPONENT TO 50 OR FEWER YARDS **RUSHING**

By Titans—vs. Baltimore (50 yards), 1/10/09 (L) By Opponents-vs. Kansas City (39 yards),

### HELD OPPONENT TO 100 OR FEWER NET YARDS PASSING

By Titans-vs. Buffalo (97 net yards), 1/8/00 (W)

By Opponents—at Baltimore (83 net yards), 1/11/20 (W)

#### **SEVEN OR MORE SACKS BY TEAM**

By Titans/Oilers-vs. Cincinnati (9 sacks), 1/22/22 (L)

By Opponents—at New England (8 sacks), 1/13/18 (L)

## SPECIAL TEAMS (PLAYOFFS)

### KICKOFF RETURNED FOR TOUCHDOWN

By Titans-Derrick Mason (80 yards) at Jacksonville, 1/23/00 (W)

By Opponents—Never Happened

#### RETURNED OPENING KICKOFF FOR TOUCHDOWN

By Titans/Oilers-Never Happened

By Opponents—Never Happened

### **PUNT RETURNED FOR TOUCHDOWN**

By Titans/Oilers—Never Happened

By Opponents—Never Happened

#### FIELD GOAL BLOCKED

By Titans/Oilers—Never Happened

By Opponents-Richard Seymour at New England (Gary Anderson), 1/10/04 (L)

### FIELD GOAL BLOCKED, RETURNED FOR TD

By Titans/Oilers—Never Happened

By Opponents—Anthony Mitchell (90 yards) vs. Baltimore (Al Del Greco's FG blocked by Keith Washington), 1/7/01 (L)

#### **PUNT BLOCKED**

By Titans-Chris Coleman vs. Baltimore (Kyle Richardson, twice), 1/7/01 (L)

By Opponents-Jerry Olsavsky vs. Pittsburgh (Greg Montgomery), 12/31/89 (L)

#### PUNT BLOCKED AND RETURNED FOR TD

By Titans/Oilers—Never Happened

By Opponents—Never Happened

#### **FIVE FIELD GOALS**

By Titans/Oilers—Never Happened

By Opponents—Never Happened

### **FOUR FIELD GOALS**

By Titans—Al Del Greco at Indianapolis, 1/16/00 (W)

Opponents—Evan McPherson, Βv Cincinnati, 1/22/22 (L)

### **THREE FIELD GOALS**

By Titans-Al Del Greco (4) at Indianapolis, 1/16/00 (W)

By Opponents-Evan McPherson (4), vs. Cincinnati, 1/22/22 (L)

#### **MISSED PAT (KICK)**

By Titans/Oilers—Never Happened

By Opponents—David Treadwell (Wide Left) at Denver, 1/4/92 (L)

## TWO-POINT CONVERSIONS (PLAYOFFS)

#### **TWO-POINT CONVERSION MADE**

By Titans/Oilers—Never Happened

By Opponents-Plaxico Burress (pass from Hines Ward) vs. Pittsburgh, 1/11/03 (W)

#### **TWO-POINT CONVERSION FAILED**

By Titans-vs. Cincinnati (run failed), 1/22/22

By Opponents—at Baltimore (pass failed), 1/11/20 (W)

## INDIVIDUAL OFFENSIVE PERFORMANCES (PLAYOFFS)

#### **INDIVIDUAL WITH 200 SCRIMMAGE YARDS**

By Titans-Derrick Henry (202 yards) at Baltimore, 1/11/20 (W)

By Opponents—Never Happened

#### RUSHING TOUCHDOWN AND RECEIVING **TOUCHDOWN**

By Titans—Never in Titans era (since 1999)

By Oilers—Allen Pinkett at Cleveland, 12/24/88

By Opponents—James White at New England, 1/13/18 (L)

#### RUSHING TOUCHDOWN AND PASSING TOUCHDOWN

By Titans—Ryan Tannehill at Baltimore, 1/11/20 (W)

By Opponents-Patrick Mahomes at Kansas City, 1/19/20 (L)

## INDIVIDUAL RUSHING (PLAYOFFS)

#### **200 YARDS RUSHING**

By Titans/Oilers—Never Happened

By Opponents—Never Happened

#### **150 YARDS RUSHING**

By Titans-Derrick Henry (195 yards) at Baltimore, 1/11/20 (W)

By Opponents—Paul Lowe (165 yards) vs. Los Angeles Chargers, 1/1/61 (W)

### **100 YARDS RUSHING**

By Titans-Derrick Henry (195 yards) at Baltimore, 1/11/20 (W)

By Opponents—Lamar Jackson (136 yards), vs. Baltimore, 1/10/21 (L)

#### CONSECUTIVE 100-YARD RUSHING GAMES

By Titans—Derrick Henry at New England (182 yards), 1/4/20 (W), at Baltimore (195 yards), 1/11/20 (W)

#### 30 OR MORE CARRIES

By Titans-Derrick Henry (30) at Baltimore, 1/11/20 (W)

By Opponents—Never Happened

#### **RUSHING PLAY OF 80 OR MORE YARDS**

By Titans/Oilers—Never Happened

By Opponents—Never Happened

### **RUSHING PLAY OF 50 OR MORE YARDS**

By Titans-Derrick Henry (66 yards) at Baltimore, 1/11/20 (W)

By Opponents—Never Happened

### THREE TOUCHDOWNS RUSHING

By Titans/Oilers—Never Happened

By Opponents—Never Happened

### TWO TOUCHDOWNS RUSHING

By Titans-Steve McNair at Oakland, 1/19/03

By Opponents—Antowain Smith vs. Buffalo, 1/8/00 (W)

## INDIVIDUAL PASSING (PLAYOFFS)

### **400 YARDS PASSING**

By Titans/Oilers—Never Happened

By Opponents—Kurt Warner (414 yards) vs. St. Louis, 1/30/00 (L)

#### **300 YARDS PASSING**

By Titans-Steve McNair (338 yards) vs. Pittsburgh, 1/11/03 (W)

By Opponents-Joe Burrow (348 yards), vs. Cincinnati, 1/22/22 (L)

### **CONSECUTIVE 300-YARD PASSING GAMES** Playoffs:

By Titans/Oilers—Never Happened



## POSTSEASON: THE LAST TIME THE TENNESSEE TITANS ...

#### **FIVE TOUCHDOWN PASSES**

By Titans/Oilers—Never Happened

By Opponents-Daryle Lamonica (6) at Oakland, 12/21/69 (L)

#### **FOUR TOUCHDOWN PASSES**

By Titans—Never in Titans era (since 1999)

By Oilers—Warren Moon at Buffalo. 1/3/93 (L)

By Opponents—Frank Reich at Buffalo. 1/3/93

#### **50 OR MORE PASS ATTEMPTS**

By Titans—Never in Titans era (since 1999)

By Oilers-Warren Moon (50 att) at Buffalo,

By Opponents-Lamar Jackson (59 att), at Baltimore, 1/11/20 (W)

#### **40 OR MORE PASS ATTEMPTS**

By Titans—Kerry Collins (42 att) vs. Baltimore, 1/10/09 (L)

By Opponents-Lamar Jackson (59 att), at Baltimore, 1/11/20 (W)

#### 30 OR MORE COMPLETIONS

By Titans—Never in Titans era (since 1999)

By Oilers— Warren Moon (32 comp) vs. Kansas City, 1/16/94 (L)

By Opponents-Lamar Jackson (31 comp), at Baltimore, 1/11/20 (W)

#### NO SACKS ALLOWED

By Titans—at Baltimore, 1/3/04 (W)

By Opponents—at New England, 1/4/20 (W)

#### **COMPLETION OF 80 OR MORE YARDS**

By Titans/Oilers—Never Happened

By Opponents—Never Happened

### **COMPLETION OF 50 OR MORE YARDS**

By Titans—Never in Titans era (since 1999)

By Oilers- Dan Pastorini (71 yards) at New England, 12/31/78 (L)

By Opponents-Joe Burrow (57 yards), vs. Cincinnati, 1/22/22 (L)

## INDIVIDUAL RECEIVING (PLAYOFFS)

### 200 YARDS RECEIVING

By Titans/Oilers—Never Happened

By Opponents—Never Happened

#### **150 YARDS RECEIVING**

By Titans/Oilers—Never Happened

By Opponents—Isaac Bruce (162 yards) vs. St. Louis, 1/30/00 (L)

### **100 YARDS RECEIVING**

By Titans-A.J. Brown (142 yards) vs. Cincinnati, 1/22/22 (L)

By Opponents—Ja'Marr Chase (109 yards), vs. Cincinnati, 1/22/22 (L)

#### **CONSECUTIVE 100-YARD RECEIVING GAMES**

By Titans—Never in Titans era (since 1999)

By Oilers—Ernest Givins at Denver (111 yards), 1/4/92 (L), at Buffalo (117 yards), 1/3/93 (L)

#### **10 OR MORE RECEPTIONS**

By Titans—Justin Gage (11 rec.) vs. Baltimore, 1/10/09 (L)

By Opponents—Danny Amendola (11 rec.) at New England, 1/13/18 (L)

#### RECEPTION OF 80 OR MORE YARDS

By Titans/Oilers—Never Happened

By Opponents—Never Happened

#### **RECEPTION OF 50 OR MORE YARDS**

By Titans—Never in Titans era (since 1999)

By Oilers-Ken Burrough (71 yards) at New England, 12/31/78 (L)

By Opponents-Ja'Marr Chase (57 yards), vs. Cincinnati, 1/22/22 (L)

#### THREE TOUCHDOWN RECEPTIONS

By Titans/Oilers—Never Happened

By Opponents—Andre Reed at Buffalo, 1/3/93

#### **TWO TOUCHDOWN RECEPTIONS**

By Titans/Oilers—Corey Davis at New England, 1/13/18 (L)

By Opponents-Tyreek Hill, at Kansas City, 1/19/20 (L)

## **COMBINED OFFENSIVE** PERFORMANCES BY **TEAMMATES (PLAYOFFS)**

#### 100-YARD RUSHER AND 100-YARD RECEIVER **IN A GAME**

By Titans/Oilers—Never Happened

By Opponents—Lamar Jackson (136 rush.) and Marquise Brown (109 rec.), vs. Baltimore, 1/10/21 (L)

#### 100-YARD RUSHER, 100-YARD RECEIVER AND 300-YARD PASSER IN A GAME

By Titans/Oilers—Never Happened

By Opponents-Lamar Jackson (143 rush.), Lamar Jackson (365 pass.) and Marquis Brown (126 rec.), at Baltimore, 1/11/20 (W)

### 300-YARD PASSER AND 100-YARD RECEIVER IN **A GAME**

By Titans—Steve McNair (338 pass.) and Frank Wycheck (123 rec.) vs. Pittsburgh, 1/11/03 (W)

By Opponents-Joe Burrow (348 pass.) and Ja'Marr Chase (109 rec.), vs. Cincinnati, 1/22/22

#### 100-YARD RUSHER AND 300-YARD PASSER IN A GAME

By Titans/Oilers—Never Happened

By Opponents-Lamar Jackson (143 rush. and 365 pass.), at Baltimore, 1/11/20 (W)

#### **TWO 100-YARD RUSHERS IN A GAME**

By Titans/Oilers—Never Happened

By Opponents—Hewritt Dixon (144 yards) and Pete Banaszak (116 yards) at Oakland, 12/31/67

### TWO 100-YARD RECEIVERS IN A GAME

By Titans—Never in Titans era (since 1999)

By Oilers-Mike Barber (112 yards) and Ken Burrough (103 yards) at Miami, 12/24/78 (W)

By Opponents—Chris Chambers (121 yards) and Vincent Jackson (114 yards) at San Diego, 1/6/08 (L)

## INDIVIDUAL DEFENSE (PLAYOFFS)

### **INTERCEPTION RETURNED FOR TOUCHDOWN**

By Titans-Logan Ryan (9 yards) at New England, 1/4/20 (W)

By Opponents-Will Demps (56 yards), at Baltimore, 1/3/04 (W)

#### **FUMBLE RETURNED FOR TOUCHDOWN**

By Titans/Oilers—Never Happened

By Opponents—Never Happened

### **SAFETY SCORED**

By Titans—Josh Evans and Jason Fisk (sacked Mark Brunell), at Jacksonville, 1/23/00 (W)

By Opponents- Dan Pastorini ran out of the End Zone, at Miami, 12/24/78 (W)

#### **THREE INTERCEPTIONS**

By Titans—Never in Titans era (since 1999)

By Oilers—Vernon Perry (4\*) at San Diego, 12/29/79 (W)

By Opponents—Never Happened

### **TWO INTERCEPTIONS**

By Titans—Never in Titans era (since 1999)

By Oilers-Bubba McDowell vs. N.Y. Jets, 12/29/91 (W)

By Opponents-Johnny Robinson vs. Dallas Texans, 12/23/62 (L)

### **THREE SACKS**

By Titans—Jeffery Simmons vs. Cincinnati, 1/22/22 (L)

By Opponents-Willie McGinest at New England, 1/10/04 (L)

### LAST TIME IN A SEASON THE TITANS ...

#### **TEAM OFFENSE**

Ranked 1st in Overall Offense — 1990

Ranked 1st in Rushing Offense — 1967 (AFL)

 ${\bf Ranked~1st~in~Passing~Offense} - 1992$ 

#### **TEAM DEFENSE**

Ranked 1st in Overall Defense — 2000

Ranked 1st in Rushing Defense — 2022

Ranked 1st in Passing Defense — 2000

#### **GAMES WON (REGULAR SEASON)**

10 Wins — 2021 (12-5)

**11 Wins** — 2021 (12-5)

**12 Wins** — 2021 (12-5) **13 Wins** — 2008 (13-3)

#### ADVANCED IN PLAYOFFS

Wild Card Round — 2021

Divisional Round — 2021

Conference Championship — 2019

Super Bowl — 1999

#### **RUSHING**

**1,000 Yards** — **Derrick Henry** (1,538), 2022

**1,500 Yards** — Derrick Henry (1,538), 2022 **2,000 Yards** — Derrick Henry (2,027), 2020

**300 Attempts — Derrick Henry** (349), 2022

400 Attempts — Eddie George (403), 2000

10 Touchdowns — Derrick Henry (13), 2022

15 Touchdowns — Derrick Henry (17), 2020

#### **PASSING**

3,000 Yards — Ryan Tannehill (3,734), 2021

3,500 Yards — Ryan Tannehill (3,734), 2021

**4,000 Yards** — Warren Moon (4,690), 1991

**400** Attempts — Ryan Tannehill (531), 2021 **500** Attempts — Ryan Tannehill (531), 2021

600 Attempts — Warren Moon (655), 1991

20 Touchdowns — Ryan Tannehill (21), 2021

30 Touchdowns — Ryan Tannehill (33), 2020

90.0 Passer Rating — Ryan Tannehill (94.6), 2022

100.0 Passer Rating — Ryan Tannehill (106.5), 2020

#### **RECEIVING**

80 Receptions — Delanie Walker (94), 2015

90 Receptions — Delanie Walker (94), 2015

100 Receptions — Haywood Jeffires (100), 1991

**1,000 Yards** — A.J. Brown (1,075), 2020

**1,500 Yards** — Charlie Hennigan (1,546), 1964

**10 Touchdowns** — A.J. Brown (11), 2020

15 Touchdowns — Bill Groman (17), 1961

#### **SCORING**

100 Points — Randy Bullock (120), 2021

110 Points — Randy Bullock (120), 2021

120 Points — Randy Bullock (120), 2021

130 Points — Ryan Succop (136), 2017

30 Field Goals — Ryan Succop (35), 2017 35 Field Goals — Ryan Succop (35), 2017

10 Touchdowns — Derrick Henry (13), 2022

15 Touchdowns — Derrick Henry (17), 2020

#### **DEFENSE**

7 Interceptions — Kevin Byard (8), 2017

8 Interceptions — Kevin Byard (8), 2017

9 Interceptions — Mike Reinfeldt (12), 1979

10 Interceptions — Mike Reinfeldt (12), 1979

10 Sacks — Harold Landry III (12), 2021 12 Sacks — Harold Landry III (12), 2021 14 Sacks — Jevon Kearse (14.5), 1999

150 Tackles — Wesley Woodyard (172), 2017

175 Tackles — Keith Bulluck (180), 2002

200 Tackles — Gregg Bingham (212), 1980

## TITANS RECORDS AT A GLANCE

Team record holders in major statistical categories

#### **SCORING**

Points (Game) — 30 by Billy Cannon (5 TDs) at N.Y. Titans, 12/10/61

Points (Season) — 136 by Al Del Greco, 1998; by Ryan Succop, 2017

**Points (Career)** — 1,060 by Al Del Greco, 1991-00

Touchdowns (Game) — 5 by Billy Cannon at N.Y. Titans, 12/10/61

Touchdowns (Season) — 19 by Earl Campbell, 1979

Touchdowns (Career) — 89 by Derrick Henry, 2016-23

Field Goals (Game) — 8 by Rob Bironas at Hou., 10/21/07

Field Goals (Season) — 36 by Al Del Greco, 1998

Field Goals (Career) — 246 by Al Del Greco, 1991-00

#### **RUSHING**

Rushing Yards (Game) — 250 by Derrick Henry at Hou., 1/3/21

Rushing Yards (Season) — 2,027 by Derrick Henry, 2020

Rushing Yards (Career) — 10,009 by Eddie George, 1996-03

Rushing Touchdowns (Game) — 4 by Earl Campbell vs. Mia., 11/20/78; Lorenzo White vs. Cle., 12/9/90; Derrick Henry vs. Jax, 12/6/18

Rushing Touchdowns (Season) — 19 by Earl Campbell, 1979

Rushing Touchdowns (Career) — 86 by Derrick Henry, 2016-23

#### **PASSING**

Passing Yards (Game) — 527 by Warren Moon at K.C., 12/16/90

Passing Yards (Season) — 4,690 by Warren Moon, 1991

Passing Yards (Career) — 33,685 by Warren Moon, 1984-93

Passing Touchdowns (Game) — 7 by George Blanda vs. N.Y. Titans, 11/19/61

Passing Touchdowns (Season) — 36 by George Blanda, 1961

Passing Touchdowns (Career) — 196 by Warren Moon, 1984-93

Passer Rating (Game) — 158.3 by Chris Chandler at Cin., 9/24/95

Passer Rating (Season) — 117.5 by Ryan Tannehill, 2019 Passer Rating (Career) — 98.0 by Ryan Tannehill, 2019-23

### **RECEIVING**

Receptions (Game) — 13 (three times, last by Drew Bennett at Oak., (12/19/04)

Receptions (Season) — 101 by Charlie Hennigan, 1964

Receptions (Career) — 542 by Ernest Givins, 1986-94

Receiving Yards (Game) — 272 by Charlie Hennigan at Bos., 10/13/61

Receiving Yards (Season) — 1,746 by Charlie Hennigan, 1961

Receiving Yards (Career) — 7,935 by Ernest Givins, 1986-94 Receiving Touchdowns (Game) — 3 (18 times, last by DeAndre

Hopkins vs. Atl., 10/29/23)

Receiving Touchdowns (Season) — 17 by Bill Groman, 1961

Receiving Touchdowns (Career) — 51 by Charlie Hennigan, 1960-66

## **PUNTING**

Punts (Game) — 11 (twice by Rich Camarillo, last at Pit., 12/3/95)

Punts (Season) — 96 by Rich Camarillo, 1994

Punts (Career) — 923 by Brett Kern, 2009-21

### **PUNT RETURNS**

Punt Return Yards (Game) — 160 by Darius Reynaud vs. Jax., 12/30/12

Punt Return Average (Season) — 15.4 by Billy Johnson, 1977

Punt Return Average (Career) — 13.2 by Billy Johnson, 1974-80

### **KICKOFF RETURNS**

Kickoff Return Yards (Game) — 240 by Bobby Jancik at Oak.,

Kickoff Return Average (Season) — 31.7 by Darius Jennings, 2018 Kickoff Return Average (Career) — 26.5 by Bobby Jancik, 1962-67

### **INTERCEPTIONS**

Interceptions (Game) — 3 (nine times, last by Kevin Byard at Cle., 10/22/17)

Interceptions (Season) — 12 by Freddy Glick, 1963; by Mike Reinfeldt, 1979

Interceptions (Career) — 45 by Jim Norton, 1960-68

### **SACKS**

Sacks (Game) — 4 (five times, last by William Fuller vs. Pit., 11/28/93)

Sacks (Season) — 17 by Elvin Bethea, 1973

Sacks (Career) — 105 by Elvin Bethea, 1968-83

|   | TENNESSEE TITANS 2023 PARTICIPATION CHART |             |              |             |              |              |              |              |              |               |              |             |               |              |              |               |              |       |            |          |
|---|---|-------------|--------------|-------------|--------------|--------------|--------------|--------------|--------------|---------------|--------------|-------------|---------------|--------------|--------------|---------------|--------------|-------|------------|----------|
| Player                                  | 9/10<br>@NO                               | 9/17<br>LAC | 9/24<br>@Cle | 10/1<br>Cin | 10/8<br>@Ind | 10/15<br>Bal | 10/29<br>Atl | 11/2<br>@Pit | 11/12<br>@TB | 11/19<br>@Jax | 11/26<br>Car | 12/3<br>Ind | 12/11<br>@Mia | 12/17<br>Hou | 12/24<br>Sea | 12/31<br>@Hou | 1/6-7<br>Jax | Seaso | on Totals  | P IA     |
| Al-Shaair, Azeez                        | LB  | LB          | LB           | LB          | LB           | LB           | LB           | LB           | LB           | LB            | LB           | ILB         | © IVII C      | 1100         | Oca          | eriou         | Jux          |       | 2 0        | 0        |
| Autry, Denico                           | DL  | DL          | P<br>P       | DL          | DL           | DL           | DL<br>P      | DL           | DL<br>P      | P<br>P        | DL<br>P      | DL          |               |              |              |               |              |       | 0 0        | 0        |
| Avery, Tre<br>Blacklock, Ross           | IA<br>X                                   | P<br>X      | X            | P<br>X      | P<br>X       | P<br>X       | X            | P<br>X       | X            | PS            | P            | P<br>PS     |               |              |              |               |              |       | 0 0        | 1        |
| Brewer, Aaron                           | С   | С           | С            | С           | С            | С            | С            | С            | С            | С             | С            | С           |               |              |              |               |              | 12 1  | 2 0        | 0        |
| Brown, Mike                             | P<br>IR                                   | Р           | P<br>IR      | IR<br>IR    | IR           | IR<br>IR     | IR           | IR<br>IR     | IR<br>IR     | P<br>IR       | P            | Р           |               |              |              |               |              |       | 0 0        | 0        |
| Brown, Shakel<br>Brunskill, Daniel      | RG  | IR<br>RG    | RG           | RG          | IR<br>RG     | RG           | IR<br>RG     | RG           | IA           | RG            | IR<br>RG     | IR<br>RG    |               |              |              |               |              |       | 1 0        | 1        |
| Burks, Treylon                          | WR  | WR          | WR           | IA          | IA           | IA           | WR           | WR           | IA           | IA            | IA           | Р           |               |              |              |               |              |       | 5 0        | 6        |
| Byard, Kevin Campbell, Chance           | S<br>PS                                   | S<br>PS     | S<br>P       | S<br>P      | S<br>P       | S<br>P       | X            | X<br>PS      | DNP          | X<br>IR       | X<br>IR      | X<br>IR     |               |              |              |               |              |       | 5 <u>0</u> | 0        |
| Carrier, Shyheim                        | PS  | PS          | PS           | P           | PS           | P            | X            | PS           | PS           | PS            | PS           | PS          |               |              |              |               |              |       | 0          | 0        |
| Chestnut, Julius                        | Р   | Р           | Р            | IR          | IR           | IR           | IR           | IR           | IR           | IR            | IR           | IR          |               |              |              |               |              |       | 0 0        | 0        |
| Cox, Morgan<br>Cruikshank, Dane         | P<br>X                                    | P<br>X      | P<br>X       | P<br>PS     | P<br>P       | P<br>P       | P<br>PS      | P<br>PS      | P<br>X       | P<br>X        | P<br>X       | P<br>X      |               |              |              |               |              |       | 0 0        | 0        |
| Davidson, Marlon                        | X   | X           | X            | X           | X            | X            | PS           | PS           | PS           | PS            | PS           | PS          |               |              |              |               |              |       | 0 0        | 0        |
| Dillard, Andre                          | LT  | LT          | LT           | LT          | LT           | LT           | Р            | LT           | LT           | IA            | Р            | P           |               |              |              |               |              |       | 3 0        | 1        |
| Dowell, Colton<br>Duncan, Jaelyn        | IA<br>IA                                  | IA<br>P     | IA<br>IA     | P<br>IA     | P<br>IA      | P<br>IA      | IA<br>IA     | IA<br>P      | IA<br>P      | P<br>P        | P<br>LT      | P<br>LT     |               |              |              |               |              |       | 0 0 2 0    | 6<br>6   |
| Dwumfour, Michael                       | PS  | PS          | X            | X           | X            | X            | X            | X            | X            | ×             | X            | X           |               |              |              |               |              |       | 0 0        | 0        |
| Edmunds, Terrell                        | X   | X           | X            | X           | X            | X            | Р            | S            | Р            | Р             | IA           | IA          |               |              |              |               |              | 4     |            | 2        |
| Farley, Caleb<br>Folk, Nick             | PUP<br>P                                  | PUP<br>P    | PUP<br>P     | PUP<br>P    | PUP<br>P     | PUP<br>P     | PUP<br>P     | PUP<br>P     | PUP<br>P     | PUP<br>P      | PUP<br>P     | PUP<br>P    |               |              |              |               |              |       | 0 0        | 0        |
| Fulton, Kristian                        | СВ  | ΙA          | СВ           | СВ          | CB           | СВ           | СВ           | СВ           | СВ           | СВ            | СВ           | СВ          |               |              |              |               |              |       | 1 0        | 1        |
| Garror, Eric                            | PS  | Р           | PS           | PS          | PS           | PS           | DB           | Р            | Р            | Р             | Р            | Р           |               |              |              |               |              | 7     | ·          | 0        |
| Gibbens, Jack<br>Gifford, Luke          | LB<br>P                                   | LB<br>P     | LB<br>OLB    | LB<br>IA    | LB<br>IA     | LB<br>IA     | LB<br>P      | LB<br>P      | LB<br>P      | P<br>P        | LB<br>P      | LB<br>P     |               |              |              |               |              | 12 1  |            | 0        |
| Gipson, Trevis                          | Р   | ΙA          | IA           | Р           | Р            | Р            | Р            | Р            | Р            | IA            | IA           | IA          |               |              |              |               |              | 7 (   | 0 0        | 5        |
| Gowan, Tay                              | X   | X           | X            | X           | X            | PS           | PS           | PS           | PS           | PS            | PS           | PS          |               |              |              |               |              |       | 0          | 0        |
| Harrison, Tre'Shaun<br>Haskins, Hassan  | PS<br>EX                                  | PS<br>EX    | PS<br>IR     | PS<br>IR    | PS<br>IR     | PS<br>IR     | PS<br>IR     | PS<br>IR     | PS<br>IR     | PS<br>IR      | PS<br>IR     | PS<br>IR    |               | -            |              |               |              |       | 0 0        | 0        |
| Henry, Derrick                          | RB  | RB          | RB           | RB          | RB           | RB           | RB           | RB           | RB           | RB            | RB           | RB          |               |              |              |               |              |       | 2 0        | 0        |
| Hooker, Amani                           | S   | IA          | S            | S           | S            | S            | S            | S            | S            | S<br>WR       | S<br>WR      | S           |               |              |              |               |              |       | 1 0        | 1        |
| Hopkins, DeAndre<br>Hubbard, Chris      | WR<br>RT                                  | WR<br>RT    | WR<br>RT     | WR<br>RT    | WR<br>RT     | WR<br>RT     | WR<br>RT     | WR<br>IA     | WR<br>RT     | RT            | WR<br>IR     | WR<br>IR    |               |              |              |               |              |       | 2 0        | 0<br>1   |
| Jackson, Kearis                         | Р   | Р           | IR           | IR          | IR           | IR           | IR           | IR           | IR           | IR            | IR           | IR          |               |              |              |               |              | 2 (   | 0 0        | 0        |
| Jackson, Matthew                        | P   | P           | P<br>P       | Р           | P<br>P       | P<br>P       | P<br>P       | Р            | P<br>P       | X             | PS           | PS<br>P     |               |              |              |               |              |       | 0          | 0        |
| Johnson, Jaleel<br>Jones, Joe           | X   | X           | Х            | PS<br>X     | X            | X            | P            | IA<br>PS     | PS           | P             | X<br>P       | P           |               |              |              |               |              |       | 0 0        | 1        |
| Jones, Naquan                           | Р   | Р           | Р            | Р           | Р            | NT           | Р            | Р            | Х            | X             | Х            | Χ           |               |              |              |               |              | 8 .   |            | 0        |
| Kendall, Anthony<br>Key, Arden          | P<br>P                                    | P<br>P      | P<br>OLB     | P<br>P      | P<br>P       | P<br>P       | P<br>OLB     | P<br>OLB     | P<br>P       | P<br>OLB      | P<br>P       | P<br>OLB    |               |              |              |               |              |       | 0 0        | 0        |
| Key, Arden<br>Kinsey, Mason             | PS  | PS          | P            | P           | PS           | PS           | PS           | PS           | PS           | PS            | PS           | PS          |               |              |              |               |              |       | 0          | 0        |
| Landry III, Harold                      | OLB                                       | OLB         | Р            | OLB         | OLB          | OLB          | Р            | Р            | OLB          | OLB           | OLB          | Р           |               |              |              |               |              |       | 3 0        | 0        |
| Levin, Corey<br>Levis, Will             | DNP<br>IA                                 | P<br>IA     | P<br>IA      | P<br>IA     | P<br>IA      | P<br>IA      | P<br>QB      | P<br>QB      | P<br>QB      | P<br>QB       | P<br>QB      | P<br>QB     |               |              |              |               |              |       | 0 1        | <u>0</u> |
| Mack, Alizé                             | IR  | X           | X            | X           | X            | X            | Х            | Х            | X            | X             | X            | Х           |               |              |              |               |              |       | 0          | 0        |
| Marsh, Armani                           | PS  | PS          | PS           | PS          | PS           | X            | X            | X            | X            | X             | X            | X           |               |              |              |               |              |       | 0          | 0        |
| McCreary, Roger<br>McLendon Jr., TK     | P<br>PS                                   | CB<br>PS    | P<br>PS      | CB<br>PS    | CB<br>PS     | CB<br>PS     | IA<br>PS     | IA<br>PS     | CB<br>P      | CB<br>P       | P<br>DE      | CB<br>P     |               |              |              |               |              | 10 7  | -          | 2        |
| Molden, Elijah                          | P   | S           | P            | IA          | P            | IA           | S            | DB           | S            | DB            | P            | P           |               |              |              |               |              |       | 5 0        | 2        |
| Moore, Chris                            | Р   | Р           | Р            | WR          | WR           | WR           | Р            | Р            | Р            | Р             | WR           | WR          |               |              |              |               |              |       | 5 0        | 0        |
| Murphy, Caleb<br>Murphy-Bunting, Sean   | IA<br>CB                                  | IA<br>CB    | IA<br>CB     | P<br>CB     | IA<br>CB     | IA<br>CB     | IA<br>CB     | IA<br>CB     | IA<br>IA     | IA<br>IA      | IA<br>CB     | IA<br>CB    |               |              |              |               |              |       | 0 0        | 11<br>2  |
| Murray, Justin                          | Р   | PS          | P            | P           | P            | X            | Х            | Х            | X            | X             | X            | Х           |               |              |              |               |              |       | 0          | 0        |
| Newman, Xavier                          | DNP                                       | LG          | P            | P           | X            | X            | X            | X            | X            | X             | X            | X           |               |              |              |               |              | 3     | 1          | 0        |
| Odukoya, Thomas<br>Ojukwu, John         | PS<br>PS                                  | PS<br>PS    | PS<br>PS     | PS<br>PS    | PS<br>PS     | PS<br>PS     | PS<br>PS     | PS<br>PS     | PS<br>PS     | PS<br>PS      | PS<br>PS     | PS<br>PS    |               |              |              |               |              |       | 0 0        | 0        |
| Okonkwo, Chig                           | TE  | TE          | TE           | Р           | TE           | Р            | TE           | TE           | TE           | Р             | Р            | TE          |               |              |              |               |              | 12 8  | 3 0        | 0        |
| Patrick, Jacques Peevv. Javden          | X   | PS<br>P     | PS<br>PS     | PS          | PS<br>PS     | PS           | X            | X            | X            | X             | X            | X           |               |              |              |               |              |       | 0 0        | 0        |
| Peevy, Jayden<br>Peko, Kyle             | IA<br>DT                                  | DT          | DT           | PS<br>P     | DT           | X<br>DE      | X<br>DT      | X<br>DT      | X<br>DT      | X<br>DT       | X<br>P       | X<br>P      |               |              |              |               |              |       | 0 0        | 1<br>0   |
| Petit-Frere, Nicholas                   | SUS                                       | SUS         | SUS          | SUS         | EX           | Р            | LT           | RT           | IR           | IR            | IR           | IR          |               |              |              |               |              | 3 2   | 2 0        | 0        |
| Philips, Kyle                           | IR<br>PS                                  | IR          | IR           | IR<br>P     | P<br>P       | P<br>P       | P<br>P       | P<br>P       | P<br>P       | P<br>P        | P<br>P       | IA<br>P     |               |              |              |               |              |       | 0 0        | 1        |
| Rader, Kevin Radunz, Dillon             | IA  | PS<br>P     | PS<br>LG     | LG          | <u>Р</u>     | P            | P            | P            | RG           | LT            | RT           | RT          |               |              |              |               |              |       | 6 0        | <u>0</u> |
| Reese IV, Otis                          | Р   | Р           | X            | PS          | PS           | PS           | PS           | PS           | IR           | PS            | PS           | PS          |               |              |              |               |              | 2 (   | 0 0        | 0        |
| Rice, Monty<br>Roos, Jordan             | P<br>PS                                   | P<br>X      | P<br>X       | P<br>X      | P<br>X       | P<br>X       | P<br>X       | P<br>X       | P<br>X       | P<br>X        | P<br>X       | P<br>X      |               |              |              |               |              |       | 0 0        | 0        |
| Roos, Jordan<br>Rupcich, Andrew         | PS<br>PS                                  | PS          | PS           | PS          | PS           | PS           | PS           | PS           | P            | P             | PS           | PS          |               |              |              |               |              |       | 0          | 0        |
| Rush, Thomas                            | PS  | PS          | PS           | PS          | PS           | PS           | PS           | PS           | PS           | PS            | PS           | PS          |               |              |              |               |              | 0 (   | 0          | 0        |
| Shelvin, Tyler<br>Simmons, Jeffery      | IR<br>DT                                  | X<br>DT     | X<br>DT      | X<br>DT     | X<br>DT      | X<br>DT      | X<br>DT      | X<br>DT      | X<br>DT      | X<br>DT       | X<br>DT      | X<br>DT     |               |              |              |               |              |       | 0 0 2      | 0        |
| Simmons, Lachavious                     | Х   | X           | Х            | Х           | X            | X            | Х            | Х            | PS           | PS            | PS           | PS          |               |              |              |               |              |       | 0 0        | 0        |
| Skoronski, Peter                        | LG  | IA          | IA           | IA          | LG           | LG           | LG           | LG           | LG           | LG            | LG           | LG          |               |              |              |               |              |       | 9 0        | 3        |
| Smith, Shi<br>Spears, Tyjae             | X<br>P                                    | X<br>P      | X<br>P       | PS<br>P     | PS<br>P      | PS<br>P      | PS<br>P      | PS<br>P      | PS<br>P      | PS<br>P       | PS<br>P      | PS<br>P     |               |              |              |               |              |       | 0 0        | 0        |
| Stallworth, Taylor                      | X   | X           | X            | X           | X            | P            | IR           | IR           | IR           | X             | Χ            | X           |               |              |              |               |              | 1 (   | 0          | 0        |
| Stonehouse, Ryan                        | Р   | Р           | Р            | Р           | Р            | Р            | Р            | Р            | Р            | Р             | Р            | Р           |               |              |              |               |              | 12 (  | 0 0        | 0        |
| Tannehill, Ryan<br>Tart, Teair          | QB<br>NT                                  | QB<br>NT    | QB<br>NT     | QB<br>NT    | QB<br>IA     | QB<br>IA     | IA<br>P      | IA<br>P      | IA<br>NT     | DNP<br>NT     | DNP<br>NT    | P<br>NT     |               |              |              |               |              |       | 3 2<br>3 0 | 3        |
| Thompson, Josh                          | X   | X           | X            | X           | X            | X            | X            | X            | PS           | PS            | PS           | PS          |               |              |              |               |              |       | 0          | 0        |
| Throckmorton, Calvin                    | X   | X           | X            | X           | X            | X            | X            | X            | X            | IA            | Р            | Р           |               |              |              |               |              | 2 (   | 0          | 1        |
| Vildor, Kindle<br>Wallace, K'Von        | P<br>X                                    | DNP<br>X    | IA<br>X      | DNP<br>X    | P<br>X       | X            | X<br>P       | X<br>P       | X<br>P       | X<br>S        | X<br>S       | X<br>S      |               |              |              |               |              |       | 2 3 0      | 1        |
| Ward, Jonathan                          | X   | X           | X            | X           | X            | X            | P            | P            | P            | X             | PS           | PS          |               |              |              |               |              |       | 0 0        | 0        |
| Weaver, Rashad                          | Р   | Р           | Р            | Р           | Р            | Р            | IA           | Р            | IA           | Р             | Р            | Р           |               |              |              |               |              | 10 (  | 0 0        | 2        |
| Wesco, Trevon<br>Westbrook-Ikhine, Nick | TE<br>P                                   | P<br>WR     | TE<br>P      | TE<br>WR    | P<br>WR      | TE<br>WR     | TE<br>P      | P<br>P       | TE<br>P      | TE<br>WR      | TE<br>WR     | P<br>WR     |               |              |              |               |              |       | 3 0<br>7 0 | 0        |
| Whyle, Josh                             | P   | P           | P            | WR<br>P     | TE           | P            | IA           | P            | TE           | TE            | P            | P           |               |              |              |               |              |       | 3 0        | 1        |
| Willis, Malik                           | DNP                                       | DNP         | P            | DNP         | DNP          | Р            | Р            | DNP          | DNP          | IA            | IA           | IA          |               |              |              |               |              | 3 (   | 0 6        | 3        |
| York, Cade                              | PS  | PS          | PS           | PS          | PS           | PS           | PS           | PS           | X            | X             | X            | X           |               | I            |              |               |              | 0 (   | 0          | 0        |



## 2023 TENNESSEE TITANS TRANSACTIONS

#### January 2

Placed on injured reserve - DB ANDREW ADAMS

Signed - S MIKE BROWN from the Cleveland Browns practice squad

Signed to the practice squad - DB NATE MEADORS

#### January 3

Signed to the practice squad – DT CURTIS BROOKS, CB SHYHEIM CARTER, OLB SAM OKUAYINONU

#### January 9

Relieved of their duties – offensive line coach KEITH CARTER, offensive coordinator TODD DOWNING, offensive skills assistant ERIK FRAZIER and secondary coach ANTHONY MIDGET

#### January 10

Signed to future contracts – DT CURTIS BROOKS, CB SHYHEIM CARTER, OL ZACK JOHNSON, WR MASON KINSEY, OLB ZACH McCLOUD, TE THOMAS ODUKOYA, OLB SAM OKUAYINONU, DT JAYDEN PEEVY, WR REGGIE ROBERSON JR., OL ANDREW RUPCICH, K CALEB SHUDAK

#### January 12

Signed to a future contract - TE JUSTIN RIGG

#### January 17

Signed to a future contract - OL JOHN LEGLUE

#### January 18

Hired - RAN CARTHON as the franchise's 14th general manager

#### January 23

Signed to a future contract - NT TYLER SHELVIN

#### February 7

Elevated to offensive coordinator - TIM KELLY

Elevated to offensive line coach - JASON HOUGHTALING

Hired as passing game coordinator/quarterbacks coach - CHARLES LONDON

Hired as defensive pass game coordinator/cornerbacks coach - CHRIS HARRIS

Hired as defensive quality control coach - JUSTIN HAMILTON

Hired as defensive quality control coach – LORI LOCUST

Moved to tight ends coach - TONY DEWS

Moved to pass game analyst – PAT O'HARA

Moved to run game analyst – LUKE STECKEL

#### Echruary 21

Elevated to assistant director of sports performance – BRIAN BELL

Elevated to assistant head coach - defense/defensive line coach - TERRELL WILLIAMS

Elevated to director of football administration – JOHN STREICHER

Hired as run game coordinator/running backs coach – JUSTIN OUTTEN

#### February 22

Terminated vested veterans – K RANDY BULLOCK, WR ROBERT WOODS

Terminated vested veterans failed physical – LB ZACH CUNNINGHAM, T TAYLOR

#### LEWAN

<u>March 10</u>
Terminated vested veteran failed physical – C BEN JONES

#### March 16

Terminated vested veteran – OLB BUD DUPREE

Signed as exclusive rights free agent - DT NAQUAN JONES

Signed as free agent – WR NICK WESTBROOK-IKHINE

#### March 20

Signed as unrestricted free agents – LB AZEEZ AL-SHAAIR, OL DANIEL BRUNSKILL, T ANDRE DILLARD, LB LUKE GIFFORD, OLB ARDEN KEY

#### March 21

Signed as unrestricted free agent – CB SEAN MURPHY-BUNTING

Hired as offensive line assistant - MATT JONES

Hired as special teams assistant - ANTHONY LEVINE

Hired as special teams assistant –  $TOM\ QUINN$ 

#### March 31

Signed as unrestricted free agents - C/G COREY LEVIN, TE TREVON WESCO

#### April 4

Signed as restricted free agent – G/C AARON BREWER

#### April 17

Signed as unrestricted free agent –  $\mbox{\bf LB}$   $\mbox{\bf BEN}$   $\mbox{\bf NIEMANN}$ 

### April 19

Signed as unrestricted free agent – WR CHRIS MOORE

#### April 2

Drafted - OL PETER SKORONSKI (first round, 11th overall)

#### April 28

Traded - a 2023 second-round pick (41st overall), a 2023 third-round pick (72nd overall) and a 2024 third-round pick to the Arizona Cardinals for their 2023 second-round pick (33rd overall) and their 2023 third-round pick (81st overall)

Drafted - QB WILL LEVIS (second round, 33rd overall), RB TYJAE SPEARS (third

round, 81st overall)

#### April 29

Drafted – TE JOSH WHYLE (fifth round, 147th overall), OL JAELYN DUNCAN (sixth round, 186th overall), WR COLTON DOWELL (seventh round, 228th overall)

**Page 114** 

#### <u>May 12</u>

Signed - fifth-round choice TE JOSH WHYLE, sixth-round choice OL JAELYN DUNCAN and seventh-round choice WR COLTON DOWELL

Signed undrafted free agents – DT SHAKEL BROWN, WR JACOB COPELAND, WR TRE'SHAUN HARRISON, S MATTHEW HARRISON, CB STEVEN JONES JR., S TYREQUE JONES, CB ANTHONY KENDALL, RB CHUCK McCLELLAND, DE TK MCLENDON JR., OLB CALEB MURPHY, T JOHN OJUKWU, LB OTIS REESE IV, OLB THOMAS RUSH and K TREY WOLFF

#### May 15

Signed free agents – DB ALONZO DAVIS, C JAMES EMPEY, DB ERIC GARROR, WR GAVIN HOLMES, WR KEARIS JACKSON and DB ARMANI MARSH

#### May 18

Signed as free agent – TE ALIZÉ MACK

#### May 25

Signed - third-round choice RB TYJAE SPEARS

#### May 3

Signed - first-round choice OL PETER SKORONSKI

Signed as free agent - DT JALEEL JOHNSON

#### June 5

Signed as restricted free agent - NT TEAIR TART

#### July 20

Waived - RB CHUCK McCLELLAND

#### July 23

Signed-second-round choice QB WILL LEVIS

Declared physically unable to perform – CB CALEB FARLEY, OL DILLON RADUNZ

Declared non-football illness - DB JOSH THOMPSON

#### July 24

Signed as free agent - WR DeANDRE HOPKINS

#### July 26

Waived - DT CURTIS BROOKS

Signed as free agent – S A.J. MOORE JR.

#### July 28

Waived - C JAMES EMPEY

Signed as free agent - OL CHRIS HUBBARD

#### August 2

Waived - WR JACOB COPELAND

Signed as free agent - C/G JIMMY MURRAY

#### August 3

Terminated vested veteran – OL JAMARCO JONES

### August 5

Signed as free agent - OL JUSTIN MURRAY

### August 14

Passed physical – DB JOSH THOMPSON

Placed on injured reserve - DT SHAKEL BROWN

Waived - CB CHRIS JACKSON

Signed as free agents - RB JACQUES PATRICK, DT KYLE PEKO

#### August 16

Waived - OLB ZACH McCLOUD

Signed as free agent – DT MICHAEL DWUMFOUR

### August 20

Terminated vested veteran – S A.J. MOORE JR.

# August 21 Signed as f

Signed as free agent – DT TREVON COLEY

## August 22

Waived – K CALEB SHUDAK, K TREY WOLFF

Signed as free agent – K MICHAEL BADGLEY

#### August 27

Terminated vested veteran – K MICHAEL BADGLEY

 $\label{eq:waived-db} \mbox{Waived} - \mbox{DB ALONZO DAVIS, WR GAVIN HOLMES, OL ZACK JOHNSON, C/G JIMMY MURRAY, TE JUSTIN RIGG$ 

#### August 28

Waived injured – TE ALIZÉ MACK, DB JOSH THOMPSON, RB JONATHAN WARD

Passed physical - OL DILLON RADUNZ

Placed on injured reserve - RB HASSAN HASKINS

#### August 29

Terminated vested veterans – DT TREVON COLEY, DT JALEEL JOHNSON, LB BEN NIEMANN, DT KYLE PEKO, TE KEVIN RADER, G JORDAN ROOS

Waived - LB CHANCE CAMPBELL, CB SHYHEIM CARTER, DT MICHAEL



### 2023 TENNESSEE TITANS TRANSACTIONS

DWUMFOUR, DB ERIC GARROR, WR TRE'SHAUN HARRISON, CB STEVEN JONES JR., S TYREQUE JONES, WR MASON KINSEY, OL JOHN LEGLUE, DB ARMANI MARSH, DE TK MCLENDON JR., WR RACEY McMATH, TE THOMAS ODUKOYA, T JOHN OJUKWU, OLB SAM OKUAYINONU, RB JACQUES PATRICK, WR REGGIE ROBERSON JR., OL ANDREW RUPCICH, OLB THOMAS RUSH

Waived injured - NT TYLER SHELVIN

Placed on reserve/physically unable to perform - CB CALEB FARLEY

Placed on Commissioner exempt list - RB HASSAN HASKINS

Placed on reserve/suspended by Commissioner – OL NICHOLAS PETIT-FRERE

Traded – a 2025 seventh-round pick to the New England Patriots for K NICK FOLK

#### August 30

Claimed - CB KINDLE VILDOR off waivers from the Chicago Bears

Terminated vested veteran - C/G COREY LEVIN

Signed to the practice squad – LB CHANCE CAMPBELL, CB SHYHEIM CARTER, DT MICHAEL DWUMFOUR, DB ERIC GARROR, WR TRE'SHAUN HARRISON, WR MASON KINSEY, DB ARMANI MARSH, DE TK MCLENDON JR., TE THOMAS ODUKOYA, T JOHN OJUKWU, OLB SAM OKUAYINONU, DT KYLE PEKO, TE KEVIN RADER, G JORDAN ROOS, OL ANDREW RUPCICH, OLB THOMAS RUSH

Waived with an injury settlement - DB JOSH THOMPSON, RB JONATHAN WARD

#### August 31

Placed on injured reserve - WR KYLE PHILIPS

Terminated vested veteran – OL JUSTIN MURRAY

Signed as free agents - C/G COREY LEVIN, OLB TREVIS GIPSON

Released from the practice squad – OLB SAM OKUAYINONU

Signed to the practice squad – K CADE YORK

#### September 4

Waived with an injury settlement - TE ALIZÉ MACK

#### September 7

Waived with an injury settlement - NT TYLER SHELVIN

#### Sentember 9

Activated from the practice squad to the active roster standard elevation – **OL JUSTIN MURRAY**, **DT KYLE PEKO** 

## September 14

Released from the practice squad - G JORDAN ROOS

Signed to the practice squad - RB JACQUES PATRICK

### September 16

Activated from the practice squad to the active roster standard elevation – CB ERIC GARROR, DT KYLE PEKO

#### September 19

Waived - DE JAYDEN PEEVY

Signed to the active roster from the practice squad –  $\mbox{\bf DT}$  KYLE  $\mbox{\bf PEKO}$ 

Released from the practice squad – DT MICHAEL DWUMFOUR

#### September 20

Signed to the practice squad - DT JALEEL JOHNSON

### September 21

Signed to the practice squad –  $\ensuremath{\text{DE JAYDEN PEEVY}}$ 

#### September 22

Waived - LB OTIS REESE IV

Placed on injured reserve - WR KEARIS JACKSON

Signed to the active roster from the practice squad – LB CHANCE CAMPBELL, WR

#### MASON KINSEY

#### September 23

Reverted back to injured reserve from Commissioner exempt list –  $\ensuremath{\textbf{RB}}$   $\ensuremath{\textbf{HASSAN}}$ 

#### HASKINS

Activated from the practice squad to the active roster standard elevation – DT JALEEL JOHNSON, OL JUSTIN MURRAY

#### September 25

Signed to the practice squad – **DB DANE CRUIKSHANK** 

#### September 26

Placed on injured reserve - S MIKE BROWN, RB JULIUS CHESTNUT

Signed to the active roster from the practice squad –  $\mbox{OL JUSTIN MURRAY}$ 

Signed to the practice squad - LB OTIS REESE IV, WR SHI SMITH

#### September 30

Activated from the practice squad to the active roster standard elevation – DB SHYHEIM CARTER, TE KEVIN RADER

#### CARIER, IE KEV

Waived – WR MASON KINSEY, C/G XAVIER NEWMAN

Designated to return to practice - WR KYLE PHILIPS

#### October 4

Signed to the active roster from the practice squad – TE KEVIN RADER

Signed to the practice squad – WR MASON KINSEY

#### October 7

Activated from the practice squad to the active roster standard elevation – DB DANE CRUIKSHANK, DT JALEEL JOHNSON

Activated from injured reserve to the active roster – WR KYLE PHILIPS

#### October 9

Reinstated to active roster from Commissioner exempt list – **OL NICHOLAS PETIT- FRERE** 

Released from the practice squad – **DB ARMANI MARSH**, **DE JAYDEN PEEVY**Signed to the practice squad – **DB TAY GOWAN**, **DT TAYLOR STALLWORTH** 

#### ctober 14

Waived - CB KINDLE VILDOR

Terminated vested veteran – OL JUSTIN MURRAY

Signed to the active roster from the practice squad –  $\mbox{\bf DB}$  SHYHEIM CARTER,  $\mbox{\bf DT}$  TAYLOR STALLWORTH

Activated from the practice squad to the active roster standard elevation – DB DANE CRUIKSHANK. DT JALEEL JOHNSON

#### October 24

Traded – S KEVIN BYARD to the Philadelphia Eagles for S TERRELL EDMUNDS, their 2024 fifth-round pick and their 2024 sixth-round pick

Released from the practice squad - RB JACQUES PATRICK

Signed to the practice squad - LB JOE JONES, RB JONATHAN WARD

#### October 25

Signed to the practice squad - DT MARLON DAVIDSON

Placed on injured reserve - DT TAYLOR STALLWORTH

Claimed – **S K'VON WALLACE** off waivers from the Arizona Cardinals

#### October 28

Waived - LB CHANCE CAMPBELL, DB SHYHEIM CARTER

Signed to the active roster from the practice squad – DB ERIC GARROR, DT JALEEL IOHNSON

Activated from the practice squad to the active roster standard elevation – LB JOE JONES. RB JONATHAN WARD

#### October 30

Designated to return to practice - S MIKE BROWN

Signed to the practice squad – LB CHANCE CAMPBELL, DB SHYHEIM CARTER

#### November

Activated from the practice squad to the active roster standard elevation –  $\mbox{\bf RB}$  JONATHAN WARD

#### November 3

Practice squad K CADE YORK signed to the N.Y. Giants active roster

#### November 7

Waived – DT NAQUAN JONES

Released from the practice squad –  $\mbox{\bf DB}$   $\mbox{\bf DANE}$   $\mbox{\bf CRUIKSHANK}$ 

Signed to the practice squad – OL LACHAVIOUS SIMMONS, DB JOSH THOMPSON

### November 11

Placed on injured reserve - OL NICHOLAS PETIT-FRERE

Signed to the active roster from the practice squad – LB CHANCE CAMPBELL, RB JONATHAN WARD

Activated from the practice squad to the active roster standard elevation –  ${\sf DE}$  TK McLENDON JR., OL ANDREW RUPCICH

#### November 14

Waived from injured reserve – DT TAYLOR STALLWORTH

#### November 15

Signed to the practice squad - DT ROSS BLACKLOCK

Placed on injured reserve – LB CHANCE CAMPBELL

 ${\sf Claimed-OL\ CALVIN\ THROCKMORTON\ off\ waivers\ from\ the\ Carolina\ Panthers}$ 

#### November 18

Waived - DB MATTHEW JACKSON, RB JONATHAN WARD

Activated from injured reserve to the active roster – **S MIKE BROWN**Signed to the active roster from the practice squad – **DE TK McLENDON JR.** 

Activated from the practice squad to the active roster standard elevation – LB JOE JONES, OL ANDREW RUPCICH

#### lovember 20

Signed to the practice squad – DB MATTHEW JACKSON, RB JONATHAN WARD

#### November 22

Waived - DT JALEEL JOHNSON

#### November 2:

Placed on injured reserve – **OL CHRIS HUBBARD** 

Activated from the practice squad to the active roster standard elevation –  $\mbox{\bf DT}$  ROSS BLACKLOCK, LB JOE JONES

### November 29

Signed as free agent - DT JALEEL JOHNSON

### December 2

Signed to the active roster from the practice squad – LB JOE JONES

## TENNESSEE TITANS UNOFFICIAL DEPTH CHART

## **OFFENSE**

| WR | 16        | Treylon Burks    | 11 | Chris Moore           | 18 | Kyle Philips  |
|----|-----------|------------------|----|-----------------------|----|---------------|
| TE | 88        | Trevon Wesco     | 86 | Kevin Rader           |    |               |
| LT | <u>79</u> | Jaelyn Duncan    | 71 | Andre Dillard         |    |               |
| LG | <u>77</u> | Peter Skoronski  | 75 | Dillon Radunz         |    |               |
| С  | 55        | Aaron Brewer     | 62 | Corey Levin           |    |               |
| RG | 60        | Daniel Brunskill | 72 | Calvin Throckmorton   |    |               |
| RT | 75        | Dillon Radunz    | 71 | Andre Dillard         |    |               |
| TE | 85        | Chig Okonkwo     | 81 | Josh Whyle            |    |               |
| WR | 10        | DeAndre Hopkins  | 15 | Nick Westbrook-Ikhine | 14 | Colton Dowell |
| QB | 8         | Will Levis       | 17 | Ryan Tannehill        | 7  | Malik Willis  |
| RB | 22        | Derrick Henry    | 32 | Tyjae Spears          |    |               |
|    |           |                  |    |                       |    |               |

## **DEFENSE**

| 96 | Denico Autry                                     |   | 69   | TK McLendon Jr.  |  |  |
|----|--|---|--|--|--|--|
| 93 | Teair Tart                                       |   | 95   | Kyle Peko  |  |  |
| 98 | Jeffery Simmons                                  |   | 94   | Jaleel Johnson   |  |  |
| 49 | Arden Key  |   | 99   | Rashad Weaver  | 42   | Caleb Murphy   |
| 2  | Azeez Al-Shaair                                  |   | 57   | Luke Gifford   | 52   | Joe Jones  |
| 50 | Jack Gibbens                                     |   | 56   | Monty Rice   |  |  |
| 58 | Harold Landry III                                |   | 51   | Trevis Gipson  |  |  |
| 0  | Sean Murphy-Bunting                              | /   | 21   | Roger McCreary   | 40   | Anthony Kendall  |
| 24 | Elijah Molden                                    |   | 38   | Terrell Edmunds  | 44   | Mike Brown   |
| 37 | Amani Hooker                                     |   | 35   | K'Von Wallace  |  |  |
| 26 | Kristian Fulton                                  |   | 23   | Tre Avery  | 33   | Eric Garror  |
|    | 93<br>98<br>49<br>2<br>50<br>58<br>0<br>24<br>37 | 93 Teair Tart 98 Jeffery Simmons 49 Arden Key 2 Azeez Al-Shaair 50 Jack Gibbens 58 Harold Landry III 0 Sean Murphy-Bunting 24 Elijah Molden 37 Amani Hooker | 93 Teair Tart 98 Jeffery Simmons 49 Arden Key 2 Azeez Al-Shaair 50 Jack Gibbens 58 Harold Landry III 0 Sean Murphy-Bunting / Elijah Molden 37 Amani Hooker | 93       Teair Tart       95         98       Jeffery Simmons       94         49       Arden Key       99         2       Azeez Al-Shaair       57         50       Jack Gibbens       56         58       Harold Landry III       51         0       Sean Murphy-Bunting       /       21         24       Elijah Molden       38         37       Amani Hooker       35 | 93 Teair Tart 95 Kyle Peko 98 Jeffery Simmons 94 Jaleel Johnson 49 Arden Key 99 Rashad Weaver 2 Azeez Al-Shaair 57 Luke Gifford 50 Jack Gibbens 56 Monty Rice 58 Harold Landry III 51 Trevis Gipson 0 Sean Murphy-Bunting / 21 Roger McCreary 24 Elijah Molden 38 Terrell Edmunds 37 Amani Hooker 35 K'Von Wallace | 93         Teair Tart         95         Kyle Peko           98         Jeffery Simmons         94         Jaleel Johnson           49         Arden Key         99         Rashad Weaver         42           2         Azeez Al-Shaair         57         Luke Gifford         52           50         Jack Gibbens         56         Monty Rice           58         Harold Landry III         51         Trevis Gipson           0         Sean Murphy-Bunting         /         21         Roger McCreary         40           24         Elijah Molden         38         Terrell Edmunds         44           37         Amani Hooker         35         K'Von Wallace |

## **SPECIAL TEAMS**

| K   | 6         | Nick Folk       | 4  | Ryan Stonehouse |
|-----|-----------|-----------------|----|-----------------|
| KO  | 6         | Nick Folk       | 4  | Ryan Stonehouse |
| Р   | 4         | Ryan Stonehouse | 6  | Nick Folk       |
| Н   | 4         | Ryan Stonehouse | 17 | Ryan Tannehill  |
| PR  | <u>33</u> | Eric Garror     | 18 | Kyle Philips    |
| KOR | 32        | Tyjae Spears    | 11 | Chris Moore     |
| LS  | 46        | Morgan Cox      | 50 | Jack Gibbens    |

Rookies are underlined

As of Dec. 3, 2023

## **TITANS PRONUNCIATION GUIDE**

AZEEZ AL-SHAAIR (uh-ZEEZ al-SHY-er); TREYLON Burks (TRAY-lin); Eric GARROR (GAIR-er); Chig OKONKWO (oh-KAHN-kwoh); Kyle PEKO (PECK-oh); Nicholas PETIT-FRERE (puh-TEET FRAIR); Dillon RADUNZ (RAY-dinz); Peter SKORONSKI (skuh-RON-ski); TYJAE Spears (TAH-zhay); Ryan TANNEHILL (TAN-uh-hill); TEAIR Tart (tee-AIR); Nick Westbrook-IKHINE (uh-KEEN-ay); Josh WHYLE (WHY-lee)

Year

2023

2023

2023

2023

2023 2023

2023 2022

2022

2022

2022

2020 2020

2020

2022 (Min)

2020 (NO) 2020 (Ari)

2019 (SF) 2019 (Dal)

2018 (GB)

2017 (Atl)

2017 (Dal)

2016 (Den) 2014 (Oak)

2013 (Pit)

2010 (Bal)

Pos.

CB

WR

S

СВ

DE OLB

CB

S RB

LB

Ρ

G/C

DT OL

RB WR

LB

LB

TE

OL

LB

DT

OL LS

OLB

|                           |      | TENNE      | SSEE TITANS ROS      | STER E | Y DRAFT    | ROUND                 |     |
|---------------------------|------|------------|----------------------|--------|------------|-----------------------|-----|
| ROUND 1                   |      |            | ROUND 4              |        |            | UNDRAFTED             |     |
| Player                    | Pos. | Year       | Player               | Pos.   | Year       | Player                |     |
| Peter Skoronski           | OL   | 2023       | Hassan Haskins (IR)  | RB     | 2022       | Shakel Brown (IR)     |     |
| Treylon Burks             | WR   | 2022       | Chig Okonkwo `       | TE     | 2022       | Eric Garror           |     |
| Caleb Farley (PUP)        | CB   | 2021       | Rashad Weaver        | OLB    | 2021       | Kearis Jackson (IR)   | ,   |
| Andre Dillard             | Τ    | 2019 (Phi) | K'Von Wallace        | S      | 2020 (Phi) | Matthew Jackson       |     |
| Jeffery Simmons           | DT   | 2019       | Amani Hooker         | S      | 2019       | Anthony Kendall       |     |
| Terrell Edmunds           | S    | 2018 (Pit) | Trevon Wesco         | TE     | 2019 (NYJ) | TK McLendon Jr.       |     |
| DeAndre Hopkins           | WR   | 2013 (Hou) | Jaleel Johnson       | DT     | 2017 (Min) | Caleb Murphy          |     |
| Ryan Tannehill            | QB   | 2012 (Mia) | Chris Moore          | WR     | 2016 (Bal) | Tre Avery             |     |
|                           |      |            |                      |        |            | Mike Brown            |     |
| ROUND 2                   |      |            | ROUND 5              |        |            | Julius Chestnut (IR)  |     |
| Player                    | Pos. | Year       | Player               | Pos.   | Year       | Jack Gibbens          |     |
| Will Levis                | QB   | 2023       | Josh Whyle           | TE     | 2023       | Ryan Stonehouse       |     |
| Roger McCreary            | CB   | 2022       | Kyle Philips         | WR     | 2022       | Aaron Brewer          |     |
| Dillon Radunz             | Τ    | 2021       | Trevis Gipson        | OLB    | 2020 (Chi) | Teair Tart            |     |
| Kristian Fulton           | CB   | 2020       |                      |        |            | Calvin Throckmorton   |     |
| Sean Murphy-Bunting       | CB   | 2019 (TB)  | ROUND 6              |        |            | Jonathan Ward         |     |
| Harold Landry III         | OLB  | 2018       | Player               | Pos.   | Year       | Nick Westbrook-Ikhine | ,   |
| Derrick Henry             | RB   | 2016       | Jaelyn Duncan        | OL     | 2023       | Azeez Al-Shaair       | - 1 |
|                           |      |            | Chance Campbell (IR) | LB     | 2022       | Luke Gifford          |     |
| ROUND 3                   |      |            | Corey Levin          | C/G    | 2017       | Kevin Rader           |     |
| Player                    | Pos. | Year       | Nick Folk            | K      | 2007 (Dal) | Daniel Brunskill      |     |
| Tyjae Spears              | RB   | 2023       |                      |        |            | Joe Jones             |     |
| Nicholas Petit-Frere (IR) | OL   | 2022       | ROUND 7              |        |            | Kyle Peko             |     |
| Malik Willis              | QB   | 2022       | Player               | Pos.   | Year       | Denico Autry          |     |
| Elijah Molden             | CB   | 2021       | Colton Dowell        | WR     | 2023       | Chris Hubbard (IR)    |     |
| Monty Rice                | LB   | 2021       |                      |        |            | Morgan Cox            | - 1 |
| Arden Key                 | OLB  | 2018 (Oak) |                      |        |            |                       |     |
|                           |      |            |                      |        |            | As of Dec. 3, 2023    |     |

|      | HOW THE TENNESSEE TITANS WERE BUILT |  |  |  |                   |  |  |  |  |  |  |  |  |  |
|------|-------------------------------------|--|--|--|-------------------|--|--|--|--|--|--|--|--|--|
| YEAR | DRA                                 | AFTEES (20)  | FRE  | EE AGENTS (27)   | TR                | ADES/WAIVERS (6)   |  |  |  |  |  |  |  |  |
| 2023 | OL<br>QB<br>RB<br>TE<br>OL<br>WR    | Peter Skoronski (1) Will Levis (2) Tyjae Spears (3) Josh Whyle (5) Jaelyn Duncan (6) Colton Dowell (7) | LB OL T LB OLB CB TE WR DB CB OLB DE WR DT OLB DT LB | Azeez Al-Shaair (UFA-SF) Daniel Brunskill (UFA-SF) Andre Dillard (UFA-PHI) Luke Gifford (UFA-DAL) Arden Key (UFA-JAX) Sean Murphy-Bunting (UFA-TB) Trevon Wesco (UFA-CHI) Chris Moore (UFA-HOU) Eric Garror (FA) Anthony Kendall (FA) Caleb Murphy (FA) TK McLendon Jr. (FA) DeAndre Hopkins (FA) Kyle Peko (FA) Trevis Gipson (FA) Jaleel Johnson (FA) Joe Jones (FA) | K<br>S<br>S<br>OL | Nick Folk (T-NE) Terrell Edmunds (T-PHI) K'Von Wallace (W-ARI) Calvin Throckmorton (W-CAR) |  |  |  |  |  |  |  |  |
| 2022 | WR<br>CB<br>QB<br>TE<br>WR          | Treylon Burks (1) Roger McCreary (2) Malik Willis (3b) Chig Okonkwo (4b) Kyle Philips (5)              | CB<br>LB<br>P<br>S<br>TE                             | Tre Avery (FA) Jack Gibbens (FA) Ryan Stonehouse (FA) Mike Brown (FA) Kevin Rader (FA)   |                   |  |  |  |  |  |  |  |  |  |
| 2021 | OL<br>LB<br>DB<br>OLB               | Dillon Radunz (2)<br>Monty Rice (3a)<br>Elijah Molden (3b)<br>Rashad Weaver (4b)                       | DL<br>LS   | Denico Autry (UFA-IND)<br>Morgan Cox (UFA-BAL)   | C/G               | Corey Levin (W-NYJ)  |  |  |  |  |  |  |  |  |
| 2020 | СВ                                  | Kristian Fulton (2)  | G/C<br>DT<br>WR                                      | Aaron Brewer (FA) Teair Tart (FA) Nick Westbrook-Ikhine (FA)   |                   |  |  |  |  |  |  |  |  |  |
| 2019 | DT<br>S                             | Jeffery Simmons (1)<br>Amani Hooker (4)  |  |  | QB                | Ryan Tannehill (T-MIA)   |  |  |  |  |  |  |  |  |
| 2018 | OLB                                 | Harold Landry III (2)  |  |  |                   |  |  |  |  |  |  |  |  |  |
| 2016 | RB                                  | Derrick Henry (2c)   |  |  |                   |  |  |  |  |  |  |  |  |  |

As of Dec. 3, 2023

|      | TENNESSEE TITANS POSITIONAL ROSTER - OFFENSE |     |      |     |          |    |                    |                       |               |  |  |  |  |  |
|------|--|-----|------|-----|----------|----|--------------------|-----------------------|---------------|--|--|--|--|--|
| QUAI | RTERBACKS (3)                                |     |      |     |          |    |                    |                       |               |  |  |  |  |  |
| 8    | Levis, Will                                  | QB  | 6-4  | 229 | 6/27/99  | R  | Kentucky           | Madison, Conn.        | D2-'23        |  |  |  |  |  |
| 17   | Tannehill, Ryan                              | QB  | 6-4  | 217 | 7/27/88  | 12 | Texas A&M          | Big Spring, Texas     | T (MIA)-'19   |  |  |  |  |  |
| 7    | Willis, Malik                                | QB  | 6-1  | 219 | 5/25/99  | 2  | Liberty            | Atlanta, Ga.          | D3b-'22       |  |  |  |  |  |
| RUNI | NING BACKS (2)                               |     |      |     |          |    |                    |                       |               |  |  |  |  |  |
| 22   | Henry, Derrick                               | RB  | 6-3  | 247 | 1/4/94   | 8  | Alabama            | Yulee, Fla.           | D2c-'16       |  |  |  |  |  |
| 32   | Spears, Tyjae                                | RB  | 5-11 | 195 | 6/15/01  | R  | Tulane             | Ponchatoula, La.      | D3-'23        |  |  |  |  |  |
| WIDE | RECEIVERS (6)                                |     |      |     |          |    |                    |                       |               |  |  |  |  |  |
| 16   | Burks, Treylon                               | WR  | 6-2  | 225 | 3/23/00  | 2  | Arkansas           | Warren, Ark.          | D1-'22        |  |  |  |  |  |
| 14   | Dowell, Colton                               | WR  | 6-3  | 212 | 4/19/99  | R  | Tennessee-Martin   | Lebanon, Tenn.        | D7-'23        |  |  |  |  |  |
| 10   | Hopkins, DeAndre                             | WR  | 6-1  | 212 | 6/6/92   | 11 | Clemson            | Central, S.C.         | FA-'23        |  |  |  |  |  |
| 11   | Moore, Chris                                 | WR  | 6-1  | 200 | 6/16/93  | 8  | Cincinnati         | Tampa, Fla.           | UFA (HOU)-'23 |  |  |  |  |  |
| 18   | Philips, Kyle                                | WR  | 5-11 | 189 | 6/17/99  | 2  | UCLA               | San Marcos, Calif.    | D5-'22        |  |  |  |  |  |
| 15   | Westbrook-Ikhine, Nick                       | WR  | 6-2  | 211 | 3/21/97  | 4  | Indiana            | Lake Mary, Fla.       | FA-'20        |  |  |  |  |  |
| TIGH | T ENDS (4)                                   |     |      |     |          |    |                    |                       |               |  |  |  |  |  |
| 85   | Okonkwo, Chig                                | TE  | 6-3  | 238 | 9/8/99   | 2  | Maryland           | Powder Springs, Ga.   | D4b-'22       |  |  |  |  |  |
| 86   | Rader, Kevin                                 | TE  | 6-4  | 250 | 4/26/95  | 3  | Youngstown State   | Pittsburgh, Pa.       | FA-'22        |  |  |  |  |  |
| 88   | Wesco, Trevon                                | TE  | 6-3  | 267 | 9/12/95  | 5  | West Virginia      | Martinsburg, W.Va.    | UFA (CHI)-'23 |  |  |  |  |  |
| 81   | Whyle, Josh                                  | TE  | 6-7  | 248 | 9/8/99   | R  | Cincinnati         | Cincinnati, Ohio      | D5-'23        |  |  |  |  |  |
| CENT | ΓERS (2)                                     |     |      |     |          |    |                    |                       |               |  |  |  |  |  |
| 55   | Brewer, Aaron                                | G/C | 6-1  | 295 | 10/28/97 | 4  | Texas State        | Dallas, Texas         | FA-'20        |  |  |  |  |  |
| 62   | Levin, Corey                                 | C/G | 6-4  | 307 | 8/12/94  | 5  | Chattanooga        | Dacula, Ga.           | FA-'21        |  |  |  |  |  |
| GUAI | RDS (3)                                      |     |      |     |          |    |                    |                       |               |  |  |  |  |  |
| 60   | Brunskill, Daniel                            | OL  | 6-5  | 300 | 1/27/94  | 5  | San Diego State    | Valley Center, Calif. | UFA (SF)-'23  |  |  |  |  |  |
| 77   | Skoronski, Peter                             | OL  | 6-4  | 313 | 7/31/01  | R  | Northwestern       | Park Ridge, III.      | D1-'23        |  |  |  |  |  |
| 72   | Throckmorton, Calvin                         | OL  | 6-5  | 311 | 8/16/96  | 3  | Oregon             | Bellevue, Wash.       | W (CAR)-'23   |  |  |  |  |  |
| TACK | (LES (3)                                     |     |      |     |          |    |                    |                       |               |  |  |  |  |  |
| 71   | Dillard, Andre                               | Т   | 6-5  | 315 | 10/3/95  | 5  | Washington State   | Woodinville, Wash.    | UFA (PHI)-'23 |  |  |  |  |  |
| 79   | Duncan, Jaelyn                               | OL  | 6-6  | 306 | 7/8/00   | R  | Maryland           | New Carrollton, Md.   | D6-'23        |  |  |  |  |  |
| 75   | Radunz, Dillon                               | OL  | 6-6  | 301 | 3/28/98  | 3  | North Dakota State | Becker, Minn.         | D2-'21        |  |  |  |  |  |
| LONG | G SNAPPER (1)                                |     |      |     |          |    |                    |                       |               |  |  |  |  |  |
| 46   | Cox, Morgan                                  | LS  | 6-4  | 233 | 4/26/86  | 14 | Tennessee          | Collierville, Tenn.   | UFA (BAL)-'21 |  |  |  |  |  |
| PLAC | CEKICKERS (1)                                |     |      |     |          |    |                    |                       |               |  |  |  |  |  |
| 6    | Folk, Nick                                   | K   | 6-1  | 225 | 11/5/84  | 16 | Arizona            | Sherman Oaks, Calif.  | T (NE)-'23    |  |  |  |  |  |

As of Dec. 3, 2023

TennesseeTitans.com/Media

|      | TENNESSEE TITANS POSITIONAL ROSTER - DEFENSE |     |      |     |          |    |                       |                       |               |  |  |  |  |  |
|------|--|-----|------|-----|----------|----|-----------------------|-----------------------|---------------|--|--|--|--|--|
| DEFE | NSIVE LINEMEN (6)                            |     |      |     |          |    |                       |                       |               |  |  |  |  |  |
| 96   | Autry, Denico                                | DL  | 6-5  | 285 | 7/15/90  | 10 | Mississippi State     | Albemarle, N.C.       | UFA (IND)-'21 |  |  |  |  |  |
| 94   | Johnson, Jaleel                              | DT  | 6-3  | 316 | 7/12/94  | 7  | lowa                  | Brooklyn, N.Y.        | FA-'23        |  |  |  |  |  |
| 69   | McLendon Jr., TK                             | DE  | 6-4  | 275 | 2/27/99  | R  | Eastern Kentucky      | Soperton, Ga.         | FA-'23        |  |  |  |  |  |
| 95   | Peko, Kyle                                   | DT  | 6-1  | 305 | 7/23/93  | 5  | Oregon State          | La Habra, Calif.      | FA-'23        |  |  |  |  |  |
| 98   | Simmons, Jeffery                             | DL  | 6-4  | 305 | 7/28/97  | 5  | Mississippi State     | Macon, Miss.          | D1-'19        |  |  |  |  |  |
| 93   | Tart, Teair                                  | DT  | 6-2  | 304 | 2/28/97  | 4  | Florida International | Philadelphia, Pa.     | FA-'20        |  |  |  |  |  |
| LINE | BACKERS (10)                                 |     |      |     |          |    |                       |                       |               |  |  |  |  |  |
| 2    | Al-Shaair, Azeez                             | LB  | 6-2  | 228 | 8/4/97   | 5  | Florida Atlantic      | Tampa, Fla.           | UFA (SF)-'23  |  |  |  |  |  |
| 50   | Gibbens, Jack                                | LB  | 6-3  | 242 | 11/24/98 | 1  | Minnesota             | Bulverde, Texas       | FA-'22        |  |  |  |  |  |
| 57   | Gifford, Luke                                | LB  | 6-3  | 243 | 8/28/95  | 5  | Nebraska              | Lincoln, Neb.         | UFA (DAL)-'23 |  |  |  |  |  |
| 51   | Gipson, Trevis                               | OLB | 6-4  | 263 | 6/13/97  | 4  | Tulsa                 | Cedar Hill, Texas     | FA-'23        |  |  |  |  |  |
| 52   | Jones, Joe                                   | LB  | 6-0  | 240 | 2/21/94  | 7  | Northwestern          | Plano, III.           | FA-'21        |  |  |  |  |  |
| 49   | Key, Arden                                   | OLB | 6-5  | 240 | 5/3/96   | 6  | Louisiana State       | Atlanta, Ga.          | UFA (JAX)-'23 |  |  |  |  |  |
| 58   | Landry III, Harold                           | OLB | 6-2  | 252 | 6/5/96   | 6  | Boston College        | Spring Lake, N.C.     | D2-'18        |  |  |  |  |  |
| 42   | Murphy, Caleb                                | OLB | 6-3  | 254 | 12/15/99 | R  | Ferris State          | Dowagiac, Mich.       | FA-'23        |  |  |  |  |  |
| 56   | Rice, Monty                                  | LB  | 6-0  | 233 | 1/8/99   | 3  | Georgia               | Huntsville, Ala.      | D3a-'21       |  |  |  |  |  |
| 99   | Weaver, Rashad                               | OLB | 6-4  | 259 | 11/10/97 | 3  | Pittsburgh            | Fort Lauderdale, Fla. | D4b-'21       |  |  |  |  |  |
| CORI | NERBACKS (6)                                 |     |      |     |          |    |                       |                       |               |  |  |  |  |  |
| 23   | Avery, Tre                                   | CB  | 5-11 | 181 | 2/26/97  | 2  | Rutgers               | Baltimore, Md.        | FA-'22        |  |  |  |  |  |
| 26   | Fulton, Kristian                             | CB  | 5-11 | 197 | 9/3/98   | 4  | Louisiana State       | New Orleans, La.      | D2-'20        |  |  |  |  |  |
| 33   | Garror, Eric                                 | DB  | 5-8  | 174 | 3/31/00  | R  | Louisiana-Lafayette   | Mobile, Ala.          | FA-'23        |  |  |  |  |  |
| 40   | Kendall, Anthony                             | CB  | 5-10 | 188 | 12/17/99 | R  | Baldwin Wallace       | Port Richey, Fla.     | FA-'23        |  |  |  |  |  |
| 21   | McCreary, Roger                              | CB  | 5-11 | 190 | 2/10/00  | 2  | Auburn                | Mobile, Ala.          | D2-'22        |  |  |  |  |  |
| 0    | Murphy-Bunting, Sean                         | СВ  | 6-0  | 195 | 6/19/97  | 5  | Central Michigan      | Macomb, Mich.         | UFA (TB)-'23  |  |  |  |  |  |
| SAFE | TIES (5)                                     |     |      |     |          |    |                       |                       |               |  |  |  |  |  |
| 44   | Brown, Mike                                  | S   | 6-1  | 215 | 4/7/99   | 1  | Miami (Ohio)          | Grand Rapids, Mich.   | FA-'22        |  |  |  |  |  |
| 38   | Edmunds, Terrell                             | S   | 6-1  | 217 | 1/20/97  | 6  | Virginia Tech         | Danville, Va.         | T (PHI)-'23   |  |  |  |  |  |
| 37   | Hooker, Amani                                | S   | 5-11 | 210 | 6/14/98  | 5  | lowa                  | Minneapolis, Minn.    | D4-'19        |  |  |  |  |  |
| 24   | Molden, Elijah                               | DB  | 5-10 | 192 | 1/30/99  | 3  | Washington            | West Linn, Ore.       | D3b-'21       |  |  |  |  |  |
| 35   | Wallace, K'Von                               | S   | 5-11 | 205 | 7/25/97  | 4  | Clemson               | Highland Springs, Va. | W (ARI)-'23   |  |  |  |  |  |
| PUN1 | TERS (1)                                     |     |      |     |          |    |                       |                       |               |  |  |  |  |  |
| 4    | Stonehouse, Ryan                             | Р   | 5-10 | 193 | 5/11/99  | 2  | Colorado State        | La Verne, Calif.      | FA-'22        |  |  |  |  |  |

As of Dec. 3, 2023

|           | TENNESSEE TITANS ALPHABETICAL ROSTER                     |           |                  |                       |                     |           |                                 |                                       |                         |  |  |  |  |  |
|-----------|--|-----------|------------------|-----------------------|---------------------|-----------|---------------------------------|---------------------------------------|-------------------------|--|--|--|--|--|
| NO.       | NAME   | POS.      | HT.              | WT.                   | BIRTHDATE           |           | COLLEGE                         | HOMETOWN                              | ACQUIRED                |  |  |  |  |  |
| 2         | Al-Shaair, Azeez   | LB        | 6-2              | 228                   | 8/4/97              | 5         | Florida Atlantic                | Tampa, Fla.                           | UFA (SF)-'23            |  |  |  |  |  |
| 96        | Autry, Denico  | DL        | 6-5              | 285                   | 7/15/90             | 10        | Mississippi State               | Albemarle, N.C.                       | UFA (IND)-'21           |  |  |  |  |  |
| 23<br>55  | Avery, Tre<br>Brewer, Aaron                              | CB<br>G/C | 5-11<br>6-1      | 181<br>295            | 2/26/97<br>10/28/97 | 2<br>4    | Rutgers<br>Texas State          | Baltimore, Md.<br>Dallas. Texas       | FA-'22<br>FA-'20        |  |  |  |  |  |
| 44        | Brown, Mike  | S S       | 6-1              | 295                   | 4/7/99              | 1         | Miami (Ohio)                    | Grand Rapids, Mich.                   | FA-'22                  |  |  |  |  |  |
| 60        | Brunskill, Daniel  | OL        | 6-5              | 300                   | 1/27/94             | 5         | San Diego State                 | Valley Center, Calif.                 | UFA (SF)-'23            |  |  |  |  |  |
| 16        | Burks, Treylon   | WR        | 6-2              | 225                   | 3/23/00             | 2         | Arkansas                        | Warren, Ark.                          | D1-'22                  |  |  |  |  |  |
| 46        | Cox, Morgan  | LS        | 6-4              | 233                   | 4/26/86             | 14        | Tennessee                       | Collierville, Tenn.                   | UFA (BAL)-'21           |  |  |  |  |  |
| 71        | Dillard, Andre   | T         | 6-5              | 315                   | 10/3/95             | 5         | Washington State                | Woodinville, Wash.                    | UFA (PHI)-'23           |  |  |  |  |  |
| 14<br>79  | Dowell, Colton Duncan, Jaelyn                            | WR<br>OL  | 6-3<br>6-6       | 212<br>306            | 4/19/99<br>7/8/00   | R<br>R    | Tennessee-Martin<br>Maryland    | Lebanon, Tenn. New Carrollton, Md.    | D7-'23<br>D6-'23        |  |  |  |  |  |
| 38        | Edmunds, Terrell   | S         | 6-1              | 217                   | 1/20/97             | 6         | Virginia Tech                   | Danville, Va.                         | T (PHI)-'23             |  |  |  |  |  |
| 6         | Folk, Nick   | K         | 6-1              | 225                   | 11/5/84             | 16        | Arizona                         | Sherman Oaks, Calif.                  | T (NE)-'23              |  |  |  |  |  |
| 26        | Fulton, Kristian   | CB        | 5-11             | 197                   | 9/3/98              | 4         | Louisiana State                 | New Orleans, La.                      | D2-'20                  |  |  |  |  |  |
| 33        | Garror, Eric   | DB        | 5-8              | 174                   | 3/31/00             | R         | Louisiana-Lafayette             | Mobile, Ala.                          | FA-'23                  |  |  |  |  |  |
| 50        | Gibbens, Jack  | LB        | 6-3              | 242                   | 11/24/98            | 1         | Minnesota                       | Bulverde, Texas                       | FA-'22                  |  |  |  |  |  |
| 57<br>51  | Gifford, Luke<br>Gipson, Trevis                          | LB<br>OLB | 6-3<br>6-4       | 243<br>263            | 8/28/95<br>6/13/97  | 5<br>4    | Nebraska<br>Tulsa               | Lincoln, Neb.<br>Cedar Hill, Texas    | UFA (DAL)-'23<br>FA-'23 |  |  |  |  |  |
| 22        | Henry, Derrick   | RB        | 6-3              | 247                   | 1/4/94              | 8         | Alabama                         | Yulee, Fla.                           | D2c-'16                 |  |  |  |  |  |
| 37        | Hooker, Amani  | S         | 5-11             | 210                   | 6/14/98             | 5         | Iowa                            | Minneapolis, Minn.                    | D4-'19                  |  |  |  |  |  |
| 10        | Hopkins, DeAndre   | WR        | 6-1              | 212                   | 6/6/92              | 11        | Clemson                         | Central, S.C.                         | FA-'23                  |  |  |  |  |  |
| 94        | Johnson, Jaleel  | DT        | 6-3              | 316                   | 7/12/94             | 7         | Iowa                            | Brooklyn, N.Y.                        | FA-'23                  |  |  |  |  |  |
| 52<br>40  | Jones, Joe<br>Kendall, Anthony                           | LB<br>CB  | 6-0<br>5-10      | 240<br>188            | 2/21/94<br>12/17/99 | 7<br>R    | Northwestern<br>Baldwin Wallace | Plano, III.<br>Port Richev. Fla.      | FA-'21<br>FA-'23        |  |  |  |  |  |
| 40<br>49  | Kendali, Anthony<br>Key, Arden                           | OLB       | 5-10<br>6-5      | 240                   | 5/3/96              | 6         | Louisiana State                 | Atlanta, Ga.                          | UFA (JAX)-'23           |  |  |  |  |  |
| 58        | Landry III, Harold                                       | OLB       | 6-2              | 252                   | 6/5/96              | 6         | Boston College                  | Spring Lake, N.C.                     | D2-'18                  |  |  |  |  |  |
| 62        | Levin, Corey   | C/G       | 6-4              | 307                   | 8/12/94             | 5         | Chattanooga                     | Dacula, Ga.                           | FA-'21                  |  |  |  |  |  |
| 8         | Levis, Will  | QB        | 6-4              | 229                   | 6/27/99             | R         | Kentucky                        | Madison, Conn.                        | D2-'23                  |  |  |  |  |  |
| 21        | McCreary, Roger  | CB        | 5-11             | 190                   | 2/10/00             | 2         | Auburn                          | Mobile, Ala.                          | D2-'22                  |  |  |  |  |  |
| 69<br>24  | McLendon Jr., TK<br>Molden, Elijah                       | DE<br>DB  | 6-4<br>5-10      | 275<br>192            | 2/27/99<br>1/30/99  | 8<br>3    | Eastern Kentucky Washington     | Soperton, Ga. West Linn, Ore.         | FA-'23<br>D3b-'21       |  |  |  |  |  |
| 11        | Moore, Chris   | WR        | 6-1              | 200                   | 6/16/93             | 8         | Cincinnati                      | Tampa, Fla.                           | UFA (HOU)-'23           |  |  |  |  |  |
| 42        | Murphy, Caleb  | OLB       | 6-3              | 254                   | 12/15/99            | Ř         | Ferris State                    | Dowagiac, Mich.                       | FA-'23                  |  |  |  |  |  |
| 0         | Murphy-Bunting, Sean                                     | CB        | 6-0              | 195                   | 6/19/97             | 5         | Central Michigan                | Macomb, Mich.                         | UFA (TB)-'23            |  |  |  |  |  |
| 85        | Okonkwo, Chig  | TE        | 6-3              | 238                   | 9/8/99              | 2         | Maryland                        | Powder Springs, Ga.                   | D4b-'22                 |  |  |  |  |  |
| 95        | Peko, Kyle   | DT        | 6-1              | 305                   | 7/23/93             | 5         | Oregon State                    | La Habra, Calif.                      | FA-'23                  |  |  |  |  |  |
| 18<br>86  | Philips, Kyle<br>Rader, Kevin                            | WR<br>TE  | 5-11<br>6-4      | 189<br>250            | 6/17/99<br>4/26/95  | 2         | UCLA<br>Youngstown State        | San Marcos, Calif.<br>Pittsburgh, Pa. | D5-'22<br>FA-'22        |  |  |  |  |  |
| 75        | Radunz, Dillon   | OL        | 6-6              | 301                   | 3/28/98             | 3         | North Dakota State              | Becker, Minn.                         | D2-'21                  |  |  |  |  |  |
| 56        | Rice, Monty  | LB        | 6-0              | 233                   | 1/8/99              | 3         | Georgia                         | Huntsville, Ala.                      | D3a-'21                 |  |  |  |  |  |
| 98        | Simmons, Jeffery   | DT        | 6-4              | 305                   | 7/28/97             | 5         | Mississippi State               | Macon, Miss.                          | D1-'19                  |  |  |  |  |  |
| 77        | Skoronski, Peter   | OL        | 6-4              | 313                   | 7/31/01             | R         | Northwestern                    | Park Ridge, III.                      | D1-'23                  |  |  |  |  |  |
| 32        | Spears, Tyjae  | RB<br>P   | 5-11             | 195                   | 6/15/01             | R<br>2    | Tulane                          | Ponchatoula, La.                      | D3-'23                  |  |  |  |  |  |
| 4<br>17   | Stonehouse, Ryan<br>Tannehill, Ryan                      | QB        | 5-10<br>6-4      | 193<br>217            | 5/11/99<br>7/27/88  | 2<br>12   | Colorado State<br>Texas A&M     | La Verne, Calif.<br>Big Spring, Texas | FA-'22<br>T (MIA)-'19   |  |  |  |  |  |
| 93        | Tart, Teair  | DT        | 6-2              | 304                   | 2/28/97             | 4         | Florida International           | Philadelphia, Pa.                     | FA-'20                  |  |  |  |  |  |
| 72        | Throckmorton, Calvin                                     | OL        | 6-5              | 311                   | 8/16/96             | 3         | Oregon                          | Bellevue, Wash.                       | W (CAR)-'23             |  |  |  |  |  |
| 35        | Wallace, K'Von   | S         | 5-11             | 205                   | 7/25/97             | 4         | Clemson                         | Highland Springs, Va.                 | W (ARI)-'23             |  |  |  |  |  |
| 99        | Weaver, Rashad   | OLB       | 6-4              | 259                   | 11/10/97            | 3         | Pittsburgh                      | Fort Lauderdale, Fla.                 | D4b-'21                 |  |  |  |  |  |
| 88<br>15  | Wesco, Trevon  | TE<br>WR  | 6-3<br>6-2       | 267<br>211            | 9/12/95<br>3/21/97  | 5<br>4    | West Virginia<br>Indiana        | Martinsburg, W.Va. Lake Mary, Fla.    | UFA (CHI)-'23<br>FA-'20 |  |  |  |  |  |
| 81        | Westbrook-Ikhine, Nick<br>Whyle, Josh                    | TE        | 6-2<br>6-7       | 248                   | 3/21/97<br>9/8/99   | 4<br>R    | Cincinnati                      | Cincinnati, Ohio                      | D5-'23                  |  |  |  |  |  |
| 7         | Willis, Malik  | QB        | 6-1              | 219                   | 5/25/99             | 2         | Liberty                         | Atlanta, Ga.                          | D3b-'22                 |  |  |  |  |  |
|           | PRACTICE SQUAD (16):                                     |           |                  |                       |                     |           |                                 | ,                                     |                         |  |  |  |  |  |
| 90        | Blacklock, Ross  | DT        | 6-5              | 307                   | 7/9/98              | 4         | Texas Christian                 | Missouri City, Texas                  | FA-'23                  |  |  |  |  |  |
| 28        | Carter, Shyheim  | DB        | 5-10             | 194                   | 12/15/97            | 1         | Alabama                         | Kentwood, La.                         | FA-'22                  |  |  |  |  |  |
| 92<br>30  | Davidson, Marlon<br>Gowan, Tay                           | DT<br>DB  | 6-3<br>6-2       | 303<br>185            | 5/11/98<br>1/7/98   | 4<br>2    | Auburn<br>Central Florida       | Greenville, Ala.<br>Covington, Ga.    | FA-'23<br>FA-'23        |  |  |  |  |  |
| 30<br>82  | Harrison, Tre'Shaun                                      | WR        | 6-∠<br>5-11      | 188                   | 6/26/00             | ∠<br>R    | Oregon State                    | Seattle, Wash.                        | FA-23<br>FA-'23         |  |  |  |  |  |
| 39        | Jackson, Matthew   | S         | 6-1              | 209                   | 11/9/98             | R         | Eastern Kentucky                | Nashville, Tenn.                      | FA-'23                  |  |  |  |  |  |
| 12        | Kinsey, Mason  | WR        | 5-11             | 200                   | 8/29/98             | 1         | Berry College                   | Demorest, Ga.                         | FA-'21                  |  |  |  |  |  |
| 89        | Odukoya, Thomas  | TE        | 6-6              | 253                   | 5/5/97              | 1_        | Eastern Michigan                | Almere, Netherlands                   | FA-'22                  |  |  |  |  |  |
| 61        | Ojukwu, John   | OL        | 6-5              | 309                   | 1/9/99              | R         | Boise State                     | Boise, Idaho                          | FA-123                  |  |  |  |  |  |
| 41<br>76  | Reese IV, Otis Rupcich, Andrew                           | LB<br>OL  | 6-3<br>6-6       | 214<br>318            | 7/2/98<br>4/1/99    | 1 R       | Mississippi Culver-Stockton     | Leesburg, Ga. Wonder Lake, III.       | FA-'23<br>FA-'22        |  |  |  |  |  |
| 76<br>48  | Rupcicn, Andrew<br>Rush, Thomas                          | OLB       | 6-3              | 251                   | 1/31/00             | r<br>R    | Minnesota                       | Marysville, Ohio                      | FA-22<br>FA-'23         |  |  |  |  |  |
| 73        | Simmons, Lachavious                                      | OLD       | 6-5              | 315                   | 9/26/96             | 3         | Tennessee State                 | Selma, Ala.                           | FA-'23                  |  |  |  |  |  |
| 80        | Smith, Shi   | WR        | 5-10             | 190                   | 10/26/98            | 3         | South Carolina                  | Union, S.C.                           | FA-'23                  |  |  |  |  |  |
| 29        | Thompson, Josh   | DB        | 6-0              | 194                   | 10/20/98            | 2         | Texas                           | Nacogdoches, Texas                    | FA-'22                  |  |  |  |  |  |
| 20        | Ward, Jonathan   | RB        | 6-0              | 202                   | 9/30/97             | 4         | Central Michigan                | Kankakee, III.                        | FA-'22                  |  |  |  |  |  |
| 91        | RESERVE/INJURED (7):<br>Brown, Shakel (8/14)             | DT        | 6-3              | 295                   | 12/4/98             | R         | Troy                            | Miami, Fla.                           | FA-'23                  |  |  |  |  |  |
| 9 i<br>45 | Campbell, Chance * (11/15)                               | LB        | 6-3<br>6-2       | 232                   | 10/8/99             | 2         | Mississippi                     | Ellicott City, Md.                    | D6b-'22                 |  |  |  |  |  |
| 36        | Chestnut, Julius * (9/26)                                | RB        | 5-11             | 228                   | 10/26/00            | 2         | Sacred Heart                    | Bowie, Md.                            | FA-'22                  |  |  |  |  |  |
| 25        | Haskins, Hassan (8/28)                                   | RB        | 6-2              | 228                   | 11/26/99            | 2         | Michigan                        | St. Louis, Mo.                        | D4a-'22                 |  |  |  |  |  |
| 66        | Hubbard, Chris * (11/25)                                 | OL        | 6-4              | 295                   | 4/23/91             | 10        | Alabama-Birmingham              | Columbus, Ga.                         | FA-'23                  |  |  |  |  |  |
| 5         | Jackson, Kearis * (9/22)                                 | WR        | 5-11<br>6.5      | 196                   | 12/9/99             | R         | Georgia<br>Obio Stato           | Fort Valley, Ga.                      | FA-'23                  |  |  |  |  |  |
| 78        | Petit-Frere, Nicholas * (11/11)<br>RESERVE/PHYSICALLY UN |           | 6-5<br>O PERFORM | 316<br><b>! (1)</b> : | 9/15/99             | 2         | Ohio State                      | Tampa, Fla.                           | D3a-'22                 |  |  |  |  |  |
| 3         | Farley, Caleb  | CB        | 6-2              | 197                   | 11/2/98             | 3         | Virginia Tech                   | Maiden, N.C.                          | D1-'21                  |  |  |  |  |  |
| -         | ,,   |           | -                |                       |                     | -         |                                 |                                       |                         |  |  |  |  |  |
| Activ     | e Roster Count: 53                                       | As of D   | ec. 3, 2023      |                       | * - Eligible to     | Return Fr | om Reserve/Injured; ( ) - date  | placed on IR                          |                         |  |  |  |  |  |

Active Roster Count: 53

TennesseeTitans.com/Media

As of Dec. 3, 2023

### HEAD COACH: MIKE VRABEL

ASSISTANT COACHES: SHANE BOWEN (defensive coordinator), TIM KELLY (offensive coordinator), BRIAN BELL (assistant director of sports performance), SCOTT BOOKER (safeties), KYLAN BUTLER (offensive assistant), RYAN CROW (outside linebackers), TONY DEWS (tight ends), JUSTIN HAMILTON (defensive quality control), CHRIS HARRIS (defensive pass game coordinator/cornerbacks), JASON HOUGHTALING (offensive line), MATT JONES (offensive line assistant), BOBY KING (inside linebackers), ZAK KUHR (inside linebackers assistant), ANTHONY LEVINE (special teams assistant), LORI LOCUST (defensive quality control), CHARLES LONDON (pass game coordinator/quarterbacks), CLINTON McMILLAN (defensive line assistant), ROB MOORE (wide receivers), PAT O'HARA (passing game analyst), JUSTIN OUTTEN (run game coordinator/running backs), FRANK PIRAINO (director of sports performance), TOM QUINN (special teams), HALEY ROBERTS (sports performance assistant), TYLER ROUSE (sports performance assistant), LUKE STOCKER (offensive assistant), JOHN STREICHER (director of football administration), MIKE SULLIVAN (assistant offensive line), TERRELL WILLIAMS (assistant head coach - defense/defensive line)

<sup>\* -</sup> Eligible to Return From Reserve/Injured; ( ) - date placed on IR

|          | TENNESSEE TITANS NUMERICAL ROSTER                    |           |             |            |          |          |                                     |   |                          |  |  |  |  |  |
|----------|--|-----------|-------------|------------|----------|----------|-------------------------------------|---|--------------------------|--|--|--|--|--|
| NO.      | NAME   | POS.      | HT.         | WT.        | AGE      | EXP.     |                                     | HOMETOWN                                    | ACQUIRED                 |  |  |  |  |  |
| 0        | Sean Murphy-Bunting                                  | CB        | 6-0         | 195        | 26       | 5        | Central Michigan                    | Macomb, Mich.                               | UFA (TB)-'23             |  |  |  |  |  |
| 2        | Azeez Al-Shaair                                      | LB        | 6-2         | 228        | 26       | 5        | Florida Atlantic                    | Tampa, Fla.                                 | UFA (SF)-'23             |  |  |  |  |  |
| 4        | Ryan Stonehouse                                      | Р         | 5-10        | 193        | 24       | 2        | Colorado State                      | La Verne, Calif.                            | FA-'22 ´                 |  |  |  |  |  |
| 6        | Nick Folk  | K         | 6-1         | 225        | 39       | 16       | Arizona                             | Sherman Oaks, Calif.                        | T (NE)-'23               |  |  |  |  |  |
| 7        | Malik Willis   | QB        | 6-1         | 219        | 24       | 2        | Liberty                             | Atlanta, Ga.                                | D3b-'22                  |  |  |  |  |  |
| 8        | Will Levis   | QB<br>WR  | 6-4         | 229<br>212 | 24<br>31 | R        | Kentucky                            | Madison, Conn.<br>Central, S.C.             | D2-'23<br>FA-'23         |  |  |  |  |  |
| 10<br>11 | DeAndre Hopkins<br>Chris Moore                       | WR        | 6-1<br>6-1  | 200        | 30       | 11<br>8  | Clemson<br>Cincinnati               | Tampa, Fla.                                 | UFA (HOU)-'23            |  |  |  |  |  |
| 14       | Colton Dowell  | WR        | 6-3         | 212        | 24       | R        | Tennessee-Martin                    | Lebanon, Tenn.                              | D7-'23                   |  |  |  |  |  |
| 15       | Nick Westbrook-Ikhine                                | WR        | 6-2         | 211        | 26       | 4        | Indiana                             | Lake Mary, Fla.                             | FA-'20                   |  |  |  |  |  |
| 16       | Treylon Burks  | WR        | 6-2         | 225        | 23       | 2        | Arkansas                            | Warren, Ark.                                | D1-'22                   |  |  |  |  |  |
| 17       | Ryan Tannehill                                       | QB        | 6-4         | 217        | 35       | 12       | Texas A&M                           | Big Spring, Texas                           | T (MIA)-'19              |  |  |  |  |  |
| 18       | Kyle Philips   | WR        | 5-11        | 189        | 24       | 2        | UCLA                                | San Marcos, Calif.                          | D5-'22                   |  |  |  |  |  |
| 21       | Roger McCreary                                       | CB        | 5-11        | 190        | 23       | 2        | Auburn                              | Mobile, Ala.                                | D2-'22                   |  |  |  |  |  |
| 22<br>23 | Derrick Henry  | RB<br>CB  | 6-3<br>5-11 | 247<br>181 | 29<br>26 | 2        | Alabama<br>Rutgers                  | Yulee, Fla. Baltimore, Md.                  | D2c-'16<br>FA-'22        |  |  |  |  |  |
| 23<br>24 | Tre Avery<br>Elijah Molden                           | DB        | 5-11        | 192        | 24       | 3        | Washington                          | West Linn, Ore.                             | D3b-'21                  |  |  |  |  |  |
| 26       | Kristian Fulton                                      | CB        | 5-10        | 197        | 25       | 4        | Louisiana State                     | New Orleans, La.                            | D2-'20                   |  |  |  |  |  |
| 32       | Tyjae Spears   | RB        | 5-11        | 195        | 22       | R        | Tulane                              | Ponchatoula, La.                            | D3-'23                   |  |  |  |  |  |
| 33       | Éric Garror  | DB        | 5-8         | 174        | 23       | R        | Louisiana-Lafayette                 | Mobile, Ala.                                | FA-'23                   |  |  |  |  |  |
| 35       | K'Von Wallace  | S         | 5-11        | 205        | 26       | 4        | Clemson                             | Highland Springs, Va.                       | W (ARI)-'23              |  |  |  |  |  |
| 37       | Amani Hooker   | S         | 5-11        | 210        | 25       | 5        | lowa                                | Minneapolis, Minn.                          | D4-'19                   |  |  |  |  |  |
| 38       | Terrell Edmunds                                      | S         | 6-1         | 217        | 26       | 6        | Virginia Tech                       | Danville, Va.                               | T (PHI)-'23              |  |  |  |  |  |
| 40       | Anthony Kendall Caleb Murphy                         | CB<br>OLB | 5-10        | 188<br>254 | 23       | R<br>R   | Baldwin Wallace<br>Ferris State     | Port Richey, Fla.                           | FA-'23                   |  |  |  |  |  |
| 42<br>44 | Mike Brown   | S         | 6-3<br>6-1  | 254        | 23<br>24 | 1<br>1   | Miami (Ohio)                        | Dowagiac, Mich. Grand Rapids, Mich.         | FA-'23<br>FA-'22         |  |  |  |  |  |
| 46       | Morgan Cox   | LS        | 6-4         | 233        | 37       | 14       | Tennessee                           | Collierville, Tenn.                         | UFA (BAL)-'21            |  |  |  |  |  |
| 49       | Arden Key  | OLB       | 6-5         | 240        | 27       | 6        | Louisiana State                     | Atlanta, Ga.                                | UFA (JAX)-'23            |  |  |  |  |  |
| 50       | Jack Gibbens   | LB        | 6-3         | 242        | 25       | 1        | Minnesota                           | Bulverde, Texas                             | FA-'22                   |  |  |  |  |  |
| 51       | Trevis Gipson  | OLB       | 6-4         | 263        | 26       | 4        | Tulsa                               | Cedar Hill, Texas                           | FA-'23                   |  |  |  |  |  |
| 52       | Joe Jones  | LB        | 6-0         | 240        | 29       | 7        | Northwestern                        | Plano, III.                                 | FA-'21                   |  |  |  |  |  |
| 55       | Aaron Brewer   | G/C       | 6-1         | 295        | 26       | 4        | Texas State                         | Dallas, Texas                               | FA-'20                   |  |  |  |  |  |
| 56<br>57 | Monty Rice<br>Luke Gifford                           | LB<br>LB  | 6-0<br>6-3  | 233<br>243 | 24<br>28 | 3<br>5   | Georgia<br>Nebraska                 | Huntsville, Ala.<br>Lincoln. Neb.           | D3a-'21<br>UFA (DAL)-'23 |  |  |  |  |  |
| 58       | Harold Landry III                                    | OLB       | 6-2         | 252        | 27       | 6        | Boston College                      | Spring Lake, N.C.                           | D2-'18                   |  |  |  |  |  |
| 60       | Daniel Brunskill                                     | OLD       | 6-5         | 300        | 29       | 5        | San Diego State                     | Valley Center, Calif.                       | UFA (SF)-'23             |  |  |  |  |  |
| 62       | Corey Levin  | C/G       | 6-4         | 307        | 29       | 5        | Chattanooga                         | Dacula, Ga.                                 | FA-'21                   |  |  |  |  |  |
| 69       | TK McLendon Jr.                                      | DE        | 6-4         | 275        | 24       | R        | Eastern Kentucky                    | Soperton, Ga.                               | FA-'23                   |  |  |  |  |  |
| 71       | Andre Dillard  | Т         | 6-5         | 315        | 28       | 5        | Washington State                    | Woodinville, Wash.                          | UFA (PHI)-'23            |  |  |  |  |  |
| 72       | Calvin Throckmorton                                  | OL        | 6-5         | 311        | 27       | 3        | Oregon                              | Bellevue, Wash.                             | W (CAR)-'23              |  |  |  |  |  |
| 75<br>77 | Dillon Radunz  | OL        | 6-6         | 301        | 25<br>22 | 3<br>R   | North Dakota State                  | Becker, Minn.                               | D2-'21<br>D1-'23         |  |  |  |  |  |
| 77<br>79 | Peter Skoronski<br>Jaelyn Duncan                     | OL<br>OL  | 6-4<br>6-6  | 313<br>306 | 22       | R        | Northwestern<br>Maryland            | Park Ridge, III.<br>New Carrollton, Md.     | D1-23<br>D6-'23          |  |  |  |  |  |
| 81       | Josh Whyle   | TE        | 6-7         | 248        | 24       | R        | Cincinnati                          | Cincinnati, Ohio                            | D5-23<br>D5-'23          |  |  |  |  |  |
| 85       | Chig Okonkwo   | TE        | 6-3         | 238        | 24       | 2        | Maryland                            | Powder Springs, Ga.                         | D4b-'22                  |  |  |  |  |  |
| 86       | Kevin Rader  | TE        | 6-4         | 250        | 28       | 3        | Youngstown State                    | Pittsburgh, Pa.                             | FA-'22                   |  |  |  |  |  |
| 88       | Trevon Wesco   | TE        | 6-3         | 267        | 28       | 5        | West Virginia                       | Martinsburg, W.Va.                          | UFA (CHI)-'23            |  |  |  |  |  |
| 93       | Teair Tart   | DT        | 6-2         | 304        | 26       | 4        | Florida International               | Philadelphia, Pa.                           | FA-'20                   |  |  |  |  |  |
| 94       | Jaleel Johnson                                       | DT        | 6-3         | 316        | 29       | 7        | lowa                                | Brooklyn, N.Y.                              | FA-'23                   |  |  |  |  |  |
| 95<br>96 | Kyle Peko<br>Denico Autry                            | DT<br>DL  | 6-1<br>6-5  | 305<br>285 | 30       | 5<br>10  | Oregon State Mississippi State      | La Habra, Calif. Albemarle, N.C.            | FA-'23<br>UFA (IND)-'21  |  |  |  |  |  |
| 98       | Jeffery Simmons                                      | DT        | 6-4         | 305        | 26       | 5        | Mississippi State                   | Macon, Miss.                                | D1-'19                   |  |  |  |  |  |
| 99       | Rashad Weaver  | OLB       | 6-4         | 259        | 26       | 3        | Pittsburgh                          | Fort Lauderdale, Fla.                       | D4b-'21                  |  |  |  |  |  |
|          | PRACTICE SQUAD (16):                                 |           |             |            |          |          | •                                   | •   |                          |  |  |  |  |  |
| 12       | Mason Kinsey   | WR        | 5-11        | 200        | 25       | 1        | Berry College                       | Demorest, Ga.                               | FA-'21                   |  |  |  |  |  |
| 20       | Jonathan Ward  | RB        | 6-0         | 202        | 26       | 4        | Central Michigan                    | Kankakee, III.                              | FA-'22                   |  |  |  |  |  |
| 28       | Shyheim Carter                                       | DB        | 5-10        | 194        | 25       | 1        | Alabama                             | Kentwood, La.                               | FA-'22                   |  |  |  |  |  |
| 29<br>30 | Josh Thompson<br>Tay Gowan                           | DB<br>DB  | 6-0<br>6-2  | 194<br>185 | 25<br>25 | 2        | Texas<br>Central Florida            | Nacogdoches, Texas<br>Covington, Ga.        | FA-'22<br>FA-'23         |  |  |  |  |  |
| 39       | Matthew Jackson                                      | S         | 6-1         | 209        | 25       | R        | Eastern Kentucky                    | Nashville, Tenn.                            | FA-23<br>FA-'23          |  |  |  |  |  |
| 41       | Otis Reese IV  | LB        | 6-3         | 214        | 25       | R        | Mississippi                         | Leesburg, Ga.                               | FA-'23                   |  |  |  |  |  |
| 48       | Thomas Rush  | OLB       | 6-3         | 251        | 23       | R        | Minnesota                           | Marysville, Ohio                            | FA-'23                   |  |  |  |  |  |
| 61       | John Ojukwu  | OL        | 6-5         | 309        | 24       | R        | Boise State                         | Boise, Idaho                                | FA-'23                   |  |  |  |  |  |
| 73       | Lachavious Simmons                                   | OL        | 6-5         | 315        | 27       | 3        | Tennessee State                     | Selma, Ala.                                 | FA-'23                   |  |  |  |  |  |
| 76       | Andrew Rupcich                                       | OL        | 6-6         | 318        | 24       | 1        | Culver-Stockton                     | Wonder Lake, III.                           | FA-'22                   |  |  |  |  |  |
| 80       | Shi Smith  | WR        | 5-10        | 190        | 25       | 3        | South Carolina                      | Union, S.C.                                 | FA-'23                   |  |  |  |  |  |
| 82       | Tre'Shaun Harrison                                   | WR        | 5-11        | 188        | 23       | R        | Oregon State                        | Seattle, Wash.                              | FA-'23                   |  |  |  |  |  |
| 89<br>90 | Thomas Odukoya<br>Ross Blacklock                     | TE<br>DT  | 6-6<br>6-5  | 253<br>307 | 26<br>25 | 1<br>4   | Eastern Michigan<br>Texas Christian | Almere, Netherlands<br>Missouri City, Texas | FA-'22<br>FA-'23         |  |  |  |  |  |
| 92       | Marlon Davidson                                      | DT        | 6-3         | 303        | 25       | 4        | Auburn                              | Greenville, Ala.                            | FA-23                    |  |  |  |  |  |
|          | RESERVE/INJURED (7):                                 |           |             |            |          | •        |                                     |   | -                        |  |  |  |  |  |
| 5        | Kearis Jackson * (9/22)                              | WR        | 5-11        | 196        | 23       | R        | Georgia                             | Fort Valley, Ga.                            | FA-'23                   |  |  |  |  |  |
| 25       | Hassan Haskins (8/28)                                | RB        | 6-2         | 228        | 24       | 2        | Michigan                            | St. Louis, Mo.                              | D4a-'22                  |  |  |  |  |  |
| 36       | Julius Chestnut * (9/26)                             | RB        | 5-11        | 228        | 23       | 2        | Sacred Heart                        | Bowie, Md.                                  | FA-'22                   |  |  |  |  |  |
| 45       | Chance Campbell * (11/15)                            |           | 6-2         | 232        | 24       | 2        | Mississippi                         | Ellicott City, Md.                          | D6b-'22                  |  |  |  |  |  |
| 66       | Chris Hubbard * (11/25)                              | OL        | 6-4         | 295        | 32       | 10       | Alabama-Birmingham                  | Columbus, Ga.                               | FA-'23                   |  |  |  |  |  |
| 78<br>91 | Nicholas Petit-Frere * (11/11<br>Shakel Brown (8/14) | DT DT     | 6-5<br>6-3  | 316<br>295 | 24<br>24 | 2<br>R   | Ohio State<br>Troy                  | Tampa, Fla.<br>Miami, Fla.                  | D3a-'22<br>FA-'23        |  |  |  |  |  |
| JI       | RESERVE/PHYSICALLY UI                                |           |             |            | 24       | г        | поу                                 | ічнанн, Гіа.                                | 1 A- 20                  |  |  |  |  |  |
| 3        | Caleb Farley   | CB        | 6-2         | 197        | 25       | 3        | Virginia Tech                       | Maiden, N.C.                                | D1-'21                   |  |  |  |  |  |
| -        | ·-,  |           |             |            |          | -        | <b>9</b>                            |   |                          |  |  |  |  |  |
| Activ    | e Roster Count: 53                                   | As of Dec | 3 2023      |            | * Eligib | le to Re | eturn From Reserve/Injured; ( )     | - date placed on IP                         |                          |  |  |  |  |  |

Active Roster Count: 53 As of Dec. 3, 2023 \* - Eligible to Return From Reserve/Injured; ( ) - date placed on IR

### HEAD COACH: MIKE VRABEL

ASSISTANT COACHES: SHANE BOWEN (defensive coordinator), TIM KELLY (offensive coordinator), BRIAN BELL (assistant director of sports performance), SCOTT BOOKER (safeties), KYLAN BUTLER (offensive assistant), RYAN CROW (outside linebackers), TONY DEWS (tight ends), JUSTIN HAMILTON (defensive quality control), CHRIS HARRIS (defensive pass game coordinator/cornerbacks), JASON HOUGHTALING (offensive line), MATT JONES (offensive line assistant), BOBBY KING (inside linebackers), ZAK KUHR (inside linebackers assistant) ANTHONY LEVINE (special teams assistant), LORI LOCUST (defensive quality control), CHARLES LONDON (pass game coordinator/quarterbacks), CLINTON McMILLAN (defensive line assistant), ROB MOORE (wide receivers), PAT O'HARA (passing game analyst), JUSTIN OUTTEN (run game coordinator/running backs), FRANK PIRAINO (director of sports performance), TOM QUINN (special teams), HALEY ROBERTS (sports performance assistant), TYLER ROUSE (sports performance assistant), LUKE STOCKER (offensive assistant), JOHN STREICHER (director of football administration), MIKE SULLIVAN (assistant offensive line), TERRELL WILLIAMS (assistant head coach - defense/defensive line)