

SAINT THOMAS SPORTS PARK

460 Great Circle Rd. Nashville, TN 37228 615-565-4000 (same for training camp)

Park TENNESSEE TITAN

TRAINING CAMP

Saint Thomas Sports Park

NISSAN STADIUM/TICKET OPERATIONS

One Titans Way
Nashville, TN 37213
615-565-4200 (Ticket Dept.)
615-565-4300 (Nissan Stadium Administration)
(69,143 capacity)

TITANS MEDIA RELATIONS

615-565-4100

Robbie Bohren Senior Director of Communications
Dwight Spradlin Assistant Director of Media Relations

Jared Puffer Media Relations Manager Kim Smith Media Relations Assistant

Kenyah Jordan-Jackson Seasonal Media Relations Assistant

Kelly Glendenning Training Camp Assistant

TITANS' OFFICIAL WEBSITE

www.TitansOnline.com

MOBILE APP

apps.yinzcam.com/nfl/ten

SOCIAL MEDIA

Facebook: @titans Instagram: @titans Snapchat: nfltitans Twitter: @titans YouTube: /titans

ONLINE MEDIA GUIDE

www.TitansOnline.com/mediaguide

TITANS COLORS

Titans Blue (Pantone 279), Titans Navy (289), Titans Red (186), Titans Silver (877 metallic), White, DK Steel Grey (425), Wolf Grey (429)

DIVISION/CONF./LEAGUE TITLES

- Two AFL Championships (1960, 1961)
- One AFC Championship (1999)
- Four AFL Eastern Division Championships (1960, 1961, 1962, 1967)
- Two AFC South Division Championships (2002, 2008)
- Three AFC Central Division Championships (1991, 1993, 2000)
- Four AFL Championship Game Appearances (1960, 1961, 1962, 1967)
- Four AFC Championship Game Appearances (1978, 1979, 1999, 2002)
- One Super Bowl Appearance (XXXIV)
- 22 Playoff Appearances (1960, 1961, 1962, 1967, 1969, 1978, 1979, 1980, 1987, 1988, 1989, 1990, 1991, 1992, 1993, 1999, 2000, 2002, 2003, 2007, 2008, 2017)

TITANS/OILERS ALL-TIME RECORD

Regular Season:	422-456-6
Home:	243-197-2
Road:	179-259-4
As Titans:	155-149-0
As Oilers:	267-307-6
Postseason:	15-20
Home:	6-5
Road:	9-14
Super Bowl (XX	XIV): 0-1

2018 TITANS SCHEDULE

p.m. p.m. p.m. p.m. p.m. ickoff oon oon oon oon oon oon* 25 p.m.*	TV WKRN WKRN WKRN TV FOX CBS CBS FOX CBS CBS CBS CBS CBS
p.m. p.m. p.m. p.m. ickoff oon oon oon oon oon oon oon* 25 p.m.*	WKRN WKRN TV FOX CBS CBS FOX CBS CBS CBS CBS
p.m. p.m. ickoff oon oon oon oon oon oon oon* 25 p.m.*	WKRN WKRN TV FOX CBS CBS FOX CBS CBS CBS
ickoff oon oon oon oon oon oon oon	TV FOX CBS FOX CBS FOX CBS CBS
ickoff oon oon oon oon oon oon* 25 p.m.*	TV FOX CBS CBS FOX CBS CBS CBS
oon oon oon oon oon* 25 p.m.*	FOX CBS CBS FOX CBS CBS
oon oon oon oon oon* 25 p.m.*	FOX CBS CBS FOX CBS CBS
oon oon oon oon* 25 p.m.*	CBS CBS FOX CBS CBS
oon oon oon* 25 p.m.*	CBS FOX CBS CBS
oon oon* 25 p.m.*	FOX CBS CBS
oon* 25 p.m.*	CBS CBS
25 p.m.*	CBS
- 1	
30 a m	CBG
оо а. III.	CDO
15 p.m.	ESPN
oon*	CBS
oon*	CBS
15 p.m.	ESPN
05 p.m.*	CBS
20 p.m.	FOX/NFLN
oon*	CBS
ЗА	TBA
	CBS
2	15 p.m. 05 p.m.* 20 p.m. oon* 3A

FRANCHISE TIMELINE

1960–1996 Houston Oilers
1997 Team Relocates from Houston to Nashville
1997 Tennessee Oilers (Liberty Bowl, Memphis)
1998 Tennessee Oilers (Vanderbilt Stadium, Nashville)
1999-Present Tennessee Titans (Nissan Stadium, Nashville)

FRANCHISE CAREER RECORD HOLDERS

Rushing Yards	Eddie George (1996-03)	10,009
Passing Yards	Warren Moon (1984-1993)	33,685
Receiving Yards	Ernest Givins (1986-1994)	7,935
Receptions	Ernest Givins (1986-1994)	542
Interceptions	Jim Norton (1960-1968)	45
Sacks	Elvin Bethea (1968-83)	105
Field Goals	Al Del Greco (1991-2000)	246
Points	Al Del Greco (1991-2000)	1,060
Touchdowns	Eddie George (1996-2003)	74
Wins (Coach)	Jeff Fisher (1994-2010)	147
Wins (QB)	Steve McNair (1995-2005)	81

FRANCHISE SEASON RECORD HOLDERS

Rushing Yards	Chris Johnson (2009)	2,006
Passing Yards	Warren Moon (1991)	4,690
Receiving Yards	Charlie Hennigan (1961)	1,746
Receptions	Charlie Hennigan (1964)	101
Interceptions	Fred Glick (1963)	12
	Mike Reinfeldt (1979)	12
Sacks	Elvin Bethea (1973)	17
Field Goals	Al Del Greco (1998)	36
Points	Ryan Succop (2017)	136
	Al Del Greco (1998)	136
Touchdowns	Earl Campbell (1979)	19

TABLE OF CONTENTS

I. TEAM INFORMATION2-4	Austin Johnson	Preseason Defensive Stats
Eingartin Information	DaQuan Jones	Postseason Game-by-Game Team Stats243
Fingertip Information	Dennis Kelly	
Table of Contents	,	Game-by-Game Starters
Staff Directory4	Brett Kern	Game-by-Game Individual Stats 244-259
	David King	Field Goals and Scoring
II. TITANS EXECUTIVES5-11	Josh Kline113-114	Game Summaries
	Harold Landry	
Amy Adams Strunk6	Corey Levin	VII. RECORDS
Steve Underwood7	Taylor Lewan	
Jon Robinson	Dion Lewis	All-Pro and Pro Bowl Leaders 280
Jenneen Kaufman 8	Kendrick Lewis	League Season Leaders
	Bennie Logan	
Stuart Spears	Marcus Mariota	Leaders by Category
Ryan Cowden9	Tyler Marz	· ·
Brooke Ellenberger9	Rishard Matthews	Individual Records
Bob Flynn		Team Records
Vin Marino	Derrick Morgan143-148	Two-Point Conversions
Burke Nihill	Brian Orakpo	Shutouts
Ralph Ockenfels	Nate Palmer	Game-Winning Field Goals 309
	Kevin Pamphile	All-Time Return Touchdowns 310-311
III. COACHING STAFF12-27	Gimel President	Top Performances
	Kalan Reed	100-Yard Rushing Games 311-313
Mike Vrabel	Logan Ryan	300-Yard Passing Games
Matt LaFleur	Tim Semisch	100-Yard Receiving Games 314-316
Dean Pees	Tajaé Sharpe	Career 100- and 300-Yard Games 316-317
	Brandon Shippen	Top Performances by Teammates 317-318
Craig Aukerman	LeShaun Sims	Largest Win/Loss Margins
Brian Bell	Jonnu Smith	Largest Will/Loss Margins
Scott Booker17	Tye Smith	\(\(\mathrea{\pi}\) \(\mathrea{\pi}\) \(\mathrea
Shane Bowen	Quinton Spain	VIII. HISTORY
Keith Carter	Luke Stocker	
Kerry Coombs	Xavier Su'a-Filo	Year-by-Year Stats, 1960-2017 320-377
Ryan Crow		Preseason
Tony Dews	Ryan Succop	All-Time Summary 378
Matt Edwards	Phillip Supernaw	Year-by-Year Results
Chandler Henley21	Taywan Taylor	Titans vs. the NFL
Tom Kanavy	John Theus	Team-by-Team Results
Tyrone McKenzie	Brynden Trawick197-198	Titans and the NFL Draft
Rob Moore	Delanie Walker	All-Time First-Rounders
Pat O'Hara	Aaron Wallace	All-Time Selections
Matt Pees	Julius Warmsley	Picks by University 401
Taylor Porter	Cody Wichmann	Trade History, 1997-2018
Arthur Smith	Nick Williams	Free Agency History
Luke Steckel	Wesley Woodyard 214-218	All-Time Coaches Roster
John Streicher	, ,	Head Coaches Summary
Mike Sullivan	V DOOKIE EDEE ACENTS 240 220	riead Coaches Summary 410
IVIIKE SUIIIVAN	V. RUUNIE EREE AUENTS	All Time Player Poster 411 410
	V. ROOKIE FREE AGENTS219-229	All-Time Player Roster
Terrell Williams		All-Time Jersey Numbers
Terrell Williams	Austin Barnard	All-Time Jersey Numbers
	Austin Barnard	All-Time Jersey Numbers 420-427 Practice Squad Players 428-429 NFL Europa Players 430
Terrell Williams	Austin Barnard 220 Cameron Batson 220 Deontay Burnett 220-221	All-Time Jersey Numbers
Terrell Williams	Austin Barnard 220 Cameron Batson 220 Deontay Burnett 220-221 Dalyn Dawkins 221	All-Time Jersey Numbers
Terrell Williams	Austin Barnard 220 Cameron Batson 220 Deontay Burnett 220-221 Dalyn Dawkins 221 Nick DeLuca 221	All-Time Jersey Numbers 420-427 Practice Squad Players 428-429 NFL Europa Players 430 Starting Quarterback Summary 430 Year-by-Year Starting Quarterbacks 431-436 Honors 437-455
Terrell Williams 27 IV. VETERANS & DRAFT PICKS 28-218 Rosters 29-35 Alphabetical 29-30	Austin Barnard 220 Cameron Batson 220 Deontay Burnett 220-221 Dalyn Dawkins 221 Nick DeLuca 221 Matt Diaz 222	All-Time Jersey Numbers 420-427 Practice Squad Players 428-429 NFL Europa Players 430 Starting Quarterback Summary 430 Year-by-Year Starting Quarterbacks 431-436 Honors 437-455 All-Pro Selections 437-440
Terrell Williams	Austin Barnard 220 Cameron Batson 220 Deontay Burnett 220-221 Dalyn Dawkins 221 Nick DeLuca 221 Matt Diaz 222 Matt Dickerson 222	All-Time Jersey Numbers 420-427 Practice Squad Players 428-429 NFL Europa Players 430 Starting Quarterback Summary 430 Year-by-Year Starting Quarterbacks 431-436 Honors 437-455
Terrell Williams 27 IV. VETERANS & DRAFT PICKS 28-218 Rosters 29-35 Alphabetical 29-30 Numerical 30-32 Pronunciation Guide 32	Austin Barnard 220 Cameron Batson 220 Deontay Burnett 220-221 Dalyn Dawkins 221 Nick DeLuca 221 Matt Diaz 222 Matt Dickerson 222 Joseph Este 222	All-Time Jersey Numbers 420-427 Practice Squad Players 428-429 NFL Europa Players 430 Starting Quarterback Summary 430 Year-by-Year Starting Quarterbacks 431-436 Honors 437-455 All-Pro Selections 437-440
Terrell Williams 27 IV. VETERANS & DRAFT PICKS. 28-218 Rosters 29-35 Alphabetical 29-30 Numerical 30-32 Pronunciation Guide 32 Positional 33-34	Austin Barnard 220 Cameron Batson. 220 Deontay Burnett 220-221 Dalyn Dawkins 221 Nick DeLuca 221 Matt Diaz 222 Matt Dickerson 222 Joseph Este 222 Nico Falah 223	All-Time Jersey Numbers 420-427 Practice Squad Players 428-429 NFL Europa Players 430 Starting Quarterback Summary 430 Year-by-Year Starting Quarterbacks 431-436 Honors 437-455 All-Pro Selections 437-440 Pro Bowl Selections 441-442
Terrell Williams 27 IV. VETERANS & DRAFT PICKS. 28-218 Rosters 29-35 Alphabetical 29-30 Numerical 30-32 Pronunciation Guide 32 Positional 33-34 How They Were Built 35	Austin Barnard 220 Cameron Batson 220 Deontay Burnett 220-221 Dalyn Dawkins 221 Nick DeLuca 221 Matt Diaz 222 Matt Dickerson 222 Joseph Este 222	All-Time Jersey Numbers 420-427 Practice Squad Players 428-429 NFL Europa Players 430 Starting Quarterback Summary 430 Year-by-Year Starting Quarterbacks 431-436 Honors 437-455 All-Pro Selections 437-440 Pro Bowl Selections 441-442 Miscellaneous Honors 442-444 Pro Football Hall of Famers 445-454 Retired Jersey Numbers 455
Terrell Williams 27 IV. VETERANS & DRAFT PICKS 28-218 Rosters 29-35 Alphabetical 29-30 Numerical 30-32 Pronunciation Guide 32 Positional 33-34 How They Were Built 35 Daren Bates 36-37	Austin Barnard 220 Cameron Batson. 220 Deontay Burnett 220-221 Dalyn Dawkins 221 Nick DeLuca 221 Matt Diaz 222 Matt Dickerson 222 Joseph Este 222 Nico Falah 223	All-Time Jersey Numbers 420-427 Practice Squad Players 428-429 NFL Europa Players 430 Starting Quarterback Summary 430 Year-by-Year Starting Quarterbacks 431-436 Honors 437-455 All-Pro Selections 437-440 Pro Bowl Selections 441-442 Miscellaneous Honors 442-444 Pro Football Hall of Famers 445-454 Retired Jersey Numbers 455
Terrell Williams 27 IV. VETERANS & DRAFT PICKS 28-218 Rosters 29-35 Alphabetical 29-30 Numerical 30-32 Pronunciation Guide 32 Positional 33-34 How They Were Built 35 Daren Bates 36-37 Beau Brinkley 38-39	Austin Barnard 220 Cameron Batson. 220 Deontay Burnett 220-221 Dalyn Dawkins 221 Nick DeLuca 221 Matt Diaz 222 Matt Dickerson 222 Joseph Este 222 Nico Falah 223 Sharif Finch 223	All-Time Jersey Numbers 420-427 Practice Squad Players 428-429 NFL Europa Players 430 Starting Quarterback Summary 430 Year-by-Year Starting Quarterbacks 431-436 Honors 437-455 All-Pro Selections 437-440 Pro Bowl Selections 441-442 Miscellaneous Honors 442-444 Pro Football Hall of Famers 445-454 Retired Jersey Numbers 455 Titans/Oilers Hall of Fame 455
Terrell Williams 27 IV. VETERANS & DRAFT PICKS 28-218 Rosters 29-35 Alphabetical 29-30 Numerical 30-32 Pronunciation Guide 32 Positional 33-34 How They Were Built 35 Daren Bates 36-37 Beau Brinkley 38-39 Jayon Brown 40-41	Austin Barnard 220 Cameron Batson. 220 Deontay Burnett 220-221 Dalyn Dawkins 221 Nick DeLuca 221 Matt Diaz 222 Joseph Este 222 Nico Falah 223 Sharif Finch 223 Connor Flagel 224	All-Time Jersey Numbers 420-427 Practice Squad Players 428-429 NFL Europa Players 430 Starting Quarterback Summary 430 Year-by-Year Starting Quarterbacks 431-436 Honors 437-455 All-Pro Selections 437-440 Pro Bowl Selections 441-442 Miscellaneous Honors 442-444 Pro Football Hall of Famers 445-454 Retired Jersey Numbers 455 Titans/Oilers Hall of Fame 455 Oilers Logo History 456
Terrell Williams 27 IV. VETERANS & DRAFT PICKS. 28-218 Rosters 29-35 Alphabetical 29-30 Numerical 30-32 Pronunciation Guide 32 Positional 33-34 How They Were Built 35 Daren Bates 36-37 Beau Brinkley 38-39 Jayon Brown 40-41 Malcolm Butler 42-44	Austin Barnard 220 Cameron Batson. 220 Deontay Burnett 220-221 Dalyn Dawkins 221 Nick DeLuca 221 Matt Diaz 222 Matt Dickerson 222 Joseph Este 222 Nico Falah 223 Sharif Finch 223 Connor Flagel 224 Rico Gafford 224 Joshua Kalu 224-225	All-Time Jersey Numbers 420-427 Practice Squad Players 428-429 NFL Europa Players 430 Starting Quarterback Summary 430 Year-by-Year Starting Quarterbacks 431-436 Honors 437-455 All-Pro Selections 437-440 Pro Bowl Selections 441-442 Miscellaneous Honors 442-444 Pro Football Hall of Famers 445-454 Retired Jersey Numbers 455 Titans/Oilers Hall of Fame 455 Oilers Logo History 456 Stadium History 457
Terrell Williams 27 IV. VETERANS & DRAFT PICKS. 28-218 Rosters 29-35 Alphabetical 29-30 Numerical 30-32 Pronunciation Guide 32 Positional 33-34 How They Were Built 35 Daren Bates 36-37 Beau Brinkley 38-39 Jayon Brown 40-41 Malcolm Butler 42-44 Kevin Byard 45-47	Austin Barnard 220 Cameron Batson. 220 Deontay Burnett 220-221 Dalyn Dawkins 221 Nick DeLuca 221 Matt Diaz 222 Matt Dickerson 222 Joseph Este 222 Nico Falah 223 Sharif Finch 223 Connor Flagel 224 Rico Gafford 224 Joshua Kalu 224-225 Elijah Nkansah 225	All-Time Jersey Numbers 420-427 Practice Squad Players 428-429 NFL Europa Players 430 Starting Quarterback Summary 430 Year-by-Year Starting Quarterbacks 431-436 Honors 437-455 All-Pro Selections 437-440 Pro Bowl Selections 441-442 Miscellaneous Honors 442-444 Pro Football Hall of Famers 445-454 Retired Jersey Numbers 455 Titans/Oilers Hall of Fame 455 Oilers Logo History 456 Stadium History 457 Historical Highlights 458-467
Terrell Williams 27 IV. VETERANS & DRAFT PICKS. 28-218 Rosters 29-35 Alphabetical 29-30 Numerical 30-32 Pronunciation Guide 32 Positional 33-34 How They Were Built 35 Daren Bates 36-37 Beau Brinkley 38-39 Jayon Brown 40-41 Malcolm Butler 42-44 Kevin Byard 45-47 Michael Campanaro 48-49	Austin Barnard 220 Cameron Batson. 220 Deontay Burnett 220-221 Dalyn Dawkins 221 Nick DeLuca 221 Matt Diaz 222 Matt Dickerson 222 Joseph Este 222 Nico Falah 223 Sharif Finch 223 Connor Flagel 224 Rico Gafford 224 Joshua Kalu 224-225 Elijah Nkansah 225 Tobenna Okeke 225	All-Time Jersey Numbers 420-427 Practice Squad Players 428-429 NFL Europa Players 430 Starting Quarterback Summary 430 Year-by-Year Starting Quarterbacks 431-436 Honors 437-455 All-Pro Selections 437-440 Pro Bowl Selections 441-442 Miscellaneous Honors 442-444 Pro Football Hall of Famers 445-454 Retired Jersey Numbers 455 Titans/Oilers Hall of Fame 455 Oilers Logo History 456 Stadium History 457 Historical Highlights 458-467 Home/Away Win-Loss Records 468
Terrell Williams 27 IV. VETERANS & DRAFT PICKS. 28-218 Rosters 29-35 Alphabetical 29-30 Numerical 30-32 Pronunciation Guide 32 Positional 33-34 How They Were Built 35 Daren Bates 36-37 Beau Brinkley 38-39 Jayon Brown 40-41 Malcolm Butler 42-44 Kevin Byard 45-47 Michael Campanaro 48-49 Josh Carraway 50-51	Austin Barnard 220 Cameron Batson. 220 Deontay Burnett 220-221 Dalyn Dawkins 221 Nick DeLuca 221 Matt Diaz 222 Joseph Este 222 Nico Falah 223 Sharif Finch 223 Connor Flagel 224 Rico Gafford 224 Joshua Kalu 224-225 Elijah Nkansah 225 Tobenna Okeke 225 Mike Ramsay 226	All-Time Jersey Numbers 420-427 Practice Squad Players 428-429 NFL Europa Players 430 Starting Quarterback Summary 430 Year-by-Year Starting Quarterbacks 431-436 Honors 437-455 All-Pro Selections 437-440 Pro Bowl Selections 441-442 Miscellaneous Honors 442-444 Pro Football Hall of Famers 445-454 Retired Jersey Numbers 455 Titans/Oilers Hall of Fame 455 Oilers Logo History 456 Stadium History 457 Historical Highlights 458-467 Home/Away Win-Loss Records 468 Month-by-Month Records 469
Terrell Williams 27 IV. VETERANS & DRAFT PICKS. 28-218 Rosters 29-35 Alphabetical 29-30 Numerical 30-32 Pronunciation Guide 32 Positional 33-34 How They Were Built 35 Daren Bates 36-37 Beau Brinkley 38-39 Jayon Brown 40-41 Malcolm Butler 42-44 Kevin Byard 45-47 Michael Campanaro 48-49 Josh Carraway 50-51 Jarell Carter 52	Austin Barnard 220 Cameron Batson. 220 Deontay Burnett 220-221 Dalyn Dawkins 221 Nick DeLuca 221 Matt Diaz 222 Matt Dickerson 222 Joseph Este 222 Nico Falah 223 Sharif Finch 223 Connor Flagel 224 Rico Gafford 224 Joshua Kalu 224-225 Elijah Nkansah 225 Tobenna Okeke 225 Mike Ramsay 226 Devin Ross 226	All-Time Jersey Numbers 420-427 Practice Squad Players 428-429 NFL Europa Players 430 Starting Quarterback Summary 430 Year-by-Year Starting Quarterbacks 431-436 Honors 437-455 All-Pro Selections 437-440 Pro Bowl Selections 441-442 Miscellaneous Honors 442-444 Pro Football Hall of Famers 445-454 Retired Jersey Numbers 455 Titans/Oilers Hall of Fame 455 Oilers Logo History 456 Stadium History 457 Historical Highlights 458-467 Home/Away Win-Loss Records 468 Month-by-Month Records 469 Situational Win-Loss Records 470
Terrell Williams 27 IV. VETERANS & DRAFT PICKS. 28-218 Rosters 29-35 Alphabetical 29-30 Numerical 30-32 Pronunciation Guide 32 Positional 33-34 How They Were Built 35 Daren Bates 36-37 Beau Brinkley 38-39 Jayon Brown 40-41 Malcolm Butler 42-44 Kevin Byard 45-47 Michael Campanaro 48-49 Josh Carraway 50-51 Jarell Carter 52 Jurrell Casey 53-57	Austin Barnard 220 Cameron Batson. 220 Deontay Burnett 220-221 Dalyn Dawkins 221 Nick DeLuca 221 Matt Diaz 222 Matt Dickerson 222 Joseph Este 222 Nico Falah 223 Sharif Finch 223 Connor Flagel 224 Rico Gafford 224 Joshua Kalu 224-225 Elijah Nkansah 225 Tobenna Okeke 225 Mike Ramsay 226 Devin Ross 226 Robert Spillane 227	All-Time Jersey Numbers 420-427 Practice Squad Players 428-429 NFL Europa Players 430 Starting Quarterback Summary 430 Year-by-Year Starting Quarterbacks 431-436 Honors 437-445 All-Pro Selections 437-440 Pro Bowl Selections 441-442 Miscellaneous Honors 442-444 Pro Football Hall of Famers 445-454 Retired Jersey Numbers 455 Titans/Oilers Hall of Fame 455 Oilers Logo History 456 Stadium History 457 Historical Highlights 458-467 Home/Away Win-Loss Records 468 Month-by-Month Records 469 Situational Win-Loss Records 470 Primetime Results 470-471
Terrell Williams 27 IV. VETERANS & DRAFT PICKS. 28-218 Rosters 29-35 Alphabetical 29-30 Numerical 30-32 Pronunciation Guide 32 Positional 33-34 How They Were Built 35 Daren Bates 36-37 Beau Brinkley 38-39 Jayon Brown 40-41 Malcolm Butler 42-44 Kevin Byard 45-47 Michael Campanaro 48-49 Josh Carraway 50-51 Jarell Carter 52 Jurrell Casey 53-57 Will Compton 58-60	Austin Barnard 220 Cameron Batson. 220 Deontay Burnett 220-221 Dalyn Dawkins 221 Nick DeLuca 221 Matt Diaz 222 Matt Dickerson 222 Joseph Este 222 Nico Falah 223 Sharif Finch 223 Connor Flagel 224 Rico Gafford 224 Joshua Kalu 224-225 Elijah Nkansah 225 Tobenna Okeke 225 Mike Ramsay 226 Devin Ross 226 Robert Spillane 227 Aaron Stinnie 227	All-Time Jersey Numbers 420-427 Practice Squad Players 428-429 NFL Europa Players 430 Starting Quarterback Summary 430 Year-by-Year Starting Quarterbacks 431-436 Honors 437-455 All-Pro Selections 437-440 Pro Bowl Selections 441-442 Miscellaneous Honors 442-444 Pro Football Hall of Famers 445-454 Retired Jersey Numbers 455 Titans/Oilers Hall of Fame 455 Oilers Logo History 456 Stadium History 457 Historical Highlights 458-467 Home/Away Win-Loss Records 468 Month-by-Month Records 469 Situational Win-Loss Records 470 Primetime Results 470-471 Overtime History 472-474
Terrell Williams 27 IV. VETERANS & DRAFT PICKS. 28-218 Rosters 29-35 Alphabetical 29-30 Numerical 30-32 Pronunciation Guide 32 Positional 33-34 How They Were Built 35 Daren Bates 36-37 Beau Brinkley 38-39 Jayon Brown 40-41 Malcolm Butler 42-44 Kevin Byard 45-47 Michael Campanaro 48-49 Josh Carraway 50-51 Jarell Carter 52 Jurrell Casey 53-57 Will Compton 58-60 Jack Conklin 61-62	Austin Barnard 220 Cameron Batson. 220 Deontay Burnett 220-221 Dalyn Dawkins 221 Nick DeLuca 221 Matt Diaz 222 Joseph Este 222 Nico Falah 223 Sharif Finch 223 Connor Flagel 224 Rico Gafford 224 Joshua Kalu 224-225 Elijah Nkansah 225 Tobenna Okeke 225 Mike Ramsay 226 Devin Ross 226 Robert Spillane 227 Aaron Stinnie 227 Jordan Veasy 228	All-Time Jersey Numbers 420-427 Practice Squad Players 428-429 NFL Europa Players 430 Starting Quarterback Summary 430 Year-by-Year Starting Quarterbacks 431-436 Honors 437-445 All-Pro Selections 437-440 Pro Bowl Selections 441-442 Miscellaneous Honors 442-444 Pro Football Hall of Famers 445-454 Retired Jersey Numbers 455 Titans/Oilers Hall of Fame 455 Oilers Logo History 456 Stadium History 457 Historical Highlights 458-467 Home/Away Win-Loss Records 468 Month-by-Month Records 469 Situational Win-Loss Records 470 Primetime Results 470-471 Overtime History 472-474 Hottest/Coldest Games 474
Terrell Williams 27 IV. VETERANS & DRAFT PICKS 28-218 Rosters 29-35 Alphabetical 29-30 Numerical 30-32 Pronunciation Guide 32 Positional 33-34 How They Were Built 35 Daren Bates 36-37 Beau Brinkley 38-39 Jayon Brown 40-41 Malcolm Butler 42-44 Kevin Byard 45-47 Michael Campanaro 48-49 Josh Carraway 50-51 Jarell Carter 52 Jurrell Casey 53-57 Will Compton 58-60 Jack Conklin 61-62 Dane Cruikshank 63-64	Austin Barnard 220 Cameron Batson. 220 Deontay Burnett 220-221 Dalyn Dawkins 221 Nick DeLuca 221 Matt Diaz 222 Matt Dickerson 222 Joseph Este 222 Nico Falah 223 Sharif Finch 223 Connor Flagel 224 Rico Gafford 224 Joshua Kalu 224-225 Elijah Nkansah 225 Tobenna Okeke 225 Mike Ramsay 226 Devin Ross 226 Robert Spillane 227 Aaron Stinnie 227 Jordan Veasy 228 Akrum Wadley 228	All-Time Jersey Numbers 420-427 Practice Squad Players 428-429 NFL Europa Players 430 Starting Quarterback Summary 430 Year-by-Year Starting Quarterbacks 431-436 Honors 437-455 All-Pro Selections 437-440 Pro Bowl Selections 441-442 Miscellaneous Honors 442-444 Pro Football Hall of Famers 445-454 Retired Jersey Numbers 455 Titans/Oilers Hall of Fame 455 Oilers Logo History 456 Stadium History 457 Historical Highlights 458-467 Home/Away Win-Loss Records 468 Month-by-Month Records 468 Situational Win-Loss Records 470 Primetime Results 470-471 Overtime History 472-474 Hottest/Coldest Games 474 All-Time Offensive Yards/Rankings 475
Terrell Williams 27 IV. VETERANS & DRAFT PICKS 28-218 Rosters 29-35 Alphabetical 29-30 Numerical 30-32 Pronunciation Guide 32 Positional 33-34 How They Were Built 35 Daren Bates 36-37 Beau Brinkley 38-39 Jayon Brown 40-41 Malcolm Butler 42-44 Kevin Byard 45-47 Michael Campanaro 48-49 Josh Carraway 50-51 Jarell Carter 52 Jurrell Casey 53-57 Will Compton 58-60 Jack Conklin 61-62 Dane Cruikshank 63-64 Johnathan Cyprien 65-67	Austin Barnard 220 Cameron Batson. 220 Deontay Burnett 220-221 Dalyn Dawkins 221 Nick DeLuca 221 Matt Diaz 222 Matt Dickerson 222 Joseph Este 222 Nico Falah 223 Sharif Finch 223 Connor Flagel 224 Rico Gafford 224 Joshua Kalu 224-225 Elijah Nkansah 225 Tobenna Okeke 225 Mike Ramsay 226 Devin Ross 226 Robert Spillane 227 Aaron Stinnie 227 Jordan Veasy 228 Akrum Wadley 228 Damon Webb 229	All-Time Jersey Numbers 420-427 Practice Squad Players 428-429 NFL Europa Players 430 Starting Quarterback Summary 430 Year-by-Year Starting Quarterbacks 431-436 Honors 437-455 All-Pro Selections 437-440 Pro Bowl Selections 441-442 Miscellaneous Honors 442-444 Pro Football Hall of Famers 445-454 Retired Jersey Numbers 455 Titans/Oilers Hall of Fame 455 Oilers Logo History 456 Stadium History 457 Historical Highlights 458-467 Home/Away Win-Loss Records 468 Month-by-Month Records 468 Month-by-Month Records 469 Situational Win-Loss Records 470 Primetime Results 470-471 Overtime History 472-474 Hottest/Coldest Games 474 All-Time Offensive Yards/Rankings 475 All-Time Defensive Yards/Rankings 476
Terrell Williams 27 IV. VETERANS & DRAFT PICKS 28-218 Rosters 29-35 Alphabetical 29-30 Numerical 30-32 Pronunciation Guide 32 Positional 33-34 How They Were Built 35 Daren Bates 36-37 Beau Brinkley 38-39 Jayon Brown 40-41 Malcolm Butler 42-44 Kevin Byard 45-47 Michael Campanaro 48-49 Josh Carraway 50-51 Jarell Carter 52 Jurrell Casey 53-57 Will Compton 58-60 Jack Conklin 61-62 Dane Cruikshank 63-64	Austin Barnard 220 Cameron Batson. 220 Deontay Burnett 220-221 Dalyn Dawkins 221 Nick DeLuca 221 Matt Diaz 222 Matt Dickerson 222 Joseph Este 222 Nico Falah 223 Sharif Finch 223 Connor Flagel 224 Rico Gafford 224 Joshua Kalu 224-225 Elijah Nkansah 225 Tobenna Okeke 225 Mike Ramsay 226 Devin Ross 226 Robert Spillane 227 Aaron Stinnie 227 Jordan Veasy 228 Akrum Wadley 228	All-Time Jersey Numbers 420-427 Practice Squad Players 428-429 NFL Europa Players 430 Starting Quarterback Summary 430 Year-by-Year Starting Quarterbacks 431-436 Honors 437-455 All-Pro Selections 437-440 Pro Bowl Selections 441-442 Miscellaneous Honors 442-444 Pro Football Hall of Famers 445-454 Retired Jersey Numbers 455 Titans/Oilers Hall of Fame 455 Oilers Logo History 456 Stadium History 457 Historical Highlights 458-467 Home/Away Win-Loss Records 468 Month-by-Month Records 468 Situational Win-Loss Records 470 Primetime Results 470-471 Overtime History 472-474 Hottest/Coldest Games 474 All-Time Offensive Yards/Rankings 475
Terrell Williams 27 IV. VETERANS & DRAFT PICKS 28-218 Rosters 29-35 Alphabetical 29-30 Numerical 30-32 Pronunciation Guide 32 Positional 33-34 How They Were Built 35 Daren Bates 36-37 Beau Brinkley 38-39 Jayon Brown 40-41 Malcolm Butler 42-44 Kevin Byard 45-47 Michael Campanaro 48-49 Josh Carraway 50-51 Jarell Carter 52 Jurrell Casey 53-57 Will Compton 58-60 Jack Conklin 61-62 Dane Cruikshank 63-64 Johnathan Cyprien 65-67	Austin Barnard 220 Cameron Batson. 220 Deontay Burnett 220-221 Dalyn Dawkins 221 Nick DeLuca 221 Matt Diaz 222 Matt Dickerson 222 Joseph Este 222 Nico Falah 223 Sharif Finch 223 Connor Flagel 224 Rico Gafford 224 Joshua Kalu 224-225 Elijah Nkansah 225 Tobenna Okeke 225 Mike Ramsay 226 Devin Ross 226 Robert Spillane 227 Aaron Stinnie 227 Jordan Veasy 228 Akrum Wadley 228 Damon Webb 229 Ethan Wolf 229	All-Time Jersey Numbers 420-427 Practice Squad Players 428-429 NFL Europa Players 430 Starting Quarterback Summary 430 Year-by-Year Starting Quarterbacks 431-436 Honors 437-445 All-Pro Selections 437-440 Pro Bowl Selections 441-442 Miscellaneous Honors 442-444 Pro Football Hall of Famers 445-454 Retired Jersey Numbers 455 Titans/Oilers Hall of Fame 455 Oilers Logo History 456 Stadium History 457 Historical Highlights 458-467 Home/Away Win-Loss Records 468 Situational Win-Loss Records 469 Situational Win-Loss Records 470 Primetime Results 470-471 Overtime History 472-474 Hottest/Coldest Games 474 All-Time Offensive Yards/Rankings 475 All-Time Defensive Yards/Rankings 476 Attendance 477-478
Terrell Williams 27 IV. VETERANS & DRAFT PICKS. 28-218 Rosters 29-35 Alphabetical 29-30 Numerical 30-32 Pronunciation Guide 32 Positional 33-34 How They Were Built 35 Daren Bates 36-37 Beau Brinkley 38-39 Jayon Brown 40-41 Malcolm Butler 42-44 Kevin Byard 45-47 Michael Campanaro 48-49 Josh Carraway 50-51 Jarell Carter 52 Jurrell Casey 53-57 Will Compton 58-60 Jack Conklin 61-62 Dane Cruikshank 63-64 Johnathan Cyprien 65-67 Corey Davis 68-69	Austin Barnard 220 Cameron Batson. 220 Deontay Burnett 220-221 Dalyn Dawkins 221 Nick DeLuca 221 Matt Diaz 222 Matt Dickerson 222 Joseph Este 222 Nico Falah 223 Sharif Finch 223 Connor Flagel 224 Rico Gafford 224 Joshua Kalu 224-225 Elijah Nkansah 225 Tobenna Okeke 225 Mike Ramsay 226 Devin Ross 226 Robert Spillane 227 Aaron Stinnie 227 Jordan Veasy 228 Akrum Wadley 228 Damon Webb 229	All-Time Jersey Numbers 420-427 Practice Squad Players 428-429 NFL Europa Players 430 Starting Quarterback Summary 430 Year-by-Year Starting Quarterbacks 431-436 Honors 437-455 All-Pro Selections 437-440 Pro Bowl Selections 441-442 Miscellaneous Honors 442-444 Pro Football Hall of Famers 445-454 Retired Jersey Numbers 455 Titans/Oilers Hall of Fame 455 Oilers Logo History 456 Stadium History 457 Historical Highlights 458-467 Home/Away Win-Loss Records 468 Month-by-Month Records 468 Month-by-Month Records 469 Situational Win-Loss Records 470 Primetime Results 470-471 Overtime History 472-474 Hottest/Coldest Games 474 All-Time Offensive Yards/Rankings 475 All-Time Defensive Yards/Rankings 476
Terrell Williams 27 IV. VETERANS & DRAFT PICKS 28-218 Rosters 29-35 Alphabetical 29-30 Numerical 30-32 Pronunciation Guide 32 Positional 33-34 How They Were Built 35 Daren Bates 36-37 Beau Brinkley 38-39 Jayon Brown 40-41 Malcolm Butler 42-44 Kevin Byard 45-47 Michael Campanaro 48-49 Josh Carraway 50-51 Jarell Carter 52 Jurrell Casey 53-57 Will Compton 58-60 Jack Conklin 61-62 Dane Cruikshank 63-64 Johnathan Cyprien 65-67 Corey Davis 68-69 Kevin Dodd 70-71	Austin Barnard 220 Cameron Batson. 220 Deontay Burnett 220-221 Dalyn Dawkins 221 Nick DeLuca 221 Matt Diaz 222 Matt Dickerson 222 Joseph Este 222 Nico Falah 223 Sharif Finch 223 Connor Flagel 224 Rico Gafford 224 Joshua Kalu 224-225 Elijah Nkansah 225 Tobenna Okeke 225 Mike Ramsay 226 Devin Ross 226 Robert Spillane 227 Aaron Stinnie 227 Jordan Veasy 228 Akrum Wadley 228 Damon Webb 229 Ethan Wolf 229 VI. 2017 REVIEW 230-278	All-Time Jersey Numbers 420-427 Practice Squad Players 428-429 NFL Europa Players 430 Starting Quarterback Summary 430 Year-by-Year Starting Quarterbacks 431-436 Honors 437-445 All-Pro Selections 437-440 Pro Bowl Selections 441-442 Miscellaneous Honors 442-444 Pro Football Hall of Famers 445-454 Retired Jersey Numbers 455 Titans/Oilers Hall of Fame 455 Oilers Logo History 456 Stadium History 457 Historical Highlights 458-467 Home/Away Win-Loss Records 468 Situational Win-Loss Records 469 Situational Win-Loss Records 470 Primetime Results 470-471 Overtime History 472-474 Hottest/Coldest Games 474 All-Time Offensive Yards/Rankings 475 All-Time Defensive Yards/Rankings 476 Attendance 477-478
Terrell Williams 27 IV. VETERANS & DRAFT PICKS 28-218 Rosters 29-35 Alphabetical 29-30 Numerical 30-32 Pronunciation Guide 32 Positional 33-34 How They Were Built 35 Daren Bates 36-37 Beau Brinkley 38-39 Jayon Brown 40-41 Malcolm Butler 42-44 Kevin Byard 45-47 Michael Campanaro 48-49 Josh Carraway 50-51 Jarell Carter 52 Jurrell Casey 53-57 Will Compton 58-60 Jack Conklin 61-62 Dane Cruikshank 63-64 Johnathan Cyprien 65-67 Corey Davis 68-69 Kevin Dodd 70-71 Rashaan Evans 72-73 Luke Falk 74-75	Austin Barnard 220 Cameron Batson. 220 Deontay Burnett 220-221 Dalyn Dawkins 221 Nick DeLuca 221 Matt Diaz 222 Matt Dickerson 222 Joseph Este 222 Nico Falah 223 Sharif Finch 223 Connor Flagel 224 Rico Gafford 224 Joshua Kalu 224-225 Elijah Nkansah 225 Tobenna Okeke 225 Mike Ramsay 226 Devin Ross 226 Robert Spillane 227 Aaron Stinnie 227 Jordan Veasy 228 Akrum Wadley 228 Damon Webb 229 Ethan Wolf 229	All-Time Jersey Numbers 420-427 Practice Squad Players 428-429 NFL Europa Players 430 Starting Quarterback Summary 430 Year-by-Year Starting Quarterbacks 431-436 Honors 437-445 All-Pro Selections 437-440 Pro Bowl Selections 441-442 Miscellaneous Honors 442-444 Pro Football Hall of Famers 445-454 Retired Jersey Numbers 455 Titans/Oilers Hall of Fame 455 Oilers Logo History 456 Stadium History 457 Historical Highlights 458-467 Home/Away Win-Loss Records 468 Situational Win-Loss Records 469 Situational Win-Loss Records 470 Primetime Results 470-471 Overtime History 472-474 Hottest/Coldest Games 474 All-Time Offensive Yards/Rankings 475 All-Time Defensive Yards/Rankings 476 Attendance 477-478
Terrell Williams 27 IV. VETERANS & DRAFT PICKS 28-218 Rosters 29-35 Alphabetical 29-30 Numerical 30-32 Pronunciation Guide 32 Positional 35 How They Were Built 35 Daren Bates 36-37 Beau Brinkley 38-39 Jayon Brown 40-41 Malcolm Butler 42-44 Kevin Byard 45-47 Michael Campanaro 48-49 Josh Carraway 50-51 Jarell Carter 52 Jurrell Casey 53-57 Will Compton 58-60 Jack Conklin 61-62 Dane Cruikshank 63-64 Johnathan Cyprien 65-67 Corey Davis 68-69 Kevin Dodd 70-71 Rashaan Evans 72-73 Luke Falk 74-75 Anthony Firkser 76	Austin Barnard 220 Cameron Batson. 220 Deontay Burnett 220-221 Dalyn Dawkins 221 Nick DeLuca 221 Matt Diaz 222 Matt Dickerson 222 Joseph Este 222 Nico Falah 223 Sharif Finch 223 Connor Flagel 224 Rico Gafford 224 Joshua Kalu 224-225 Elijah Nkansah 225 Tobenna Okeke 225 Mike Ramsay 226 Devin Ross 226 Robert Spillane 227 Aaron Stinnie 227 Jordan Veasy 228 Akrum Wadley 228 Damon Webb 229 Ethan Wolf 229 VI. 2017 REVIEW 230-278	All-Time Jersey Numbers 420-427 Practice Squad Players 428-429 NFL Europa Players 430 Starting Quarterback Summary 430 Year-by-Year Starting Quarterbacks 431-436 Honors 437-455 All-Pro Selections 437-440 Pro Bowl Selections 441-442 Miscellaneous Honors 442-444 Pro Football Hall of Famers 445-454 Retired Jersey Numbers 455 Titans/Oilers Hall of Fame 455 Oilers Logo History 456 Stadium History 457 Historical Highlights 458-467 Home/Away Win-Loss Records 468 Month-by-Month Records 469 Situational Win-Loss Records 470 Primetime Results 470-471 Overtime History 472-474 Hottest/Coldest Games 474 All-Time Offensive Yards/Rankings 475 All-Time Defensive Yards/Rankings 476 Attendance 477-478 IX. PLAYOFF HISTORY 480
Terrell Williams 27 IV. VETERANS & DRAFT PICKS. 28-218 Rosters 29-35 Alphabetical 29-30 Numerical 30-32 Pronunciation Guide 32 Positional 33-34 How They Were Built 35 Daren Bates 36-37 Beau Brinkley 38-39 Jayon Brown 40-41 Malcolm Butler 42-44 Kevin Byard 45-47 Michael Campanaro 48-49 Josh Carraway 50-51 Jarell Carter 52 Jurrell Casey 53-57 Will Compton 58-60 Jack Conklin 61-62 Dane Cruikshank 63-64 Johnathan Cyprien 65-67 Corey Davis 68-69 Kevin Dodd 70-71 Rashaan Evans 72-73 Luke Falk 74-75 Anthony Firkser 76 David Fluellen 77-78	Austin Barnard 220 Cameron Batson. 220 Deontay Burnett 220-221 Dalyn Dawkins 221 Nick DeLuca 221 Matt Diaz 222 Matt Dickerson 222 Joseph Este 222 Nico Falah 223 Sharif Finch 223 Connor Flagel 224 Rico Gafford 224 Joshua Kalu 224-225 Elijah Nkansah 225 Tobenna Okeke 225 Mike Ramsay 226 Devin Ross 226 Robert Spillane 227 Aaron Stinnie 227 Jordan Veasy 228 Akrum Wadley 228 Damon Webb 229 Ethan Wolf 229 VI. 2017 REVIEW 230-278	All-Time Jersey Numbers 420-427 Practice Squad Players 428-429 NFL Europa Players 430 Starting Quarterback Summary 430 Year-by-Year Starting Quarterbacks 431-436 Honors 437-445 All-Pro Selections 437-440 Pro Bowl Selections 441-442 Miscellaneous Honors 442-444 Pro Football Hall of Famers 445-454 Retired Jersey Numbers 455 Titans/Oilers Hall of Fame 455 Oilers Logo History 456 Stadium History 457 Historical Highlights 458-467 Home/Away Win-Loss Records 468 Month-by-Month Records 469 Situational Win-Loss Records 470 Primetime Results 470-471 Overtime History 472-474 Hottest/Coldest Games 474 All-Time Offensive Yards/Rankings 475 All-Time Defensive Yards/Rankings 476 Attendance 477-478 IX. PLAYOFF HISTORY 479-505
Terrell Williams 27 IV. VETERANS & DRAFT PICKS 28-218 Rosters 29-35 Alphabetical 29-30 Numerical 30-32 Pronunciation Guide 32 Positional 33-34 How They Were Built 35 Daren Bates 36-37 Beau Brinkley 38-39 Jayon Brown 40-41 Malcolm Butler 42-44 Kevin Byard 45-47 Michael Campanaro 48-49 Josh Carraway 50-51 Jarell Carter 52 Jurrell Casey 53-57 Will Compton 58-60 Jack Conklin 61-62 Dane Cruikshank 63-64 Johnathan Cyprien 65-67 Corey Davis 68-69 Kevin Dodd 70-71 Rashaan Evans 72-73 Luke Falk 74-75 Anthony Firkser 76 David Fluellen 77-78 Blaine Gabbert 79-83 </td <td>Austin Barnard 220 Cameron Batson. 220 Deontay Burnett 220-221 Dalyn Dawkins 221 Nick DeLuca 221 Matt Diaz 222 Matt Dickerson 222 Joseph Este 222 Nico Falah 223 Sharif Finch 223 Connor Flagel 224 Rico Gafford 224 Joshua Kalu 224-225 Elijah Nkansah 225 Tobenna Okeke 225 Mike Ramsay 226 Devin Ross 226 Robert Spillane 227 Aaron Stinnie 227 Jordan Veasy 228 Damon Webb 229 Ethan Wolf 229 VI. 2017 REVIEW 230-278 2017-18 Transactions 231-232 Participation Chart 233-234</td> <td>All-Time Jersey Numbers 420-427 Practice Squad Players 428-429 NFL Europa Players 430 Starting Quarterback Summary 430 Year-by-Year Starting Quarterbacks 431-436 Honors 437-455 All-Pro Selections 437-440 Pro Bowl Selections 441-442 Miscellaneous Honors 442-444 Pro Football Hall of Famers 445-454 Retired Jersey Numbers 455 Titans/Oilers Hall of Fame 455 Oilers Logo History 456 Stadium History 457 Historical Highlights 458-467 Home/Away Win-Loss Records 468 Month-by-Month Records 469 Situational Win-Loss Records 470 Primetime Results 470-471 Overtime History 472-474 Hottest/Coldest Games 475 All-Time Offensive Yards/Rankings 475 All-Time Defensive Yards/Rankings 476 Attendance 477-478 IX. PLAYOFF HISTORY 480 All-Time Playoff Leaders 481</td>	Austin Barnard 220 Cameron Batson. 220 Deontay Burnett 220-221 Dalyn Dawkins 221 Nick DeLuca 221 Matt Diaz 222 Matt Dickerson 222 Joseph Este 222 Nico Falah 223 Sharif Finch 223 Connor Flagel 224 Rico Gafford 224 Joshua Kalu 224-225 Elijah Nkansah 225 Tobenna Okeke 225 Mike Ramsay 226 Devin Ross 226 Robert Spillane 227 Aaron Stinnie 227 Jordan Veasy 228 Damon Webb 229 Ethan Wolf 229 VI. 2017 REVIEW 230-278 2017-18 Transactions 231-232 Participation Chart 233-234	All-Time Jersey Numbers 420-427 Practice Squad Players 428-429 NFL Europa Players 430 Starting Quarterback Summary 430 Year-by-Year Starting Quarterbacks 431-436 Honors 437-455 All-Pro Selections 437-440 Pro Bowl Selections 441-442 Miscellaneous Honors 442-444 Pro Football Hall of Famers 445-454 Retired Jersey Numbers 455 Titans/Oilers Hall of Fame 455 Oilers Logo History 456 Stadium History 457 Historical Highlights 458-467 Home/Away Win-Loss Records 468 Month-by-Month Records 469 Situational Win-Loss Records 470 Primetime Results 470-471 Overtime History 472-474 Hottest/Coldest Games 475 All-Time Offensive Yards/Rankings 475 All-Time Defensive Yards/Rankings 476 Attendance 477-478 IX. PLAYOFF HISTORY 480 All-Time Playoff Leaders 481
Terrell Williams 27 IV. VETERANS & DRAFT PICKS 28-218 Rosters 29-35 Alphabetical 29-30 Numerical 30-32 Pronunciation Guide 32 Positional 33-34 How They Were Built 35 Daren Bates 36-37 Beau Brinkley 38-39 Jayon Brown 40-41 Malcolm Butler 42-44 Kevin Byard 45-47 Michael Campanaro 48-49 Josh Carraway 50-51 Jarell Carter 52 Jurrell Casey 53-57 Will Compton 58-60 Jack Conklin 61-62 Dane Cruikshank 63-64 Johnathan Cyprien 65-67 Corey Davis 68-69 Kevin Dodd 70-71 Rashaan Evans 72-73 Luke Falk 74-75 Anthony Firkser 76 David Fluellen 77-78 Blaine Gabbert 79-83	Austin Barnard 220 Cameron Batson. 220 Deontay Burnett 220-221 Dalyn Dawkins 221 Nick DeLuca 221 Matt Diaz 222 Matt Dickerson 222 Joseph Este 222 Nico Falah 223 Sharif Finch 223 Connor Flagel 224 Rico Gafford 224 Joshua Kalu 224-225 Elijah Nkansah 225 Tobenna Okeke 225 Mike Ramsay 226 Devin Ross 226 Robert Spillane 227 Aaron Stinnie 227 Jordan Veasy 228 Akrum Wadley 228 Damon Webb 229 Ethan Wolf 229 VI. 2017 REVIEW 230-278 2017-18 Transactions 231-232 Participation Chart 233-234 Regular Season Stats 235	All-Time Jersey Numbers 420-427 Practice Squad Players 428-429 NFL Europa Players 430 Starting Quarterback Summary 430 Year-by-Year Starting Quarterbacks 431-436 Honors 437-445 All-Pro Selections 437-440 Pro Bowl Selections 441-442 Miscellaneous Honors 442-444 Pro Football Hall of Famers 445-454 Retired Jersey Numbers 455 Titans/Oilers Hall of Fame 455 Oilers Logo History 456 Stadium History 457 Historical Highlights 458-467 Home/Away Win-Loss Records 468 Situational Win-Loss Records 469 Situational Win-Loss Records 470 Primetime Results 470-471 Overtime History 472-474 Holtest/Coldest Games 474 All-Time Offensive Yards/Rankings 476 Attendance 477-478 IX. PLAYOFF HISTORY 479-505 Franchise Playoff Game History 480 </td
Terrell Williams 27 IV. VETERANS & DRAFT PICKS 28-218 Rosters 29-35 Alphabetical 29-30 Numerical 30-32 Pronunciation Guide 32 Positional 33-34 How They Were Built 35 Daren Bates 36-37 Beau Brinkley 38-39 Jayon Brown 40-41 Malcolm Butler 42-44 Kevin Byard 45-47 Michael Campanaro 48-49 Josh Carraway 50-51 Jarell Carter 52 Jurrell Casey 53-57 Will Compton 58-60 Jack Conklin 61-62 Dane Cruikshank 63-64 Johnathan Cyprien 65-67 Corey Davis 68-69 Kevin Dodd 70-71 Rashaan Evans 72-73 Luke Falk 74-75 Anthony Firkser 76 David Fluellen 77-78 Blaine Gabbert 79-83	Austin Barnard 220 Cameron Batson. 220 Deontay Burnett 220-221 Dalyn Dawkins 221 Nick DeLuca 221 Matt Diaz 222 Matt Dickerson 222 Joseph Este 222 Nico Falah 223 Sharif Finch 223 Connor Flagel 224 Rico Gafford 224 Joshua Kalu 224-225 Elijah Nkansah 225 Tobenna Okeke 225 Mike Ramsay 226 Devin Ross 226 Robert Spillane 227 Aaron Stinnie 227 Jordan Veasy 228 Akrum Wadley 228 Damon Webb 229 VI. 2017 REVIEW 230-278 2017-18 Transactions 231-232 Participation Chart 233-234 Regular Season Stats 235 Regular Season Defensive Stats 236	All-Time Jersey Numbers 420-427 Practice Squad Players 428-429 NFL Europa Players 430 Starting Quarterback Summary 430 Year-by-Year Starting Quarterbacks 431-436 Honors 437-445 All-Pro Selections 437-440 Pro Bowl Selections 441-442 Miscellaneous Honors 442-444 Pro Football Hall of Famers 445-454 Retired Jersey Numbers 455 Titans/Oilers Hall of Fame 455 Oilers Logo History 456 Stadium History 457 Historical Highlights 458-467 Home/Away Win-Loss Records 468 Month-by-Month Records 469 Situational Win-Loss Records 470 Primetime Results 470-471 Overtime History 472-474 Hottest/Coldest Games 474 All-Time Offensive Yards/Rankings 475 All-Time Defensive Yards/Rankings 476 Attendance 477-478 IX. PLAYOFF HISTORY 480 All-Time Playoff Leaders 481
Terrell Williams 27 IV. VETERANS & DRAFT PICKS 28-218 Rosters 29-35 Alphabetical 29-30 Numerical 30-32 Pronunciation Guide 32 Positional 33-34 How They Were Built 35 Daren Bates 36-37 Beau Brinkley 38-39 Jayon Brown 40-41 Malcolm Butler 42-44 Kevin Byard 45-47 Michael Campanaro 48-49 Josh Carraway 50-51 Jarell Carter 52 Jurrell Casey 53-57 Will Compton 58-60 Jack Conklin 61-62 Dane Cruikshank 63-64 Johnathan Cyprien 65-67 Corey Davis 68-69 Kevin Dodd 70-71 Rashaan Evans 72-73 Luke Falk 74-75 Anthony Firkser 76 David Fluellen 77-78 Blaine Gabbert 79-83	Austin Barnard 220 Cameron Batson. 220 Deontay Burnett 220-221 Dalyn Dawkins 221 Nick DeLuca 221 Matt Diaz 222 Matt Dickerson 222 Joseph Este 222 Nico Falah 223 Sharif Finch 223 Connor Flagel 224 Rico Gafford 224 Joshua Kalu 224-225 Elijah Nkansah 225 Tobenna Okeke 225 Mike Ramsay 226 Devin Ross 226 Robert Spillane 227 Aaron Stinnie 227 Jordan Veasy 228 Akrum Wadley 228 Damon Webb 229 Ethan Wolf 229 VI. 2017 REVIEW 230-278 2017-18 Transactions 231-232 Participation Chart 233-234 Regular Season Defensive Stats 236 Postseason Stats 236	All-Time Jersey Numbers 420-427 Practice Squad Players 428-429 NFL Europa Players 430 Starting Quarterback Summary 430 Year-by-Year Starting Quarterbacks 431-436 Honors 437-445 All-Pro Selections 437-440 Pro Bowl Selections 441-442 Miscellaneous Honors 442-444 Pro Football Hall of Famers 445-454 Retired Jersey Numbers 455 Titans/Oilers Hall of Fame 455 Oilers Logo History 456 Stadium History 457 Historical Highlights 458-467 Home/Away Win-Loss Records 468 Situational Win-Loss Records 469 Situational Win-Loss Records 470 Primetime Results 470-471 Overtime History 472-474 Holtest/Coldest Games 474 All-Time Offensive Yards/Rankings 476 Attendance 477-478 IX. PLAYOFF HISTORY 479-505 Franchise Playoff Game History 480 </td

TITANS STAFF DIRECTORY

OWNERSHIP

Amy Adams Strunk.... Controlling Owner and Co-Chairman, Board of Directors Susie Adams Smith ... Co-Chairman, Board of Directors

Kenneth S. Adams, IV . Board of Directors Barclay Adams

Susan Lewis

EXECUTIVES

Steve Underwood.... President and CEO

Jon Robinson Executive Vice President/General

Manager

Jenneen Kaufman Senior Vice President and CFO Stuart Spears Senior Vice President and Chief

Revenue Officer

VICE PRESIDENTS

Ryan Cowden Vice President of Player Personnel Brooke Ellenberger ... Vice President of Ticketing Bob Flynn Vice President of Facilities and Game Day Operations Vin Marino Vice President of Football Administration Burke Nihill Vice President and General Counsel Ralph Ockenfels Vice President of Marketing and Broadcast & Digital Rights

COACHING

Mike Vrabel Head Coach

Matt LaFleur Offensive Coordinator Dean Pees Defensive Coordinator Craig Aukerman Special Teams

Brian Bell Strength & Conditioning Assistant

Scott Booker Defensive Assistant Shane Bowen Outside Linebackers Keith Carter Offensive Line Kerry Coombs Secondary Ryan Crow Defensive Assistant Tony Dews Running Backs Matt Edwards Assistant Special Teams

Chandler Henley Quality Control Tom Kanavy Strength & Conditioning Tyrone McKenzie Inside Linebackers Rob Moore Wide Receivers Pat O'Hara Quarterbacks

Matt Pees Quality Control Taylor Porter Strength & Conditioning Assistant

Arthur Smith Tight Ends Luke Steckel Offensive Assistant Mike Sullivan Offensive Assistant Terrell Williams Defensive Line John Streicher Assistant to Head Coach

FOOTBALL OPERATIONS

Football Administration

Jon Robinson Executive Vice President/General Manager Vin Marino Vice President of Football Administration

Carly Mygrants Executive Assistant to EVP & General Manager/Football Administration

Coordinator

Player Personnel

Ryan Cowden Vice President of Player Personnel Brian Gardner Director of Pro Scouting Jon Salge Director of College Scouting

Brandon Taylor National Scout

Kevin Turks Assistant Director of Pro Scouting Mike Boni College Scout

Patrick Callaway College Scout Tom Roth College Scout Wes Slay College Scout Dale Thompson National College Scout

T.J. Earley College Scout Casey Callahan Pro Scout Tosin Kazeem Scouting Coordinator Patrick Woo Scouting Assistant Rob Riederer Scouting Assistant

Player Engagement

Chic Ejiasi..... Director of Player Engagement

Equipment

Paul Noska..... Equipment Manager Joey Barranco Assistant Equipment Manager Matt Thompson. Equipment Assistant George Cheng Equipment Assistant John Bartlett Equipment Assistant

Anthony Pastrana.... Video Director Craig Patterson. Assistant Video Director

George Momirovic . . . Video Assistant

Team Operations

Brent Akers..... Director of Team Operations Chris Matusek. Team Operations Coordinator Max Curtis Team Operations Assistant Luke Morrow Team Operations Assistant

Medical Staff

Todd Toriscelli Director of Sports Medicine

Adrian Dixon Assistant Athletic Trainer/Rehabilitation

Coordinator

Matt Gregg Assistant Athletic Trainer Don Moseley Assistant Athletic Trainer Jon Takahashi Assistant Athletic Trainer Dr. Thomas Byrd Team Physician

Dr. David Moore Team Physician Dr. Craig Rutland Team Physician Dr. John Williams Team Physician

ADMINISTRATION

Broadcasting

Mike Keith..... Senior Director of Broadcasting

Amie Wells Broadcast Coordinator

Cheerleading & Mascot

Stacie Kinder Director of Cheerleaders and Mascot Entertainment Justin Sullivan. Mascot Coordinator Jackie Pfeiffer..... Cheerleaders and Mascot

Entertainment Assistant

T-Rac Mascot

Communications

Robbie Bohren Senior Director of Communications Gary Glenn..... Senior Director of Digital Media

Jim Wyatt Senior Writer/Editor

Dwight Spradlin Assistant Director of Media Relations Jared Puffer Media Relations Manager

Nate Bain Social Media Manager Kim Smith Media Relations Assistant

Community Relations

Tina Tuggle..... Director of Community Relations Josh Corey Football Outreach Coordinator Susanna Nickell Community Relations Coordinator Natalie Johnson Community Relations Assistant

Event Presentation and Production

David Schindler Senior Director/Executive Producer of **Event Presentation & Production**

Brian Seeliger..... Event Game Day Producer Jeff Harding Assistant Director of Digital Media Ashley Farrell Digital Media Manager

Bill Flanagan Associate Producer Todd Gray Associate Producer Michael Deuel Associate Producer

Event Presentation and Production

Bob FlynnVice President of Facilities and Game Day Operations

Walter Overton General Manager/Nissan Stadium

Jeff Rhinehart Facilities Manager Floyd Hyde Stadium Safety Coordinator

George Sargent Engineering Manager Derek Amelunke Audio/Visual Technician

Scot Baldwin Electrician

James Bohling Operations Technician Anthony King Audio/Visual Technician David Maynor Maintenance Technician Jose Reyes Maintenance Technician Clifford Thomas Maintenance Technician Jerry Woodall Maintenance Technician

Lorena Keenan Operations Assistant

Finance/Human Resources

Jenneen Kaufman Senior Vice President and CFO Shereme Siewnarine . . Director of Finance Shannon McPeters Payroll/Accounting Services

Allie Lessmiller HR Manager Ryan Thramer. Accounting Manager Justin Holt..... Accounting Coordinator

Nick Hahn..... Accounting Administrative Assistant

General

Amanda Birk Executive Assistant to the President

and CEO

Graphic Design

Bryan Rumfola Graphic Design Manager Lauren Lott Graphic Design Associate

Grounds

Terry Porch Sports Field Manager Michael Henry Sports Field Coordinator Austyn Carter Sports Field Assistant Katie Deppen Sports Field Assistant Dudley Johnson Sports Field Assistant

Information Technology

Russ Hudson Director of Information Systems Canton Cooper..... Assistant Director of Information

Systems Joel Kronk. Software Developer

Paul Fenner Information Systems Support

Specialist

Willie Nelson..... Information Systems Assistant

Burke Nihill Vice President and General Counsel Jorene Martin Assistant to Senior VP and General

Counsel

Marketing

Ralph Ockenfels Vice President of Marketing and Broadcast & Digital Rights Brad McClanahan.... Director of Marketing Lynne McCracken. Client Services Manager

Patrick Scully Sponsorship Sales Coordinator Toks Sokoya Marketing Coordinator

Amanda Sowa Marketing & Sponsorship Services

Associate

Security

John Albertson Director of Security Jeb Johnston Security Coordinator

Stadium Events

Tara Henderson Stadium Event Manager Rachel Guymon Stadium Event Sales Manager Kate Dickerson Stadium Event Services Coordinator Kristen Sheft Stadium Event Services Assistant Jared Jones Stadium Event Operations Assistant

Tickets

Brooke Ellenberger . . . Vice President of Ticketing Bill Wainwright Director of Suite Sales and Services Stephanie Atkins Manager of Ticket Services Chris Sprunger Manager of Ticket Operations Josh Ward Manager of Ticket Sales Sara DeVene CRM Coordinator Brad Putch Suite Sales Coordinator

Calli Johnson Customer Service Coordinator Jim Rice Group Sales Coordinator Matt Youtsey Ticket Operations Coordinator Justin Baker Acct. Exec. - Ticket Sales

Emily Brown Acct. Exec. - Season Ticket Services Jamie DeRatt Acct. Exec. - Season Ticket Services

Rob Donaldson Acct. Exec. - Ticket Sales Brian Giangiulio Acct. Exec. - Ticket Sales

Brock Hurtle Acct. Exec. - Season Ticket Services Jake Kopczyk Acct. Exec. - Season Ticket Services Helen Lee Acct. Exec. - Season Ticket Services

Joey Meredith Acct. Exec. - Ticket Sales

Sean Mihalik Acct. Exec. - Season Ticket Services Chris Pearlman Acct. Exec. - Ticket Sales

Drew Silver Acct. Exec. - Group Sales Kevin Soto Acct. Exec. - Group Sales Clayton Wilburn Acct. Exec. - Ticket Sales



TITANS EXECUTIVES

Tennessee Titans 2018 Media Guide Titans Executives

Amy Adams Strunk assumed the role of controlling owner of the team in March 2015, and also serves as the co-chairman of the franchise's Board of Directors.

In her time as controlling owner Strunk has transformed the franchise through her vision, commitment and hires that have set the team on an ascending trajectory. She hired Jon Robinson as General Manager and Mike Vrabel as head coach, while also installing Steve Underwood to the position of President and CEO. Additionally, she has annually committed significant resources to upgrade Nissan Stadium and the team's practice facility, Saint Thomas Sports Park. Strunk also continues to grow the administrative staff for the franchise with significant additions across different departments. All those changes translated to success on the field as the Titans went from a three-win team in 2015, to 9-7 records in the past two campaigns and a playoff win at Kansas City last year. The playoff victory was the first for the franchise since 2003.

This past offseason, she collaborated with Nashville city officials to secure the 2019 NFL Draft, which is arguably the biggest sports event to come to Nashville.

One of the daughters of Titans franchise founder K.S. "Bud" Adams, Jr., Strunk was raised on football and is proud of her father's role in founding the American Football League as well as the decades of leadership he provided not only to the Titans franchise, but also to the National Football League. Her goal is to build upon that legacy and establish the Titans as one of the league's elite franchises.

An independent businesswoman for more than 30 years, Strunk is the owner and president of both Kenada Farms and the Little River Oil and Gas Company. She has been significantly involved in the family's farming and ranching businesses, including serving as the vice president of Bud Adams



Ranches, Inc. These ventures provided her valuable knowledge about customer service as well as the opportunity to manage a diverse range of employees and business operations, and these experiences have shaped her management style.



"I believe in hiring good people and letting them do their jobs," said Strunk. "Everything should revolve around what's best for the Titans and not around the owner. While I talk frequently with the leaders of the Titans as I do with all of our family's companies, the people in our football operations need the control and latitude necessary to create an exciting and competitive team.

"Our business staff needs the same freedom in order for our organization to reach its full potential and to continue to create a first-class fan experience at Nissan Stadium. Decisions will always be made based on what is the best for the team to reach our goals of becoming one of the elite franchises of the NFL and enriching the communities of Nashville and middle Tennessee.

"Nashville is one of the most dynamic and rapidly growing cities in the nation with a very promising future," said Strunk. "We are proud to be a part of Nashville and Middle Tennessee, and we want the Titans to be a leader in providing opportunities for people and businesses in the city and the region to achieve their dreams."

Engaged in the process of improving all aspects to the franchise, Strunk has the best interest of the football team and the fans on her mind as she makes her decisions. "I'm so happy for our players, coaches and fans, to see the excitement back in Nissan Stadium, over the last couple of years, as we continue to progress as a team. We are continuing to find ways to improve the fan experience and are so appreciative of their support through our two-plus decades here in Tennessee."

In 2016, Strunk was appointed to the NFL's Hall of Fame Committee. Her appointment continues a family legacy, as her father was a long-time member of the committee. Additionally, in 2017, Strunk was named to the Board of Trustees for the Pro Football Hall of Fame.

A graduate of the University of Texas with a degree in history, Strunk is an avid horse enthusiast whose other interests include farming, ranching, tennis and a variety of other outdoor activities. She also served as a volunteer coach of both the boys and girls varsity tennis teams at her daughter's high school.

Never one to turn down a challenge, during the 2017 offseason, Strunk accepted an invitation to skydive with members of the Army's Golden Knights to kick off draft week.

Strunk and her husband, Bill, reside near a company ranching operation in Waller, Texas, and have an additional residence in Nashville. She has three children — Tracy, Tommy, and Blanche, who are all avid sports fans and outdoor enthusiasts.

Tennessee Titans 2018 Media Guide Titans Executives



Steve Underwood returned to the Titans on March 20, 2015 to serve as the team's interim President and CEO, and had the interim tag removed in January of 2016. He now leads the franchise as the President and CEO.

Underwood has three decades of experience in a number of roles with the franchise, including that of Senior Executive Vice President/General Counsel at the time of his initial retirement in 2011.

Prior to his initial retirement, Underwood assumed the position of Senior Executive Vice President, General Counsel/Executive Assistant to Chairman of the Board in August of 2006 and moved from Houston to Nashville. He oversaw the organization in Nashville and reported directly to the team owner, K.S. "Bud" Adams, Jr. Since he joined the franchise in

1991, he has served as General Counsel for the franchise. He also served as General Counsel for KSA Industries, Inc., the private holding company of Titans' owner K. S. "Bud" Adams, Jr.



Underwood was heavily involved in issues related to the franchise's relocation to Tennessee, including his role as one of the Titans' principal negotiators with local governments in Nashville, Memphis and Houston.

Underwood raised five children, including daughters Christy, Melissa, Providence and Liberty, and son, Dennis, who passed away in 2011. Underwood and his wife, Frances, currently live in Nashville.



Jon Robinson was hired as Titans general manager on Jan. 14, 2016 after spending two years as director of player personnel for the Tampa Bay Buccaneers. Nearly one year later, on Jan. 5, 2017, he was promoted to executive vice president/general manager.

Robinson's work in his first two years helped the team go from three wins in the season prior to his arrival to consecutive 9-7 seasons and a Divisional Round playoff finish following the 2017 campaign. He became the fifth general manager in franchise history to have the team in the playoffs within his first two full seasons.

Robinson turned over two-thirds of the Titans roster in his first two years on the job. At the end of the 2017 campaign, 35 players on the club's 53-man roster (66.0 percent) were added after Robinson arrived in Tennessee—16 free agents, three players acquired via trade, two waiver pickups and 14 draft picks. An additional three picks from the 2016 draft class ended 2017 on injured reserve.

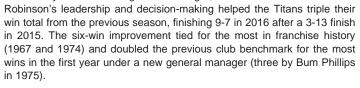
Early in the 2018 unrestricted free agent signing period, Robinson targeted a pair of former New England Patriots: cornerback Malcolm Butler and running back Dion Lewis. Butler was named to the Pro Bowl in 2015 and earned second-team Associated Press All-Pro honors in 2016. Lewis led the Patriots with 896 rushing yards in 2017, and his 4.98-yard rushing average ranked second among all running backs. During the 2018 NFL Draft, Robinson used trades to move up three times as he selected linebackers Rashaan Evans and Harold Landry.

During the 2017 offseason, Robinson used free agency to address needs on defense and special teams. Most notably, he spearheaded deals for cornerback Logan Ryan (New England), safety Johnathan Cyprien (Jacksonville) and special teams Pro Bowler Brynden Trawick (Oakland).

In the 2017 NFL Draft, Robinson spent first-round picks on wide receiver Corey Davis (fifth overall) and cornerback Adoree' Jackson (18th overall). It marked the first time the franchise had a pair of first-round draft selections since 1987. Davis contributed 34 receptions for 375 yards during the regular season and added nine receptions for 98 yards and a team-high two touchdowns during the playoffs. Jackson started every game and ranked second in the NFL in total snaps in 2017 (1,260) while also handling the

team's return responsibilities. Overall, the members of the 2017 draft class combined for 76 games played and 42 starts.

In his first year as an NFL general manager,



Within the first four months at his post, Robinson pulled the trigger on several key personnel decisions. On March 9, 2016, he made his first major acquisition, swapping fourth-round draft picks with the Philadelphia Eagles in exchange for running back DeMarco Murray. The trade provided major dividends in 2016, as Murray led the AFC and ranked third in the NFL with 1,287 rushing yards.

Around the same time, Robinson began to work the free agent market. Center Ben Jones and wide receiver Rishard Matthews highlighted the haul, and both were instrumental in helping to transform the Titans offense into the 11th-ranked unit in the NFL in 2016. Jones started all 16 games and keyed a rushing attack that ranked third in the league, while Matthews set career highs with 65 receptions (tied for the team lead), a team-high 945 receiving yards and a team-high nine touchdown receptions. The latter number tied for sixth in the NFL and tied for ninth in franchise history.

On April 14, 2016, two weeks before the NFL Draft, Robinson and the Titans dealt the first overall pick to the Los Angeles Rams in one of the biggest trades in recent NFL history. The Titans gave up the No. 1 pick and a fourth-rounder in order to receive the 15th overall pick, two second-rounders and a third-rounder in 2016, plus the Rams' first- and third-round picks in 2017. From 1990–2015, there were seven trades involving the No. 1 overall pick, but this was the first since 2004, when the San Diego Chargers selected Eli Manning with the first pick and dealt his rights to the New York Giants.

The Titans had their hands at one point or another on 17 selections in the

Tennessee Titans 2018 Media Guide

2016 draft due to five different trades (including one trade in 2015), and in the end, they ended up with a class of 10 players, including four of the top 45 picks. Robinson swung a draft-day trade with the Cleveland Browns to move back up to the eighth slot to choose Michigan State tackle Jack Conklin.

All 10 members of Robinson's first draft class played in at least one game in 2016. They accumulated a total of 110 games played and 38 starts, including 16 starts at right tackle by Conklin. The eighth-overall pick capped his successful rookie campaign by being named first-team All-Pro by Associated Press. Other rookies in 2016 who made significant contributions included second-round running back Derrick Henry, third-round safety Kevin Byard and fifth-round wide receiver Tajaé Sharpe. Byard earned first-team All-Pro honors and a Pro Bowl berth in his second season.

Robinson arrived in Tennessee with a wide range of experience from working his way up on the personnel side of the NFL. From 2014–2015, he served as director of player personnel for the Buccaneers and oversaw both college and pro departments as the team rebuilt its roster. The 2015 Buccaneers draft class made a significant impact, including four rookie starters: quarterback Jameis Winston, tackle Donovan Smith, guard Ali Marpet and linebacker Kwon Alexander.

Prior to joining Tampa Bay, Robinson spent 12 years with the New England

Patriots, including his last five years (2009-13) as the director of college scouting. In the five years heading up their college scouting, the Patriots added a number of key components to their roster that won the Super Bowl in 2014, including wide receiver Julian Edelman, defensive back Devin McCourty, tight end Rob Gronkowski, tackle Nate Solder and defensive end Chandler Jones. He joined the Patriots as an area scout in 2002, a role he served for four seasons. Robinson then spent two years (2006-07) as a regional scout, before being promoted to assistant director of college scouting in 2008 and then director of college scouting in 2009. In his time scouting for the Patriots the team won 10 division titles, four conference titles and two Super Bowls (2003, 2004).

Robinson played three years at Southeast Missouri State as a defensive lineman after starting his college career at the Air Force Academy. Following his college career as a player, he spent one season (1998) coaching at his alma mater and three years (1999-2001) coaching at Nicholls State.

A native of Union City, Tenn., Robinson and his wife, Jaimie, have two daughters, Taylor and Bailey.

He and his wife are deeply involved in the Juvenile Diabetes Research Foundation (JDRF), as the disease affects their oldster daughter, Taylor. Last April (2018), the Robinsons chaired the JDRF Gala in Nashville which raised over 1.8 million dollars for diabetes research.



Jenneen Kaufman is in her 22nd season and her 10th as Senior Vice President/CFO for the Titans in 2018. Kaufman spent her first 11 seasons as the team's controller before being promoted to Vice President/Controller in 2008.

Kaufman is responsible for financial reporting, budgeting and the Collective Bargaining Agreement audit for the franchise. She also oversees the accounting of ticket and suite sales, sponsorships and broadcast revenues, player and staff payroll, while assisting with special projects. In addition, she oversees the accounting for Nissan Stadium, including concerts, TSU football games, the Music City Bowl and other events; and served as human resources liaison for all Titans employees in Nashville from 1999-2014.

In 2008, Kaufman was selected to attend the NFL's Stanford Program for Managers, which included a wide range of educational programs designed for league executives.

Before joining the Titans, Kaufman was Vice President of Finance and Human Resources for the American Cancer Society from 1995-97. She previously worked for Arthur Andersen LLP (1992-95) as an audit division senior accountant.

A native of Knoxville, Tenn., Kaufman graduated summa cum laude with

a B.S. in Business Administration from the University of Tennessee. She earned her CPA certification in 1994 and is a member of the Tennessee Society of CPA's, serving as the chair of the Sports and Entertainment Conference Committee.



Titans Executives

For the past 16 years, Kaufman has participated in the Tennessee Society of CPA's Accounting Academy, promoting accounting to high school students throughout Tennessee. Kaufman is featured in an award-winning video produced by the American Institute of Certified Public Accountants. The video is played for high school and college students across the country seeking to get into the accounting field.

In 2011, she was named one of Nashville's "Most Powerful Women" by the Nashville Post and subsequently honored during a luncheon by Nashville's premier business publication.

An active member of the Nashville community, Kaufman serves on the United Way Board and the Downtown Partnership Board. She also volunteers at her church and speaks at various financial seminars in Nashville.

She and her daughter, Maggie, reside in Nashville, Tenn.

Tennessee Titans 2018 Media Guide Titans Executives



Stuart Spears is in his 32nd season with the organization and his fourth as the team's Senior Vice President/Chief Revenue Officer in 2018. Previously, he spent six years as Vice President of Business Operations and Sales for the organization.

In his current role, he is responsible for the revenue generating aspects of the organization, including ticketing, premium seating, merchandise, broadcasting, sponsorships, marketing and cheerleaders. Additionally, he oversees digital media, media relations and community relations. In his time as CRO, Spears has led the organization to expand the number of events at Nissan Stadium, redeveloped the team's ticket office and grow the Titans media offerings and platforms to deliver that content.

In his previous role, Spears was primarily responsible for the administration of the club's sales and advertising efforts and the coordination of all team travel and training camp activities.

Spears began his tenure with the Oilers in 1987 in the ticket office. He worked in the ticket department for five years, finishing as the club's

Assistant Director of Ticket Administration and Services until 1992, when he assumed the duties of Marketing and Broadcasting Assistant. He was promoted to Sales and Promotions Coordinator in 1995, to Director

of Sales and Operations in 1998, to Senior Director of Sales and Operations in 2006 and to Vice President of Business Operations and Sales in 2010.

Playing a role in preparing for the team's relocation to Tennessee, Spears was actively involved in the promotion of luxury suite and personal seat license sales. He also worked on a wide range of operational and political activities. He moved to Tennessee in December of 1995 in order to prepare for the team's arrival in 1997.

A native of Wilmington, Del., Spears is a graduate of Baylor University with a B.A. degree in Journalism and Marketing. He and his wife Joyce reside in Franklin, Tenn. They have two sons - Wesley and Dustin.





Ryan Cowden is in his 19th NFL season, including his third with the Titans. This past May (2018), he was promoted to Vice President/Player Personnel. He originally joined the franchise as the Director of Player Personnel.

Cowden oversees all areas of the scouting department, both college and pro, including advance scouting, free agency preparation, and evaluation of players in the NFL and all other professional leagues. In addition, he assists with college scouting and preparation for the NFL Draft.

He joined the Titans in 2016 after 16 years with the Carolina Panthers. In Carolina, Cowden last held the title of Assistant Director of College Cowden and his wife, Dana, have a son, Noah, and a daughter, London.

Scouting, a position he held for two years. Prior to that role, he served as the team's National Scout/Senior College Scout for two vears (2012-14) and was a national scout from 2008-12.

Cowden originally joined the Panthers as a scouting assistant in 2000. He became an area scout in 2001, and was responsible for the southeast area from 2001-07. During his time in Carolina, the franchise won two NFC titles, five division crowns and advanced to the playoffs six times.





Brooke Ellenberger joined the Titans in March of 2015 after spending 11 years with the Houston Astros, including the last three years as the Senior Director of Ticket Operations and Strategy.

She originally joined the Astros in 2004 as the Ticket Systems Manager and worked her way up through the ticket office, holding various titles.

Before working for the Astros, Ellenberger spent four years with the New Orleans Saints. She joined the organization as ticket sales representative and was the Box Office Manager at the time of her departure to the Astros.

A native of Rock Hill, S.C., Ellenberger graduated with a degree in Marketing from Clemson University.



Tennessee Titans 2018 Media Guide Titans Executives



Bob Flynn joined the Titans in 2015 as the team's Vice President of Facilities and Game Day Operations.

In his role for the Titans, he oversees both Nissan Stadium and Saint Thomas Sports Park. More specifically, he is responsible for all aspects of stadium operations on game day and the fan experience. He also serves as the point person for scheduling additional events at Nissan Stadium. Since his arrival, Nissan Stadium has hosted many unique events in addition to the normal slate of football games, including the Rolling Stones, Guns 'N Roses, Beyoncé, Taylor Swift, Kenny Chesney, Ed Sheeran, Monster Jam and a Top Golf event. Additionally, the stadium has hosted top-flight soccer matches including the She Believes Cup, a Gold Cup soccer doubleheader, International Champions Cup and games featuring both the U.S. National Men's team and the Mexican National Team.

Flynn previously served as Senior Director of Corporate Partnerships for the Nashville Predators and was an Arena Football League general manager, including four years with the Nashville Kats.

With the Predators, Flynn was responsible for soliciting, retaining and closing sales of corporate partnerships, including major accounts with Vanderbilt University, AT&T, Jack Daniel's (Brown Forman) and Tropicana Evansville. In addition to developing and designing new sellable inventory, Flynn assisted with several Nashville Predators Foundation initiatives,

including the Predators Foundation Wine Festival and Tasting.

Prior to joining the Predators, Flynn developed the re-launch of the Nashville

Kats under NFL management. He was responsible for all business operations of the Arena Football team, including marketing, advertising, ticket sales, sponsor partnerships and game operations. In addition, he directed the hiring of all front office and game day staff, coordinated team travel and maintained the fiscal budget for all operating costs of the team.

Flynn began his AFL career with the Orlando Predators from 1991-98, serving as Chief Operating Officer, Sponsorship Manager and Marketing Manager. He later became Vice President of Operations with the AFL's Los Angeles Avengers from 1999-03. In that role he was in charge of all aspects of startup operations, including name selection, sponsorship development, marketing, ticketing, game presentation and football operations.

Flynn earned a B.A. in History and Master's in Sports Administration from the University of Florida. He received the Barry Trotz Award for Community Involvement in 2013 and sits on the Events Committee for the Nashville Sports Council.



Vincent Marino is in his 12th season with the Titans and eighth as Vice President/Football Administration in 2018. He originally joined the organization in 2007 as the Senior Director of Football Administration after spending 18 years in the NFL offices in New York.

Marino's primary responsibilities include the management of the Titans' salary cap and player contract negotiations. He interacts closely with Titans General Manager Jon Robinson on numerous football-related issues.

Marino also serves as the Titans liaison with the NFL office regarding labor and contract issues as well as player personnel matters. In 2014, he was selected to participate in the prestigious NFL's Career Development Symposium at the Wharton School of Business in Philadelphia. Currently, he is a member of the NFL Player Insurance Trust; and additionally, he sits on the appeals panels for the NFL Player Tuition Assistance Plan and the NFL Severance Pay Plan.

During his time with the NFL's Management Council, Marino spent eight years in the Player Personnel Department (Analyst, 1990-95; Manager/Player Personnel, 1995-98) and eight years in Labor Operations (Sr. Manager of Labor Operations, 1998-03), the last three as the Director

of Labor Operations (2003-06). Marino gained expertise in various capacities and his experience includes: being a primary club contact for player contract valuations, enforcing the rules of the CBA (collective

bargaining agreement), salary cap regulation and participating in a strategic group related to forming the last CBA between the league and the players.

Additionally, he has assisted the league in Super Bowl game operations and has served as a replay communicator at numerous games during his tenure. He originally joined the NFL as an assistant in the Public Relations department, where he spent two years.

Born and raised in the Bronx, N.Y., Marino graduated from the Bronx High School of Science and went on to earn summa cum laude honors from Fordham University. While at Fordham, he earned a communications degree and is a member of Phi Beta Kappa.

Marino and his wife, Nikoleta, have two sons: Nikolas and Alexander.



Tennessee Titans 2018 Media Guide Titans Executives



Burke Nihill enters his third season with the Titans and his first as Vice President/General Counsel. He originally joined the organization as General Counsel in 2016.

As VP/General Counsel, Burke manages the legal affairs of the Titans, including contract negotiation and management, labor and employment issues, intellectual property concerns, and real estate and construction matters.

Before joining the Titans, Burke worked as Senior Manager and Senior Counsel at VMware, Inc., an international software company based in Silicon Valley. He previously served as Associate General Counsel at OfficeMax Incorporated, and as an associate attorney at Tressler, LLP.

A native of the western suburbs of Chicago, Burke attended Wheaton College before graduating from Illinois Wesleyan University with a Bachelor's Degree in Business Administration. He received his law degree with honors from Chicago-Kent College of Law.

Burke resides in Franklin, Tenn., with his wife, Holly, and their three children, Emma, Jack, and Chase.





Ralph Ockenfels is in his 21st season with the Titans, 13th as a Vice President and 28th overall in the National Football League in 2018. He was promoted to Vice President of Marketing and Broadcast & Digital Rights prior to the 2015 season.

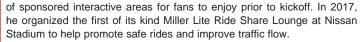
In his current role, Ockenfels oversees a wide array of Titans revenue generating concepts, sponsorship platforms and marketing assets. He is instrumental in sales efforts on the team's radio and television programming, website, social media, retail and e-commerce merchandise, advertising, branding and other marketing partnerships.

Under his leadership, the team has seen growth in both new and existing partnerships. The team announced on June 25th, 2015 it had secured a dynamic, new 20-year Naming Rights agreement with Nissan North America to rename the Titans' home Nissan Stadium. He served the same role for the previous naming rights agreement with LP Building Products in 2006.

In addition, the team announced major marketing extensions with additional marquis partners. Both Pinnacle Financial Partners and LP Building Products announced long-term extensions and were also secured as enduring team partners under his management. In 2016, he spearheaded the highly innovative Nissan "Hall of Greats" displays in the concourses of the stadium that honor the best players in Tennessee Titans history and showcasing their stellar careers in two-tone blue. The "Hall of Greats" provides a unique state-of-the-art interactive area for fans to enjoy at every event at Nissan Stadium and to learn more about Titans greats via interactive player photos, statistics, and video highlights.

Ockenfels helped launch the Titans' syndicated feature television show, "Titans All Access," which enters its 16th season in 2018 and brings Titans programming into multiple television markets throughout the Mid-South region as well as spearheading sales on Titans pre-season games. "Titans Blitz" made its debut in 2016, bringing another piece of television

programing to the Middle Tennessee market. Last season, he also helped launch the all-new "Titan Up Tailgate Party," a free, fan-friendly tailgate party featuring live music, Titans cheerleaders and an array



He was also instrumental in launching the highly creative and nationally recognized "Aloha Y'all" campaign welcoming Titans quarterback Marcus Mariota to Tennessee less than 24 hours after the 2015 NFL Draft pick was announced. Ockenfels also spearheaded the annual innovative celebration of Tennessee Titans fans with the Coke "Hall of Fans" campaign at Nissan Stadium.

His community involvement includes serving as a board member on Big Brothers and Big Sisters of Middle TN and working with Tennessee Donor Services to promote organ donation. In addition, he launched the Nissan "Titans of Taste" charity dinner to aid deserving Tennessee non–profit agencies in an impactful way during the 2015 season going forward. The event in 2018 benefited Big Brothers Big Sisters and raised approximately \$115,000 in one evening.

Prior to joining the Titans, Ockenfels was the Assistant Director of Marketing for the Green Bay Packers from 1992-98 after joining the team as an intern in 1991. Ockenfels served on the advance team for the Packers in Super Bowls XXXI and XXXII and Super Bowl XXXIV for the Titans.

A native of Iowa City, Iowa, Ockenfels earned his B.A. from the University of Northern Iowa and M.S. from Western Illinois University. He and his wife, Jannette, reside in Franklin, Tenn.





TITANS COACHES



Mike Vrabel was hired as head coach of the Titans on Jan. 20, 2018. He became the 19th head coach in franchise history.

Vrabel ascended quickly to his position as a head coach following a 14-year playing career as a linebacker with the Pittsburgh Steelers (1997-2000), New England Patriots (2001-08) and Kansas City Chiefs (2009-10). He spent three years as an assistant coach at Ohio State (2011-13) and four years on the Houston Texans staff (2014-17), including 2017 as the defensive coordinator, before he was hired to his current post by Titans controlling owner Amy Adams Strunk.

Vrabel's accomplishments as a player included three Super Bowl wins (2001, 2003 and 2004), one Pro Bowl selection (2007) and an All-Pro honor (2007). He appeared in 206 NFL games and totaled 57 sacks, 496 tackles, 11 interceptions (one returned for a touchdown), 20 forced fumbles and nine fumble recoveries. A cerebral and versatile athlete, he also saw action as a tight end and totaled 10 touchdown receptions. Additionally, his teams advanced to the playoffs eight times (20 postseason games), with Vrabel recording eight postseason sacks and two additional postseason touchdown receptions.

Vrabel has spent his football life around accomplished leaders. After entering the NFL as a player in 1997, he played or coached under Bill Belichick, Bill Cowher, Romeo Crennel, Urban Meyer and Bill O'Brien. He gleaned attributes from each that helped form his philosophies as a head coach.

Upon arriving in Tennessee, Vrabel stated: "We want to build a culture around winning, competitiveness and toughness. Everything we do is going to be geared towards winning and being physical. We want to prepare our players so they know what to do, which will allow them to play fast and aggressive."

Vrabel likewise made his own indelible impression on the same group of coaches. Upon the trade of Vrabel from the Patriots to the Chiefs in 2009, Belichick, who coached Vrabel his entire time in New England, made this comment: "Mike Vrabel epitomizes everything a coach could seek in a professional football player: toughness, intelligence, playmaking, leadership, versatility and consistency at the highest level. Behind the scenes, Mike's wit and personality is one of the things we have all enjoyed about coming to work every day. The toughest aspect of my job is the day I stop coaching people like Mike, who did everything in his power to contribute to team



success. Of all the players I have coached in my career, there is nobody I enjoyed working with more than Mike."

Vrabel joined the Titans after four seasons

with O'Brien at the Houston Texans, spending the first three seasons (2014-16) coaching linebackers and one year (2017) as the team's defensive coordinator. During his time in Houston, the Texans built one of the top defenses in the NFL and experienced tremendous success as a team, earning division titles in 2015 and 2016.

O'Brien had this to say on Vrabel: "When you are around guys like Mike you know that it is inevitable that he is going to be a head coach. He is a great leader, and he did an excellent job for us developing players, coaching the defense. He is a very, very hard worker, and he has a really good presence about him. He cares about people, and he has a great family ... When you walk into the room in front of a team, you have to have 'it,' and he's got 'it.'"

In 2017, Vrabel's first year as a defensive coordinator, the Texans finished the campaign with 19 players on injured reserve. Despite the setbacks, he led the defense to the fifth-best third-down percentage in the NFL and a franchise-record 3.97 yards per carry by opponents. Houston also had 18 different players record at least half a sack last year and 26 players tally at least one tackle for loss.

As the Texans linebackers coach from 2014-16, Vrabel helped mold several top-notch performers within his position group, including Jadeveon Clowney, Whitney Mercilus, Benardrick McKinney and Brian Cushing. During those three seasons, the Texans defense ranked third in the NFL in yards allowed per game (319.9) and net passing yards (218.4). Houston also ranked first in third-down defense (33.6 percent), fourth in opponent completion percentage (59.5) and sixth in points allowed per game (19.8).

The 2016 Texans ranked number one in the NFL – for the first time in franchise history – in total defense, surrendering only 301.3 yards per game. The defense also gave up the fewest first downs (17.0 per game) and second-fewest net passing yards (201.6) per game in the league. Clowney, Mercilus and McKinney all earned second-team All-Pro honors, while Clowney was named to the Pro Bowl for the first time in his career after posting personal bests with 52 tackles, six sacks, 16 tackles for loss and 17 quarterback hits. Mercilus led the team in sacks for the first time in his career with 7.5 quarterback takedowns and tied for the NFL lead with four defensive fumble recoveries. McKinney led the team with a careerhigh 129 tackles and became the second player in franchise history with over 100 tackles and five sacks in a season.

The 2015 Texans had the top third-down defense in the NFL, allowing a 28.5 percent conversion rate, which was the lowest percentage in franchise history and the lowest by any NFL team since the 2003 Titans (27.7 percent). The 2015 defense also set a franchise mark with 45 sacks – 22.5 of which came from Vrabel's linebacking corps. The 2015 squad also finished third in the NFL in net yards (310.2) and net passing yards (210.4) allowed per game and tied for seventh in points allowed per game (19.6). Cushing's 110 tackles led the linebacking corps and were the third-highest mark of his career. Mercilus enjoyed the best year of his career as he set a personal high with 12 sacks.

Prior to joining the NFL coaching ranks, Vrabel transitioned immediately from an NFL player to college coach. He started as the linebacker coach at Ohio State in 2011 and coached the defensive line from 2012–2013. In 2012, the Buckeyes finished the season undefeated at 12-0, and Vrabel was named Big Ten Recruiter of the Year by ESPN.com. That same season, he coached four Ohio State defensive linemen who were either

2018:

drafted into the NFL or signed free agent contracts.

Vrabel was selected by the Pittsburgh Steelers in the third round (91st overall) of the 1997 NFL Draft after playing four years at Ohio State (1993-96). With the Buckeyes, he was a dominant performer, earning back-to-back All-American honors and becoming the first two-time winner of the Big Ten Conference Defensive Lineman of the Year Award (1995 and 1996). He graduated from Ohio State with a degree in exercise science.

A native of Akron, Ohio, Vrabel attended Walsh Jesuit High School. He and his wife, Jennifer, have two sons: Tyler and Carter.

Mike Vrabel's Coaching Timeline:

2017: Defensive Coordinator, Houston Texans
2014-16: Linebackers, Houston Texans
2012-13: Defensive Line, Ohio State
2011: Linebackers, Ohio State

Head Coach, Tennessee Titans

Mike Vrabel's Playing Timeline:

2009-10: Linebacker, Kansas City Chiefs
2001-08: Linebacker, New England Patriots
1997-2000: Linebacker, Pittsburgh Steelers
1993-96: Defensive End, Ohio State



Matt LaFleur is in his first season with the Titans as offensive coordinator. He is in his 10th year coaching in the NFL and his 16th overall year in coaching.

LaFleur has experience working with some of the brightest offensive minds during his decade in the NFL. He has developed under head coaches Mike Shanahan, Gary Kubiak, Kyle Shanahan and Sean McVay.

He spent the 2017 campaign as the offensive coordinator for the Los Angeles Rams under McVay, a first-year head coach. The Rams offense was transformed into one of the best in the NFL under LaFleur and McVay, and the team's win total improved by seven games – from 4-12 in 2016 to 11-5 in 2017. Running back Todd Gurley, the AP Offensive Player of the Year, led the league in scrimmage yards (2,093) and was second in rushing yards (1,305). Meanwhile, second-year quarterback Jared Goff ranked fifth in passer rating (100.5).

The 2017 Rams more than doubled their points scored per game, going from 14.0 per game in 2016 to a league-leading 29.8 per game in 2017. They became the first team in the Super Bowl era (1966-present) to go from last to first in the NFL in scoring in one season. The team was 10th in overall offense at 361.5 yards per contest and also fielded the ninth-best offense on third down (41.1 percent). No offense in 2017 threw fewer interceptions than the Rams (seven) or threw interceptions at a lower rate (1.4 percent).

LaFleur joined the Rams fresh off his first Super Bowl appearance as quarterbacks coach for the Atlanta Falcons, a position he held for two seasons (2015-16). The 2016 season was a prolific year for quarterback Matt Ryan, who was named Associated Press NFL MVP and Offensive Player of the Year. Ryan passed for 4,944 yards and 38 touchdowns with a league-leading 117.1 quarterback rating – the fifth-highest mark in NFL history.

In LaFleur's first season in Atlanta, Ryan was third in the NFL in completions (407), fifth in yards (4,591), and sixth in completion percentage (66.3).

LaFleur spent the 2014 season coaching quarterbacks at the University Notre Dame. Under LaFleur's tutelage, Irish quarterback Everett Golson completed 256-of-427 passes (60 percent) for 3,445 yards with 29 touchdowns.

Prior to arriving in South Bend, LaFleur spent four seasons (2010-13) as the quarterbacks coach with the Washington Redskins. With LaFleur coaching him, Robert Griffin III became the first Redskins

rookie quarterback selected to the Pro Bowl, as Washington won its first NFC East title in 13 years. Griffin established Redskins' rookie records in pass completions (258), passing yards (3,200), passing touchdowns (20) and rushing yards by a quarterback (815).

Before his time in Washington, LaFleur spent 2008 and 2009 as an offensive assistant for the Houston Texans, working with the quarterbacks and wide receivers.

LaFleur coached in the college ranks for six seasons before his first NFL opportunity. He began his coaching career in 2003 at Saginaw Valley State as an offensive assistant and also spent time at Central Michigan (graduate assistant, 2004-05) and Northern Michigan (quarterbacks and wide receivers, 2006) universities before serving as offensive coordinator for two years (2007-08) at Ashland University.

A native of Mount Pleasant, Mich., LaFleur played quarterback at Saginaw Valley State, where he guided the Cardinals to three-straight NCAA Division II playoff appearances.

He and his wife, BreAnne, have two sons: Luke and Ty.

Matt LaFleur's Coaching Timeline:

2018: Offensive Coordinator, Tennessee Titans2017: Offensive Coordinator, Los Angeles Rams

2015-16: Quarterbacks, Atlanta Falcons2014: Quarterbacks, Notre Dame

2010-13: Quarterbacks, Washington Redskins 2008-09: Offensive Assistant, Houston Texans 2007-08: Offensive Coordinator, Ashland University

2006: Quarterbacks/Wide Receivers, Northern Michigan

2004-05: Graduate Assistant, Central Michigan2003: Offensive Assistant, Saginaw Valley State



Dean Pees is in his first season with the Titans as defensive coordinator and his 46th year in coaching.

Pees arrived in Tennessee with 14 years of experience as an NFL coach, including 10 total years as a defensive coordinator with the Baltimore Ravens and New England Patriots. In six of those 10 seasons, his defenses finished in the NFL's top 10. He became one of eight defensive coordinators in NFL history to coach in a Super Bowl with two different teams.

Pees has served on the staffs of some of the most successful head coaches in football, including Nick Saban, Lou Holtz, Bill Belichick and John Harbaugh.

Pees was with Harbaugh on the Ravens staff from 2010 through 2017, including the final six years as defensive coordinator (2012-17). He joined the Ravens in 2010 as linebackers coach, and two years later, in his first year coordinating the Baltimore defense, the team won Super Bowl XLVII. Over his six-year tenure as Ravens defensive coordinator, the team ranked eighth in yards allowed per game (334.7), ninth in points allowed per game (21.1), 10th in sacks (236), eighth in rushing yards allowed (103.4 per game), fourth in rushing average allowed (3.88 per attempt), 13th in third-down defense (36.9 percent), seventh in opponent passer rating (85.4) and 13th in interceptions (86). In three of those six years (2014-16), the Ravens finished in the top 10 in total defense.

In 2017, his final year in Baltimore, the Ravens led the NFL in interceptions (22) and takeaways (34), while their defensive passer rating (72.4) and five defensive touchdowns (tied with Detroit and Philadelphia) were each second best. With three Pro Bowl selections on defense – linebacker C.J. Mosley, outside linebacker Terrell Suggs and safety Eric Weddle – the Ravens' three shutouts were the most in a season since the 2003 Patriots.

After a No. 8 overall defensive ranking in 2015 (337.4 yards per game), the 2016 Ravens defense finished seventh. Baltimore joined the Denver Broncos and Seattle Seahawks as the only clubs to finish in the top 10 in total defense in each season from 2014-16. The 2016 Ravens tied Kansas City and San Diego for the NFL lead with 18 interceptions. Mosley and Weddle earned Pro Bowl honors while helping the Ravens allow the ninth-fewest points per game (20.1) and the second-lowest opponents' third-down percentage (35.0).

The 2014 Ravens defense, which featured Pro Bowl selections Mosley and outside linebacker Elvis Dumervil, ranked second in red zone defense (42.6 percent), allowed league's sixth-fewest points (18.9) and eighth-fewest yards per game (336.9). Dumervil, who set a franchise record with 17 sacks, and Suggs (12 sacks) combined to produce the most sacks (29) among NFL duos.

In 2013, the Ravens defense starred Pro Bowlers Suggs and defensive tackle Haloti Ngata, who led the unit to the third-best finish on third down (33.5 percent) and the seventh-best mark in red zone defense (48.8 percent touchdown rate). Linebacker Daryl Smith was one of three NFL defenders to post at least 100 tackles, five sacks and three interceptions. Cornerback Lardarius Webb tied for the league lead with 22 passes defensed.

In 2012, his first year as coordinator, Pees' unit was depleted by injuries to key starters, including Suggs, who missed the first six games, and future Hall of Fame linebacker Ray Lewis, who missed the final 10 regular season games. With Ngata and safety Ed Reed earning Pro Bowl nods, the Super Bowl-winning defense was the NFL's second best in the red zone, surrendering a 43.4 percent touchdown mark inside the 20.

Pees joined the Ravens as linebackers coach in 2010. The following season, as the Ravens allowed the NFL's third-fewest points (16.9 per game), two of Pees' linebackers, Lewis and Suggs, were named



to the Pro Bowl. Despite missing four games (toe injury), Lewis led the team with 95 tackles, and Suggs, who was named the 2011 Defensive Player of the Year, posted a team-leading and career-high 14 sacks, while also forcing an NFL- and franchise-high seven forced fumbles.

From 2004 through 2009, Pees was on the New England staff under head coach Bill Belichick, who entrusted the defense to him as its coordinator for four years. During his tenure coordinating the defense (2006-09), New England was the only NFL team to finish in the top 10 in scoring defense in four consecutive seasons. New England's unit also allowed fewer than 20 points per game in every season under Pees' guidance, the best run of any coordinator in the Bill Belichick era.

In 2008, New England's defense ranked 10th in the NFL, allowing only 309.0 yards per contest, despite using 22 different starters on defense. The Patriots surrendered 19.3 points per game and earned an 11-5 record.

The 2007 Patriots defense contributed to the first 16-0 regular season in NFL history. Pees' squad ranked fourth in the NFL in yards allowed per game (288.3), the lowest average permitted by a Patriots defense in 28 years. New England finished second in the league with 47 sacks and had three starters selected to the Pro Bowl: linebacker Mike Vrabel, nose tackle Vince Wilfork and cornerback Asante Samuel.

In his first season as an NFL defensive coordinator, Pees' 2006 Patriots defense set a franchise record for points allowed per game (14.8), which was second in the NFL. The defense was fourth in total takeaways with 35.

Pees joined the Patriots in 2004 as linebackers coach, and in his first season coaching in the NFL, he mentored a linebacking corps that produced three of the team's top four tacklers and totaled 27.5 sacks as a position group. Linebacker Tedy Bruschi earned his first Pro Bowl selection.

Prior to entering the NFL coaching ranks, Pees spent 25 years at the collegiate level – including 21 seasons as a coordinator or head coach. Most recently, he was hired as head coach at Kent State University in 1998 and spent six seasons at the post. The 2001 Golden Flashes finished with a 6-5 record, the school's best mark in 14 years and only its second winning season in 25 years. The same season, future NFL Pro Bowl linebacker James Harrison ranked second in school history with 12 sacks and 20 tackles for loss. Then, in 2002, Kent State quarterback Joshua Cribbs became the second player in NCAA history with two "double" (passing/rushing) 1,000-yard seasons and broke 13 different school records.

From 1995 through 1997, Pees was the defensive coordinator and inside linebackers coach on Saban's Michigan State staff. The Spartans qualified for a postseason bowl game in each of Pees' three seasons there and finished with the 13th-ranked defense in his final year.

Saban first hired Pees in 1990 at Toledo, where the latter spent four years (1990-93) as defensive coordinator. From there, Pees joined Holtz's Notre Dame staff as secondary coach in 1994. With the Irish, Pees coached senior All-American and future Pro Bowl cornerback Bobby Taylor.

Pees' first collegiate coaching experience came as the defensive coordinator/secondary coach during four seasons (1979-82) at the University of Findlay, where he was part of the 1979 Division II National

Championship team. He then spent four years (1983-86) as the defensive coordinator/secondary coach at Miami (Ohio) and three years (1987-89) as the secondary coach at the Naval Academy.

Pees got his start in coaching with six years at Elmwood (Bloomdale, Ohio) High School, first as an assistant coach (1973-74) and then as a head coach (1975-78).

A native of Dunkirk, Ohio, Pees earned his bachelor's degree in secondary education from Bowling Green State University.

Pees has been honored with several awards during his career. He was added as a member of the Hardin County Ohio Sports Hall of Fame in 2011. He later received a distinguished alumni award from Hardin Northern (Dola, Ohio) High School and was inducted into the school's Hall of Fame in 2013. Ohio State University honored him with the second annual "A Tribute to Ohio's Finest" award in a spring 2015 ceremony at the university. He was the second-ever NFL coach (Paul Brown, 2014) to receive the honor, which is also awarded to a high school and college coach from Ohio. In January 2018, he was inducted into the University of Findlay Athletic Hall of Fame and received the university's Lifetime Achievement Award. He is scheduled to be added to the Ohio High School Coaches Hall of Fame in June 2019.

He and his wife, Melody, have six children: Laura (son-in-law Austin), Meredith (son-in-law Scott), Steffani (son-in-law Brian), Matt (daughter-in-law Emily), Elli (son-in-law Chad) and Tarrin (son-in-law Cress). They have 13 grandchildren: Kade, Cole, Parker, twins Samantha and Brody, Julian, Ellis, Kyla, Dominic, Wyatt Dean, Sierra, Sydney and Tucker.

Dean Pees' Coaching Timeline:

2018: Defensive Coordinator, Tennessee Titans2012-17: Defensive Coordinator, Baltimore Ravens

2010-11: Linebackers, Baltimore Ravens

2006-09: Defensive Coordinator, New England Patriots

2004-05: Linebackers, New England Patriots

1998-2003: Head Coach, Kent State

1995-97: Defensive Coordinator/Inside LBs, Michigan State

1994: Secondary, Notre Dame1990-93: Defensive Coordinator, Toledo

1987-89: Secondary, Navy

1983-86: Defensive Coordinator/Secondary, Miami (Ohio)1979-82: Defensive Coordinator/Secondary, University of Findlay

1975-78: Head Coach, Elmwood (Ohio) High School1973-74: Assistant Coach, Elmwood (Ohio) High School



Aukerman enters his second season with the Titans and his first season special teams coach. The 2018 campaign is his ninth NFL season and his 19th year coaching. He originally joined the Titans in 2017 as assistant special teams coach.

In 2017, Titans Pro Bowl punter Brett Kern's 44.6-yard net average ranked second in NFL history, and his 49.7-yard gross average was eighth in league annals. Both numbers led the NFL. Additionally, kicker Ryan Succop tied a franchise record with 136 points during the season, while his 35 field goals tied for second place in team history.

Aukerman joined the Titans after four seasons (2013-16) with the San Diego Chargers working with their special teams, first as an assistant special teams coach (2013-15) and then as the special teams coordinator (2016). In 2016, second-year kicker Josh Lambo led the NFL in touchbacks (67) and rookie punter Drew Kaser ranked 10th in the NFL for average (46.3).

Aukerman broke into the NFL as a defensive assistant for the Denver Broncos in 2010 and then joined the Jacksonville Jaguars in the same capacity in 2011. In 2012, he was an assistant special teams coach with the Jaguars.

Aukerman has 10 years of coaching experience on the college level. He spent time coaching at Kent State (2009), Miami (Ohio) (2005-08 & 2001-02), Western Kentucky (2003-04) and University of Findlay (Ohio) (2000).

He was a two-time NAIA All-America at the University of Findlay (Ohio), where he played defensive back and wide receiver from 1995-98.



Aukerman and his wife, Summer, have two sons: Cayden and Bryce.

Craig Aukerman's Coaching Timeline:

2018: Special Teams, Tennessee Titans

2017: Assistant Special Teams, Tennessee Titans
2016: Special Teams Coordinator, San Diego Chargers
2013-15: Assistant Special Teams, San Diego Chargers
2012: Assistant Special Teams, Jacksonville Jaguars
2011: Defensive Assistant, Jacksonville Jaguars

2010: Defensive Assistant, Denver Broncos

2009: Linebackers, Kent State

2005-08: Linebackers & Co-Special Teams Coordinator, Miami (Ohio) 2003-04: Linebackers & Special Teams Coordinator, Western Kentucky

2001-02: Graduate Assistant, Miami (Ohio)

2000: Wide Receivers, University of Findlay (Ohio)



Brian Bell is in his first season as a strength and conditioning assistant with the Titans and his fourth season coaching in the NFL.

Prior to joining the Titans, Bell spent three seasons with the Houston Texans as assistant strength and conditioning coach. He was a member of back-to-back AFC South Division Championships in his first two campaigns in Houston.

Bell was an assistant strength and conditioning coach at Penn State from 2012-13.

Prior to accepting his position with the Texans, Bell was co-owner of The Athletic Factory, a sports performance center in Bowie, Md. From 2011-12, he served as the head football strength and conditioning coach at his high school alma mater, DeMatha Catholic, in Hyattsville, Md.

Bell was a tight end and fullback at Kent State from 2002-06. In 2007, Bell signed with the Washington Redskins as an undrafted free agent and served on the team's practice squad.



Bell and his wife, Crystal, have a daughter, Logan, and a son, Brian Jr.

Brian Bell's Coaching Timeline:

2018: Strength and Conditioning Assistant, Tennessee Titans 2015-17: Assistant Strength and Conditioning, Houston Texans

2012-13: Assistant Strength and Conditioning, Penn State

2011-12: Head Strength and Conditioning, DeMatha Catholic High School



Scott Booker is in his first season as a defensive assistant with the Titans. He arrived in Tennessee with 15 years of college coaching experience.

Prior to joining the Titans, Booker coached safeties and special teams for Nebraska in 2017.

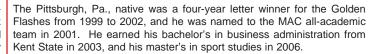
Booker spent seven years at Notre Dame, first as an offensive intern from 2010-11 and then as tight ends and special teams coordinator from 2012-16. During his time in South Bend, the Fighting Irish participated in six bowl games, including the 2012 BCS National Championship Game and the 2015 Fiesta Bowl. In 2012, tight end Tyler Eifert won the John Mackey Award and was a consensus first-team All-American. Eifert, along with tight ends Ben Koyack and Troy Niklas, were all drafted in the NFL after playing under Booker.

On special teams under Booker's watch, kicker Kyle Brindza set Notre Dame career records for field goals (57), field-goal attempts (81) and 50-yard field goals (four), while also establishing the top three single-season point totals by a kicker in Irish history. From 2015-16, Booker's special teams units scored six touchdowns, including four in 2015, which was the most by a Notre Dame team since 2000. The previous year (2014), Notre Dame led the nation in blocked kicks.

Booker was the secondary coach at Western Kentucky in 2009 after playing and coaching under current Titans defensive coordinator Dean Pees at Kent State. After playing in the secondary for the Golden Flashes when Pees was the head coach, he joined the coaching staff as a graduate

assistant from 2003-04 and then served as the secondary coach from 2005-08. In that time, he developed a pair of NFL Draft picks in Jack Williams and Usama Young and helped Kent State rank first or second in the

MAC in pass efficiency defense, pass defense and interceptions in 2006.



He and his wife, Jennifer, have one daughter, Morgan.

Scott Booker's Coaching Timeline:

2018: Defensive Assistant, Tennessee Titans

2017: Safeties and Special Teams Assistant, Nebraska2012-16: Tight Ends and Special Teams Coordinator, Notre Dame

2010-11: Offensive Intern, Notre Dame

2009: Secondary, Western Kentucky2005-08: Defensive Backs, Kent State2003-04: Graduate Assistant, Kent State



Shane Bowen is in his first season as the outside linebackers coach with the Titans and his third season coaching in the NFL.

Bowen joined the Titans after spending two seasons with the Houston Texans as a defensive assistant. In 2017, despite being beset by key injuries, the Texans ranked fifth in third-down defense and set a franchise record for fewest yards per carry by opponents (3.97). In 2016, he was part of a coaching staff that produced the NFL's top-ranked defense (301.3 yards allowed per game) for the first time in franchise history. The 2016 squad, which also gave up the fewest first downs (17.0) and second-fewest net passing yards (201.6) per game, won the AFC South Division and advanced to the Divisional Playoff Round.

Before joining the Texans, Bowen was hired by Kennesaw State University in 2013 as one of the first coaches to help launch the school's new football program. The team's first season was 2015, and with Bowen serving as linebackers coach, the Owls went 6-5 in the Big South Conference.

Bowen spent the 2012 campaign as a defensive graduate assistant at Ohio State. He assisted with the defensive line, a unit that produced two first-team All-Big Ten selections and the conference's Defensive Player of the Year, former Texans outside linebacker John Simon. The Buckeyes concluded the year with a 12-0 mark and ranked No. 3 nationally.

The 2012 season was the first time Bowen and current Titans head coach Mike Vrabel were on the same staff. They reunited from 2016-17 at the Texans.

Bowen began his coaching career as a student assistant at Georgia Tech after an injury ended his playing career during his junior season. He finished the year assisting with the linebackers before being named

an offensive graduate assistant in 2010. He held that position for two years before leaving for Ohio State.

Bowen was a three-year letter winner at

Georgia Tech, where he played outside linebacker. He started 10 games and had a streak of 38 consecutive games played before an injury sidelined him for the remainder of his junior season. He helped the Yellow Jackets win Atlantic Coast Conference (ACC) Coastal Division Championships in 2006 and 2008. The team also played in three consecutive bowl games, participating in the 2007 Gator Bowl, 2007 Humanitarian Bowl and 2008 Chick-fil-A Bowl.

Bowen, named to the Dean's List three times while at Georgia Tech, earned a Bachelor of Science degree in business management in 2009, and a master's degree in workforce development and education in 2014. He is a native of Pickerington, Ohio.

He and his wife, Courtney, have one daughter, Harper Belle.

Shane Bowen's Coaching Timeline:

2018: Outside Linebackers, Tennessee Titans2016-17: Defensive Assistant, Houston Texans2013-15: Linebackers, Kennesaw State

2012: Defensive Graduate Assistant, Ohio State
2010-11: Offensive Graduate Assistant, Georgia Tech
2009: Assistant Linebackers, Georgia Tech



Keith Carter is in his first season as the Titans offensive line coach, his sixth season coaching in the NFL and his 13th total season in coaching.

Carter joined the Titans after three campaigns with the Atlanta Falcons. He spent 2015 and 2016 as Atlanta's assistant offensive line coach and 2017 as the running backs coach. The 2017 Falcons tied for the NFL's seventh-best rushing average (4.30 yards per carry) and tied for the 11th-highest total of carries of at least 10 yards (50). Running backs Devonta Freeman and Tevin Coleman combined for 1,493 yards and 12 rushing touchdowns.

The offensive line for the 2016 NFC Champion Falcons protected NFL MVP quarterback Matt Ryan (4,944 passing yards and 38 touchdowns) and paved the way for the fifth-best rushing attack in the NFL (120.5 yards per game).

Prior to joining the Falcons, Carter was the offensive line/run game coach in 2014 at San Jose State, where the Spartans ran for 1,696 yards and 11 touchdowns while averaging 141.3 yards per game on the ground.

Carter tallied two seasons (2012-13) as the offensive quality control coach for the Seattle Seahawks, including Seattle's march to a Super Bowl XLVIII Championship at the end of the 2013 campaign.

Additionally, Carter had coaching stops at the University of San Diego

(tight ends, 2009; offensive line, 2010-11), University of the Redlands (offensive line, 2007-08), Wagner College (tight ends, 2006) and UCLA (undergraduate assistant, 2005). He played tight end, H-back and fullback at UCLA (2001-04).



A native of Downingtown, Pa., he is the grandson of Pro Football Hall of Fame defensive end Gino Marchetti, who spent 13 years with the Baltimore Colts.

He and his wife, Kristin, have a daughter, Kayla.

Keith Carter's Coaching Timeline:

2018: Offensive Line, Tennessee Titans2017: Running Backs, Atlanta Falcons

2015-16: Assistant Offensive Line, Atlanta Falcons 2014: Offensive Line/Run Game. San Jose State

2012-13: Offensive Quality Control, Seattle Seahawks 2010-11: Offensive Line, University of San Diego

2009: Tight Ends, University of San Diego2007-08: Offensive Line, University of the Redlands

2006: Tight Ends, Wagner College2005: Undergraduate Assistant, UCLA



Kerry Coombs is in his first season as the Titans secondary coach. He arrived in Tennessee with 35 years of coaching experience, including six seasons at Ohio State from 2012-17.

Coombs was promoted by head coach Urban Meyer to the position of assistant coordinator, defense in 2017. He also worked with the Buckeyes cornerbacks and as special teams coordinator.

In the five NFL Drafts from 2014 through 2018, five Ohio State cornerbacks who were developed by Coombs were selected in the first round: Bradley Roby (2014, Denver Broncos), Eli Apple (2016, New York Giants), Marshon Lattimore (2017, New Orleans Saints), Gareon Conley (2017, Oakland Raiders) and Denzel Ward (2018, Cleveland Browns). Additionally, every one of his starting cornerbacks at Ohio State reached the NFL.

In 2017, the Ohio State defense ranked ninth in the NCAA in yards allowed en route to the team's second Big Ten Championship during Coombs' time there. Ward earned consensus All-America honors and first-team All-Big Ten accolades after recording 17 passes defensed and two interceptions.

In 2016, the Buckeyes ranked fourth nationally with 21 interceptions, including a nation-high seven interceptions returned for touchdowns, and the team ranked third in the country in passing efficiency defense. Lattimore and Conley each picked off four passes.

On the 2014 National Championship squad, Apple was a freshman All-American and Doran Grant was named first-team All-Big Ten.

Prior to his tenure with Ohio State, Coombs spent five total seasons at the University of Cincinnati after being hired by head coach Brian Kelly in 2007 and remaining on Butch Jones' staff for two years. The Bearcats led the nation with 26 interceptions in 2007. Coombs added associate head coach to his title for three seasons (2009-11) in addition to his responsibilities as the team's defensive backs coach and special teams coordinator.

Before joining the Titans, Coombs was a lifelong Ohioan. He grew up in Colerain, graduated from Colerain High School in 1979 and from the

University of Dayton in 1983, and has a master's degree from Wright State (1996).

Coombs was a member of the University of Dayton's 1980 Division III National

Championship team while studying secondary education. He then became an assistant for two years (1983-84) at Greenhills (Ohio) High School and four years (1985-88) at Lakota (Ohio) before taking over as head coach at Loveland (Ohio) in 1989.

In 1991, he took over at Colerain as head coach, and in 16 seasons under his leadership, the team went to 10 state playoffs, including five state semifinal berths. His 2004 team won the Division I state championship with a 15-0 mark. Colerain won seven consecutive Greater Miami Conference championships from 2000-06, and Coombs had a 161-34 record as head coach.

Coombs and his wife, Holly, are the parents of three grown children: daughter Cortney and sons Brayden and Dylan.

Kerry Coombs' Coaching Timeline:

2018: Secondary, Tennessee Titans

2017: Assistant Defensive Coordinator/Cornerbacks/Special Teams

Coordinator, Ohio State

2013-16: Cornerbacks/Special Teams Coordinator, Ohio State

2012: Cornerbacks. Ohio State

2009-11: Associate Head Coach/Defensive Backs/Special Teams,

University of Cincinnati

2007-08: Defensive Backs, University of Cincinnati

1991-06: Head Coach, Colerain (Ohio) High School

1989-90: Head Coach, Loveland (Ohio) High School

1985-88: Assistant Coach, Lakota (Ohio) High School

1983-84: Assistant Coach, Greenhills (Ohio) High School



Ryan Crow is in his first season with the Titans as a defensive assistant after spending seven seasons in the college coaching ranks.

In 2017, Crow was a graduate assistant at Ohio State, where he primarily worked with linebackers.

Prior to his time in Columbus, Crow spent three seasons at Baldwin Wallace University. He worked with the offensive line in 2014 and was promoted to offensive coordinator/offensive line coach for the 2015 and 2016 campaigns.

He also tallied three years of experience at Purdue, beginning in 2011 as the Boilermakers assistant strength coach and then as a graduate assistant working with the offensive line from 2012-13.

A native of Findlay, Ohio, Crow went from a walk-on to a scholarship linebacker at Bowling Green State University (2007-10). He graduated from BGSU with a degree in exercise science in 2011 and joined the University of Florida for one spring as a strength intern.

He and his wife, Holly, reside in Nashville.

Ryan Crow's Coaching Timeline:

2018: Defensive Assistant, Tennessee Titans 2017: Graduate Assistant/Defense, Ohio State

2015-16: Offensive Coordinator/Offensive Line Coach, Baldwin Wallace Univ.

2014: Offensive Line Coach, Baldwin Wallace University

2012-13: Graduate Assistant/Offensive Line, Purdue

Assistant Strength & Conditioning Coach, Purdue 2011: 2011: Strength Intern, Florida





Tony Dews is in his first season with the Titans as running backs coach after spending 20 years in the college coaching ranks. He has experience coaching every offensive and defensive position group other than quarterbacks during his career.

In 2017, Dews was the running backs coach at West Virginia University. Under his tutelage, Justin Crawford totaled 1,061 rushing yards (5.6 avg.) and seven touchdowns, while the Mountaineers rushed for 1,954 yards as an offense.

The 2017 campaign was Dews' third stint at West Virginia. He originally arrived in Morgantown as a graduate assistant in 1999 and worked with the offensive line and defensive backs through 2001. Then, in 2007, he returned to coach the wide receivers.

Dews spent five years (2012-16) at the University of Arizona coaching wide receivers. He was a part of four consecutive bowl teams from 2012-15, and in 2016, three of his receivers averaged more than 15 yards per reception, while four had at least 20 receptions.

Dews coached tight ends at the University of Pittsburgh in 2011, following a three-year stint at Michigan as wide receivers coach (2008-10). He also spent time as the linebackers coach at UNLV (2006); special teams coordinator (2005) and tackles/tight ends coach (2004) at Central Michigan; defensive line coach at Holy Cross (2003); offensive line coach at California (Pa.) (2002); and defensive line coach at Millersville (1998).

A native of Clifton, Va., Dews played tight end at Liberty University from 1992-95 and was the Flames' leading receiver among tight ends his final two years. He graduated from Liberty in 1996 and earned a master's degree from West Virginia in 2001.



He and his wife, Tamika, have four daughters: Savannah, Sierra, Sydney and Sienna.

Tony Dews' Coaching Timeline:

2018: Running Backs, Tennessee Titans 2017: Running Backs, West Virginia 2012-16: Wide Receivers, University of Arizona

Tight Ends/Recruiting Coordinator, University of Pittsburgh 2011:

Wide Receivers/Punt Team Coordinator, Michigan 2008-10:

2007: Wide Receivers, West Virginia 2006: Linebackers/Special Teams, UNLV

Special Teams Coordinator, Central Michigan 2005:

2004: Tackles/Tight Ends, Central Michigan

2003: Defensive Line, Holy Cross 2002: Offensive Line, California (Pa.)

Graduate Asst./Offensive Line/Defensive Backs, West Virginia 1999-01:

1998: Defensive Line, Millersville



Matt Edwards is in his first season with the Titans as assistant special teams coach after spending 15 years coaching in the college ranks.

In his 15 seasons of college coaching, he mentored 13 players who went on to play professional football.

From 2014 through 2017, Edwards served as the defensive coordinator at Tiffin University. He helped Tiffin to consecutive winning seasons (8-3 in 2016 and 6-5 in 2017) in his final two years there. In 2017, the Dragons led the Great Lakes Intercollegiate Athletic Conference in sacks (3.0 per game) and tackles for loss (8.7 per game), ranking 19th and eighth, respectively, in all of Division II. Opposing offenses only managed to convert 31 percent of third downs, ranking second in the conference and 20th in Division II.

Edwards served as special teams coordinator and coached the defensive line at Florida Atlantic University in 2013. The FAU defense finished 11th nationally in total defense, broke four sack records and finished bowl eligible.

In 2011, Edwards returned to his alma mater and coached the Miami Redhawks' defensive ends for one season before taking on the responsibility of special teams coordinator and linebackers coach in 2012.

After beginning his coaching career in 2003 as the linebackers coach at the College of Wooster, Edwards spent the next eight seasons working at Kent State, initially as a graduate assistant (2004-05) and then as the defensive line coach (2006-10).

Edwards played his college football at Miami

(Ohio), where he served as a linebacker and defensive end and was named a team captain during his senior season. He earned his bachelor's degree in sport organization in 2002.

He and his wife, Mary, have four sons: Andrew, Luke, Nathan and William.

Matt Edwards' Coaching Timeline:

2018: Assistant Special Teams, Tennessee Titans

2014-17: Defensive Coordinator, Tiffin

Defensive Line/Special Teams Coordinator, Florida Atlantic 2013: Linebackers/Special Teams Coordinator, Miami (Ohio) 2012:

2011: Defensive Ends, Miami (Ohio) 2006-2010: Defensive Line, Kent State

Defensive Graduate Assistant/Video Coordinator, Kent State 2004-05:

2003: Linebackers, College of Wooster



Chandler Henley joined the Titans in 2018 as quality control coach.

Henley spent the previous three years coaching tight ends at Yale, his alma mater. In 2017, Yale earned a 9-1 record and its first outright Ivy League title since 1980, and Henley helped starting tight end Jaeden Graham receive first-team All-Ivy League honors.

Henley spent three total seasons at Vanderbilt University, starting as an offensive/recruiting graduate assistant (2012-13) and adding assistant quarterback coach to his responsibilities in 2014. During his first two seasons with the Commodores, the team enjoyed its first back-to-back nine-win seasons in school history. While at Vanderbilt, Henley also received a Master of Education in Higher Education Administration.

A native of Littleton, Colo., Henley played wide receiver for Yale (2002-06), recording 110 receptions for 1,609 yards and 11 touchdowns during his career. He led the team in receptions, yards and touchdowns during the Bulldogs' 2006 co-championship season and was awarded the 2006 Carm Cozza Leadership Award.

Night in America.

Following his graduation from Yale and before joining the coaching ranks, Henley worked in sales for International Business Machines Corp. and Google. He also worked as a researcher for NBC's Football

Chandler Henley's Coaching Timeline:

2018: Quality Control, Tennessee Titans

2015-17: Tight Ends, Yale

2014: Assistant Quarterback Coach, Vanderbilt

2012-13: Offensive/Recruiting Graduate Assistant, Vanderbilt



Tom Kanavy is in his 23rd season in the NFL and his first season as Titans strength and conditioning coach. He joined the Titans in 2015 as assistant strength and conditioning coach.

Kanavy oversees the planning and implementation of all aspects of the Titans strength and conditioning program, which is tailored to each individual player to prevent injury, assist in recovery from injury, and maximize the speed, strength, power, stamina and flexibility of each player.

During his time in the NFL, Kanavy has contributed to six division winners and 11 playoff teams. He has worked with 50 different players that have been selected to the Pro Bowl - eight with the Titans, 21 with the Minnesota Vikings and 21 with the Philadelphia Eagles.

Kanavy's experience includes eight seasons (2006-2013) as the head of strength and conditioning for the Vikings and 11 years (1995-2005) with the Eagles as assistant strength and conditioning coach. He also has experience working for Temple University (1996), the University of Miami (1993) and his alma mater, Penn State (1993-95).

After he joined the Vikings in 2006, Kanavy was charged with transforming the Vikings strength and conditioning program and upgrading the weightroom equipment. He implemented the best in strength and conditioning technology, ranging from weight training and conditioning equipment, to the latest in kettlebell training, rope training and body composition measurement methodologies.

In 2012, Adrian Peterson came back from a severe knee injury at the end of 2011 to start the season opener, run for the second-highest yardage total in NFL history (2,097 yards) and become only the third Vikings player to earn Associated Press NFL MVP.

In Philadelphia, Kanavy contributed to the dramatic turnaround of the franchise while serving as assistant strength and conditioning coach. He joined the Eagles in head coach Ray Rhodes' debut in 1995,

and in 1999 the Eagles hired Andy Reid as head coach. From 2000-05. the Eagles won four NFC East titles, qualified for the playoffs in five of six seasons, and represented the NFC in Super Bowl XXXIX.

Kanavy received a bachelor's degree in exercise and sport science from Penn State University in 1993 and earned his master's in sport management from Temple University in 1998.

He began his professional career working as a strength and conditioning intern, first with Penn State and then with the University of Miami (Fla.). He returned to Penn State from 1993-95 as a strength and conditioning

A native of Archbald, Pa., Kanavy and wife, Kim, have two daughters: Caroline and Kristen.

Tom Kanavy's Coaching Timeline:

Strength and Conditioning, Tennessee Titans 2018:

Assistant Strength and Conditioning, Tennessee Titans 2015-17:

2006-13: Strength and Conditioning, Minnesota Vikings

1995-2005: Assistant Strength and Conditioning, Philadelphia Eagles 1996: Interim Strength and Conditioning, Temple University 1993-95: Strength and Conditioning Assistant, Penn State University 1993: Strength and Conditioning Intern, University of Miami (Fla.)





Tyrone McKenzie is in his first season with the Titans as inside linebackers coach. He arrived with five years of coaching experience and five years of NFL playing experience.

McKenzie spent the 2017 season as the assistant special teams coach/ defensive consultant for the Los Angeles Rams. The Rams special teams unit earned Rick Gosselin's top grade in his annual NFL rankings, which takes into account 22 different special teams categories. Four Rams specialists were named to the Pro Bowl: returner Pharoh Cooper, punter Johnny Hekker, kicker Greg Zuerlein, and long snapper Jake McQuaide.

In 2016, McKenzie was the assistant defensive line/quality control coach at Stanford. He helped the defense hold all of their 2016 opponents below their season averages in points per game, while McKenzie was instrumental in the development of Stanford All-American defensive lineman Solomon Thomas, who was honored as a first-team All-Pac 12 member. Thomas, who was drafted third overall by the San Francisco 49ers in 2017, became the highest draft pick among non-quarterbacks in Stanford history.

McKenzie was the outside linebacker/assistant special teams coach at The University of Colorado in 2015. There he helped the Buffaloes' defense move up more than 40 spots in the nation in total defense from the previous season, the third-most improved defense in the NCAA.

McKenzie originally entered the coaching ranks in 2013 as the defensive coordinator/linebacker coach at Berkeley Preparatory School in Tampa, Fla., where he stayed for two seasons.

After being drafted by the New England Patriots in the third round (97th overall) of the 2009 NFL Draft, McKenzie spent five years as a linebacker with the Patriots (2009-10), Tampa Bay Buccaneers (2010)

and Minnesota Vikings (2011-13). He was a team captain in three of his five seasons.

At the time of his drafting, McKenzie was the third-highest drafted player from the University of South Florida, where he earned second-team All-Big East honors as a junior after setting a school record with 121 tackles. The linebacker led South Florida in tackles in both of his seasons as a Bull and was awarded with first-team All-Big East and All-American honors as a senior. He also was named his team's defensive MVP as a senior.

McKenzie graduated from South Florida with a degree in business economics and a minor in finance.

He and his wife, Amy, have three children.

Tyrone McKenzie's Coaching Timeline:

2018: Inside Linebackers, Tennessee Titans

2017: Asst. Special Teams/Defensive Consultant, Los Angeles Rams

2016: Asst. Defensive Line/Quality Control, Stanford

2015: Outside Linebackers/Graduate Assistant, Colorado

2013-14: Defensive Coordinator/Linebackers, Berkeley Preparatory

(Tampa, Fla.) High School



Rob Moore is in his first season with the Titans as wide receivers coach, his 17th NFL season as a player or coach, and his 10th total season in coaching.

Prior to arriving in Tennessee, Moore spent three seasons (2015-17) as the Oakland Raiders wide receivers coach. In Oakland, he worked with Amari Cooper and Michael Crabtree, who combined for 435 receptions, 5,446 receiving yards, 43 touchdowns and 17 100-yard games during their three seasons together. With seven touchdowns by Cooper and eight from Crabtree in 2017, the two became the first Raiders teammates since Tim Brown and Rick Dudley from 1997-99 to have at least five touchdown receptions apiece in three consecutive seasons.

In 2016, Cooper (1,153 yards) and Crabtree (1,003) became the first pair of Raiders wide receivers to surpass 1,000 receiving yards in the same season since 2001. Cooper became only the third player in NFL history to surpass 1,000 receiving yards and 70 receptions in each of his first two seasons (2015-16) in the league, joining Odell Beckham Jr. and Marques Colston.

In his first season in Oakland, Moore was charged with overseeing the rookie development of Cooper, the team's first-round draft selection in 2015. Cooper set franchise rookie records for receptions (72), receiving yards (1,070) and 100-yard games (five), and his reception total was the highest by any NFL wide receiver 21 years old or younger. Additionally, first-year player and former undrafted wide receiver Seth Roberts accounted for five

touchdown receptions.

After coaching five seasons at the collegiate level, Moore joined the Buffalo Bills in 2014 to help mentor a youthful wide receiving

corps. Moore helped rookie Sammy Watkins, the team's fourth-overall pick in the 2014 NFL Draft, total 65 receptions for 982 yards and six touchdowns, setting the team's rookie records for receptions and yards. Second-year receiver Robert Woods set new personal bests with 65 catches for 699 yards and five touchdowns, while another young receiver, Chris Hogan, set career highs with 41 receptions, 426 yards and four touchdowns.

As wide receivers coach for four years at Syracuse (2010-13), Moore helped the Orange to three bowl victories. Under his tutelage, wide receiver Alec Lemon finished his career ranked first in the Orange record books for all-time receptions (201) and second in all-time receiving yards (1,780).

Moore got his start in coaching at Montclair (N.J.) High School from 2002-03, working with wide receivers, and in 2009, he became the wide receivers coach for Phoenix (Ariz.) Junior College. He also spent time working as a consultant for Protect Management and Athlete's Performance, training athletes for the NFL draft, such as future draft picks Robert Meachem, Dwayne Bowe, Vernon Davis, Golden Tate and Arrelious Benn.

by any NFL wide receiver 21 years old or younger. Additionally, first-year player and former undrafted wide receiver Seth Roberts accounted for five by the New York Jets in the first round of the 1990 Supplemental Draft.



He spent five seasons with New York Jets (1990-94) and seven years with the Arizona Cardinals (1995-2001). His career totals included 153 games, 146 starts, 628 receptions, 9,368 receiving yards and 49 touchdowns. He was named to the Pro Bowl following the 1994 and 1997 campaigns, the latter of which he led the NFL with 1,584 receiving yards en route to being named All-Pro.

A native of Hempstead, N.Y., Moore played collegiately at Syracuse from 1987-89, starting all three seasons. He set team records for receiving yards per game (75.8) and career touchdown receptions (22) while going to three consecutive bowl games. He was on Syracuse's undefeated (11-0-1) team in 1987. In 1999, he was named to Syracuse's All-Century Team.

He is married to Candice and has five children: son Satchel and daughters Dakota, Savoy, Meadow and Charlie.

Rob Moore's Coaching Timeline:

2018: Wide Receivers, Tennessee Titans
2015-17: Wide Receivers, Oakland Raiders
2014: Wide Receivers, Buffalo Bills
2010-13: Wide Receivers. Syracuse

2009: Wide Receivers, Phoenix (Ariz.) JC



Pat O'Hara is in his first season with the Titans as quarterbacks coach after spending the previous three seasons (2015-17) with the Houston Texans.

O'Hara brings a deep and varied set of experiences to the Titans, with a playing career as a quarterback that spanned 16 years in the NFL, World League and the Arena Football League. Additionally, he spent 10 years coaching in the AFL, including multiple stints as a head coach.

In his time with Houston, O'Hara was an offensive assistant and helped coach quarterbacks. In 2017, rookie quarterback Deshaun Watson completed 61.8 percent of his passes for 1,699 yards and 19 touchdowns in only seven games before suffering a season-ending injury. Watson set NFL records for most passing touchdowns (19) through a player's first seven career games in NFL history and most passing touchdowns (18 in Weeks 3-8) by a rookie over any five-game span in NFL history. Watson recorded three games with four-or-more passing touchdowns, joining Fran Tarkenton (1961) as the only rookies in NFL history to do so. He also became the fifth quarterback and first rookie in NFL history to have a five-game stretch of at least 225 passing yards and at least 20 rushing yards.

The Texans won the AFC South in 2015 and 2016 with back-to-back 9-7 records. In 2015, Houston became the first NFL team since 1950 to earn a trip to the postseason with four different starting quarterbacks winning at least one regular season game.

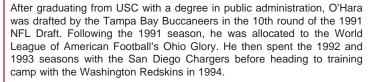
Before joining the Texans, O'Hara spent the 2014 AFL offseason as the director of player personnel for the Jacksonville Sharks, following 10 seasons coaching arena football. He was the head coach for the Los Angeles Avengers (2009), Tri-Cities Fever (AF2, 2009), Orlando Predators (2010-11) and New Orleans VooDoo (2012-14).

While still playing quarterback in the Arena League, O'Hara began his coaching career in 1996 as the quarterbacks coach at Point Loma High School in California. Two years later, he became the quarterbacks coach for New Smyrna Beach High School in Florida and was eventually named offensive coordinator at Olympia (Fla.) High School in 2001. O'Hara got his first AFL coaching job as the offensive coordinator of the Tampa Bay Storm in 2005 and held the unique position of a player-coach. Eventually, O'Hara retired as a player in 2007 and landed his first head coaching job with the Los Angeles Avengers (AFL) in 2009.

As a player, O'Hara spent six seasons in Orlando and helped lead the Predators to wins in ArenaBowls XII and XIV. He then joined the Toronto Phantoms in 2001 and the Tampa Bay Storm in 2003, helping lead the Storm to a win in ArenaBowl XVII.

O'Hara attended the University of Southern California, where he played quarterback for the Trojans under head coach Larry Smith. After Rodney Peete left in 1989, O'Hara was poised to take over as USC's starting

quarterback until a knee injury ended his junior season just 10 days before the first game.



O'Hara has done consulting work in the film industry, coordinating and choreographing football action scenes for movies such as "The Longest Yard," "Invincible," "We Are Marshall" and "The Game Plan." His work includes coaching actors Adam Sandler, Mark Wahlberg and Dwayne "The Rock" Johnson. He appeared on screen in "The Waterboy," "Any Given Sunday," and "The Game Plan."

O'Hara served as an analyst for CBS Sports Network on AFL broadcasts from 2014-18. Additionally, he has worked as a television football analyst for Spectrum Sports/Bright House Sports Network covering Florida High School football and served as the color analyst for the University of Central Florida IMG Radio Network.

A native of Santa Monica (Calif.), O'Hara and his wife, Billie, have two sons: Tyler and Trace.

Pat O'Hara's Coaching Timeline:

2018: Quarterbacks, Tennessee Titans

2017: Offensive Assistant/Quarterbacks, Houston Texans

2015-16: Offensive Assistant, Houston Texans

2014: Director of Player Personnel, Jacksonville Sharks (AFL)

2012-14: Head Coach, New Orleans VooDoo (AFL)

2010-11: Head Coach, Orlando Predators (AFL)
2009: Head Coach, Tri-Cities Fever (AF2)

2009: Head Coach, Tri-Cities Fever (AF2)2009: Head Coach, Los Angeles Avengers (AFL)

2007-08: Offensive Coordinator, Tampa Bay Storm (AFL)

2007-08: Offensive Coordinator, Tampa Bay Storm (AFL)
2005: Offensive Coordinator, Tampa Bay Storm (AFL)

2001-03: Offensive Coordinator, Olympia (Fla.) High School

1998-00: Quarterbacks, New Smyrna Beach (Fla.) High School

1996: Quarterbacks, Point Loma (Calif.) High School



Matt Pees is in his first season with the Titans as quality control coach. He arrived in Tennessee with six previous years of high school coaching experience.

Most recently, he was the head coach for two seasons (2016-17) at Green Mountain (Lakewood, Colo.) High School, where he also served as a government/geography teacher.

Pees graduated from Metro State University in Denver, Colo., with a degree in political science/history and received a master's in education from Regis University. After college, he spent nine years in business and marketing before returning to teaching and coaching.

He also spent time as a student assistant at Kent State and as an assistant coach at Ridge View (Colo.) Academy and Ridgemont (Ohio) High School.

Pees and his wife, Emily, have a son, Wyatt Dean. A native of Bowling Green, Ohio, he is the son of defensive coordinator Dean

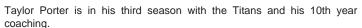
Pees.

Matt Pees' Coaching Timeline:

2018: Quality Control, Tennessee Titans

2016-17: Head Coach, Green Mountain (Colo.) High School 2014-15: Assistant Coach, Green Mountain (Colo.) High School





Porter was an assistant strength and conditioning coach for football at Nebraska from 2013-14 and a football graduate assistant strength and conditioning coach for Louisville (2010-12). He also has done internships with three NFL teams, including the Cleveland Browns (2015), Tampa Bay Buccaneers (2015) and Houston Texans (2013).

Porter started as a strength and conditioning coach at his alma mater, Wisconsin-Oshkosh, where he spent two semesters (2009-10) as an intern coach. Raised in Wisconsin, Porter was a wide receiver at Wisconsin-Oshkosh.

He and his wife, Elizabeth, reside in Brentwood, Tenn.

Taylor Porter's Coaching Timeline:

2016-18: Strength and Conditioning Assistant, Tennessee Titans

2015: Strength and Conditioning Intern,

Cleveland Browns

2015: Strength and Conditioning Intern, Tampa Bay Buccaneers

2013-15: Assistant Strength and Conditioning, Nebraska Strength and Conditioning Intern, Houston Texans 2013:

2010-12: Strength and Conditioning Graduate Assistant, Louisville

2009-10: Strength and Conditioning, Wisconsin-Oshkosh





Arthur Smith enters his eighth season on the Titans coaching staff and his third season in charge of the tight ends after taking over the group for the final nine games of 2015. He was the assistant tight ends coach for 2014 and the first seven games of 2015.

From 2014 through 2017, Titans tight end Delanie Walker produced the top four single-season receiving yardage totals in franchise history among tight ends. Walker's 3,585 total receiving yards in that time ranked third in the NFL behind only the totals of Rob Gronkowski (3,924) and Travis Kelce (3,900). Additionally, Walker's 296 catches in the same time period finished second to Kelce (307).

In 2017, Walker was named to his third consecutive Pro Bowl after leading the club with 74 receptions and 807 receiving yards. Additionally, Smith was charged with developing third-round rookie tight end Jonnu Smith. Smith was one of three rookie tight ends to appear in all 16 games (Gerald Everett and David Njoku) and one of two rookie tight ends with at least 13 starts (O.J. Howard). He caught 18 passes for 157 yards and two touchdowns, ranking fifth among all rookie tight end in receptions.

The run-blocking by the tight end group in recent years also played a key role in a resurgent Titans offense. From 2015 through 2017, the team ranked sixth in the NFL with 114.7 rushing yards per game. Running back DeMarco Murray led the AFC in 2016 with 1,287 rushing yards.

In 2015, Titans tight ends accounted for 139 receptions for 1,572 yards and 10 touchdowns. Walker led NFL tight ends in receptions with 94 catches for 1,088 yards - setting team records in both categories - and earned his first trip to the Pro Bowl.

Smith began with the Titans in 2011 as a defensive assistant/quality control coach, and from 2012-2013 he served as the offensive assistant/quality control coach before moving into the role of offensive assistant/tight ends coach in 2014.

Smith spent two years as the defensive quality control coach for the Washington Redskins from 2007-08. During the spring of 2007, he worked as a college scouting assistant for the Redskins. In 2010, he

worked at Ole Miss as an administrative assistant/defensive intern and coached primarily with the linebackers.

Smith graduated from North Carolina and played offensive line before joining the coaching staff for one season (2006) as a graduate assistant, where he worked with the offensive line.

Born and raised in Memphis, Tenn., he went to high school at Georgetown Prep (North Bethesda, Md.). Smith and his wife, Allison, currently live in Nashville with their son, Tanner, and their daughter, Sophie.

Arthur Smith's Coaching Timeline:

2016 -18: Tight Ends, Tennessee Titans

2014-15: Assistant Tight Ends*, Tennessee Titans*

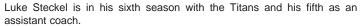
2013: Offensive Line/Tight End Assistant, Tennessee Titans 2012: Offensive Assistant/Quality Control, Tennessee Titans Defensive Assistant/Quality Control, Tennessee Titans 2011: Administrative Assistant/Defensive Intern, University of Mississippi 2010:

2007-08: Defensive Assistant/Quality Control, Washington Redskins

2006: Graduate Assistant, University of North Carolina

*Took over tight ends for the final nine games of the 2015 season.





In 2017, Steckel served as assistant wide receivers coach. He was initially hired by the Titans in 2013 as the assistant to the head coach and then began assisting the running backs the following year. In 2016, he worked with Arthur Smith and the tight ends.

Prior to joining the Titans, Steckel spent four seasons with the Cleveland Browns as the assistant to the head coach. In that capacity, he handled a variety of duties for the head coach and the coaching staff.

Steckel was a three-year letterman as a linebacker at Princeton (2004-06), where he earned a degree in political economy. As a senior, he served as team captain and led the Tigers to a 9-1 record and the Ivy League Championship.

Born in Boston, Steckel is the son of former Titans offensive coordinator Les Steckel. Luke Steckel went to Brentwood (Tenn.) High School, where he helped the team to a 5A State Championship as team captain in his senior season.

He and his wife, Lindsay, reside in Nashville.

Luke Steckel's Coaching Timeline:

Offensive Assistant, Tennessee Titans 2018: Assistant Wide Receivers, Tennessee Titans 2017: 2014-16: Offensive Assistant, Tennessee Titans

Assistant to the Head Coach, Tennessee Titans 2013: 2009-12: Assistant to the Head Coach, Cleveland Browns





John Streicher is in his first season with the Titans as the assistant to head coach Mike Vrabel.

Streicher spent the previous two years (2016-17) as Texas State's director of football operations. There he managed the day-to-day operations of the program and oversaw recruiting under Bobcats head coach Everett Withers.

From 2014-15, Streicher served on James Madison's football staff. He was promoted to the director of football operations and player personnel in 2015 after originally joining JMU as special assistant to the head coach.

Streicher went to James Madison after spending six seasons on the football staff at Ohio State. He worked the first four years as an equipment manager and his final two years as a student assistant with the defensive staff.

A native of Cincinnati, Ohio, Streicher earned his bachelor's degree in 2012 and his master's degrees in 2014 at Ohio State.

He and his wife, Caroline, reside in Nashville.



John Streicher's Coaching Timeline:

2018: Assistant to Head Coach, Tennessee Titans 2016-17: Director of Football Operations, Texas State

2015: Director of Football Operations and Player Personnel, James

Madison

2014: Special Assistant to the Head Coach, James Madison

2012-13: Student Assistant/Defense, Ohio State



Mike Sullivan is in his 16th year as an NFL coach and his fifth season with the Titans. He has worked with the Titans offensive line since joining the club in 2014. Having played the position for a number of years within the NFL, Sullivan brings experience and insight to his position.

In 2017, he was a member of a staff that helped left tackle Taylor Lewan earn his second Pro Bowl invitation.

In 2016, the revamped Titans offensive line gained a reputation as one of the best lines in the NFL. Lewan earned his first Pro Bowl berth, while rookie right tackle Jack Conklin earned first-team AP All-Pro honors. The line paved the way for the AFC's leading rusher, DeMarco Murray (1,287 rushing yards), and allowed the seventh-lowest sack total in the NFL (28).

In his first two years (2014-15), the offensive line group dealt with a myriad of injuries, which forced a number of different starting combinations during his time working with the group. Despite some of the hardships, Lewan earned All-Rookie honors from the Pro Football Writers of America for his play in limited starts in 2014.

In 2013, Sullivan coached two of the Cleveland Browns linemen to Pro Bowl selections – tackle Joe Thomas and center Alex Mack.

Sullivan's third stint with the Browns was preceded by four seasons as an offensive line coach for the San Diego Chargers. His coaching helped lead the Chargers offensive unit to average 1,640 rushing yards and 13 rushing touchdowns per season. He also guided guard Kris Dielman to three Pro Bowl selections (2009, 2010, 2011) and Louis Vasquez to PFW/PFWA All-Rookie team in 2009.

Prior to joining the Chargers, Sullivan coached for the Browns on two separate occasions: first from 2001-04 as an assistant offensive line coach and then from 2007-08 as offensive line coach. His second stint with the team helped produce two consecutive Pro Bowl selections for Thomas.

Sullivan also has three seasons of college experience, first as a graduate assistant for his alma mater, the University of Miami (Fla.), in 2000 and then as the offensive line coach for Western Michigan from 2005-

06. His coaching career began abroad in 1997, his first of five campaigns coaching in Germany, France and Spain for teams within the European Federation of American Football.

A four-year starter (48 games) for the Miami Hurricanes from 1987-90, Sullivan played both guard and tackle collegiately before being drafted in the sixth round of the 1991 NFL Draft by the Dallas Cowboys. He was a member of two National Title teams in 1987 and 1989 and was inducted into the University of Miami Sports Hall of Fame in 2009. Sullivan would go on to play a total of 48 NFL games, all for the Tampa Bay Buccaneers from 1992-95.

A native of Chicago, he and his wife, Carole, have three children: daughter Teagan and sons Patrick and John.

Mike Sullivan's Coaching Timeline:

2018: Offensive Assistant, Tennessee Titans2014-17: Assistant Offensive Line, Tennessee Titans

2013: Offensive Line, Cleveland Browns2009-12: Offensive Line, San Diego Chargers2007-08: Offensive Line, Cleveland Browns

2005-06: Offensive Line, Western Michigan University

2001-04: Assistant Offensive Line, Cleveland Browns 2000: Graduate Assistant, University of Miami (Fla.)





Terrell Williams is in his first season with the Titans as defensive line coach. He arrived in Tennessee with 20 previous years of experience coaching defensive lines, including six seasons in the NFL.

His most recent stop was three years (2015-17) with the Miami Dolphins coaching the defensive line. During Williams' three seasons with the Dolphins, defensive end Cameron Wake tallied 29 sacks, which was the eighth-highest total by a player in that period, while Ndamukong Suh totaled the eighth-highest number of sacks (15.5) among defensive tackles. Wake's nine forced fumbles tied for fifth in the NFL over the same span.

In 2016, Williams helped the Dolphins to their most successful season in eight years, winning 10 games and earning their first playoff berth since 2008. Both Suh and Wake earned Pro Bowl selections. Wake returned from an Achilles injury at 34 years old and had one of the most dominant seasons of his eight-year NFL career, finishing third in the AFC and tied for sixth in the NFL with 11.5 sacks. Miami won nine of its final 11 games, and in those 11 contests, Wake was second in the NFL with 10.5 sacks. Suh posted five sacks, and his 72 total tackles set a career high and ranked third among all interior defensive linemen in the league.

In 2015, Williams' first season with Miami, he helped the Dolphins defensive line become one of just four NFL teams to have three players with at least six sacks – seven by Wake, six by Suh and 7.5 by defensive end Olivier Vernon. Wake posted four sacks in a win at Tennessee (10/18), tied for the fifth-most sacks in a single game in club history. Vernon finished the 2015 campaign with 36 quarterback hits, the third-most in the NFL, and tied for fourth among all players with 18 tackles for loss. Among all defensive tackles, Suh was second with 11.5 tackles for loss. He also was tied for fourth among players at his position with 20 quarterback hits.

Williams spent three seasons as the defensive line coach for the Oakland Raiders (2012-14). In 2014, Williams' unit helped the defense rank eighth in the NFL in fewest rushing yards allowed per play (3.97) and finished second in the NFL in stuffs (tackles recorded at or behind the line of scrimmage) with 54.

Prior to joining the Raiders, Williams spent two seasons (2010-11) as defensive line coach at Texas A&M. During his tenure, the Aggies advanced to a pair of bowl games, including a win over Northwestern in the Meineke Car Care Bowl of Texas in 2011. The Aggies led the nation with 51 sacks in 2011 and finished third nationally with an average of eight tackles for loss per game. In 2010, Williams helped lead the Aggies to a share of the program's first Big 12 South crown in more than a decade and a berth in the Cotton Bowl.

From 2006 through 2009, Williams was the defensive line coach at Purdue. During his time with the Boilermakers, he coached the entire line each year with the exception of 2008, when he focused solely on the



Williams coached the defensive line at Akron from 2004 through 2005. During that period, the Zips won the Mid-American Conference Championship Game (2005) and played in the Motor City Bowl, both marking firsts in program history. Williams spent two years (2002-03) as the defensive line coach at Youngstown State and served on the coaching staff at North Carolina A&T from 1999-2001. He got his start in coaching working with the defensive line at Fort Scott Community College during the 1998 season.

Williams had three summer internships in the NFL during his college coaching tenure. During the summer of 1999, he assisted the Jacksonville Jaguars with the defensive line, and he had a similar role with the Seattle Seahawks in 2007 and with the Dallas Cowboys in 2008.

A native of Los Angeles, Williams played nose guard at East Carolina and helped the Pirates to a Liberty Bowl victory over Stanford in 1995. He transferred to East Carolina from West Los Angeles College and earned a bachelor's degree in communications with a minor in history.

He and his wife, Tifini, have two sons: Tahj and Tyson, who passed away in 2012.

Terrell Williams' Coaching Timeline:

2018:

2015-17: Defensive Line, Miami Dolphins
2012-14: Defensive Line, Oakland Raiders
2010-11: Defensive Line, Texas A&M
2006-09: Defensive Line, Purdue
2004-05: Defensive Line, Akron
2002-03: Defensive Line, Youngstown State
1999-2001: Defensive Line, North Carolina A&T

Defensive Line, Tennessee Titans

1998: Defensive Line, Fort Scott CC

27





TITANS VETERANS AND DRAFT PICKS

	TENNESSEE TITANS ALPHABETICAL ROSTER											
NO.	NAME	POS.	HT.	WT.	BIRTHDATE	EXP.	COLLEGE	HOMETOWN	ACQUIRED			
3	Barnard, Austin	Р	6-3	207	6/22/95	R	Samford	Fayetteville, Ga.	FA-'18			
53	Bates, Daren	LB	5-11	225	11/27/90	6	Auburn	Olive Branch, Miss.	UFA (OAK)-'17			
17	Batson, Cameron	WR	5-8	175	12/20/95	R	Texas Tech	Oklahoma City, Okla.	FA-'18			
48	Brinkley, Beau	LS	6-4	260	1/25/90	7	Missouri	Kearney, Mo.	FA-'12			
55	Brown, Jayon	LB	6-0	226	2/26/95	2	UCLA	Long Beach, Calif.	D5-'17			
80	Burnett, Deontay	WR	6-0	186	10/4/97	R	Southern California	Compton, Calif.	FA-'18			
21	Butler, Malcolm	CB	5-11	190	3/2/90	5	West Alabama	Vicksburg, Miss.	UFA (NE)-'18			
31	Byard, Kevin	S	5-11	212	8/17/93	3	Middle Tennessee State	Lithonia, Ga.	D3-'16			
10	Campanaro, Michael	WR	5-9	191	1/25/91	4	Wake Forest	Clarksville, Md.	UFA (BAL)-'18			
44	Carraway, Josh	OLB	6-3	242	4/13/94	2	Texas Christian	Flower Mound, Texas	D7a-'17			
39d	Carter, Jarell	CB	5-10	196	8/7/95	1	Trinity International	Houston, Texas	FA-'18			
99	Casey, Jurrell	DT	6-1	305	12/5/89	8	Southern California	Long Beach, Calif.	D3-'11			
51	Compton, Will	LB	6-1	235	9/19/89	5	Nebraska	Bonne Terre, Mo.	UFA (WAS)-'18			
78	Conklin, Jack	Т	6-6	308	8/17/94	3	Michigan State	Plainwell, Mich.	D1-'16			
29	Cruikshank, Dane	DB	6-1	209	4/27/95	R	Arizona	Chino Hills, Calif.	D5-'18			
37	Cyprien, Johnathan	S	6-1	211	7/29/90	6	Florida International	North Miami Beach, Fla.	UFA (JAX)-'17			
84	Davis, Corey	WR	6-3	209	1/11/95	2	Western Michigan	Wheaton, III.	D1a-'17			
39o	Dawkins, Dalyn	RB	5-7	183	12/26/94	R	Colorado State	Louisville, Ky.	FA-'18			
46	DeLuca, Nick	LB	6-3	251	1/27/95	R	North Dakota State	Omaha, Neb.	FA-'18			
75o	Diaz, Matthew	Т	6-6	297	9/20/94	R	Wagner	Edison, N.J.	FA-'18			
92	Dickerson, Matt	DE	6-5	292	11/9/95	R	UCLA	San Mateo, Calif.	FA-'18			
93	Dodd, Kevin	OLB	6-5	277	7/14/92	3	Clemson	Greenville, S.C.	D2a-'16			
38d	Este, Joseph	СВ	5-10	197	6/25/94	R	Tennessee-Martin	Kenner, La.	FA-'18			
54	Evans, Rashaan	LB	6-2	232	11/8/95	R	Alabama	Auburn, Ala.	D1-'18			
73	Falah, Nico	С	6-4	301	1/6/95	R	Southern California	Hermosa Beach, Calif.	FA-'18			
11	Falk, Luke	QB	6-4	215	12/28/94	R	Washington State	Logan, Utah	D6-'18			
56	Finch, Sharif	OLB	6-4	250	10/1/95	R	Temple	Henrico, Va.	FA-'18			
86	Firkser, Anthony	TE	6-2	246	2/19/95	1	Harvard	Manalapan, N.J.	FA-'18			
75d	Flagel, Connor	DE	6-5	296	1/8/95	R	Central Missouri	O'Fallon, Mo.	FA-'18			
32	Fluellen, David	RB	5-11	224	1/28/92	2	Toledo	Lockport, N.Y.	FA-'15			
7	Gabbert, Blaine	QB	6-4	235	10/15/89	8	Missouri	Ballwin, Mo.	UFA (ARI)-'18			
40	Gafford, Rico	СВ	5-10	184	5/23/96	R	Wyoming	West Des Moines, Iowa	FA-'18			
22	Henry, Derrick	RB	6-3	247	1/4/94	3	Alabama	Yulee, Fla.	D2c-'16			
20	Hurst, Demontre	СВ	5-10	191	3/24/91	4	Oklahoma	Lancaster, Texas	UFA (CHI)-'17			
25	Jackson, Adoree'	CB	5-10	185	9/18/95	2	Southern California	East St. Louis, III.	D1b-'17			
15	Jennings, Darius	WR	5-10	180	6/28/92	2	Virginia	Baltimore, Md.	FA-'17			
94	Johnson, Austin	DL	6-4	314	5/8/94	3	Penn State	Galloway, N.J.	D2b-'16			
60	Jones, Ben	C	6-3	308	7/2/89	7	Georgia	Brent, Ala.	UFA (HOU)-'16			
90	Jones, DaQuan	DL	6-4	322	12/27/91	5	Penn State	Johnson City, N.Y.	D4a-'14			
	Kalu, Joshua	CB	6-0	203	8/28/95	R	Nebraska	Houston, Texas	FA-'18			
47 71	Kelly, Dennis	T/G	6-8	321	1/16/90	7	Purdue	Chicago Heights, III.	T (PHI)-'16			
	Kern, Brett	P	6-2	214	2/17/86		Toledo	0 0 .	, ,			
6	·					11	Oklahoma	Grand Island, N.Y.	W (DEN)-'09			
95 64	King, David	DE	6-4	281	12/27/89	3		Houston, Texas	T (KC)-'17			
64	Kline, Josh	G	6-3	300	12/29/89	6	Kent State	Mason, Ohio	W (NE)-'16			
58	Landry, Harold	OLB	6-2	252	6/5/96	R	Boston College	Spring Lake, N.C.	D2-'18			
62	Levin, Corey	C/G	6-4	307	8/12/94	2	Chattanooga	Dacula, Ga.	D6-'17			
77	Lewan, Taylor	T	6-7	309	7/22/91	5	Michigan	Cave Creek, Ariz.	D1-'14			
33	Lewis, Dion	RB	5-8	195	9/27/90	7	Pittsburgh	Albany, N.Y.	UFA (NE)-'18			
28	Lewis, Kendrick	S	6-0	205	6/16/88	8	Mississippi	New Orleans, La.	FA-'18			
96	Logan, Bennie	DL	6-2	315	12/28/89	6	Louisiana State	Coushatta, La.	UFA (KC)-'18			
8	Mariota, Marcus	QB -	6-4	222	10/30/93	4	Oregon	Honolulu, Hawaii	D1-'15			
69	Marz, Tyler	Τ	6-7	316	9/9/92	2	Wisconsin	Springfield, Minn.	FA-'16			
18	Matthews, Rishard	WR	6-0	217	10/12/89	7	Nevada	Santa Ana, Calif.	UFA (MIA)-'16			
91	Morgan, Derrick	OLB	6-4	261	1/6/89	9	Georgia Tech	Coatesville, Pa.	D1-'10			
70o	Nkansah, Elijah	Т	6-5	298	12/28/94	R	Toledo	Mason, Ohio	FA-'18			
49	Okeke, Tobenna	OLB	6-3	244	7/17/96	R	Fresno State	Missouri City, Texas	FA-'18			
98	Orakpo, Brian	OLB	6-4	257	7/31/86	10	Texas	Houston, Texas	UFA (WAS)-'15			
50	Palmer, Nate	LB	6-2	248	9/23/89	6	Illinois State	Chicago, III.	W (GB)-'16			
	Demonstrate IZerate	G	6-5	315	11/27/90	5	Purdue	Miami, Fla.	UFA (TB)-'18			
66	Pamphile, Kevin	G	0-5	010	11/21/00	0	i diddo	miairii, i ia.	017(10)-10			

		TEN	<u>NESS</u>		'ANS ALI	PHAE	ETICAL ROSTER	(CONTINUED)	
70d	Ramsay, Mike	DT	6-2	300	3/16/95	R	Duke	Smyrna, Ga.	FA-'18
24	Reed, Kalan	CB	5-11	192	12/29/93	2	Southern Mississippi	Birmingham, Ala.	D7b-'16
83	Ross, Devin	WR	5-9	192	8/12/95	R	Colorado	Altadena, Calif.	FA-'18
26	Ryan, Logan	CB	5-11	195	2/9/91	6	Rutgers	Voorhees, N.J.	UFA (NE)-'17
85	Semisch, Tim	TE	6-8	275	9/18/91	1	Northern Illinois	Omaha, Neb.	FA-'17
19	Sharpe, Tajaé	WR	6-2	194	12/23/94	3	Massachusetts	Piscataway, N.J.	D5a-'16
12	Shippen, Brandon	WR	5-11	196	5/17/94	1	Temple	Norristown, Pa.	FA-'18
36	Sims, LeShaun	CB	6-0	203	9/18/93	3	Southern Utah	Las Vegas, Nev.	D5b-'16
81	Smith, Jonnu	TE	6-3	248	8/22/95	2	Florida International	Ocala, Fla.	D3b-'17
23	Smith, Tye	CB	6-0	195	5/3/93	3	Towson	Raleigh, N.C.	FA-'17
67	Spain, Quinton	G	6-4	330	8/7/91	4	West Virginia	Petersburg, Va.	FA-'15
42	Spillane, Robert	LB	6-1	229	12/14/95	R	Western Michigan	Oak Park, III.	FA-'18
61	Stinnie, Aaron	G	6-3	312	2/18/94	R	James Madison	Charlottesville, Va.	FA-'18
88	Stocker, Luke	TE	6-5	253	7/17/88	8	Tennessee	Berea, Ky.	FA-'17
76	Su'a-Filo, Xavier	G	6-4	310	1/1/91	5	UCLA	American Fork, Utah	UFA (HOU)-'18
4	Succop, Ryan	K	6-2	218	9/19/86	10	South Carolina	Hickory, N.C.	FA-'14
89	Supernaw, Phillip	TE	6-5	255	1/30/90	5	Ouachita Baptist	Katy, Texas	FA-'15
13	Taylor, Taywan	WR	5-11	203	3/2/95	2	Western Kentucky	Louisville, Ky.	D3a-'17
79	Theus, John	Т	6-6	303	1/19/94	3	Georgia	Jacksonville, Fla.	W (NO)-'18
41	Trawick, Brynden	S	6-2	225	10/23/89	6	Troy	Marietta, Ga.	UFA (OAK)-'17
87	Veasy, Jordan	WR	6-3	221	6/23/95	R	California	Gadsden, Ala.	FA-'18
380	Wadley, Akrum	RB	5-10	194	3/13/95	R	lowa	Newark, N.J.	FA-'18
82	Walker, Delanie	TE	6-2	248	8/12/84	13	Central Missouri	Pomona, Calif.	UFA (SF)-'13
52	Wallace, Aaron	OLB	6-2	242	7/8/93	3	UCLA	San Diego, Calif.	D7a-'16
72	Warmsley, Julius	DE	6-2	297	5/16/90	2	Tulane	Baton Rouge, La.	FA-'17
35	Webb, Damon	S	5-11	198	11/12/95	R	Ohio State	Detroit, Mich.	FA-'18
68	Wichmann, Cody	OL	6-5	325	3/2/92	3	Fresno State	Mariposa, Calif.	FA-'17
14	Williams, Nick	WR	5-10	184	11/23/90	4	Connecticut	East Windsor, N.J.	FA-'18
45	Wolf, Ethan	TE	6-6	252	11/7/95	R	Tennessee	Minster, Ohio	FA-'18
59	Woodyard, Wesley	LB	6-0	233	7/21/86	11	Kentucky	LaGrange, Ga.	UFA (DEN)-'14

TENNESSEE TITANS NUMERICAL ROSTER											
NO.	NAME	POS.	HT.	WT.	AGE	EXP.	COLLEGE	HOMETOWN	ACQUIRED		
3	Austin Barnard	Р	6-3	207	23	R	Samford	Fayetteville, Ga.	FA-'18		
4	Ryan Succop	K	6-2	218	31	10	South Carolina	Hickory, N.C.	FA-'14		
6	Brett Kern	Р	6-2	214	32	11	Toledo	Grand Island, N.Y.	W (DEN)-'09		
7	Blaine Gabbert	QB	6-4	235	28	8	Missouri	Ballwin, Mo.	UFA (ARI)-'18		
В	Marcus Mariota	QB	6-4	222	24	4	Oregon	Honolulu, Hawaii	D1-'15		
10	Michael Campanaro	WR	5-9	191	27	4	Wake Forest	Clarksville, Md.	UFA (BAL)-'18		
11	Luke Falk	QB	6-4	215	23	R	Washington State	Logan, Utah	D6-'18		
12	Brandon Shippen	WR	5-11	196	24	1	Temple	Norristown, Pa.	FA-'18		
13	Taywan Taylor	WR	5-11	203	23	2	Western Kentucky	Louisville, Ky.	D3a-'17		
14	Nick Williams	WR	5-10	184	27	4	Connecticut	East Windsor, N.J.	FA-'18		
15	Darius Jennings	WR	5-10	180	25	2	Virginia	Baltimore, Md.	FA-'17		
17	Cameron Batson	WR	5-8	175	22	R	Texas Tech	Oklahoma City, Okla.	FA-'18		
18	Rishard Matthews	WR	6-0	217	28	7	Nevada	Santa Ana, Calif.	UFA (MIA)-'16		
19	Tajaé Sharpe	WR	6-2	194	23	3	Massachusetts	Piscataway, N.J.	D5a-'16		
20	Demontre Hurst	CB	5-10	191	27	4	Oklahoma	Lancaster, Texas	UFA (CHI)-'17		
21	Malcolm Butler	CB	5-11	190	28	5	West Alabama	Vicksburg, Miss.	UFA (NE)-'18		
22	Derrick Henry	RB	6-3	247	24	3	Alabama	Yulee, Fla.	D2c-'16		
23	Tye Smith	CB	6-0	195	25	3	Towson	Raleigh, N.C.	FA-'17		
24	Kalan Reed	CB	5-11	192	24	2	Southern Mississippi	Birmingham, Ala.	D7b-'16		
25	Adoree' Jackson	CB	5-10	186	22	2	Southern California	East St. Louis, III.	D1b-'17		
26	Logan Ryan	СВ	5-11	195	27	6	Rutgers	Voorhees, N.J.	UFA (NE)-'17		
28	Kendrick Lewis	S	6-0	205	30	8	Mississippi	New Orleans, La.	FA-'18		
29	Dane Cruikshank	DB	6-1	209	23	R	Arizona	Chino Hills, Calif.	D5-'18		
31	Kevin Byard	S	5-11	212	24	3	Middle Tennessee State	Lithonia, Ga.	D3-'16		
32	David Fluellen	RB	5-11	224	26	2	Toledo	Lockport, N.Y.	FA-'15		

	TENNESSEE TITANS NUMERICAL ROSTER (CONTINUED)												
33	Dion Lewis	RB	5-8	195	27	7	Pittsburgh	Albany, N.Y.	UFA (NE)-'18				
35	Damon Webb	S	5-11	198	22	, R	Ohio State	Detroit, Mich.	FA-'18				
36	LeShaun Sims	СВ	6-0	203	24	3	Southern Utah	Las Vegas, Nev.	D5b-'16				
37	Johnathan Cyprien	S	6-1	211	27	6	Florida International	North Miami Beach, Fla.	UFA (JAX)-'17				
38d	Joseph Este	СВ	5-10	197	24	R	Tennessee-Martin	Kenner, La.	FA-'18				
380	Akrum Wadley	RB	5-10	194	23	R	lowa	Newark, N.J.	FA-'18				
39d	Jarell Carter	CB	5-10	196	22	1	Trinity International	Houston, Texas	FA-'18				
390	Dalyn Dawkins	RB	5-7	183	23	R	Colorado State	Louisville, Ky.	FA-'18				
40	Rico Gafford	CB	5-10	184	22	R	Wyoming	West Des Moines, Iowa	FA-'18				
41	Brynden Trawick	S	6-2	225	28	6	Troy	Marietta, Ga.	UFA (OAK)-'17				
42	Robert Spillane	LB	6-1	229	22	R	Western Michigan	Oak Park, III.	FA-'18				
44	Josh Carraway	OLB	6-3	242	24	2	Texas Christian	Flower Mound, Texas	D7a-'17				
45	Ethan Wolf	TE	6-6	252	22	R	Tennessee	Minster, Ohio	FA-'18				
	Nick DeLuca	LB				R			FA-16 FA-'18				
46			6-3 6-0	251	23	R	North Dakota State	Omaha, Neb.	FA- 16 FA-'18				
47	Joshua Kalu	CB LS	6-4	203	22 28	7	Nebraska	Houston, Texas	FA-16 FA-'12				
48	Beau Brinkley			260			Missouri	Kearney, Mo.					
49	Tobenna Okeke	OLB	6-3	244	21	R	Fresno State	Missouri City, Texas	FA-'18				
50	Nate Palmer	LB	6-2	248	28	6	Illinois State	Chicago, III.	W (GB)-'16				
51	Will Compton	LB	6-1	235	28	5	Nebraska	Bonne Terre, Mo.	UFA (WAS)-'18				
52	Aaron Wallace	OLB	6-2	242	24	3	UCLA	San Diego, Calif.	D7a-'16				
53	Daren Bates	LB	5-11	225	27	6	Auburn	Olive Branch, Miss.	UFA (OAK)-'17				
54	Rashaan Evans	LB	6-2	232	22	R	Alabama	Auburn, Ala.	D1-'18				
55	Jayon Brown	LB	6-0	226	23	2	UCLA	Long Beach, Calif.	D5-'17				
56	Sharif Finch	OLB	6-4	250	22	R	Temple	Henrico, Va.	FA-'18				
57	Gimel President	OLB	6-4	275	25	1	Illinois	Mount Pleasant, S.C.	W (HOU)-'18				
58	Harold Landry	OLB	6-2	252	22	R	Boston College	Spring Lake, N.C.	D2-'18				
59	Wesley Woodyard	LB	6-0	233	31	11	Kentucky	LaGrange, Ga.	UFA (DEN)-'14				
60	Ben Jones	С	6-3	308	28	7	Georgia	Brent, Ala.	UFA (HOU)-'16				
61	Aaron Stinnie	G	6-3	312	24	R	James Madison	Charlottesville, Va.	FA-'18				
62	Corey Levin	C/G	6-4	307	23	2	Chattanooga	Dacula, Ga.	D6-'17				
64	Josh Kline	G	6-3	300	28	6	Kent State	Mason, Ohio	W (NE)-'16				
66	Kevin Pamphile	G/T	6-5	315	27	5	Purdue	Miami, Fla.	UFA (TB)-'18				
67	Quinton Spain	G	6-4	330	26	4	West Virginia	Petersburg, Va.	FA-'15				
68	Cody Wichmann	OL	6-5	325	26	3	Fresno State	Mariposa, Calif.	FA-'17				
69	Tyler Marz	Т	6-7	316	25	2	Wisconsin	Springfield, Minn.	FA-'16				
70o	Elijah Nkansah	Т	6-5	298	23	R	Toledo	Mason, Ohio	FA-'18				
70d	Mike Ramsay	DT	6-2	300	23	R	Duke	Smyrna, Ga.	FA-'18				
71	Dennis Kelly	T/G	6-8	321	28	7	Purdue	Chicago Heights, III.	T (PHI)-'16				
73	Nico Falah	С	6-4	301	23	R	Southern California	Hermosa Beach, Calif.	FA-'18				
72	Julius Warmsley	DE	6-2	297	28	2	Tulane	Baton Rouge, La.	FA-'17				
750	Matthew Diaz	Т	6-6	297	23	R	Wagner	Edison, N.J.	FA-'18				
75d	Connor Flagel	DE	6-5	296	23	R	Central Missouri	O'Fallon, Mo.	FA-'18				
76	Xavier Su'a-Filo	G	6-4	310	27	5	UCLA	American Fork, Utah	UFA (HOU)-'18				
77	Taylor Lewan	Т	6-7	309	26	5	Michigan	Cave Creek, Ariz.	D1-'14				
78	Jack Conklin	Т	6-6	308	23	3	Michigan State	Plainwell, Mich.	D1-'16				
79	John Theus	Т	6-6	303	24	3	Georgia	Jacksonville, Fla.	W (NO)-'18				
80	Deontay Burnett	WR	6-0	186	20	R	Southern California	Compton, Calif.	FA-'18				
81	Jonnu Smith	TE	6-3	248	22	2	Florida International	Ocala, Fla.	D3b-'17				
82	Delanie Walker	TE	6-2	248	33	13	Central Missouri	Pomona, Calif.	UFA (SF)-'13				
83	Devin Ross	WR	5-9	192	22	R	Colorado	Altadena, Calif.	FA-'18				
84	Corey Davis	WR	6-3	209	23	2	Western Michigan	Wheaton, III.	D1a-'17				
85	Tim Semisch	TE	6-8	275	26	1	Northern Illinois	Omaha, Neb.	FA-'17				
86	Anthony Firkser	TE	6-2	246	23	1	Harvard	Manalapan, N.J.	FA-'18				
87	Jordan Veasy	WR	6-3	221	23	R	California	Gadsden, Ala.	FA-'18				
88	Luke Stocker	TE	6-5	253	29	8	Tennessee	Berea, Ky.	FA-'17				
89	Phillip Supernaw	TE	6-5	255	28	5	Ouachita Baptist	Katy, Texas	FA-'15				
90	DaQuan Jones	DL	6-4	322	26	5	Penn State	Johnson City, N.Y.	D4a-'14				
	Derrick Morgan	OLB	6-4	261	29	9	Georgia Tech	Coatesville, Pa.	D1-'10				
91	- sinon morgan		U T				_	·					
91 92	Matt Dickerson	DE	6-5	202	22	R	LICLA	San Mateo, Calif	FΔ-'18				
91 92 93	Matt Dickerson Kevin Dodd	DE OLB	6-5 6-5	292 277	22 25	R 3	UCLA Clemson	San Mateo, Calif. Greenville, S.C.	FA-'18 D2a-'16				

	TENNESSEE TITANS NUMERICAL ROSTER (CONTINUED)												
94	Austin Johnson	DL	6-4	314	24	3	Penn State	Galloway, N.J.	D2b-'16				
95	David King	DE	6-4	281	28	3	Oklahoma	Houston, Texas	T (KC)-'17				
96	Bennie Logan	DL	6-2	315	28	6	Louisiana State	Coushatta, La.	UFA (KC)-'18				
98	Brian Orakpo	OLB	6-4	257	31	10	Texas	Houston, Texas	UFA (WAS)-'15				
99	Jurrell Casey	DT	6-1	305	28	8	Southern California	Long Beach, Calif.	D3-'11				

Active Roster Count: 90 As of July 1, 2018

HEAD COACH: MIKE VRABEL

ASSISTANT COACHES: MATT LaFLEUR (offensive coordinator), DEAN PEES (defensive coordinator), CRAIG AUKERMAN (special teams), BRIAN BELL (strength and conditioning assistant), SCOTT BOOKER (defensive assistant), SHANE BOWEN (outside linebackers), KEITH CARTER (offensive line), KERRY COOMBS (secondary), RYAN CROW (defensive assistant), TONY DEWS (running backs), MATT EDWARDS (assistant special teams), CHANDLER HENLEY (quality control), TOM KANAVY (strength and conditioning), TYRONE McKENZIE (inside linebackers), ROB MOORE (wide receivers), PAT O'HARA (quarterbacks), MATT PEES (quality control), TAYLOR PORTER (strength and conditioning assistant), ARTHUR SMITH (tight ends), LUKE STECKEL (offensive assistant), MIKE SULLIVAN (offensive assistant), TERRELL WILLIAMS (defensive line)

HOW ACQUIRED KEY: FA (free agent), UFA (unrestricted free agent), RFA (restricted free agent), D (draft pick), W (waivers), T (trade)

PRONUNCIATION GUIDE

DEONTAY Burnett (dee-ON-tay); Kevin BYARD (BY-urd); Michael CAMPANARO (camp-ah-NAIR-oh); Dane CRUIKSHANK (CROOK-shank); Johnathan CYPRIEN (SIP-ree-en); DALYN Dawkins (DAY-lin); Joseph ESTE (es-STAY); Nico FALAH (fuh-LAH); Connor FLAGEL (FLAY-gul); DAQUAN Jones (day-QUAN); Corey LEVIN (LEH-vin); Taylor LEWAN (leh-WAHN); Marcus MARIOTA (MAR-ee-OH-tah); Tyler MARZ (MARE-its); Elijah NKANSAH (en-CON-sa); TOBENNA OKEKE (toe-BIN-ah Oh-KAY-KAY); Kevin PAMPHILE (POM-feel); GIMEL President (juh-MEEL); KALAN Reed (KAY-lin); TAJAÉ Sharpe (TAH-zhay); JONNU Smith (JAH-new); Robert SPILLANE (spuh-LANE); Xavier SU'A-FILO (soo-ah-FEE-low); Ryan SUCCOP (SUCK-up); Brynden TRAWICK (TRAH-wick); AKRUM Wadley (ACK-rum)

TITANS POSITIONAL ROSTER - OFFENSE												
QUA	RTERBACKS (3)											
11	Falk, Luke	QB	6-4	215	12/28/94	R	Washington State	Logan, Utah	D6-'18			
7	Gabbert, Blaine	QB	6-4	235	10/15/89	8	Missouri	Ballwin, Mo.	UFA (ARI)-'18			
8	Mariota, Marcus	QB	6-4	222	10/30/93	4	Oregon	Honolulu, Hawaii	D1-'15			
RUNNING BACKS/FULLBACKS (5)												
			<i>5</i> 7	100	10/06/04	D	Colorado State	Laujavilla IVv	FA-'18			
39o 32	Dawkins, Dalyn Fluellen, David	RB RB	5-7 5-11	183 224	12/26/94 1/28/92	R 2	Toledo	Louisville, Ky. Lockport, N.Y.	FA- 16 FA-'15			
22	Henry, Derrick	RB	6-3	247	1/4/94	3	Alabama	Yulee, Fla.	D2c-'16			
33	Lewis, Dion	RB	5-8	195	9/27/90	7	Pittsburgh	Albany, N.Y.	UFA (NE)-'18			
380	Wadley, Akrum	RB	5-10	194	3/13/95	R	lowa	Newark, N.J.	FA-'18			
WIDE RECEIVERS (12)												
17	Batson, Cameron	WR	5-8	175	12/20/95	R	Texas Tech	Oklahoma City, Okla.	FA-'18			
80	Burnett, Deontay	WR	6-0	186	10/4/97	R	Southern California	Compton, Calif.	FA-'18			
10	Campanaro, Michael	WR	5-9	191	1/25/91	4	Wake Forest	Clarksville, Md.	UFA (BAL)-'18			
84	Davis, Corey	WR	6-3	209	1/11/95	2	Western Michigan	Wheaton, III.	D1a-'17			
15	Jennings, Darius	WR	5-10	180	6/28/92	2	Virginia	Baltimore, Md.	FA-'17			
18	Matthews, Rishard	WR	6-0	217	10/12/89	7	Nevada	Santa Ana, Calif.	UFA (MIA)-'16			
83	Ross, Devin	WR	5-9	192	8/12/95	R	Colorado	Altadena, Calif.	FA-'18			
19	Sharpe, Tajaé	WR	6-2	194	12/23/94	3	Massachusetts	Piscataway, N.J.	D5a-'16			
12	Shippen, Brandon	WR	5-11	196	5/17/94	1	Temple	Norristown, Pa.	FA-'18			
13	Taylor, Taywan	WR	5-11	203	3/2/95	2	Western Kentucky	Louisville, Ky.	D3a-'17			
87	Veasy, Jordan	WR	6-3	221	6/23/95	R	California	Gadsden, Ala.	FA-'18			
14	Williams, Nick	WR	5-10	184	11/23/90	4	Connecticut	East Windsor, N.J.	FA-'18			
TIGHT ENDS (7)												
86	Firkser, Anthony	TE	6-2	246	2/19/95	1	Harvard	Manalapan, N.J.	FA-'18			
85	Semisch, Tim	TE	6-8	275	9/18/91	1	Northern Illinois	Omaha, Neb.	FA-'17			
81	Smith, Jonnu	TE	6-3	248	8/22/95	2	Florida International	Ocala, Fla.	D3b-'17			
88	Stocker, Luke	TE	6-5	253	7/17/88	8	Tennessee	Berea, Ky.	FA-'17			
89	Supernaw, Phillip	TE	6-5	255	1/30/90	5	Ouachita Baptist	Katy, Texas	FA-'15			
82	Walker, Delanie	TE	6-2	248	8/12/84	13	Central Missouri	Pomona, Calif.	UFA (SF)-'13			
45	Wolf, Ethan	TE	6-6	252	11/7/95	R	Tennessee	Minster, Ohio	FA-'18			
CENT	TERS (3)											
73	Falah, Nico	С	6-4	301	1/6/95	R	Southern California	Hermosa Beach, Calif.	FA-'18			
60	Jones, Ben	C	6-3	308	7/2/89	7	Georgia	Brent, Ala.	UFA (HOU)-'16			
62	Levin, Corey	C/G	6-4	307	8/12/94	2	Chattanooga	Dacula, Ga.	D6-'17			
CHAI	DE (6)											
64	RDS (6) Kline, Josh	G	6-3	300	12/29/89	6	Kent State	Mason, Ohio	W (NE)-'16			
66	Pamphile, Kevin	G	6-5	315	11/27/90	5	Purdue	Miami, Fla.	UFA (TB)-'18			
67	Spain, Quinton	G	6-4	330	8/7/91	4	West Virginia	Petersburg, Va.	FA-'15			
61	Stinnie, Aaron	G	6-3	312	2/18/94	R	James Madison	Charlottesville, Va.	FA-'18			
76	Su'a-Filo, Xavier	G	6-4	310	1/1/91	5	UCLA	American Fork, Utah	UFA (HOU)-'18			
68	Wichmann, Cody	OL	6-5	325	3/2/92	3	Fresno State	Mariposa, Calif.	FA-'17			
TACK	(1 EC (7)											
78	<u>(LES (7)</u> Conklin, Jack	Т	6-6	308	8/17/94	2	Michigan State	Plainwell, Mich.	D1-'16			
750	Diaz, Matthew	T	6-6	297	9/20/94	3 R	_	Edison, N.J.	FA-'18			
730 71		T/G	6-8	321	1/16/90		Wagner Purdue	•				
7 T	Kelly, Dennis Lewan, Taylor	T	6-7	309	7/22/91	7 5		Chicago Heights, III. Cave Creek, Ariz.	T (PHI)-'16 D1-'14			
69	Marz, Tyler	T	6-7 6-7	316	9/9/92	2	Michigan Wisconsin	Springfield, Minn.	FA-'16			
70o	Nkansah, Elijah	T	6-7 6-5	298	12/28/94	R	Toledo	Mason, Ohio	FA- 10 FA-'18			
700 79	Theus, John	Ť	6-6	303	1/19/94	3	Georgia	Jacksonville, Fla.	W (NO)-'18			
						-	5	-,	· - / -			
<u>LONC</u> 48	SNAPPER (1) Brinkley, Beau	LS	6-4	260	1/25/90	7	Missouri	Kearney, Mo.	FA-'12			
.5	o,,		5 4	_50	1,20,00	•		. tournoy, mo.				
	CEKICKERS (1)											
4	Succop, Ryan	K	6-2	218	9/19/86	10	South Carolina	Hickory, N.C.	FA-'14			

	TITANS POSITIONAL ROSTER - DEFENSE												
DEFE	NSIVE LINEMEN (10)												
99	Casey, Jurrell	DT	6-1	305	12/5/89	8	Southern California	Long Beach, Calif.	D3-'11				
92	Dickerson, Matt	DE	6-5	292	11/9/95	R	UCLA	San Mateo, Calif.	FA-'18				
75d	Flagel, Connor	DE	6-5	296	1/8/95	R	Central Missouri	O'Fallon, Mo.	FA-'18				
94	Johnson, Austin	DL	6-4	314	5/8/94	3	Penn State	Galloway, N.J.	D2b-'16				
90	Jones, DaQuan	DL	6-4	322	12/27/91	5	Penn State	Johnson City, N.Y.	D4a-'14				
95	King, David	DE	6-4	281	12/27/89	3	Oklahoma	Houston, Texas	T (KC)-'17				
96	Logan, Bennie	DL	6-2	315	12/28/89	6	Louisiana State	Coushatta, La.	UFA (KC)-'18				
70d	Ramsay, Mike	DT	6-2	300	3/16/95	R	Duke	Smyrna, Ga.	FA-'18				
72	Warmsley, Julius	DE	6-2	297	5/16/90	2	Tulane	Baton Rouge, La.	FA-'17				
97	Woods, Antwaun	NT	6-1	318	1/3/93	1	Southern California	Los Angeles, Calif.	FA-'16				
LINEBACKERS (17)													
53	Bates, Daren	LB	5-11	225	11/27/90	6	Auburn	Olive Branch, Miss.	UFA (OAK)-'17				
55	Brown, Jayon	LB	6-0	226	2/26/95	2	UCLA	Long Beach, Calif.	D5-'17				
44	Carraway, Josh	OLB	6-3	242	4/13/94	2	Texas Christian	Flower Mound, Texas	D7a-'17				
51	Compton, Will	LB	6-1	235	9/19/89	5	Nebraska	Bonne Terre, Mo.	UFA (WAS)-'18				
46	DeLuca, Nick	LB	6-3	251	1/27/95	R	North Dakota State	Omaha, Neb.	FA-'18				
93	Dodd, Kevin	OLB	6-5	277	7/14/92	3	Clemson	Greenville, S.C.	D2a-'16				
54	Evans, Rashaan	LB	6-2	232	11/8/95	R	Alabama	Auburn, Ala.	D1-'18				
56	Finch, Sharif	OLB	6-4	250	10/1/95	R	Temple	Henrico, Va.	FA-'18				
58	Landry, Harold	OLB	6-2	252	6/5/96	R	Boston College	Spring Lake, N.C.	D2-'18				
91	Morgan, Derrick	OLB	6-4	261	1/6/89	9	Georgia Tech	Coatesville, Pa.	D1-'10				
49	Okeke, Tobenna	OLB	6-3	244	7/17/96	R	Fresno State	Missouri City, Texas	FA-'18				
98	Orakpo, Brian	OLB	6-4	257	7/31/86	10	Texas	Houston, Texas	UFA (WAS)-'15				
50	Palmer, Nate	LB	6-2	248	9/23/89	6	Illinois State	Chicago, III.	W (GB)-'16				
57	President, Gimel	OLB	6-4	275	6/24/93	1	Illinois	Mount Pleasant, S.C.	W (HOU)-'18				
42	Spillane, Robert	LB	6-1	229	12/14/95	R	Western Michigan	Oak Park, III.	FA-'18				
52	Wallace, Aaron	OLB	6-2	242	7/8/93	3	UCLA	San Diego, Calif.	D7a-'16				
59	Woodyard, Wesley	LB	6-0	233	7/21/86	11	Kentucky	LaGrange, Ga.	UFA (DEN)-'14				
CORI	NERBACKS (11)												
21	Butler, Malcolm	СВ	5-11	190	3/2/90	5	West Alabama	Vicksburg, Miss.	UFA (NE)-'18				
39d	Carter, Jarell	CB	5-10	196	8/7/95	1	Trinity International	Houston, Texas	FA-'18				
38d	Este, Joseph	CB	5-10	197	6/25/94	R	Tennessee-Martin	Kenner, La.	FA-'18				
40	Gafford, Rico	CB	5-10	184	5/23/96	R	Wyoming	West Des Moines, Iowa	FA-'18				
20	Hurst, Demontre	CB	5-10	191	3/24/91	4	Oklahoma	Lancaster, Texas	UFA (CHI)-'17				
25	Jackson, Adoree'	CB	5-11	185	9/18/95	2	Southern California	East St. Louis, III.	D1b-'17				
47	Kalu, Joshua	CB	6-0	203	8/28/95	R	Nebraska	Houston, Texas	FA-'18				
24	Reed, Kalan	CB	5-11	192	12/29/93	2	Southern Mississippi	Birmingham, Ala.	D7b-'16				
26	Ryan, Logan	CB	5-11	195	2/9/91	6	Rutgers	Voorhees, N.J.	UFA (NE)-'17				
36	Sims, LeShaun	CB	6-0	203	9/18/93	3	Southern Utah	Las Vegas, Nev.	D5b-'16				
23	Smith, Tye	СВ	6-0	195	5/3/93	3	Towson	Raleigh, N.C.	FA-'17				
SAFE	ETIES (6)												
31	Byard, Kevin	S	5-11	212	8/17/93	3	Middle Tennessee State	Lithonia, Ga.	D3-'16				
29	Cruikshank, Dane	DB	6-1	209	4/27/95	R	Arizona	Chino Hills, Calif.	D5-'18				
37	Cyprien, Johnathan	S	6-1	211	7/29/90	6	Florida International	North Miami Beach, Fla.	UFA (JAX)-'17				
28	Lewis, Kendrick	S	6-0	205	6/16/88	8	Mississippi	New Orleans, La.	FA-'18				
41	Trawick, Brynden	S	6-2	225	10/23/89	6	Troy	Marietta, Ga.	UFA (OAK)-'17				
35	Webb, Damon	S	5-11	198	11/12/95	R	Ohio State	Detroit, Mich.	FA-'18				
PLINT	ΓERS (2)												
3	Barnard, Austin	Р	6-3	207	6/22/95	R	Samford	Fayetteville, Ga.	FA-'18				
6	Kern, Brett	P	6-2	214	2/17/86	11	Toledo	Grand Island, N.Y.	W (DEN)-'09				
J	Rom, Diott		0-2	<u> </u>	2/11/00	- ' '	101000	Grana islana, N. I.	** (DEIN)= 03				

As of July 1, 2018

HOW THE TITANS WERE BUILT			
YEAR	DRAFTEES (25)	FREE AGENTS (58)	TRADES/WAIVERS (7)
2018	LB Rashaan Evans (1) OLB Harold Landry (2) DB Dane Cruikshank (5) QB Luke Falk (6)	CB Demontre Hurst (FA) CB Malcolm Butler (UFA-NE) RB Dion Lewis (UFA-NE) G Kevin Pamphile (UFA-TB) QB Blaine Gabbert (UFA-HOU) LB Will Compton (UFA-WAS) DL Bennie Logan (UFA-KC) WR Michael Campanaro (UFA-BAL) S Kendrick Lewis (FA) P Austin Barnard (FA) WR Deontay Burnett (FA) RB Dalyn Dawkins (FA) LB Nick DeLuca (FA) T Matthew Diaz (FA) C Nico Falah (FA) CB Joshua Kalu (FA) T Elijah Nkansah (FA) DT Mike Ramsay (FA) WR Devin Ross (FA) G Aaron Stinnie (FA) WR Doseph Este (FA) RB Akrum Wadley (FA) CB Joseph Este (FA)	OLB Gimel President (W-HOU) T John Theus (W-NO)
2017	WR Corey Davis (1a) CB Adoree' Jackson (1b) WR Taywan Taylor (3a) TE Jonnu Smith (3b) LB Jayon Brown (5) C/G Corey Levin (6) OLB Josh Carraway (7a)	CB Tye Smith (FA) LB Daren Bates (UFA-OAK) S Johnathan Cyprien (UFA-JAX) S Brynden Trawick (UFA-OAK) CB Logan Ryan (UFA-NE) WR Darius Jennings (FA) OL Cody Wichmann (FA) TE Tim Semisch (FA) DE Julius Warmsley (FA) T Tyler Marz (FA) TE Luke Stocker (FA)	DE David King (T-KC)
2016	T Jack Conklin (1) OLB Kevin Dodd (2a) DL Austin Johnson (2b) RB Derrick Henry (2c) S Kevin Byard (3) WR Tajaé Sharpe (5a) CB LeShaun Sims (5b) OLB Aaron Wallace (7a) CB Kalan Reed (7b)	C Ben Jones (UFA-HOU) WR Rishard Matthews (UFA-MIA)	LB Nate Palmer (W-GB) T/G Dennis Kelly (T-PHI) G Josh Kline (W-NE)
2015	QB Marcus Mariota (1)	OLB Brian Orakpo (UFA-WAS) G Quinton Spain (FA) TE Phillip Supernaw (FA) RB David Fluellen (FA)	
2014	T Taylor Lewan (1) DL DaQuan Jones (4a)	LB Wesley Woodyard (UFA-DEN) K Ryan Succop (FA)	
2013	Da Sagari vonos (4a)	TE Delanie Walker (UFA-SF)	
2012		LS Beau Brinkley (FA)	
2011	DT Jurrell Casey (3)		
2010 2009	OLB Derrick Morgan (1)		P Brett Kern (W-DEN)
2003		T .	L DIGIT VEILI (M-DEIN)





PRO: Daren Bates is an athletic linebacker that has excelled on special teams coverage units in his first five NFL seasons. He joined the Titans in 2017 after spending time with the St. Louis Rams and Oakland Raiders. Bates, a former rookie free agent, will once again look to make his biggest impact as a core member of the Titans' special teams units and provide veteran depth in the linebacking corps.

CAREER HIGHLIGHTS:

- In 2017, Bates set a career high and ranked second on the team with 16 special teams tackles.
- Bates registered back-to-back seasons (2014-2015) of double-digit special teams tackles as a member of the St. Louis Rams.

TITANS TIDBITS:

- In 2018, Bates and NFL defensive end Armonty Bryant opened AstroKids Gym in Austin, Texas. The facility offers children's classes and camps based upon proprioceptive learning.
- Bates is a Memphis native and a huge Memphis Grizzlies fan.
- For the My Cause, My Cleats campaign in 2016, Bates wore specially designed cleats featuring the words "American Heart Association." Bates was raising awareness for the organization's life-saving mission. His mother, Weslyn Bates, was a heart transplant recipient and lived some wonderful years following her surgery. She sadly passed away in 2015 at the age of 56.

CAREER TRANSACTIONS:

- The Memphis, Tenn., native was originally signed by St. Louis Rams as an undrafted free agent on May 9, 2013.
- Signed by Oakland Raiders as a free agent on March 14, 2016.
- Signed by the Titans as an unrestricted free agent on March 11, 2017.

SEASON RECAPS:

2017 (16/0, 2/0 - Tennessee): Saw action in all 16 games primarily on special teams in his first season with the Titans. Ranked second on the team with a career-best 16 special teams tackles. Played in both postseason contests and notched two special teams tackles. Led or tied for the team lead in special teams tackles four times in 2017 (vs. SEA, at MIA, vs. BAL, at PIT).

- Against Oakland (9/10), saw action as a reserve on special teams in his Titans debut.
- At Miami (10/8), saw action as a reserve on special teams and led the team with three special teams tackles.
- Against Baltimore (11/5), led the team with three special teams tackles on coverage units.

2016 (16/0, 1/0 - Oakland): In his first year with the team played in all 16 games as a reserve and registered seven stops on special teams.

- At New Orleans (9/11), made his Raiders debut, seeing action exclusively as a special teams player and recorded one tackle on the unit.
- At San Diego (12/18), led the team with two special teams tackles, his sixth and seventh of the season.
- At Houston (1/7), in his first career postseason appearance, earned limited playing time on defense while serving primarily as a contributing member of the special teams unit. Recorded a special teams tackle.

2015 (15/0 - St. Louis): Appeared in 15 games as a reserve primarily on special teams. Finished the season with three tackles, a fumble recovery and a pass defensed on defense. Ranked third on the team with 10 special teams tackles.

- At Arizona (10/4), recorded a season-high two tackles while adding his second career fumble recovery.
- At Cincinnati (11/29), earned his first career pass defensed.

2014 (14/0 - St. Louis): Saw action in 14 games, mostly on special teams. Notched a tackle on defense and 10 stops on special teams.

- At Washington (12/7), recorded his first tackle of the season with a solo stop.
- Against N.Y. Giants (12/21), blocked a Josh Brown field goal.

2013 (15/0 - St. Louis): Played in 15 games as a rookie on special teams and collected four special teams tackles and a fumble recovery for a score.
At Houston (10/13), grabbed his first career fumble recovery, which he returned 11 yards for a touchdown.

COLLEGE

- Appeared in 49 games during his career at Auburn, totaling 316 tackles.
 Registered six double-digit tackle games in his collegiate career.
- As a senior, appeared in 12 games and recorded 94 tackles, two sacks, an interception and a touchdown.
- As a junior, started all 13 games and led the team with 104 tackles.
 Finished fourth in the SEC with eight tackles per game. Notched five double-digit tackle efforts, including three in the last four games of the season. Ranked third on team with 8.5 tackles for loss, 2.5 sacks and nine quarterback hurries.
- Moved to linebacker as a sophomore after playing safety as a freshman in 2009 and appeared in 12 games with nine starts. Ranked eighth on team with 48 tackles.
- As a freshman, started all 13 games at safety and totaled 70 tackles and one fumble recovery.
- · Majored in philosophy at Auburn.

PERSONAL:

- Attended Olive Branch (Miss.) High School for his final high school campaign.
- As a senior, collected 90 tackles, four interceptions and had nearly 900 yards of total offense.
- Named to MHSAA All-Region 1 Class-5A team. Selected for the Commercial Appeal Shelby Metro All-Suburban team.
- Named BankPlus Player of the Week by the DeSoto Times following a 49-22 victory over Horn Lake in which he had 107 total yards and three touchdowns on offense and 10 tackles and one interception on defense.
- Played his freshman through junior years at Christian Brothers (Memphis, Tenn.) High School and was a two-time first-team Tennessee All-State safety.
- Follow Bates on Twitter at @DB_5trey.
- Follow Bates on Instagram at @weslynn_son56.
- Born Daren Weston Bates on Nov. 27, 1990 in Memphis, Tenn.

									D	AR	E	I	B/	Л	ES	"	TT/	NS (GAI	ΛE	-B	Y- (GA	W	ΙE											
2017 Te	nnessee	Titans	6															Nov 26	@ Ind	W	р	0	0	0	0.0	0.0	0	0	0	0	0	0	0	0	0	0
Date	Opp	W/L	P/S	Tot S	iolo A	sst	Sk	- Yds	QBP	TFL	Int - \	∕ds -	TD I	D F	F FR	- Yds	SpT	Dec 3	Hou	W	р	0	0	0	0.0	0.0	0	0	0	0	0	0	0	0	0	1
Sept 10	Oak	L	р	0	0	0	0.0	0.0	0	0	0	0	0	0	0 0	0	0	Dec 10	@ Ari	L	p	0	0	0	0.0	0.0	0	0	0	0	0	0	0	0	0	1
Sept 17	@ Jax	W	р	0	0	0	0.0	0.0	0	0	0	0	0	0	0 0	0	0	Dec 17	@ SF	L	p	0	0	0	0.0	0.0	0	0	0	0	0	0	0	0	0	1
Sept 24	Sea	W	р	0	0	0	0.0	0.0	0	0	0	0	0	0	0 0	0	1	Dec 24	LAR	L	p	0	0	0	0.0	0.0	0	0	0	0	0	0	0	0	0	1
Oct 1	@ Hou	L	р	0	0	0	0.0	0.0	0	0	0	0	0	0	0 0	0	0	Dec 31	Jax	W	p	0	0	0	0.0	0.0	0	0	0	0	0	0	0	0	0	2
Oct 8	@ Mia	L	р	0	0	0	0.0	0.0	0	0	0	0	0	0	0 0	0	3	Totals		9-7	16/0	0	0	0	0.0	0.0	0	0	0	0	0	0	0	0	0	16
Oct 16	Ind	W	p	0	0	0	0.0	0.0	0	0	0	0	0	0	0 0	0	0	Playoffs																		
Oct 22	@ Cle	W	p	0	0	0	0.0	0.0	0	0	0	0	0	0	0 0	0	0	Jan 6	@ KC	W	D	0	0	0	0.0	0.0	0	0	0	0	0	0	0	0	0	1
Nov 5	Bal	W	р	0	0	0	0.0	0.0	0	0	0	0	0	0	0 0	0	3	Jan 13	@ NE	L	D	0	0	0	0.0	0.0	0	0	0	0	0	0	0	0	0	1
Nov 12	Cin	W	p	0	0	0	0.0	0.0	0	0	0	0	0	0	0 0	0	2	Totals		1-1	2/0	0	0	0	0.0	0.0	0	0	0	0	0	0	0	0	0	2
Nov 16	@ Pit	L	p	0	0	0	0.0	0.0	0	0	0	0	0	0	0 0	0	1																			
																		I																		

REGUI	LAR SEASON	l		TAC	KLES						INT	ERCE	PTIO	NS		FUN	IBLE:	S	
Year	Team	GP	GS	Tot	Solo	Asst	Sk	Yds	QBP	TFL	No	Yds	Lg	TD	PD	FF	FR	Yds	SpT
2013	St. Louis	15	0	0	0	0	0.0	0.0	NA	NA	0	0	-	0	0	0	0	0	4
2014	St. Louis	14	0	1	1	0	0.0	0.0	NA	NA	0	0	-	0	0	0	0	0	10
2015	St. Louis	15	0	3	2	1	0.0	0.0	NA	NA	0	0	-	0	1	0	1	0	10
2016	Oakland	16	0	3	3	0	0.0	0.0	NA	NA	0	0	-	0	0	0	0	0	7
2017	Tennessee	16	0	0	0	0	0.0	0.0	0	0	0	0	0	0	0	0	0	0	16_
NFL To	otals	76	0	7	6	1	0.0	0.0	0	0	0	0	0	0	1	0	1	0	47
PLAYO	OFFS			TAC	KLES						INT	ERCE	PTIO	NS		FUN	IBLES	_	
Year	Team	GP	GS	Tot	Solo	Asst	Sk	Yds	QBP	TFL	No	Yds	Lg	TD	PD	FF	FR	Yds	SpT
2016	Oakland	1	0	0	0	0	0.0	0.0	NA	NA	0	0	-	0	0	0	0	0	1

0.0

0.0

0.0

0.0

DAREN BATES' NFL STATISTICS

Single-Game Highs

Tennessee

2017

NFL Totals

Tackles - 2 (Twice, last vs. Carolina 11/27/16) Fumble Recovery - 1 at Arizona (10/4/15)

Passes Defensed - 1 at Cincinnati (11/29/15)


Playoff Single-Game Highs

Special Teams Tackles - 1 (Three times, last at New England 1/13/18)

Additional Statistics

Blocked Field Goal - 1 (2014)

Touchdowns - 1 (11-yard fumble return at Houston, 10/13/13)





PRO: Beau Brinkley was signed by the Titans as an undrafted free agent following the 2012 NFL Draft and has handled all of the team's long snapping duties in every game since then. His consistency helped Brett Kern set the franchise records for both gross and net punting average in 2017 and helped Titans kickers Rob Bironas (2012-13) and Ryan Succop (2014-17) combine to make 85.6 percent of their field goals in Brinkley's first six campaigns.

CAREER HIGHLIGHTS:

- In 2017, Brinkley was the team's long snapper for every punt, field goal and extra point attempt for his sixth consecutive season.
- In 2014, he set a career high and tied for third on the squad with 10 special teams stops.
- As a rookie in 2012, Brinkley played in every game and contributed six special teams tackles.

TITANS TIDBITS:

- Brinkley's father, Mike, was an All-American defensive end and long snapper at Missouri Valley College. He taught Beau the skill of long snapping when he was just seven years old. Beau's football idol growing up was Kansas City Chiefs long snapper Kendall Gammon.
- An avid golfer, Brinkley won the 2018 Pepsi Tournament C Flight Championship in Brookfield, Mo.
- Brinkley raced four-wheelers in the Extreme Dirt Track Racing Series while growing up in Missouri. He traveled the country competing in both motor cross and flat track competitions and won a flat track regional title in 2005.
- In June 2015, Brinkley participated in the Nashville Sports Council Golf Tournament at Gaylord Springs Golf Course. On the par-3 eighth hole, he sunk a hole-in-one to win a barrel of Jack Daniel's Tennessee whiskey.

CAREER TRANSACTIONS:

• The Kearney, Mo., native was signed by the Titans as an undrafted free agent on May 4, 2012.

SEASON RECAPS:

2017 (16/0, 2/0): Saw action in all 16 games for the sixth consecutive season and registered two special teams tackles as the team's long snapper. Played in his first two career postseason contests and notched a special teams stop.

- At Jacksonville (9/17), saw action at long snapper and collected a special teams tackle on coverage units.
- Against Jacksonville (12/31), served as the team's long snapper and collected a special teams tackle.
- At Kansas City (1/6), saw action as a reserve as the team's long snapper in his first career postseason game.
- At New England (1/13), registered a special teams tackle while serving as the team's long snapper.

2016 (16/0): Played in all 16 games for the fifth consecutive season and collected six special teams tackles. Tied for the team lead in special teams tackles three times in 2016 (at MIA, vs. IND, at JAX).

- At Detroit (9/18), saw action at long snapper and collected a special teams tackle.
- At Miami (10/9), played as a reserve at long snapper and tied for the team lead with one special teams tackle on coverage units.
- Against Indianapolis (10/23), played as a reserve at long snapper and posted a special teams stop.
- Against Green Bay (11/13), played as a reserve at long snapper and

registered a special teams stop on coverage units.

- At Jacksonville (12/24), played as a reserve at long snapper and collected a special teams tackle on coverage units.
- Against Houston (1/1), saw action as the long snapper and registered a special teams stop.

2015 (16/0): Played in all 16 games as the long snapper for the fourth consecutive campaign and registered seven special teams tackles. Tied for the team lead in special teams tackles three times in 2015 (at CLE, vs. BUF, vs. CAR).

- At Cleveland (9/20), collected a special teams stop.
- Against Buffalo (10/11), collected a special teams stop.
- At Houston (11/1), posted a special teams stop.
- Against Carolina (11/15), posted a special teams tackle on coverage units.
- Against Oakland (11/29), recorded a special teams tackle.
- Against Jacksonville (12/6), collected a special teams stop.
- At Indianapolis (1/3), recorded a special teams tackle.

2014 (16/0): Played in all 16 games for the third consecutive season. Tied for third on the team with a career-high 10 special teams tackles.

- At Kansas City (9/7), collected two solo special teams tackles.
- At Philadelphia (11/23), collected two special teams tackles as the long snapper.
- At Jacksonville (12/18), notched a special teams stop.

2013 (16/0): Played in all 16 games as a reserve long snapper and collected six special teams tackles. Tied for the team lead in special teams tackles twice in 2013 (vs. SD, vs. KC).

- Against San Diego (9/22), notched a special teams tackle.
- Against N.Y. Jets (9/29), posted a special teams tackle on coverage units.
- Against Kansas City (10/6), tied for the team lead with two special teams tackles.
- Against San Francisco (10/20), posted a special teams tackle on coverage units.
- At St. Louis (11/3), collected a solo tackle on coverage units.

2012 (16/0): Appeared in all 16 games as a rookie long snapper and posted six special teams tackles. Helped Brett Kern set franchise records in both gross (47.6 yards) and net (40.4) punting average. Led or tied for the team lead in special teams tackles twice (vs. PIT, at IND). Played in his first career NFL game against New England (9/9/12).

- Against New England (9/9), made his NFL debut as a reserve long snapper.
- Against Detroit (9/23), snapped for Rob Bironas' game-winning field goal in overtime.
- Against Pittsburgh (10/11), led the team with three special teams tackles and snapped for Rob Bironas' game-winning field goal.
- At Miami (11/11), snapped for Brett Kern's career-long 71-yard punt.
- Against Houston (12/2), posted a special teams tackle.
- At Indianapolis (12/9), tied for the team lead with a special teams tackle.
- Against Jacksonville (12/30), posted a solo special teams tackle.

COLLEGE:

• Spent four seasons as Missouri's long snapper after joining the team as a preferred walk-on. Appeared in 50 career games during his time at Missouri and helped field goal kickers make a combined 79-of-98 field goal attempts (80.6 pct.) and 210-of-212 on extra point attempts (99.1 pct.).

- As a senior (2011), played in all 13 games as the team's long snapper and also registered five tackles on special teams. Named the Tigers' 2011 Co-Special Teams Player of the Year. Helped Tigers kickers make a combined 16-of-25 field goal attempts and 53-of-53 PATs.
- As a junior (2010), played in 11 games as the long snapper and helped the Tigers rank 14th in the NCAA in net punting. Snapped for placekicker Grant Ressel, who was 17-of-19 on field goal attempts and 45-of-47 on PATs. Posted one special teams stop.
- As a sophomore (2009), played in all 13 games as the team's long snapper and was named the Tigers' Special Teams Player of the Year. Helped Ressel set an NCAA single-season kicking accuracy record for combined kicks (26-of-27 on field goals and 39-of-39 extra points). Also helped MU rank fourth in the NCAA in team net punting (40.48 avg.).
- As a freshman (2008), joined the team as a walk-on and won the long-snapping job for placekicks and punts. Appeared in all 13 games and was named the Tigers' Walk-On Player of the Year. Helped Jeff Wolfert to a perfect 73-for-73 mark on extra point attempts and a 20-for-27 mark on field goals. Posted three tackles as part of the punt coverage team.
- Graduated in May 2012 with a major in general studies at Missouri.

PERSONAL:

- Attended Kearney (Mo.) High School.
- List of favorites: (movie) "Tommy Boy"; (TV show) "The Walking Dead"; (actor) Chris Farley; (music artist) Garth Brooks; (school subject) history; (car) Ford F-350; (video game) "Call of Duty"; (food) sushi; and (book) "Lone Survivor" by Marcus Luttrell.
- · Follow Brinkley on Twitter at @Brinkley86.
- Follow Brinkley on Instagram at @brinkley486.
- Born Beau Michael Brinkley on Jan. 25, 1990 in Kansas City, Mo.

BEAU BRINKLEY'S NFL STATISTICS

REGULAR SEASON SpT GP GS **Tackles** Year Team 2012 Tennessee 16 0 6 2013 Tennessee 0 6 16 2014 0 10 Tennessee 16 2015 Tennessee 0 7 16 2016 Tennessee 16 0 6 2017 Tennessee 16 0 2 **NFL Totals** 37 96

PLAYOFFS

				эрт	
Year	Team	GP	GS	Tackles	
2017	Tennessee	2	0	1	
NFL T	otals	2	0	1	



PRO: The Titans selected Jayon Brown in the fifth round of the 2017 NFL Draft. The 6-foot, 226-pound defender was identified quickly as the defense's nickel linebacker and played extensively as a rookie. He possesses tremendous speed for the position and excels at covering tight ends and running backs. At UCLA, he was a two-year starter and led the team in tackles during his junior and senior campaigns.

CAREER HIGHLIGHTS:

 As a rookie in 2017, Brown appeared in every game as the team's nickel linebacker. He registered 67 tackles, which tied for the 10th-highest total by a "Titans era" rookie (1999–present) and ranked fifth among the team's rookie linebackers in that span.

TITANS TIDBITS:

- Brown went to the same California high school, Long Beach Poly, as Titans teammate Jurrell Casey. Brown's older brother, Juwan, was Jurrell's teammate there.
- He likes spending as much time as possible with his dogs, "a mutt named Lou" and a Rottweiler named Kali. He also enjoys puzzles and watching movies.
- Former Long Beach Poly and New England Patriots star Willie McGinest is a close friend of the Brown family.
- Brown's younger brother, Joshua, is a linebacker at the University of Arizona, and his two older brothers also played college football. Jason played linebacker at Idaho, while Juwuan was a defensive lineman at Southern Oregon.

CAREER TRANSACTIONS:

• The Long Beach, Calif., native was selected by the Titans in the fifth round (155th overall) of the 2017 NFL Draft.

SEASON RECAPS:

2017 (16/0, 2/0): Played in all 16 games as a reserve linebacker in his rookie campaign and posted 67 tackles, 1.5 sacks, six quarterback pressures, two tackles for loss, four passes defensed, a fumble recovery and two special teams tackles. Saw action in both postseason contests and notched five tackles and a pass defensed. Appeared in his first career NFL game against Oakland (9/10/17). Tied for the team lead in sacks once in 2017 (at SF). Tied for the team lead in passes defensed twice in 2017 (at JAX, vs. IND). Tied for the team lead in special teams tackles twice in 2017 (vs. SEA, at PIT).

- Against Oakland (9/10), played as a reserve at linebacker in his NFL debut and posted four tackles. Stuffed Michael Crabtree for no gain on a short pass in the third quarter.
- Against Indianapolis (10/16), recorded four tackles and a team-high two passes defensed. Ended a Colts' drive by breaking up a third-and-five pass intended for Jack Doyle in the third quarter. Defended a third-and-20 pass intended for Doyle in the fourth stanza.
- Against Baltimore (11/5), collected a then-career-best six tackles.
- At Pittsburgh (11/16), notched five tackles, including a stop for loss. Tied
 for the team lead with a special teams tackle on coverage units. Stopped
 Le'Veon Bell for a one-yard loss on a short pass in the second guarter.
- At Indianapolis (11/26), registered three tackles, including a half sack and two quarterback pressures. Halted a Colts' drive by combining with Derrick Morgan to sack Jacoby Brissett for a three-yard sack on third-and-12 in the first quarter.
- At Arizona (12/10), tallied a season-high seven tackles.
- At San Francisco (12/17), posted five tackles, including a sack, two

quarterback pressures and a stop for loss. Stuffed Carlos Hyde for no gain on a rush off right end late in the second quarter. Dropped Jimmy Garoppolo for a sack in the fourth quarter.

- Against Jacksonville (12/31), tallied two tackles and a fumble recovery.
 Recovered a Keelan Cole fumble that was forced by Adoree' Jackson late in the second quarter.
- At Kansas City (1/6), recorded three tackles in his first career postseason game.

COLLEGE:

- In four seasons at UCLA (2013-16), Brown appeared in 49 games with 21 starts and totaled 220 tackles, three sacks, nine tackles for loss, three interceptions, 15 passes defensed, one forced fumble and four fumble recoveries. He started 21 games over his final two seasons and totaled nine games with double-digit tackles.
- As a senior (2016), played and started 12 games and led the Bruins with 119 tackles, which tied for 16th on the all-time school single-season list. Added 2.5 sacks, seven tackles for loss (ranked third on team), three interceptions (ranked third on team), 23 passes defensed and two fumble recoveries. Named first-team All-Pac-12 Conference. Ranked ninth in the country and led the Pac-12 with 9.9 total tackles per game. Tied for 10th in the Pac-12 in interceptions. Became the first UCLA player with 100 tackles in a season since Eric Kendricks (149) in 2014.
- As a junior (2015), saw action in 12 games with nine starts, entering the starting lineup after an injury to Myles Jack. Went on to lead the team with 93 tackles and ranked second on the squad with six passes defensed.
- As a sophomore (2014), saw action in 12 games, primarily as a special teams player. Credited with two tackles on the year. Returned five kickoffs for 42 total yards.
- As a freshman (2013), appeared in all 13 games as a special teams player and reserve linebacker and made six tackles on the season.
 Presented with the John Boncheff, Jr. Award for Rookie of the Year on special teams at the team's annual banquet. Earned a spot on the Athletic Director's Academic Honor Roll.
- Graduated from UCLA in spring 2017 with a degree in political science.

- Attended Long Beach (Calif.) Poly High School, where he became a
 three-star recruit according to Scout.com and Rivals.com. Ranked as the
 No. 87 outside linebacker in the nation according to Scout.com and the No.
 17 OLB in the West. Rated as ESPN.com's No. 122 outside linebacker in
 the nation and the No. 156-rated recruit in the state of California. Earned
 PrepStar All-West Region honors.
- As a senior, helped lead his team to 12-4 and was credited with 112 tackles and 11.5 tackles for loss. Named CIF Pac-5 Division Defensive Player of the Year, a first-team All-CIF Pac-5 Division selection and Long Beach Press-Telegram's Dream Team.
- List of favorites: (TV show) "Game of Thrones"; (movies) "Interstellar" and "Friday"; (musicians) Future and Rae Sremmurd; (food) Mexican food; and (guilty pleasure) Flamin' Hot Cheetos.
- Follow him on Twitter and Instagram at @JayonBrown12.
- Born Jayon Lee Brown on Feb. 26, 1995 in Long Beach, Calif.

										J	Y	UL	N	В	K	ΟV	N.	N'S	GA	ME	В	Y-C	Ā	M	Ε											
2017 Ter	nessee	Γitans																	Dec 3	Hou	W	р	1	0	1	0.0	0.0	0	0	0	0	0	1	0 0	0	0
Date	Opp	W/L	P/S	Tot S	olo A	sst	Sk	- Yds	QBP	TFL	Int - \	/ds -	TD I	PD F	F F	R-Y	ds S	SpT	Dec 10	@ Ari	L	р	7	3	4	0.0	0.0	0	0	0	0	0	0	0 0	0	0
Sept 10	Oak	L	р	4	3	1	0.0	0.0	0	0	0	0	0	0	0	0	0	0	Dec 17	@ SF	L	p	5	5	0	1.0	0.0	2	1	0	0	0	0	0 0	0	0
Sept 17	@ Jax	W	р	3	1	2	0.0	0.0	0	0	0	0	0	1	0	0	0	0	Dec 24	LAR	L	p	5	3	2	0.0	0.0	0	0	0	0	0	0	0 0	0	0
Sept 24	Sea	W	р	5	3	2	0.0	0.0	0	0	0	0	0	0	0	0	0	1	Dec 31	Jax	W	p	2	2	0	0.0	0.0	0	0	0	0	0	0	0 1	0	0
Oct 1	@ Hou	L	p	5	3	2	0.0	0.0	1	0	0	0	0	0	0	0	0	0	Totals		9-7	16/0	67	42	25	1.5	1.5	6	2	0	0	0	4	0 1	0	2
Oct 8	@ Mia	L	p	1	1	0	0.0	0.0	0	0	0	0	0	0	0	0	0	0	Playoffs																	
Oct 16	Ind	W	p	4	2	2	0.0	0.0	1	0	0	0	0	2	0	0	0	0	Jan 6	@ KC	W	D	3	2	1	0.0	0.0	0	0	0	0	0	0	0 0	0	0
Oct 22	@ Cle	W	p	5	3	2	0.0	0.0	0	0	0	0	0	0	0	0	0	0	Jan 13	@ NE	L	D	2	2	0	0.0	0.0	0	0	0	0	0	1	0 0	0	0
Nov 5	Bal	W	p	6	5	1	0.0	0.0	0	0	0	0	0	0	0	0	0	0	Totals		1-1	2/0	5	4	1	0.0	0.0	0	0	0	0	0	1	0 0	0	0
Nov 12	Cin	W	p	6	4	2	0.0	0.0	0	0	0	0	0	0	0	0	0	0					•		-		***	•	-	-	-	-	-		-	•
Nov 16	@ Pit	L	D	5	3	2	0.0	0.0	0	1	0	0	0	0	0	0	0	1																		
Nov 26	@ Ind	W	D	3	1	2	0.5	1.5	2	0	0	0	0	0	0	0	0	0																		
	2 ///0		r	•		-	2.0		_	•	,	-	,	-	-	-	•	-																		
																			•																	

					JAY	ON E	BRO	WN ²	S NI	FL S	IAT	STIC	CS						
REGU	LAR SEASON			TAC	KLES						INT	ERCE	PTIOI	NS		FUN	/BLE	S	
Year	Team	GP	GS	Tot	Solo	Asst	Sk	Yds	QBP	TFL	No	Yds	Lg	TD	PD	FF	FR	Yds	SpT
2017	Tennessee	16	0	67	42	25	1.5	1.5	6	2	0	0	0	0	4	0	1	0	2
NFL T	otals	16	0	67	42	25	1.5	1.5	6	2	0	0	0	0	4	0	1	0	2
PLAY	OFFS			TAC	KLES	;					INT	ERCE	PTIOI	NS		FUN	/IBLE	S	
Year	Team	GP	GS	Tot	Solo	Asst	Sk	Yds	QBP	TFL	No	Yds	Lg	TD	PD	FF	FR	Yds	SpT
2017	Tennessee	2	0	5	4	1	0.0	0.0	0	0	0	0	0	0	1	0	0	0	0
NFL T	otals	2	0	5	4	1	0.0	0.0	0	0	0	0	0	0	1	0	0	0	0
Single	e-Game Highs								Play	off Si	ngle-	<u>Game</u>	High	<u>s</u>					

Tackles - 7 at Arizona (12/10/17) Sacks - 1 at San Francisco (12/17/17)

Passes Defensed - 2 vs. Indianapolis (10/16/17) Fumble Recovery - 1 vs. Jacksonville (12/31/17)

Special Teams Tackles - 1 (Twice, last at Pittsburgh 11/16/17)

Tackles - 3 at Kansas City (1/6/18)

Passes Defensed - 1 at New England (1/13/18)





Super Bowl: 2014, 2016



Pro Bowl: 2015, 2016

PRO: The Titans entered the 2018 offseason looking to add more experience to their secondary. The club found just that when it signed two-time Super Bowl Champion and two-time Pro Bowler Malcolm Butler as an unrestricted free agent on March 16, 2018. The 5-foot-11-inch, 190-pounder arrived in Tennessee having collected nine total interceptions and 56 passes defensed in four seasons (2014-17) with the New England Patriots. Butler originally entered the league as a rookie free agent out of West Alabama.

CAREER HIGHLIGHTS:

- Butler is a two-time Super Bowl champion, having captured the title with the New England Patriots in 2014 and 2016.
- In 2016, Butler was named to his second career Pro Bowl and received Associated Press second-team All-Pro honors after notching a career-high four interceptions and 17 passes defensed.
- In 2015, Butler made his first career Pro Bowl after posting 72 tackles, two interceptions and 15 passes defensed.
- As a rookie free agent in 2014, Butler was involved in one of the most clutch plays in Super Bowl history. With 26 seconds left in Super Bowl XLIX, he intercepted a pass intended for Ricardo Lockette at the goal line, preventing a go-ahead touchdown by the Seattle Seahawks, and sealing the Patriots' championship victory.

TITANS TIDBITS:

- In February 2017, the production company Narrative Capital acquired the rights to the story of Butler for a film tentatively titled "The Secondary."
- Following Butler's crucial goal line interception to seal Super Bowl XLIX, Patriots quarterback Tom Brady, who received a 2015 Chevrolet Colorado as part of his Super Bowl XLIX MVP Award, requested Chevrolet award the truck directly to Butler.
- Prior to securing a rookie free agent tryout with the Patriots in 2014, Butler was operating the fryolator at a Popeye's restaurant.

CAREER TRANSACTIONS:

- The Vicksburg, Miss., native was signed by the New England Patriots as a rookie free agent on May 19, 2014.
- Signed by the Titans as a unrestricted free agent on March 16, 2018.

SEASON RECAPS:

2017 (16/15, 3/2 - New England): Played in all 16 games with 15 starts at cornerback and amassed 60 tackles, two interceptions, a sack, 12 passes defensed and three forced fumbles. Saw action in all three postseason games with two starts and posted four tackles.

- Against Carolina (10/1), started at cornerback and led the team with eight tackles, while adding a pass defensed and a first quarter interception of Cam Newton that led to the Patriots first touchdown drive.
- At N.Y. Jets (10/15), started at cornerback and was a key contributor with four tackles, three passes defensed and an interception late in the second quarter that led to a Patriots touchdown to tie the game going into halftime. Also forced a fumble of Austin Seferian-Jenkins as he was going into the end zone for a fourth-quarter score which caused the fumble out of bounds to be ruled a touchback and returned possesion to the Patriots.
- Against Atlanta (10/22), contributed with six tackles and a pass defensed in a starting role at cornerback. The pass defensed came on a third-andone pass breakup of a Julio Jones fourth quarter target in the end zone which led to a fourth-down stop on the ensuing play for the Patriots.
- At Buffalo (12/3), made the start at cornerback and finished with a teamhigh eight tackles.
- At Pittsburgh (12/17), started at cornerback and finished with three

tackles, including a key stop on the penultimate play of the game when he tackled Darrius Heyward-Bey inbounds to keep the clock running prior to Duron Harmon's game-sealing interception on the next play in the win.

- Against Buffalo (12/24), made the start at cornerback and finished with three tackles, a pass defensed and a 13-yard sack of Tyrod Taylor in the fourth quarter.
- Against Jacksonville (1/21), started at cornerback and finished with six tackles total and added a pass defensed in the AFC Championship victory.

2016 (16/16, 3/3 - New England): Earned his second career Pro Bowl invitation and named to the Associated Press All-Pro second team after starting all 16 regular season games and recording 63 tackles, one sack, and notched career-high four interceptions and 17 passes defensed. Also forced one fumble and recovered two others. Started all three postseason contests and posted 11 tackles and one pass defensed.

- Against Miami (9/18), led the team with eight tackles and one pass defensed.
- At Pittsburgh (10/23), picked off Landry Jones in the end zone during the first quarter to end a Steelers scoring threat. Finished the game with six tackles and three passes defensed.
- Against Seattle (11/13), led the defense with nine total tackles.
- At San Francisco (11/20), recorded his first ever NFL sack when he took down Colin Kaepernick. Added two tackles.
- At N.Y. Jets (11/27), forced and recovered a fumble to mark the first forced fumble and fumble recovery of his NFL career that led to a Patriots touchdown. Also added five total tackles.
- Against the Los Angeles Rams (12/4), picked off Jared Goff for seven yards. Added one total tackle and three passes defensed.
- Against N.Y. Jets (12/24), had his first career two-interception game in the win when he picked off Bryce Petty on third-and-11 in the first quarter and Ryan Fitzpatrick for a 21-yard gain at the end of the third stanza. Had three total takeaways in the game after adding a fumble recovery in the second quarter to mark the first time that a Patriots player has had three takeaways in the same game since Steve Gregory had three (one interception and two fumble recoveries at N.Y. Jets Nov. 22, 2012).
- Against Pittsburgh (1/22), recorded four tackles and a pass defensed in the AFC Championship.

2015 (16/16, 2/2 - New England): Earned his first career Pro Bowl invitation after starting all 16 regular season contests and recording 72 tackles, two interceptions and 15 passes defensed. Started both playoff games and posted 12 tackles and three passes defensed.

- At Buffalo (9/20), recorded his first career regular season interception off a Tyrod Taylor pass. Also added six tackles and one pass defensed.
- At Indianapolis (10/18), recorded a single-game career-high nine tackles and two passes defensed.
- At N.Y. Giants (11/15), recorded two solo tackles and three passes defensed. Butler's three passes defensed came against Odell Beckham Jr., who Butler held to four receptions on 12 targets.
- Against Tennessee (12/20), recorded seven tackles, an interception and one pass defensed.
- Against Kansas City (1/16), made his first postseason start and recorded five tackles and one pass defensed in the playoff victory.
- At Denver (1/24), recorded a career playoff-high seven tackles and two passes defensed in the AFC Championship Game.

2014 (11/1, 3/0 - New England): Made the team as a rookie free agent and appeared in 11 regular season games with one start and totaled 14 tackles, four passes defensed and one special teams tackle. Was inactive

for four games and did not play in another contest. Played as a reserve in all three playoff contests and made four tackles, one interception and three passes defensed.

- At Miami (9/7), made his NFL debut on special teams and at cornerback and recorded two tackles.
- Against Denver (11/2), saw significant playing time as a fourth cornerback and finished with four tackles and one pass defensed.
- Against Miami (12/14), made his first NFL start at defensive back and notched two tackles.
- Against Buffalo (12/28), posted four tackles and one special teams stop.
- Against Seattle (2/1), sealed the Patriots' 28-24 Super Bowl XLIX win by intercepting Russell Wilson's pass intended for Ricardo Lockette in the end zone with 26 seconds left to play. He undercut a slant route, picked off the pass and returned it to the two-yard line. It was his first career NFL interception. Two plays before the interception, Butler swatted a deep pass intended for Jermaine Kearse, but Kearse was able to gather the tipped ball before Butler pushed him out of bounds at the five-yard line. Butler led the team with a game-high three passes defensed in just 18 defensive snaps and posted three tackles.

COLLEGE:

- Played two seasons at West Alabama after transferring from Hinds (Miss.) Community College. Was a two-time first team All-Gulf South Conference selection at cornerback as a junior and senior.
- Played in 25 games at West Alabama and compiled 94 tackles, seven interceptions, 27 passes defensed and blocked a field goal. Also returned kickoffs and punts.
- As a senior (2013), named first-team All-Gulf South Conference selection at cornerback led the GSC with 18 passes defensed. Posted 45 tackles, two interceptions, one returned for a touchdown and blocked a field goal.
- · As a junior (2012), selected a first-team All-Gulf South Conference selection after starting 12 games and tallying 49 tackles, five interceptions and 14 passes defensed. Intercepted three passes in a game against West Georgia.
- Recorded 43 tackles with three interceptions and 12 broken up passes as a sophomore at Hinds (Miss.) Community College. Averaged 15 yards per interception return, including one for a score.
- Transferred to Alcorn State University before being invited back to Hinds Community College in 2011.
- Played in five games as a freshman (2010), making 22 tackles and picking off one pass at Hinds.
- · Majored in physical education at West Alabama.

PERSONAL:

- · Played for Coach Alonzo Stevens at Vicksburg High School and averaged five tackles per game as a senior.
- · Despite only playing football as a freshman and senior at Vicksburg, Butler earned a scholarship to Hinds Community College in Raymond,

· Also participated in track & field at Vicksburg, where he competed in sprint events and jumps. Posted personal-bests of 12.07 seconds in the 100-meter dash, 1.83 meters (6'0") in the high jump, and 6.92 meters (22'8.5") in the long jump.

- Son of Deborah Butler and is one of five children.
- Follow Butler on Twitter and Instagram at @Mac_BZ.
- Born Malcolm Terel Butler on March 2, 1990, in Vicksburg, Miss.

									N	IA	LC	0	Ц	M	E	U	TL	Ξ	\$	'S G	AM	E	BY	- G	A	M	Ξ											
2014 Ne	w Englan	d Pat	riots																ī	2015 Nev	v Englan	d Pat	riots															
Date	Opp	W/L	P/S	Tot S	olo /	Asst	Sk	- Yds	QBP	TFL	Int - '	Yds -	TD I	PD I	FF I	FR - ۱	ds S	SpT	Т	Date	Opp		P/S	Tot S	Solo A	sst	Sk	- Yds	QBP	TFL	Int -	Yds -	TD I	PD	FF I	FR - Y	ds S	Ταέ
Sept 7	@ Mia	L	p	2	2	0	0.0	0.0	NA	NA	0	0	0	0	0	0	0	0	Т	Sept 10	Pit	W	S	5	3	2	0.0	0.0	NA	NA	0	0	0	0	0	0	0	0
Sept 14	@ Min	W	p	1	1	0	0.0	0.0	NA	NA	0	0	0	1	0	0	0	0	Т	Sept 20	@ Buf	W	S	6	4	2	0.0	0.0	NA	NA	1	9	0	1	0	0	0	0
Sept 21	Oak	W	p	0	0	0	0.0	0.0	NA	NA	0	0	0	0	0	0	0	0	Т	Sept 27	Jax	W	S	4	4	0	0.0	0.0	NA	NA	0	0	0	3	0	0	0	0
Sept 29	@ KC	L	p	1	1	0	0.0	0.0	NA	NA	0	0	0	0	0	0	0	0	Т	Oct 11	@ Dal	W	S	1	0	1	0.0	0.0	NA	NA	0	0	0	1	0	0	0	0
Oct 5	Cin	W	IA																Т	Oct 18	@ Ind	W	S	9	7	2	0.0	0.0	NA	NA	0	0	0	2	0	0	0	0
Oct 12	@ Buf	WD	NP																Т	Oct 25	NYJ	W	S	6	4	2	0.0	0.0	NA	NA	0	0	0	0	0	0	0	0
Oct 16	NYJ	W	IA																Т	Oct 29	Mia	W	S	4	4	0	0.0	0.0	NA	NA	0	0	0	0	0	0	0	0
Oct 26	Chi	W	p	0	0	0	0.0	0.0	NA	NA	0	0	0	2	0	0	0	0	Т	Nov 8	Was	W	S	5	4	1	0.0	0.0	NA	NA	0	0	0	1	0	0	0	0
Nov 2	Den	W	p	4	4	0	0.0	0.0	NA	NA	0	0	0	1	0	0	0	0	Т	Nov 15	@ NYG	W	S	2	2	0	0.0	0.0	NA	NA	0	0	0	3	0	0	0	0
Nov 16	@ Ind	W	p	0	0	0	0.0	0.0	NA	NA	0	0	0	0	0	0	0	0	Т	Nov 23	Buf	W	S	3	3	0	0.0	0.0	NA	NA	0	0	0	0	0	0	0	0
Nov 23	Det	W	IA																Т	Nov 29	@ Den	L	S	7	7	0	0.0	0.0	NA	NA	0	0	0	1	0	0	0	0
Nov 30	@ GB	L	IA																Т	Dec 6	Phi	L	S	2	2	0	0.0	0.0	NA	NA	0	0	0	1	0	0	0	0
Dec 7	@ SD	W	p	0	0	0	0.0	0.0	NA	NA	0	0	0	0	0	0	0	0	Т	Dec 13	@ Hou	W	S	1	1	0	0.0	0.0	NA	NA	0	0	0	1	0	0	0	0
Dec 14	Mia	W	S	2	2	0	0.0	0.0	NA	NA	0	0	0	0	0	0	0	0	Т	Dec 20	Ten	W	S	7	5	2	0.0	0.0	NA	NA	1	0	0	1	0	0	0	0
Dec 21	@ NYJ	W	p	0	0	0	0.0	0.0	NA	NA	0	0	0	0	0	0	0	0	Т	Dec 27	@ NYJ	L	S	3	2	1	0.0	0.0	NA	NA	0	0	0	0	0	0	0	0
Dec 28	Buf	L	р	4	3	1	0.0	0.0	NA	NA	0	0	0	0	0	0	0	1_	Т	Jan 3	@ Mia	L	S	7	5	2	0.0	0.0	NA	NA	0	0	0	0	0	0	0	0
Totals		12-4	11/1	14	13	1	0.0	0.0	NA	NA	0	0	0	4	0	0	0	1	Т	Totals		12-4	16/16	72	57	15	0.0	0.0	NA	NA	2	9	0	15	0	0	0	0
Playoffs																			Т	Playoffs																		
Jan 10	Bal	W	p	0	0	0	0.0	0.0	NA	NA	0	0	0	0	0	0	0	0	Т	Jan 16	KC	W	S	5	4	1	0.0	0.0	NA	NA	0	0	0	1	0	0	0	0
Jan 18	Ind	W	p	1	1	0	0.0	0.0	NA	NA	0	0	0	0	0	0	0	0	Т	Jan 24	@ Den	L	S	7	6	1	0.0	0.0	NA	NA	0	0	0	2	0	0	0	0
Feb 1	Sea	W	р	3	3	0	0.0	0.0	NA	NA	1	3	0	3	0	0	0	0	Т	Totals		1-1	2/2	12	10	2	0.0	0.0	NA	NA	0	0	0	3	0	0	0	0
Totals		3-0	3/0	4	4	0	0.0	0.0	NA	NA	1	3	0	3	0	0	0	0	Т																			
																			ı																			

								M	AL	CC		M	В	U1	L	主:	l'S	GA	M	E-B	Y-	GA	M	E	C		IT.									
2016 N	ew Engla	nd Pa	triots															201	17 Nev	v Englan	d Pati	riots														
Date	Opp		P/S	Tot S	Solo A	Asst	Sk	- Yds	QBP	TFL	Int - \	/ds -	TD F	D FI	F FR	- Yds	SpT	Dat					Tot S	olo As	st	Sk	- Yds	QBP	TFL	Int - \	′ds -¹	TD P	D FF	FR-	Yds	TaS
Sept 11	@ Ari	W	S	4	3	1	0.0	0.0	NA	NA	0	0	0	2	0 0	0	0	Ser	pt 7	KC	L	S	4	4	0	0.0	0.0	NA	NA	0	0	0	0 0	0 (0	0
Sept 18	Mia	W	S	8	7	1	0.0	0.0	NA	NA	0	0	0	1 (0 0	0	0		pt 17	@ NO	W	р	2	2	0	0.0	0.0	NA	NA	0	0	0	1 0	0 (0	0
Sept 22	Hou	W	S	4	2	2	0.0	0.0	NA	NA	0	0	0	1 (0 0	0	0	Ser	pt 24	Hou	W	Š	3	2	1	0.0	0.0	NA	NA	0	0	0	0 0	0 (0	0
Oct 2	Buf	L	S	3	3	0	0.0	0.0	NA	NA	0	0	0	0 (0 0	0	0	Oct		Car	L	S	8	7	1	0.0	0.0	NA	NA	1	-2	0	1 0	0 (0	0
Oct 9	@ Cle	W	S	1	1	0	0.0	0.0	NA	NA	0	0	0	0 (0 0	0	0	Oct	t 5	@ TB	W	S	4	3	1	0.0	0.0	NA	NA	0	0	0	1 0	0 (0	0
Oct 16	Cin	W	S	3	2	1	0.0	0.0	NA	NA	0	0	0	4	0 0	0	0	Oct	t 15	@ NYJ	W	S	4	4	0	0.0	0.0	NA	NA	1	1	0	3 1	0	0	0
Oct 23	@ Pit	W	S	6	3	3	0.0	0.0	NA	NA	1	0	0	3	0 0	0	0	Oct	t 22	Atl	W	S	6	6	0	0.0	0.0	NA	NA	0	0	0	1 0	0 (0	0
Oct 30	@ Buf	W	S	4	3	1	0.0	0.0	NA	NA	0	0	0	0	0 0	0	0	Oct	t 29	LAC	W	S	1	1	0	0.0	0.0	NA	NA	0	0	0	0 0	0	0	0
Nov 13	Sea	L	S	9	7	2	0.0	0.0	NA	NA	0	0	0	0	0 0	0	0	No	v 12	@ Den	W	S	3	3	0	0.0	0.0	NA	NA	0	0	0	1 0	0	0	0
Nov 20	@ SF	W	S	2	2	0	1.0	0.0	NA	NA	0	0	0	0	0 0	0	0	No	v 19	@ Oak	W	S	2	2	0	0.0	0.0	NA	NA	0	0	0	1 0	0	0	0
Nov 27	@ NYJ	W	S	5	5	0	0.0	0.0	NA	NA	0	0	0	0	1 1	0	0	No	v 26	Mia	W	S	4	3	1	0.0	0.0	NA	NA	0	0	0 '	2 1	0	0	0
Dec 4	LA	W	S	1	1	0	0.0	0.0	NA	NA	1	7	0	3 (0 0	0	0	De	с3	@ Buf	W	S	8	7	1	0.0	0.0	NA	NA	0	0	0	0 0	0	0	0
Dec 12	Bal	W	S	4	3	1	0.0	0.0	NA	NA	0	0	0	1 (0 0	0	0	De	c 11	@ Mia	L	S	3	3	0	0.0	0.0	NA	NA	0	0	0	0 0	0	0	0
Dec 18	@ Den	W	S	3	3	0	0.0	0.0	NA	NA	0	0	0	0	0 0	0	0	De	c 17	@ Pit	W	S	3	3	0	0.0	0.0	NA	NA	0	0	0	0 0	0	0	0
Dec 24	NYJ	W	S	0	0	0	0.0	0.0	NA	NA	2	21	0	2	0 1	0	0	De	c 24	Buf	W	S	3	3	0	1.0	13.0	NA	NA	0	0	0	0 1	0	0	0
Jan 1	@ Mia	W	S	6	3	3	0.0	0.0	NA	NA	0	0	0	0 (0 0	0	0	De	c 31	NYJ	W	S	2	2	0	0.0	0.0	NA	NA	0	0	0	0 0	0	0	0
Totals		14-2	16/16	63	48	15	1.0	0.0	NA	NA	4	28	0	17	1 2	0	0		tals		13-3	16/15	60	55	5	1.0	13.0	NA	NA	2	-1	0 1	2 3	0	0	0
Playoff																			yoffs																	
Jan 14	Hou	W	S	5	5	0	0.0	0.0	NA	NA	0	0	0	0 (0 0	0	0	Jar	า 13	Ten	W	S	4	4	0	0.0	0.0	NA	NA	0	0	0	0 0	0 (0	0
Jan 22	Pit	W	S	4	3	1	0.0	0.0	NA	NA	0	0	0	1 (0 0	0	0	Jar	n 21	Jax	W	S	6	4	2	0.0	0.0	NA	NA	0	0	0	0 0	0	0	0
Feb 5	Atl	W	S	2	1	1	0.0	0.0	NA	NA	0	0	0	0 (0 0	0	0	Feb		Phi	L	р	0	0	0	0.0	0.0	NA	NA	0	0	0	0 0	0 (0	0_
Totals		3-0	3/3	11	9	2	0.0	0.0	NA	NA	0	0	0	1 (0 0	0	0	Tot	tals		2-1	3/2	10	8	2	0.0	0.0	NA	NA	0	0	0	0 0	0 (0	0
																		1																		

				M	IALC	OLM	BU	TLE	R'S I	NFL	STA	TIST	ics	;					
REGU	LAR SEASON			TAC	KLES						INT	ERCE	PTIOI	NS		FUN	IBLE:	S	
Year	Team	GP	GS	Tot	Solo	Asst	Sk	Yds	QBP	TFL	No	Yds	Lg	TD	PD	FF	FR	Yds	SpT
2014	New England	11	1	14	13	1	0.0	0.0	NA	NA	0	0	-	0	3	0	0	0	1
2015	New England	16	16	67	56	11	0.0	0.0	NA	NA	2	9	9	0	15	0	0	0	0
2016	New England	16	16	63	48	15	1.0	0.0	NA	NA	4	28	21	0	17	1	2	0	0
2017	New England	16	15	60	55	5	1.0	13.0	NA	NA	2	-1	1	0	12	3	0	0	0
NFL T	otals	59	48	204	172	32	2.0	13.0	NA	NA	8	36	21	0	47	4	2	0	1
PLAY	OFFS			TAC	KLES						INT	ERCE	PTIO	NS		FUN	IBLE:	S	
Year	Team	GP	GS	Tot	Solo	Asst	Sk	Yds	QBP	TFL	No	Yds	Lg	TD	PD	FF	FR	Yds	SpT
2014	New England	3	0	4	4	0	0.0	0.0	NA	NA	1	3	3	0	3	0	0	0	0
2015	New England	2	2	12	10	2	0.0	0.0	NA	NA	0	0	-	0	3	0	0	0	0
2016	New England	3	3	11	9	2	0.0	0.0	NA	NA	0	0	-	0	1	0	0	0	0
2017	New England	3	2	10	8	2	0.0	0.0	NA	NA	0	0	-	0	1	0	0	0	0
Playof	f Totals	11	7	37	31	6	0.0	0.0	NA	NA	1	3	3	0	8	0	0	0	0

Single-Game Highs

Tackles - 9 (Twice, last vs. Seattle 11/13/16) Interceptions - 2 vs. N.Y. Jets (12/24/16)

Interception Long - 21 vs. N.Y. Jets (12/24/16)

Sacks - 1 (Twice, last vs. Buffalo 12/24/17)

Passes Defensed - 4 vs. Cincinnati (10/16/16)

Forced Fumble - 1 (Four times, last vs. Buffalo 12/24/17)

Fumble Recoveries - 1 (Twice, last vs. N.Y. Jets 12/24/16)

Playoff Single-Game Highs

Tackles - 7 at Denver (1/24/15)

Interceptions - 1 vs. Seattle (2/1/15)

Interception Long - 3 vs. Seattle (2/1/15)

Passes Defensed - 3 vs. Seattle (2/1/15)





Pro Bowl: 2017

PRO: The Titans selected Kevin Byard with the first pick of the third round in the 2016 NFL Draft, and he is now considered one of the top safeties in the NFL. Following his second season, during which he tied for the NFL lead in interceptions (eight) and led the NFL in total takeaways (10), he was named first-team Associated Press All-Pro and earned his first Pro Bowl berth. The 5-foot-11-inch, 212-pound defender has a reputation as a sideline-to-sideline, ball-hawking safety who plays with tremendous intelligence and effort. The Middle Tennessee State product made an immediate impact as a rookie in 2016 by finishing fifth on the team with 63 tackles and ranking second on the squad with 10 special teams tackles.

CAREER HIGHLIGHTS:

- In 2017, Byard was named to the Pro Bowl and earned first-team Associated Press All-Pro honors after tying Detroit's Darius Slay for the NFL lead with eight interceptions. He added a pair of fumble recoveries to pace the league with 10 total takeaways.
- His eight interceptions in 2017 tied for seventh in franchise history and made up the highest total by any franchise player since Oilers cornerback Richard Johnson picked off eight passes in 1990.
- In 2016, Byard saw action in all 16 games with seven starts and compiled 63 tackles, a sack, five tackles for loss, three quarterback pressures, four passes defensed and 10 special teams tackles. His seven starts were the most by a Titans rookie safety since Michael Griffin (10) in 2007.

TITANS TIDBITS:

- Byard credits his mother, Artina Stanley, for much of his success.
 Following a divorce when Byard was in ninth grade, his mother moved with the children from Philadelphia to Atlanta. Although it was a financial struggle, Stanley worked long hours to make sure her children received what they needed. Byard claims he and his older brother "had to grow up really fast" as they helped their mother with taking care of the younger kids in the family.
- The Titans had an inside track in their scouting of Byard. Titans general manager Jon Robinson received glowing reports on Byard from his friend and MTSU recruiting coordinator Steve Ellis. When Robinson was a linebackers coach at Nicholls State, Ellis was one of his pupils, and the two remained close through the years. Additionally, Patrick Callaway, a newlyhired scouting assistant for the Titans, was Byard's high school teammate.
- Byard says his football role models are Ed Reed, Brian Dawkins and Troy Polamalu.
- Byard has aspirations to travel the world, and his bucket list includes setting foot on every continent.
- Byard has three brothers and three sisters and is the second oldest of the group.

CAREER TRANSACTIONS:

• The Lithonia, Ga., native was selected by the Titans in the third round (64th overall) of the 2016 NFL Draft.

SEASON RECAPS:

2017 (16/16, 2/2): Selected first-team Associated Press All-Pro at safety and named to his first career Pro Bowl. Started all 16 games and tied for the NFL lead with eight interceptions. Ranked second on the team with 18 passes defensed and third on the squad with a career-high 87 tackles. Notched three quarterback pressures, four tackles for loss and two fumble recoveries. Started both postseason contests and led the team with 16 tackles. Named AFC Defensive Player of the Week after tallying eight tackles and two interceptions against Jacksonville (12/31/17). Named AFC

Defensive Player of the Week after tying a single-game franchise record with three interceptions at Cleveland (10/22/17). His eight interceptions in 2017 were the most by any franchise player since Oilers cornerback Richard Johnson picked off eight passes in 1990. Collected his first career NFL interception at Houston (10/1/17). Tied a career-high with 10 tackles at Houston (10/1/17). Led or tied for the team lead in passes defensed six times in 2017 (at JAX, at HOU, at CLE, vs. CIN, at PIT, vs. JAX).

- At Jacksonville (9/17), collected nine tackles and a pass defensed.
 Combined with Derrick Morgan to stonewall Leonard Fournette for no gain on a rush off left end in the second quarter. Halted a Jaguars' drive by batting down a pass intended for Marcedes Lews on third-and-14 in the third quarter.
- At Houston (10/1), tied a career-high with 10 tackles while posting a teambest two passes defensed, including his first career interception. Broke up a pass intended for DeAndre Hopkins in the second quarter. Halted a potential Texans' scoring drive by intercepting a Deshaun Watson pass intended for DeAndre Hopkins just before halftime.
- At Miami (10/8), totaled four tackles, including two stops for loss and a fumble recovery. Stuffed Jarvis Landry for no gain on a short pass in the first quarter. Recovered a Jay Ajayi fumble that was forced by Adoree' Jackson and returned it six yards in the second quarter. Stuffed Ajayi for a one-yard loss on a rush off right guard in the final stanza.
- At Cleveland (10/22), named AFC Defensive Player of the Week after posting two tackles, including a stop for loss and a career-high three interceptions. Tied a single-game franchise record with three interceptions and the feat had only happened nine previous times in team annals. Stonewalled Duke Johnson for a three-yard loss on a short pass in the second quarter. Halted a potential Browns' scoring drive by intercepting a DeShone Kizer pass intended for Rashard Higgins late in the second quarter. Intercepted Kizer for a second time by jumping in front of a pass intended for Bryce Treggs early in the third quarter. Collected his third interception of the afternoon by picking off a Cody Kessler pass intended for David Njoku on third-and-13 in the fourth quarter.
- Against Baltimore (11/5), collected six tackles, two interceptions and another pass defensed. With three interceptions at Cleveland and two interceptions against the Ravens, became the first player in franchise history to record five interceptions in a two-game span. Intercepted a Joe Flacco pass intended for Breshad Perriman after Logan Ryan deflected the ball in the first quarter. Hauled in his second interception of the afternoon by picking off a deep pass intended for Benjamin Watson early in the third quarter. Batted down a deep pass intended for Mike Wallace in the end zone late in the fourth quarter.
- At Indianapolis (11/26), registered four tackles and a fumble recovery. Set up the Titans' first touchdown by pouncing on a Marlon Mack fumble on the Colts' four-yard line in the third quarter.
- Against Jacksonville (12/31), named AFC Defensive Player of the Week after tallying eight tackles and two interceptions. Picked off a Blake Bortles pass intended for Allen Hurns on third-and-nine early in the fourth quarter. Sealed the victory by intercepting a Bortles pass intended for James O'Shaughnessy with 10 seconds left in the game.
- At Kansas City (1/6), started at safety and recorded six tackles in his first career postseason game. Stuffed Kareem Hunt for no gain on a short pass in the left flat in the second quarter.
- At New England (1/13), started at safety and finished second on the team with 10 tackles. Teamed with Avery Williamson to stop James White for no gain on a rush up the middle early in the second quarter.

2016 (16/7): Played in all 16 games with seven starts as a rookie and finished fifth on the team with 63 tackles. Ranked second on the squad

with 10 special teams tackles. Collected a sack, five tackles for loss, three quarterback pressures and four passes defensed. Led or tied for the team lead in tackles twice in 2016 (at SD, vs. GB). Tied for the team lead in passes defensed twice in 2016 (vs. IND, at SD). Led or tied for the team lead in special teams tackles seven times in 2016 (vs. MIN, at DET, at MIA, vs. JAX, at SD, at CHI, vs. DEN). Appeared in his first career NFL game against Minnesota (9/11/16). Made his first NFL start at safety against Green Bay (11/13/16).

- Against Minnesota (9/11), made his NFL debut as a reserve safety and collected four tackles, including a stop for loss. Notched a special teams tackle on coverage units. Burst through the line and stuffed Adrian Peterson for a five-yard loss on a rush off right tackle at the end of the third quarter.
- Against Jacksonville (10/27), played significant snaps as a reserve at safety and posted five tackles, including two stops for loss. Tied for the team lead with a special teams tackle. Pounced on Chris Ivory for no gain after the running back recovered his own fumble late in the first quarter.
 Stuffed Blake Bortles for a one-yard loss on a rush off left end in the final quarter.
- At San Diego (11/6), saw significant action as a reserve at safety and tied for the team lead with a career-best 10 tackles, including a stop for loss and a pass defensed. Tied for the team lead with a special teams tackle on coverage units. Ended a Chargers' drive by breaking up a third-andtwo pass intended for Antonio Gates late in the second quarter. Stuffed Melvin Gordon for a two-yard loss on a rush off left guard late in the second quarter.
- Against Green Bay (11/13), made his first career NFL start at safety and notched a team-leading nine tackles, including a sack. Ended a Packers' drive by registering his first career sack when he dropped Aaron Rodgers for an eight-yard loss on third-and-eight in the opening stanza.
- At Chicago (11/27), started at safety and registered seven tackles. Led the team with two special teams tackles on coverage units. Defended a deep pass intended for Cameron Meredith in the fourth quarter.
- Against Denver (12/11), started at safety and collected five tackles, two quarterback pressures and a pass defensed. Tied for the team lead with a special teams stop.
- Against Houston (1/1), started at safety and registered five tackles, including a stop for loss and a pass defensed. Broke up a pass intended for Alfred Blue in the first quarter. Stuffed Jonathan Grimes for no gain on a rush off left tackle on the final play of the first quarter. Stuffed Alfred Blue for no gain on a third-and-goal rush off right tackle in the fourth quarter.

COLLEGE:

- During a four-year career at Middle Tennessee State, he appeared in 49 games and notched 46 starts at safety. He set school records with 19 career interceptions, 377 interception return yards and four interception returns for touchdowns. He finished sixth in MTSU history with 312 career tackles. In 49 career games, he had a hand in 25 turnovers (19 interceptions, five forced fumbles and one fumble recovery). Had 17 additional career passes defensed and five tackles for loss. He was twice named first-team All-Conference USA.
- As a senior (2015), appeared in 12 games with nine starts as a permanent team captain. Ranked fourth on the team with 66 tackles and led the squad with four interceptions and six additional pass breakups. Ranked second among safeties with 718 snaps played. Named first-team All-Conference USA for the second consecutive season. Against North Texas on Nov. 21, 2015, he set the Middle Tennessee State record with his 18th career interception. He picked off another pass the following week to finish his career with 19 interceptions.
- As a junior (2014), played and started all 12 games and led the team with six interceptions. Ranked fourth on the team with 66 tackles, including three tackles for loss, and added four pass breakups, two forced fumbles and a blocked kick. Ranked seventh nationally and first in Conference USA in interceptions. Played a team-high 980 snaps. Named first-team All-Conference USA.
- As a sophomore (2013), played and started all 13 games. Registered a
 career-best 106 tackles to finish second on the team. Led the team with
 five interceptions. Also finished with an additional five pass breakups, a
 forced fumble and a fumble recovery. Equaled his own school mark with
 two interceptions returned for touchdowns. Led the team with 996 snaps
 played. Voted honorable mention All-Conference USA.
- As a redshirt freshman (2012), started all 12 games and led the team with four interceptions. Tied for third on the team with 74 tackles and

added two pass breakups, two forced fumbles and a hurry. Equaled the school record with two interception returns for touchdowns and set the single-season record for interception return yards with 167. Led the entire team with 925 total snaps played and had 80 or more snaps four times. Named FWAA Freshman All-American, second-team All-SBC. Against Troy (11/24), forced three turnovers in win with two interceptions and a forced fumble to go with a pass breakup and six tackles. Second pick went for 77 yards and game-winning score late in fourth quarter. Named the SBC Defensive Player of the Week and the College Performance Awards National Defensive Back of the Week.

- · As a freshman (2011), redshirted.
- Graduated in May 2015 with a degree in liberal studies.

- He splits time between Nashville and Lithonia, Ga., with his wife, Clarke.
- Attended M.L. King (Lithonia, Ga.), where as a senior he totaled 94 tackles, two interceptions, two blocked punts, and two fumble recoveries on defense. On offense, he recorded 35 receptions for 723 yards and six touchdowns, as well as 245 rushing yards and two rushing touchdowns.
 Also returned 12 kickoffs for 350 yards and a touchdown.
- Voted Class AAAAA first-team all-state by the Atlanta Journal Constitution and the Associated Press. Earned all-region honors on offense and defense, while also garnering all-area and all-county accolades.
- · Also lettered in track as a high school athlete.
- List of favorites: (TV show) "Martin"; (movie) "Wolf of Wall Street" and "Paid in Full"; (musician or band) Future; (food) Philadelphia cheesesteaks and hot wings; (childhood sports teams) Philadelphia 76ers; (athlete as a child) Allen Iverson; and (guilty pleasure) late-night snacks.
- Follow Byard on Twitter at @KB31_Era and on Instagram at @kb31_savage.
- Born Kevin Leon Byard Jr. on Aug. 17, 1993 in Philadelphia, Pa.

											13	VI	N	В	Y	Αl	R)Y	5	GAN	ΛE-I	3)	- G	A۱	ME													
2016 Ten	nessee '	Titans	;																ī	2017 Ten	nessee 1	Titans	6															
Date	Орр	W/L	P/S	Tot S	iolo A	Asst	Sk	- Yds	QBP	TFL	Int - '	Yds -	TD I	PD I	FF I	FR -	Yds	SpT	.	Date	Opp	W/L	P/S	Tot S	Solo A	sst	Sk	- Yds	QBP	TFL	Int -	Yds -	-TD	PD	FF F	R - Y	ds S	pΤ
Sept 11	Min	L	p	4	3	1	0.0	0.0	0	1	0	0	0	0	0	0	0	1		Sept 10	Oak	L	S	9	7	2	0.0	0.0	1	0	0	0	0	0	0	0	0	0
Sept 18	@ Det	W	p	2	2	0	0.0	0.0	0	0	0	0	0	0	0	0	0	2		Sept 17	@ Jax	W	S	9	8	1	0.0	0.0	0	0	0	0	0	1	0	0	0	0
Sept 25	Oak	L	p	3	3	0	0.0	0.0	0	0	0	0	0	0	0	0	0	1		Sept 24	Sea	W	S	1	0	1	0.0	0.0	1	0	0	0	0	1	0	0	0	0
Oct 2	@ Hou	L	p	1	1	0	0.0	0.0	0	0	0	0	0	0	0	0	0	0		Oct 1	@ Hou	L	S	10	5	5	0.0	0.0	0	0	1	7	0	2	0	0	0	0
Oct 9	@ Mia	W	p	2	2	0	0.0	0.0	0	0	0	0	0	0	0	0	0	1		Oct 8	@ Mia	L	S	4	3	1	0.0	0.0	0	2	0	0	0	0	0	1	6	0
Oct 16	Cle	W	p	2	2	0	0.0	0.0	0	0	0	0	0	0	0	0	0	0		Oct 16	Ind	W	S	3	3	0	0.0	0.0	0	0	0	0	0	0	0	0	0	0
Oct 23	Ind	L	p	0	0	0	0.0	0.0	0	0	0	0	0	1	0	0	0	0		Oct 22	@ Cle	W	S	2	2	0	0.0	0.0	0	1	3	60	0	3	0	0	0	0
Oct 27	Jax	W	p	5	3	2	0.0	0.0	0	2	0	0	0	0	0	0	0	1		Nov 5	Bal	W	S	6	4	2	0.0	0.0	0	0	2	33	0	3	0	0	0	0
Nov 6	@ SD	L	p	10	5	5	0.0	0.0	0	1	0	0	0	1	0	0	0	1		Nov 12	Cin	W	S	5	3	2	0.0	0.0	0	1	0	0	0	2	0	0	0	0
Nov 13	GB	W	S	9	7	2	1.0	8.0	0	0	0	0	0	0	0	0	0	0		Nov 16	@ Pit	L	S	1	1	0	0.0	0.0	0	0	0	0	0	3	0	0	0	0
Nov 20	@ Ind	L	S	2	1	1	0.0	0.0	0	0	0	0	0	0	0	0	0	0		Nov 26	@ Ind	W	S	4	3	1	0.0	0.0	0	0	0	0	0	0	0	1	0	0
Nov 27	@ Chi	W	S	7	4	3	0.0	0.0	0	0	0	0	0	0	0	0	0	2		Dec 3	Hou	W	S	8	6	2	0.0	0.0	0	0	0	0	0	1	0	0	0	0
Dec 11	Den	W	S	5	3	2	0.0	0.0	2	0	0	0	0	1	0	0	0	1		Dec 10	@ Ari	L	S	6	4	2	0.0	0.0	0	0	0	0	0	0	0	0	0	0
Dec 18	@ KC	W	S	4	2	2	0.0	0.0	1	0	0	0	0	0	0	0	0	0		Dec 17	@ SF	L	S	5	4	1	0.0	0.0	0	0	0	0	0	0	0	0	0	0
Dec 24	@ Jax	L	S	2	2	0	0.0	0.0	0	0	0	0	0	0	0	0	0	0		Dec 24	LAR	L	S	6	4	2	0.0	0.0	1	0	0	0	0	0	0	0	0	0
Jan 1	Hou	W	S	5	2	3	0.0	0.0	0	1	0	0	0	1	0	0	0	0	.	Dec 31	Jax	W	S	8	7	1	0.0	0.0	0	0	2	30	0	2	0	0	0	0
Totals		9-7	16/7	63	42	21	1.0	8.0	3	5	0	0	0	4	0	0	0	10		Totals		9-7	16/16	87	64	23	0.0	0.0	3	4	8	130	0	18	0	2	6	0
																				Playoffs																		
																				Jan 6	@ KC	W	S	6	5	1	0.0	0.0	0	0	0	0	0	0	0	0	0	0
																				Jan 13	@ NE	L	S	10	9	1	0.0	0.0	0	0	0	0	0	0	_	0	0	0_
																				Totals		1-1	2/2	16	14	2	0.0	0.0	0	0	0	0	0	0	0	0	0	0
																			_ !																			

					KE	VIN I	BYA	RD'	s nf	L ST	ATI	STIC	S						
REGU	LAR SEASON	I		TAC	KLES						INT	ERCE	PTIO	NS		FUN	/IBLE	S	
Year	Team	GP	GS	Tot	Solo	Asst	Sk	Yds	QBP	TFL	No	Yds	Lg	TD	PD	FF	FR	Yds	SpT
2016	Tennessee	16	7	63	42	21	1.0	8.0	3	5	0	0	0	0	4	0	0	0	10
2017	Tennessee	16	16	87	64	23	0.0	0.0	3	4	8	130	33	0	18	0	2	6	0
NFL T	otals	32	23	150	106	44	1.0	8.0	6	9	8	130	33	0	22	0	2	6	10
PLAY	OFFS			TAC	KLES						INT	ERCE	PTIO	NS		FUN	/IBLE	S	
Year	Team	GP	GS	Tot	Solo	Asst	Sk	Yds	QBP	TFL	No	Yds	Lg	TD	PD	FF	FR	Yds	SpT
2017	Tennessee	2	2	16	14	2	0.0	0.0	0	0	0	0	0	0	0	0	0	0	0
NFL T	otals	2	2	16	14	2	0.0	0.0	0	0	0	0	0	0	0	0	0	0	0

Single-Game Highs

Tackles - 10 (Twice, last at Houston 10/1/17)

Interceptions - 3 at Cleveland (10/22/17)

Sacks - 1 vs. Green Bay (11/13/16)

Tackles for Loss - 2 (Twice, last at Miami 10/8/17)

Quarterback Pressures - 2 vs. Denver (12/11/16)

Fumble Recovery - 1 (Twice, last at Indianapolis 11/26/17)
Passes Defensed - 3 (Three times, last at Pittsburgh 11/16/17)

Special Teams Tackles - 2 (Twice, last at Chicago 11/27/16)

Playoff Single-Game Highs

Tackles - 10 at New England (1/13/18)





PRO: The Titans signed Michael Campanaro during the 2018 offseason to bolster the wide receiving corps and provide depth as a return specialist. The 5-foot-9-inch, 191-pounder spent the first four seasons of his career as a member of the Baltimore Ravens after being drafted in the seventh round of the 2014 NFL Draft. The Wake Forest product enjoyed his most productive season in 2017, posting career-best numbers in receptions, receiving yards, punt returns and punt return yards.

CAREER HIGHLIGHTS:

 In 2017, Campanaro posted career-highs with 19 receptions, 173 receiving yards and a touchdown. Registered his first career return for a touchdown, with 77-yard punt return for a score against the Chicago Bears.

TITANS TIDBITS:

- Campanaro visited with residents of Ellicott City, Md., after the city suffered devastating floods in 2016 that killed two people and left dozens of buildings damaged. He grew up in the small town and helped raise money/ awareness for the I Love EC campaign.
- Campanaro's father, Attilio, and mother, Lisa, are retired chefs who owned and operated a catering business and café.
- · Campanaro is a diehard LeBron James fan.

CAREER TRANSACTIONS:

- The Ellicott City, Md., native was originally selected by the Baltimore Ravens in the seventh round (218th overall) of the 2014 NFL Draft.
- Waived by the Ravens on Sept. 12, 2016.
- Signed by the Ravens to their practice squad on Nov. 7, 2016.
- Signed by the Ravens to the active roster from the practice squad on Dec. 13, 2016.
- Signed by the Titans as an unrestricted free agent on April 11, 2018.

SEASON RECAPS:

2017 (13/0 - Baltimore): Saw action in 13 games as a reserve wide receiver and hauled in 19 receptions for 173 yards with a touchdown. Carried the ball five times for 42 yards. Returned 27 punts for 291 yards (10.8 avg.) with a touchdown and six kickoffs for 159 yards (26.5 avg.). Was inactive for three games.

- Against Pittsburgh (10/1), snared a season-high four receptions for 25 yards.
- Against Chicago (10/15), returned five punts for 132 yards with a touchdown. Tied the game at 24-24 with a 77-yard punt return for a touchdown late in the fourth quarter.
- At Minnesota (10/22), collected three receptions for 31 yards.
- Against Indianapolis (12/23), hauled in two passes for 21 yards with a touchdown. Grabbed a six-yard touchdown catch from Joe Flacco in the second quarter.
- Against Cincinnati (12/31), registered three catches for a season-best 36 yards, including three first-down-gaining receptions.

2016 (3/0 - Baltimore): Was not on the roster for the first eight weeks of the season before being signed to the Ravens' practice squad on Nov. 7, 2016. Elevated to the 53-man roster for Baltimore's final three games and gained 72 yards on three carries (24.0 avg.) and 63 yards on five punt returns (12.6 avg.).

- Against Philadelphia (12/18), playing in his first game since October 2015, rushed for a career-long 39-yard gain and handled all punt return duties in the 27-26 victory.
- At Pittsburgh (12/25), posted a 23-yard run from scrimmage and returned

two punts for 25 yards (12.5 avg.).

2015 (4/0 - Baltimore): Played in four contests as a reserve wide receiver and tallied five receptions for 35 yards and two rushes for 17 yards with a touchdown. Also returned three kickoffs for 79 yards (26.3 avg.) and three punts for 49 yards (16.3 avg.). Was placed on injured reserve with back injury on Oct. 3.

- Against Cincinnati (9/27), produced 11 receiving yards on two receptions, eight rushing yards on a carry, a 26-yard kickoff return and a pair of punt returns for 35 yards.
- At Pittsburgh (10/1), scored a touchdown on a nine-yard run in the 23-20 come-from-behind, overtime victory. Gained 63 all-purpose yards before leaving the game in the fourth quarter with a back injury.

2014 (4/0, 2/0 - Baltimore): Appeared in four games as a rookie and caught seven passes for 102 yards with a touchdown. Returned two punts for 17 yards. Was inactive for 12 games, including six games (Weeks 9-14) because of a thigh injury. Played in both postseason games and posted four receptions for 39 yards.

- At Tampa Bay (10/12), played in his first NFL game and recorded his first career reception, a 19-yard touchdown. Finished the game with two receptions for 28 yards in the 48-17 victory.
- At Cincinnati (10/26), tied for the team lead with a career-high three receptions for 40 yards and recorded two punt returns for 17 yards, before leaving the game with a thigh injury.
- At New England (1/10), recorded his first-career postseason catch and completed the game with four receptions for 39 yards in the Divisional Playoff game.

COLLEGE:

- Finished his Wake Forest career ranked first in receptions (229), third in receiving yards (2,506) and eighth in receiving touchdowns (14) in school history. Tallied 35 kickoff returns for 828 yards (23.7 avg.) and 26 punt returns for 156 yards (6.0 avg.) and one touchdown. Completed six of seven passes for 174 yards and four touchdowns, adding 51 rushes for 238 yards and two touchdowns.
- As a senior (2013), started all eight games he played and earned secondteam All-ACC honors while leading the team with 67 catches for 803 receiving yards and six touchdowns. Missed the final four games with a shoulder injury. Posted a school-record 16 catches against Louisiana-Monroe.
- As a junior (2012), named second-team All-ACC and a two-time ACC Receiver of the Week honoree after finishing with a career-high 79 catches for 763 yards and six touchdowns.
- As a sophomore (2011), played in 12 games with 11 starts and caught 73 passes for a career-high 833 yards and two touchdowns. Earned thirdteam All-ACC honors from Phil Steele.
- As a redshirt freshman (2010), played 12 games with one start and led Wake Forest in kickoff returns (28), kickoff return yards (679) and kickoff return average (24.3).
- Redshirted as a true freshman in 2009.
- Graduated with a degree in communications at Wake Forest.

- Attended River Hill (Clarksville, Md.) High School, where he gained over 6,500 yards and 90 touchdowns during his three-year varsity career. Posted eight career kick return touchdowns.
- Helped the Hawks to consecutive 2A State Championships (2007-08).

- As a senior (2008), earned Washington Post All-Met and Howard County Offensive Player of the Year honors. Rushed for 1,848 yards and 29 touchdowns and caught 17 passes for 266 yards and seven touchdowns. Also posted 71 tackles and seven interceptions as a defensive back.
- Follow Campanaro on Twitter at @MikeCamp_12 and on Instagram at @mikecamp12.
- Born Michael Campanaro on Jan. 25, 1991 in Silver Spring, Md.

			M	ICHAE	L CAN	/IPAN	ARO'S	NFL S	TATIS	TICS				
REGU	LAR SEASON				RECI	EIVING				RUSH	IING			
Year	Team	GP	GS	No	Yds	Avg	Lg	TD	Att	Yds	Avg	Lg	TD	
2014	Baltimore	4	0	7	102	14.6	19t	1	0	0	-	0	0	
2015	Baltimore	4	0	5	35	7.0	11	0	2	17	8.5	9t	1	
2016	Baltimore	3	0	0	0	-	0	0	3	72	24.0	39	0	
2017	Baltimore	13	0	19	173	9.1	18	1	5	42	8.4	19	0	
NFL T	otals	24	0	31	310	10.0	19t	2	10	131	13.1	39	1	
		Р		ETURNS				KIC	KOFF RE	TURNS				
Year	Team	No	FC	Yds	Avg	Lg	TD	No	Yds	Avg	Lg	TD		
2014	Baltimore	2	1	17	8.5	9	0	0	0	-	0	0		
2015	Baltimore	3	3	49	16.3	21	0	3	79	26.3	29	0		
2016	Baltimore	5	3	63	12.6	17	0	0	0	-	0	0		
2017	Baltimore	27	18	291	10.8	77t	1	6	159	26.5	40	0		
NFL T	otals	37	25	420	11.4	77t	1	9	238	26.4	40	0		
PLAY	OFFS				REC	EIVING				RUSH	ING			
Year	Team	GP	GS	No	Yds	Avg	Lg	TD	Att	Yds	Avg	Lg	TD	
2014	Baltimore	2	0	4	39	9.8	16	0	0	0	-	0	0	
NFL T	otals	2	0	4	39	9.8	16	0	0	0	-	0	0	
		Р		ETURNS				KIC	KOFF RE	TURNS				
Year	Team	No	FC	Yds	Avg	Lg	TD	No	Yds	Avg	Lg	TD		
2014	Baltimore	0	11	0	-	0	0	0	0	-	0	0		
NFL T	otals	0	1	0	-	0	0	0	0	-	0	0		

Single-Game Highs

Receptions - 4 vs. Pittsburgh (10/1/17)

Receiving Yards - 40 at Cincinnati (10/26/14)

Long Reception - 19 (Twice, last at Cincinnati 10/26/14)

Receiving Touchdowns - 1 (Twice, last vs. Indianapolis 12/23/17)

Rushing Attempts - 1 (10 Times, last vs. Indianapolis 12/23/17)

Rushing Yards - 39 vs. Philadelphia (12/18/16)

Long Rush - 39 vs. Philadelphia (12/18/16)

Rushing Touchdowns - 1 at Pittsburgh (10/1/15)

Punt Returns - 6 vs. Cincinnati (12/31/17)

Punt Return Yards - 132 vs. Chicago (10/15/17)

Punt Return Long - 77t vs. Chicago (10/15/17)

Punt Return Touchdown - 1 vs. Chicago (10/15/17)

Kickoff Returns - 3 vs. Cincinnati (12/31/17)

Kickoff Return Yards - 73 vs. Cincinnati (12/31/17)

Kickoff Return Long - 40 at Pittsburgh (12/10/17)

Playoff Single-Game Highs

Receptions - 4 at New England (1/10/15) Receiving Yards - 39 at New England (1/10/15) Long Reception - 16 at New England (1/10/15)





PRO: The Titans selected Josh Carraway in the seventh round of the 2017 NFL Draft to add depth to the outside linebacker position. As a rookie, Carraway split time between the active roster and practice squad while appearing in one contest. The 6-foot-3-inch, 242-pounder was a two-time All-Big 12 first-team player that found success rushing the passer at Texas Christian. Carraway led the team in sacks in each of his final two campaigns on campus. He also has a knack for creating turnovers having notched four forced fumbles, three fumble recoveries and an interception for the Horned Frogs.

CAREER HIGHLIGHTS:

 Carraway registered a combined 17 sacks in his final two seasons at Texas Christian and became the first player to lead the Horned Frogs in sacks in consecutive years since former first-round pick Jerry Hughes in 2008-09.

TITANS TIDBITS:

- Carraway is interested in raising more awareness for heart disease. His mother, Valerie Taylor, passed away from the disease when Josh was just seven years old.
- Carraway's father, Glenn, was on the first basketball team at UT San Antonio and he played pro ball briefly in Mexico. Josh grew up playing basketball and is a huge fan of Dallas Mavericks legend Dirk Nowitzki.

CAREER TRANSACTIONS:

- The Flower Mound, Texas, native was selected by the Titans in the seventh round (227th overall) of the 2017 NFL Draft.
- Released by the Titans on Oct. 3, 2017 and signed to the practice squad two days later.
- Signed by the Titans to the active roster from their practice squad on Dec. 9, 2017.

SEASON RECAPS:

2017 (1/0, 0/0): Played in one contest during his rookie campaign. Was inactive for seven games and both postseason contests. Spent eight weeks during the middle of the season on the team's practice squad. Made his NFL debut at Arizona (12/10/17).

 At Arizona (12/10), saw limited action as a reserve on special teams in his first career NFL contest.

COLLEGE:

- During a four-year career at Texas Christian, Carraway played in 43 games and amassed 133 tackles, 19 sacks, 27.5 stops for loss, four fumble recoveries, three forced fumbles, an interception and two passes defensed. He was a two-time All-Big 12 first-team honoree and a 2016 Academic All-Big 12 recipient.
- As a senior (2016), received first team All-Big 12 honors after starting all 13 games and tallying 49 tackles, eight sacks, 11 tackles for loss, five quarterback hurries and a forced fumble. Became the first player to lead the Horned Frogs in sacks in consecutive years since Jerry Hughes (2008-09).
- As a junior (2015), named first team All-Big 12 and second team Associated Press All-Big 12 after starting all 13 games and posting 47 tackles with 11.5 tackles for loss and nine sacks. Also notched three fumble recoveries, two pass breakups and a forced fumble.
- As a redshirt sophomore (2014), appeared in all 13 games, including seven starts and totaled 33 tackles, two sacks, five stops for loss, an interception, a forced fumble and a fumble recovery.
- · As a sophomore (2013), redshirted.

 Graduated in May 2016 with a degree in criminal justice from Texas Christian.

- Attended Marcus (Flower Mound, Texas) High School and was named first team All-District 8-5A and honorable-mention all-state.
- As a senior (2011), played defensive end and totaled 51 tackles, including 13 sacks.
- Follow Carraway on Twitter at @JoshuaCarraway.
- Follow Carraway on Instagram at @joshua_carraway.
- Has two younger sisters, Brittni (21) and Cana (15), and one brother, Jacobi (35).
- In his spare time Carraway enjoys bowling, paintballing and playing XBox (Call of Duty).
- In the future he would like to travel to Hawaii, Japan, London and the United Arab Emirates.
- List of favorites: (movie) "I, Robot"; (TV shows) "The Office" and "Game of Thrones"; (musician or band) Lil Wayne; (childhood sports teams) Dallas Mavericks and Dallas Cowboys; (athlete as a child) Dirk Nowitzki; (food) burgers; and (guilty pleasure) Sour Skittles.
- Born Joshua Silas Carraway on April 13, 1994 in Mesquite, Texas.

2017 Ten	nessee '	Titans	;									Dec 3	Hou				Si	aned	to the	active ro	ster fro	m pra	actice	saua	d on I	Dec. 9	. 2017	7	
Date	Орр	W/L	P/S	Tot Solo Asst	Sk - Yd	s QBP	TFL In	nt - Yds -T	TD PD	FF FR-Y	ds SpT	Dec 10	@ Ari	L	D	0	0	0	0.0	0.0	0	0	0	0		0 (0	
	Oak		IA								•	Dec 17	@ SF	Ĺ	ΙÁ	Ů	-	-	2.0	0	,	•	,	·	-		- 0	·	
Sept 17	@ Jax	W	IA									Dec 24	LAR	Ĺ	IA														
Sept 24	Sea	W	IA									Dec 31	Jax	W															
Oct 1	@ Hou	L	IA									Totals		3-5	1/0	0	0	0	0.0	0.0	0	0	0	0	0	0 (0 0	0	
Oct 8	@ Mia				Relea	sed on Oc	t. 3, 2017	7				Playoffs																	
Oct 16	Ind											Jan 6	@ KC	W	IA														
Oct 22	@ Cle											Jan 13	@ NE	L	IA														
Nov 5	Bal											Totals		2-0	0/0	0	0	0	0.0	0.0	0	0	0	0	0	0 (0 0	0	
Nov 12	Cin																												
Nov 16	@ Pit																												
Nov 26	@ Ind																												

				J	OSH	I CAI	RRA	WA	Y'S I	IFL S	STA	rist	ICS						
REGUI	LAR SEASON			TAC	KLES						INT	ERCE	PTIO	NS		FUN	IBLE:	S	
Year	Team	GP	GS	Tot	Solo	Asst	Sk	Yds	QBP	TFL	No	Yds	Lg	TD	PD	FF	FR	Yds	SpT
2017	Tennessee	1	0	0	0	0	0.0	0.0	0	0	0	0	0	0	0	0	0	0	0
NFL To	otals	1	0	0	0	0	0.0	0.0	0	0	0	0	0	0	0	0	0	0	0
PLAYO	OFFS			TAC	KLES						INT	ERCE	PTIO	NS		FUN	IBLE:	S	
Year	Team	GP	GS	Tot	Solo	Asst	Sk	Yds	QBP	TFL	No	Yds	Lg	TD	PD	FF	FR	Yds	SpT
2017	Tennessee	0	0	0	0	0	0.0	0.0	0	0	0	0	-	0	0	0	0	0	0
NFL To	otals	0	0	0	0	0	0.0	0.0	0	0	0	0	-	0	0	0	0	0	0
Tackle: Sacks	-																		



PRO: The Titans signed Jarell Carter late in the 2018 offseason to bolster the depth and competition at cornerback. The 5-foot-10-inch, 196-pounder was originally signed by the Arizona Cardinals as an undrafted free agent in July 2017 and spent part of his rookie campaign on the team's practice squad.

TITANS TIDBITS:

- Carter attended the National Football Foundation High School Showcase and is the first-known participant to ever make an NFL roster. He joined several of his John Foster Dulles High School teammates at the 2013 event in Houston and the experience landed him a scholarship to Trinity International University (III.).
- Carter, who notched a 3.2 GPA in business with an emphasis on marketing, hopes to own and operate multiple Chick-fil-A franchises after his football career.

CAREER TRANSACTIONS:

- The Houston, Texas, native was originally signed by the Arizona Cardinals as a free agent on July 31, 2017.
- · Waived by the Cardinals on Sept. 2, 2017.
- Signed by the Cardinals to the team's practice squad on Nov. 13, 2017.
- Signed by the Cardinals to a future's contract on Jan. 2, 2018.
- Waived by the Cardinals on May 1, 2018.
- Signed by the Titans as a free agent on June 14, 2018.

SEASON RECAPS:

2017 (0/0 - Arizona): Spent the final seven weeks on the Cardinals' practice squad.

COLLEGE:

- As a senior (2016), started all 11 games and finished second on the team with 66 total tackles. Tied for the team lead with a career-best three interceptions and broke up a team-high 12 passes. Notched a half-sack and a fumble recovery.
- As a junior (2015), started 10 games and finished fifth on the team with 50 tackles. One of three Trojans with two interceptions on the year. Blocked a pair of field goal attempts in back-to-back games and recorded his first career forced fumble in the season finale.
- As a sophomore (2014), started all 10 games in his first season on the defensive side of the ball. Finished seventh on the team with 40 total tackles. Tallied his first career interception.
- As a freshman (2013), appeared in five games as a wide receiver and

made one reception for eight yards.

Graduated from Trinity International with a degree in business.

- Attended John Foster Dulles (Sugar Land, Texas) High School and led the team to the second round of the Texas class 5A state playoffs as a senior.
- Follow Carter on Twitter at @JarellCarter.
- Born Jarell Carter on Aug. 7, 1995 in Houston, Texas.

				ı	JAR	ELL (CAR	TER	'S N	FL S	TAT	ISTI	CS						
REGU	LAR SEASO	N		TAC	KLES	;					INT	ERCE	PTIO	NS		FUN	/IBLE	S	
Year	Team	GP	GS	Tot	Solo	Asst	Sk	Yds	QBP	TFL	No	Yds	Lg	TD	PD	FF	FR	Yds	SpT
2017	Arizona	0	0				P	ractice	e Squa	d									
NFL T	otals	0	0	0	0	0	0.0	0.0	0	0	0	0	0	0	0	0	0	0	0







Captain: 2014, 2015, 2016, 2017



Pro Bowl: 2015, 2016, 2017



Community Man of the Year: 2016 (TEN)

PRO: The Titans used their third-round pick in the 2011 NFL Draft on University of Southern California defensive tackle Jurrell Casey. In his first seven pro seasons, Casey became regarded as one of the top interior defensive linemen in the NFL, a force against both the run and pass. During that timespan, he played in all but two games and tied with Aaron Donald for fourth place among all defensive tackles with 39 total sacks, trailing only Geno Atkins, Gerald McCoy and Ndamukong Suh. Casey finished the 2017 campaign in 10th place in franchise history with 39 career sacks. He was named to the Pro Bowl following the 2015, 2016 and 2017 campaigns, becoming the first Titans defensive player to make three consecutive Pro Bowls since Jevon Kearse from 1999–2001.

CAREER HIGHLIGHTS:

- In 2017, Casey was voted to his third consecutive Pro Bowl after setting a career high with 35 quarterback pressures.
- With six sacks in 2017, Casey became the first player for the team since Ray Childress (1986–1994) to register five or more consecutive seasons with at least five sacks. His six sacks ranked second on the squad, as he reached the mark for the third time in his career.
- In 2016, Casey was voted to his second consecutive Pro Bowl after setting a then-career high with 29 quarterback pressures and adding five sacks.
- In 2015, he was named to the Pro Bowl after tying for the team lead with seven sacks.
- In 2013, Casey was named Associated Press second-team All-Pro after putting together one of the best seasons by a defensive tackle in franchise history. His 10.5 sacks set a career high and made up the second-highest total by a franchise defensive tackle since sacks became an official statistic in 1982, finishing behind only Ray Childress' 13 sacks in 1992. Only Jason Hatcher of the Dallas Cowboys (11) finished with more sacks than Casey among defensive tackles in 2013. Casey's season totals also included a career-high 90 tackles and a career- and team-high 10 quarterback pressures.
- In 2012, he notched 80 tackles to lead the defensive line and added three sacks.
- As a rookie in 2011, Casey recorded 74 tackles, which led the team's defensive linemen, and tied for second on the defense with five tackles for loss.
- Casey totaled nine sacks and 22 tackles for loss during his three seasons at Southern California. In 2010, Casey's junior year, he was named firstteam All-Pac-10.

TITANS TIDBITS:

- A fixture in the community, Casey was voted the 2016 Tennessee Titans Walter Payton Man of the Year, which recognizes players for excellence on and off the field. Casey is a regular at Titans community events and also serves as the spokesperson for United Way of Metropolitan Nashville. Casey and his wife, Ryann, established The Casey Fund, a non-profit dedicated to raising money for established re-entry programs, inner-city youth programs, mentoring and halfway houses. Ryann is a lawyer working in the Nashville Public Defender's Office. More information about The Casey Fund is available through their social media accounts: @caseyfund99 on Facebook and @TheCaseyFund on Twitter and Instagram.
- The Caseys have hosted a Thanksgiving food giveaway for 200 underprivileged families in the Nashville area.
- Casey also hosts a free youth football skills camp for linemen in his hometown of Long Beach, Calif.
- In 2017, he and his wife served as the celebrity co-chairs for Rally on the

Runway, a nonprofit that empowers volunteers across the country to raise awareness and funds for childhood cancer research.

- · Casey has a strong partnership with Project Return Tennessee.
- He was selected to represent the Titans in London in July 2018 to publicize the team's visit in October and to help coach in the youth flag football Summer Bowl.
- When he was younger, family members, friends and teammates called him "Tut-Tut," a nickname he earned from his aunt as a small child because she said he walked like a turtle.
- · Casey has nine brothers and sisters.
- When he was in high school, his older brother, Jurray, was convicted of first-degree murder. Despite the turmoil it caused, Jurrell credits his brother for helping him re-focus on becoming a better football player and student.
- Casey calls his mother, Collette Burns, a cafeteria worker in the Long Beach Unified School District, "the inspiration in my life" for how hard she worked to provide for Jurrell and his siblings.
- Casey and teammate Wesley Woodyard coach a women's flag football team that is comprised of wives and significant others of Titans players.

CAREER TRANSACTIONS:

• The Long Beach, Calif., native was selected by the Titans in the third round (77th overall) of the 2011 NFL Draft.

SEASON RECAPS:

2017 (16/16, 2/2): Selected to his third consecutive Pro Bowl. Started all 16 games at defensive tackle and ranked third on the team with six sacks and 35 quarterback pressures. Posted 72 tackles, seven stops for loss, a pass defensed and a forced fumble. Started his first two career postseason games and finished second on the squad with 14 tackles, a team-best nine quarterback pressures and a pass defensed. Led the team in tackles twice in 2017 (vs. LAR, at KC). Led or tied for the team lead in sacks five times in 2017 (at HOU, at MIA, vs. BAL, at ARZ, vs. JAX). Led or tied for the team lead in quarterback pressures twice in 2017 (at KC, at NE). Played in his 100th career game against Indianapolis (10/16/17). Started his 100th career game against Baltimore (11/5/17).

- Against Seattle (9/24), notched five tackles and three quarterback pressures. Pounced on Russell Wilson for no gain after an aborted snap in the fourth quarter.
- At Houston (10/1), tallied seven tackles, a sack and two quarterback pressures. Forced a Texans' field goal by sacking Deshaun Watson for a three-yard sack on third-and-15 in the second quarter.
- At Miami (10/8), totaled five tackles, a sack and two quarterback pressures. Stonewalled Jay Ajayi for a two-yard loss on a rush off right end in the third quarter. Ended a Dolphins' drive by dropping Jay Cutler for a 14-yard sack in the fourth quarter.
- Against Indianapolis (10/16), started at defensive tackle in his 100th career game and recorded four tackles.
- Against Baltimore (11/5), made his 100th career start at defensive tackle and collected five tackles, including a sack, a stop for loss and two quarterback pressures. Stuffed Alex Collins for a one-yard loss on a rush off left end in the first quarter. Dropped Joe Flacco for a five-yard sack on the final play of the first quarter. Stonewalled Javorius Allen for no gain on a third-and-two rush up the middle in the second quarter. Tackled Collins for no gain on a rush off right tackle in the third stanza.
- Against Houston (12/3), produced six tackles and five quarterback pressures. Teamed with Derrick Morgan to stop Alfred Blue for no gain on a rush off right guard in the second quarter.Combined with Wesley Woodyard to stuff Andre Ellington for a one-yard loss on a rush off left tackle in the second stanza.

 At Arizona (12/10), tallied five tackles, including two sacks and two quarterback pressures. Dropped Blaine Gabbert for a seven-yard sack in the second quarter. Sacked Gabbert for an eight-yard loss late in the fourth quarter.

- At San Francisco (12/17), posted six tackles, including a career-high tying three stops for loss and a pass defensed. Forced the 49ers to settle for a field goal by batting down a pass intended for Kyle Juszczyk at the line of scrimmage in the first quarter. Combined with Kevin Dodd to stuff Carlos Hyde for a three-yard loss on a rush up the middle in the second quarter. Stonewalled Hyde for a one-yard loss on a rush off left guard late in the second stanza.
- Against Los Angeles Rams (12/24), led the team with seven tackles, including a stop for loss, and added three quarterback pressures and a forced fumble. Sliced through the line and forced a Jared Goff fumble that was recovered by Wesley Woodyard and returned four yards for a touchdown with 5:20 left to play in the second quarter.
- Against Jacksonville (12/31), tallied five tackles, a sack and four quarterback pressures. Ended a Jaguars' drive by dropping Blake Bortles for a two-yard sack on third-and-10 in the third quarter. It marked his 39th career sack, putting him past Kyle Vanden Bosch (38.5) for 10th on the franchise's all-time career sack list.
- At Kansas City (1/6), tied for the team lead with eight tackles and added a team-best four quarterback pressures and a pass defensed in his first career postseason game. Ended a Chiefs' drive by stuffing Alex Smith for a one-yard loss on a third-and-one rush in the third quarter. Batted down a pass intended for Tyreek Hill during the Chiefs' final drive in the fourth quarter.
- At New England (1/13), registered six tackles and a team-high five quarterback pressures.
- 2016 (15/15): Named to the Pro Bowl. Started 15 games at defensive tackle and ranked third on the team with five sacks and a career-best 29 quarterback pressures. Collected 51 tackles, five passes defensed and three stops for loss. Was inactive for one contest. Led or tied for the team lead in sacks three times (at MIA, vs. CLE, vs. HOU). Led the team in quarterback pressures twice (vs. MIN, vs. JAX). Tied for the team lead in passes defensed once (at JAX). Posted a career-high six quarterback pressures against Jacksonville (10/27/16).
- Against Minnesota (9/11), collected six tackles, including two stops for loss and tied a career-high with four quarterback pressures. Stonewalled Adrian Peterson for a two-yard loss on a rush off right guard in the second quarter.
- At Houston (10/2), recorded three tackles, two quarterback pressures and a pass defensed. Knocked down a pass intended for DeAndre Hopkins in the fourth quarter.
- At Miami (10/9), registered three tackles, including two sacks. Dropped Ryan Tannehill for a nine-yard sack late in the first half. Halted a Dolphins' drive by sacking Tannehill for a five-yard loss on third-and-10 in the final stanza.
- Against Cleveland (10/16), notched three tackles, including a sack, three quarterback pressures and a pass defensed. Halted a Browns' drive by sacking Cody Kessler for a 10-yard loss on third-and-five early in the second quarter. Batted down a pass intended for Ricardo Louis at the line of scrimmage in the third quarter.
- Against Jacksonville (10/27), posted two tackles with a team-best and career-high six quarterback pressures.
- At San Diego (11/6), tallied a season-high eight tackles and a quarterback pressure.
- Against Green Bay (11/13), notched two tackles. Stuffed Aaron Rodgers for no gain on a third-and-one quarterback sneak in the third quarter.
- Against Denver (12/11), was inactive for only the second time in his career.
- Against Houston (1/1), registered four tackles, two sacks, three quarterback pressures and a pass defensed. Batted down a pass intended for DeAndre Hopkins in the second quarter. Dropped Brock Osweiler for an eight-yard sack in the second quarter. Collected his second sack of the afternoon by bringing down Osweiler for a six-yard loss on the final drive of the game.

2015 (16/16): Named to the Pro Bowl after starting all 16 games at defensive tackle and tying for the team lead with seven sacks. Ranked second on the team with 11 tackles for loss and a career-high 28 quarterback pressures. Registered a career-best five passes defensed. Tied for the team lead in tackles once in 2015 (at NYJ). Led or tied for the team lead in sacks five times in 2015 (vs. IND, vs. BUF, at JAX, vs. JAX, at NE). Led or tied for the team lead in quarterback pressures seven times in

2015 (vs. IND, vs. MIA, vs. ATL, vs. HOU, vs. JAX, at NYJ, vs. HOU). Led or tied for the team lead in tackles for loss four times in 2015 (at TB, vs. IND, at NYJ, vs. HOU). Led or tied for the team lead in passes defensed twice in 2015 (vs. ATL, at NO).

- At Tampa Bay (9/13), collected six tackles, including a sack, three tackles for loss and two quarterback pressures. Burst through the line and stopped Doug Martin for a two-yard loss on a rush off right guard in the first quarter. Dropped Jameis Winston for an eight-yard sack in the third quarter.
- Against Indianapolis (9/27), totaled three tackles, including a sack, a team-best four quarterback pressures and a tackle for loss. Dropped Frank Gore for a one-yard loss on a rush up the middle in the first quarter. Sacked Andrew Luck for a five-yard sack in the fourth quarter.
- Against Buffalo (10/11), posted eight tackles, including 1.5 sacks, a tackle
 for loss and a quarterback pressure. Ended a Bills' drive by sacking Tyrod
 Taylor for a three-yard sack on third-and-five in the second quarter. Halted
 a Bills' drive by teamming with Derrick Morgan to drop Tyrod Taylor for a
 five-yard sack on third-and-10 in the second quarter. Stuffed Boom Herron
 for no gain on a rush up the middle in the second quarter.
- At Houston (11/1), registered six tackles, including a half sack and three quarterback pressures. Combined with Zach Brown to sack Brian Hoyer for a six-yard loss in the fourth quarter.
- At Jacksonville (11/19), collected five tackles, a sack, two quarterback pressures and a stop for loss. Dropped Blake Bortles for a four-yard sack early in the fourth quarter.
- Against Jacksonville (12/6), posted four tackles, a sack and two quarterback pressures. Halted a Jaguars' drive by sacking Blake Bortles for a nine-yard loss on third-and-six in the second quarter.
- At N.Y. Jets (12/13), tied for the team lead with eight tackles, two quarterback pressures and a stop for loss. Stuffed Stevan Ridley for a one-yard loss on a rush off left tackle in the second quarter.
- At New England (12/20), tallied four tackles, including a sack and a stop for loss. Ended a Patriots' drive by dropping Tom Brady for a seven-yard sack on third-and-15 late in the first quarter. Stonewalled Joey losefa for a one-yard loss on a rush off right guard in the second quarter.
- 2014 (16/16): Started all 16 games at defensive tackle and tied for the team lead with a career-high 27 quarterback pressures and a career-best 13 tackles for loss. Led all Titans defensive linemen and ranked fourth on the team with 86 tackles. Finished second on the team with five sacks. Tied for the team lead in tackles once in 2014 (vs. PIT). Led or tied for the team lead in sacks three times in 2014 (vs. DAL, vs. JAX, at PHI). Led or tied for the team lead in quarterback pressures seven times in 2014 (at KC, at CIN, at IND, vs. HOU, vs. NYG, at JAX, vs. IND). Tied for the team lead in passes defensed once in 2014 (vs. NYJ). Named AFC Defensive Player of the Week after totaling eight tackles, two sacks, two stops for loss and a quarterback pressure against Jacksonville (10/12/14). Was voted a team captain for the 2014 season by his teammates.
- At Kansas City (9/7), started at defensive tackle and collected four tackles, including a stop for loss and tied for the team lead with a careerhigh four quarterback pressures. Stonewalled Jamaal Charles for no gain on a rush off left end in the third quarter.
- Against Dallas (9/14), started at defensive tackle and notched three tackles, including two sacks. Halted a Cowboys' drive by sacking Tony Romo for a 12-yard loss on third-and-15 in the first quarter. Dropped Romo for an eight-yard sack later in the opening stanza.
- Against Jacksonville (10/12), started at defensive tackle and was named AFC Defensive Player of the Week after totaling eight tackles, two sacks, two stops for loss and a quarterback pressure. Ended a Jaguars' drive by sacking Blake Bortles for a four-yard loss on third-and-seven in the second quarter. Dropped Bortles for a nine-yard sack late in the second quarter. Stuffed Denard Robinson for a three-yard loss on a short pass early in the fourth quarter.
- Against Houston (10/26), started at defensive tackle and posted seven tackles and a team-high four quarterback pressures.
- Against Pittsburgh (11/17), started at defensive tackle and tied for the team lead with nine tackles, including a stop for loss and a quarterback pressure. Stuffed Le'Veon Bell for no gain on a rush off right tackle in the first stanza. Tackled Bell for a one-yard loss on a carry off right guard in the first quarter. Stonewalled Bell for no gain on a rush off right guard in the opening quarter.
- At Philadelphia (11/23), started at defensive tackle and amassed six tackles, including a sack, two stops for loss and a quarterback pressure.
 Dropped Mark Sanchez for a seven-yard sack in the first quarter.
 Stonewalled LeSean McCoy for a two-yard loss on a rush off right end in the first quarter.

- At Houston (11/30), started at defensive tackle and notched seven tackles, including a team-best three stops for loss. Teamed with Coty Sensabaugh to stop Alfred Blue for no gain on a rush up the middle in the first quarter. Stuffed Arian Foster for a one-yard loss on a rush off left tackle in the third quarter. Halted a Texans' drive by stopping Foster for no gain on a third-and-five rush in the third quarter. Stonewalled Blue for a one-yard loss on a rush off left guard in the final stanza.
- Against N.Y. Giants (12/7), started at defensive tackle and totaled four tackles, including a team-high four quarterback pressures and a stop for loss. Teamed with Avery Williamson to stonewall Andre Williams for a three-yard loss on a rush off left tackle in the second quarter.
- Against N.Y. Jets (12/14), started at defensive tackle and collected five tackles, including a team-high two stops for loss, two quarterback pressures and a pass defensed. Stuffed Chris Johnson for a three-yard loss on a rush off left end on the Titans' first defensive snap. Pressured Geno Smith in the end zone in the second quarter, forcing an intentional grounding which resulted in a safety and a 5-0 Titans lead. Batted down a pass intended for Eric Decker in the third quarter. Stuffed John Conner for no gain on a rush up the middle in the fourth quarter.

2013 (15/14): Played in 15 games with 14 starts at defensive tackle. Named second-team Associated Press All-Pro and selected to the PFWA All-AFC team. Led the team and finished tied for second among all NFL defensive tackles with a career-best 10.5 sacks. Became only the seventh NFL 4-3 defensive tackle or 3-4 nose tackle in the past 10 seasons (2004-present) to tally 10 sacks in a season. Led the squad with 10 quarterback pressures. Posted a career-high 90 tackles, three stops for loss, three passes defensed, a forced fumble and a fumble recovery. Was inactive for the regular season finale, the first game he missed in his first three NFL seasons. Registered a career-high two sacks at Pittsburgh (9/8/13), at St. Louis (11/3/13) and at Indianapolis (12/1/13). Tied for the team lead in tackles twice in 2013 (at IND, vs. ARI). Led or tied for the team lead in sacks six times in 2013 (at PIT, vs. SF, at STL, vs. JAX, at IND, vs. ARI).

- At Pittsburgh (9/8), tallied four tackles, including a career-best two sacks.
 Dropped Ben Roethlisberger for a six-yard sack in the first quarter. Ended a Steelers' drive by sacking Roethlisberger for an eight-yard loss late in the fourth quarter.
- Against N.Y. Jets (9/29), posted five tackles, including a sack and a quarterback pressure. Dropped Geno Smith for a one-yard sack in the second quarter.
- Against San Francisco (10/20), notched four tackles and led the team with two quarterback pressures and a sack. Sacked Colin Kaepernick for a two-yard loss early in the fourth quarter.
- At St. Louis (11/3), set a career-high with 10 tackles and tied a career-high with two sacks and a forced fumble. Dropped Kellen Clemens for a two-yard sack in the first quarter. Strip-sacked Clemens on third-and-seven and the loose ball was recovered by Derrick Morgan at the Rams' 19-yard line in the fourth quarter.
- Against Jacksonville (11/10), notched eight tackles, a sack and a stop for loss. Stonewalled Maurice Jones-Drew for no gain on a rush up the middle in the first stanza. On back-to-back plays in the second quarter stuffed Jones-Drew for a five-yard loss on a rush off left tackle and sacked Chad Henne for an eight-yard loss on third-and-eight.
- At Oakland (11/24), sealed the victory by recovering a Rod Streater fumble that was forced by Blidi Wreh-Wilson on the final lateral play.
- At Indianapolis (12/1), tied for the team lead with nine tackles, including two sacks, and added a tackle for loss and two quarterback pressures.
 Sacked Andrew Luck for a six-yard loss in the second quarter. Dropped Luck for a 10-yard sack on a rush up the middle in the third quarter. Sniffed out a reverse and nailed Darrius Heyward-Bey for an 11-yard loss late in the third quarter.
- Against Arizona (12/15), tied for the team lead with 10 tackles, including 1.5 sacks, and added a tackle for loss and a quarterback pressure.
 Dropped Carson Palmer for a seven-yard sack with a rush up the middle in the second quarter. Teamed with Bernard Pollard to sack Palmer for a nine-yard sack on the final play of the first half. Stuffed Rashard Mendenhall for a two-yard loss on a rush off right guard in overtime.
- Against Houston (12/29), was inactive for the first time in his career with an injury.

2012 (16/16): Started all 16 games at defensive tackle and led all Titans defensive linemen with a career-best 80 tackles. Also posted a career-high three sacks, six tackles for loss, three quarterback pressures and two forced fumbles. Led the team in tackles once (vs. HST). Tied for the

team lead in sacks once (vs. CHI). Tied for the team lead in quarterback pressures once (vs. JAX).

- Against Detroit (9/23), posted a career-high nine tackles, including a stop for loss. Ended the game and secured the win by stuffing Shaun Hill for a one-yard loss on a fourth-and-one rush at the Titans' seven-yard line in overtime.
- At Houston (9/30), recorded six tackles, including a career-best two stops for loss. Teamed with Derrick Morgan to stop Arian Foster for a one-yard loss on a third-and-one rush off right guard in the first quarter. Combined with Akeem Ayers to stonewall Foster for no gain on a third-and-one rush off left tackle in the opening stanza. Tracked down Ben Tate for a six-yard loss on a screen pass in the second quarter. Stuffed Foster for a three-yard loss on a rush up the middle in the second quarter.
- At Minnesota (10/7), totaled four tackles, including a stop for loss. Combined with Colin McCarthy to stop Adrian Peterson for no gain on a rush off left tackle in the third quarter.
- Against Pittsburgh (10/11), posted three tackles, including a stop for loss before leaving the game in the second quarter with an injury. Stuffed Rashard Mendenhall for a four-yard loss on a rush up the middle in the first quarter.
- At Chicago (11/4), notched five tackles, including a sack and a forced fumble. Strip-sacked Jay Cutler and the fumble was recovered by Zach Brown in the second guarter.
- At Jacksonville (11/25), collected seven tackles, including a sack. Ended
 a Jaguars' drive by dropping Chad Henne for a 10-yard sack on a thirdand-17 in the first quarter. Stuffed Rashad Jennings for no gain on a rush
 up the middle in the fourth quarter.
- Against Houston (12/2), led the team with eight tackles and forced a fumble.
- Against Jacksonville (12/30), recorded five tackles, including a sack, a stop for loss and two quarterback pressures. Teamed with Zach Brown to stuff Keith Toston for no gain on a rush off left guard in the first quarter. Stonewalled Toston for a two-yard loss on a third-and-one rush early in the third quarter. Sacked Chad Henne for a six-yard loss in the fourth quarter.

2011 (16/15): As a rookie, played in all 16 games with 15 starts at defensive tackle and led all defensive linemen on the team with 74 tackles. Tied for second on the squad with five tackles for loss. Added 2.5 sacks, nine quarterback pressures, one pass defensed, one forced fumble and a fumble recovery. Led the team in sacks twice in 2011 (at PIT, at HST). Tied for the team lead in quarterback pressures twice in 2011 (at CLE, at HST).

- At Jacksonville (9/11), made his first career NFL start at defensive tackle and posted six tackles.
- At Cleveland (10/2), collected seven tackles and tied a team-high two quarterback pressures.
- At Pittsburgh (10/9), registered six tackles, including his first career sack. Sacked Ben Roethlisberger for a four-yard loss in the third stanza.
- At Carolina (11/13), tallied five tackles, a stop for loss and a quarterback pressure. Stuffed Jonathan Stewart for a five-yard loss on a rush off left end in the second quarter.
- Against Tampa Bay (11/27), posted four tackles, a forced fumble and fumble recovery. Stripped LeGarrette Blount of the ball and recovered it at the Buccaneers' 29-yard line in the third quarter.
- Against New Orleans (12/11), recorded five tackles, a pass defensed and quarterback pressure. Ended a Saints' drive and got the Titans' offense the ball back for the final drive by breaking up a pass in the flat that was intended for Chris Ivory on third-and-seven late in the fourth quarter.
- At Indianapolis (12/18), tallied six tackles, including a stop for loss.
 Stuffed Donald Brown for a four-yard loss on a rush up the middle in the fourth quarter.
- Against Jacksonville (12/24), totaled three tackles, including a stop for loss. Stopped Maurice Jones-Drew for a one-yard loss on a rush off right tackle in the third quarter.
- At Houston (1/1), collected five tackles, a team-best one-and-a-half sacks, a stop for loss and three quarterback pressures. Teamed with Derrick Morgan to drop T.J. Yates for a five-yard sack on the Texans' first play from scrimmage. Stuffed Ben Tate for a two-yard loss on a rush up the middle in the second quarter. Combined with William Hayes to stonewall Tate for a one-yard loss on a rush off right tackle in the fourth quarter.

COLLEGE:

• In three seasons at the University of Southern California, Casey started 26 of 38 games on the defensive line (24 at right defensive tackle and two at nose tackle). He recorded 138 tackles, nine sacks, 22 tackles for loss,

three quarterback pressures, four fumble recoveries, three forced fumbles, an interception and three passes defensed.

- As a junior (2010), started all 13 games for the second consecutive season and had 67 tackles, a team-best 11 tackles for loss, a team-leading 4.5 sacks, one interception, one fumble recovery and two passes defensed.
 Named 2010 SI.com All-American honorable mention, All-Pac-10 first team, ESPN.com All-Pac-10 first team, Scout.com All-Pac-10 first team and Phil Steele All-Pac-10 first team. Also was named USC's team MVP and USC's Defensive Lineman of the Year.
- As a sophomore (2009), started all 13 games (two games at nose tackle and 11 games at defensive tackle) and registered 59 tackles, nine tackles for loss, 4.5 sacks, a team-best three fumble recoveries, two forced fumbles and a pass deflection. Honors included second-team CollegeFootballNews. com Sophomore All-American, All-Pac-10 honorable mention, Phil Steele's All-Pac-10 first team and USC Co-Defensive Lineman of the Year Award.
- As a freshman (2008), played in 12 games and registered 12 tackles, two tackles for loss and one forced fumble. Named USC's Service Team Defensive Player of the Year.
- · Majored in sociology.

- Married to Ryann Gray, and the couple resides in Nashville.
- As a senior defensive tackle at Long Beach (Calif.) Polytechnic High School, tallied 134 tackles, seven sacks and two fumble recoveries, helping Jackrabbits win the CIF Pac-5 Division title. Also played offensive guard. Honors included All-Moore League Defensive MVP, All-CIF Pac-5 Division Co-Defensive MVP, Long Beach Press-Telegram Dream Team MVP and second-team EA Sports All-American.
- As a junior, registered 104 tackles,10 sacks and six fumble recoveries, earning first-team All-CIF Pac-5 Division honors.

- List of favorites: (movie) "The Wood"; (TV show) "The Simpsons"; (actor) Denzel Washington; (music artist) Lil Twist; (school subject) math; (car) Cadillac Escalade; (video game) NBA 2K; (food) pizza; (restaurant) Red Lobster; and (sports team as a child) Philadelphia Eagles.
- Follow Casey on Twitter at @jurrellc.
- Follow Casey on Instagram at @tattedmonster99.
- Born Jurrell Jule Casey on Dec. 5, 1989 in Long Beach, Calif.

									JU	R	₹E	L	_ C	A	SE'	y's g/	ME	-E	Y- (GA	M											
2011 Ten	nessee '	Titans														2013 Te	nnessee 1	itans	6													
Date	Opp	W/L	P/S	Tot So	lo Ass	SI	- Yds	QBP	TFL	Int - Y	ds -T	D PD	FF	FR - Y	ds Sp	□ Date	Opp	W/L	P/S	Tot S	olo Ass	t Sk	- Yds	QBP	TFL	Int - Y	ds -T	íD P	D FI	F FR-	Yds S	SpT
Sept 11	@ Jax	L	S	6	3 3	0.0	0.0	0	0	0	0	0 0	0 (0	0	Sept 8	@ Pit	W	S	4	2	2 2.0	14.0	1	0	0	0	0	0 (0 0	0	0
Sept 18	Bal	W	S	3	1 2	2 0.0	0.0	1	0	0	0	0 0	0 (0	0	Sept 15	@ Hou	L	S	6	4	2 0.0	0.0	0	0	0	0	0	1 (0 0	0	0
Sept 25	Den	W	S	3	2 '	0.0	0.0	0	0	0	0	0 0	0 (0	0	Sept 22	SD	W	S	4	3	1 0.0	0.0	1	0	0	0	0	1 (0 0	0	0
Oct 2	@ Cle	W	S	7	6	0.0	0.0	2	0	0	0	0 0	0 (0	0	Sept 29	NYJ	W	S	5	4	1 1.0	1.0	1	0	0	0	0	0 (0 0	0	0
Oct 9	@ Pit	L	S	6	3 3	3 1.0	4.0	0	0	0	0	0 0	0 (0	0	Oct 6	KC	L	S	4	3	1 0.0	0.0	0	0	0	0	0	0 (0 0	0	0
Oct 23	Hou	L	S	5	3 2	0.0	0.0	0	1	0	0	0 0	0 (0	0	Oct 13	@ Sea	L	р	7	3	4 0.0	0.0	0	0	0	0	0	0 (0 0	0	0
Oct 30	Ind	W	S	5	4	0.0	0.0	1	0	0	0	0 0	0 (0	0	Oct 20	SF	L	S	4	3	1 1.0	2.0	2	0	0	0	0	0 (0 0	0	0
Nov 6	Cin	L	S	3	1 2	2 0.0	0.0	0	0	0	0	0 0	0 (0	0	Nov 3	@ StL	W	S	10	5	5 2.0	7.0	1	0	0	0	0	0 '	1 0	0	0
Nov 13	@ Car	W	S	5	2 3	0.0	0.0	1	1	0	0	0 0	0 (0	0	Nov 10	Jax	L	S	8	6	2 1.0	8.0	0	1	0	0	0	0 (0 0	0	0
Nov 20	@ Atl	L	р	3	1 2	2 0.0	0.0	0	0	0	0	0 (0 (0	0	Nov 14	Ind	L	S	4	2	2 0.0	0.0	1	0	0	0	0	1 (0 0	0	0
Nov 27	TB	W	Ś	4	3	0.0	0.0	0	0	0	0	0 0) 1	1	0	Nov 24	@ Oak	W	S	7	0	7 0.0	0.0	0	0	0	0	0	0 (0 1	0	0
Dec 4	@ Buf	W	S	5	4	0.0	0.0	0	0	0	0	0 (0 (0	0	Dec 1	@ Ind	L	S	9	6	3 2.0	17.0	2	1	0	0	0	0 (0 0	0	0
Dec 11	NO	L	S	5	0 5	0.0	0.0	1	0	0	0	0 1	0	0	0	Dec 8	@ Den	L	S	2	1	1 0.0	0.0	0	0	0	0	0	0 (0 0	0	0
Dec 18	@ Ind	L	S	6	3 3	0.0	0.0	0	1	0	0	0 0	0 (0	0	Dec 15	Ari	L	S	10	6	4 1.5	11.5	1	1	0	0	0	0 (0 0	0	0
Dec 24	Jax	W	S	3	1 2	2 0.0	0.0	0	1	0	0	0 0	0 (0	0	Dec 22	@ Jax	W	S	6	1	5 0.0	0.0	0	0	0	0	0	0 (0 0	0	0
Jan 1	@ Hou	W	S	5	4	1.5	11.5	3	1	0	0	0 0	0 (0	0	Dec 29	Hou	W	IA													
Totals		9-7	16/15	74	41 33	2.5	15.5	9	5	0	0	0 1	1	1	0	Totals		7-9	15/14	90	49 4	1 10.5	60.5	10	3	0	0	0	3 ′	1 1	0	0
2012 Ten	inessee '	Titans														2014 Te	nnessee T	itans	:													
Date	Орр	W/L		Tot So	lo Ass	SI	- Yds	QBP	TFL	Int - Y	ds -T	D PD	FF	FR - \	ds Sp		Орр			Tot S	olo Ass	t Sk	- Yds	QBP	TFL	Int - Y	/ds -1	ID P	D FI	F FR	Yds S	SnT
Sept 9	NE	1	S	2	2 (0		0	0	0 () ()	0	0		@ KC	W	S	4		2 0.0	0.0	4	1	0	0	0	0 (0 0	0	0
Sept 16	@ SD	Ĺ	S	2	2 (0	0	0	0	0 () ()	0	0		Dal	ï	S	3	2	1 2.0	20.0	0	0	0	0	0	0 (0 0	0	0
Sept 23	Det	W	S	9	5			0	1	0	0	0 (0	0		@ Cin	ī	S	7	4		0.0	1	0	0	0	0	0 (0 0	0	0
Sept 30	@ Hou	ï	S	6	2 4			0	2	0	0	0 0) ()	0	0		@ Ind	ī	S	4	3		0.0	3	0	0	0	0	0 (0 0	0	0
Oct 7	@ Min	ī	S																												-	0
				4	2 2	0.0	0.0	0	1	0	0	0 () ()	0	0	Oct 5	Cle	Ĺ	S	2	1	1 0.0	0.0	1	0	0	0	0	0 (0	0	-
Oct 11	Pit	W	S	4 3	2 .	0.0		0	1	0	0	0 () ()	0	0		Cle Jax	L		2	1	1 0.0		1	0	0	0	0	0 (0 0	0	0
Oct 11 Oct 21	Pit @ Buf	W				0.0	0.0	0 0 0	1 1 0	0 0 0	0 0 0	0 (0 () 0) 0) 0	0 0	•	Oct 12		L W L	S	2 8 7	1	0.0 0.0 2 2.0	0.0	1 1 1	0 2 0	0 0	0	0 0 0	0 (0 0	0	0
			S	3	2	0.0	0.0	•	1 1 0 0	0 0 0 0	0 0 0	0 (0 (0 (0 () 0) 0) 0	0 0 0	0	Oct 12 Oct 19	Jax	W L L	S S	2 8 7 7	1 6	0.0 0.0 2 2.0	0.0 13.0	1 1 1 4	0 2 0 0	0 0 0 0	0 0 0 0	0 0 0	0 (0 0 0 0 0 0 0 0	0 0 0	•
Oct 21	@ Buf		S S	3	2 0	0.0 3 0.0 3 0.0	0.0 0.0 0.0 0.0	0	1 1 0 0	0 0 0 0	0 0 0 0	0 (0 (0 (0 (0 0 0 0 0 0 1	0 0 0 0	0	Oct 12 Oct 19 Oct 26	Jax @ Was	W L L	S S	2 8 7 7 6	1 6 4	1 0.0 2 2.0 3 0.0	0.0 13.0 0.0	1 1 1 4	0 2 0 0	0 0 0 0 0	0 0 0 0 0	0 0 0 0	0 (0 (0 (0 (0 (0 (0 (0 (0 (0 (0 (0 (0 (0	0 0 0 0 0 0 0 0 0 0	0 0 0 0	0
Oct 21 Oct 28	@ Buf Ind	W	S S S	3 3 5	2 3	0.0 3 0.0 3 0.0 3 1.0	0.0 0.0 0.0 0.0 15.0	0	1 1 0 0 0	0 0 0 0 0	0 0 0 0 0	0 (0 (0 (0 (0 0 0 0 0 0 1 0	0 0 0 0	0 0	Oct 12 Oct 19 Oct 26 Nov 9	Jax @ Was Hou	W L L L	S S S	2 8 7 7 6	1 6 4	1 0.0 2 2.0 3 0.0 1 0.0 1 0.0	0.0 13.0 0.0 0.0	1 1 1 4 1	0 2 0 0 0	0 0 0 0 0 0	0 0 0 0 0 0	0 0 0 0 0	0 (0 (0 (0 (0 (0 0 0 0 0 0 0 0 0 0	0 0 0 0	0
Oct 21 Oct 28 Nov 4	@ Buf Ind Chi	W L L	S S S	3 3 5	2 0 2 2 2	0.0 3 0.0 3 0.0 3 1.0 3 0.0	0.0 0.0 0.0 0.0 0.0 15.0 0.0	0	1 1 0 0 0 0	0 0 0 0 0	0 0 0 0 0	0 (0 (0 (0 (0 () 0) 0) 0) 0) 1) 0	0 0 0 0 0	0 0 0	Oct 12 Oct 19 Oct 26 Nov 9 Nov 17	Jax @ Was Hou @ Bal Pit		S S S S S	2 8 7 7 6 9	1 6 4 6 5	1 0.0 2 2.0 3 0.0 1 0.0 1 0.0 3 0.0	0.0 13.0 0.0 0.0 0.0	1 1 1 4 1 1	0 2 0 0 0 1 2	0 0 0 0 0 0 0 0	0 0 0 0 0 0 0 0	0 0 0 0 0 0	0 (0 0 (0 0 (0 0 (0 0 (0	0 0 0 0 0 0 0 0 0 0 0 0	0 0 0 0 0	0 0
Oct 21 Oct 28 Nov 4 Nov 11 Nov 25	@ Buf Ind Chi @ Mia @ Jax	W L L	\$ \$ \$ \$ \$	3 3 5	2 0 2 2 1	0.0 0.0 0.0 0.0 1.0 1.0	0.0 0.0 0.0 0.0 0.0 0.0 0.0 0.0 0.0 0.0	0 0 0 1	1 1 0 0 0 0 0	0 0 0 0 0	0 0 0 0 0 0	0 (0 0 (0 0 (0 0 (0 0 (0	0 0 0 0 0 0 0 0 0 0 0 0 0 0 0 0 0 0 0	0 0 0 0 0 0	0 0 0 0 0 0 0 0 0	Oct 12 Oct 19 Oct 26 Nov 9 Nov 17 Nov 23	Jax @ Was Hou @ Bal Pit @ Phi		S S S S S S	2 8 7 7 6 9 6	1 6 4 6 5 6 4	1 0.0 2 2.0 3 0.0 1 0.0 1 0.0 3 0.0	0.0 13.0 0.0 0.0 0.0 0.0 7.0	1 1 4 1 1 1	0 2 0 0 0 1 2	0 0 0 0 0 0 0 0 0	0 0 0 0 0	0 0 0 0 0 0	0 (0 0 (0 0 (0 0 (0 0 (0 0 (0	0 0 0 0 0 0 0 0 0 0 0 0 0 0	0 0 0 0 0	0 0 0 0
Oct 21 Oct 28 Nov 4 Nov 11	@ Buf Ind Chi @ Mia	W L L	\$ \$ \$ \$ \$	3 3 5 5 4 7	2 3 2 3 2 3 1 3	0.0 0.0 0.0 0.0 0.0 0.0 1.0 1.0	0.0 0.0 0.0 0.0 0.0 15.0 0.0 0.0 10.0 0.0	0 0 0 1	1 1 0 0 0 0 0 0	0 0 0 0 0 0	0 0 0 0 0 0 0	0 (0 0 (0 0 (0 0 (0 0 (0 0 (0	0 0 0 0 0 0 0 0 0 0 0 0 0 0 0 0 0 0 0	0 0 0 0 0 0	0 0 0 0 0 0 0 0 0 0 0 0 0 0 0 0 0 0 0 0	Oct 12 Oct 19 Oct 26 Nov 9 Nov 17 Nov 23 Nov 30	Jax @ Was Hou @ Bal Pit		S S S S S S S S	2 8 7 7 6 9 6 7	1 6 4 6 5 6 4	1 0.0 2 2.0 3 0.0 1 0.0 1 0.0 3 0.0 2 1.0 2 0.0	0.0 13.0 0.0 0.0 0.0 0.0	1 1 4 1 1 1 0 4	0 2 0 0 0 1 2 3	0 0 0 0 0 0 0 0 0 0	0 0 0 0 0 0 0 0 0 0	0 0 0 0 0 0 0	0 (0 0 (0 0 (0 0 (0 0 (0 0 (0	0 0 0 0 0 0 0 0 0 0 0 0 0 0 0 0	0 0 0 0 0	0 0 0 0
Oct 21 Oct 28 Nov 4 Nov 11 Nov 25 Dec 2	@ Buf Ind Chi @ Mia @ Jax Hou	W L L W L	S S S S S S S	3 3 5 5 4 7 8	2 0 3 2 3 2 3 1 6 3 8 3 8 3 8 3 8 3 8 3 8 3 8 3 8 3 8 3	0.0 0.0 0.0 0.0 0.0 0.0 1.0 0.0 0	0.0 0.0 0.0 0.0 0.15.0 0.0 0.10.0 0.0 0.0	0 0 0 1 0	1 1 0 0 0 0 0 0 0	0 0 0 0 0 0	0 0 0 0 0 0 0	0 (0 0 (0 0 (0 0 (0 0 (0 0 (0	0 0 0 0 0 0 0 0 0 0 0 0 0 0 0 0 0 0 0	0 0 0 0 0 0	0 0 0 0 0 0 0 0 0 0 0 0 0 0 0 0 0 0 0 0	Oct 12 Oct 19 Oct 26 Nov 9 Nov 17 Nov 23 Nov 30 Dec 7	Jax @ Was Hou @ Bal Pit @ Phi @ Hou		\$ \$ \$ \$ \$ \$ \$ \$ \$ \$ \$ \$ \$	2 8 7 7 6 9 6 7 4 5	1 6 4 6 5 6 4 5	1 0.0 2 2.0 3 0.0 1 0.0 1 0.0 2 1.0 2 0.0 1 0.0	0.0 13.0 0.0 0.0 0.0 0.0 7.0		0 2 0 0 0 1 2 3 1 2	0 0 0 0 0 0 0 0 0 0 0	0 0 0 0 0 0 0 0 0 0 0 0	0 0 0 0 0 0 0 0	0 (0 0 (0 0 (0 0 (0 0 (0 0 (1	0 0 0 0 0 0 0 0 0 0 0 0 0 0 0 0 0 0	0 0 0 0 0 0	0 0 0 0 0
Oct 21 Oct 28 Nov 4 Nov 11 Nov 25 Dec 2 Dec 9	@ Buf Ind Chi @ Mia @ Jax Hou @ Ind NYJ	W L L W L L	S S S S S S S S S	3 3 5 5 4 7 8	2 0 3 2 3 2 3 6 6 3 8 1 3 3 8 1	0.0 0.0 0.0 0.0 0.0 1.0 0.0 0.0	0.0 0.0 0.0 0.0 0.0 0.0 0.0 0.0 0.0 0.0	0 0 0 1 0 0	1 1 0 0 0 0 0 0 0	0 0 0 0 0 0 0	0 0 0 0 0 0 0 0	0 (0 0 (0 0 (0 0 (0 0 (0 0 (0 0 (0	0 0 0 0 0 0 0 0 0 0 0 0 0 0 0 0 0 0 0	0 0 0 0 0 0 0	0 0 0 0 0 0 0 0 0 0 0 0 0 0 0 0 0 0 0 0	Oct 12 Oct 19 Oct 26 Nov 9 Nov 17 Nov 23 Nov 30 Dec 7 Dec 14	Jax @ Was Hou @ Bal Pit @ Phi @ Hou NYG NYJ	- W L L L L L L L L	S S S S S S S S S S S S S S S S S S S	2 8 7 7 6 9 6 7 4 5	1 6 4 6 5 6 4 5 3	1 0.0 2 2.0 3 0.0 1 0.0 1 0.0 3 0.0 2 1.0 2 0.0 1 0.0	0.0 13.0 0.0 0.0 0.0 0.0 7.0 0.0	4	0 2 0 0 0 1 2 3 1 2	0 0 0 0 0 0 0 0 0 0 0 0	0 0 0 0 0 0 0 0 0 0 0 0 0	0 0 0 0 0 0 0 0 0	0 (0 (0 (0 (0 (0 (0 (0 (0 (0 (0 (0 (0 (0	0 0 0 0 0 0 0 0 0 0 0 0 0 0 0 0 0 0 0 0	0 0 0 0 0 0	0 0 0 0 0 0
Oct 21 Oct 28 Nov 4 Nov 11 Nov 25 Dec 2 Dec 9 Dec 17	@ Buf Ind Chi @ Mia @ Jax Hou @ Ind	W L L W L L	555555555555555555555555555555555555555	3 3 5 5 4 7 8 4 7	2	0.0 0.0 0.0 0.0 0.0 0.0 0.0 0.0	0.0 0.0 0.0 0.0 0.0 0.0 0.0 0.0 0.0 0.0	0 0 0 1 0 0 0	1 1 0 0 0 0 0 0 0 0	0 0 0 0 0 0 0	0 0 0 0 0 0 0 0	0 (0 0 (0 0 (0 0 (0 0 (0 0 (0 0 (0 0 (0		-	0 0 0 0 0 0 0 0 0 0 0 0 0 0 0 0 0 0 0 0	Oct 12 Oct 19 Oct 26 Nov 9 Nov 17 Nov 23 Nov 30 Dec 7 Dec 14 Dec 18	Jax @ Was Hou @ Bal Pit @ Phi @ Hou NYG	W L L L L L L L L L L L L L L L L L L L	S S S S S S S S S S S S S S S S S S S	2 8 7 7 6 9 6 7 4 5 4	1 6 4 6 5 6 4 5 3 3	1 0.0 2 2.0 3 0.0 1 0.0 1 0.0 3 0.0 2 1.0 2 0.0 1 0.0	0.0 13.0 0.0 0.0 0.0 0.0 7.0 0.0 0.0	4	0 2 0 0 0 1 2 3 1 2 0	0 0 0 0 0 0 0 0 0 0 0 0 0	0 0 0 0 0 0 0 0 0 0 0 0 0		0 (0 (0 (0 (0 (0 (0 (0 (0 (0 (0 (0 (0 (0	0 0 0 0 0 0 0 0 0 0 0 0 0 0 0 0 0 0 0	0 0 0 0 0 0 0 0 0 0 0 0 0 0 0 0 0 0 0 0	0 0 0 0 0 0
Oct 21 Oct 28 Nov 4 Nov 11 Nov 25 Dec 2 Dec 9 Dec 17 Dec 23	@ Buf Ind Chi @ Mia @ Jax Hou @ Ind NYJ @ GB	W L W L L W L	555555555555555555555555555555555555555	3 3 5 5 4 7 8 4 7 6 5	2 3 3 3 3 3 3 3 3 3 3 3 3 3 3 3 3 3 3 3	0.0 0.0 0.0 0.0 0.0 1.0 0.0 0.0	0.0 0.0 0.0 0.0 0.0 0.0 0.0 0.0	0 0 0 1 0 0 0	1 1 0 0 0 0 0 0 0 0 0	0 0 0 0 0 0 0 0	0 0 0 0 0 0 0 0 0		0	0	0 0 0 0 0 0 0 0 0 0 0 0 0 0 0 0 0 0 0	Oct 12 Oct 19 Oct 26 Nov 9 Nov 17 Nov 23 Nov 30 Dec 7 Dec 14 Dec 28	Jax @ Was Hou @ Bal Pit @ Phi @ Hou NYG NYJ @ Jax Ind		S S S S S S S S S S S S S S S S S S S		1 6 4 6 5 6 4 5 3 3	1 0.0 2 2.0 3 0.0 1 0.0 1 0.0 1 0.0 2 1.0 2 0.0 1 0.0 2 0.0 0 0.0	0.0 13.0 0.0 0.0 0.0 0.0 7.0 0.0 0.0 0.0	4 2 1	0 2 0 0 0 1 2 3 1 2 0	0 0 0 0 0 0 0 0	0 0 0 0 0 0 0 0 0		0 (0 0 (0 0 (0 0 (0 0 (0 0 (0 0 (0 0 (0	0 0 0 0 0 0 0 0 0 0 0 0 0 0 0 0 0 0 0	0 0 0 0 0 0 0 0	0 0 0 0 0 0 0
Oct 21 Oct 28 Nov 4 Nov 11 Nov 25 Dec 2 Dec 9 Dec 17 Dec 23 Dec 30	@ Buf Ind Chi @ Mia @ Jax Hou @ Ind NYJ @ GB	W L W L L W L	555555555555555555555555555555555555555	3 3 5 5 4 7 8 4 7 6 5	2 3 3 3 3 3 3 3 3 3 3 3 3 3 3 3 3 3 3 3	0.0 0.0 0.0 0.0 0.0 1.0 0.0 0.0	0.0 0.0 0.0 0.0 0.0 0.0 0.0 0.0	0 0 0 1 0 0 0 0	0 0 1		•	0 (0	0	0 0 0 0 0 0 0 0 0 0	Oct 12 Oct 19 Oct 26 Nov 9 Nov 17 Nov 23 Nov 30 Dec 7 Dec 14 Dec 28	Jax @ Was Hou @ Bal Pit @ Phi @ Hou NYG NYJ @ Jax Ind		S S S S S S S S S S S S S S S S S S S	3	1 6 4 6 5 6 4 5 3 3 1	1 0.0 2 2.0 3 0.0 1 0.0 1 0.0 1 0.0 2 1.0 2 0.0 1 0.0 2 0.0 0 0.0	0.0 13.0 0.0 0.0 0.0 7.0 0.0 0.0 0.0 0.0	4 2 1 2	0 2 0 0 0 1 2 3 1 2 0 1	•	_	0	0 (0 (0 (0 (0 (0 (0 (0 (0 (0 (0 (0 (0 (0	0 0	_	0 0 0 0 0 0 0

Veterans and Draft Picks Tennessee Titans 2018 Media Guide

GAME-BY-GAME

										JU	R	R	=	L	. (A;	S	ΞY
2015 Ter	nessee'	Titane																
Date	Opp	W/L		Tot 9	Solo /	\cet	S۲	- Yds	ORP	TFL	Int -	Vde	-TD	ΡN	FF	ED.	Yds	SnT
Sept 13	@ TB	W	S	6	3	3	1.0	8.0	2	3	0	0	0	0	0	0	0	0
Sept 20	@ Cle	Ľ	S	5	2	3	0.0	0.0	1	1	0	0	0	0	0	0	0	0
Sept 27	Ind	Ĺ	S	3	2	1	1.0	5.0	4	1	0	0	0	0	0	0	0	0
Oct 11	Buf	Ĺ	S	8	4	4	1.5	5.5	1	1	0	0	0	0	0	0	0	0
Oct 18	Mia	Ĺ	S	6	4	2	0.0	0.0	1	0	0	0	0	1	0	0	0	0
Oct 25	Atl	Ĺ	S	4	2	2	0.0	0.0	3	0	0	0	0	3	0	0	0	0
Nov 1	@ Hou	Ĺ	S	6	4	2	0.5	3.0	3	0	0	0	0	0	0	0	0	0
Nov 8	@ NO	W	S	1	1	0	0.0	0.0	1	0	0	0	0	1	0	0	0	0
Nov 15	Car	L	S	6	2	4	0.0	0.0	1	1	0	0	0	0	0	0	0	0
Nov 19	@ Jax	L	S	5	1	4	1.0	4.0	2	1	0	0	0	0	0	0	0	0
Nov 29	Oak	L	S	6	3	3	0.0	0.0	1	0	0	0	0	0	0	0	0	0
Dec 6	Jax	W	S	4	3	1	1.0	9.0	2	0	0	0	0	0	0	0	0	0
Dec 13	@ NYJ	L	S	8	5	3	0.0	0.0	2	1	0	0	0	0	0	0	0	0
Dec 20	@ NE	L	S	4	3	1	1.0	7.0	0	1	0	0	0	0	0	0	0	0
Dec 27	Hou	L	S	8	6	2	0.0	0.0	3	1	0	0	0	0	0	0	0	0
Jan 3	@ Ind	L	S	6	3	3	0.0	0.0	1	0	0	0	0	0	0	0	0	0
Totals		3-13	16/16	86	48	38	7.0	41.5	28	11	0	0	0	5	0	0	0	0
2016 Ter			-	_														
Date	Орр	W/L			Solo			- Yds	_	TFL							Yds	-
Sept 11	Min	L	S	6	3	3	0.0	0.0	4	2	0	0	0	0	0	0	0	0
Sept 18	@ Det	W	S	2	1	1	0.0	0.0	2	0	0	0	0	0	0	0	0	0
Sept 25	Oak	L	S	3	3	0	0.0	0.0	1	0	0	0	0	0	0	0	0	0
Oct 2 Oct 9	@ Hou @ Mia	L W	S S	3	2	1	0.0	0.0	2	0	0	0	0	1	0	0	0	0
Oct 9 Oct 16	@ MIa Cle	W	S	3	2	1	2.0	14.0 10.0	3	0	0	0	0	1	0	0	0	0
Oct 16	Ind	L	S	2	1	1	0.0	0.0	3 1	0	0	0	0	0	0	0	0	0
Oct 27	Jax	W	S	2	1	1	0.0	0.0	6	0	0	0	0	0	0	0	0	0
Nov 6	@ SD	L	S	8	7	1	0.0	0.0	1	0	0	0	0	0	0	0	0	0
Nov 13	GB	W	S	2	1	1	0.0	0.0	0	0	0	0	0	0	0	0	0	0
Nov 20	@ Ind	L	S	4	4	0	0.0	0.0	3	0	0	0	0	1	0	0	0	0
Nov 27	@ Chi	W	S	5	4	1	0.0	0.0	1	0	0	0	0	0	0	0	0	0
Dec 11	Den	W	IA	J	,	'	0.0	0.0		0	•	J	J	0	0	•	J	J
Dec 18	@ KC	W	S	2	2	0	0.0	0.0	0	1	0	0	0	0	0	0	0	0
Dec 24	@ Jax	Ľ	S	2	2	0	0.0	0.0	2	0	0	0	0	1	0	0	0	0
Jan 1	Hou	W	S	4	3	1	2.0	14.0	3	0	0	0	0	1	0	0	0	0
Totals		9-7	15/15	51	38	13	5.0	38.0	29	3	0	0	0	5	0	0	0	0

2017 Ten	nessee '	Titans	;															
Date	Opp	W/L	P/S	Tot S	Solo A	Asst	Sk	- Yds	QBP	TFL	Int -	Yds	-TD	PD	FF	FR-	Yds	SpT
Sept 10	Oak	L	S	2	2	0	0.0	0.0	0	0	0	0	0	0	0	0	0	0
Sept 17	@ Jax	W	S	2	1	1	0.0	0.0	2	0	0	0	0	0	0	0	0	0
Sept 24	Sea	W	S	5	5	0	0.0	0.0	3	0	0	0	0	0	0	0	0	0
Oct 1	@ Hou	L	S	7	6	1	1.0	3.0	2	0	0	0	0	0	0	0	0	0
Oct 8	@ Mia	L	S	5	4	1	1.0	14.0	2	0	0	0	0	0	0	0	0	0
Oct 16	Ind	W	S	4	3	1	0.0	0.0	0	0	0	0	0	0	0	0	0	0
Oct 22	@ Cle	W	S	5	4	1	0.0	0.0	3	0	0	0	0	0	0	0	0	0
Nov 5	Bal	W	S	5	4	1	1.0	5.0	2	1	0	0	0	0	0	0	0	0
Nov 12	Cin	W	S	1	1	0	0.0	0.0	1	0	0	0	0	0	0	0	0	0
Nov 16	@ Pit	L	S	3	3	0	0.0	0.0	2	2	0	0	0	0	0	0	0	0
Nov 26	@ Ind	W	S	4	3	1	0.0	0.0	4	0	0	0	0	0	0	0	0	0
Dec 3	Hou	W	S	6	2	4	0.0	0.0	5	0	0	0	0	0	0	0	0	0
Dec 10	@ Ari	L	S	5	5	0	2.0	15.0	2	0	0	0	0	0	0	0	0	0
Dec 17	@ SF	L	S	6	6	0	0.0	0.0	0	3	0	0	0	1	0	0	0	0
Dec 24	LAR	L	S	7	7	0	0.0	0.0	3	1	0	0	0	0	1	0	0	0
Dec 31	Jax	W	S	5	4	1	1.0	2.0	4	0	0	0	0	0	0	0	0	0
Totals		9-7	16/16	72	60	12	6.0	39.0	35	7	0	0	0	1	1	0	0	0
Playoffs																		
Jan 6	@ KC	W	S	8	4	4	0.0	0.0	4	0	0	0	0	1	0	0	0	0
Jan 13	@ NE	L	S	6	5	1	0.0	0.0	5	0	0	0	0	0	0	0	0	0
Totals		1-1	2/2	14	9	5	0.0	0.0	9	0	0	0	0	1	0	0	0	0

					JURI	RELI	L CA	SEY	'S N	FL S	TAT	ISTI	CS						
REGU	LAR SEASON	l		TAC	KLES						INT	ERCE	PTIOI	NS		FUN	/BLE	S	
Year	Team	GP	GS	Tot	Solo	Asst	Sk	Yds	QBP	TFL	No	Yds	Lg	TD	PD	FF	FR	Yds	SpT
2011	Tennessee	16	15	74	41	33	2.5	15.5	9	5	0	0	0	0	1	1	1	0	0
2012	Tennessee	16	16	80	38	42	3.0	31.0	3	6	0	0	0	0	0	2	0	0	0
2013	Tennessee	15	14	90	49	41	10.5	60.5	10	3	0	0	0	0	3	1	1	0	0
2014	Tennessee	16	16	86	58	28	5.0	40.0	27	13	0	0	0	0	1	0	0	0	0
2015	Tennessee	16	16	86	48	38	7.0	41.5	28	11	0	0	0	0	5	0	0	0	0
2016	Tennessee	15	15	51	38	13	5.0	38.0	29	3	0	0	0	0	5	0	0	0	0
2017	Tennessee	16	16	72	60	12	6.0	39.0	35	7	0	0	0	0	1	1	0	0	0
NFL T	otals	110	108	539	332	207	39.0	265.5	141	48	0	0	0	0	16	5	2	0	0
PLAY	OFFS			TAC	KLES						INT	ERCE	PTIOI	NS		FUN	/BLE	S	
Year	Team	GP	GS	Tot	Solo	Asst	Sk	Yds	QBP	TFL	No	Yds	Lg	TD	PD	FF	FR	Yds	SpT
2017	Tennessee	2	2	14	9	5	0.0	0.0	9	0	0	0	0	0	1	0	0	0	0
NFL T	otals	2	2	14	9	5	0.0	0.0	9	0	0	0	0	0	1	0	0	0	0

Single-Game Highs

Tackles - 10 (Twice, last vs. Arizona 12/15/13)

Sacks - 2 (Eight times, last at Arizona 12/10/17)

Tackles for Loss - 3 (Three times, last at San Francisco 12/17/17)

Forced Fumble - 1 (Five times, last vs. L.A. Rams 12/23/17)

Fumble Recovery - 1 (Twice, last at Oakland 11/24/13)

Quarterback Pressures - 6 vs. Jacksonville (10/27/16)

Passes Defensed - 3 vs. Atlanta (10/25/15)

Playoff Single-Game Highs

Tackles - 8 at Kansas City (1/6/18)

Quarterback Pressures - 5 at New England (1/13/18)

Passes Defensed - 1 at Kansas City (1/6/18)





PRO: The Titans signed unrestricted free agent Will Compton during the 2018 offseason to add depth and competition to the linebacker unit. The 6-foot-1-inch, 235-pounder is a hard-nosed defender that has a reputation as an aggressive, sure-tackling inside linebacker. Prior to his arrival in Tennessee, the University of Nebraska product spent his first five seasons as a member of the Washington Redskins after entering the NFL as a rookie free agent in 2013. Compton provides veteran leadership having served as a team captain for the Redskins in 2016.

CAREER HIGHLIGHTS:

- In 2016, Compton registered 104 tackles, five passes defensed, two fumble recoveries, one forced fumble and an interception.
- In 2015, Compton posted a career-best 122 tackles, a sack, an interception, six passes defensed and a fumble recovery.
- In 2014, Compton ranked second on the Redskins with 18 special teams stops.

TITANS TIDBITS:

• Prior to his first training camp as a rookie free agent, Compton typed out five personal goals in his iPad that he wanted to accomplish over the next five years. Although he truly never imagined being able to achieve each of the goals, he checked off all the boxes. They included playing a vital role on the Redskins, earning a starting spot, being named a captain, reaching a specific financial goal by age 27 and doing at least three speaking engagements a year despite no prior experience.

CAREER TRANSACTIONS:

- The Bonne Terre, Mo., native was originally signed by the Washington Redskins as a rookie free agent on May 2, 2013.
- Waived by the Redskins on Aug. 31, 2013 and signed to the team's practice squad a day later.
- Signed by the Redskins' to their active roster from the practice squad on Dec. 24, 2013.
- Signed by the Titans as an unrestricted free agent on April 6, 2018.

SEASON RECAPS:

2017 (9/3 - Washington): Started three of the nine games in which he played and recorded 17 tackles and an interception. Collected four special teams tackles on coverage units. Was placed on injured reserve on Nov. 14, 2017.

- Against Dallas (10/29), recorded seven tackles.
- At Seattle (11/5), registered eight tackles, a career-high three passes defensed and his first interception of the season in a win.

2016 (15/15 - Washington): Voted a defensive captain prior to the season. Started all 15 games in which he appeared and compiled 104 tackles, five passes defensed, two fumble recoveries, one forced fumble and an interception. Posted two special teams tackle on coverage units. Was inactive for one game.

- At Pittsburgh (9/12), recorded 13 tackles in a start.
- Against Dallas (9/18), tied for team lead with 10 tackles in addition to registering a pass defensed.
- Against Cleveland (10/2), led the team with 11 tackles, a forced fumble and a fumble recovery in a win.
- Against Baltimore (10/9), tied for team lead with nine tackles and made the hit on the game-clinching fourth down incompletion in a win.
- Against Cincinnati (10/30), led the team with 10 tackles and recorded his second career interception in the London matchup.
- Against Green Bay (11/20), notched nine tackles and a fumble recovery

in a win.

2015 (16/10, 1/1 - Washington): Played in all 16 regular season games with 10 starts and notched 122 tackles, a sack, an interception, six passes defensed and a fumble recovery. Collected five special teams tackles. Started his first postseason contest and amassed 12 tackles with a special teams tackle on coverage units.

- At N.Y. Giants (9/24), posted 14 tackles.
- At Atlanta (10/11), notched two tackles and recorded his first career fumble recovery.
- At New England (11/8), led the team with 10 tackles.
- At Philadelphia (12/26), registered nine tackles and his first career sack in a division-clinching win.
- At Dallas (1/3), registered five solo tackles and his first career interception in regular season finale.
- Against Green Bay (1/10), led the squad with 12 tackles in his postseason debut in the NFC Wild Card matchup.

2014 (16/5 - Washington): Appeared in all 16 games with five starts and compiled 61 tackles, three quarterback pressures, two tackles for loss and a pass defensed. Finished second on the team with 18 special teams tackles.

- At Arizona (10/12), made his first career start at linebacker and recorded three tackles.
- Against Tennessee (10/19), started at linebacker and registered eight tackles.
- Against St. Louis (12/7), earned his third start of the season and posted a then-career-high 14 tackles.
- At N.Y. Giants (12/14), finished second on the team with 11 tackles.
- Against Philadelphia (12/20), recorded a career-high 15 tackles.

2013 (1/0 - Washington): Spent the first 16 weeks of the season on the team's practice squad. Signed to the team's active roster in Week 17.

• At N.Y. Giants (12/29), made his NFL debut on special teams and posted a tackle on coverage units.

COLLEGE:

- Appeared in 50 games with 37 starts as a linebacker at Nebraska and finished his career with 247 tackles, ranking 12th all-time for the Cornhuskers.
- Was a two-time All-Big Ten selection who posted four fumble recoveries, one interception returned for a touchdown, five sacks and 14.5 tackles for a loss during his career.
- As a senior (2012), named to the All-Big Ten team after recording a teamhigh three fumble recoveries and 110 tackles. Returned an interception 24 yards for a touchdown and had three sacks.
- As a junior (2011), played in all 13 games with 11 starts and recorded 82 tackles and seven tackles for a loss, earning an All-Big Ten selection. Had three games with at least 10 tackles, and recorded six or more stops in five Big Ten Conference contests.
- As a sophomore (2010), saw action in the final nine games with four starts and collected 15 tackles and one sack.
- As a redshirt freshman (2009), won the starting linebacker job and earned freshman All-Big 12 honors. Played in all 14 games with eight starts and helped Nebraska lead the nation in scoring defense with 40 tackles and half a sack.
- · Redshirted in 2008.
- Graduated with a degree in business administration from Nebraska in December of 2011.

- Attended North County (Bonne Terre, Mo.) High School.
- As a senior, registered 107 tackles, four sacks, two interceptions, one forced fumble and one fumble recovery. On offense, had 500 rushing yards, 1,000 all-purpose yard and 14 touchdowns.
- Received first-team all-state honors from Missouri Sportswriters and Broadcasters Association.
- As a junior, recorded 71 tackles and an interception, earning all-district and all-conference honors. Finished with 455 rushing yards and 855 receiving yards, earning first-team all-state honors as a receiver.
- Will's younger brother, Cody, was a member of the Nebraska wrestling team.
- Follow Compton on Twitter and Instagram at @_willcompton.
- Born William Compton on Sept. 19, 1989 in Bonne Terre, Mo.

															ш		J I	S G/					Ш											
	shington																	2016 V	lashingtor	Red	skins													
Date	Орр	W/L	P/S	Tot S	iolo A			- Yds				Yds -				R - Yds	_	Date	Орр	W/L		Tot S	Solo Ass	t Sk	- Yds	QBP	TFL	Int -	Yds -	TD F	PD F	F FR	- Yds	SpT
Sept 7	@ Hou	L	р	0	0	0	0.0	0.0	NA	NA	0	0	0	0	0) N/	Sept 12		L	S	13	5 8	3 0.0	0.0	NA	NA	0	0	0	0	0 0	(
Sept 14	Jax	W	р	0	0	0	0.0	0.0	NA	NA	0	0	0	•	•	0 0		Sept 18		L	S	10	4 (0.0	0.0	NA	NA	0	0	0	1	0 0	(NA
Sept 21	@ Phi	L	р	1	1	0	0.0	0.0	NA	NA	0	0	0	•	•) N	Sept 2		W	S	2	1 '	0.0	0.0	NA	NA	0	0	0	1	0 0	(NA
Sept 25	NYG	L	р	4	1	3	0.0	0.0	NA	NA	0	0	0	0	0) N	Oct 2	Cle	W	S	11	5 6	0.0	0.0	NA	NA	0	0	0	0	1 1	(NA
Oct 6	Sea	L	р	2	2	0	0.0	0.0	NA	NA	0	0	0	•	0) N	Oct 9	@ Bal	W	S	9	8 ′	0.0	0.0	NA	NA	0	0	0	0	0 0	(NA
Oct 12	@ Ari	L	S	3	2	1	0.0	0.0	NA	NA	0	0	0	0	0) N	Oct 16	Phi	W	S	6	3 3	0.0	0.0	NA	NA	0	0	0	1	0 0	(NA
Oct 19	Ten	W	S	8	5	3	0.0	0.0	NA	NA	0	0	0	-	0) N	Oct 23	@ Det	L	S	7	5 2	- 0.0	0.0	NA	NA	0	0	0	1	0 0	(
Oct 27	@ Dal	W	р	1	0	1	0.0	0.0	NA	NA	0	0	0	0	0	0 0) N	Oct 30	@ Cin	Τ	S	10	8 2	0.0	0.0	NA	NA	1	5	0	1	0 0	(NA
Nov 2	@ Min	L	р	0	0	0	0.0	0.0	NA	NA	0	0	0	0	0	0 0) N	Nov 13	Min	W	S	8	1 7	7 0.0	0.0	NA	NA	0	0	0	0	0 0	(NA
Nov 16	TB	L	р	0	0	0	0.0	0.0	NA	NA	0	0	0	•	•	-) N	Nov 20		W	S	9	6 3	3 0.0	0.0	NA	NA	0	0	0	0	0 1	(NA
Nov 23	@ SF	L	р	0	0	0	0.0	0.0	NA	NA	0	0	0	0	0) N	Nov 24		L	S	4	2 2	2 0.0	0.0	NA	NA	0	0	0	0	0 0	(NA
Nov 30	@ Ind	L	p	0	0	0	0.0	0.0	NA	NA	0	0	0	0	0) N	Dec 4	@ Ari	L	S	6	6 (0.0	0.0	NA	NA	0	0	0	0	0 0	(NA
Dec 7	StL	L	S	14	7	7	0.0	0.0	NA	NA	0	0	0	1	0) N	Dec 11	@ Phi	W	S	4	3 '	0.0	0.0	NA	NA	0	0	0	0	0 0	(NA
Dec 14	@ NYG		S	11	5	6	0.0	0.0	NA	NA	0	0	0	-	0) N	Dec 19		L	IA													
Dec 20	Phi	W	S	15	11	4	0.0	0.0	NA	NA	0	0	0	0	0	0 0) N	Dec 24	@ Chi	W	S	2	2 (0.0	0.0	NA	NA	0	0	0	0	0 0	(NA
Dec 28	Dal	L	р	0	0	0	0.0	0.0	NA	NA	0	0	0	0	0	0 () N	Jan 1	NYG	L	S	3	1 2	2 0.0	0.0	NA	NA	0	0	0	0	0 0	(NA
Totals		4-12	16/5	59	34	25	0.0	0.0	NA	NA	0	0	0	1	0	0 (0 1	Totals		8-7-1	15/15	104	60 4	0.0	0.0	NA	NA	1	5	0	5	1 2	. () 2
004E W.	-1.!	Dada	1.1																															
ZU15 Wa Date	shington Opp		P/S	Tot S	ala /	1004	Sk	- Yds	QBP	TEI	Int 1	٧٨٥	TD I	ם ב		R - Yds	. c.		/ashingtoi			T-4 C	A	t Sk	V-I-	000	TEI	l4	V-I-	TD 1	n -		V.I.	07
Sept 13	Mia	L	D D	0	0	1331	0.0	0.0	NA	NA	0	()	0				o Op O N/	Date Sept 10	Opp) Phi	VV/L	P/S p	0	Olo Ass		- Yds 0.0	QBP NA	TFL NA	0	1us -	0	0 F	0 0		_
Sept 20	StL	W	D	3	2	1	0.0	0.0	NA	NA	0	0	0	-	-) N/	Sept 10		W	р	0	0 (0.0	NA	NA	0	0	0	•	0 0	•	
Sept 24	@ NYG		S	14	6	8	0.0	0.0	NA	NA	0	0	0	-	-) N/	Sept 2		W	S	1	1 (0.0	0.0	NA	NA	0	0	n	0	0 0		
Oct 4	Phi	W	S	8	5	3	0.0	0.0	NA	NA	0	0	0	•	•) N/	Oct 2	@ KC	1	D	0	0 (0.0	NA	NA	0	0	٥	0	0 0		
Oct 11	@ Atl	Ľ	n	2	1	1	0.0	0.0	NA	NA	0	0	0	0	n) N/	Oct 15	SF	W	p D	0	0 (0.0	NA	NA	0	0	n	0	0 0		
Oct 18	@ NYJ	Ĺ	n n	2	1	1	0.0	0.0	NA	NA	0	0	0	0	n) N/	Oct 23	@ Phi	L	p D	0	0 (0.0	NA	NA	0	0	n	0	0 0	(
Oct 25	TB	W	D D	8	3	5	0.0	0.0	NA	NA	0	0	0	•	0) N/	Oct 29	Dal	Ĺ	p D	7	3 4		0.0	NA	NA	0	٥	0	•	0 0	(
Nov 8	@ NE	Ľ	D D	10	3	7	0.0	0.0	NA	NA	0	0	0	0	n	-) N/	Nov 5	@ Sea	W	р S	8	7	+ 0.0 I 0.0	0.0	NA	NA	1	2	0		0 0		
Nov 15	NO	W	S	9	3	6	0.0	0.0	NA	NA	0	0	0	1	n) N/	Nov 12		1	S	1	1 (NA	NA	0	0	0	-	0 0		
Nov 22	@ Car	Ľ	S	13	6	7	0.0	0.0	NA	NA	0	0	0	1	n) N/	Nov 12			J	1			o.u njured re:			-	-	U	U	0 0		INA
Nov 29	NYG	W	S	11	6	5	0.0	0.0	NA	NA	0	0	0	1	n) N/	Totals	@ NO	4-5	9/3	17	12		•	NA	NA	1 1	2	0	3	0 0	(1 4
Dec 7	Dal	Ľ	S	8	4	4	0.0	0.0	NA	NA	0	0	0	0	n) N/	Totals		- -J	313	11	14 1	, 0.0	0.0	IVA	IVA	'	-	U	J			•
Dec 13	@ Chi	W	S	9	4	5	0.0	0.0	NA	NA	0	0	0	1	n) N/																	
Dec 13	Buf	W	S	7	5	2	0.0	0.0	NA	NA	0	0	0	1	0) N/																	
- 50 -0	@ Phi	W	S	9	5	4	1.0	7.0	NA	NA	0	0	0		-	-) N/																	
Dec 26	@ Dal	W	S	5	5	0	0.0	0.0	NA	NA	1	24	0	•	•	-) N/																	
Dec 26 Jan 3	O Dul		16/10		63	59	1.0	7.0	NA	NA	1	24	0		0	1 (1																
Jan 3			10110		00	00		7.0	1177			-7	•	•	-		•																	
Jan 3 Totals		3-1																																
Jan 3	GB	L	S	12	5	7	0.0	0.0	NA	NA	0	0	0	0	0	0 0)	1																

					WIL	L CO	MP	TON	'S N	FL S	TAT	ISTI	CS						
REGU	LAR SEASON			TAC	KLES						INT	ERCE	PTIOI	NS		FUN	/BLES	S	
Year	Team	GP	GS	Tot	Solo	Asst	Sk	Yds	QBP	TFL	No	Yds	Lg	TD	PD	FF	FR	Yds	SpT
2013	Washington	1	0	0	0	0	0.0	0.0	NA	NA	0	0	-	0	0	0	0	0	1
2014	Washington	16	5	59	34	25	0.0	0.0	NA	NA	0	0	-	0	1	0	0	0	18
2015	Washington	16	10	122	63	59	1.0	7.0	NA	NA	1	24	24	0	6	0	1	0	5
2016	Washington	15	15	104	60	44	0.0	0.0	NA	NA	1	5	5	0	5	1	2	0	2
2017	Washington	9	3	17	12	5	0.0	0.0	NA	NA	1	2	2	0	3	0	0	0	4
NFL T	otals	57	33	302	169	133	1.0	7.0	NA	NA	3	31	24	0	15	1	3	0	30

PLAY	OFFS			TAC	KLES						INT	ERCE	PTIO	NS		FUN	/IBLE	S	
Year	Team	GP	GS	Tot	Solo	Asst	Sk	Yds	QBP	TFL	No	Yds	Lg	TD	PD	FF	FR	Yds	SpT
2015	Washington	1	1	12	5	7	0.0	0.0	0	0	0	0	-	0	0	0	0	0	1
NFL T	otals	1	1	12	5	7	0.0	0.0	0	0	0	0	-	0	0	0	0	0	1

Single-Game Highs

Tackles - 15 vs. Philadelphia (12/20/14)

Sacks - 1 at Philadelphia (12/26/15)

Interceptions - 1 (Three times, last at Seattle 11/5/17)

Forced Fumbles - 1 vs. Cleveland (10/2/16)

Fumble Recovery - 1 (Three times, last vs. Green Bay 11/20/16)

Passes Defensed - 3 at Seattle (11/5/17)

Playoff Single-Game Highs

Tackles - 12 vs. Green Bay (1/10/16)

Special Teams Tackles - 1 vs. Green Bay (1/10/16)





PRO: With the eighth overall selection in the 2016 NFL Draft, the Titans selected former Michigan State tackle Jack Conklin. The 6-foot-6-inch, 308-pounder possesses the versatility and physical prowess to play right tackle or left tackle at the pro level. He was the first draft pick by general manager Jon Robinson who vowed to acquire "tough, physical, smart and accountable" players. Conklin made an immediate impact in his first season with the Titans by starting all 16 games and being named first-team All-Pro at right tackle. He became the first Michigan State offensive lineman to be selected in the first round since 1989 (Tony Mandarich, No. 2 overall by Green Bay) and also the highest drafted Spartan since wide receiver Charles Rogers (No. 2) in 2003.

CAREER HIGHLIGHTS:

- In 2017, Conklin became just the fifth player in the 'Titans Era' (1999-present) to have started all 32 games from the time they were drafted through their second seasons.
- As a rookie in 2016, Conklin was named first-team Associated Press All-Pro at right tackle. He started all 16 games on the right side and was a part of an offensive front that blocked for the NFL's third-ranked rushing attack which averaged 136.7 rush yards per game.
- Became the first franchise rookie to earn first-team All-Pro honors since Jevon Kearse in 1999.
- In his final season at Michigan State, Conklin was named second-team All-American by The Associated Press and was on numerous All-Big Ten teams.

TITANS TIDBITS:

- After not receiving a single Division I scholarship offer, Conklin began his time at Michigan State as a preferred walk-on in 2012. He impressed enough in his redshirt season to earn a scholarship in the spring of 2013.
- At Plainwell (Mich.) High School, Conklin's head coach was his father, Darren Conklin, who once was a walk-on at Michigan under Wolverines head coach Bo Schembechler.
- His mother, Jennifer Jackson, was an All-American swimmer at the University of Michigan.
- Conklin's grandfather, Ron Jackson, was a professional baseball player.
 He played first base for the Chicago White Sox and Boston Red Sox.
- Conklin is involved with a pediatric cancer organization called DC Strong, founded by his childhood friend Dustin Colyer, who overcame Wilms' tumor kidney cancer.
- Conklin traveled to Australia in 2015 to participate in Michigan State's study abroad International Summer Sports Program.
- Conklin hopes to one day own a farm.

CAREER TRANSACTIONS:

• The Plainwell, Mich., native was selected by the Titans in the first round (eighth overall) of the 2016 NFL Draft.

SEASON RECAPS:

2017 (16/16, 2/2): Started all 16 games and his first two career postseason at right tackle. Since the team became the Titans in 1999, only five of its players, including Conklin, have started all 32 games from the time they were drafted through their second seasons.

- Against Oakland (9/10), started at right tackle and was a part of an offensive line that helped produce 350 total yards and allow just one sack on 41 pass attempts.
- At Jacksonville (9/17), started at right tackle and opened holes for a rushing attack that amassed 179 yards on 36 carries (5.0 avg.). Member

of a unit that allowed just one sack on 27 pass attempts.

- Against Seattle (9/24), started at right tackle and helped block for Titans' ball carriers to collect 195 rushing yards on 35 carries (5.6 avg.). Member of an offensive front that did not allow a sack on 32 pass attempts.
- Against Indianapolis (10/16), started at right tackle and was a member of an offensive front that helped produce 473 total yards and allow just one sack for one yard on 32 pass attempts.
- Against Cincinnati (11/12), started at right tackle and helped open holes for Titans' rushers to gain 180 yards on the ground.
- At Indianapolis (11/26), started at right tackle and was a part of an offensive front that did not allow a sack on 25 pass attempts.
- Against Houston (12/3), started at right tackle and helped open holes for Titans' ball carriers to gain 198 yards on 25 carries with two scores on the ground.
- At San Francisco (12/17), started at right tackle and was a part of an offensive front that allowed just one sack on 33 pass attempts.
- Against Los Angeles Rams (12/24), started at right tackle and was a member of an offensive line that allowed just one sack on 39 pass attempts.
- At Kansas City (1/6), started at right tackle in his first career postseason game and helped open holes for Titans' ball carriers to gain 202 rushing yards on 31 carries (6.5 avg.).
- At New England (1/13), started at right tackle but left the game in the first quarter with an injury.

2016 (16/16): Named first-team Associated Press All-Pro at right tackle. Started all 16 games at right tackle as a rookie and was a part of an offensive front that blocked for the NFL's third-ranked rushing attack which averaged 136.7 rush yards per game. Appeared in his first career NFL game as the starter at right tackle against Minnesota (9/11/16).

- Against Minnesota (9/11), made his NFL debut as the starting right tackle.
- At Detroit (9/18), started at right tackle and blocked for an offense that amassed 363 total yards in a 16-15 comeback win.
- Against Oakland (9/25), started at right tackle and was a part of an offensive line that helped produce 393 total yards and allow just one sack on 33 pass attempts.
- At Miami (10/9), started at right tackle and was a member of an offensive front that opened holes for Titans' rushers to gain 235 yards on the ground and did not allow a sack on 29 pass attempts.
- Against Cleveland (10/16), started at right tackle and blocked for an offense that compiled a season-high 407 total yards, including 137 rushing yards.
- Against Jacksonville (10/27), started at right tackle and opened holes for Titans' ball carriers to accumulate 214 yards on the ground. Was a part of an offensive front that did not allow a sack in 23 pass attempts.
- At San Diego (11/6), started at right tackle and was a part of an offensive line that did not allow a sack on 43 pass attempts.
- Against Green Bay (11/13), started at right tackle and blocked for an offense that amassed 446 total yards and six touchdowns in a 47-25 victory against the Packers.
- At Chicago (11/27), started at right tackle and was a member of an offensive front that did not allow a sack on 23 pass attempts. Blocked for Titans' ball carriers to gain 149 yards on the ground.
- Against Denver (12/11), started at right tackle and was a part of an offensive line that opened holes for Titans' rushers to amass 180 rushing yards on 42 carries in a 13-10 victory over the Broncos.
- At Kansas City (12/18), started at right tackle and helped pave the way for Titans' ball carriers to gain 148 yards on the ground. Member of an offensive front that allowed just one sack for zero yards on 33 pass attempts.

COLLEGE:

- The three-year letterwinner was a three-year starter at left tackle for the Spartans. He started 38 of his 39 career games (35 at left tackle, three at right tackle) and recorded more than 235 career knockdowns. Three of his career starts at left tackle came in bowl games (2014 Rose, 2015 Cotton, 2016 College Football Playoff Semifinal at Cotton Bowl).
- As a junior (2015), started 12 games at left tackle. Named All-American by numerous outlets, including Sporting News (first team), USA Today (first team), Associated Press (second team), CBS Sports (second team), Football Writers Association of America (second team), Walter Camp Football Foundation (second team), Phil Steele (third team) and SI.com (honorable mention). Became the first Spartan offensive tackle to be named a first-team All-American since Flozell Adams in 1997. Named firstteam All-Big Ten by the coaches and media, as well as Associated Press, Athlon Sports, BTN.com, ESPN.com and Phil Steele. Missed two contests (Purdue and Rutgers) with a leg injury. Had 65.5 knockdowns during the regular season and graded out as a winner in eight of his 10 regularseason games. At Michigan (10/17), returned to action after missing two games and was named the Spartan Offensive Lineman of the Week after recording 7.5 knockdowns. The Spartans won the game on the final play, a mishandled punt attempt by Michigan and subsequent fumble return for a touchdown by Michigan State.
- As a sophomore (2014), started 13 games at left tackle and was named a second-team All-Big Ten selection by coaches and media. Earned first-team All-Big Ten honors by BTN.com and second-team by Athlon Sports and Phil Steele. Led team with 113.5 knockdowns, including nine dominators, and played a team-high 959 snaps. Only allowed 2.5 sacks all season. Recipient of MSU's Outstanding Underclass Lineman Award (offense) for the second year in a row.
- As a redshirt freshman (2013), started 13 games (10 at left tackle; three at right tackle) and saw action in all 14 games in his first season. Started at right tackle the first three games of the season (vs. Western Michigan, South Florida and Youngstown State) and also saw action at left tackle in the first four games. Named first-team Freshman All-American by Sporting News, CollegeFootballNews.com and the Football Writers Association of America and was named to ESPN.com Big Ten All-Freshman Team. Named Academic All-Big Ten. Credited with 55 knockdowns during the regular season.
- As a freshman (2012), redshirted as a preferred walk-on.
- · Majored in interdisciplinary studies of the social sciences.

PERSONAL:

- Married to Caitlyn and the couple has a daughter, Riley.
- Attended Plainwell (Mich.) High School, where he started for three seasons for his father, head coach Darren Conklin.
- Earned all-state honorable mention by The Associated Press and The Detroit News as a senior in 2011. Added first-team All-Wolverine Conference and first-team All-Allegan County honors after starting at right tackle and defensive end. Registered two sacks and a team-high 80 tackles as a senior.
- Started two years as a center for his high school basketball team, averaging a double-double as a senior (17.1 points and 10.4 rebounds per game).
- Also lettered in track (shot put and discus) in high school and was a member of the National Honor Society.
- Follow Conklin on Twitter at @jack_conklin74.
- Follow Conklin on Instagram at @jack_conklin78.
- List of favorites: (TV show) "House of Cards"; (movie) "Gladiator"; (musician or band) Blink-182, Granger Smith; (athlete as a child) Cory Schlesinger; (childhood sports teams) Detroit Tigers, Detroit Pistons, Detroit Red Wings; (guilty pleasure) boneless chicken wings and ice cream.
- Born Jonathan Jackson Conklin on Aug. 17, 1994 in Plainwell, Mich.

JACK CONKLIN'S NFL STATISTICS

REGULAR SEASON Year Team GP GS 2016 Tennessee 16 16 2017 Tennessee 16 16 **NFL Totals** 32 32

PLAYOFFS


Year	Team	GP	GS	
2017	Tennessee	2	2	
NFL T	otals	2	2	

Starts Breakdown:

2016 - RT 16; 2017 - RT 16 (Playoffs - RT 2)

Additional Career Statistics

Misc. Tackles - 1 (2017)





PRO: The Titans traded up to select Dane Cruikshank with the 152nd overall pick in the fifth round of the 2018 NFL Draft. The 6-foot-1 inch, 209-pound defender possess above average size and speed for a defensive back, and was coveted for his versatility, having played safety, and both inside and outside cornerback at Arizona. Cruikshank started all 25 games during his two seasons as a Wildcat and provided a steady presence in both the run game and pass coverage.

CAREER HIGHLIGHTS:

• From 2016-17, Cruikshank started 25 consecutive games at Arizona after transferring from Citrus College.

TITANS TIDBITS:

- Cruikshank credits his grandparents and his mother for his success in life. "My grandparents have provided for their whole family, and they've helped everyone in the family be successful at whatever they choose to do. My mom, (Beverley Jackson, a hair stylist) she's been able to raise her kids by working hard and never taking days off. She loves us and gives us everything we need."
- Growing up a Southern California fan, his most memorable college football moment was playing in the Coliseum. Cruikshank posted 10 tackles and one interception in the contest.
- Cruikshank's nickname is 'Smoove.' He wore jersey No. 2 in high school, earning the nickname '2 Smoove,' which was then shortened to Smoove.
- He lists owning his own business as a goal on his bucket list. He would one day like to open his own training facility.

CAREER TRANSACTIONS:

 The Chino Hills, Calif., native was selected by the Titans in the fifth round (152nd overall) of the 2018 NFL Draft.

COLLEGE:

- During a two-year career at Arizona, he started all 25 games at 'spur' safety and cornerback. Cruikshank recorded 135 tackles, 1.5 sacks, seven tackles for loss, 17 passes defensed, one forced fumble and intercepted five passes for 68 yards.
- Prior to Arizona, he played two seasons at Citrus College.

AS A SENIOR (2017), started all 13 games after switching to spur safety from cornerback. Ranked fifth on the team with 75 tackles. Also posted 1.5 sacks, 5.5 tackles for loss, eight passes defensed, one forced fumble and three interceptions for 65 yards as a Wildcat. Voted as a team captain by his teammates.

- At Southern California (11/4), tallied 10 tackles and one interception.
- At Oregon (11/18), recorded one 64-yard interception return and six tackles.
- Against Purdue (12/27), totaled eight tackles, one sack and three passes defensed in the Foster Farms Bowl.

AS A REDSHIRT JUNIOR (2016), started all 13 games at cornerback in his first season at Arizona and finished fourth on the team in tackles with 60. Tied for the team lead with a pair of interceptions. Also tallied 1.5 tackles for loss and nine passes defensed.

 Totaled nine tackles in consecutive games, against Colorado (11/12) and at Oregon State (11/19).

AS A JUNIOR (2015), redshirted after transferring to Arizona.

AS A SOPHOMORE (2014), saw action in 10 games as an Owl and notched 45 tackles, a tackle for loss, four passes defensed and one interception for 29 yards. Named first-team all-state.

AS A FRESHMAN (2013), appeared in all 11 games for Citrus College and posted five tackles and one forced fumble. Caught four passes for 147 yards and one touchdown, and added five kick returns for 103 yards.

• Graduated in May 2017 from Arizona with a degree in general studies.

- Attended Ayala (Chino Hills, Calif.), High School where he played cornerback, safety, wide receiver, running back and return specialist.
- Also ran track as a high school athlete.
- List of favorites: (TV show) "Power"; (movies) "Friday," "Black Panther" and "Avengers: Infinity War"; (musician or band) Meek Mill, Drake, Migos and YoungBoy; (food) seafood; (childhood sports team) Los Angeles Lakers; and (guilty pleasure) peach cobbler or sour candy.
- He has three siblings, two older sisters and one younger brother.
- Follow Cruikshank on Twitter and Instagram at @Dane2Smoove.
- Born Dane Ashton Cruikshank on April 27, 1995 in Los Angeles, Calif.

Veterans and Draft Picks Tennessee Titans 2018 Media Guide

				D	ANE	CRU	IKS	HAN	lK'S	NFL	. ST	ATIS	TIC	S					
REGU	LAR SEASO	N		TAC	KLES						INT	ERCE	PTIO	NS		FUN	/BLE	S	
Year	Team	GP	GS	Tot	Solo	Asst	Sk	Yds	QBP	TFL	No	Yds	Lg	TD	PD	FF	FR	Yds	SpT
2016	Arizona	12	12	60	53	7	0.0	0.0	0	1.5	2	3	3	0	9	0	0	-	0
2017	Arizona	13	13	75	55	20	1.5	13.0	0	5.5	3	65	64	0	8	1	0	-	0
NFL To	otals	25	25	135	108	27	1.5	13.0	0	7.0	5	68	64	0	17	1	0	-	0

<u>Single-Game Highs</u> Tackles - 10 vs. Southern California (11/4/17)

Interceptions - 1 (Five times, last at Oregon 11/18/17) Sacks - 1 vs. Purdue (12/27/17)

Tackles for Loss - 1 (Four times, last vs. Purdue 12/27/17)

Forced Fumble - 1 vs. Houston (9/9/17) Passes Defensed - 3 vs. Purdue 12/27/17





PRO: At the start of the 2017 NFL free agency period, the Titans targeted veteran leadership in the secondary and signed safety Johnathan Cyprien, bringing the four-year veteran to Nashville. The 6-foot, 223-pounder was originally drafted by the Jacksonville Jaguars in the second round of the 2013 NFL Draft. The Florida International product led all NFL safeties in 2016 with 126 tackles.

CAREER HIGHLIGHTS:

- In 2017, Cyprien totaled 65 tackles, one sack, two quarterback pressures, one tackle for loss and one pass defensed despite missing six games due to injury.
- In 2016, Cyprien led all NFL safeties and finished second on the Jaguars with 126 tackles.
- As a rookie in 2013, Cyprien finished second on the team with 98 tackles, while posting two forced fumbles, an interception, a sack and six passes defensed.

TITANS TIDBITS:

- Cyprien is a snorkeling enthusiast and is working on his scuba certification. Among is favorite destinations are Aruba and Hawaii.
- In 2015, Cyprien started the CypSquad ARY Foundation to benefit different programs for at-risk youth in the South Florida area. He holds an annual football camp at his high school in North Miami Beach, provides backpacks for students, has hosted two charity softball games, and planned a benefit dinner in Nashville in September 2018.
- He enjoys suspense, comedy and action movies, listing "Taken," "Man on Fire," "300," "Gladiator," "Friday," "Lone Survivor" and Adam Sandler movies among his favorites.
- Cyprien has a burgeoning career in real estate. He owns and rents out more than a dozen properties in the Nashville, Jacksonville and Miami areas.

CAREER TRANSACTIONS:

- The North Miami Beach, Fla., native was selected by the Jacksonville Jaguars in the second round (33rd overall) of the 2013 NFL Draft.
- Signed by the Titans as an unrestricted free agent on March 10, 2017.

SEASON RECAPS:

2017 (10/10, 2/2 - Tennessee): Started 10 games at safety in his first season with the Titans and posted 65 tackles, a sack, two quarterback pressures, a stop for loss and a pass defensed. Was inactive for six games. Started his first two career postseason and registered 10 tackles, including a stop for loss and a team-high four passes defensed. Tied for the team lead in tackles twice in 2017 (at PIT, at ARZ). Tied for the team lead in passes defensed twice in 2017 (at KC, at NE).

- Against Oakland (9/10), started at safety in his Titans debut and posted eight tackles. Left the game in the fourth quarter with an injury.
- At Pittsburgh (11/16), tied for the team lead with nine tackles. Combined with Brian Orakpo to stop James Conner for no gain on a carry up the middle in the first stanza.
- Against Houston (12/3), produced eight tackles and a pass defensed.
 Teamed with Avery Williamson to stop Alfred Blue for a one-yard loss on a rush up the middle in the first quarter. Ended a Texans' drive by breaking up a third-and-four pass intended for Bruce Ellington in the first stanza.
- At Arizona (12/10), tied for the team lead with 10 tackles, including a sack.
 Dropped Blaine Gabbert for an eight-yard sack in the first quarter.
- At Kansas City (1/6), recorded five tackles and a team-best two passes defensed in his first career postseason game. Deflected a pass intended for Demetrius Harris during the Chiefs' final drive in the fourth quarter.

Supplied a big hit on Albert Wilson on a fourth-and-nine incomplete pass during the Chiefs' final drive in the fourth quarter.

• At New England (1/13), started at safety and registered five tackles, including a stop for loss and two passes defensed. Combined with Logan Ryan to stuff Dion Lewis for a one-yard loss on a rush off right guard in the first quarter.

2016 (16/16 - Jacksonville): Ranked second on the team with 126 tackles and added a sack, four passes defensed, a forced fumble and a fumble recovery.

- Against Green Bay (9/11), led the team with nine solo tackles.
- At San Diego (9/18), made seven tackles and recovered a fumble caused by Yannick Ngakoue's strip-sack in the second quarter.
- Against Oakland (10/23), collected a season-high 11 solo tackles.
- At Detroit (11/20), notched seven tackles, including two tackles for loss.
- At Buffalo (11/27), posted five solo tackles, including his first sack since his rookie season.
- Against Minnesota (12/11), led the team with 14 tackles and a pass defensed. Forced a fumble at the goal line that was recovered by Malik Jackson.
- At Houston (12/18), tallied a career-high 17 tackles, the second-most in the NFL during the 2016 season.

2015 (14/14 - Jacksonville): Started 14 games at strong safety and collected 107 tackles, two passes defensed, an interception, a tackle for loss, a forced fumble and a fumble recovery.

- At Indianapolis (10/4), returned from injury and tallied a team-high 14 tackles and his first career fumble recovery.
- Against Buffalo (10/25), made seven tackles and recorded a forced fumble that was recovered by Josh Evans at the Jacksonville four-yard line.
- At N.Y. Jets (11/8), notched 13 tackles, including two tackles for loss and a pass defensed.
- Against Indianpolis (12/13), started at strong safety and made six tackles, a pass defensed and an interception, which he returned 48 yards to the Indianapolis one-yard line.
- At Houston (1/3), started at strong safety and finished with a team-high 14 tackles.

2014 (15/15 - Jacksonville): Led the team with a then career-high 111 tackles, the third-most among NFL defensive backs. Started 15 games at strong safety and registered four passes defensed, five tackles for loss and three special teams tackles.

- At Tennessee (10/12), registered a then career-high 14 tackles along with a tackle for loss and a pass defensed. Added one special teams tackle.
- At Baltimore (12/14), had a team-high nine tackles and added a pass defensed.
- At Houston (12/28), produced 11 tackles and two tackles for loss.

2013 (15/15 - Jacksonville): Started 15 games at strong safety as a rookie and ranked second on the team with 98 tackles along with two forced fumbles, an interception, a sack, six passes defensed, three quarterback hits and a tackle for loss.

- Against Kansas City (9/8), made NFL debut with start at strong safety and produced three solo tackles and one quarterback hit.
- At Oakland (9/15), led the secondary with eight tackles and forced a fumble of Darren McFadden in the fourth quarter.
- At Seattle (9/22), stripped Russell Wilson in the second quarter, forcing a fumble that was recovered by Brandon Deaderick. Marked his first career sack and second consecutive game with a forced fumble.

- At St. Louis (10/6), led the team with a then career-high 12 tackles.
- At Cleveland (12/1), made his first career interception, picking off Brandon Weeden in the second quarter. Added nine tackles, a pass defensed and a special teams tackle.
- At Indianapolis (12/29), led the team with three passes defensed and added six solo tackles.

COLLEGE:

- Appeared in 50 career games, starting the final 45 contests at Florida International and totaled a school-record 365 tackles, 22 passes defensed, 13.5 tackles for a loss, seven interceptions (one returned for a touchdown), a school-record six forced fumbles, two fumble recoveries and one sack.
- His 213 solo tackles ranked fifth overall (second among defensive backs) among active NCAA FBS players.
- As a senior (2012), named a team captain and selected to the All-Sun Belt Conference first team. Widely-regarded as the top safety to ever play at FIU, he once again led the team with 93 tackles, including school-highs in solo stops (54) and assisted tackles (39). Also recorded a team-high four interceptions, along with five pass breakups, 3.5 tackles for loss and a forced fumble. Started all 12 games, as well as every game the past three seasons (2010-12), and has started the most career games at safety at FIU (45), which is the third-most amount of starts at any position for a Panther.
- As a junior (2011), selected All-Sun Belt Conference second team after

recording 81 tackles (third-highest on the team), to go along with 5.5 tackles for loss and a team-high eight passes defensed. The tackle total was good for 18th in the Sun Belt and the eight pass break-ups tied for third all-time in a season in program history.

- As a sophomore (2010), named All-Sun Belt Conference second team after leading the team with 113 tackles, the fourth-best single-season total in FIU history.
- As a freshman (2009), named honorable mention All-Sun Belt Conference after appearing in all 12 games with seven starts and finishing second on the team with 78 tackles. Recorded an interception, three breakups and forced two fumbles.
- · Majored in physical therapy at Florida International.

- Attended North Miami Beach (Fla.) High School.
- Served as team captain as a senior and selected to the Miami Herald All-Dade and District 12-6A first team.
- Played both strong safety and wide receiver.
- Has four siblings, Clay, Schnider, Sheena and Christian.
- Follow Cyprien on Twitter at @cyp.
- · Follow Cyprien on Instagram at @cyp.
- Born Johnathan Ken Cyprien on July 29, 1990 in North Miami Beach, Fla.

JOHNATHAN CYPE	IEN'S GAME-BY-GAME
2013 Jacksonville Jaguars Date Opp W/L P/S Tot Solo Asst Sk - Yds QBP TFL Int-Yds-TD PD FF FR-Yds Sp Sept 8 Kan L S 3 3 0 0.0 0.0 NA NA 0 0 0 0 0 0 N N N 0 0 0 0 0 0 N N N 0 0 0 0 0 0 N N N 0 0 0 0 0 N N N 0 0 0 0 0 N N N 0 0 0 0 0 N N N 0 0 0 0 0 N N N N N N N N N N N N N N N N N N N <td>A Dec 20 Atl L S 5 5 0 0.0 0.0 NA NA 0 0 0 0 0 0 0 NA A Dec 27 @ NO L S 9 7 2 0.0 0.0 NA NA 0 0 0 0 0 0 0 0 NA A Jan 3 @ Hou L S 14 6 8 0.0 0.0 NA NA 0 0 0 0 0 0 0 0 NA Totals 5-11 14/14 107 77 30 0.0 0.0 NA NA 1 48 0 2 1 1 0 1</td>	A Dec 20 Atl L S 5 5 0 0.0 0.0 NA NA 0 0 0 0 0 0 0 NA A Dec 27 @ NO L S 9 7 2 0.0 0.0 NA NA 0 0 0 0 0 0 0 0 NA A Jan 3 @ Hou L S 14 6 8 0.0 0.0 NA NA 0 0 0 0 0 0 0 0 NA Totals 5-11 14/14 107 77 30 0.0 0.0 NA NA 1 48 0 2 1 1 0 1
Oct 13 @ Den L S 5 5 0 0.0 0.0 NA NA 0	A Date Opp W/L P/S Tot Solo Asst Sk - Yds QBP TFL Int-Yds -TD PD FF FR-Yds SPT Sept 11 GB L S 9 9 0 0.0 0.0 NA NA 0 0 0 0 0 0 0 0 0 NA Sept 18 @ SD L S 7 5 2 0.0 0.0 NA NA 0 0 0 0 0 0 0 1 0 NA Sept 25 Bal L S 10 9 1 0.0 0.0 NA NA 0 0 0 0 0 0 0 0 0 NA NA Oct 2 Ind W S 5 4 1 0.0 0.0 NA NA 0 0 0 0 0 0 0 0 0 NA NA OCt 2 Ind W S 6 4 2 0.0 0.0 NA NA 0 0 0 0 1 0 0 0 NA NA OCt 23 Oak L S 11 11 0 0 0.0 NA NA NA 0 0 0 0 0 0 0 0 NA NA OCt 27 @ Ten L S 12 4 8 0.0 0.0 NA NA NA 0 0 0 0 0 0 0 0 0 NA NA NA OCt 27 @ Ten L S 12 4 8 0.0 0.0 NA NA NA 0 0 0 0 0 0 0 0 0 NA NA NA OCt 27 @ Ten L S 12 4 8 0.0 0.0 NA NA NA 0 0 0 0 0 0 0 0 0 NA
Dec 29 @ Ind	Nov 20 @ Det L S 7 5 2 0.0 0.0 NA NA 0 0 0 0 0 0 0 0 NA NA NA 0 0 0 0
Sept 28 @ SD L S 6 4 2 0.0 0.0 NA NA 0	Totals 3-13 16/16 126 96 30 1.0 2.0 NA NA 0 0 0 4 1 1 0 1 2017 Tennessee Titans Date Opp W/L P/S Tot Solo Asst Sk - Yds QBP TFL Int - Yds - TD PD FF FR - Yds SpT Sept 10 Oak L S 8 7 1 0.0 0.0 0 0 0 0 0 0 0 0 0 0 0 0 Sept 17 @ Jax W IA
Nov 23 @ Ind L S 8 4 4 0.0 0.0 NA NA 0 0 0 1 0	A
2015 Jacksonville Jaguars Date Opp W/L P/S Tot Solo Asst Sk - Yds QBP TFL Int - Yds - TD PD FF FR - Yds St Sept 13 Car L S 4 3 1 0.0 0.0 NA NA 0 0 0 0 0 0 N Sept 20 Mia W IA Sept 27 @ NE L IA Oct 4 @ Ind L S 14 11 3 0.0 0.0 NA NA 0 0 0 0 0 1 0 N NA Oct 4 Oct 4 @ Ind L S 14 11 3 0.0 0.0 NA NA 0 0 0 0 0 0 1 0 N NA Oct 4 Oct 4	A Dec 17 @ SF L S 5 3 2 0.0 0.0 0 0 0 0 0 0 0 0 0 0 0 0 0 0 0
Oct 11 @ TB L S 5 4 1 0.0 0.0 NA NA 0	A Jan 6 @ KC W S 5 4 1 0.0 0.0 0 0 0 0 0 2 0 0 0 0 0 1 Jan 13 @ NE L S 5 4 1 0.0 0.0 0 0 1 0 0 0 2 0 0 0 0 0 0 0 0 0 0 0 0

				JOI	INA	THAN	N CY	PRI)	EN'S	S NF	L SI	ATIS	STIC	S					
REGU	LAR SEASON			TAC	KLES						INT	ERCE	PTIOI	NS		FUN	/BLES	3	
Year	Team	GP	GS	Tot	Solo	Asst	Sk	Yds	QBP	TFL	No	Yds	Lg	TD	PD	FF	FR	Yds	SpT
2013	Jacksonville	15	15	98	82	16	1.0	0.0	NA	NA	1	27	27	0	6	2	0	0	5
2014	Jacksonville	15	15	111	77	34	0.0	0.0	NA	NA	0	0	0	0	3	0	0	0	3
2015	Jacksonville	14	14	107	77	30	0.0	0.0	NA	NA	1	48	48	0	2	1	1	0	1
2016	Jacksonville	16	16	126	96	30	1.0	2.0	NA	NA	0	0	0	0	4	1	1	0	1
2017	Tennessee	10	10	65	46	19	1.0	8.0	2	1	0	0	0	0	1	0	0	0	0
NFL T	otals	70	70	507	378	129	3.0	10.0	2	1	2	75	48	0	16	4	2	0	10
																		_	

PLAY	OFFS			TAC	KLES	i					INT	ERCE	PTIO	NS		FUN	/IBLE	S	
Year	Team	GP	GS	Tot	Solo	Asst	Sk	Yds	QBP	TFL	No	Yds	Lg	TD	PD	FF	FR	Yds	SpT
2017	Tennessee	2	2	10	8	2	0.0	0.0	0	1	0	0	0	0	4	0	0	0	0
NFL T	otals	2	2	10	8	2	0.0	0.0	0	1	0	0	0	0	4	0	0	0	0

Single-Game Highs

Tackles - 17 at Houston (12/18/16)

Interceptions - 1 (Twice, last vs. Indianapolis 12/13/15)

Sacks - 1 (Three times, last at Arizona 12/10/17)

Forced Fumble - 1 (Four times, last vs. Minnesota 12/11/16)

Fumble Recovery - 1 (Twice, last at San Diego 9/18/16)

Passes Defensed - 3 at Indianapolis (12/29/13)

Playoff Single-Game Highs

Tackles - 5 (Twice, last at New England 1/13/18)

Tackle For Loss - 1 at New England (1/13/18)

Passes Defensed - 2 (Twice, last at New England 1/13/18)



PRO: The Titans selected Corey Davis with the fifth-overall pick in the 2017 NFL Draft, which was obtained in a 2016 trade with the Los Angeles Rams. As a rookie, Davis saw action in 11 games and notched 34 catches for 375 yards. The 6-foot-3-inch, 209-pound wide receiver brings a complete skill set to his position, excelling in route running, making plays after the catch, and blocking. His 5,285 receiving yards at Western Michigan set an all-time FBS record, and he became the second player in FBS history to record 52 career receiving touchdowns. Davis became the highest drafted player from Western Michigan and the first first-rounder from the school since Jason Babin in 2004. The fifth pick was the highest selection ever used by the Titans/Oilers on a wide receiver by 11 slots, topping the 1998 choice of Kevin Dyson with the 16th pick.

CAREER HIGHLIGHTS:

- In a playoff game at New England on Jan. 13, 2018, Davis caught two touchdown passes to tie the franchise single-game postseason record (five previous times). He became the first player to accomplish the feat in the postseason since wide receiver Haywood Jeffires did so at Buffalo on Jan. 3, 1993. Davis was the first NFL rookie with two touchdown receptions in a playoff game since Panthers receiver Kelvin Benjamin on Jan. 10, 2015.
- In Week 1 of the 2017 season, Davis caught six passes for 69 yards. This reception total ranks second among all rookies in Week 1 games in the "Titans era" (1999-present).
- Davis set an FBS all-time record with 5,285 career receiving yards.
- In 2016, Davis was a consensus All-American selection after tying for the FBS lead with 19 touchdown receptions, ranking seventh nationally with 1,500 receiving yards, and ranking eighth with 97 catches.
- Davis set Western Michigan records for single-season touchdown receptions (19), single-game receiving yards (272), touchdown receptions in a bowl game (three), career receptions (332), career touchdown receptions (52) and career receiving yards (5,285).

TITANS TIDBITS:

- Davis and his six siblings survived a tough economic upbringing in Wheaton, III. While he has always maintained a loving relationship with his parents, Olasheni Timson and Michelle Davis, he made the decision as a high school junior to move into the home of Robin and Dan Graham, who became his legal guardians. Dan, Corey Davis' youth football coach, was an offensive lineman for the Tampa Bay Buccaneers. His son, Ryan Graham, played youth and high school football with Davis and currently plays quarterback at Northern Illinois.
- Davis' brother, Titus, played football at Central Michigan and was signed by the Chargers as a rookie free agent in 2015. Titus also spent time with the Jets and Bills before signing with the Bears during the 2017 offseason.
- One of Davis' favorite quotes is "Never die easy" by Walter Payton, who used the saying as the title to his autobiography.

CAREER TRANSACTIONS:

• The Wheaton, Ill., native was selected by the Titans in the first round (fifth overall) of the 2017 NFL Draft.

SEASON RECAPS:

2017 (11/9, 2/2): Played in 11 games with nine starts at wide receiver during his rookie campaign and recorded 34 receptions for 375 yards. Was inactive for five games. Started his first two career postseason contests and tied for the team lead with nine catches for 98 yards with a team-best two receiving touchdowns. Tied for the team lead in receptions twice in 2017 (at IND, vs. LAR). Led the team in receiving yards once in 2017 (vs.

LAR). Appeared in his first career NFL game against Oakland (9/10/17). Made his first career NFL start at Jacksonville (9/17/17).

- Against Oakland (9/10), played as a reserve at wide receiver in his NFL debut and finished second on the team with six receptions for 69 yards. In the team's "Titans era" (1999-2017), his reception total ranks second among all rookies in Week 1 games. Only Tajaé Sharpe had more, with seven catches (9/11/16). Only Sharpe (76 yards) and Kenny Britt (85 yards on 9/10/09) had more receiving yards than Davis in a rookie Week 1 debut. Registered his first career reception and extended the Titans' opening touchdown drive with a leaping 23-yard catch down the right sideline on third-and-eight in the first guarter.
- At Jacksonville (9/17), made his first career start at wide receiver and caught one pass for four yards before leaving the game in the second quarter with an injury.
- Against Baltimore (11/5), returned to the lineup as a starter at wide receiver and snared two receptions for 28 yards. Helped set up the Titans' first touchdown of the afternoon with a 23-yard, toe-drag reception along the right sideline in the first quarter.
- Against Cincinnati (11/12), started at wide receiver and hauled in four receptions for 48 yards.
- At Pittsburgh (11/16), started at wide receiver and grabbed three receptions for 27 yards. Extended the Titans' first touchdown drive with a 15-yard, toe-drag reception along the sideline in the first quarter.
- At Indianapolis (11/26), started at wide receiver and tied for the team lead with four receptions for 39 yards. Hauled in a leaping 19-yard reception during the Titans' game-winning touchdown drive in the fourth quarter.
- Against Los Angeles Rams (12/24), started at wide receiver and tied for the team lead with six receptions for a team-best 91 receiving yards. Extended the Titans' opening scoring drive with a leaping, 18-yard catch on third-and-six in the first quarter. Hauled in a season-long 37-yard reception in the third quarter.
- At Kansas City (1/6), started at wide receiver and hauled in four passes for 35 yards in his first career postseason game.
- At New England (1/13), started at wide receiver and grabbed five passes for 63 yards with his first two career touchdowns. Gave the Titans a 7-0 lead with an acrobatic, one-handed 15-yard touchdown catch with 1:14 left to play in the opening quarter. Kept the Titans' final touchdown drive alive with a 17-yard catch on fourth-and-11. Got open in the corner of the end zone and hauled in an 11-yard touchdown reception with 1:55 left to play in the fourth quarter.

COLLEGE:

- In four seasons at Western Michigan (2013-16), Davis played and started 50 games. He registered 332 career receptions for 5,285 yards and 52 touchdowns, setting the Mid-American Conference record in each category and becoming the only player in FBS history with 300 catches, 5,000 yards and 50 touchdowns. His 5,285 career receiving yards were the most in FBS history, and he ended his career ranked second all-time in FBS history with 52 career receiving touchdowns (60 by Jarett Dillard). Davis' 332 career receptions ranked fourth all-time in FBS annals.
- As a senior (2016), played and started 13 games and set career highs with 97 receptions, 1,500 receiving yards and 19 touchdowns. He helped his team win the MAC and go undefeated until a Cotton Bowl loss. He had five games of 100-plus yards and six games of two or more receiving touchdowns. His receiving yardage total ranked seventh in FBS, while his reception total was eighth. Named a Biletnikoff Award semifinalist and earned All-American honors from Associated Press (first-team), FWAA (first-team), Phil Steele (first-team), USA Today, Sporting News and Sports Illustrated. Named Mid-American Conference Offensive Player of the Year.

At Ball State (11/1), posted 12 catches for a WMU-record 272 yards with three touchdowns and was named MAC Player of the Week.

- As a junior (2015), played and started 13 games and caught 90 passes for 1,436 yards and 12 touchdowns. Finished fifth in the nation and second in the MAC in receiving yards, and his 6.9 receptions per game ranked third in the league and 11th nationally. He ended the season with seven consecutive 100-yard games and nine total for the year and was named first-team All-MAC.
- As a sophomore (2014), finished with 78 receptions for 1,408 yards and 15 touchdowns in 12 games (all starts). Ranked seventh in the nation and first in the MAC in receiving yards. Named first-team All-MAC and Phil Steele first-team All-MAC. Went over 100 yards receiving in eight games.
- As a freshman (2013), played and started 11 games and set WMU freshman records for receiving yards (941), receptions (67) and 100-yard games (five). Named MAC Freshman of the Year, earned Freshman All-America honors from FWAA and College Football News, and was a second-team All-MAC selection.
- Majored in sports management at Western Michigan.

PERSONAL:

- Attended Wheaton-Warrenville (III.) High School, where he totaled 45 receptions and six receiving touchdowns as a senior. He added three touchdowns on returns and was named all-conference and all-area.
- Follow Davis on Twitter at @c_davis_81, on Instagram at @coreydavis84, and on Snapchat at coreydavis3.
- List of favorites: (TV show) "Game of Thrones"; (movie) "Friday Night Lights"; (musician) Future; (athlete as a child) Walter Payton; (food) deep dish pizza; and (song on his pregame playlist) "Over" by Drake.
- Born Corey Damon Davis on Jan. 11, 1995 in Chicago, Ill.

2017 Ten	nesse	e Titans			RF	CEIVING				Dec 3		Hou	W	S	2	12	6.0	13	0
Date		Opp.	W/L	P/S	No	Yds	Ava	Lg	TD	Dec 10	@	Ari	Ľ	D	3	29	9.7	22	0
Sept 10		Oak	L	р	6	69	11.5	23	0	Dec 17	@	SF	L	Ś	3	28	9.3	13	0
Sept 17	@	Jax	W	Š	1	4	4.0	4	0	Dec 24		LAR	L	S	6	91	15.2	37	0
Sept 24		Sea	W	IA						Dec 31		Jax	W	S	0	0	-	0	0
Oct 1	@	Hou	L	IA						Totals			9-7	11/9	34	375	11.0	37	0
Oct 8	@	Mia	L	IA						Playoffs									
Oct 16		Ind	W	IA						Jan 6	@	KC	W	S	4	35	8.8	13	0
Oct 22	@	Cle	W	IA						Jan 13	@	NE	L	S	5	63	12.6	17	2
Nov 5		Bal	W	S	2	28	14.0	23	0	Totals			1-1	2/2	9	98	10.9	17	2
Nov 12		Cin	W	S	4	48	12.0	19	0										
Nov 16	@	Pit	L	S	3	27	9.0	15	0										
Nov 26	@	Ind	W	S	4	39	9.8	19	0	1									

				CO	REY I	DAVIS	' NFL	STATIS	STICS					
REGU	LAR SEASON				REC	EIVING				RUSH	IING			
Year	Team	GP	GS	No	Yds	Avg	Lg	TD	Att	Yds	Avg	Lg	TD	
2017	Tennessee	11	9	34	375	11.0	37	0	0	0	0.0	0	0	
NFL T	otals	11	9	34	375	11.0	37	0	0	0	0.0	0	0	
PLAY	OFFS				REC	EIVING				RUSH	IING			
Year	Team	GP	GS	No	Yds	Avg	Lg	TD	Att	Yds	Avg	Lg	TD	
2017	Tennessee	2	2	9	98	10.9	17	2	0	0	-	0	0	
NFL T	otals	2	2	9	98	10.9	17	2	0	0	-	0	0	
a														

Single-Game Highs

Receptions - 6 (Twice, last vs. L.A. Rams 12/24/17) Receiving Yards - 91 vs. L.A. Rams (12/24/17) Long Reception - 37 vs. L.A. Rams (12/24/17) Touchdowns -

Playoff Single-Game Highs

Receptions - 5 at New England (1/13/18) Receiving Yards - 63 at New England (1/13/18) Long Reception - 17 at New England (1/13/18) Touchdowns - 2 at New England (1/13/18)

Additional Career Statistics

Misc. Tackles - 1 (2017)





PRO: The Titans selected Kevin Dodd in the second round of the 2016 NFL Draft. The 6-foot-5-inch, 277-pounder transitioned to a 3-4 outside linebacker with the Titans after playing defensive end at Clemson. He appeared in nine games as a rookie and nine games in 2017. In college, Dodd played behind pro talent in his first three seasons before bursting on the scene as a redshirt junior in 2015. In his final collegiate campaign the Greenville, S.C., native tallied 12 sacks and 23.5 stops for loss.

CAREER HIGHLIGHTS:

- Dodd appeared in nine games as a rookie in 2016, tallying his first career start and first career sack at Detroit on Sept. 18.
- Dodd enjoyed a stellar junior campaign at Clemson when he started all 15 games, ranked second in the nation with 23.5 tackles for loss and finished in the top 10 nationally with 12 sacks.
- Dodd had a spectacular showing in the National Championship Game against Alabama when he produced a career-high five tackles for loss and three sacks, both of which set Clemson single-game postseason records.

TITANS TIDBITS:

 Dodd says that his grandmother Mamae Charles served as an inspiration in his life, and her guidance in the early years helped him reach his football dreams. She passed away when he was in sixth grade, and to this day he plays to honor her life.

CAREER TRANSACTIONS:

 The Greenville, S.C., native was selected by the Titans in the second round (33rd overall) of the 2016 NFL Draft.

SEASON RECAPS:

2017 (9/0, 2/0): Played in nine games as a reserve outside linebacker and posted a career-high 11 tackles, two quarterback pressures and a stop for loss. Was inactive for six games. Saw action as a reserve in his first two career postseason contests.

- At Indianapolis (11/26), saw action as a reserve at outside linebacker and registered a tackle and a quarterback pressure. Teamed with Avery Williamson to stuff Frank Gore for no gain on a rush up the middle in the second quarter.
- Against Houston (12/3), played as a reserve at outside linebacker and stuffed Lamar Miller for no gain on a rush off right tackle in the third quarter.
- At San Francisco (12/17), played as a reserve at outside linebacker and posted four tackles, including a stop for loss. Combined with Jurrell Casey to stuff Carlos Hyde for a three-yard loss on a rush up the middle in the second quarter. Teamed with Austin Johnson to stop Hyde for no gain on a rush off right tackle in the second stanza.

2016 (9/1): Played in nine games with one start at outside linebacker as a rookie and registered nine tackles, a sack, four quarterback pressures and a stop for loss. Was inactive for three contests. Placed on injured reserve on Dec. 6, 2016. Tied for the team lead in quarterback pressures once in 2016 (at DET). Appeared in his first career NFL game against Minnesota (9/11/16). Made his first career NFL start and notched his first career sack at Detroit (9/18/16).

- Against Minnesota (9/11), made his NFL debut as a reserve outside linebacker.
- At Detroit (9/18), made his first career NFL start at outside linebacker and posted six tackles, including his first career sack, a team-high four quarterback pressures and a stop for loss. Collected his first career sack by dropping Matthew Stafford for a six-yard loss on the final play of the first

half.

- Against Cleveland (10/16), played as a reserve at outside linebacker and notched a tackle.
- At San Diego (11/6), played as a reserve at outside linebacker and tallied a tackle.
- Against Green Bay (11/13), saw action as a reserve at outside linebacker and notched a tackle.

COLLEGE:

- Played parts of four seasons at Clemson and blossomed into one of the nation's top pass rushers in 2015. Notched 107 tackles, 26.5 tackles for loss and 12 sacks over 39 career games. Declared early for the 2016 NFL Draft following the National Championship Game against Alabama.
- As a redshirt junior (2015), named honorable mention All-ACC by the media after starting all 15 games and registering 86 tackles, 23.5 for loss and 12 sacks. Also added 13 quarterback pressures and ranked second nationally in tackles for loss to teammate Shaq Lawson. Ranked in the national top 10 in sacks.
- Against Notre Dame (10/3), named ACC Defensive Lineman of the Week after compiling 3.5 tackles for loss and two sacks in win over Fighting Irish.
- Against Alabama (1/11), had a career-high five tackles for loss and three sacks, both of which set Clemson single-game postseason records, in the National Championship Game.
- As a redshirt sophomore (2014), played in 12 games as a reserve and tallied eight tackles, 2.5 tackles for loss and three quarterback pressures.
- As a sophomore (2013), saw action in four games and notched seven tackles, a half tackle for loss and one quarterback pressure. Suffered a season-ending injury in the fourth game and received a medical redshirt.
- As a freshman (2012), played in eight games as a reserve and collected six tackles.
- · Majored in sociology at Clemson.

- · Single, splits time between Nashville and Greenville, S.C.
- Spent the 2011 season at Hargrave Military Academy.
- Attended Riverside High School and was named No. 14 player in South Carolina by Rivals.com and No. 27 player in South Carolina by SuperPrep.
- Played in the South Carolina North-South High School All-Star game and had five tackles, two sacks, a caused fumble and recovered fumble.
- As a senior, was an all-region and all-county selection after producing 78 tackles, 22 tackles for loss, nine sacks, three caused fumbles, one recovered fumble and four pass breakups.
- Named Riverside High School Field Athlete of the Year and was voted as a team captain as a senior. Set school records in the shot (49' 1") and discus (128' 6.5").
- Was a county champion in the shotput, runner-up in the discus and named Greenville County Field Athlete of the Year. Was a region champion in the shot and discus and was a state qualifier in the shotput.
- Born Kevin Tyrell Dodd on July 14, 1992 in Greenville, S.C.

											KE	V	N	I)D	D	'S	GAN	E-E	3Y	-G	AN	1=													
2016 Ten	nessee '	Titans	;																2017 Ter	nessee 1	Titans	3															
Date	Орр	W/L	P/S	Tot S	iolo A	sst	Sk	- Yds	QBP	TFL	Int -	Yds -	TD I	ו סי	FF I	R - ۱	ds S	SpT	Date	Opp	W/L	P/S	Tot S	olo A	sst	Sk	- Yds	QBP	TFL	Int -	Yds -	TD	PD I	FF F	-R - Y	ds S	pΤ
Sept 11	Min	L	р	0	0	0	0.0	0.0	0	0	0	0	0	0	0	0	0	0	Sept 10	Oak	L	IA															_
Sept 18	@ Det	W	S	6	3	3	1.0	6.0	4	1	0	0	0	0	0	0	0	0	Sept 17	@ Jax	W	IA															
Sept 25	Oak	L	р	0	0	0	0.0	0.0	0	0	0	0	0	0	0	0	0	0	Sept 24	Sea	W	р	1	1	0	0.0	0.0	0	0	0	0	0	0	0	0	0	0
Oct 2	@ Hou	L	p	0	0	0	0.0	0.0	0	0	0	0	0	0	0	0	0	0	Oct 1	@ Hou	L	ΙÀ															
Oct 9	@ Mia	W	р	0	0	0	0.0	0.0	0	0	0	0	0	0	0	0	0	0	Oct 8	@ Mia	L	IA															
Oct 16	Cle	W	p	1	1	0	0.0	0.0	0	0	0	0	0	0	0	0	0	0	Oct 16	Ind	W	IA															
Oct 23	Ind	L	p	0	0	0	0.0	0.0	0	0	0	0	0	0	0	0	0	0	Oct 22	@ Cle	W	IA															
Oct 27	Jax	W	IA																Nov 5	Bal	W	р	0	0	0	0.0	0.0	0	0	0	0	0	0	0	0	0	0
Nov 6	@ SD	L	р	1	1	0	0.0	0.0	0	0	0	0	0	0	0	0	0	0	Nov 12	Cin	W	р	0	0	0	0.0	0.0	0	0	0	0	0	0	0	0	0	0
Nov 13	GB	W	p	1	1	0	0.0	0.0	0	0	0	0	0	0	0	0	0	0	Nov 16	@ Pit	L	ΙÀ															
Nov 20	@ Ind	L	ΙÀ																Nov 26	@ Ind	W	р	1	1	0	0.0	0.0	1	0	0	0	0	0	0	0	0	0
Nov 27	@ Chi	W	IA																Dec 3	Hou	W	p	1	1	0	0.0	0.0	0	0	0	0	0	0	0	0	0	0
Dec 11	Den					Р	laced	on injur	ed rese	rve on	Dec.	6, 20	16						Dec 10	@ Ari	L	p	3	1	2	0.0	0.0	0	0	0	0	0	0	0	0	0	0
Dec 18	@ KC							-											Dec 17	@ SF	L	p	4	3	1	0.0	0.0	0	1	0	0	0	0	0	0	0	0
Dec 24	@ Jax																		Dec 24	LAR	L	D.	1	0	1	0.0	0.0	1	0	0	0	0	0	0	0	0	0
Jan 1	Hou																		Dec 31	Jax	W	p	0	0	0	0.0	0.0	0	0	0	0	0	0	0	0	0	0
Totals		6-6	9/1	9	6	3	1.0	6.0	4	1	0	0	0	0	0	0	0	0	Totals		9-7	9/0	11	7	4	0.0	0.0	2	1	0	0	0	0	0	0	0	0
																			Playoffs																		
																			Jan 6	@ KC	W	р	0	0	0	0.0	0.0	0	0	0	0	0	0	0	0	0	0
																			Jan 13	@ NE	L	p	0	0	0	0.0	0.0	0	0	0	0	0	0	0	0	0	0
																			Totals		1-1	2/0	0	0	0	0.0	0.0	0	0	0	0	0	0	0	0	0	0
																			l																		

RFGU	LAR SEASON	I		TΔC	KLES						INT	ERCE	PTION	NS.		FUM	IBLES	3	
Year	Team	GP	GS		Solo	Asst	Sk	Yds	QBP	TFL	No	Yds		TD	PD	FF		Yds	TaS
2016	Tennessee	9	1	9	6	3	1.0	6.0	4	1	0	0	0	0	0	0	0	0	0
2017	Tennessee	9	0	11	7	4	0.0	0.0	2	1	0	0	0	0	0	0	0	0	0
NFL T	otals	18	1	20	13	7	1.0	6.0	6	2	0	0	0	0	0	0	0	0	0
PLAY	OFFS			TAC	KLES						INT	ERCE	PTION	NS		FUN	IBLES	8	
Year	Team	GP	GS	Tot	Solo	Asst	Sk	Yds	QBP	TFL	No	Yds	Lg	TD	PD	FF	FR	Yds	SpT
2017	Tennessee	2	0	0	0	0	0.0	0.0	0	0	0	0	-	0	0	0	0	0	0
NFL T	otals	2	0	0	0	0	0.0	0.0	0	0	0	0	-	0	0	0	0	0	0





PRO: The Titans traded up to select Rashaan Evans with the 22nd overall pick in the first round of the 2018 NFL Draft. The 6-foot-2 inch, 232-pound defender was identified as a playmaker that could immediately bolster the linebacking corps and develop into a leader on defense. At Alabama, Evans tied for a team-leading 74 tackles as a senior while helping the Crimson Tide capture a 2018 College Football Playoff National Championship title.

CAREER HIGHLIGHTS:

 In 2017, Evans collected a team-high tying 74 tackles and led the Tide with 13 tackles for loss despite missing two games due to injury. His six sacks as a senior ranked second on the team.

TITANS TIDBITS:

- Upon being drafted by Tennessee, Evans was reunited with former Crimson Tide teammate Derrick Henry. Henry phoned Evans immediately after he was selected with the 22nd pick to congratulate him.
- He has two pregame rituals. Evans prays before each game and pulls grass from the field early in pregame to get a feel for the turf.
- · His nickname is 'Razor, because I cut up.'
- At Alabama, Evans shared the field with his brother, Alex, a member of the Crimson Tide spirit squad.
- He lists his football role model as DeMarcus Ware. "I actually just met him here in Dallas," Evans said at the 2018 NFL Draft. "It was amazing. He is from Auburn too, but we never met before. It was an amazing moment."
- Growing up in rural Alabama, Evans would chase wild horses to work on improving his speed and athleticism.
- Evans' father, Alan, was a star running back at Auburn. Evans' mother, Chenavis, received four degrees from Auburn, including her doctorate. Evans' older sister was a cheerleader at Auburn, and despite the family ties including his cousins attending Auburn, Evans stuck with his gut and instead chose Alabama.

CAREER TRANSACTIONS:

 The Auburn, Ala., native was selected by the Titans in the first round (22nd overall) of the 2018 NFL Draft.

COLLEGE:

In four seasons at Alabama (2014-17), Evans appeared in 53 games with 14 starts and totaled 152 tackles, 15.0 sacks, 23.5 tackles for loss, five passes defensed, 19 quarterback hurries, two forced fumbles and two fumble recoveries. He started 14 games over his final two seasons and appeared in three CFP National Championship contests with two victories.

AS A SENIOR (2017), played and started 12 games and tied for the team lead in tackles with 74. He led the Crimson Tide with 13 tackles for loss despite missing a pair of games due to injury. Also posted seven quarterback hurries, six sacks, three passes defensed, one forced fumble and one fumble recovery. Named First Team All-American by the AFCA, Associated Press First Team All-SEC and Second Team All-SEC by conference coaches. Chosen as one of 15 semifinalists for the Butkus Award. Tabbed to the Nagurski Trophy Preseason Watch Lists and earned Second Team Preseason All-American recognition by Phil Steele.

- Against Arkansas (10/14), totaled six tackles, a career-high 3.5 tackles for loss, two sacks, two quarterback pressures and one forced fumble.
- Against LSU (11/4), posted a season-high 10 tackles and added one sack
- Against Georgia (1/8/18), recorded eight tackles and 1.5 tackles for loss in the CFP National Championship win.

AS A JUNIOR (2016), saw action in 14 games with two starts in his first season at inside linebacker, entering the starting lineup after an injury to Shaun Dion Hamilton. Totaled 53 tackles, four sacks, 4.5 tackles for loss, two passes defensed, six quarterback hurries, one forced fumble and one fumble recovery.

- Against Kentucky (10/1), recorded a then-career-high five tackles, one sack, one quarterback pressure and one forced fumble.
- Against Clemson (1/9/17), set a single-game career-high 11 tackles in the CFP National Championship Game.

AS A SOPHOMORE (2015), saw action in 14 games as outside linebacker and on special teams. Totaled 10 tackles, four sacks, four tackles for loss and three quarterback hurries.

 Against Clemson (1/11/16), recorded three tackles and both of the Crimson Tide's sacks in the CFP National Championship victory.

AS A FRESHMAN (2014), appeared in 13 games as a true freshman and totaled 15 tackles, a sack, two tackles for loss and three quarterback hurries.

- Against Florida Atlantic (9/6), registered two tackles, his first career sack for a 10-yard loss, and one quarterback pressure.
- Graduated from Alabama in December 2017 with a degree in psychology.

- Attended Auburn (Ala.) High School where he became a five-star prospect. Ranked as the No. 2 outside linebacker in the nation and No. 52 overall player by ESPN. Rated as ESPN's No. 4 player in Alabama and No. 30 player in the Southeast Region. Named First Team 6A All-State by the Alabama Sports Writers Association as a senior, and named ASWA 6A Lineman of the Year.
- As a senior, finished with 77 tackles, 17.5 sacks, five passes defensed, three forced fumbles, one fumble recovery and one blocked punt.
- Son of Chenavis and Alan Evans.
- Evans is the second oldest of five children. He has one younger brother and three sisters.
- List of favorites: (TV show) "Martin"; (movies) "Transformers"; (musicians) Green Day, Boys II Men, James Brown, Michael Jackson, Prince, Jodeci; (song on his pregame playlist) "No Heart" by 21 Savage; (athlete as a child) LeBron James; (food) chicken fettuccine; and (guilty pleasure) cheesecake.
- Follow Evans on Twitter @616evans4 and Instagram at @r.blade_.
- Born Alan Rashaan Evans on Nov. 8, 1995 in Auburn, Ala.

				RA	SHA	AN	EVA	NS'	COLI	LEG	E ST	ATI	STIC	S				
REGUI	LAR SEASO	N		TAC	KLES					П	NTERC	EPT	ONS		F	UMBI	_ES	
Year	Team	GP	GS	Tot	Solo	Asst	Sk	Yds	TFL	No	Yds	Lg	TD	PD	FF	FR	Yds	
2014	Alabama	13	0	15	11	4	1.0	10.0	2.0	0	0	-	0	0	0	0	0	
2015	Alabama	14	0	10	7	3	4.0	28.0	4.0	0	0	-	0	0	0	0	0	
2016	Alabama	14	2	53	32	21	4.0	16.0	4.5	0	0	-	0	2	1	1	0	
2017	Alabama	12	12	74	35	39	6.0	41.0	13.0	0	0	-	0	3	1	1	47	
Colleg	e Totals	53	14	152	85	67	15.0	95.0	23.5	0	0	-	0	5	2	2	47	

Single-Game Highs

Tackles - 11 vs. Clemson (1/9/17) Sacks - 2 (Twice, last vs. Arkansas, 10/14/17) Tackles For Loss - 3.5 vs. Arkansas (10/14/17)

Additional Statistics

Blocked Field Goal - 1 for 29 yards vs. Florida State (9/2/17)



PRO: The Titans used a 2018 sixth-round pick on Washington State signal caller Luke Falk. The 6-foot-4-inch, 215-pounder had a prolific collegiate career setting Pac-12 and school records with 14,486 passing yards, 119 passing touchdowns and 1,404 pass completions. The three-time All-Pac-12 selection collected a school record 27 wins, including a school-best seven fourth-quarter comeback victories and won the Burlsworth Trophy, given to nation's top former walk-on. Falk's gaudy statistics were complemented by solid leadership and an excellent reputation off the field, earning him numerous accolades.

CAREER HIGHLIGHTS:

- Falk broke Marcus Mariota's Pac-12 career record for total offense with 14,086 yards.
- Falk set Pac-12 Conference and Washington State career records with 14,486 passing yards, 119 passing touchdowns, 1,404 pass completions and 2,055 pass attempts.
- As a senior, Falk led the Pac-12 in touchdown passes (30), finished second in passing yards per game (299.4) and third in passing yards (3,593).
- As a junior, Falk was selected to All-Pac-12 Conference second team after completing 443 of 633 passes for 4,468 passing yards which were third-most in the country and third-most in Cougars' single-season history.
- As a sophomore, Falk connected on 448 of 645 passes for 4,566 yards with 38 touchdown and eight interceptions. He led the nation in passing average at 380.5 ypg and was third in total offense at 370.9 ypg, while completing 69.4 percent of his passes, second nationally.

TITANS TIDBITS:

- Falk overcame a lot to become Washington State's all-time leading passer. He arrived in Pullman as a walk on and started his career seventh on the Cougars' quarterback depth chart.
- Falk loves dogs, especially his labradoodle named Cayenne and he has contemplated creating a #TeamCayenneMovement.

CAREER TRANSACTIONS:

• The Logan, Utah, native was selected by the Titans in the sixth round (199th overall) of the 2018 NFL Draft.

COLLEGE:

- Appeared in 43 games with 40 starts for Washington State and set a school record with 27 wins. Set Pac-12 Conference and WSU career records for passing yards (14,486), total offense (14,086), passing touchdowns (119), pass completions (1,404), pass attempts (2,055) and total plays (2,306).
- Set Washington State records with six Pac-12 Offensive Player of the Week Awards, 30 300-yard games and a 66.9 career completion percentage.
- Owns the school record with seven career fourth-quarter comeback wins.

AS A SENIOR (2017), started 12 games and completed 357 of 534 passes for 3,593 yards with 30 touchdowns and 13 interceptions. Led Pac-12 in touchdown passes (30), second in passing yards per game (299.4) and third in passing yards (3,593). Posted seven 300-yard games and had 49 passes of 20+ yards including 12 for touchdowns. Missed the Holiday Bowl with a wrist injury. Named All-Pac-12 Conference honorable mention and won the Burlsworth Trophy, given to nation's top former walk-on. Earned Pac-12 All-Academic honorable mention.

 Against Montana State (9/2), opened the season completing his first 20 passes and posted 311 yards and three touchdowns, breaking WSU career record for passing touchdowns.

- Against Boise State (9/9), set WSU career records for passing yards and total offense.
- Against Oregon State (9/16), threw for 396 yards and matched a Cougars' record with six touchdown passes, earning Davey O'Brien Quarterback of the Week and Pac-12 Offensive Player of the Week honors.
- Against Nevada (9/23), passed for 478 yards and five touchdowns, earning Manning Award Quarterback of the Week accolades.
- Against Colorado (10/21), threw three touchdowns and rushed for a career-best 41 yards including a career-long 14-yarder. Broke Marcus Mariota's Pac-12 record for total offense and Jason Gesser's WSU record for wins by a QB with career win No. 25.
- Against Stanford (11/4), passed for 337 yards and three touchdowns breaking Sean Mannion's Pac-12 record for passing yards and recorded his seventh career fourth-quarter comeback win. Also earned Pac-12 Offensive Player of the Week.
- At Utah (11/11), threw for 311 yards and three touchdowns, with his oneyard touchdown pass to Kyle Sweet in the second quarter breaking Matt Barkley's Pac-12 record for career touchdown passes.
- AS A JUNIOR (2016), named to All-Pac-12 Conference second team after starting all 13 games and completing 443 of 633 passes for 4,468 passing yards which were third-most in the country and third-most in Cougars' single-season history. Tossed 38 touchdowns, tying his own WSU single-season record. Completed 70 percent of his passes, second-best percentage in WSU single-season history. Recorded nine 300-yard efforts, including three 400-yard games. Named finalist for Manning Award, Johnny Unitas Golden Arm Award, Burlsworth Trophy (top former walk-on) and semifinalist for Maxwell Award, Davie O'Brien Award and Walter Camp Football Foundation Player of the Year. Named Pac-12 All-Academic honorable mention.
- At Boise State (9/10), connected on 55 of 71 passes for 480 yards with four touchdowns.
- At Stanford (10/8), went 30 of 41 for 357 yards and four touchdowns in win at the No. 15 Cardinal, earning Manning Award National Player of the Week.
- At Oregon State (10/29), notched his fifth career fourth-quarter comeback win after completing 33 for 46 passes for 415 yards with five touchdowns.
- Against Arizona (11/5), set a Pac-12 and WSU single-game record for completion percentage (30+ completions) after connecting 32 of 35 passes (91.4) for 311 yards and four touchdowns. Earned College Football Performance National Player of the Week.
- Against California (11/12), threw for 373 yards and five touchdowns in win over the Golden Bears.
- At Colorado (11/19), posted 325 passing yards and three touchdowns at the No. 12-ranked team.
- AS A SOPHOMORE (2015), started in 12 games before missing the Apple Cup. Earned 2015 All-Pac-12 first-team honors. Named Burlsworth Trophy finalist, signifying the nation's top player who began his career as a walk-on. Completed 448 of 645 passes for 4,566 yards with 38 touchdowns and eight interceptions. Led the nation in passing average at 380.5 ypg and was third in total offense at 370.9 ypg. Completed 69.4 percent of his passes, second nationally. Was fourth in nation and second among all Power 5 schools, with 38 passing touchdowns. Named 2015 Pac-12 All-Academic honorable mention.
- At Rutgers (9/12), named Pac-12 Offensive Player of the Week after throwing for 478 yards and four touchdowns, including a 10-play, 90-yard drive capped with a touchdown pass to River Cracraft with 13 seconds left

for a 37-34 win.

- At Oregon (10/10), threw for 505 yards and five touchdowns without an interception in a win.
- Against Oregon State (10/17), earned Davey O'Brien "Great 8"
 Performance of the Week after completing 39 of 50 passes for 407 yards and six touchdowns, all in the first half, in victory over the Beavers.
- At Arizona (10/24), named Walter Camp National FBS Player of the Week after completing 47 of 62 passes for 514 yards and five touchdowns.
 Also named Pac-12 Offensive Player of the Week for that performance, one of three times he garnered the award during the season, and Maxwell Award Player of the Week.
- Against Arizona State (11/7), completed 36 of 55 passes for 497 yards and five touchdowns in a win.
- At UCLA (11/14), earned his third Pac-12 Player of the Week honors after leading the Cougars on a 75-yard drive, capped by a 21-yard touchdown pass to Gabe Marks with three seconds left in a 31-27 win.
- Against Miami (12/26), named MVP of Sun Bowl after throwing for 300 yards with two touchdowns in 20-14 win over the Hurricanes.

AS A REDSHIRT FRESHMAN (2014), appeared in six contests, starting final three games. Completed 156 of 243 pass attempts for 1,859 yards with 13 touchdowns and seven interceptions. Averaged 309.8 yards-per game, posted four 300-yard passing games, threw multiple touchdowns four times.

- At Nevada (9/5), made collegiate debut for one play.
- Against Portland State (9/13), his second career completion was an 84-yard touchdown.
- Against Southern Cal (11/1), came in for injured Connor Halliday against the Trojans and completed 38 of 57 passes for 346 yards with two touchdowns (9, 12) and one interception.
- At Oregon State (11/8), made his first career start and went 44-for-61 for 471 yards and five touchdowns, the most yards and touchdowns thrown by a Cougar quarterback in first career start. Named Pac-12 Conference Player of the Week following win against the Beavers.
- At Arizona State (11/22), recorded third-most pass attempts in school history (74), fourth-most completions in school history (45) and secondmost yards in school history (601). Threw three touchdowns and four interceptions, also rushed for one-yard touchdown.
- Against Washington (11/29), in his first career Apple Cup, went 27-of-49 for 355 yards with two touchdowns and two interceptions.
- Walked-on the football team in Fall of 2013 and redshirted that season.
- Graduated from Washington State in Spring 2017 with a degree in social sciences.

PERSONAL:

- · Engaged to Mallori Lindberg.
- Attended Logan (Utah) High School and was a three-year letterwinner.
- As a senior, earned first-team All-State and All-Region honors after throwing for 3,618 yards and 36 touchdowns. Set Utah high school single-season records for pass attempts (562) and completions (330). Selected to play in the Utah High School All-Star game.
- As a junior, attended Oaks Christian High School in Westlake Village, Calif.
- As a sophomore, earned first-team All-Region and All-Valley League honors after passing for 1,486 yards and 17 touchdowns. Completed 132 of 210 passes and threw just four interceptions.
- Was a three-year letterwinner in basketball, earning first-team All-Region honors as a junior.
- List of favorites: (movie) "Forrest Gump"; (TV show) "Game of Thrones"; (band) Imagine Dragons; (food) My Nana's pork chops with gravy and mashed potatoes; (guilty pleasure) cookies; (biggest fear) Three S's spiders, snakes and sharks; (team as a child) Utah Jazz and (athlete as a child) Tom Brady.
- Born Lucas Andrew Falk on Dec. 28, 1994 in Salt Lake City, Utah.

		LUK	E FAL	.K'S C	OLLEG	E STA	TIST	ICS					
Year Team	GP/GS	۸44	Cmn	Pct	PASSII	NG Yd/Att	TD	INT	۱a	Sk	Yds	Pot	
Year Team 2013 Washington Sta		Att	Cmp	PGL		edshirt S		IIN I	Lg	3K	1 45	Rat	-
<u> </u>													
2014 Washington Sta	te 6/3	243	156	64.2	1,859	7.7	13	7	84t	17	117	140.4	
2015 Washington Sta	te 12/12	645	448	69.5	4,566	7.1	38	8	75	38	282	145.9	
2016 Washington Sta	te 13/13	633	443	70.0	4,468	7.1	38	11	66	30	196	145.6	
2017 Washington Sta	te 12/12	534	357	66.9	3,593	6.7	30	13	61	39	264	137.0	
College Totals	43/40	2.055	1.404	68.3	14.486	7.0	119	39	84t	124	859	142.8	

Washington State Single-Game Highs

Attempts - 74 (Twice, last at Oregon 10/10/15)

Completions - 55 at Boise State (9/10/16)

Passing Yards - 601 at Arizona State (11/22/14)

Touchdown Passes - 6 (Twice, last vs. Oregon State 9/16/17)

Had Intercepted - 5 at California (10/13/17)

Long Completion - 84t vs. Portland State (9/13/14)

Passer Rating - 203.8 vs. Arizona (11/5/16)





PRO: The Titans signed Anthony Firkser during the 2018 offseason to add competition and depth to the tight end position. The 6-foot-2-inch, 246-pounder out of Harvard was originally signed as a rookie free agent by the New York Jets following the 2017 NFL Draft and has also spent time on the Kansas City Chiefs practice squad.

TITANS TIDBITS:

- Firkser grew up playing basketball and both roller and ice hockey at elite levels and didn't begin playing football until his sophomore year of high school.
- During the 2018 offseason, Firkser prepared for and took the actuarial credential exams in hopes of potentially pursuing a post-football career as an actuary.
- He volunteers with his former high school football coach to help train and give advice to aspiring young football players in his hometown community of Manalapan, N.J.

CAREER TRANSACTIONS:

- The Manalapan, N.J., native was originally signed by the New York Jets as an undrafted free agent on May 5, 2017.
- Released by the Jets on Sept. 2, 2017.
- Signed by the Kansas City Chiefs to the team's practice squad on Nov. 29, 2017.
- Signed by the Chiefs to a futures contract on Jan. 8, 2018.
- Released by the Chiefs on April 30, 2018.
- Signed by the Titans on May 14, 2018.

SEASON RECAPS:

2017 (0/0 - Kansas City): Spent training camp with the Jets but was released prior to the start of the regular season. Signed to the Chiefs practice squad for the final five weeks of the regular season and during the playoffs.

COLLEGE:

 Appeared in 29 games with 24 starts over four seasons at Harvard (2013-16) and caught 99 passes for 1,559 yards and 14 touchdowns. Ranks 12th all-time in school history in receptions, ninth all-time in receiving yards and sixth all-time in touchdown receptions. Named to the All-Ivy League second team as both a junior and sophomore.

- As a senior (2016), started all 10 games for Harvard and made 45 receptions for 702 yards and seven touchdowns.
- As a junior (2015), started nine games and caught 22 passes for 372 yards and three touchdowns. Named to the All-Ivy League second team for the second consecutive season.
- As a sophomore (2014), appeared in 10 games for Harvard and made 32 catches for 485 yards and four touchdowns. Tied for first on the team in touchdown receptions and ranked second on the squad in both catches and yards. Named to the All-Ivy second team.
- As a freshman (2013), did not see game action.
- Graduated from Harvard in 2017 with a degree in applied mathematics.

PERSONAL .

- Attended Manalapan (N.J.) High School, where he was named All-Shore Offensive Player of the Year as a senior wide receiver. Also was a two-time All-Shore first team selection.
- Set Manalapan's records in receptions (110), receiving yards (2,118) and touchdown receptions (19).
- · Was also a four-year letterwinner in basketball.
- He enjoys pencil drawings, jigsaw puzzles and playing online collectible card games.
- · Brother, Josh, played football at Wagner.
- Son of Alex and Donna Firkser.
- Follow Firkser on Instagram at @asapfirk.
- Born Anthony Paul Firkser on Feb. 19, 1995 in Manalapan, N.J.

			ANTHO	NY F	IRKSE	R'S N	IFL ST	ATISTI	CS				
REGULAR SEASON				REC	EIVING				RUSH	ING			
Year Team	GP	GS	No	Yds	Avg	Lg	TD	Att	Yds	Avg	Lg	TD	
2017 Kansas City					Pra	actice So	quad						
NFL Totals	0	0	0	0	0.0	-	0	0	0	0.0	-	0	



PRO: The Titans originally signed David Fluellen at the beginning of the 2015 training camp to add depth to the running back rotation. The former University of Toledo product is a hard-nosed ball carrier that displays good vision and an athletic frame. The 5-foot-11-inch, 224-pounder spent the entire 2015 season and most of the 2016 campaign on the Titans' practice squad. He earned a permanent spot on the 53-man roster in 2017. Prior to his arrival in Tennessee, Fluellen spent time with the Philadelphia Eagles and Indianapolis Colts.

TITANS TIDBITS:

- Fluellen's favorite personal moment in sports growing up was his first touchdown when he was eight years old. He strip-sacked the quarterback, picked up the fumble and ran it in.
- He is married to Nashville TV anchor/reporter Desiree Wiley, who works for NBC affiliate WSMV-4.
- Fluellen enjoys bowling, mini-golf and watching movies with his wife in his free time.
- He hosted the first annual David Fluellen Football Camp in June 2018 at his high school alma mater in New York, Lockport High School.

CAREER TRANSACTIONS:

- The Lockport, N.Y., native was originally signed by the Philadelphia Eagles as a rookie free agent on May 10, 2014.
- Traded by the Eagles to the Indianapolis Colts for kicker Cody Parkey on Aug. 20, 2014.
- Released by the Colts on Aug. 30, 2014.
- Signed by the Titans as a free agent on July 30, 2015.
- Waived by the Titans on Sept. 5, 2015 and signed to the team's practice squad a day later.
- Signed by the Titans to a future contract on Jan. 4, 2016.
- Released by the Titans on Sept. 3, 2016 and signed to the team's practice squad a day later.
- Signed by the Titans to the active roster from their practice squad on Nov.
 2016.
- Released by the Titans on Dec. 12, 2016 and signed to the team's practice squad two days later.
- Re-signed by the Titans on Jan. 2, 2017.

SEASON RECAPS:

2017 (16/0, 2/0): Saw action in all 16 games as a reserve primarily on special teams and notched nine special teams tackles. Carried the ball four times for 21 yards. Played as a reserve in his first two career postseason contests and notched a special teams stop. Tied for the team lead in special teams tackles once in 2017 (at CLE). Appeared in his first career NFL game against Oakland (9/10/17).

- Against Oakland (9/10), saw action as a reserve on special teams in his NFL debut.
- At Jacksonville (9/17), played as a reserve at running back and carried the ball three times for 18 yards. Collected a special teams tackle on coverage units.
- At Houston (10/1), played as a reserve on special teams and saw limited action at running back. Carried the ball once for three yards.
- Against Baltimore (11/5), played as a reserve on special teams and notched two tackles on coverage units.
- Against Jacksonville (12/31), registered two special teams tackles on coverage units.
- At Kansas City (1/6), played as a reserve at running back and on special teams in his first career postseason game. Posted a special teams tackle

on coverage units.

2016 (0/0): Spent the first nine weeks of the season on the Titans' practice squad before being elevated to the 53-man roster on Nov. 8. Was inactive for four games. Was released on Dec. 12 and spent the final three weeks on the team's practice squad.

2015 (0/0): Spent the entire season on the Titans' practice squad.

COLLEGE

- A two-time first-team All-MAC selection, Fluellen finished his collegiate career fourth on Toledo's all-time rushing list with 3,336 rushing yards.
- As a senior (2013), gained 1,121 yards rushing despite missing most of four games due to injuries. Added 10 touchdowns during his senior campaign, earning first-team All-MAC honors for his play.
- As a junior (2012), garnered first-team All-MAC accolades after finishing eighth in the nation with 124.8 yards per game. His 1,498 rushing yards ranked fifth all-time at Toldeo and his 13 touchdowns were a career high.
- Surpassed the 100-yard mark in six straight games as a junior, including a trio of 200-plus contests.
- As a sophomore (2011), ranked third on the team with 493 rushing yards.
- As a true freshman (2010), gained 224 yards and score one touchdown on 38 carries.
- Earned his degree in criminal justice at Toledo.

PERSONAL:

- Married to Desiree Wiley, the couple resides in Nashville.
- Earned first-team All-Western New York and first-team Class AA all-state honors as a senior at Lockport High School after rushing for 1,638 yards and 19 touchdowns as a senior.
- Finished his career as Lockport's all-time leading rusher with 4,744 yards and was named the Class AA Co-Player of the Year as a senior, in addition to being named a top five finalist for the New York State Player of the Year award.
- Son of David Fluellen Sr. and Arletha.
- His brother, Jhamal Fluellen, was a running back at Syracuse and Maine. He also has five sisters.
- List of favorites: (actor) Denzel Washington; (movie) "300"; (restaurant) Chipotle; (musician) Drake; and (athlete as a child) Michael Jordan.
- Born David Fluellen on Jan. 28, 1992 in Lockport, N.Y.

								D	A	/ID) FL	UE.	LL	EN.	'S GA	W	IE-E	3Y -	GA	ME									
2017 Ter	ness	ee Tit	ans			RUS	SHING				R	ECEIVII	NG		Nov 26	@	Ind	W	р	0	0	-	0	0	0	0	-	0	0
Date		Орр	W/L	P/S	Att	Yds	Avg	Lg	TD	No	Yds	Avg	Lg	TD	Dec 3		Hou	W	p	0	0	-	0	0	0	0	-	0	0
Sept 10		Oak	L	р	0	0	-	0	0	0	0	-	0	0	Dec 10	@	Ari	L	р	0	0	-	0	0	0	0	-	0	0
Sept 17	@	Jax	W	р	3	18	6.0	10	0	0	0	-	0	0	Dec 17	@	SF	L	p	0	0	-	0	0	0	0	-	0	0
Sept 24		Sea	W	р	0	0	-	0	0	0	0	-	0	0	Dec 24		LAR	L	р	0	0	-	0	0	0	0	-	0	0
Oct 1	@	Hou	L	p	1	3	3.0	3	0	0	0	-	0	0	Dec 31		Jax	W	р	0	0	-	0	0	0	0	-	0	0
Oct 8	@	Mia	L	р	0	0	-	0	0	0	0	-	0	0	Totals			9-7	16/0	4	21	5.3	10	0	0	0	-	0	0
Oct 16		Ind	W	p	0	0	-	0	0	0	0	-	0	0	Playoffs														
Oct 22	@	Cle	W	p	0	0	-	0	0	0	0	-	0	0	Jan 6	@	KC	W	р	0	0	-	0	0	0	0	-	0	0
Nov 5		Bal	W	p	0	0	-	0	0	0	0	-	0	0	Jan 13	@	NE	L	р	0	0	-	0	0	0	0	-	0	0
Nov 12		Cin	W	p	0	0	-	0	0	0	0	-	0	0	Totals			1-1	2/0	0	0	0.0	0	0	0	0	0.0	0	0
Nov 16	@	Pit	L	p	0	0	-	0	0	0	0	-	0	0	l														

				DAVI	D FLU	ELLEN	N'S NI	FL STA	TISTIC	S				
REGU	LAR SEASON				RUSI	HING				RECE	IVING			
Year	Team	GP	GS	No	Yds	Avg	Lg	TD	Att	Yds	Avg	Lg	TD	
2015	Tennessee	0	0			Pra	actice So	quad						
2016	Tennessee	0	0	0	0	-	0	0	0	0	-	0	0	
2017	Tennessee	16	0	4	21	5.3	10	0	0	0	-	0	0	
NFL T	otals	16	0	4	21	5.3	10	0	0	0	-	0	0	
PLAY					RUSI						IVING			
<u>Year</u>	Team	GP	GS	No	Yds	Avg	Lg	TD	Att	Yds	Avg	Lg	TD	
2017	Tennessee	2	0	0	0	0.0	0	0	0	0	-	0	0	
NFL T	otals	2	0	0	0	0.0	0	0	0	0	-	0	0	

Single-Game Highs
Rushes - 3 at Jacksonville (9/17/17)
Rushing Yards - 18 at Jacksonville (9/17/17) Long Rush - 10 at Jacksonville (9/17/17)

Additional Statistics

Special Teams Tackles - 9 (2017)

Playoff Statistics

Special Teams Tackles - 1 (2017) Kickoff Return - 1 for 12 yards (2017)





PRO: The Titans signed Blaine Gabbert in the 2018 offseason to provide a veteran presence among the team's quarterbacks. Gabbert spent the seven previous seasons with the Jacksonville Jaguars, San Francisco 49ers and Arizona Cardinals. In 2017, the former first-round pick started five games for the Cardinals and completed 95 of 171 passes for 1,086 yards with six touchdowns and six interceptions.

CAREER HIGHLIGHTS:

- In 2015, Gabbert started eight games for the San Francisco 49ers and set career highs in completion percentage (63.1), yards per attempt (7.2), passer rating (86.2) and rushing yards (185). Completed 178 of 282 pass attempts for 2,031 yards with 10 touchdowns.
- As a rookie in 2011, Gabbert started 14 of 15 games for the Jacksonville Jaguars and connected on 210 of 413 pass attempts for 2,214 yards with 12 touchdowns.

TITANS TIDBITS:

- Gabbert was invited to participate in the Elite 11 quarterback camp in the summer of 2007 where he won the camp MVP honors.
- Gabbert enjoys deep sea fishing and fly fishing in his free time. Has caught a wide variety of fish, from sailfish and tuna, to salmon, trout and bass.
- At the age of 13, Gabbert began training at Hammer Bodies, a fitness center in Missouri, where he trained like a college and professional athlete.
 He trained at the same facility as NBA players David Lee as well as Tyler and Ben Hansbrough.

CAREER TRANSACTIONS:

- The Ballwin, Mo., native was originally selected by the Jacksonville Jaguars in the first round (10th overall) of the 2011 NFL Draft.
- Traded from Jacksonville to the San Francisco 49ers for a 2014 sixth-round draft choice on March 11, 2014.
- Signed by the 49ers as an unrestricted free agent on March 12, 2015.
- Signed by the Arizona Cardinals as an unrestricted free agent on May 11, 2017.
- Signed by the Titans as an unrestricted free agent on April 3, 2018.

SEASON RECAPS:

2017 (5/5 - Arizona): Started five games and completed 95 of 171 passes for 1,086 yards with six touchdowns and six interceptions for a 71.9 passer rating. Was inactive for the first seven weeks of the season. Did not play in four games.

- At Houston (11/19), connected on 22 of 34 passes for 257 yards and a career-high three touchdowns for a 92.4 passer rating in his Cardinals debut.
- Against Jacksonville (11/26), led the Cardinals on two fourth quarter scoring drives, completing both of his passes for 22 yards on the final possession his fourth career game-winning drive against the NFL's No. 1 overall defense, No. 1 pass defense and No. 1 scoring defense. Threw for 241 yards with two touchdowns for a 83.3 passer rating.
- Against Tennessee (12/10), led the Cardinals to a 12-7 comeback victory on 10-of-12 passing for 122 yards in the second half.

2016 (6/5 - San Francisco): Started five of the six games he appeared in, completing 91 of 160 pass attempts for 925 yards with five touchdowns and six interceptions. Rushed for 173 yards and a career-high two touchdowns on 40 attempts. Did not play in seven games and was inactive for three contests.

• Against Los Angeles Rams (9/12), started in the season opener and

completed 22 of 35 pass attempts for 170 yards and a touchdown in a 28-0 victory.

- At Carolina (9/18), posted season-highs with 243 passing yards and two touchdown passes.
- Against Arizona (10/6), threw for 162 yards and a touchdown while rushing for a career-high 70 yards and a touchdown on 10 carries.

2015 (8/8 - San Francisco): Started all eight games he appeared in and completed 178 of 282 pass attempts for 2,031 yards with 10 touchdowns, seven interceptions and a passer rating of 86.2. Established career highs in completion percentage (63.1), yards per attempt (7.2), passer rating (86.2) and rushing yards (185). Started the final eight games of the season and completed at least 60 percent of his pass attempts in seven contests and threw for at least one touchdown in all eight games. Finished with a passer rating of 90.0+ in four games and 80.0+ in six others. Did not play in the first eight games of the season.

- Against Atlanta (11/8), made his first start of the season and completed 15 of 25 pass attempts for 185 yards and two touchdowns in a 17-16 victory.
- At Seattle (11/22), completed 22 of 34 pass attempts for 264 yards with a touchdown and a 98.2 passer rating.
- Against Arizona (11/29), posted a season-high 69.4 completion percentage (25 of 36) while throwing for 318 yards for a 94.4 passer rating.
- At Chicago (12/6), made his fourth start of the season and led the 49ers to a dramatic come-from-behind OT victory. With the 49ers trailing by seven late in the fourth quarter, had the first rushing touchdown of his career on a 44-yard run to tie the game at 20-20 and force overtime. On the 49ers second possession of overtime, threw a 71-yard game-winning touchdown pass to Torrey Smith.
- At Detroit (12/27), completed 22 of 33 pass attempts for 225 yards with two touchdowns for a season-high 106.3 passer rating.
- Against St. Louis (1/3), led the 49ers to their second overtime victory of the season in the finale while throwing for a career-high 354 yards. Led a pair of 12-play scoring drives in the second half to force overtime and then completed three of four pass attempts for 54 yards to set up a gamewinning 23-yard field goal in the extra session.

2014 (1/0 - San Francisco): Served as the backup to starter Colin Kaepernick for all 16 games in his first season with the 49ers after being acquired by the team in a March trade.

- At Denver (10/19), made his lone appearance of the season and completed three of seven pass attempts for 38 yards with a touchdown.
- **2013 (3/3 Jacksonville):** Started three games in his third and final season with the Jaguars. Was inactive for four games and dressed, but did not play in final nine games. Completed 42 of 86 pass attempts for 481 yards with one touchdown and seven interceptions.
- Against Kansas City (9/8), started in the season opener and suffered a hand injury that kept him out of the next two games.
- At St. Louis (10/6), started and completed nine of 19 passes for 181 yards with one touchdown and two interceptions. Had four completions of 20-plus yards including a 67-yard touchdown pass to Justin Blackmon in the first quarter. Left the game in the third quarter with a hamstring injury and did not return.

2012 (10/10 - Jacksonville): Started the first 10 games before an arm injury suffered in Week 11 placed him on injured reserve. Completed 162 of 278 pass attempts for 1,662 yards with nine touchdowns and six interceptions. Had 200-plus passing yards in three consecutive games for

the first time in his career and recorded 18 completions of 20-plus yards with three resulting in touchdowns.

- At Minnesota (9/9), completed 23 of 39 pass attempts for a then-career high 260 yards and a 96.1 passer rating in the season opener. Posted a one-yard touchdown pass to Marcedes Lewis in the second quarter and hooked up with Cecil Shorts for a 39-yard scoring play in the fourth quarter.
- At Indianapolis (9/23), connected with Cecil Shorts for an 80-yard touchdown that gave club a 22-17 lead with 45 seconds remaining in the fourth quarter. It marked the longest completion of his career and tied for the third-longest in franchise history.
- At Oakland (10/21), connected with Cecil Shorts on a 42-yard touchdown pass in the first quarter. Connected on eight of 12 pass attempts for 110 yards before leaving the game in the second quarter with a left shoulder injury.
- At Green Bay (10/28), established then-career highs in completions (27) and attempts (49) while posting his first career 300-yard outing with 303 yards.
- Against Detroit (11/4), completed 27 of 38 pass attempts for 220 yards with two touchdowns and two interceptions, marking the second consecutive game with 27 completions.
- **2011 (15/14 Jacksonville):** Started 14 of 15 games during his first NFL season, the most starts by a rookie quarterback in Jaguars history. Completed 210 of 413 pass attempts for 2,214 yards with 12 touchdowns and 11 interceptions. Had at least one touchdown pass in 10 of 14 starts. Rushed 48 times for 98 yards. Did not play in the regular season opener.
- At N.Y. Jets (9/18), made his NFL debut in the fourth quarter and completed five of six pass attempts for 52 yards in two offensive series.
- At Carolina (9/25), made his first career start and completed 12 of 21 pass attempts for 139 yards with a touchdown and interception. Hooked up with Mike Thomas for a 36-yard touchdown pass as time expired in the first half for his first career touchdown pass.
- Against Cincinnati (10/9), connected with Jason Hall on a 74-yard touchdown pass in the fourth quarter, the fifth-longest touchdown pass in franchise history. Completed 15 of 28 attempts for 221 yards and 91.5 passer rating.
- At Indianapolis (11/13), completed 14 of 21 pass attempts for 118 yards, a touchdown and interception. Connected on eight of nine passes for 70 yards and a touchdown in the second half to earn his first career road win.
- At San Diego (12/5), completed 19 of 33 attempts for 195 yards, a season-high two touchdowns and an 82.3 passer rating.
- Against Tampa Bay (12/1), threw two touchdown passes, giving him multiple touchdown passes in consecutive games.

COLLEGE:

- Started 26 of 31 games in three seasons at Missouri and completed 568 of 933 pass attempts for 6,822 yards with 40 touchdowns and 18 interceptions. Posted an 18-8 record as a starter. His 6,822 passing yards ranked third in school history while his passer efficiency rating of 132.6 is topped only by Chase Daniel (148.9) in school annals. Left school following his junior season.
- As a junior (2010), started all 13 games and completed 301 of 475 pass attempts for 3,186 yards with 16 touchdowns and nine interceptions. Added 232 rushing yards on 112 carries. Directed team to 10-3 record and a share of the Big 12 Conference North Division title, only the third 10-win regular season in school history at the time. Selected All-Big 12 honorable mention by the league's coaches and second-team Academic All-Big 12 selection. Threw for a school bowl-record 434 yards and a touchdown in the Insight Bowl.
- As a sophomore (2009), started all 13 games in his first season as a starter and guided the team to eight wins. Earned second-team All-Big 12 honors and was a first-team Academic All-Big 12 selection. Connected on 262 of 445 passing for 3,593 yards with 24 touchdowns and nine interceptions. Added 204 rushing yards and three toudowns.
- As a true freshman (2008), saw action in five games behind Chase Daniel and completed five of 13 passes for 43 yards. Rushed six times for 22 vards.
- Majored in business at Missouri.

PERSONAL:

- Attended Parkway West (Ballwin, Mo.) High School. Earned MVP honors at EA Sports Elite 11 QB camp prior to his senior season. Also played in U.S. Army All-America Bowl and was the consensus No. 1 player in state of Missouri.
- As a senior (2007), played in only five games, as he began the year

with an injured foot, and then was lost for season with a shoulder injury. Finished with 623 passing yards and five touchdowns.

- As a junior (2006), led the team to 8-3 mark including a trip to state playoffs. Connected on 119 of 231 passing for 1,523 yards and 20 touchdowns while rushing for 458 yards and eight touchdowns.
- · Also lettered in baseball and earned all-conference honors.
- Follow Gabbert on Twitter and Instagram at @BlaineGabbert.
- Born Blaine Williamson Gabbert on Oct. 15, 1989 in Ballwin, Mo.

							BL	AIN	E G	ABI	BEF	RT'S	G/	ME	-BY-	GA	ME					
2011 Jac	kson	ville Jag	uars				Р	ASSING									RI	USHING			COMBINED	RUSH + PASS
Date		Орр	W/L	P/S	Att	Cmp	Pct		/ds/Att	TD	Int	Lg	Sk	Lst	Rating	Att	Yds	Avg	Lg	TD	Yards	Touchdowns
Sept 11		Ten	W	DNP																		
Sept 18	@	NYJ	L	р	6	5	83.3	52	8.67	0	0	14	1	10	102.8	1	1	1.0	1	0	53	00
Sept 25	@	Car NO	L	S	21	12	57.1 38.1	139	6.62	1	1	36t	2	10	73.3	4	2	0.5	2	0	141 210	36
Oct 2 Oct 9		Cin	L	S S	42 28	16 15	53.6	196 221	4.67 7.89	1	0	47 74t	3	26 21	51.3 91.5	2 5	14 11	7.0 2.2	12 6	0	232	14 74
Oct 16	@	Pit	Ĺ	S	26	12	46.2	109	4.19	1	0	21	5	33	70.8	3	16	5.3	10	0	125	18
Oct 24	0	Bal	W	S	20	9	45.0	93	4.65	0	0	24	4	20	59.0	5	-1	-0.2	2	0	92	10
Oct 30	@	Hou	L	S	30	10	33.3	97	3.23	1	2	21	1	7	26.7	4	14	3.5	11	0	111	5
Nov 13	@	Ind	W	S	21	14	66.7	118	5.62	1	1	19	2	8	77.1	6	8	1.3	5	0	126	11
Nov 20	@	Cle	L	S	41	22	53.7	210	5.12	0	0	28	1	15	68.1	2	10	5.0	6	0	220	
Nov 27		Hou	L	S	29	13	44.8	136	4.69	0	1	31	6	35	44.6	1	1	1.0	1	0	137	
Dec 5		SD	L	S	33	19	57.6	195	5.91	2	1	48	2	18	82.3	6	19	3.2	5	0	214	9, 5
Dec 11	@	TB	W L	S	33	19	57.6 54.5	217	6.58	2 1	2	62	1	8	72.4	4	-3 5	-0.8	0 5	0	214	5, 5
Dec 15 Dec 24	@ @	Atl Ten	L	S S	22 42	12 21	54.5 50.0	141 198	6.41 4.71	0	1	22 22	5 1	50 11	70.5 53.5	1 1	5 4	5.0 4.0	5 4	0	146 202	16
Jan 1	w	Ind	W	S	19	11	57.9	92	4.84	1	0	23t	3	21	88.0	3	-3	-1.0	-1	0	89	23
Totals		IIIG	5-11	15/14	413	210	50.8	2,214	5.36	12	11	74t	40	293	65.4	48	98	2.0	12	0	2,312	20
				-,				,												-	, ,- =	
2012 Jac	kson							ASSING										USHING			1	RUSH + PASS
Date	6	Opp	W/L	P/S	Att	Cmp	Pct		/ds/Att	TD	Int	Lg	Sk	Lst	Rating	Att	Yds	Avg	Lg	TD	Yards	Touchdowns
Sept 9 Sept 16	@	Min	L	S S	39 19	23 7	59.0 36.8	260 53	6.67 2.79	2 1	0	39t	2	18	96.1	5	6 5	1.2 5.0	4 5	0	266 58	1, 39 5
Sept 16 Sept 23	@	Hou Ind	W	S	21	10	30.6 47.6	ეა 155	7.38	1	0	32 80t	ა 1	24 7	62.8 88.4	2	ວ 11	5.0 5.5	9	0	166	5 80
Sept 30	w.	Cin	I	S	34	23	67.6	186	5.47	1	1	23	6	43	78.8	3	19	6.3	9	0	205	2
Oct 7		Chi	Ĺ	S	33	17	51.5	142	4.30	0	2	34	3	13	37.7	2	1	0.5	2	0	143	-
Oct 21	@	Oak	Ĺ	S	12	8	66.7	110	9.17	1	0	42t	0	0	123.6	0	0		-	0	110	42
Oct 28	@	GB	L	S	49	27	55.1	303	6.18	1	0	36	2	24	80.6	1	0	0.0	0	0	303	1
Nov 4		Det	L	S	38	27	71.1	220	5.79	2	2	25	1	5	81.0	3	4	1.3	2	0	224	5, 6
Nov 8		Ind	L	S	31	18	58.1	209	6.74	0	1	52	3	24	65.1	1	10	10.0	10	0	219	
Nov 18	@	Hou	L	S	2	2	100.0	. 24	12.00	0	. 0	15	1	0	116.7	0	0	-	-	0	24	
Nov 25	@	Ten	W				Р	laced on	injured re	eserve c	on Nov.	21, 2012										
Dec 2 Dec 9	@	Buf NYJ	L																			
Dec 16	@	Mia	Ī																			
Dec 23	0	NE	Ĺ																			
Dec 30	@	Ten	Ĺ																			
Totals			2-14	10/10	278	162	58.3	1,662	5.98	9	6	80t	22	158	77.4	18	56	3.1	10	0	1,718	
							_										_					
2013 Jac	kson	•		D/G	V **	Cmm		ASSING	/do/***	TD	ln4	1 ~	GI.	1 04	Doting	N 44		USHING	1 ~	TD	1	RUSH + PASS
Date Sept 8		Opp KC	W/L	P/S S	Att 35	Cmp 16	Pct 45.7	121	/ds/Att 3.46	TD 0	Int 2	Lg 18	Sk 6	Lst 50	Rating 30.8	Att 4	Yds 16	Avg 4.0	Lg 7	TD 0	Yards 137	Touchdowns
Sept 15	@	Oak	Ī	IA	55	10	70.1	141	0.40	U	4	10	U	50	50.0	"	10	⊤. ∪	,	U	107	
Sept 22	@	Sea	Ĺ	IA																		
Sept 29	-	Ind	L	S	32	17	53.1	179	5.59	0	3	31	4	14	30.6	2	10	5.0	5	0	189	
Oct 6	@	StL	L	S	19	9	47.4	181	9.53	1	2	67t	2	3	59.2	3	6	2.0	4	0	187	67
Oct 13	@	Den	L	IA																		
Oct 20		SD	L	IA																		
Oct 27	@	SF	L	DNP																		
Nov 10	@	Ten Ari	W	DNP																		
Nov 17 Nov 24	@	Ari Hou	W	DNP DNP																		
Dec 1	@	Cle	W	DNP																		
Dec 5	0	Hou	W	DNP																		
Dec 15		Buf	L	DNP																		
Dec 22		Ten	L	DNP																		
Dec 29	@	Ind	L	DNP	_							_		_				-				
Totals			4-12	3/3	86	42	48.8	481	5.59	1	7	67t	12	67	36.0	9	32	3.6	7	0	513	
																					•	

						BL	AIN	E G	ABE	3ER	RT'S	G/	ME	-B\	/-GA	ME	CO	NT.				
2014 San	Fran	cisco 49	ers ers				Р	ASSING									R	USHING			COMBINE	D RUSH + PASS
Date		Орр	W/L	P/S	Att	Cmp	Pct	Yds \	/ds/Att	TD	Int	Lg	Sk	Lst	Rating	Att	Yds	Avg	Lg	TD	Yards	Touchdowns
Sept 7	@	Dal	W	DNP																		
Sept 14		Chi	L	DNP																		
Sept 21	@	Ari	L	DNP																		
Sept 28		Phi	W	DNP																		
Oct 5		KC	W	DNP																		
Oct 13	@	StL	W	DNP	_											١.	_		_			
Oct 19	@	Den	L	р	7	3	42.9	38	5.43	1	0	20t	0	0	100.0	1	5	5.0	5	0	43	20
Nov 2	@	StL	L	DNP																		
Nov 9	@ @	NO NYG	W	DNP DNP																		
Nov 16 Nov 23	w	Was	W	DNP																		
Nov 23		Sea	L	DNP																		
Dec 7	@	Oak	Ĺ	DNP																		
Dec 14	@	Sea	Ĺ	DNP																		
Dec 14	٠	SD	Ĺ	DNP																		
Dec 28		Ari	W	DNP																		
Totals			8-8	1/0	7	3	42.9	38	5.43	1	0	20t	0	0	100.0	1	5	5.0	5	0	43	
2015 San	Fran	cisco 49	ers				Р	ASSING									R	USHING			COMBINE	D RUSH + PASS
Date		Орр	W/L	P/S	Att	Cmp	Pct		/ds/Att	TD	Int	Lg	Sk	Lst	Rating	Att	Yds	Avg	Lg	TD	Yards	Touchdowns
Sept 14		Min	W	DNP																		
Sept 20	@	Pit	L	DNP																		
Sept 27	@	Ari	L	DNP																		
Oct 4	_	GB	L	DNP																		
Oct 11	@	NYG	L	DNP																		
Oct 18		Bal	W	DNP																		
Oct 22	@	Sea	L	DNP																		
Nov 1	@	StL	L	DNP	O.F.	45	60.0	105	7.40	0	0	44	٥	٥	76.0	,	20	4.0	10	٥	047	4 44
Nov 8 Nov 22	@	Atl Sea	W L	S S	25 34	15 22	60.0 64.7	185 264	7.40 7.76	2 1	2	41 36	0 2	0 17	76.3 98.2	8 4	32 22	4.0 5.5	10 10	0	217 286	1, 11 19
Nov 22	w	Ari	Ī	S	36	25	69.4	318	8.83	1	1	48	2	17	94.4	1	11	11.0	11	0	329	8
Dec 6	@	Chi	W	S	32	18	56.3	196	6.13	1	0	71t	4	26	84.9	6	75	12.5	44t	1	271	44r, 71
Dec 13	@	Cle	Ľ	S	28	18	64.3	194	6.93	1	0	24	9	44	96.4	3	19	6.3	11	0	213	6
Dec 20	-	Cin	Ĺ	S	50	30	60.0	295	5.90	1	3	29	4	32	58.3	2	10	5.0	6	0	305	15
Dec 27	@	Det	L	S	33	22	66.7	225	6.82	2	0	38	3	24	106.3	1	9	9.0	9	0	234	1, 16
Jan 3		StL	W	S	44	28	63.6	354	8.05	1	1	44	1	4	86.7	7	7	1.0	9	0	361	33
Totals			5-11	8/8	282	178	63.1	2,031	7.20	10	7	71t	25	164	86.2	32	185	5.8	44t	1	2,216	
2016 San	Fran	cisco 49	ers ers				Р	ASSING									R	USHING			COMBINE	D RUSH + PASS
Date		Орр	W/L	P/S	Att	Cmp	Pct		/ds/Att	TD	Int	Lg	Sk	Lst	Rating	Att	Yds	Avg	Lg	TD	Yards	Touchdowns
Sept 12	_	LAR	W	S	35	22	62.9	170	4.86	1	0	35	0	0	84.2	9	43	4.8	11	0	213	8
Sept 18	@	Car	L	S	36	17	47.2	243	6.75	2	2	75t	2	6	64.9	3	10	3.3	6	1	253	28, 1r, 75
Sept 25	@	Sea	L	S	25	14	56.0	119	4.76	0	1	20	0	0	51.9	5	22	4.4	10	0	141	**
Oct 2		Dal	L	S	23	16	69.6	196	8.52	1	1	33t	1	7	91.9	12	27	2.3	7	0	223	33
Oct 6	@	Ari	L	S	31	18	58.1	162	5.23	1	2	24	7	27	56.1	10	70	7.0	24	1	232	9, 1r
Oct 16	@	Buf	L	DNP																		
Oct 23		TB NO	L	DNP DNP																		
Nov 6 Nov 13	@	Ari	L	DNP																		
Nov 20	٣	NE	I	DNP																		
Nov 27	@	Mia	Ī	DNP																		
Dec 4	@	Chi	Ĺ	р	10	4	40.0	35	3.50	0	0	18	1	8	50.0	1	1	1.0	1	0	36	
Dec 11	_	NYJ	Ĺ	DNP		•		•	00	•	•			•	-0.0	Ι΄.	•			·		
Dec 18	@	Atl	L	IA																		
Dec 24	@	LAR	W	IA																		
Jan 1		Sea	L	IA																		
Totals			2-14	6/5	160	91	56.9	925	5.78	5	6	75t	11	48	68.4	40	173	4.3	24	2	1,098	
																					•	

						BL	AIN	E G	ABE	BER	RT'S	GA	ME	-BY	/-GAI	ME	CO	NT.				
2017 Ari:	ona (Cardinals	3				Р	ASSING									R	USHING			COMBIN	IED RUSH + PASS
Date		Орр	W/L	P/S	Att	Cmp	Pct	Yds \	/ds/Att	TD	Int	Lg	Sk	Lst	Rating	Att	Yds	Avg	Lg	TD	Yards	Touchdowns
Sept 10	@	Det	L	IA								_			_			_	_			
Sept 17	@	Ind	W	IA																		
Sept 25		Dal	L	IA																		
Oct 1		SF	W	IA																		
Oct 8	@	Phi	L	IA																		
Oct 15		TB	W	IA																		
Oct 22	@	LAR	L	IA																		
Nov 5	@	SF	W	DNP																		
Nov 9		Sea	L	DNP																		
Nov 19	@	Hou	L	S	34	22	64.7	257	7.56	3	2	28t	2	13	92.4	3	13	4.3	12	0	270	20, 11, 28
Nov 26		Jax	W	S	38	22	57.9	241	6.34	2	1	52t	1	5	83.3	6	17	2.8	9	0	258	29, 52
Dec 3		LAR	L	S	32	18	56.3	221	6.91	1	2	27	7	34	62.1	3	12	4.0	5	0	233	15
Dec 10		Ten	W	S	26	17	65.4	178	6.85	0	0	23	8	53	85.1	4	12	3.0	11	0	190	
Dec 17	@	Was	L	S	41	16	39.0	189	4.61	0	1	46	5	44	43.6	6	28	4.7	10	0	217	
Dec 24		NYG	W	DNP																		
Dec 31	@	Sea	W	DNP																		
Totals			8-8	5/5	171	95	55.6	1,086	6.35	6	6	52t	23	149	71.9	22	82	3.7	12	0	1,168	
								•														

			BLAII	NE GA	ABBER	RT'S	NFL	.ST/	ATIS	TICS						
EASON				PASSII	NG								RUS	SHING		
GP/GS	Att	Cmp	Pct	Yds	Yd/Att	TD	INT	Lg	Sk	Yds	Rat	Att	Yds	Avg	Lg	TD
15/14	413	210	50.8	2,214	5.4	12	11	74t	40	293	65.4	48	98	2.0	12	0
10/10	278	162	62.4	1,662	6.0	9	6	80t	22	158	77.4	18	56	3.1	10	0
3/3	86	42	48.8	481	5.6	1	7	67t	12	67	36.0	9	32	3.6	7	0
1/0	7	3	42.9	38	5.4	1	0	20t	0	0	100.0	1	5	5.0	5	0
8/8	282	178	63.1	2,031	7.2	10	7	71t	25	164	86.2	32	185	5.8	44t	1
6/5	160	91	56.9	925	5.8	5	6	75t	11	48	68.4	40	173	4.3	24	2
5/5	171	95	55.6	1,086	6.4	6	6	52t	23	149	71.9	22	82	3.7	12	0_
48/45	1,397	781	55.9	8,437	6.0	44	43	80t	133	879	71.5	170	631	3.7	44t	3
	GP/GS 15/14 10/10 3/3 1/0 8/8 6/5 5/5	GP/GS Att 15/14 413 10/10 278 3/3 86 1/0 7 8/8 282 6/5 160	EASON Att Cmp 15/14 413 210 10/10 278 162 3/3 86 42 1/0 7 3 8/8 282 178 6/5 160 91 5/5 171 95	EASON Att Cmp Pct 15/14 413 210 50.8 10/10 278 162 62.4 3/3 86 42 48.8 1/0 7 3 42.9 8/8 282 178 63.1 6/5 160 91 56.9 5/5 171 95 55.6	EASON Att Cmp Pct Yds 15/14 413 210 50.8 2,214 10/10 278 162 62.4 1,662 3/3 86 42 48.8 481 1/0 7 3 42.9 38 8/8 282 178 63.1 2,031 6/5 160 91 56.9 925 5/5 171 95 55.6 1,086	EASON PASSING GP/GS Att Cmp Pct Yds Yd/Att 15/14 413 210 50.8 2,214 5.4 10/10 278 162 62.4 1,662 6.0 3/3 86 42 48.8 481 5.6 1/0 7 3 42.9 38 5.4 8/8 282 178 63.1 2,031 7.2 6/5 160 91 56.9 925 5.8 5/5 171 95 55.6 1,086 6.4	EASON PASSING GP/GS Att Cmp Pct Yds Yd/Att TD 15/14 413 210 50.8 2,214 5.4 12 10/10 278 162 62.4 1,662 6.0 9 3/3 86 42 48.8 481 5.6 1 1/0 7 3 42.9 38 5.4 1 8/8 282 178 63.1 2,031 7.2 10 6/5 160 91 56.9 925 5.8 5 5/5 171 95 55.6 1,086 6.4 6	EASON PASSING GP/GS Att Cmp Pct Yds Yd/Att TD INT 15/14 413 210 50.8 2,214 5.4 12 11 10/10 278 162 62.4 1,662 6.0 9 6 3/3 86 42 48.8 481 5.6 1 7 1/0 7 3 42.9 38 5.4 1 0 8/8 282 178 63.1 2,031 7.2 10 7 6/5 160 91 56.9 925 5.8 5 6 5/5 171 95 55.6 1,086 6.4 6 6	PASSING GP/GS Att Cmp Pct Yds Yd/Att TD INT Lg 15/14 413 210 50.8 2,214 5.4 12 11 74t 10/10 278 162 62.4 1,662 6.0 9 6 80t 3/3 86 42 48.8 481 5.6 1 7 67t 1/0 7 3 42.9 38 5.4 1 0 20t 8/8 282 178 63.1 2,031 7.2 10 7 71t 6/5 160 91 56.9 925 5.8 5 6 75t 5/5 171 95 55.6 1,086 6.4 6 6 52t	PASSING GP/GS Att Cmp Pct Yds Yd/Att TD INT Lg Sk 15/14 413 210 50.8 2,214 5.4 12 11 74t 40 10/10 278 162 62.4 1,662 6.0 9 6 80t 22 3/3 86 42 48.8 481 5.6 1 7 67t 12 1/0 7 3 42.9 38 5.4 1 0 20t 0 8/8 282 178 63.1 2,031 7.2 10 7 71t 25 6/5 160 91 56.9 925 5.8 5 6 75t 11 5/5 171 95 55.6 1,086 6.4 6 6 52t 23	PASSING GP/GS Att Cmp Pct Yds Yd/Att TD INT Lg Sk Yds 15/14 413 210 50.8 2,214 5.4 12 11 74t 40 293 10/10 278 162 62.4 1,662 6.0 9 6 80t 22 158 3/3 86 42 48.8 481 5.6 1 7 67t 12 67 1/0 7 3 42.9 38 5.4 1 0 20t 0 0 8/8 282 178 63.1 2,031 7.2 10 7 71t 25 164 6/5 160 91 56.9 925 5.8 5 6 75t 11 48 5/5 171 95 55.6 1,086 6.4 6 6 52t 23 149	GP/GS Att Cmp Pct Yds Yd/Att TD INT Lg Sk Yds Rat 15/14 413 210 50.8 2,214 5.4 12 11 74t 40 293 65.4 10/10 278 162 62.4 1,662 6.0 9 6 80t 22 158 77.4 3/3 86 42 48.8 481 5.6 1 7 67t 12 67 36.0 1/0 7 3 42.9 38 5.4 1 0 20t 0 0 100.0 8/8 282 178 63.1 2,031 7.2 10 7 71t 25 164 86.2 6/5 160 91 56.9 925 5.8 5 6 75t 11 48 68.4 5/5 171 95 55.6 1,086 6.4 6	FASON GP/GS Att Cmp Pct Yds Yd/Att TD INT Lg Sk Yds Rat Att 15/14 413 210 50.8 2,214 5.4 12 11 74t 40 293 65.4 48 10/10 278 162 62.4 1,662 6.0 9 6 80t 22 158 77.4 18 3/3 86 42 48.8 481 5.6 1 7 67t 12 67 36.0 9 1/0 7 3 42.9 38 5.4 1 0 20t 0 0 100.0 1 8/8 282 178 63.1 2,031 7.2 10 7 71t 25 164 86.2 32 6/5 160 91 56.9 925 5.8 5 6 75t 11 48 68.4	FASON PASSING RUS GP/GS Att Cmp Pct Yds Yd/Att TD INT Lg Sk Yds Rat Att Yds 15/14 413 210 50.8 2,214 5.4 12 11 74t 40 293 65.4 48 98 10/10 278 162 62.4 1,662 6.0 9 6 80t 22 158 77.4 18 56 3/3 86 42 48.8 481 5.6 1 7 67t 12 67 36.0 9 32 1/0 7 3 42.9 38 5.4 1 0 20t 0 0 100.0 1 5 8/8 282 178 63.1 2,031 7.2 10 7 71t 25 164 86.2 32 185 6/5 160 9	FASON PASSING RUSHING GP/GS Att Cmp Pct Yds Yd/Att TD INT Lg Sk Yds Rat Att Yds Avg 15/14 413 210 50.8 2,214 5.4 12 11 74t 40 293 65.4 48 98 2.0 10/10 278 162 62.4 1,662 6.0 9 6 80t 22 158 77.4 18 56 3.1 3/3 86 42 48.8 481 5.6 1 7 67t 12 67 36.0 9 32 3.6 1/0 7 3 42.9 38 5.4 1 0 20t 0 0 100.0 1 5 5.0 8/8 282 178 63.1 2,031 7.2 10 7 7tt 25 164 86.2	EASON PASSING RUSHING GP/GS Att Cmp Pct Yds Yd/Att TD INT Lg Sk Yds Rat Att Yds Avg Lg 15/14 413 210 50.8 2,214 5.4 12 11 74t 40 293 65.4 48 98 2.0 12 10/10 278 162 62.4 1,662 6.0 9 6 80t 22 158 77.4 18 56 3.1 10 3/3 86 42 48.8 481 5.6 1 7 67t 12 67 36.0 9 32 3.6 7 1/0 7 3 42.9 38 5.4 1 0 20t 0 100.0 1 5 5.0 5 8/8 282 178 63.1 2,031 7.2 10 7 <td< th=""></td<>

Regular Season Career record as starter: 11-34 (.245)

Single-Game Highs

Attempts - 50 vs. Cincinnati (12/20/15)

Completions - 30 vs. Cincinnati (12/20/15)

Passing Yards - 354 vs. St. Louis (1/3/16)

Touchdown Passes - 3 at Houston (11/19/17)

Long Completion - 80t at Indianapolis (9/23/12)

Rushes - 12 vs. Dallas (10/2/16)

Rushing Yards - 75 at Chicago (12/6/15)


Long Rush - 44t at Chicago (12/6/15)

Rushing Touchdowns - 1 (Three times, last vs. Arizona 10/6/16)

Additional Statistics

Receptions - 1 vs. Los Angeles Rams (9/12/16)

Fumble Recovery - 3 (2011, 2017)





PRO: The Titans selected Heisman Trophy winner Derrick Henry in the second round of the 2016 NFL Draft out of the University of Alabama. The 6-foot-3-inch, 247-pounder is a powerful, downhill runner who displays tremendous speed and balance. He averaged a team-best 4.3 yards per carry and scored 10 rushing touchdowns during his first two NFL seasons. At Alabama, the Heisman Trophy winner set numerous school and SEC records while leading his team to a National Championship in 2015.

CAREER HIGHLIGHTS:

- In 2017, Henry led the Titans with 744 rushing yards on 176 carries, and he rushed for five touchdowns for the second consecutive season.
- In the team's Wild Card playoff victory at Kansas City on Jan. 6, 2018, Henry recorded a franchise postseason record of 191 scrimmage yards (156 rushing, 35 receiving), breaking a 57-year-old postseason record set on Jan. 1, 1961, when Billy Cannon had 178 scrimmage yards against the Los Angeles Chargers. Henry's 156 rushing yards ranked second in franchise postseason history (162 by Eddie George on Jan. 16, 2000).
- In 2016, Henry rushed for 490 yards and five touchdowns to become the third rookie for the franchise in the "Titans era" to score at least five touchdowns in a season, joining Vince Young (seven rushing touchdowns in 2006) and Chris Johnson (nine rushing and one receiving in 2008).
- Despite playing just three seasons and not seeing extensive action in his first campaign at Alabama, Henry finished his career as the school's all-time rushing leader with 3,591 yards.
- As a senior in 2015, Henry claimed the Heisman Trophy and led his team to the College Football Playoff National Championship. He also won the Doak Walker and Maxwell Award and was selected as the Walter Camp Player of the Year after rushing for an Alabama and Southeastern Conference record 2,219 yards.

TITANS TIDBITS:

- In high school, Henry broke the 51-year-old national high school rushing record with 12,124 yards after compiling 4,261 rushing yards as a senior.
- Henry sealed an Iron Bowl victory with an epic, career-best 271 rushing yards against the Tigers. He put the Crimson Tide on his back by carrying the ball a school-record 46 times. His 271 rushing yards were 11 more yards than Auburn had in total offense (260). He ended the game with 14 consecutive rushes to run out the clock.
- His late grandmother, Gladys Henry, helped raise him and played a key inspirational role in his development. In 2018, he fulfilled a promise to her and graduated from Alabama with his bachelor's degree. He has a portrait tattoo of her on his chest.
- Gladys Henry nicknamed him "Shocka" as a baby because he "shocked the whole family" when he was born.
- · Henry has been growing out his hair since he was in elementary school.

CAREER TRANSACTIONS:

• The Yulee, Fla., native was selected by the Titans in the second round (45th overall) the 2016 NFL Draft.

SEASON RECAPS:

2017 (16/2, 2/2): Saw action in all 16 games with two starts at running back and led the team with a career-best 744 rushing yards on 176 carries. Tied for second on the squad with five rushing touchdowns. Caught 11 passes for 136 yards with a touchdown. Started his first two career postseason contests and led the squad with 184 rushing yards on 35 carries with a touchdown. Recorded five catches for 56 yards. Led the team in rushing yards eight times in 2017 (at JAX, vs. IND, vs. BAL, vs. CIN, at PIT, at IND,

vs. HOU, at KC). Had three 100-yard rushing performances (including the playoffs) in 2017 (vs. IND, vs. HOU, at KC). Collected a career-best 131 rushing yards against Indianapolis (10/16/17). Set a new single-game postseason franchise record with 191 scrimmage yards at Kansas City (1/6/18), breaking a 57-year-old record.

- At Jacksonville (9/17), saw action as a reserve at running back and led the team with a then career-best 92 rushing yards on 14 carries with a touchdown. Posted 87 of his rushing yards in the second half. Kept the Titans' second scoring drive alive with a two-yard run on third-and-one in the second quarter. Gave the Titans a 16-3 lead with a punishing 17-yard touchdown run up the middle with 6:36 left to play in the third quarter. Extended the Titans' final touchdown drive with a three-yard plunge on third-and-one in the final quarter.
- Against Indianapolis (10/16), saw action as a reserve at running back and led the team with a career-best 131 rushing yards on a career-high 19 rushes with a touchdown. Caught one pass for 14 yards out of the backfield. Sealed the Titans' win with a 72-yard touchdown rumble down the left sideline on third-and-five with 47 second left to play in the game.
- Against Baltimore (11/5), played as a reserve at running back and led the team with 26 rushing yards on eight carries including a touchdown. Caught two passes for 10 yards. Increased the Titans lead to 16-6 with a one-yard touchdown run on third-and-one in the second quarter. Extended the Titans' game-winning touchdown drive with a six-yard catch on thirdand-three in the fourth quarter.
- At Indianapolis (11/26), saw action as a reserve at running back and led the team with 79 rushing yards on 13 carries. Hauled in one reception for 10 yards out of the backfield. During the team's game-winning drive in the fourth quarter, posted five carries for 42 yards and one reception for 10 yards. Helped seal the game with a 16-yard run on the first play after the two-minute warning.
- Against Houston (12/3), played as a reserve at running back and led the team with 109 rushing yards on 11 carries with a score. Set up the Titans' first touchdown with a 24-yard rumble down to the Texans' nine-yard line. Extended the Titans' second touchdown drive with a three-yard run on fourth-and-one late in the third quarter. Clinched the victory with a 75-yard touchdown run on third-and-five late in the fourth quarter.
- At Arizona (12/10), started at running back as the team opened in a two-back set and rushed eight times for 20 yards with a touchdown. Gave the Titans a 7-0 lead with a six-yard touchdown run off left end with 7:16 remaining in the first half.
- Against Jacksonville (12/31), started at running back and carried the ball a career-high 28 times for 51 yards. Led the team with 66 receiving yards and a touchdown. Gave the Titans a 6-0 lead with a 66-yard touchdown catch on a screen pass early in the second quarter.
- At Kansas City (1/6), started at running back and led the team with 156 rushing yards on 23 carries with a touchdown in his first career postseason game. Caught two passes for 35 yards out of the backfield. His 191 scrimmage yards set a new single-game postseason record for the franchise, breaking a 57-year-old record. Cut the Chiefs' lead to 21-16 with a 35-yard touchdown jaunt with 14:08 left to play in the game. Sealed the victory with a 22-yard rumble for a first down on third-and-10 with 1:53 remaining in the game.

2016 (15/2): Played in 15 games with two starts at running back as a rookie and ranked second on the team with 490 rushing yards on 110 carries with five touchdowns. Became the third rookie for the franchise in the "Titans era" to score at least five touchdowns in a season. Hauled in 13 receptions for 137 yards. Did not play in one contest after suffering an injury in pregame warmups. Led the team in rushing yards twice (at CHI, vs. HOU).

Tied for the team lead in receptions once (vs. JAX). Appeared in his first career NFL game and started at running back against Minnesota (9/11/16). Posted his first career touchdown against Jacksonville (10/27/16).

- Against Minnesota (9/11), made his NFL debut and started in a tworunning back set. Carried the ball five times for three yards and caught two passes for 41 yards. Set up the Titans' opening field goal by hauling in his first career reception and reversing field for a 29-yard gain in the first quarter.
- At Detroit (9/18), played as a reserve at running back and rushed nine times for 40 yards. Caught one pass for nine yards. Extended the Titans' first scoring drive with a five-yard jaunt on third-and-one late in the opening stanza
- At Miami (10/9), started at running back as the team opened the game in a two-running back set. Rushed seven times for 54 yards with a long rush of 22 yards. Set up the Titans' second touchdown with a 22-yard dash up the middle in the second quarter.
- Against Jacksonville (10/27), played significant snaps as a reserve at running back and rushed 16 times for 60 yards with his first career touchdown. Tied for the team lead with four receptions for 37 yards. Increased the Titans lead to 17-0 with his first career rushing touchdown on a six-yard run off right end in the second quarter. Kept the Titans' final scoring drive alive with a two-yard rumble on third-and-one on the first play of the fourth quarter.
- At San Diego (11/6), did not play after being injured in pregame warmups.
- At Chicago (11/27), played as a reserve at running back and led the team with 60 rushing yards on eight carries with a touchdown. Evened the score at 7-7 with an 11-yard touchdown run off left tackle with four seconds left to play in the first quarter.
- At Kansas City (12/18), played as a reserve at running back and carried the ball nine times for 58 yards with two touchdowns. Carried the ball five times for 41 yards during the Titans' initial touchdown drive that was punctuated by his four-yard touchdown run with 11:58 left to play in the second quarter. Cut the Chiefs' lead to 17-16 with his second touchdown of the afternoon, a one-yard jaunt, with 3:12 left to play in the fourth quarter.
- Against Houston (1/1), played as a reserve at running back and led the team with a career-best 65 rushing yards on 15 carries with a touchdown. Caught one pass for three yards. Kept the Titans' final touchdown drive alive with a 14-yard run on third-and-one in the third quarter. Gave the Titans a 21-7 advantage with a two-yard touchdown jaunt with 4:44 left to play in the third stanza.

COLLEGE:

- In three seasons at Alabama (2013-15), Henry played in 39 games and totaled 602 carries for a school-record 3,591 yards and 42 rushing touchdowns and added 285 yards on 17 career receptions with three receiving scores. Henry won numerous awards including the Heisman Trophy, the Doak Walker Award, Walter Camp Award, and Maxwell Award. During Alabama's victory over Clemson in the 2016 College Football Playoff National Championship, he broke Shaun Alexander's record for most career rushing yards in Alabama history.
- As a junior (2015), claimed the Crimson Tide's second Heisman Trophy and led his team to the College Football Playoff National Championship. Also won the Doak Walker and Maxwell Award and was selected as the Walter Camp Player of the Year. Named a unanimous first team All-American and first team All-SEC by the league's coaches and the Associated Press. Selected as the SEC Offensive Player of the Year by both outlets. Rushed for a school- and Southeastern Conference record 2.219 yards, which led the nation and was the fifth most in a single-season by an FBS player in college football history. Averaged 147.9 yards per game, which was second in the country. His 28 rushing touchdowns were a national best and an SEC record, snapping Tim Tebow and Tre Mason's old mark of 23. Led the SEC in rushing in conference games with a 179.2 yards per game average, including 13 touchdowns. Had multiple rushing touchdowns in nine games and set the Alabama single-season record with 10 100-yard rushing games and four 200-yard games, which broke Bobby Humphrey's school record (3) set in 1986. Only the third running back in SEC history (Herschel Walker and Bo Jackson) to have four 200yard games in a single season. Set the school record with 11 consecutive games with a rushing touchdown and finished his career 20 straight, which was the most in the SEC history. Caught 11 passes for 91 yards. Accounted for a team-high 109 first down rushes on a school-record 395 carries. Was a five-time SEC Offensive Player of the Week (Wisconsin, Georgia, Texas A&M, Mississippi State and Auburn).
- At Auburn (11/28), produced a Heisman-worthy performance as he

rushed his way past the Tigers on the Plains to the tune of a career-high 271 yards on the ground on a school-record 46 carries. Scored a touchdown on his 46th and final carry on a 25-yard jaunt that capped 14 straight rushes to end the game. Earned Walter Camp National Player of the Week honors and SEC Player of the Week accolades.

- Against Clemson (1/11), rushed for 158 yards and three touchdowns as the Crimson Tide claimed a 45-40 victory to win the national championship. Carried 36 times, including a 50-yard touchdown scamper in the first quarter and then sealed the win with a one-yard plunge with 1:07 remaining in the game.
- As a sophomore (2014), finished the year with 990 rushing yards on 172 carries with 11 rushing touchdowns. Had five receptions for 133 yards and two receiving touchdowns. Played in all 14 games with two starts and had 21 explosive rushes of 12 yards or more while converting 47 first downs, including four on third down. Three of his five receptions were explosive, taking screen passes 29, 41 and 52 yards.
- As a freshman (2013), as a true freshman saw action in 12 games and totaled 382 rushing yards on 35 carries for a 10.9 yards per carry average. Rushed 10 times (28.6 percent) for 12 yards or more while converting 17 first downs. Took his one pass reception to the end zone for a 61-yard catch and run in the Sugar Bowl. Contributed three tackles on special teams. Registered two 100-yard game (111 vs. Arkansas and 100 vs. Oklahoma).
- Graduated from Alabama in May 2018 with a degree in communications.

PERSONAL:

- Single, splits time between Nashville and Yulee, Fla.
- Attended Yulee (Fla.) High School, where he was five-star prospect that was listed as the nation's No. 1 athlete and No. 4 running back prospect.
- Was a member of the 2012 All-USA Football Team, chosen by USA Today and also was named the 2012 Maxwell Football Club National High School Player of the Year.
- Broke Ken Hall's 51-year-old national high school rushing record with 12,124 yards after rushing for 4,261 yards as a senior in 2012. Was a Parade Magazine All-American and the publication's National Player of the Year.
- Played for the East squad in the U.S. Army All-American Bowl, rushing for 53 yards with a touchdown and a two-point conversion.
- Named MaxPreps National Player of the Year and first-team All-American after finishing his high school career with 153 rushing touchdowns, which ranks fifth all time, including 55 scores in 2012.
- Set the Florida high school record with a 510-yard performance against Jacksonville Jackson and averaged 9.2 yards per carry and 327.8 yards per game as a senior.
- Named 2012 first-team All-State selection by the Associated Press and was the Player of the Year on the All-First Coast team.
- Named the 2012 Columbus (Ohio) Touchdown Club National High School Player of the Year as a senior.
- As a junior (2011), rushed for 2,610 yards and 34 scores to earn firstteam All-Coast honors from the Florida Times-Union.
- As a sophomore (2010) was named first-team All-Coast running back after rushing for 2,788 yards and 38 touchdowns while averaging 8.9 yards per attempt.
- As a freshman (2009), rushed for 2,465 yards and 26 scores.
- Also played basketball and ran track (100, 400, 4x100, 4x400) in high school.
- As a standout track & field athlete, he competed as a sprinter and posted a personal-best time of 11.11 seconds in the 100-meter dash at the 2011 FHSAA 2A District 3 Championships, where he placed seventh.
- List of favorites: (movie) "Remember the Titans"; (musician) Kevin Gates; (place to get away) anywhere with his family; (food) wings; (athletes as a child) LaDainian Tomlinson and Eddie George; (sports teams as a child) New York Yankees, Los Angeles Lakers.
- Follow Henry on Twitter at @kinghenry_2.
- Follow Henry on Instagram at @last_king_2.
- Follow Henry on Snapchat at @Dhenryyyyy2.
- Born Derrick Lamar Henry, Jr. on Jan. 4, 1994 in Yulee, Fla.

								D	E	₹R	ICK		3N	RY	'S GA	W	E-E	3 Y -	GA	MI=									
2016 Ter	nes	see Tit	ans			RU	SHING				R	ECEIVII	NG		2017 Ter	nnes	ssee Tit	ans			RUS	SHING				R	ECEIVI	NG	
Date		Opp	W/L	P/S	Att	Yds	Avg	Lg	TD	No	Yds	Avg	Lg	TD	Date		Орр	W/L	P/S	Att	Yds	Avg	Lg	TD	No	Yds	Avg	Lg	TD
Sept 11		Min	L	S	5	3	0.6	5	0	2	41	20.5	29	0	Sept 10		Oak	L	р	6	25	4.2	8	0	0	0	-	0	0
Sept 18	@	Det	W	р	9	40	4.4	9	0	1	9	9.0	9	0	Sept 17	@	Jax	W	р	14	92	6.6	17t	1	0	0	-	0	0
Sept 25		Oak	L	р	10	45	4.5	13	0	0	0	-	0	0	Sept 24		Sea	W	р	13	54	4.2	25	0	1	10	10.0	10	0
Oct 2	@	Hou	L	р	3	9	3.0	6	0	0	0	-	0	0	Oct 1	@	Hou	L	p	6	7	1.2	3	0	0	0	-	0	0
Oct 9	@	Mia	W	S	7	54	7.7	22	0	0	0	-	0	0	Oct 8	@	Mia	L	р	4	9	2.3	11	0	0	0	-	0	0
Oct 16		Cle	W	р	2	7	3.5	4	0	2	20	10.0	12	0	Oct 16		Ind	W	р	19	131	6.9	72t	1	1	14	14.0	14	0
Oct 23		Ind	L	p	1	3	3.0	3	0	0	0	-	0	0	Oct 22	@	Cle	W	p	13	13	1.0	9	0	2	11	5.5	8	0
Oct 27		Jax	W	р	16	60	3.8	15	1	4	37	9.3	15	0	Nov 5		Bal	W	р	8	26	3.3	10	1	2	10	5.0	6	0
Nov 6	@	SD	LD)NP											Nov 12		Cin	W	p	11	52	4.7	23	0	0	0	-	0	0
Nov 13		GB	W	р	9	31	3.4	19	0	0	0	-	0	0	Nov 16	@	Pit	L	p	7	32	4.6	16	0	0	0	-	0	0
Nov 20	@	Ind	L	p	0	0	-	0	0	0	0	-	0	0	Nov 26	@	Ind	W	p	13	79	6.1	16	0	1	10	10.0	10	0
Nov 27	@	Chi	W	p p	8	60	7.5	17	1	0	0	-	0	0	Dec 3		Hou	W	p p	11	109	9.9	75t	1	0	0	-	0	0
Dec 11		Den	W	p	12	42	3.5	6	0	1	5	5.0	5	0	Dec 10	@	Ari	L	S	8	20	2.5	9	1	0	0	-	0	0
Dec 18	@	KC	W	p p	9	58	6.4	15	2	0	0	-	0	0	Dec 17	@	SF	L	р	7	19	2.7	10	0	2	9	4.5	8	0
Dec 24	@	Jax	L	p p	4	13	3.3	10	0	2	22	11.0	11	0	Dec 24		LAR	L	p p	8	25	3.1	10	0	1	6	6.0	6	0
Jan 1		Hou	W	p p	15	65	4.3	14	1	1	3	3.0	3	0	Dec 31		Jax	W	S	28	51	1.8	13	0	1	66	66.0	66t	1
Totals			9-7	15/2	110	490	4.5	22	5	13	137	10.5	29	0	Totals			9-7	16/2	176	744	4.2	75t	5	11	136	12.4	66t	1
										ı					Playoffs														
															Jan 6	@	KC	W	S	23	156	6.8	35t	1	2	35	17.5	29	0
															jan 13	@	NE	L	S	12	28	2.3	4	0	3	21	7.0	14	0
															Totals			1-1	2/2	35	184	5.3	35t	1	5	56	11.2	29	0

				DER	RICK H	IENR'	Y'S NI	FL STA	TISTIC	S				
REGU	LAR SEASON				RUSI	HING				RECE	IVING			
Year	Team	GP	GS	No	Yds	Avg	Lg	TD	Att	Yds	Avg	Lg	TD	
2016	Tennessee	15	2	110	490	4.5	22	5	13	137	10.5	29	0	
2017	Tennessee	16	2	176	744	4.2	75t	5	11	136	12.4	66t	1	
NFL T	otals	31	4	286	1234	4.3	75t	10	24	273	11.4	66t	1	
PLAY	OFFS				RUSI	HING				RECE	IVING			
Year	Team	GP	GS	No	Yds	Avg	Lg	TD	Att	Yds	Avg	Lg	TD	
2017	Tennessee	2	2	35	184	5.3	35t	1	5	56	11.2	29	0	
NFL T	otals	2	2	35	184	5.3	35t	1	5	56	11.2	29	0	

Single-Game Highs

Rushes - 28 vs. Jacksonville (12/31/17)

Rushing Yards - 131 vs. Indianapolis (10/16/17)

Long Rush - 75t vs. Houston (12/3/17)

Touchdowns - 2 at Kansas City (12/18/16)

Receptions - 4 vs. Jacksonville (10/27/16)

Receiving Yards - 66 vs. Jacksonville (12/31/17)

Long Reception - 66t vs. Jacksonville (12/31/17)

Touchdowns - 1 vs. Jacksonville (12/31/17)

Playoff Single-Game Highs

Rushes - 23 at Kansas City (1/6/18)

Rushing Yards - 156 at Kansas City (1/6/18)

Long Rush - 35t at Kansas City (1/6/18)

Touchdowns - 1 at Kansas City (1/6/18)

Receptions - 3 at New England (1/13/18)

Receiving Yards - 35 at Kansas City (1/6/18)

Long Reception - 29 at Kansas City (1/6/18)





PRO: The Titans added free agent Demontre Hurst to the secondary late in 2017 season to provide depth and competition at cornerback. With three years and 32 games of NFL experience under his belt, the 5-foot-10-inch, 191-pounder originally joined Tennessee during training camp from the Chicago Bears where he was a three-year contributor on defense and special teams. Hurst has notched 55 tackles, one sack for 11 yards, two interceptions, three passes defensed, one forced fumble and 11 special teams tackles in three seasons (2014-16).

TITANS TIDBITS:

- In 2017, hosted the "Demontre Hurst Skills Camp" in his hometown of Lancaster, Texas.
- In 2011, Hurst starred in "Demontre's Corner" on the Oklahoma Sooner's website. The six-episode series took viewers behind the scenes of Hurst's life.
- · Hurst has completed two mission trips to Haiti.
- · His nicknames are 'Cheezy 2xs' and 'Tre.'

CAREER TRANSACTIONS:

- The Lancaster, Texas, native signed with the Chicago Bears as a rookie free agent on April 28, 2013.
- Waived by the Bears on Aug. 30, 2013.
- Signed by the Bears to the team's practice squad on Sept. 1, 2013.
- Signed by the Bears to a futures contract on Dec. 30, 2013.
- Waived by the Bears on Sept. 8, 2014.
- Signed by the Bears on Sept. 18, 2014.
- Waived by the Bears on Sept. 19, 2015.
- Signed by the Bears to the team's practice squad on Sept. 22, 2015.
- Signed by the Bears to the team's active roster from the practice squad on Oct. 7, 2015.
- Waived by the Bears on Oct. 19, 2015.
- Signed by the Bears to the team's practice squad on Oct. 21, 2015.
- Signed by the Bears to the team's active roster from the practice squad on Dec. 12, 2015.
- Waived by the Bears on Sept. 4, 2016.
- Signed by the Bears to the team's practice squad on Sept. 5, 2016.
- Signed by the Bears to the team's active roster from the practice squad on Oct. 8, 2016.
- Waived by the Bears on Oct. 10, 2016.
- Signed by the Bears to the practice squad on Oct. 11, 2016.
- Signed by the Bears to the team's active roster from the practice squad on Oct. 25, 2016.
- Signed by the Titans as an unrestricted free agent on April 3, 2017.
- Released by the Titans on Sept. 2, 2017.
- Signed by the Titans as a free agent on Dec. 22, 2017.
- Released by the Titans on Dec. 29, 2017.
- Signed by the Titans as a free agent on Feb. 5, 2018.

SEASON RECAPS:

2017 (0/0 - Tennessee): Spent one week on the active roster and was inactive for one contest.

2016 (10/1 - Chicago): Began the season on the Bears' practice squad before being signed to the active roster and making his 2016 debut on special teams in Week 5 at Indianapolis (10/9). Hurst was re-signed to the practice squad on Oct. 11 but was called back up to the active roster on Oct. 25 where he remained for the rest of the season. In total, Hurst appeared in 10 games with one start on the season and recorded 14

tackles, one sack for 11 yards, an interception and one pass defensed.

• Against Green Bay (12/18), notched his first career sack.

2015 (7/1 - Chicago): Appeared in seven games with one start for the Bears and was a member of the Bears active roster in Weeks 1, 5-6 and 14-17. Totaled six tackles, one quarterback hurry and one pass defensed on the season.

2014 (15/2 - Chicago): Saw action in 15 contests with two starts in his first season on the Bears active roster. Finished third on the team with 35 tackles and also recorded 1.5 tackles for loss, one interception, one pass defensed, forced one fumble and eight special teams tackles.

- At Atlanta (10/12), recorded first career interception.
- Against Minnesota (11/16), posted a career-high six tackles.

2013 (7/1 - Chicago): Signed with the Bears as a rookie free agent and spent the full season on the practice squad.

COLLEGE:

- Appeared in 53 games with 40 starts over four seasons at Oklahoma.
 Totaled 178 tackles, 10 tackles for loss, two sacks for 17 yards, two interceptions for 104 yards, four forced fumbles, three fumble recoveries and 33 passes defensed.
- As a senior (2012), started all 13 games at cornerback. Recorded 59 tackles, one sack for a 2-yard loss, nine passes defensed and one fumble recovery. Posted a season-high seven tackles, one sack and two passes defensed against Notre Dame (10/28). Named All-Big 12 Second Team by coaches.
- As a junior (2011), started all 13 games and led the team with 11 passes defensed. Notched 55 tackles, one forced fumble, two fumble recoveries and scored his first career touchdown with a 55-yard interception return at Texas (10/8). Named All-Big 12 Second Team by coaches.
- As a sophomore (2010), started all 14 games and posted 50 tackles including four for loss. Intercepted a 49-yard pass in the season opener vs. Utah State (9/4). Also forced three fumbles, recovered two fumbles and ranked second on the team in passes defensed with 11.
- As a freshman (2009), appeared in 13 games on defense and special teams. Made 14 tackles, two passes defensed and his first career sack for a loss of 15 yards vs. Texas (10/17).
- Majored in communications at Oklahoma.

PERSONAL:

- Attended Lancaster (Texas) High School where he recorded 75 tackles, three fumble recoveries, one forced fumble, five interceptions with one returned for a touchdown and two kickoff returns for touchdowns during his senior season. Named 2008 district MVP as a senior.
- Son of Rhonda Hurst.
- Engaged to Regin Tarver, and the couple has a newborn son, Demoni Arthur Hurst.
- Enjoys dancing, visiting zoos, aquariums and bowling in his spare time.
- Follow Hurst on Twitter at @Trey_Zero.
- Follow Hurst on Instagram at @Cheezy2xs.
- Born Demontre Hurst on March 24, 1991 in Lancaster, Texas.

									D	Ξ/	ИO	N	П	RE	E	U	RS'	ľS (AN	Ξ	- B `	Y-G	A	M	Ξ										
2014 Chi	cago Be	ars																Dec 13	Was	L	р	0	0	0	0.0	0.0	0	0	0	0	0	0	0 0	0	0
Date	Орр	W/L	P/S	Tot S	olo A	sst	Sk	- Yds	QBP	TFL	Int - Y	ds -1	TD P	D FI	FR	- Yds	SpT	Dec 20	@ Min	L	p	1	1	0	0.0	0.0	1	0	0	0	0	0	0 0	0	0
Sept 7	Buf	L	р	0	0	0	0.0	0.0	0	0	0	0	0	0 (0 (0	0	Dec 27	@ TB	W	s	3	2	1	0.0	0.0	1	0	0	0	0	0	0 0	0	0
Sept 14	@ SF	1 W	NOR															Jan 3	Det	L	р	0	0	0	0.0	0.0	0	0	0	0	0	0	0 0	0	0
Sept 22	@ NYJ	W	р	0	0	0	0.0	0.0	0	0	0	0	0	0 (0 (0	1	Totals		6-10	7/1	4	3	1	0.0	0.0	2	0	0	0	0	0	0 0	0	1
Sept 28	GB	L	p	0	0	0	0.0	0.0	0	0	0	0	0	0 (0 (0	0																		
Oct 5	@ Car	L	p	0	0	0	0.0	0.0	0	0	0	0	0	0 (0 (0	0	2016 Ch	icagao B	ears															
Oct 12	@ Atl	W	p p	3	2	1	0.0	0.0	0	0	1	0	0	1 (0	0	0	Date	Орр	W/L	P/S	Tot S	Solo A	sst	Sk	- Yds	QBP	TFL	Int-	Yds -	TD I	PD F	F FR	- Yds	SpT
Oct 19	Mia	L	p	3	2	1	0.0	0.0	0	0	0	0	0	0 (0	0	2	Sept 11	@ Hou	L	PS														
Oct 26	@ NE	L	s	0	0	0	0.0	0.0	0	0	0	0	0	0 (0	0	0	Sept 19	Phi	L	PS														
Nov 9	@ GB	L	р	1	0	1	0.0	0.0	0	0	0	0	0	0 (0	0	0	Sept 25	@ Dal	L	PS														
Nov 16	Min	W	p	6	6	0	0.0	0.0	1	0	0	0	0	0 (0	0	0	Oct 2	Det	W	PS														
Nov 23	TB	W	p	6	5	1	0.0	0.0	1	0	0	0	0	0	0	0	1	Oct 9	@ Ind	L	р	0	0	0	0.0	0.0	0	0	0	0	0	0	0 0	0	0
Nov 27	@ Det	L	p	4	2	2	0.0	0.0	1	1	0	0	0	0 (0	0	0	Oct 16	Jax	L	PS														
Dec 4	Dal	L	р	2	1	1	0.0	0.0	0	0	0	0	0	0 (0	0	2	Oct 20	@ GB	L	PS														
Dec 15	NO	L	p	2	1	1	0.0	0.0	0	0	0	0	0	0 (0	0	0	Oct 31	Min	W	р	0	0	0	0.0	0.0	0	0	0	0	0	0	0 0	0	0
Dec 21	Det	L	S	3	3	0	0.0	0.0	0	0	0	0	0	0 (0	0	0	Nov 13	@ TB	L	р	2	2	0	0.0	0.0	0	0	0	0	0	0	0 0	0	0
Dec 28	@ Min	L	р	2	2	0	0.0	0.0	0	0	0	0	0	0 (0 (0	0	Nov 20	@ NYG	L	р	3	3	0	0.0	0.0	0	0	0	0	0	1	0 0	0	1
Totals		5-11	15/2	32	24	8	0.0	0.0	3	1	1	0	0	1 '	0	0	6	Nov 27	Ten	L	р	0	0	0	0.0	0.0	0	0	0	0	0	0	0 0	0	0
																		Dec 4	SF	W	р	0	0	0	0.0	0.0	0	0	0	0	0	0	0 0	0	0
2015 Ch	cago Be	ars																Dec 11	@ Det	L	р	0	0	0	0.0	0.0	0	0	1	0	0	1	0 0	0	0
Date	Орр	W/L	P/S	Tot S	olo A	sst	Sk	- Yds	QBP	TFL	Int - Y	'ds -1	TD P	D FI	FR	- Yds	SpT	Dec 18	GB	L	S	4	4	0	1.0	11.0	1	1	0	0	0	0	0 0	0	1
Sept 13		L	p	0	0	0	0.0	0.0	0	0	0	0	0	0 (0	0	1	Dec 24	Was	L	р	0	0	0	0.0	0.0	0	0	0	0	0	0	0 0	0	0
Sept 20	Ari		IOR															Jan 1	@ Min	L	р	3	3	0	0.0	0.0	0	0	0	0	0	0	0 0	0	0
Sept 27	@ Sea		PS															Totals		3-13	10/1	12	12	0	1.0	11.0	1	1	1	0	0	2	0 0	0	2
Oct 4	Oak	W	PS																																
Oct 11	@ KC	W	p	0	0	0	0.0	0.0	0	0	0	0	0	0 (0	0	0	2017 Te	nnessee																
Oct 18	@ Det	L	p	0	0	0	0.0	0.0	0	0	0	0	0	0 (0	0	0	Date	Орр		P/S	Tot S	Solo A	sst	Sk	- Yds	QBP	TFL	Int-	Yds -	TD I	PD F	F FR	- Yds	SpT
Nov 1	Min		PS															Dec 24	LAR	L	IA														
Nov 9	@ SD	W																Dec 31	Jax					R	eleas	ed by th	e Titan:	s on D	ec. 29	3, 201	7				
Nov 15	@ StL	W																Totals		0-1	0/0	0	0	0	0.0	0.0	0	0	0	0	0	0	0 0	0	0
Nov 22	Den		PS																																
Nov 26	@ GB	W																																	
Dec 6	SF	L	PS																																
																		1																	

				D	EMO	NTR	ΕН	URS	T'S I	NFL	STA	TIST	ICS	;					
REGU	LAR SEASON			TAC	KLES						INT	ERCE	PTIOI	NS		FUN	/BLE	S	
Year	Team	GP	GS	Tot	Solo	Asst	Sk	Yds	QBP	TFL	No	Yds	Lg	TD	PD	FF	FR	Yds	SpT
2014	Chicago	15	2	35	27	8	0.0	0.0	3	1.5	1	0	0	0	1	1	0	0	8
2015	Chicago	7	1	6	3	3	0.0	0.0	1	0	0	0	0	0	1	0	0	0	1
2016	Chicago	10	1	14	8	6	1.0	11.0	0	0	1	0	0	0	1	0	0	0	2
2017	Tennessee	0	0	0	0	0	0.0	0.0	0	0	0	0	0	0	0	0	0	0	0
NFL T	otals	32	4	55	38	17	1.0	11.0	4	1.5	2	0	0	0	3	1	0	0	11

Single-Game Highs

Tackles - 6 vs. Minnesota (11/16/14) Interceptions - 1 at Detroit (12/11/16)

Sacks - 1 vs. Green Bay (12/18/16)

Passes Defensed - 1 (Three times, most recent at Detroit

12/11/16)

Forced Fumbles - 1 vs. Tampa Bay (11/23/14) Special Teams Tackles - 2 at New England (10/26/14)





PRO: The Titans added the versatile and electric Adoree' Jackson with the 18th overall pick in the first round of the 2017 NFL Draft, and Jackson proceeded to start every game during his rookie season at cornerback while also serving as the team's primary kick returner. The 5-foot-11-inch, 185-pound playmaker possesses game-breaking speed but is also a proven and willing tackler. He also can contribute on the offensive side of the ball. During his three-year stint at Southern California, he scored 15 total touchdowns in four different ways: via reception (six), interception (one), punt return (four) and kickoff return (four).

CAREER HIGHLIGHTS:

- In 2017, Jackson was the first rookie cornerback for the team in the "Titans era" (1999–present) to record 16 starts. His 1,260 total plays (1,017 defensive snaps, 231 special teams snaps and 12 offensive snaps) ranked second in the NFL among all players behind only Arizona Cardinals safety Tyrann Mathieu (1,261).
- Jackson led the Titans with 23 passes defensed as a rookie.
- Jackson was awarded the 2016 Jim Thorpe Award as college football's top defensive back.
- At Southern California, Jackson tied two NCAA records with eight career touchdowns on kick returns and nine touchdowns on all runbacks. He also set USC career records with 2,141 kickoff return yards and 79 kickoff returns.

TITANS TIDBITS:

- Jackson was a long jumper and sprinter on USC's track team in the springs of 2015 and 2016, winning the Pac-12 outdoor long jump title both years (and placing second in the Pac-12 100 meters in 2016) and earning All-American status both years after twice placing fifth in the NCAA long jump. He also placed 10th in the long jump during the U.S. Olympic Trials.
- Jackson lists his parents, Chris and Vianca Jackson, as the people that inspire him the most. "They've always steered me in the right direction.
 All of their experiences and guidance helped get me where I'm at."
- Vianca Jackson, a survivor of breast cancer, served as the team's Honorary 12th Titan prior to the team's 2017 Breast Cancer Awareness Game (Oct. 16).
- Jackson is a Reese's Peanut Butter Cups enthusiast. He names creator Harry Burnett Reese as a historical person he would have loved to meet. "He's a genius. That's by far and away my favorite candy. I eat that like it ain't nothing."
- Jackson watched the movie "Space Jam" continuously as a child to the point he memorized most of the movie.
- During the 2018 offseason, Jackson worked with Microsoft to host children from the Boys & Girls Club in Nashville and Los Angeles at parties where they could compete with him in video games Fortnite and Forza Motorsport.

CAREER TRANSACTIONS:

• The East St. Louis, III., native was selected by the Titans in the first round (18th overall) of the 2017 NFL Draft.

SEASON RECAPS:

2017 (16/16, 2/2): Started all 16 games at cornerback as a rookie and led the team with 23 passes defensed. Registered 67 tackles, a quarterback pressure, four tackles for loss and three forced fumbles. Returned 34 punts for 290 yards (8.5 avg.) and 25 kickoffs for 578 yards (23.1 avg.). Started his first two career postseason contests and tallied seven tackles and three

passes defensed. Returned four punts for 18 yards and six kickoffs for 126 yards. Tied for the team lead in tackles once in 2017 (at PIT). Led or tied for the team lead in passes defensed eight times in 2017 (vs. OAK, at JAX, vs. BAL, vs. CIN, at SF, vs. LAR, vs. JAX, at NE). Appeared in his first career NFL game and made his first career start against Oakland (9/10/17).

- Against Oakland (9/10), started at cornerback in his NFL debut and posted five tackles and a team-high two passes defensed. Returned one kickoff for 35 yards and one punt for five yards. Broke up a pass intended Amari Cooper late in the first quarter. Halted a Raiders' drive by defending a third-and-three pass intended for Michael Crabtree in the third quarter.
- At Jacksonville (9/17), collected six tackles, including a stop for loss and a pass defensed. Set up the Titans first touchdown of the afternoon with an electric 46-yard punt return in the third quarter.
- At Miami (10/8), totaled two tackles, a forced fumble and a pass defensed.
 Returned two punts for 14 yards and one kickoff for 21 yards. Forced an Ajayi fumble that was recovered by Kevin Byard in the second quarter.
- Against Indianapolis (10/16), recorded two tackles and a pass defensed. Brought back two kickoffs for 46 yards with a long return of 40 yards to kickstart the Titans' opening scoring drive.
- Against Baltimore (11/5), collected five tackles, a team-high four passes defensed and a stop for loss. Returned two punts for 22 yards and one kickoff for four yards. Helped set up the Titans' opening field goal with a 20-yard rush off left guard in the first guarter.
- Against Cincinnati (11/12), recorded five tackles, including two stops for loss, and a team-best two passes defensed. Carried the ball three times for 30 yards out of the backfield. Returned three kickoffs for 71 yards and three punts for 17 yards. Totaled a season-high 118 all-purpose yards which was the most all-purpose yards by a non-offensive Titans player since defensive back/returner Chris Carr had 144 yards (all on kickoff and punt returns) at the Detroit Lions on Nov. 27, 2008.
- At Pittsburgh (11/16), tied for the team lead with nine tackles. Notched two passes defensed and a forced fumble. Returned five kickoffs for 103 yards and one punt for 10 yards. Carried the ball once for five yards. Forced an Antonio Brown fumble that was recovered by Pittsburgh late in the second quarter.
- At San Francisco (12/17), started at cornerback and posted six tackles, a team-high three passes defensed and a quarterback pressure. Returned one kickoff for 21 yards.
- Against Los Angeles Rams (12/24), notched a tackle and a pass defensed. Kickstarted the Titans' touchdown drive with a season-long 57-yard kickoff return in the third quarter.
- Against Jacksonville (12/31), tallied four tackles, two passes defensed and a forced fumble. Returned four punts for 19 yards with a long return of 16 yards. Halted a Jaguars' drive by breaking up a pass intended for Keelan Cole on third-and-four in the first quarter. Knocked down a pass intended for Dede Westbrook early in the second quarter. Punched out the ball from Keelan Cole and the fumble was recovered by Jayon Brown late in the second quarter.
- At Kansas City (1/6), recorded four tackles and a pass defensed in his first career postseason game. Returned two kickoffs for 43 yards and three punts for 18 yards.

COLLEGE:

• In three seasons at Southern California, posted 139 tackles, 29 passes defensed, six interceptions including one for a touchdown, six stops for loss, three fumble recoveries and two forced fumbles on defense. Notched 39 receptions for 628 yards with six touchdowns and 15 carries for 92 yards on offense. As a return specialist, notched 79 kickoff returns for 2,141 yards with four touchdowns and 46 punt returns for 578 yards with four

touchdowns on special teams. In his career, he scored 15 touchdowns in four different ways: via reception (six), interception (one), punt return (four) and kickoff return (four). Registered 37 career starts (34 at cornerback, one at safety, one at wide receiver and one concurrently at cornerback and wide receiver).

- Tied the NCAA records for most career touchdowns on kick returns (eight) and all runbacks (nine). Owns the USC career records for kickoff return yardage (2,141 yards) and kickoff returns (79) and his 27.1 career kick return average is second in USC annals. Ranks fifth on USC's all-time punt return list (578 yards) and his four career punt return touchdowns is tied for the school record.
- As a junior (2016), started all 13 games at cornerback, and collected 55 tackles, a team-best 11 deflections, a team-high five interceptions, a team-best two fumble recoveries and two tackles for loss on defense. Returned 26 kickoffs for 767 yards with two touchdowns and 20 punts for 315 yards with two touchdowns on special teams. Notched seven carries for 51 yards and two receptions for 76 yards with a touchdown while playing 18 plays on offense. Ranked second nationally in punt return touchdowns (two, first in Pac-12), second in kickoff return touchdowns (two, first in Pac-12), 18th in interceptions (0.4, third in Pac-12) and 19th in passes defended (1.2, third in Pac-12).
- Won the 2016 Thorpe Award and was among four finalists for the Hornung Award and four finalists for the Lott IMPACT Trophy. Was named a 2016 consensus All-American first teamer by AP (cornerback), Football Writers (punt returner), Football Coaches (all-purpose player), Walter Camp (defensive back; second team kick returner), Sporting News (cornerback), ESPN (all-purpose player), Sports Illustrated (all-purpose player; second team returner), Phil Steele (punt returner; second team all-purpose player and third team defensive back and kick returner) and a second teamer by USA Today (returner).
- Named the 2016 Pac-12 Defensive Player of the Year and made the All-Pac-12 first team at two positions (defensive back and return specialist).
- As a team captain, named USC's 2016 Most Valuable Player (the first Trojan to repeat as team MVP since 2004-05 and only the ninth to win the honor twice since the award was first presented in 1967), as well as USC's Special Teams Player of the Year and Defensive Perimeter Player of the Year.
- As a sophomore (2015), started 12 games at cornerback, one contest at safety and one game at wide receiver. Notched 35 tackles, eight pass deflections, a forced fumble and an interception for a touchdown on defense. Registered 27 receptions for 414 yards with two touchdowns and seven carries for 36 yards on offense. Recorded 30 kickoff returns for 690 yards and 24 punt returns for 251 yards with two touchdowns on special teams. He was the only player nationally with at least 400 receiving yards, 600 kickoff return yards, 200 punt return yards and 30 tackles.
- Was named to the 2015 All-Pac-12 first team (defensive back) and second team (return specialist), AP All-Pac-12 first team (defensive back) and Phil Steele All-Pac-12 first team (defensive back) and second team (punt returner). He was also named USC's MVP.
- As a freshman (2014), made an impact on defense, offense and special teams as a cornerback, wide receiver and returner. Appeared in all 13 games with 10 starts at cornerback and one start concurrently at wide receiver. Recorded 49 tackles, including four stops for losses, 10 passes defensed, a forced fumble and a fumble recovery on defense. Added 10 receptions for 138 yards with three touchdowns and one carry for five yards on offense. Posted 23 kickoff returns for 684 yards with two touchdowns and two punt returns for 12 yards.
- Named Sporting News Freshman All-American first team, USA Today Freshman All-American first team and ESPN.com True Freshman All-American first team.
- Named the 2014 Pac-12 Defensive Freshman of the Year and made All-Pac-12 honorable mention (all-purpose player).
- Majored in communications with a real estate minor at Southern California.

PERSONAL:

 Attended Serra (Gardena, Calif.) High School and was named 2013 USA Today All-USA first team, Parade All-American first team, Prep Star All-American Dream Team, Max Preps All-American first team, Student Sports All-American first team, ESPN 300, Max Preps All-American Medium Schools first team, Cal-Hi Sports California Mr. Football, Cal-Hi Sports AllState first team, Max Preps All-State Division II first team, All-CIF Western Division Defensive Player of the Year, Los Angeles Times All-Area, Orange County Register Fab 15 first team, South Bay Daily Breeze All-South Bay Player of the Year, Wave Newspapers All-West Region Player of the Year and All-Mission League MVP.

- As a senior (2013), played wide receiver, running back, defensive back and return specialist. He ran for 639 yards on 66 carries with five touchdowns and caught 38 passes for 812 yards with seven touchdowns on offense, plus he had 36 tackles, six interceptions (three for touchdowns), eight deflections and a forced fumble on defense and he had three additional touchdowns on returns. He played in the 2013 CIF Western Division final and had a 92-yard punt return and a 93-yard kickoff return in the game.
- As a junior (2012), he was named Cal-Hi Sports All-State first team, Cal-Hi Sports All-State Junior first team, All-CIF Western Division Defensive Player of the Year, Los Angeles Times All-Area, South Bay Daily Breeze All-South Bay Player of the Year, Los Angeles Wave Player of the Year and All-Mission League Defensive MVP. He had 33 receptions for 546 yards with five touchdowns and 175 yards on seven carries with five touchdowns on offense, plus he had 56 tackles, five interceptions, seven passes defensed, two forced fumbles and a fumble recovery on defense and averaged 37.8 yards on 12 punts. Serra won the 2012 CIF Western Division and he had a 78-yard touchdown run on a fake punt in the game. Serra also won the CIF state championship Division II bowl game and he had a 95-yard run on a fake punt in the game.
- As a sophomore (2011), had two receptions for 39 yards and made 23 tackles, six interceptions and 10 pass deflections.
- During his freshman year in high school, he went to Belleville (III.) East High School. He moved to California prior to his sophomore year in high school
- Was also on Serra's track team and finished with career bests of 10.68 in the 100 meters, 21.59 in the 200 and 25-5.25 in the long jump. Serra won the 2013 CIF state championship while he placed second in the long jump at 24-7. He won the 2012 state long jump title at 20-0.5 and was named the 2012 Cal-Hi Sports California Sophomore Athlete of the Year and 2013 Cal-Hi Sports California Junior Athlete of the Year.
- · Was also a guard on Serra's basketball team.
- List of favorites: (movie) "Space Jam"; (TV show) Food Network shows, "Love & Hip Hop," "Scandal," "How To Get Away with Murder"; (musician or band) Drake, ASAP Rocky; (food) Chinese food and Imo's Pizza; (guilty pleasure) Reese's Peanut Butter Cups; (sports teams as a child) Chicago Bulls, St. Louis Rams, St. Louis Cardinals and (athlete as a child) Reggie Rush
- Follow Jackson on Twitter, Instagram and Snapchat at @AdoreeKnows.
- Born Adoree' Jackson on Sept. 18, 1995 in East St. Louis, III.

							1	ΑI	00	RE	E'	JA	C	K	SC	10	ľ	5	DE	FEN:	SIV	E	GA	M	Ε-	B	Y-C	AI	ИΕ									
2017	Tenness	see T	itans																	Dec 10	@ Ari	L	S	4	3	1	0.0	0.0	0	0	0	0	0	0	0	0	0	0
Date	Opp	p	W/L	P/S	Tot S	olo A	Asst	Sk	- Yds	QBP	TFL	Int - '	Yds -	TD I	PD F	FF	R - Y	ds S	SpT	Dec 17	@ SF	L	S	6	6	0	0.0	0.0	1	0	0	0	0	3	0	0	0	0
Sept	10 Oak	(L	S	5	5	0	0.0	0.0	0	0	0	0	0	2	0	0	0	0	Dec 24	LAR	L	S	1	0	1	0.0	0.0	0	0	0	0	0	1	0	0	0	0
Sept	17 @ J	Jax	W	S	6	5	1	0.0	0.0	0	1	0	0	0	1	0	0	0	0	Dec 31	Jax	W	S	4	4	0	0.0	0.0	0	0	0	0	0	2	1	0	0	0
Sept	24 Sea	ì	W	S	5	5	0	0.0	0.0	0	0	0	0	0	2	0	0	0	0	Totals		9-7	16/16	67	58	9	0.0	0.0	1	4	0	0	0	23	3	0	0	0
Oct 1	@ H	Hou	L	S	3	3	0	0.0	0.0	0	0	0	0	0	1	0	0	0	0	Playoffs	i																	
Oct 8	@ 1	Mia	L	S	2	1	1	0.0	0.0	0	0	0	0	0	1	1	0	0	0	Jan 6	@ KC	W	S	4	4	0	0.0	0.0	0	0	0	0	0	1	0	0	0	0
Oct 1	6 Ind		W	S	2	2	0	0.0	0.0	0	0	0	0	0	1	0	0	0	0	Jan 13	@ NE	L	S	3	2	1	0.0	0.0	0	0	0	0	0	2	0	0	0	0
Oct 2	2 @ (Cle	W	S	5	4	1	0.0	0.0	0	0	0	0	0	0	0	0	0	0	Totals		1-1	2/2	7	6	1	0.0	0.0	0	0	0	0	0	3	0	0	0	0
Nov	5 Bal		W	S	5	5	0	0.0	0.0	0	1	0	0	0	4	0	0	0	0																			
Nov	12 Cin		W	S	5	3	2	0.0	0.0	0	2	0	0	0	2	0	0	0	0																			
Nov	16 @ F	Pit	L	S	9	8	1	0.0	0.0	0	0	0	0	0	2	1	0	0	0																			
Nov	26 @ I	nd	W	S	1	1	0	0.0	0.0	0	0	0	0	0	0	0	0	0	0																			
Dec	3 Hou	J	W	S	4	3	1	0.0	0.0	0	0	0	0	0	1	0	0	0	0																			

								17					KR	J K	ETUR	IV G		/		SI.	VIVI								
2017 Tenn	essee Tita	ans	PUN	T RETI	URNS				KI	CKOFF	RETU	RNS			Dec 10	@ Ari	L	S	3	0	14	4.7	14	0	2	55	27.5	29	0
Date	Орр	W-L	P/S	No	FC	Yds	Avg	Lg	TD	No	Yds	Avg	Lg	TD	Dec 17	@ SF	L	S	1	0	0	0.0	0	0	1	21	21.0	21	0
Sept 10	Oak	L	S	1	0	5	5.0	5	0	1	35	35.0	35	0	Dec 24	LAR	L	S	2	0	12	6.0	11	0	3	109	36.3	57	0
Sept 17	@ Jax	W	S	2	2	55	27.5	46	0	0	0	-	0	0	Dec 31	Jax	W	S	4	2	19	4.8	16	0	0	0	-	0	0
Sept 24	Sea	W	S	5	0	51	10.2	22	0	2	27	13.5	25	0	Totals		9-7	16/16	34	9	290	8.5	46	0	25	578	23.1	57	0
Oct 1	@ Hou	L	S	1	0	3	3.0	3	0	3	71	23.7	48	0	Playoffs														
Oct 8	@ Mia	L	S	2	1	14	7.0	12	0	1	21	21.0	21	0	Jan 6	@ KC	W	S	3	1	18	6.0	13	0	2	43	21.5	24	0
Oct 16	Ind	W	S	0	0	0	-	0	0	2	46	23.0	40	0	Jan 13	@ NE	L	S	1	1	0	0.0	0	0	4	83	20.8	25	0
Oct 22	@ Cle	W	S	3	0	20	6.7	12	0	0	0	-	0	0	Totals		1-1	2/2	4	2	18	4.5	13	0	6	126	21.0	25	0
Nov 5	Bal	W	S	2	1	22	11.0	13	0	1	4	4.0	4	0															
Nov 12	Cin	W	S	3	2	17	5.7	9	0	3	71	23.7	32	0															
Nov 16	@ Pit	L	S	1	0	10	10.0	10	0	5	103	20.6	36	0	•														
Nov 26	@ Ind	W	S	2	1	7	3.5	7	0	1	15	15.0	15	0															
Dec 3	Hou	W	S	2	0	41	20.5	25	0	0	0		0	0															

				A	DOR	REE' J	JAC	KSO	N'S	NFL	STA	TIS	TIC:	5					
REGU	LAR SEASON			TAC	KLES						INT	ERCE	PTIO	NS		FUN	/IBLE	S	
Year	Team	GP	GS	Tot	Solo	Asst	Sk	Yds	QBP	TFL	No	Yds	Lg	TD	PD	FF	FR	Yds	SpT
2017	Tennessee	16	16	67	58	9	0.0	0.0	1	4	0	0	0	0	23	3	0	0	0
NFL To	otals	16	16	67	58	9	0.0	0.0	1	4	0	0	0	0	23	3	0	0	0
											l					•			
REGU	LAR SEASON			PUN	T RET	URNS					KICK	(OFF I	RETU	IRNS					
Year	Team	No	F	C	Yds	Avg		Lg	TD	No)	Yds		٩vg	Lg	1	TD		
2017	Tennessee	34	1	9	290	8.5		46	0	2	5	578	2	23.1	57	7	0		
NFL T	otals	34	Ļ	9	290	8.5		46	0	2	5	578	2	23.1	57	7	0		
PLAY	OFFS			TAC	KLES						INT	ERCE	PTIO	NS		FUN	/IBLE	S	
PLAYO Year	OFFS Team	GP	GS		KLES Solo	Asst	Sk	Yds	QBP	TFL	INT No	ERCE Yds	PTIO	NS TD	PD	FUN FF	/IBLES	S Yds	SpT
		GP 2	GS 2			Asst 1	Sk	Yds 0.0	QBP 0	TFL 0					PD 3			_	SpT 0
Year	Team Tennessee				Solo	Asst 1					No	Yds	Lg	TD		FF	FR	Yds	
<u>Year</u> 2017	Team Tennessee	2	2	Tot 7	Solo 6	1	0.0	0.0	0	0	No	Yds 0	Lg	TD	3	FF 0	FR 0	Yds 0	0
<u>Year</u> 2017	Team Tennessee otals	2	2	7 7	Solo 6	1	0.0	0.0	0	0	0 0	Yds 0	Lg 0 0	TD 0 0	3	FF 0	FR 0	Yds 0	0
Year 2017 NFL To	Team Tennessee otals	2	2 2	Tot 7 7 PUN	Solo 6	1 1	0.0	0.0	0	0	0 0 KICK	9 0 0	Lg 0 0	TD 0 0	3 3 Lg	0 0	FR 0	Yds 0	0
Year 2017 NFL To PLAYO	Team Tennessee otals OFFS	2 2	2 2 2	Tot 7 7 PUN	Solo 6 6 T RET	1 1 TURNS	0.0	0.0	0 0	0 0	0 0 KICK	Yds 0 0	Lg 0 0	7D 0 0	3 3	0 0	FR 0 0	Yds 0	0
Year 2017 NFL To PLAYO Year	Team Tennessee otals DFFS Team Tennessee	2 2 No	2 2 2	Tot 7 7 PUN	Solo 6 6 T RET Yds	1 1 TURNS Avg	0.0	0.0 0.0 Lg	0 0 TD	0 0 No	0 0 KICK	Yds 0 0 (OFF I	Lg 0 0 RETU	TD 0 0 IRNS Avg	3 3 Lg	0 0	FR 0 0 TD	Yds 0	0

Tackles - 9 at Pittsburgh (11/16/17)

Passes Defensed - 4 vs. Baltimore (11/5/17)

Tackle for Loss - 2 vs. Cincinnati (11/12/17)

Forced Fumble - 1 (Three times, last vs. Jacksonville

12/31/17)

Punt Returns - 5 vs. Seattle (9/24/17)

Punt Return Yards - 55 at Jacksonville (9/17/17)

Punt Return Long - 46 at Jacksonville (9/17/17)

Kickoff Returns - 5 at Pittsburgh (11/16/17)

Kickoff Return Yards - 109 vs. L.A. Rams (12/24/17)

Kickoff Return Long - 57 vs. L.A. Rams (12/24/17)

Tackles - 4 at Kansas City (1/6/18)

Passes Defensed - 2 at New England (1/13/18)

Punt Returns - 3 at Kansas City (1/6/18)

Punt Return Yards - 18 at Kansas City (1/6/18)

Kickoff Returns - 4 at New England (1/13/18)

Kickoff Return Yards - 83 at New England (1/13/18)

Additional Statistics

Rush - 1 for 20 yards vs. Baltimore (11/5/17), 3 for 30 yards vs. Cincinnati (11/12/17), 1 for 5 yards at Pittsburgh (11/16/17)



PRO: The Titans added free agent wide receiver Darius Jennings to the roster during the 2017 offseason. With four NFL games and one start on his resume, the 5-foot-10-inch, 180-pounder has the ability to line up at wide receiver as well as return kicks. After completing his four-year career at Virginia, Jennings ranked No. 1 all-time in program history in kick return yards with 1,839. Jennings originally signed as a rookie free agent with the Cleveland Browns in 2015 and has since spent time on the practice squads of Cleveland, Chicago Bears and the New York Jets.

TITANS TIDBITS:

- During the 2018 offseason, Jennings took part in the NFLPA's Externship Program with Events DC and Under Armour.
- Helps out with "Next One Up," an organization helping inner city high school athletes in his hometown of Baltimore, Md.
- Worked as a camp counselor at his alma mater The Gilman (Md.) School, helping middle school children with classwork and activities.

CAREER TRANSACTIONS:

- Signed with the Cleveland Browns as a rookie free agent on May 11, 2015.
- Waived by the Browns on Sept. 5, 2015.
- Signed by the Browns to the team's practice squad on Sept. 6, 2015.
- Signed by the Browns to the active roster from the practice squad on Dec. 5, 2015.
- Waived by the Browns on Dec. 16, 2015.
- Signed by the Browns on Dec. 22, 2015.
- Waived by the Browns on Sept. 3, 2016.
- Signed by the Browns to the team's practice squad on Sept. 4, 2016.
- Waived by the Browns on Oct. 6, 2016.
- Signed by the Chicago Bears to the team's practice squad on Oct. 10, 2016.
- Waived by the Bears on Nov. 22, 2016.
- Signed by the New York Jets to the team's practice squad on Dec. 6, 2016
- Signed by the Jets to a futures contract on Jan. 2, 2017.
- Waived by the Jets on April 26, 2017.
- Signed by the Titans as a free agent on May 19, 2017.
- Waived by the Titans on Sept. 2, 2017 and signed to the team's practice squad a day later.
- Signed by the Titans to the active roster from the practice squad on Sept. 23, 2017.
- Waived by the Titans on Nov. 25, 2017.
- Signed by the Titans to a futures contract on Jan. 15, 2018.

SEASON RECAPS:

2017 (0/0 - Tennessee): Did not play in two games and was inactive for six contests.

- Against Seattle (9/24), suited up but did not see game action.
- At Houston (10/1), dressed but did not play.

2016 (0/0 - Cleveland, Chicago, New York Jets): Spent time with the Cleveland Browns, Chicago Bears and New York Jets practice squads.

2015 (4/1 - Cleveland): Signed with the Browns as a rookie free agent and began the season on the practice squad before being signed to the active roster on Dec. 5. Jennings appeared in four games with one start for the Browns, totaling 14 receptions for 117 yards and amassing 158 return yards on seven kicks.

- Against Cincinnati (12/6), made his NFL debut and caught five receptions for 35 yards. Returned a career-high five kicks for a career-high 112 yards and a career-high long of 28.
- Against Pittsburgh (1/3/16), made his first career start in Week 17 and made a career-high six catches for a career-high 45 yards. Also recovered his first career fumble and returned two kicks for 46 yards with a long of 25.

COLLEGE:

- Appeared in 49 games with 28 starts at Virginia during his four-year career as a Cavalier, playing wide receiver and returning kicks. At the completion of his collegiate career, Jennings ranked No. 1 all-time in Virginia history with 1,839 career kick return yards, No. 5 with 133 career receptions, No. 9 in program history with 1,667 career receiving yards and No. 11 with 3,719 career all-purpose yards.
- As a senior (2014), saw action in all 12 games and started 11. Ranked No. 1 in the ACC and No. 8 in the nation with 27.1 yards per kick return and finished his senior season with 677 return yards, 27 receptions for 521 yards and two touchdowns, as well as 115 rushing yards on 24 attempts and one touchdown. Led the team with 1,313 all-purpose yards and was named the team's Special Teams Player of the Week three times by Virginia's coaches. Earned All-ACC honorable mention and All-ACC Coaches honorable mention accolades as a kick returner.
- Caught three passes for 39 yards and one touchdown against UCLA (8/30).
- As a junior (2013), appeared in all 12 games and made five starts for Virginia. Scored three touchdowns, tied for second on the team in receptions with 38, second on the team with 881 all-purpose yards and ranked third on the team with 340 receiving yards.
- As a sophomore (2012), played in 12 games and started 11. Notched a team-leading 568 receiving yards on five touchdown catches.
- As a freshman (2011), appeared in all 13 games and made one start as a true freshman. Totaled 20 receptions for 238 yards, led the team in kickoff return yards with 599 and ranked third on the team with 873 all-purpose yards.
- · Majored in sociology at Virginia.

PERSONAL:

- Attended The Gilman (Md.) School where he played wide receiver, running back, guarterback and defensive back.
- Finished his high school career as Gilman's all-time leading rusher with 4,338 career yards and 53 touchdowns on 493 carries. As a junior, set single-season school records by rushing for 2,028 yards and 25 touchdowns.
- Named the Baltimore Sun's Male Athlete of the Year in 2011.
- Also played basketball and ran track in high school.
- Majored in sociology.
- Lists 'Little Giants' and 'Rush Hour' as his favorite movies and 'The Wire' as his favorite television show.
- Son of Lawrence and Dana Jennings.
- Has two brothers, Dimitrius Jones Jr. and Deon Jennings.
- Follow Jennings on Twitter and Instagram at @DariusJennings_.
- Born Darius Lamar Jennings on June 28, 1992 in Baltimore, Md.

					DAR	IUS J	ENN	ling:	s' ga	М	E-BY	-GA	ME					
2015 Cleve	land Browns	6		RE	CEIVING				2017 Ten	nesse	e Titans			RI	ECEIVING			
Date	Орр.	W/L	P/S	No	Yds	Avg	Lg	TD	Date		Орр.	W/L	P/S	No	Yds	Avg	Lg	TD
Sept 13	@ NYJ	L	PS						Sept 10		Oak	L	PS			_	_	
Sept 20	Ten	W	PS						Sept 17	@	Jax	W	PS					
Sept 27	Oak	L	PS						Sept 24		Sea	W	DNP					
Oct 4	@ SD	L	PS						Oct 1	@	Hou	L	DNP					
Oct 11	@ Bal	W	PS						Oct 8	@	Mia	L	IA					
Oct 18	Den	L	PS						Oct 16		Ind	W	IA					
Oct 25	@ StL	L	PS						Oct 22	@	Cle	W	IA					
Nov 1	Ari	L	PS						Nov 5		Bal	W	IA					
Nov 5	@ Cin	L	PS						Nov 12		Cin	W	IA					
Nov 15	@ Pit	L	PS						Nov 16	@	Pit	L	IA					
Nov 30	Bal	L	PS						Nov 26	@	Ind		Rele	eased by the	Titans on Nov	v. 25, 2017		
Dec 6	Cin	L	р	5	35	7.0	16	0	Dec 3		Hou			•				
Dec 13	SF	W	p p	0	0	-	-	0	Dec 10	@	Ari							
Dec 20	@ Sea	L	NOR						Dec 17	@	SF							
Dec 27	@ KC	L	р	3	37	12.3	15	0	Dec 24		LAR							
Jan 3	Pit	L	S	6	45	7.5	14	0	Dec 31		Jax							
Totals		3-13	4/1	14	117	8.4	16	0	Totals			6-4	0/0	0	0	-	•	0

				DARI	US JE	NNINC	as' Ni	FL STA	TISTIC	S				
REGU	LAR SEASON				RECI	EIVING				RUSH	ING			
Year	Team	GP	GS	No	Yds	Avg	Lg	TD	Att	Yds	Avg	Lg	TD	
2015	Cleveland	4	1	14	117	8.4	16	0	0	0	-	-	0	
2016	CLE, CHI, NY	′J				Pra	actice So	quad						
2017	Tennessee	0	0	0	0	-	-	0	0	0	-	-	0	
NFL T	otals	4	1	14	117	8.4	16	0	0	0	-	-	0	


Single-Game Highs

Receptions - 6 vs. Pittsburgh (1/3/16)
Receiving Yards - 45 vs. Pittsburgh (1/3/16)
Long Reception - 16 vs. Cincinnati (12/6/15)

Kick Return Yards - 112 vs. Cincinnati (12/6/15)

Additional Statistics

Fumble Recoveries - 1 vs. Pittsburgh (1/3/16)





PRO: The Titans selected Austin Johnson in the second round of the 2016 NFL Draft. The 6-foot-4-inch, 314-pound defensive lineman has the bulk and power to secure the middle of the defense as a nose tackle but also the versatility and movement skills to play other positions along the front. In his first two NFL seasons, Johnson played in 26 games and tallied 47 tackles, 1.5 sacks, three tackles for loss and three passes defensed.

CAREER HIGHLIGHTS:

- In 2017, Johnson appeared in all 16 games and made three starts. He
 posted single-season career-highs with 32 tackles, one sack, two tackles
 for loss and two passes defensed. He also appeared in his first two
 postseason contests with one start.
- As a rookie in 2016, Johnson appeared in 10 games. His totals included 15 tackles and a half sack.
- Johnson's 78 tackles as a junior in 2015 ranked second among defensive linemen in FBS and were the most by a Penn State defensive lineman since Jimmy Kennedy (87) in 2002.
- Against San Diego State on Sept. 26, 2015, he returned a fumble 71 yards for his first career touchdown (high school or college).

TITANS TIDBITS:

- When Johnson was drafted by the Titans, he became a teammate once again of DaQuan Jones, a former Penn State defensive lineman who was drafted by the Titans in 2014. The two remained close, and Jones was among Johnson's family and friends surrounding him on draft night.
- Johnson's wife, Danika, is a former LFL MVP and is currently the general manager and head coach of the Nashville Knights football team.
- The son of Austin and Tammy Johnson, he has two older sisters, Brandi and Erika, and one younger sister, Kennedy. Kennedy was a forward on the Michigan State women's basketball team.

CAREER TRANSACTIONS:

• The Galloway, N.J., native was selected by the Titans in the second round (43rd overall) of the 2016 NFL Draft.

SEASON RECAPS:

2017 (16/3, 2/1): Saw action in all 16 games with three starts at defensive end and collected a career-best 32 tackles, a sack, two stops for loss and two passes defensed. Played in his first two career postseason contests with one start at defensive end and recorded six tackles and a quarterback pressure. Registered a career-high with five tackles and a sack against Houston (12/3/17). Made his first career NFL start at Arizona (12/10/17).

- At Houston (10/1), saw action as a reserve on the defensive front and tied a career-high with four tackles. Stonewalled D'Onta Foreman for a one-yard loss on a rush off right tackle in the third quarter. Teamed with Wesley Woodyard to stop Alfred Blue for no gain on a rush off right guard in the final stanza.
- At Indianapolis (11/26), played as a reserve on the defensive line and registered two tackles, including a stop for loss. Stuffed Marlon Mack for no gain on a rush up the middle late in the first quarter.
- Against Houston (12/3), played as a reserve on the defensive front and produced five tackles, including a sack. Dropped Tom Savage for a sack in the fourth quarter.
- At Arizona (12/10), made his first career NFL start at defensive end and tallied three tackles.
- At San Francisco (12/17), started at defensive end and posted three tackles and a pass defensed. Teamed with Kevin Dodd to stop Carlos Hyde for no gain on a rush off right tackle in the second stanza. Combined

with Johnathan Cyprien to stuff Hyde for no gain on a rush up the middle in the third quarter. Batted down a Jimmy Garoppolo pass at the line scrimmage that was then hauled in by the signal caller and resulted in a six-yard loss.

- Against Jacksonville (12/31), started at defensive end and tallied two tackles and a pass defensed. Batted down a pass intended for Dede Westbrook in the third quarter.
- At Kansas City (1/6), started at defensive end and recorded three tackles in his first career postseason game. Combined with Erik Walden to stop Kareem Hunt for a two-yard loss on a short pass in the second stanza.
- At New England (1/13), played as a reserve on the defensive front and registered three tackles and a quarterback pressure. Combined with Wesley Woodyard to stuff Dion Lewis for a three-yard loss on a short pass in the third quarter. Batted down a pass intended Rob Gronkowski late in the third quarter.

2016 (10/0): Played in 10 games as a reserve on the defensive front during his rookie campaign and registered 15 tackles, a half sack, a quarterback pressure, a stop for loss and a pass defensed. Was inactive for six contests. Appeared in his first career NFL game against Minnesota (9/11/16). Tied for the team lead in passes defensed once (at MIA).

- Against Minnesota (9/11), made his NFL debut as a reserve on the defensive front and collected a solo tackle.
- At Miami (10/9), saw limited action as a reserve on the defensive front and registered a tackle for loss and a pass defensed. Halted a Dolphins' drive by batting down a third-and-one pass intended for Dion Sims in the second quarter. Stopped Jay Ajayi for a five-yard loss on a rush off right guard on the first play of the fourth quarter.
- Against Cleveland (10/16), played as a reserve at nose tackle and notched two tackles.
- At Indianapolis (11/20), played as a reserve at nose tackle and tied a career-high with two tackles, including a half sack. Teamed with Derrick Morgan to sack Andrew Luck for a six-yard loss in the fourth quarter.
- At Kansas City (12/18), played as a reserve at nose tackle and tallied a career-best four tackles. Teamed with Al Woods to stuff Spencer Ware for no gain on a rush off right end in the third quarter.
- At Jacksonville (12/24), saw action as a reserve at defensive tackle and posted two tackles.
- Against Houston (1/1), played as a reserve on the defensive front and registered two tackles.

COLLEGE:

- In three seasons at Penn State, Johnson appeared in 38 games and recorded 28 starts, including starts in all 26 games as a sophomore and junior. He totaled 154 tackles, 8.5 sacks, 24 tackles for loss, eight passes defensed, one forced fumble and four fumble recoveries, including a fumble recovery for a touchdown.
- As a junior (2015), started all 13 games and named second-team All-Big Ten by the media and third-team All-Big Ten by the coaches. Named All-Big Ten by BTN.com and ESPN.com and earned first-team All-Big Ten honors from the Associated Press and Athlon Sports. Ranked second on the team with 15.0 tackles for loss and 6.5 sacks. Ranked second among defensive linemen in FBS and third on the team with 78 tackles, posting the most tackles for a Penn State defensive lineman since Jimmy Kennedy (87) in 2002.
- Against San Diego State (9/26), had a 71-yard fumble return for a touchdown for his first career touchdown. The play marked his fourth career fumble recovery and Penn State's first fumble recovery for a touchdown since 2012. Added two tackles and shared a tackle for loss to

assist Penn State amassing nine tackles for loss in the game.

- As a sophomore (2014), started all 13 games and finished fifth on the team with 49 tackles. Led the team with two fumble recoveries and added six tackles for loss and three pass breakups. Named honorable mention All-Big Ten by the conference media.
- As a redshirt freshman (2013), appeared in all 12 games with two starts. Recorded 27 tackles, three tackles for loss, one sack and a fumble recovery.
- As a freshman (2012), redshirted.
- Graduated in December 2015 with a degree in journalism.

PERSONAL:

- Married to Danika, and the couple have a daughter, Kailaya.
- Splits time between Nashville and Galloway, N.J.
- Attended St. Augustine Preparatory School (Richland, N.J.), where he
 was a two-time team captain. Named all-state, All-Cape-Atlantic League
 and All-South Jersey during his senior season. Ranked among the nation's
 top 25 prep defensive tackles by Scout.com.
- Earned second-team All-Cape-Atlantic League and second-team All-South Jersey honors as a junior.
- Also was an all-state performer in basketball in high school and was named Cape-Atlantic Basketball Player of the Year as a senior. Guided the Hermits to the NJSIAA Non-Public Group A State Championship during his junior season.
- Follow Johnson on Twitter @ajohn15

- Follow Johnson on Instagram @ajohn_94
- List of favorites: (TV show) "Game of Thrones"; (movie) "Avengers: Age of Ultron"; (musician or band) Future, Drake; (athlete as a child) Michael Jordan; (guilty pleasure) Reese's Peanut Butter Cups.
- Born Austin Hunter Johnson on May 8, 1994 in Galloway, N.J.

									F	\U	S 1		1.	JO	H	N	S	ON	'S G	AM	E-	BY	-G	Αľ	Л	Ξ											
	nnessee																		2017 Te	nessee '	Titans	;															
Date	Орр	W/L	P/S	Tot S	Solo A	Asst	Sk	- Yds	QBP	TFL	Int -	Yds -	TD	PD	FF	FR -	Yds	SpT	Date	Орр	W/L	P/S	Tot S	Solo A	sst	Sk	- Yds	QBP	TFL	Int -	Yds -	TD	PD I	FF FI	R - Yd	s Sp	T
Sept 11	Min	L	p	1	1	0	0.0	0.0	0	0	0	0	0	0	0	0	0	0	Sept 10	Oak	L	р	2	1	1	0.0	0.0	0	0	0	0	0	0	0	0	0	0
Sept 18	@ Det	W	IA																Sept 17	@ Jax	W	р	2	0	2	0.0	0.0	0	0	0	0	0	0	0	0	0	0
Sept 25	Oak	L	IA																Sept 24	Sea	W	р	1	1	0	0.0	0.0	0	0	0	0	0	0	0	0	0	0
Oct 2	@ Hou		IA																Oct 1	@ Hou	L	р	4	2	2	0.0	0.0	0	0	0	0	0	0	0	0	0	0
Oct 9	@ Mia	W	p	1	1	0	0.0	0.0	0	1	0	0	0	1	0	0	0	0	Oct 8	@ Mia	L	р	0	0	0	0.0	0.0	0	0	0	0	0	0	0	0	0	0
Oct 16	Cle	W	p	2	1	1	0.0	0.0	0	0	0	0	0	0	0	0	0	0	Oct 16	Ind	W	р	2	1	1	0.0	0.0	0	0	0	0	0	0	0	0	0	0
Oct 23	Ind	L	IA																Oct 22	@ Cle	W	р	0	0	0	0.0	0.0	0	0	0	0	0	0	0	0	0	0
Oct 27	Jax	W	IA																Nov 5	Bal	W	р	2	2	0	0.0	0.0	0	0	0	0	0	0	0	0	0	0
Nov 6	@ SD	L	IA																Nov 12	Cin	W	р	1	1	0	0.0	0.0	0	0	0	0	0	0	0	0	0	0
Nov 13	GB	W	p	0	0	0	0.0	0.0	1	0	0	0	0	0	0	0	0	0	Nov 16	@ Pit	L	р	1	0	1	0.0	0.0	0	0	0	0	0	0	0	0	0	0
Nov 20	@ Ind	L	p	2	1	1	0.5	3.0	0	0	0	0	0	0	0	0	0	0	Nov 26	@ Ind	W	р	2	2	0	0.0	0.0	0	1	0	0	0	0	0	0	0	0
Nov 27	@ Chi	W	p	1	1	0	0.0	0.0	0	0	0	0	0	0	0	0	0	0	Dec 3	Hou	W	р	5	5	0	1.0	0.0	0	0	0	0	0	0	0	0	0	0
Dec 11	Den	W	p	0	0	0	0.0	0.0	0	0	0	0	0	0	0	0	0	0	Dec 10	@ Ari	L	S	3	1	2	0.0	0.0	0	0	0	0	0	0	0	0	0	0
Dec 18	@ KC	W	p	4	4	0	0.0	0.0	0	0	0	0	0	0	0	0	0	0	Dec 17	@ SF	L	S	3	1	2	0.0	0.0	0	0	0	0	0	1	0	0	0	0
Dec 24	@ Jax	L	p	2	2	0	0.0	0.0	0	0	0	0	0	0	0	0	0	0	Dec 24	LAR	L	р	2	2	0	0.0	0.0	0	1	0	0	0	0	0	0	0	0
Jan 1	Hou	W	р	2	2	0	0.0	0.0	0	0	0	0	0	0	0	0	0	0	Dec 31	Jax	W	S	2	1	1	0.0	0.0	0	0	0	0	0	1	0	0	0	0
Totals		9-7	10/0	15	13	2	0.5	3.0	1	1	0	0	0	1	0	0	0	0	Totals		9-7	16/3	32	20	12	1.0	0.0	0	2	0	0	0	2	0	0	0	0
																			Playoffs																		
																			Jan 6	@ KC	W	S	3	2	1	0.0	0.0	0	0	0	0	0	0	0	0	0	0
																			Jan 13	@ NE	L	р	3	2	1	0.0	0.0	1	0	0	0	0	0	0	0	0	0
																			Totals		1-1	2/1	6	4	2	0.0	0.0	1	0	0	0	0	0	0	0	0	0

Veterans and Draft Picks Tennessee Titans 2018 Media Guide

				Į.	AUST	IN J	OHN	ISO	N'S I	NFL:	STA	TIST	ICS						
REGU	LAR SEASON	I		TAC	KLES						INT	ERCE	PTIOI	NS		FUN	/IBLE	S	
Year	Team	GP	GS	Tot	Solo	Asst	Sk	Yds	QBP	TFL	No	Yds	Lg	TD	PD	FF	FR	Yds	SpT
2016	Tennessee	10	0	15	13	2	0.5	3.0	1	1	0	0	Ō	0	1	0	0	0	0
2017	Tennessee	16	3	32	20	12	1.0	0.0	0	2	0	0	0	0	2	0	0	0	0
NFL T	otals	26	3	47	33	14	1.5	3.0	1	3	0	0	0	0	3	0	0	0	0
PLAY	OFFS			TAC	KLES						INT	ERCE	PTIOI	NS		FUN	/IBLE	S	
Year	Team	GP	GS	Tot	Solo	Asst	Sk	Yds	QBP	TFL	No	Yds	Lg	TD	PD	FF	FR	Yds	SpT
2017	Tennessee	2	1	6	4	2	0.0	0.0	1	0	0	0	Ō	0	0	0	0	0	0
NFL T	otals	2	1	6	4	2	0.0	0.0	1	0	0	0	0	0	0	0	0	0	0

<u>Single-Game Highs</u> Tackles - 5 vs. Houston (12/3/17) Sacks - 1 vs. Houston (12/3/17)

Quarterback Pressures - 1 vs. Green Bay (11/13/16)
Passes Defensed - 1 (Three times, last vs. Jacksonville

12/31/17)

Playoff Single-Game Highs

Tackles - 3 (Twice, last at New England 1/13/18)
Quarterback Pressures - 1 at New England (1/13/18)



PRO: The Titans signed Ben Jones early in the 2016 free agency period to bring veteran leadership and experience to the center position and he provided just that in his two campaigns with the club. The 6-foot-3-inch, 308-pounder was originally selected by the Houston Texans in the fourth round (99th overall) of the 2012 NFL Draft. The University of Georgia product is a versatile player, having started contests at center and both guard spots in his first four seasons with the Texans.

CAREER HIGHLIGHTS:

- Jones has started games at center, left guard and right guard during his NFL career and has opened holes for three 1,000-yard rushers.
- In 2016, Jones centered all 16 games in his first campaign with the Titans and was a part of an offensive front that blocked for the NFL's third-ranked rushing attack which averaged 136.7 rush yards per game.
- In 2015, Jones transitioned to his natural position of center and started all 16 games and the playoff contest for the Texans.
- In 2014, Jones started all 16 contests at left guard.
- As a rookie in 2012, Jones started the final 10 games of the season at right guard and was named the Texans Rookie of the Year.

TITANS TIDBITS:

- Jones switched from jersey #61 to #60 prior to his senior season at Georgia, to honor his father, Steve, a former collegiate star, who was killed in a helicopter crash when he was 10 years old.
- Jones' pregame ritual consists of walking barefoot on the field "to get a
 feel for the turf." The routine began before one game with his brother in
 high school and after enjoying success that night, it has continued ever
 since.
- When he was 10 years old, Jones suffered a blow to the head with a baseball bat. The impact caused a blood clot to develop on his brain and fractured his skull. The injury kept him out of all athletic activity for a year, proving to be a challenging time for an active and athletic boy. Although it was a tough period in his life, Ben says this time turned him into the man he is today. As soon as he was cleared for activities, Jones threw himself into being the best athlete he could be.
- In 2017, Jones established The Jones Mission Fund at The Community Foundation to provide at-risk youth with opportunities they might otherwise not have through grants, additional resources and educational opportunities.
- During the past two offseasons, Jones and his wife, Alex, have hosted the Ben Jones Celebrity Clay Shoot. The two events raised more than \$182,000.
- Jones' brother, Clay, played baseball for the University of Alabama and then was drafted by the Detroit Tigers.

CAREER TRANSACTIONS:

- A native of Brent, Ala., Jones was originally selected by the Houston Texans in the fourth round (99th overall) of the 2012 NFL Draft.
- Signed by the Titans as an unrestricted free agent on March 10, 2016.

SEASON RECAPS:

2017 (16/16, 2/2 - Tennessee): Started all 16 games and both postseason contests at center in his second campaign with the Titans. Among NFL offensive linemen presently listed as centers, ranks second in the NFL with 64 consecutive games started.

 Against Oakland (9/10), started at center and was a part of an offensive line that helped produce 350 total yards and allow just one sack on 41 pass attempts.

- At Jacksonville (9/17), started at center, his 50th consecutive start, and opened holes for a rushing attack that amassed 179 yards on 36 carries (5.0 avg.). Member of a unit that allowed just one sack on 27 pass attempts.
- Against Seattle (9/24), started at center and helped block for Titans' ball carriers to collect 195 rushing yards on 35 carries (5.6 avg.). Member of an offensive front that did not allow a sack on 32 pass attempts.
- Against Indianapolis (10/16), started at center and was a member of an offensive front that helped produce 473 total yards and allow just one sack for one yard on 32 pass attempts.
- Against Cincinnati (11/12), started at center and helped open holes for Titans' rushers to gain 180 yards on the ground.
- At Indianapolis (11/26), started at center and was a part of an offensive front that did not allow a sack on 25 pass attempts.
- Against Houston (12/3), started at center and helped open holes for Titans' ball carriers to gain 198 yards on 25 carries with two scores on the ground.
- At Kansas City (1/6), started at center and helped open holes for Titans' ball carriers to gain 202 rushing yards on 31 carries (6.5 avg.) in the Wild Card matchup.

2016 (16/16 - Tennessee): Started all 16 games at center in his first season with the Titans and was a part of an offensive front that blocked for the NFL's third-ranked rushing attack which averaged 136.7 rush yards per game.

- Against Minnesota (9/11), made his Titans debut as the starting center.
- At Detroit (9/18), started at center and blocked for an offense that amassed 363 total yards in a 16-15 comeback win.
- Against Oakland (9/25), started at center and was a part of an offensive line that helped produce 393 total yards and allow just one sack on 33 pass attempts.
- At Miami (10/9), started at center and was a member of an offensive front that opened holes for Titans' rushers to gain 235 yards on the ground and did not allow a sack on 29 pass atttempts.
- Against Cleveland (10/16), started at center and blocked for an offense that compiled a season-high 407 total yards, including 137 rushing yards.
- Against Jacksonville (10/27), started at center and opened holes for Titans' ball carriers to accumulate 214 yards on the ground. Was a part of an offensive front that did not allow a sack in 23 pass attempts.
- At San Diego (11/6), started at center and was a part of an offensive line that did not allow a sack on 43 pass attempts.
- Against Green Bay (11/13), started at center and blocked for an offense that amassed 446 total yards and six touchdowns in a 47-25 victory against the Packers.
- At Chicago (11/27), started at center and was a member of an offensive front that did not allow a sack on 23 pass attempts. Blocked for Titans' ball carriers to gain 149 yards on the ground.
- Against Denver (12/11), started at center and was a part of an offensive line that opened holes for Titans' rushers to amass 180 rushing yards on 42 carries in a 13-10 victory over the Broncos.
- At Kansas City (12/18), started at center and helped pave the way for Titans' ball carriers to gain 148 yards on the ground. Member of an offensive front that allowed just one sack for zero yards on 33 pass attempts.

2015 (16/16, 1/1 - Houston): Started all 16 games at center and in Wild Card Game against Kansas City (1/9). Extended his streak of consecutive regular season games played to 64, which is the second-longest active streak among NFL centers.

2014 (16/16 - Houston): Started all 16 games at left guard in his third season with the Texans.

2013 (16/1 - Houston): Played in all 16 games with one start for the Texans

 At San Francisco (10/6), started at right guard and blocked for a ground game that produced 131 yards.

2012 (16/10, 2/2 - Houston): Appeared in all 16 games with 10 starts as a rookie. Was originally drafted as a center, but worked his way into a starting role at right guard. Was a part of seven 100-yard rushing performances by Arian Foster for the NFL's seventh-ranked offense.

- Against Miami (9/9), made his Texans and NFL debut on special teams in the season opener.
- At Jacksonville (9/17), saw action at right guard and was part of an offensive line that cleared the way for Texans running backs to rush for 216 yards and three touchdowns while not allowing Matt Schaub to be sacked.
- At Denver (9/23), helped provide protection for Matt Schaub, enabling him to tie a career-high with four touchdown passes.
- At N.Y. Jets (10/8), helped Arian Foster rush for a season-high 157 yards and a touchdown.

COLLEGE:

- Finished his collegiate career ranked third in Georgia history with 49 starts.
- Was a two-time All-SEC selection by the league's coaches and four-time SEC Offensive Lineman of the Week during his career. Was named to Georgia's Team of the Decade.
- As a senior (2011), earned All-SEC first-team honors and was rated the nation's second-best center in the draft by The NFL Draft Report. Named second-team All-SEC honoree by the Associated Press, Phil Steele and the league's coaches for his senior season.
- In his final collegiate season, served as a team captain and started all 14 games at center.
- As a junior (2010), appeared in 13 games making 12 starts. Earned All-SEC second-team honors from The NFL Draft Report.
- As a sophomore (2009), started all 13 games and was named All-SEC second-team by the league's coaches.
- As a freshman (2008), appeared in 13 games making 10 starts at center and was selected a Freshman All-American and Freshman All-SEC.
 Named Freshman All-American first-team by College Football News, adding second-team honors from The Sporting News and Phil Steele.
- Member of the fall 2009 Georgia Athletic Director's Honor Roll.
- · Majored in Health & Physical Education at Georgia.

PERSONAL:

- Married to Alex, and the couple lives in Nashville.
- Attended Bibb County High School in Centreville, Ala., where he earned Super Prep All-Dixie Team, Prep Star All-Southeast Region and Alabama Sports Writers Association Class 5A first-team All-State honors as a senior.
- Was a standout first baseman and pitcher on Bibb County's baseball team, where in 2007 he was selected to the Tuscaloosa News West Alabama Baseball All-Star squad. Had a .345 career batting average and collected a school-record 48 RBI in 2007.
- Follow Jones on Instagram at @jones60ben.
- Born Ben Jones on July 2, 1989 in Birmingham, Ala.

BEN JONES' NFL STATISTICS

REGU	LAR SEASON			
Year	Team	GP	GS	
2012	Houston	16	10	
2013	Houston	16	1	
2014	Houston	16	16	
2015	Houston	16	16	
2016	Tennessee	16	16	
2017	Tennessee	16	16	
NFL T	otals	96	75	

PLAYOFFS

Year	Team	GP	GS	
2012	Houston	2	2	
2015	Houston	1	1	
2017	Tennessee	2	2	
NFI T	otals	5	5	

Starts Breakdown:


2012 - RG 10 (Playoffs - RG 2); 2013 - RG 1; 2014 - LG 16; 2015 - C 16 (Playoffs - C 1); 2016 - C 16; 2017 - C 16 (Playoffs - C 2)

Additional Career Statistics

Tackles - 2 (2014), 1 (2015) Fumble Recoveries - 1 (2013)

Additional Career Playoff Statistics

Tackles - 2 (2015)





PRO: Seeking a big, physical and versatile defensive lineman, the Titans selected Penn State's DaQuan Jones in the fourth round of the 2014 NFL Draft. Jones offers an impressive combination of size, athleticism, intelligence and power. The 6-foot-4-inch, 322-pounder played as a reserve as a rookie but earned a full-time role as a 3-4 defensive end by his second season. He started 45 consecutive games until an injury ended his fourth season prematurely. Entering 2018, he was signed to a new multi-year contract.

CAREER HIGHLIGHTS:

- In 2016, Jones joined Brian Orakpo as the only two Titans to start every game from 2015–2016.
- Against Houston in the 2016 season finale (1/1/17), recovered a Tom Savage fumble in the end zone for his first career touchdown.
- In 2015, Jones was one of four members of the team to start all 16 games, holding down a spot at defensive end for the duration of the campaign. He totaled 67 tackles, 15 quarterback pressures, two tackles for loss and a fumble recovery.
- As a rookie in 2014, Jones played in seven games with one start. He posted his first career sack against Indianapolis on Dec. 28.
- As a senior at Penn State, Jones earned first-team All-Big Ten Conference honors and was named Penn State's Outstanding Senior Player and the recipient of the team's Reid-Robinson Award. He was one of the team's leaders who opted to stay with the program during a time of turmoil.

TITANS TIDBITS:

- Jones has a reputation as an upbeat, positive influence. "I've always had that positive mindset, even when things weren't as good," he says. "The guys laugh at me sometimes because I'm always smiling ... It's not that I'm happy all the time, but I just feel like in today's world, if you let anything get you down, it will. The smallest thing will turn into the biggest problem if you let it, so I just try my best to keep a positive mindset."
- Jones majored in criminal justice at Penn State and spent a portion of his 2013 summer as an intern observing the Spring Township Police Department near State College.
- Jones entered the Penn State program after being rated the second-best offensive lineman in the nation during his playing days at Johnson City High School. He switched to the other side of the ball and made an immediate impact as a true freshman.
- Jones lists his father, Steve, as the most inspirational person in his life.
 Steve raised DaQuan as a single father and one of his father's greatest traits is that he works extremely hard in everything he does. Steve works as an executive chef at Cornell University.
- Jones is in the process of launching his own non-profit organization called "Create Your Legacy."
- · Jones has four dogs, one of which he named Titan.

CAREER TRANSACTIONS:

• The Johnson City, N.Y., native was selected by the Titans in the fourth round (112th overall) of the 2014 NFL Draft.

SEASON RECAPS:

2017 (12/12): Started 12 games at defensive end and posted 36 tackles, a career-high 3.5 sacks, nine quarterback pressures and a stop for loss. Placed on injured reserve on Dec. 4, 2017. Registered a career-high two sacks at Indianapolis (11/26/17). Led the team in sacks twice in 2017 (at IND, vs. HOU).

• Against Oakland (9/10), posted four tackles. Stuffed DeAndré Washington

for no gain on a rush off left guard in the second quarter.

- At Miami (10/8), totaled six tackles. Stuffed Kenyan Drake for no gain on a rush off left end in the second quarter. Teamed with Erik Walden to stuff Jay Ajayi for a one-yard loss on a rush off left guard in the fourth quarter.
- At Indianapolis (11/26), started at defensive end in his 50th career game and registered five tackles, including a career-best two sacks, a stop for loss and three quarterback pressures. Dropped Jacoby Brissett for an eight-yard sack on third-and-10 during the Colts' opening drive of the game. Stuffed Frank Gore for a three-yard loss on a rush up the middle in the first quarter. Sacked Brissett for a one-yard loss in the second stanza.
- Against Houston (12/3), produced three tackles, including a team-best 1.5 sacks and a quarterback pressure. Left the game early in the third quarter with an injury. Combined with Avery Williamson to stuff Lamar Miller for no gain on a rush off left guard in the first quarter. Dropped Tom Savage for a seven-yard sack late in the second quarter. Halted a Texans' drive by teamming with Brian Orakpo to sack Tom Savage for a eight-yard loss on third-and-10 late in the second quarter.

2016 (16/16): Started all 16 games at defensive end for the second consecutive season and collected 29 tackles, 1.5 sacks, eight quarterback pressures, a stop for loss and a fumble recovery for a touchdown. Tied for the team lead in sacks once (at KC). Notched his first career NFL touchdown with a fumble recovery in the end zone against Houston (1/1/17).

- At Miami (10/9), registered a tackle for loss. Stonewalled Kenyan Drake for a two-yard loss on a rush off right tackle late in the second quarter.
- Against Indianapolis (10/23), collected three tackles. Teamed with David Bass to stuff Frank Gore for no gain on a rush off right guard in the fourth
- At San Diego (11/6), tied a career-high with seven tackles and a quarterback pressure. Stopped Melvin Gordon for no gain on a goal line rush off left guard in the third guarter.
- Against Green Bay (11/13), notched three tackles, including a sack and two quarterback pressures. Ended a Packers' drive by sacking Aaron Rodgers for a 10-yard loss on third-and-13 in the opening stanza.
- Against Denver (12/11), collected a tackle. Combined with Brice McCain to stuff Justin Forsett for a two-yard loss on a rush off right tackle in the fourth quarter.
- At Kansas City (12/18), tallied a half sack and a quarterback pressure.
 Teamed with Brian Orakpo to drop Alex Smith for a four-yard sack in the third quarter.
- At Jacksonville (12/24), posted four tackles. Stuffed Corey Grant for no gain on a rush off right guard in the opening stanza.
- Against Houston (1/1), registered a tackle and a fumble recovery that resulted in his first career touchdown. Recovered a Tom Savage fumble in the end zone after a Sean Spence strip-sack to give the Titans an early 7-0 lead with 9:57 left to play in the opening stanza.

2015 (16/16): Started all 16 games at defensive end and registered 67 tackles, 15 quarterback pressures, two stops for loss and a fumble recovery. Tied for the team lead in quarterback pressures twice in 2015 (vs. BUF, at NYJ).

- At Tampa Bay (9/13), led all Titans defensive linemen with a career-high seven tackles, including a stop for loss. Teamed with Karl Klug to stuff Doug Martin for no gain on a rush off right guard at the end of the first quarter. Stuffed Jorvorskie Lane for no gain on a rush off right guard in the third quarter. Combined with Wesley Woodyard to stuff Bobby Rainey for a two-yard loss on a rush up the middle in the fourth quarter.
- Against Buffalo (10/11), posted three tackles and two quarterback

pressures. Combined with Zach Brown to stonewall Cierre Wood for no gain on a rush off left end in the second stanza.

- At Houston (11/1), registered six tackles and a quarterback pressure.
 Combined with Derrick Morgan to stop Alfred Blue for no gain on a rush off right tackle in the second quarter.
- At New Orleans (11/8), totaled five tackles and two quarterback pressures. Combined with Angelo Blackson to stuff Mark Ingram for no gain on a goalline rush early in the second quarter. Halted a Saints' drive by combining with Michael Griffin to stuff Mark Ingram for no gain on a third-and-one rush early in the third quarter. Stonewalled Mark Ingram for no gain on a rush off right guard late in the third quarter.
- Against Carolina (11/15), tallied four tackles, including a stop for loss.
 Crashed through the line and dropped Jonathan Stewart for a five-yard loss on rush off left guard in the second quarter.
- Against Oakland (11/29), recorded two tackles, a fumble recovery and a quarterback pressure. Recovered a Derek Carr botched snap in the fourth quarter.
- At New England (12/20), tallied five tackles and a quarterback pressure.
 Combined with Avery Williamson to stuff Brandon Bolden for no gain on a rush off right tackle in the final stanza. Stonewalled Joey losefa for a one-yard loss on a rush up the middle late in the fourth quarter.

2014 (7/1): Appeared in seven games with one start at defensive end during his rookie campaign and registered 13 tackles, a sack, three quarterback pressures, two stops for loss and a forced fumble. Was inactive for eight games and did not play in one contest. Made his NFL debut at Indianapolis (9/28/14). Made his first career NFL start and notched his first career sack against Indianapolis (12/28/14). Led the team in sacks once (vs. IND).

- At Indianapolis (9/28), made his NFL debut as a reserve defensive tackle and amassed his first career tackle.
- At Philadelphia (11/23), saw action as a reserve defensive tackle and amassed two tackles, including a stop for loss. Stuffed Chris Polk for a two-yard loss on a rush up the middle in the final stanza.
- At Jacksonville (12/18), saw action as a reserve at defensive end and registered two tackles, including a stop for loss. Combined with Avery Williamson to stuff Toby Gerhart for no gain on a rush up the middle in the fourth quarter.
- Against Indianapolis (12/28), registered his first career NFL start and tallied a career-high six tackles, his first career sack, a forced fumble and two quarterback pressures. Dropped Andrew Luck for a seven-yard sack while forcing a fumble that was recovered by the Colts in the first quarter.

COLLEGE:

- Started 23 of 46 games at Penn State, with all of his starting assignments coming during the last two seasons. Jones finished his career with 92 tackles, adding 4.5 sacks for minus 28 yards, 15.5 stops for losses totaling 55 yards, two fumble recoveries and a pass deflection.
- As a senior (2013), was first-team All-Big Ten Conference by the league's coaches and second-team All-Conference by the media and BTN.com. Was named Penn State's Outstanding Senior Player and the recipient of the team's Reid-Robinson Award. Also named to the Outland Trophy Watch List. Named Most Valuable Player by his teammates after the season. Started all 12 games at defensive tackle, finishing fifth on the team with a career-high 56 tackles (33 solos). His tackle total was the most for any interior defensive lineman in the Big Ten during the 2013 campaign. Added three sacks for minus 21 yards and led the Nittany Lions with 11.5 stops for losses of 42 yards and also recovered one fumble.
- As a junior (2012), secured a starting role during training camp and started the first 11 games at defensive tackle. Recorded 22 tackles, with an assisted sack, two stops for losses of six yards, a fumble recovery and a pass deflection. Played an instrumental role for a defense that ranked second in the Big Ten Conference and 16th nationally in scoring defense at 19.1 points per game, as the Nittany Lions held six teams to 17 or fewer points.
- As a sophomore (2011), was a top reserve at defensive tackle and played in all 13 games, recording eight tackles.
- As a freshman (2010), held out of the initial four games for a possible redshirt season, but his play in practice and potential got him on the field.
 Made his debut in the Big Ten-opener at lowa and played in the final nine games. Was one of seven true freshmen to play, registering six tackles, including a sack and two tackles for loss.
- · Majored in criminal justice at Penn State.

PERSONAL:

- Single, splits time between Nashville and Johnson City, N.Y.
- Attended Johnson City (N.Y.) Senior High School and was rated as the second-best offensive lineman in the state by Rivals.com.
- Was a standout on both sides of the ball and earned four-star prospect status from Scout.com. Recorded 60 tackles as a senior.
- Totaled 70 tackles during his junior season, and also posted three sacks and recovered four fumbles.
- Served as football and basketball team captain and was also a member of the track and field team throwing the shot put.
- List of favorites: (movie) "Captain America: The Winter Soldier"; (TV show) "Supernatural"; (actor) Martin Lawrence; (music artist) Jay-Z; (school subject) criminal justice; (car) Mercedes S Class; (video game) NBA 2K; (food) dad's chicken parmesan; (book) "The Five People You Meet in Heaven" by Mitch Albom; and (pro sports team as a child) Philadelphia Eagles.
- Follow Jones on Twitter at @RiDQulous_98 and on Instagram at @dqi_90.
- Born DaQuan Steven Jones on Dec. 27, 1991 in Johnson City, N.Y.

										D	a	Ql	JA	N	J	01	NES	GAI	ИE-	B,	/- G	A	MI	=												
2014 Te	nnoccoo	Titane																																		
Date	Opp	W/L	D/S	Tot S	olo A	ect	Sk	- Vde	ORP	TEI	Int -	Vde -	ו חד	ם חם	:F	D _ V	ds SpT	2016 Tei Date				Tot S	ala A	004	Sk	- Yds	∩ PD	TFL	ln4	Yds	TD	חם	CC 1	-R - Yo	40 60	т.
Sept 7	@ KC		IA	101 3	UIU A	ool	JK	- Ius	QDF	III	IIIL-	ius -	וטו	ו ער	т г	K- 11	is ohi	Sept 11	Min	VV/L	S S	101 3	OIO A	1	0.0	0.0	UDP 1	IFL	Int-	1US	-וט ∩	<u>Ρυ</u>	ΓΓ Ι	^K - 10		0
Sept 14		Ľ																Sept 18	@ Det	W	S	1	0	1	0.0	0.0	0	0	0	0	0	0	0	0	-	0
Sept 21	@ Cin		IA															Sept 16	Oak	VV	S	1	0	1	0.0	0.0	0	0	0	0	0	0	0	0	•	0
Sept 28	@ Ind	Ĺ	р	1	0	1	0.0	0.0	0	0	0	0	0	0	0	0	0 0	Oct 2	@ Hou	L	S	3	3	0	0.0	0.0	0	0	0	0	0	0	0	0	-	0
Oct 5	Cle	Ĺ		'	U	'	0.0	0.0	U	U	U	U	U	U	U	U	0 0	Oct 9	@ Mia	W	S	3	٥	0	0.0	0.0	0	4	0	0	0	0	0	0	•	0
Oct 12	Jax	WD																Oct 16	@ iviia Cle	W	S	1	1	0	0.0	0.0	4	1	0	0	0	0	0	0	•	0
Oct 12	@ Was		D	1	0	1	0.0	0.0	0	0	0	٥	0	0	0	0	0 0				-	1	1	0			1	0	0	0	0	0	0	0	•	•
Oct 19	⊌ was		IA	ı	U	ı	0.0	0.0	U	U	U	U	U	U	U	U	0 0	Oct 23	Ind	L	S	3	2	1	0.0	0.0	0	0	0	0	0	0	0	0		0
		L		٥	0	٥	0.0	0.0	0	٥	0	0	0	۸	۸	٥	0 0	Oct 27	Jax	W	S	1	0	1	0.0	0.0	2	0	0	0	0	0	0	0	•	0
Nov 9	@ Bal	L	р	0	0	0	0.0	0.0	U	0	0	U	U	0	0	0	0 0	Nov 6	@ SD	L	S	1	6	1	0.0	0.0	1	U	U	U	U	U	U	U	•	0
Nov 17	Pit @ Phi	L	IA	2	4	4	0.0	0.0	0	4	0	٥	٥	۸	٥	٥	0 0	Nov 13	GB	W	S	3	1	2	1.0	10.0	2	0	0	0	0	0	0	U	•	0
Nov 23	@ Pni @ Hou	L	р	2	1	1	0.0	0.0	0	1	0	0	0	0	0	0	0 0	Nov 20	@ Ind	L	S	0	U	0	0.0	0.0	0	0	0	0	0	0	0	U	•	0
Nov 30			IA															Nov 27	@ Chi	W	S	0	0	0	0.0	0.0	0	0	0	0	0	0	0	0	•	0
Dec 7	NYG	L	IA			^					•		^	_	^	•		Dec 11	Den	W	S	1	0	1	0.0	0.0	0	0	0	0	0	0	0	0	•	0
Dec 14	NYJ	L	р	1	1	0	0.0	0.0	1	0	0	0	0	0	0	0	0 0	Dec 18	@ KC	W	S	1	0	1	0.5	2.0	1	0	0	0	0	0	0	0	-	0
Dec 18	@ Jax	L	p	2	1	1	0.0	0.0	0	1	0	0	0	0	0	0	0 0	Dec 24	@ Jax	L	S	4	3	1	0.0	0.0	0	0	0	0	0	0	0	0		0
Dec 28	Ind	L	S	6	4	2	1.0	1.0	2	0	0	0	0	0	1_	0	0 0	Jan 1	Hou	W	S	1	1	0	0.0	0.0	0	0	0	0	0	0	0	1		0_
Totals		2-14	7/1	13	7	6	1.0	1.0	3	2	0	0	0	0	1	0	0 0	Totals		9-7	16/16	29	18	11	1.5	12.0	8	1	0	0	0	0	0	1	0	0
2015 Te	nnaccaa	Titono																0047 T	_																	
Date		HILAHS																																		
Date		14//1	D/C	Tot C	مام ۸۰	-04	CI,	Vda	OPB	TEI	Int	Vda	TD I	ם חם		D V	la CaT		nessee 1			T-4 C	A		OI.	V-I-	000	TC1	14	V.I.	TD	DD	1	-n v	O	π.
Cont 12	Opp ⊚ TD	W/L		Tot S	olo As			- Yds	QBP	TFL	Int -	Yds -			F F	R - Y	ds SpT	Date	Орр		P/S	Tot S	Solo A				QBP	TFL	Int -	Yds	-TD	PD		R - Yo		_
Sept 13	@ TB	W/L W	S	7	7	0	0.0	0.0	QBP 0	1	0	Yds -	TD I	0	0 0	0 0	0 0	Date Sept 10	Opp Oak	W/L L	P/S	Tot S	Solo A	3	0.0	0.0	0	0	0	0	- TD	PD 0	0	0	0	0
Sept 20	@ TB @ Cle	_	S S	7 2	7 2	0	0.0	0.0	0	TFL 1 0		Yds - 0 0		0	0 0	0 0	0 0 0	Date Sept 10 Sept 17	Opp Oak @ Jax	W/L L W	P/S S S	Tot 9	50lo A 1 1		0.0	0.0	0		0 0	Yds 0 0	0 0	PD 0 0		0	0	0
Sept 20 Sept 27	@ TB @ Cle Ind	_	S S S	7 2 4	7	0 0 2	0.0 0.0 0.0	0.0 0.0 0.0	0 1 0	1 0 0	0	Yds - 0 0 0		0	0 0 0	0 0 0 0	0 0 0 0 0 0	Date Sept 10 Sept 17 Sept 24	Opp Oak @ Jax Sea	W/L L	P/S S S S	Tot S	1 1 0	3	0.0 0.0 0.0	0.0 0.0 0.0	0	0	0	0	0 0 0	0 0 0	0 0 0	0	0 0 0	0 0 0
Sept 20 Sept 27 Oct 11	@ TB @ Cle Ind Buf	_	\$ \$ \$ \$	7 2 4 3	7 2 2 1	0 0 2 2	0.0 0.0 0.0 0.0	0.0 0.0 0.0 0.0	0 1 0 2	1 0 0	0	9 0 0 0 0 0 0 0 0 0 0 0 0 0 0 0 0 0 0 0		0 0 0 0	0 0 0 0	0 0 0 0 0	0 0 0 0 0 0 0 0	Date Sept 10 Sept 17 Sept 24 Oct 1	Opp Oak @ Jax Sea @ Hou	W/L L W	P/S S S S S	Tot S	1 1 0 1	3 0 1	0.0 0.0 0.0 0.0	0.0 0.0 0.0 0.0	0 0 0 1	0	0	0	0 0 0 0	0 0 0 0	0	0	0 0 0 0	0 0 0 0
Sept 20 Sept 27 Oct 11 Oct 18	@ TB @ Cle Ind Buf Mia	_	S S S S	7 2 4 3 6	7 2 2 1 2	0 0 2 2 4	0.0 0.0 0.0 0.0 0.0	0.0 0.0 0.0 0.0 0.0	0 1 0 2 0	1 0 0 0	0	Yds - 0 0 0 0		0	0 0 0 0	0 0 0 0 0	0 0 0 0 0 0 0 0 0 0	Date Sept 10 Sept 17 Sept 24 Oct 1 Oct 8	Opp Oak @ Jax Sea @ Hou @ Mia	W/L W W L L	P/S S S S S S	4 1 1 2 6	50lo A 1 1 0 1 6	3 0 1 1 0	0.0 0.0 0.0 0.0 0.0	0.0 0.0 0.0 0.0 0.0	0 0 0 1	0	0	0	0 0 0 0 0	PD 0 0 0 0 0 0 0 0 0 0 0 0 0 0 0 0 0 0 0	0 0 0 0	0	0 0 0 0 0	0 0 0 0 0
Sept 20 Sept 27 Oct 11 Oct 18 Oct 25	@ TB @ Cle Ind Buf Mia Atl	W L L L L	\$ \$ \$ \$ \$	7 2 4 3 6 4	7 2 2 1 2 2	0 0 2 2	0.0 0.0 0.0 0.0 0.0 0.0	0.0 0.0 0.0 0.0 0.0 0.0	0 1 0 2	1 0 0	0	Yds - 0 0 0 0 0 0 0		0 0 0 0 0	0 0 0 0 0	R - Yo 0 0 0 0 0 0	0 0 0 0 0 0 0 0 0 0 0 0	Date Sept 10 Sept 17 Sept 24 Oct 1 Oct 8 Oct 16	Opp Oak @ Jax Sea @ Hou @ Mia Ind	W/L W W L L	P/S S S S S S S S	Tot \$ 4 1 1 2 6 3 3	1 1 0 1 6	3 0 1	0.0 0.0 0.0 0.0 0.0 0.0	0.0 0.0 0.0 0.0 0.0 0.0	0 0 0 1 0	0	0	0	-TD 0 0 0 0 0	0 0 0 0 0 0	0 0 0	0	0 0 0 0 0	0 0 0 0 0
Sept 20 Sept 27 Oct 11 Oct 18 Oct 25 Nov 1	@ TB @ Cle Ind Buf Mia Atl @ Hou	W L L L L	S S S S S S S S	7 2 4 3 6 4 6	7 2 2 1 2 2 5	0 0 2 2 4	0.0 0.0 0.0 0.0 0.0 0.0 0.0	0.0 0.0 0.0 0.0 0.0 0.0	0 1 0 2 0 0	1 0 0 0	0	Yds - 0 0 0 0 0 0 0 0 0		0 0 0 0	0 0 0 0 0 0	R - Yo 0 0 0 0 0 0 0	0 0 0 0 0 0 0 0 0 0 0 0 0 0	Date Sept 10 Sept 17 Sept 24 Oct 1 Oct 8 Oct 16 Oct 22	Opp Oak @ Jax Sea @ Hou @ Mia Ind @ Cle	W/L W W L L W	P/S S S S S S S S S S	4 1 1 2 6 3 6	1 1 0 1 6 1 5	3 0 1 1 0	0.0 0.0 0.0 0.0 0.0 0.0 0.0	0.0 0.0 0.0 0.0 0.0 0.0	0 0 0 1 0 0 2	0 0 0 0 0	0	0	-TD 0 0 0 0 0 0 0 0 0	PD 0 0 0 0 0 0 0 0 0 0 0 0 0 0 0 0 0 0 0	0 0 0 0 0 0	0	0 0 0 0 0 0	0 0 0 0 0 0
Sept 20 Sept 27 Oct 11 Oct 18 Oct 25 Nov 1 Nov 8	@ TB @ Cle Ind Buf Mia Atl @ Hou @ NO	W L L L L	S S S S S S S S S	7 2 4 3 6 4 6 5	7 2 2 1 2 2	0 0 2 2 4 2 1	0.0 0.0 0.0 0.0 0.0 0.0 0.0	0.0 0.0 0.0 0.0 0.0 0.0 0.0 0.0	0 1 0 2 0 0 1 2	1 0 0 0	0	Yds - 0 0 0 0 0 0 0 0 0 0		0 0 0 0 0	0 0 0 0 0 0 0	0 0 0 0 0 0 0 0	0 0 0 0 0 0 0 0 0 0 0 0 0 0 0 0	Date Sept 10 Sept 17 Sept 24 Oct 1 Oct 8 Oct 16 Oct 22 Nov 5	Opp Oak @ Jax Sea @ Hou @ Mia Ind @ Cle Bal	W/L W W L L W W	P/S S S S S S S S S S S S S S	4 1 1 2 6 3 6 3	1 1 0 1 6 1 5 2	3 0 1 1 0 2 1 1	0.0 0.0 0.0 0.0 0.0 0.0 0.0	0.0 0.0 0.0 0.0 0.0 0.0 0.0 0.0	0 0 0 1 0 0 2	0 0 0 0 0 0	0	0	-TD 0 0 0 0 0 0 0 0 0 0 0	PD 0 0 0 0 0 0 0 0 0 0 0 0 0 0 0 0 0 0 0	0 0 0 0 0 0	0 0 0 0 0 0	0 0 0 0 0 0 0	0 0 0 0 0 0 0
Sept 20 Sept 27 Oct 11 Oct 18 Oct 25 Nov 1 Nov 8 Nov 15	@ TB @ Cle Ind Buf Mia Atl @ Hou @ NO Car	W L L L L	555555555555555555555555555555555555555	7 2 4 3 6 4 6 5 4	7 2 2 1 2 2 5 4 1	0 0 2 2 4	0.0 0.0 0.0 0.0 0.0 0.0 0.0 0.0	0.0 0.0 0.0 0.0 0.0 0.0 0.0 0.0	0 1 0 2 0 0 1 2	1 0 0 0	0	Yds - 0 0 0 0 0 0 0 0 0 0 0 0		0 0 0 0 0	0 0 0 0 0 0 0 0	0 0 0 0 0 0 0 0	0 0 0 0 0 0 0 0 0 0 0 0 0 0 0 0	Date Sept 10 Sept 17 Sept 24 Oct 1 Oct 8 Oct 16 Oct 22 Nov 5 Nov 12	Opp Oak @ Jax Sea @ Hou @ Mia Ind @ Cle Bal Cin	W/L W W L L W	P/S S S S S S S S S S S S S S S S S S S	4 1 1 2 6 3 6 3 0	1 1 0 1 6 1 5	3 0 1 1 0	0.0 0.0 0.0 0.0 0.0 0.0 0.0 0.0	0.0 0.0 0.0 0.0 0.0 0.0 0.0 0.0	0 0 0 1 0 0 2 0	0 0 0 0 0	0	0	-TD 0 0 0 0 0 0 0 0 0 0 0 0	PD 0 0 0 0 0 0 0 0 0 0 0 0 0 0 0 0 0 0 0	0 0 0 0 0 0	0	0 0 0 0 0 0 0	0 0 0 0 0 0 0 0
Sept 20 Sept 27 Oct 11 Oct 18 Oct 25 Nov 1 Nov 8 Nov 15 Nov 19	@ TB @ Cle Ind Buf Mia Atl @ Hou @ NO Car @ Jax	W L L L L	5555555555	7 2 4 3 6 4 6 5 4 3	7 2 2 1 2 2 5	0 0 2 2 4 2 1	0.0 0.0 0.0 0.0 0.0 0.0 0.0 0.0 0.0	0.0 0.0 0.0 0.0 0.0 0.0 0.0 0.0 0.0	0 1 0 2 0 0 1 2	1 0 0 0	0	Yds - 0 0 0 0 0 0 0 0 0 0 0 0 0 0		0 0 0 0 0	FF F 0 0 0 0 0 0 0 0 0 0 0 0 0 0 0 0 0	R - Yo 0 0 0 0 0 0 0 0 0	0 0 0 0 0 0 0 0 0 0 0 0 0 0 0 0 0 0	Date Sept 10 Sept 17 Sept 24 Oct 1 Oct 8 Oct 16 Oct 22 Nov 5 Nov 12 Nov 16	Opp Oak @ Jax Sea @ Hou @ Mia Ind @ Cle Bal Cin @ Pit	W/L W W L W W W L L W C C C C C C C C C C	P/S S S S S S S S S S S S S S S S S S S	4 1 1 2 6 3 6 3 0 2	1 1 0 1 6 1 5 2	3 0 1 1 0 2 1 1	0.0 0.0 0.0 0.0 0.0 0.0 0.0 0.0 0.0	0.0 0.0 0.0 0.0 0.0 0.0 0.0 0.0 0.0	0 0 0 1 0 0 2 0 0	0 0 0 0 0 0	0 0 0 0 0 0 0 0	0 0 0 0 0 0 0	0 0 0 0 0 0 0	PD 0 0 0 0 0 0 0 0 0 0 0 0 0 0 0 0 0 0 0	0 0 0 0 0 0 0 0	0 0 0 0 0 0 0 0	0 0 0 0 0 0 0 0	0 0 0 0 0 0 0 0 0
Sept 20 Sept 27 Oct 11 Oct 18 Oct 25 Nov 1 Nov 8 Nov 15 Nov 19 Nov 29	@ TB @ Cle Ind Buf Mia Atl @ Hou @ NO Car @ Jax Oak	W L L L L L	555555555555555555555555555555555555555	7 2 4 3 6 4 6 5 4 3 2	7 2 2 1 2 2 5 4 1	0 0 2 2 4 2 1 1 3 0	0.0 0.0 0.0 0.0 0.0 0.0 0.0 0.0 0.0 0.0	0.0 0.0 0.0 0.0 0.0 0.0 0.0 0.0 0.0 0.0	0 1 0 2 0 0 1 2 1 2	1 0 0 0	0	Yds - 0 0 0 0 0 0 0 0 0 0 0 0 0 0 0 0		0 0 0 0 0 0 0 0	FF F 0 0 0 0 0 0 0 0 0 0 0 0 0 0 0 0 0	R - Yo 0 0 0 0 0 0 0 0 0 0 1	0 0 0 0 0 0 0 0 0 0 0 0 0 0 0 0 0 0 0	Date Sept 10 Sept 17 Sept 24 Oct 1 Oct 8 Oct 16 Oct 22 Nov 5 Nov 12	Opp Oak @ Jax Sea @ Hou @ Mia Ind @ Cle Bal Cin @ Pit @ Ind	W/L W W L W W W W W W W W	P/S S S S S S S S S S S S S S S S S S S	4 1 1 2 6 3 6 3 0 2 5	1 1 0 1 6 1 5 2	3 0 1 1 0 2 1 1	0.0 0.0 0.0 0.0 0.0 0.0 0.0 0.0	0.0 0.0 0.0 0.0 0.0 0.0 0.0 0.0	0 0 0 1 0 0 2 0	0 0 0 0 0 0 0 0 0	0	0	-TD 0 0 0 0 0 0 0 0 0 0 0 0 0 0 0 0 0 0 0	0 0 0 0 0 0 0 0 0 0	0 0 0 0 0 0	0 0 0 0 0 0	0 0 0 0 0 0 0 0	0 0 0 0 0 0 0 0
Sept 20 Sept 27 Oct 11 Oct 18 Oct 25 Nov 1 Nov 8 Nov 15 Nov 19 Nov 29 Dec 6	@ TB @ Cle Ind Buf Mia Atl @ Hou @ NO Car @ Jax Oak Jax	W L L L L L W L L	555555555555555555555555555555555555555	7 2 4 3 6 4 6 5 4 3 2 3	7 2 2 1 2 2 5 4 1 3 1	0 0 2 2 4 2 1 1 3 0 1 2	0.0 0.0 0.0 0.0 0.0 0.0 0.0 0.0 0.0 0.0	0.0 0.0 0.0 0.0 0.0 0.0 0.0 0.0 0.0 0.0	0 1 0 2 0 0 1 2 1 2	1 0 0 0	0	Yds - 0 0 0 0 0 0 0 0 0 0 0 0 0 0 0 0 0 0 0		0 0 0 0 0	0 0 0 0 0 0 0 0 0 0	6R - Yo 0 0 0 0 0 0 0 0 0 0 0 0	0 0 0 0 0 0 0 0 0 0 0 0 0 0 0 0 0 0 0	Date Sept 10 Sept 17 Sept 24 Oct 1 Oct 8 Oct 16 Oct 22 Nov 5 Nov 12 Nov 16 Nov 26 Dec 3	Opp Oak @ Jax Sea @ Hou @ Mia Ind @ Cle Bal Cin @ Pit @ Ind Hou	W/L W W L W W W L L W C C C C C C C C C C	P/S S S S S S S S S S S S S S S S S S S	4 1 1 2 6 3 6 3 0 2	1 1 0 1 6 1 5 2	3 0 1 1 0 2 1 1 0 1 1	0.0 0.0 0.0 0.0 0.0 0.0 0.0 0.0 0.0 2.0	0.0 0.0 0.0 0.0 0.0 0.0 0.0 0.0 0.0 9.0	0 0 0 1 0 0 2 0 0 2 3 1	0 0 0 0 0 0 0 0 0	0 0 0 0 0 0 0 0	0 0 0 0 0 0 0 0	0 0 0 0 0 0 0 0	PD 0 0 0 0 0 0 0 0 0 0 0 0 0 0 0 0 0 0 0	0 0 0 0 0 0 0 0	0 0 0 0 0 0 0 0	0 0 0 0 0 0 0 0	0 0 0 0 0 0 0 0 0
Sept 20 Sept 27 Oct 11 Oct 18 Oct 25 Nov 1 Nov 8 Nov 15 Nov 19 Nov 29 Dec 6 Dec 13	@ TB @ Cle Ind Buf Mia Atl @ Hou @ NO Car @ Jax Oak Jax @ NYJ	W L L L L L W L L	555555555555555555555555555555555555555	7 2 4 3 6 4 6 5 4 3 2 3 3	7 2 2 1 2 2 5 4 1 3 1 1 3	0 0 2 2 4 2 1 1 3 0	0.0 0.0 0.0 0.0 0.0 0.0 0.0 0.0 0.0 0.0	0.0 0.0 0.0 0.0 0.0 0.0 0.0 0.0 0.0 0.0	0 1 0 2 0 0 1 2 1 2	1 0 0 0 0 0 0 0 0 1 0 0	0	Yds - 0 0 0 0 0 0 0 0 0 0 0 0 0 0 0 0 0 0 0		0 0 0 0 0 0 0 0	FF F 0 0 0 0 0 0 0 0 0 0 0 0 0 0 0 0 0	R - Ye 0 0 0 0 0 0 0 0 0 0 0 0 0 0 0 0 0 0	0 0 0 0 0 0 0 0 0 0 0 0 0 0 0 0 0 0 0	Sept 10 Sept 17 Sept 24 Oct 1 Oct 8 Oct 16 Oct 22 Nov 5 Nov 12 Nov 16 Nov 26 Dec 3 Dec 10	Opp Oak @ Jax Sea @ Hou @ Mia Ind @ Cle Bal Cin @ Pit @ Ind Hou @ Ari	W/L W W L W W W W W W W W	P/S S S S S S S S S S S S S S S S S S S	4 1 1 2 6 3 6 3 0 2 5	1 1 0 1 6 1 5 2 0 1 4	3 0 1 1 0 2 1 1 0 1 1	0.0 0.0 0.0 0.0 0.0 0.0 0.0 0.0 0.0 2.0	0.0 0.0 0.0 0.0 0.0 0.0 0.0 0.0 0.0 0.0	0 0 0 1 0 0 2 0 0 2 3 1	0 0 0 0 0 0 0 0 0	0 0 0 0 0 0 0 0	0 0 0 0 0 0 0 0	0 0 0 0 0 0 0 0	0 0 0 0 0 0 0	0 0 0 0 0 0 0 0	0 0 0 0 0 0 0 0	0 0 0 0 0 0 0 0	0 0 0 0 0 0 0 0 0 0
Sept 20 Sept 27 Oct 11 Oct 18 Oct 25 Nov 1 Nov 8 Nov 15 Nov 19 Nov 29 Dec 6 Dec 13 Dec 20	@ TB @ Cle Ind Buf Mia Atl @ Hou @ NO Car @ Jax Oak Jax @ NYJ @ NE	W L L L L L W L L	555555555555555555555555555555555555555	7 2 4 3 6 4 6 5 4 3 2 3 5	7 2 2 1 2 2 5 4 1 3 1 1 3 4	0 0 2 2 4 2 1 1 3 0 1 2 0	0.0 0.0 0.0 0.0 0.0 0.0 0.0 0.0 0.0 0.0	0.0 0.0 0.0 0.0 0.0 0.0 0.0 0.0 0.0 0.0	0 1 0 2 0 0 1 2 1 2	1 0 0 0 0 0 0 0 0 0 0 0	0	Yds - 0 0 0 0 0 0 0 0 0 0 0 0 0 0 0 0 0 0 0	0 0 0 0 0 0 0 0 0 0	0 0 0 0 0 0 0 0 0	FF F 0 0 0 0 0 0 0 0 0 0 0 0 0 0 0 0 0	R - Ye 0 0 0 0 0 0 0 0 0 0 0 0 0 0 0 0 0 0	0 0 0 0 0 0 0 0 0 0 0 0 0 0 0 0 0 0 0	Date Sept 10 Sept 17 Sept 24 Oct 1 Oct 8 Oct 16 Oct 22 Nov 5 Nov 12 Nov 16 Nov 26 Dec 3 Dec 10 Dec 17	Opp Oak @ Jax Sea @ Hou @ Mia Ind @ Cle Bal Cin @ Pit @ Ind Hou @ Ari @ SF	W/L W W L W W W W W W W W	P/S S S S S S S S S S S S S S S S S S S	4 1 1 2 6 3 6 3 0 2 5	1 1 0 1 6 1 5 2 0 1 4	3 0 1 1 0 2 1 1 0 1 1	0.0 0.0 0.0 0.0 0.0 0.0 0.0 0.0 0.0 2.0	0.0 0.0 0.0 0.0 0.0 0.0 0.0 0.0 0.0 9.0	0 0 0 1 0 0 2 0 0 2 3 1	0 0 0 0 0 0 0 0 0	0 0 0 0 0 0 0 0	0 0 0 0 0 0 0 0	0 0 0 0 0 0 0 0	0 0 0 0 0 0 0	0 0 0 0 0 0 0 0	0 0 0 0 0 0 0 0	0 0 0 0 0 0 0 0	0 0 0 0 0 0 0 0 0
Sept 20 Sept 27 Oct 11 Oct 18 Oct 25 Nov 1 Nov 8 Nov 15 Nov 19 Nov 29 Dec 6 Dec 13 Dec 20 Dec 27	@ TB @ Cle Ind Buf Mia Atl @ Hou @ NO Car @ Jax Oak Jax @ NYJ @ NE Hou	W L L L L L W L L	~ ~ ~ ~ ~ ~ ~ ~ ~ ~ ~ ~ ~ ~ ~ ~ ~ ~ ~	7 2 4 3 6 4 6 5 4 3 2 3 3 5 5 5	7 2 2 1 2 2 5 4 1 3 1 1 3 4 3	0 0 2 2 4 2 1 1 3 0 1 2	0.0 0.0 0.0 0.0 0.0 0.0 0.0 0.0 0.0 0.0	0.0 0.0 0.0 0.0 0.0 0.0 0.0 0.0 0.0 0.0	0 1 0 2 0 0 1 2 1 2 1 2 1 2	1 0 0 0 0 0 0 0 0 0 0 0 0 0 0 0 0 0 0 0	0 0 0 0 0 0 0 0 0 0 0	Yds - 0 0 0 0 0 0 0 0 0 0 0 0 0 0 0 0 0 0 0	0 0 0 0 0 0 0 0 0 0 0	0 0 0 0 0 0 0 0 0	0 0 0 0 0 0 0 0 0 0 0	R - Ye 0 0 0 0 0 0 0 0 0 0 0 0 0 0 0 0 0 0	0 0 0 0 0 0 0 0 0 0 0 0 0 0 0 0 0 0 0	Date Sept 10 Sept 17 Sept 24 Oct 1 Oct 8 Oct 16 Oct 22 Nov 5 Nov 12 Nov 16 Nov 26 Dec 3 Dec 10 Dec 17 Dec 24	Opp Oak @ Jax Sea @ Hou @ Mia Ind @ Cle Bal Cin @ Pit @ Ind Hou @ Ari @ SF LAR	W/L W W L W W W W W W W W	P/S S S S S S S S S S S S S S S S S S S	4 1 1 2 6 3 6 3 0 2 5	1 1 0 1 6 1 5 2 0 1 4	3 0 1 1 0 2 1 1 0 1 1	0.0 0.0 0.0 0.0 0.0 0.0 0.0 0.0 0.0 2.0	0.0 0.0 0.0 0.0 0.0 0.0 0.0 0.0 0.0 9.0	0 0 0 1 0 0 2 0 0 2 3 1	0 0 0 0 0 0 0 0 0	0 0 0 0 0 0 0 0	0 0 0 0 0 0 0 0	0 0 0 0 0 0 0 0	0 0 0 0 0 0 0	0 0 0 0 0 0 0 0	0 0 0 0 0 0 0 0	0 0 0 0 0 0 0 0	0 0 0 0 0 0 0 0 0
Sept 20 Sept 27 Oct 11 Oct 18 Oct 25 Nov 1 Nov 8 Nov 15 Nov 19 Nov 29 Dec 6 Dec 13 Dec 20 Dec 27 Jan 3	@ TB @ Cle Ind Buf Mia Atl @ Hou @ NO Car @ Jax Oak Jax @ NYJ @ NE	W L L L L W L L L	S S S S S S S S S S S S S S S S S S S	7 2 4 3 6 4 6 5 4 3 2 3 3 5 5 5 5 5 5	7 2 2 1 2 2 5 4 1 3 1 1 3 4 3 4	0 0 2 2 4 2 1 1 3 0 1 2 0 1 2	0.0 0.0 0.0 0.0 0.0 0.0 0.0 0.0 0.0 0.0	0.0 0.0 0.0 0.0 0.0 0.0 0.0 0.0 0.0 0.0	0 1 0 2 0 0 1 2 1 2 1 1 2 1 1 2	1 0 0 0 0 0 0 0 0 0 0 0 0 0 0 0 0 0 0 0	0 0 0 0 0 0 0 0 0 0 0 0	0 0 0 0 0 0 0 0 0	0 0 0 0 0 0 0 0 0 0 0 0	0 0 0 0 0 0 0 0 0 0	0 0 0 0 0 0 0 0 0 0 0 0	R - Ye 0 0 0 0 0 0 0 0 0 0 0 0 0 0 0 0 0 0	0 0 0 0 0 0 0 0 0 0 0 0 0 0 0 0 0 0 0	Date Sept 10 Sept 17 Sept 24 Oct 1 Oct 8 Oct 16 Oct 22 Nov 5 Nov 12 Nov 16 Nov 26 Dec 3 Dec 10 Dec 17	Opp Oak @ Jax Sea @ Hou @ Mia Ind @ Cle Bal Cin @ Pit @ Ind Hou @ Ari @ SF	W/L W W L W W W W W W W W	P/S S S S S S S S S S S S S S S S S S S	4 1 1 2 6 3 6 3 0 2 5	1 1 0 1 6 1 5 2 0 1 4	3 0 1 1 0 2 1 1 0 1 1	0.0 0.0 0.0 0.0 0.0 0.0 0.0 0.0 0.0 2.0	0.0 0.0 0.0 0.0 0.0 0.0 0.0 0.0 0.0 9.0	0 0 0 1 0 0 2 0 0 2 3 1	0 0 0 0 0 0 0 0 0	0 0 0 0 0 0 0 0	0 0 0 0 0 0 0 0	0 0 0 0 0 0 0 0	0 0 0 0 0 0 0	0 0 0 0 0 0 0 0	0 0 0 0 0 0 0 0	0 0 0 0 0 0 0 0	0 0 0 0 0 0 0 0 0
Sept 20 Sept 27 Oct 11 Oct 18 Oct 25 Nov 1 Nov 8 Nov 15 Nov 19 Nov 29 Dec 6 Dec 13 Dec 20 Dec 27	@ TB @ Cle Ind Buf Mia Atl @ Hou @ NO Car @ Jax Oak Jax @ NYJ @ NE Hou	W L L L L L W L L	S S S S S S S S S S S S S S S S S S S	7 2 4 3 6 4 6 5 4 3 2 3 3 5 5 5	7 2 2 1 2 2 5 4 1 3 1 1 3 4 3 4	0 0 2 2 4 2 1 1 3 0 1 2 0	0.0 0.0 0.0 0.0 0.0 0.0 0.0 0.0 0.0 0.0	0.0 0.0 0.0 0.0 0.0 0.0 0.0 0.0 0.0 0.0	0 1 0 2 0 0 1 2 1 2 1 2 1 2	1 0 0 0 0 0 0 0 0 0 0 0 0 0 0 0 0 0 0 0	0 0 0 0 0 0 0 0 0 0 0	0 0 0 0 0 0 0 0 0	0 0 0 0 0 0 0 0 0 0 0	0 0 0 0 0 0 0 0 0	0 0 0 0 0 0 0 0 0 0 0	0 0 0 0 0 0 0 0 0 0 0 0 0 0 0 0 0 0 0	0 0 0 0 0 0 0 0 0 0 0 0 0 0 0 0 0 0 0	Date Sept 10 Sept 17 Sept 24 Oct 1 Oct 8 Oct 16 Oct 22 Nov 5 Nov 12 Nov 16 Nov 26 Dec 3 Dec 10 Dec 17 Dec 24	Opp Oak @ Jax Sea @ Hou @ Mia Ind @ Cle Bal Cin @ Pit @ Ind Hou @ Ari @ SF LAR	W/L W W L L W W W W W W W W W W W W	P/S S S S S S S S S S S S S S S S S S S	4 1 1 2 6 3 6 3 0 2 5 3	1 1 0 1 6 1 5 2 0 1 4 2	3 0 1 1 0 2 1 1 0 1 1	0.0 0.0 0.0 0.0 0.0 0.0 0.0 0.0 0.0 2.0	0.0 0.0 0.0 0.0 0.0 0.0 0.0 0.0 0.0 9.0	0 0 0 1 0 0 2 0 0 2 3 1	0 0 0 0 0 0 0 0 0	0 0 0 0 0 0 0 0	0 0 0 0 0 0 0 0	0 0 0 0 0 0 0 0	0 0 0 0 0 0 0	0 0 0 0 0 0 0 0	0 0 0 0 0 0 0 0 0 0 0 0	0 0 0 0 0 0 0 0 0 0 0	0 0 0 0 0 0 0 0 0

					Da	QUAI	OL <i>N</i>	NES	' NF	L ST	ATI	STIC	S						
REGU	LAR SEASON	l		TAC	KLES						INT	ERCE	PTIOI	NS		FUN	/BLE	S	
Year	Team	GP	GS	Tot	Solo	Asst	Sk	Yds	QBP	TFL	No	Yds	Lg	TD	PD	FF	FR	Yds	SpT
2014	Tennessee	7	1	13	7	6	1.0	1.0	3	2	0	0	Ō	0	0	1	0	0	0
2015	Tennessee	16	16	67	45	22	0.0	0.0	15	2	0	0	0	0	0	0	1	0	0
2016	Tennessee	16	16	29	18	11	1.5	12.0	8	1	0	0	0	0	0	0	1	0	0
2017	Tennessee	12	12	36	24	12	3.5	20.0	9	1	0	0	0	0	0	0	0	0	0
NFL T	otals	51	45	145	94	51	6.0	33.0	35	6	0	0	0	0	0	1	2	0	0

Single-Game Highs

Tackles - 7 (Twice, last at San Diego 11/6/16)

Sacks - 2 at Indianapolis (11/26/17)

Quarterback Pressures - 3 at Indianapolis (11/26/17)

Forced Fumble - 1 vs. Indianapolis (12/28/14)

Fumble Recovery - 1 (Twice, last vs. Houston (1/1/17)

Touchdowns - 1 - fumble recovery in the end zone vs. Houston, 1/1/17



PRO: The Titans acquired Dennis Kelly in a trade with the Philadelphia Eagles in 2016. The 6-foot-8-inch, 321-pounder provides quality depth along the offensive front, having logged starts at right tackle, right guard, left guard and tight end during his NFL career. In his first two seasons in Nashville, he appeared in all 32 games with seven starts. The 2012 fifth-round pick spent his first four NFL campaigns as a member of the Philadelphia Eagles and appeared in 30 games with 15 starts from 2012-15.

CAREER HIGHLIGHTS:

- In 2016, he appeared in all 16 games for the first time in his career and recorded six starts in his first campaign in Tennessee.
- In 2012, he started 10 games as a rookie—three starts at right guard and seven starts at right tackle.

TITANS TIDBITS:

- Kelly's brother, Tim, played football at Eastern Illinois and is currently the tight ends coach for the Houston Texans.
- Kelly's favorite football player growing up was former Titans great Jevon Kearse.
- Kelly claims that the biggest influence on his life and career has been his entire family. "We're a Southside [Chicago] Irish family, so we share a really tight bond and they've inspired me to get to where I am today."
- Kelly went back to school during the 2014 offseason to earn his degree in organizational leadership from Purdue.
- Kelly is an avid professional wrestling fan that does not let the opportunity
 pass him by whenever a live WWE show is in town. He lists the Undertaker
 as the one person in the world he would like to have dinner with.

CAREER TRANSACTIONS:

- A native of Chicago Heights, Ill., Kelly was originally selected by the Philadelphia Eagles in the fifth round (153rd overall) of the 2012 NFL Draft.
- Traded by the Eagles to the Titans in exchange for wide receiver Dorial Green-Beckham on Aug. 16, 2016.

SEASON RECAPS:

2017 (16/1, 2/0 - Tennessee): Played in all 16 games with one start as an extra tight end. Saw action as a reserve in his first two career postseason contests.

- At Jacksonville (9/17), played as a reserve as an extra tight end and helped open holes for a rushing attack that amassed 179 yards on 36 carries (5.0 avg.).
- At Houston (10/1), started as an extra tight end as the team opened the game in a jumbo package.
- At Miami (10/8), saw significant action at left tackle after Taylor Lewan left the game in the second quarter with an injury.
- Against Cincinnati (11/12), saw action as a reserve as an extra tight end and helped open holes for Titans' rushers to gain 180 yards on the ground.
- At Arizona (12/10), saw significant action as a reserve at left tackle after Taylor Lewan left the game in the second quarter with an injury.
- Against Jacksonville (12/31), saw action as a reserve as an extra tight end and for a series at left tackle when Taylor Lewan left the game briefly with an injury.
- At Kansas City (1/6), played limited snaps as a reserve on special teams in his first career postseason game.
- At New England (1/13), saw significant action at right tackle after Jack Conklin left the game in the first quarter with an injury.

2016 (16/6 - Tennessee): Played in all 16 games with six starts as an extra tight end in his first season with the Titans. Helped open holes for the NFL's third-ranked rushing attack which averaged 136.7 rush yards per game.

- At Houston (10/2), saw limited action as a reserve at right tackle when Jack Conklin left the game briefly with an injury.
- Against Cleveland (10/16), made his first Titans start as an extra tight end.
- Against Indianapolis (10/23), started as an extra tight end and saw 11 snaps in that role.
- Against Jacksonville (10/27), played as a reserve as an extra tackle and helped open holes for Titans' ball carriers to accumulate 214 yards on the ground.
- Against Green Bay (11/13), entered the game at left tackle early in the first quarter after Taylor Lewan was disqualified for contacting an official. Blocked for an offense that amassed 446 total yards and six touchdowns in a 47-25 victory against the Packers.
- At Indianapolis (11/20), started as an extra tight end. Played left tackle in the fourth quarter after Taylor Lewan left the game with an injury.
- At Chicago (11/27), started as an extra tight end and helped block for Titans' ball carriers to gain 149 yards on the ground.
- Against Denver (12/11), saw action as a reserve as an extra tight end and helped open holes for Titans' rushers to amass 180 rushing yards on 42 carries in a 13-10 victory over the Broncos.
- At Kansas City (12/18), played as a reserve as an extra tight end and helped pave the way for Titans' ball carriers to gain 148 yards on the ground.

2015 (14/2 - Philadelphia): Appeared in a career-high 14 games with two starts at right tackle.

2014 (3/3 - Philadelphia): Started three games for the Eagles, two at left guard and one at right guard. Was inactive for 13 contests.

 At Indianapolis (9/15), started at left guard for the first time in his career, filling in for an injured Evan Mathis

2013 (0/0 - Philadelphia): Was inactive for all 16 contests.

2012 (13/10 - Philadelphia): Played in 13 games with 10 starts as a rookie. Made three starts at right guard and seven starts at right tackle. Did not play in three contests.

- Against Atlanta (10/28), made his first-career start at right guard.
- At Washington (11/18), started at right tackle for the first time in his career.

COLLEGE:

- Spent four seasons (2008-11) at Purdue and appeared in 42 career games, including starts in 37 consecutive games.
- Named the team's Bob Griese Offensive Most Valuable Player in both 2010 and 2011.
- Was a team co-captain and offensive MVP as a senior in 2011. Selected an All-Big Ten honorable mention choice by the conference's coaches and media. With Kelly anchoring the left tackle spot, the 2011 Boilermaker line cleared the way for a running game that produced 11 100-yard rushing games in 13 contests, including 393 yards against Southeast Missouri and 265 yards against Western Michigan in the Little Caesars Pizza Bowl.
- Named the team MVP on offense as a junior in 2010. Started in all 12 games and helped anchor an offensive line that blocked for a school-record five consecutive games with 200-plus rushing yards. Earned All-Big Ten honorable mention and Academic All-Big Ten accolades as a junior.
- Started at left tackle in all 12 games as a sophomore in 2009 and

garnered Academic All-Big Ten honors.

- Appeared in five games as a reserve during his freshman campaign in 2008.
- Graduated with a degree in organizational leadership and supervision from Purdue.

PERSONAL:

- Married to Jerianna with daughters Eden and Isla. They own two dogs, Harley and Sanford.
- Attended Marian Catholic (Chicago Heights, III.) High School, where he was a three-year starter at tight end. Named All-area and team captain as senior and honorable mention all-area his junior year.
- · Also played basketball in high school.
- Follow Kelly on Twitter and Instagram at @DennisKelly67.
- List of favorites: (movies) "Inception," "Boondock Saints" and "The Dark Knight" trilogy; (TV show) "How I Met Your Mother"; (book) *To Kill A Mockingbird*; (meal) his dad's spaghetti; and (musical artists) Killswitch Engage and Breaking Benjamin.
- Born Dennis Andrew Kelly on Jan. 16, 1990 in Chicago Heights, Ill.

DENNIS KELLY'S NFL STATISTICS

REGUI	LAR SEASON			
Year	Team	GP	GS	
2012	Philadelphia	13	10	
2013	Philadelphia	0	0	
2014	Philadelphia	3	3	
2015	Philadelphia	14	2	
2016	Tennessee	16	6	
2017	Tennessee	16	1	
NFL To	otals	62	22	

PLAYOFFS

Year	Team	GP	GS	
2017	Tennessee	2	0	
NFL T	otals	2	0	


Starts Breakdown:

2012 - RG 3, RT 7; 2014 - LG 2, RG 1; 2015 - RT 2; 2016 - TE 6; 2017 - TE 1

Additional Career Statistics

Fumble Recovery - 2 (2015)

Tackles - 1 (2016)





Pro Bowl: 2017

PRO: Brett Kern is a strong-legged punter that has shown a keen ability to down his kicks inside the opponents' 20-yard line. He was rewarded during the 2015 offseason with a new multi-year contract with the Titans. The 11th-year pro enters 2018 as the franchise's all-time leader in gross punting average and net punting average and ranks second in career punts, trailing only Craig Hentrich (861). In 2017, Kern was named to his first career Pro Bowl and was selected second-team Associated Press All-Pro after leading the NFL with a career-high and franchise-best 49.7 gross average and a career-best and franchise-high 44.6 net average. The University of Toledo product joined the Titans franchise during the 2009 season when he was claimed off waivers from the Denver Broncos.

CAREER HIGHLIGHTS:

- In 2017, Kern's gross punting average (49.7) ranked eighth in NFL history and was the highest of any player since 2012. His net punting average (44.6) ranked second in NFL history. He was named to his first career Pro Bowl and was selected second-team Associated Press All-Pro after leading the NFL with a career-high and franchise-best 49.7 gross average and a career-best and franchise-high 44.6 net average.
- In 2016, Kern placed 41.6 percent of his punts inside the opponent's 20-yard line (32 of 77), which ranked second in his career (42.2 in 2009).
 His 38.6-yard net punting average in 2016 ranked ninth in team history.
- In 2015, Kern continued his assault on the team's all-time punting records. He launched a career-high tying 88 punts becoming the second-leading punter in franchise history, placed a career-high 34 punts inside the 20 (third in franchise history) and only one touchback (career low). He also accomplished a first-of-its-kind feat, becoming the first punter in NFL history to record 80 or more punts, a net average of 40 yards, and one or zero touchbacks in a single season. He owns the top five net punting seasons in franchise history and six of the team's top eight net punting seasons.
- In 2014, Kern booted 88 total punts for a gross average of 46.8 yards and a net average of 40.8 yards, which broke his own single-season team record (40.4-yard net average in 2012).
- In 2013, Kern punted 78 times for 3,386 yards (43.4 avg.). He placed a career-best 32 punts inside the 20-yard line with a career-low two kicks as touchbacks.
- Kern arguably had his most productive season in 2012 when he ranked fifth in the AFC with a franchise record and career-best 47.6 gross punt average. He also finished ninth in the AFC with a then-franchise record and career-high 40.4 net punting average.
- In 2009, Kern's combined average of 45.5 yards per punt with the Titans and Broncos ranked eighth in the NFL. He also downed a combined 27 punts inside the opponents' 20-yard line.
- In 2008, Kern ranked fifth in the league with a 46.7-yard punting average and was named to the All-Rookie team by Pro Football Weekly/PFWA and the Sporting News.

TITANS TIDBITS:

- · Kern's father, Cal, is a former professional soccer goalie.
- Kern is an avid golfer that sports a +1 handicap. He picked the game up late in his high school years and caddied for three summers at Inverness Golf Club while in college. The course is located in Toledo, Ohio, and has hosted PGA and NCAA Championships. In 2011, Kern competed in The Vinny, a local golf fundraising tournament hosted by singers Vince Gill and Amy Grant, and finished fourth in the event.

CAREER TRANSACTIONS:

 The Grand Island, N.Y., native was originally signed by the Denver Broncos as a rookie free agent on April 28, 2008.

• Claimed by the Titans off waivers from the Broncos on Oct. 27, 2009.

SEASON RECAPS:

2017 (16/0, 2/0 - Tennessee): Named to his first career Pro Bowl and was selected second-team Associated Press All-Pro. Led the NFL with a career-high and franchise-best 49.7 gross average and a career-best and franchise-high 44.6 net average. His gross punting average ranked eighth in NFL history and was the highest of any player since 2012. His net punting average ranked second in NFL history. Registered 42 punts of 50 or more yards in 2017. Posted a career-best 56.8 gross punt average against Seattle (9/24/17). Notched a career-high 50.2 net punt average at Miami (10/8/17). Played in his 150th career game against Indianapolis (10/16/17). Played in his 136th consecutive game with the Titans at San Francisco (12/17/17) and in doing so, passed former linebacker Keith Bulluck (135) and former defensive end Elvin Bethea (135) for fifth place in franchise history for consecutive games played.

- Against Seattle (9/24), punted six times for 341 yards for a career-best 56.8 gross punt average. Boomed three punts of 60 or more yards and placed two kicks inside the 20-yard line. Flipped field position by nailing a 62-yard punt to the Seattle two-yard line in the first quarter.
- At Houston (10/1), punted five times for 246 yards (49.2 avg.) with one kick placed inside the 20-yard line. Flipped field position with a 54-yard punt to the Texans' 14-yard line in the third stanza.
- At Miami (10/8), tied a career-high with 10 punts for a career-best 549 yards (54.9 avg.) while setting a single-game career mark with a 50.2 net avg. Placed four punts inside the 20-yard line. Flipped field position with a 60-yard punt to the Dolphins' 10-yard line in the first quarter. Pinned the Dolphins deep in their own territory with a 48-yard punt that was downed at the Miami three-yard line in the opening stanza. Nailed a 58-yard punt that was fair caught at the Dolphins' 13-yard line in the second stanza. Boomed a season-long 71-yard punt from deep in his own end zone in the third quarter.
- At Cleveland (10/22), punted four times for 208 yards (52.0 avg.) with two kicks placed inside the 20-yard line. Flipped field position with a 55-yard punt to the Browns' 12-yard line in the first quarter. Pinned the Browns deep in their own territory with a 58-yard punt to the Cleveland nine-yard line late in the fourth quarter.
- Against Baltimore (11/5), punted five times for 256 yards (51.2 avg.) with three kicks placed inside the 20-yard line. Pinned the Ravens deep in their own territory with a 56-yard punt that was downed at the Baltimore six-yard line. Placed a 41-yard punt that was fair caught at the Ravens' nine-yard line in the third quarter.
- Against Cincinnati (11/12), punted six times for 339 yards (56.5 avg.) with a season-long kick of 74 yards, the second-longest kick of his career.
 Flipped field position with a pair of punts (74, 66) in the final stanza.
- Against Houston (12/3), punted four times for 199 yards (49.8 avg.) with two kicks placed inside the 20-yard line.
- At Arizona (12/10), punted six times for 313 yards (52.2 avg.) with two kicks placed inside the 20-yard line. Flipped field position by nailing a 54-yard punt that went out of bounds at the Arizona 12-yard line early in the second quarter.
- At San Francisco (12/17), punted twice for 111 yards (55.5 avg.) with one kick placed inside the 20-yard line. Played in his 136th consecutive game with the Titans. In doing so, he passed former linebacker Keith Bulluck (135) and former defensive end Elvin Bethea (135) for fifth place in franchise history for consecutive games played. Flipped field position with a 59-yard punt that was downed at the San Francisco 13-yard line in the fourth quarter.
- Against Jacksonville (12/31), punted nine times for 383 yards (42.6 avg.)

with four kicks placed inside the 20-yard line. Flipped field position with a 70-yard punt to the Jaguars' two-yard line in the third quarter.

• At Kansas City (1/6), punted three times for 131 yards (43.7 avg.) with two kicks placed inside the 20-yard line in his first career postseason game. Flipped field position by booming a 57-yard punt in the first stanza.

2016 (16/0 - Tennessee): Punted 77 times for 3,402 yards (44.2 avg.) with 32 kicks placed inside the 20-yard line. Registered 19 punts of 50 or more yards in 2016.

- At Detroit (9/18), punted three times for 142 yards (47.3 avg.) with one kick placed inside the 20-yard line. Pinned the Lions deep in their own territory with a 37-yard punt that was downed by Cody Riggs at the Lions' one-yard line in the second stanza.
- Against Oakland (9/25), punted six times for 311 yards (51.8 avg.) with three kicks placed inside the 20-yard line. Pinned the Raiders deep in their own territory with a 53-yard punt that was fair caught at the Oakland seven-yard line. Boomed a 40-yard punt that was fair caught at the Raiders' nine-yard line in the second quarter. Pinned the Raiders deep in their own territory with a booming 62-yard punt that went out of bounds at the Oakland 10-yard line in the third quarter.
- At Houston (10/2), punted five times for 257 yards (51.4 avg.) with one kick inside the 20-yard line and one touchback. Pinned the Texans deep in their own territory with a 40-yard punt that was downed at the Houston nine-yard line.
- Against Cleveland (10/16), punted five times for 225 yards (45.0 avg.) with three kicks placed inside the 20-yard line. Pinned the Browns deep in their own territory with a 29-yard punt that was fair caught at the Cleveland eight-yard line in the second quarter. Launched a 52-yard punt that was downed at the Browns' 11-yard line in the second stanza. Flipped field position with a 46-yard punt that was fair caught at the Browns' six-yard line in the third quarter.
- Against Indianapolis (10/23), punted four times for 188 yards (47.0 avg.) with three kicks placed inside the 20-yard line. Pinned the Colts deep in their own territory with a 29-yard punt that was downed at the Indianapolis seven-yard line in the second quarter. Boomed a 48-yard punt that was downed at the Colts' seven-yard line in the second quarter. Flipped field position with a 62-yard punt in the third quarter.
- Against Green Bay (11/13), punted four times for 166 yards (41.5 avg.).
 Forced a Trevor Davis muffed punt that was recovered by LeShaun Sims in the second quarter.
- At Chicago (11/27), punted four times for 177 yards (44.3 avg.) with two kicks placed inside the 20-yard line. Pinned the Bears deep in their own territory with a 44-yard punt that was fair caught at the Chicago 11-yard line.
- Against Denver (12/11), punted a season-high seven times for 308 yards (44.0 avg.) with three kicks placed inside the 20-yard line. Nailed a 43-yard punt that was fair caught at the Denver six-yard line late in the first stanza.
 Pinned the Broncos deep in their own territory late in the fourth quarter with a 47-yard punt that was downed by Tre McBride at the Denver two-yard line
- At Kansas City (12/18), punted four times for 142 yards (35.5 avg.) and limited Tyreek Hill to just three return yards on three punt returns.
- Against Houston (1/1), punted five times for 211 yards (42.2 avg.) with a season-high five punts placed inside the 20-yard line. Boomed a 48-yard punt that went out of bounds at the Houston 10-yard line in the second quarter.

2015 (16/0 - Tennessee): Totaled 88 punts (tied for fifth place in franchise history), a 47.4-yard gross average (second in franchise history), a 40.3 net average (third in franchise history), a career-high 34 punts inside the 20 (third in franchise history) and only one touchback (career low). Accomplished a first-of-its-kind feat, becoming the first punter in NFL history to record 80 or more punts, a net average of 40 yards, and one or zero touchbacks in a single season. Boomed 42 punts of 50 or more yards in 2015. Placed a career-high seven punts inside the 20-yard line against Houston (12/27/15), which also qualified as the most ever recorded for the franchise (statistic tracked since 1976) and the most by any NFL punter in 2015. The seven punts inside the 20 also tied for the third-highest total in any NFL game since 1976. On his third punt of the day against Houston (12/27/15), passed Jim Norton (522) for second place on the franchise's all-time career punting list. Registered four punts at Tampa Bay (9/13/15) and became the third player in franchise history to reach 450 punts in a Titans/Oilers uniform.

 At Tampa Bay (9/13), punted four times for 189 yards (47.3 avg.) with one kick placed inisde the 20-yard line. Boomed a 57-yard punt in the second

quarter. Pinned the Browns deep in their territory with a 38-yard punt that was downed at the two-yard line in the third quarter.

- At Cleveland (9/20), punted six times for 298 yards (49.7 avg.) with one kick inside the 20-yard line.
- Against Atlanta (10/25), punted seven times for 305 yards (43.6 avg.) with five kicks placed inside the 20-yard line. Pinned Atlanta deep in their own territory with a 36-yard punt that was fair caught at the Falcons' 12-yard line. Boomed a 54-yard punt that was fair caught at the Falcons' 15-yard line. Placed a 39-yard punt that was fair caught at the Atlanta 11-yard line in the second quarter. Pinned the Falcons deep in their own territory with a 38-yard punt that went out of bounds at the Atlanta 12-yard line.
- At Houston (11/1), posted seven punts for 349 yards (49.9 avg.) with three kicks placed inside the 20-yard line and a 45.9 net avg. Six of his seven punts went at least 50 yards or pinned the Texans inside the 20. Pinned the Texans deep in their territory with a 39-yard punt that was fair caught at the Houston 10-yard line in the second quarter. Boomed a 55-yard punt that went out of bounds at the Texans' seven-yard line.
- At New Orleans (11/8), punted five times for 253 yards (50.6 avg.) with two kicks placed inside the 20-yard line. Boomed a 55-yard punt that was downed at the New Orleans eight-yard line in the second quarter.
- At Jacksonville (11/19), appeared in his 100th game with the Titans and punted five times for 226 yards (45.2 avg.) with two kicks placed inside the 20-yard line.
- At New England (12/20), punted five times for 272 yards (54.4 avg.) with one kick placed inside the 20-yard line. Boomed a 61-yard punt that Danny Amendola later fumbled setting up the Titans' first scoring drive. Boomed a 56-yard punt that went out of bounds at the Patriots' six-yard line in the third quarter.
- Against Houston (12/27), punted a season-high nine punts for 427 yards (47.4 avg.) with a career-high seven kicks placed inside the 20-yard line. Boomed a 58-yard punt to the Texans' six-yard line in the first quarter. Pinned the Texans deep in their own territory with a 31-yard punt that went out of bounds at the Houston five-yard line. Blasted a 59-yard punt to the Texans' six-yard line in the fourth quarter. On his third punt of the day, passed Jim Norton (522) for second place on the franchise's all-time career punting list.
- At Indianapolis (1/3), punted six times for 300 yards (50.0 avg.) with two kicks placed inside the 20-yard line. Pinned the Colts deep in their own territory with a 51-yard punt to the Indianapolis nine-yard line in the opening stanza. Boomed a 52-yard punt that was fair caught at the Colts' eight-yard line in the third quarter.
- **2014** (16/0 Tennessee): Appeared in all 16 games and set a franchise record with a 40.8 net punt average. Punted career-high 88 times for career-best 4,118 yards (46.8 avg.) with 28 kicks placed inside the opponents' 20-yard line. His 46.8 gross average was the third-highest of his career. Boomed 37 punts of 50 or more yards in 2014. Notched a 48.8-yard net average at Baltimore (11/9/14), the third best of his career and the fourth best in team history. Notched a career-long and franchise-tying long 79-yard punt against Indianapolis (12/28/14).
- At Kansas City (9/7), punted six times for 304 yards with three kicks placed inside the 20-yard line. Boomed a 63-yard punt in the first quarter and nailed a 56-yard punt that forced the returner out of bounds at the Chiefs' two-yard line in the second quarter. His 50.7 gross average was his highest since Dec. 30, 2012 (51.0 against Jacksonville), and his 63-yard punt was his longest since a 63-yarder on Sept. 22, 2013 against the Chargers.
- At Indianapolis (9/28), saw action in his 100th career regular season game and punted six times for 265 yards (44.2 avg.) with two kicks placed inside the 20-yard line. Pinned the Colts deep in their own territory with a 35-yard punt that was fair caught at the Indianapolis nine-yard line in the third quarter.
- Against Jacksonville (10/12), punted five times for 249 yards (49.8 avg.) with a three kicks placed inside the 20-yard line. Flipped field position by booming a 69-yard punt in the fourth quarter. It was the third-longest punt of his career and his longest since Dec. 2, 2012 against the Houston Texans (70 yards).
- Against Houston (10/26), totaled six punts for a 51.7-yard gross average and a 48.7 net average with two punts placed inside the 20. His net average at the time was the third best of his career and the fourth best in team history (minimum four punts). In the third quarter, he booted a punt that went 62 yards and pinned the Texans on their own two-yard line. His six punts gave him 400 total punts in a Titans uniform. He became the fourth player in franchise history to reach 400 punts, joining Craig Hentrich (861), Jim Norton (519) and Cliff Parsley (429).

 At Baltimore (11/9), punted eight times for 414 yards (51.8 avg.) with a 48.8 net avg. His 48.8-yard net average was the third best of his career and the fourth best in team history. Boomed a 58-yard punt to the Ravens' 18-yard line in the fourth quarter.

- Against N.Y. Giants (12/7), punted six times for 284 yards (47.3 avg.).
 In the third quarter, recorded the 500th punt of his seven-year NFL career.
 He also moved past Cliff Parsley (431 career punts) for third place on the team's all-time career punts list.
- Against N.Y. Jets (12/14), punted six times for 295 yards (49.2 avg.) with three kicks placed inside the 20-yard line. Pinned the Jets deep in their own territory with a 49-yard punt that was fair caught at the New York seven-yard line in the second quarter. Placed a 38-yard punt that was fair caught at the Jets' 10-yard line in the second stanza. On his third punt of the game, which marked his 432nd punt as a member of the Titans, he moved past Cliff Parsley (431 career punts) for third place on the team's all-time punting list.
- Against Indianapolis (12/28), punted seven times for 383 yards (54.7 avg.) with a career-long punt of 79 yards. Three of his kicks were placed inside the 20-yard line. His 79-yarder broke his previous career long of 71 yards (at Miami on Nov. 11, 2012) and tied the franchise record. Jim Norton set the record against Kansas City on Nov. 22, 1964, and it never was equaled until Kern's attempt. Kern punted seven times against the Colts for a gross average of 54.7 yards per punt, a net average of 46.1 yards per punt and three punts inside the 20. His gross average was the third-highest of his career.
- **2013 (16/0 Tennessee):** Appeared in all 16 games and punted 78 times for 3,386 yards (43.4 avg.). Placed a career-best 32 punts inside the 20-yard line with a career-low two kicks as touchbacks. Set a career-high and a franchise record by placing six punts inside the 20-yard line against Houston (12/29/13). Boomed 24 punts of 50 or more yards in 2013.
- Against San Diego (9/22), punted three times for 140 yards (46.7 avg.) with two kicks placed inside the 20-yard line and a long of 63 yards. Flipped field position with a 63-yard punt that was downed at the Chargers' 17-yard line in the first quarter. Was credited with one rush for zero yards after fumbling a snap in the second quarter. Pinned the Chargers deep in their own territory with a 35-yard punt that was downed at the San Diego 11-yard line in the fourth quarter.
- Against N.Y. Jets (9/29), punted seven times for 293 yards (41.9 avg.) and tied a career-best with four kicks inside the 20-yard line. Boomed a 53-yard punt to the Jets' 15-yard line in the second quarter. Nailed a 50-yard punt to the Jets' 12-yard line early in the third quarter. Pinned the Jets deep in their territory with a 34-yard punt that was downed by Tommie Campbell at the New York one-yard line in the third quarter. Boomed a 54-yard punt to the Jets' 24-yard line in the third stanza.
- Against Kansas City (10/6), punted six times for 272 yards (45.3 avg.) with two kicks inside the 20-yard line. Boomed a 56-yard punt to the Chiefs' 12-yard line in the first quarter.
- At Denver (12/8), punted four times for 201 yards (50.3 avg.) with a long punt of 62 yards. Boomed a 62-yard punt to the Broncos' 15-yard line in the second quarter.
- Against Arizona (12/15), punted three times for 145 yards (48.3 avg.) with two kicks placed inside the 20-yard line. Pinned the Cardinals deep in their own territory with a 51-yard punt that was downed at the Arizona three-yard line in the second quarter.
- Against Houston (12/29), punted six times for 253 yards (42.2 avg.) and set a franchise record with all six kicks being placed inside the 20-yard line. Pinned the Texans at their own five-yard line with a 38-yard punt late in the third quarter. Boomed a 53-yard punt that was fair caught at the Houston 10-yard line. Nailed a 56-yard punt that went out of bounds at the Texans' nine-yard line.
- **2012** (16/0 Tennessee): Appeared in all 16 games and ranked fifth in the AFC with a franchise record 47.6 gross punt average. Ranked ninth in the AFC with a franchise record 40.4 net punting average. Posted career-highs with 10 punts and 391 punt yards against N.Y. Jets (12/17/12). Ranked third in franchise history with a career-best 49.0 net punting average at Jacksonville (11/25/12). Boomed a career-long 71-yard punt at Miami (11/11/12). Boomed 34 punts of 50 or more yards in 2012.
- Against New England (9/9), punted four times for 209 yards (52.3 avg.) and placed two punts inside the 20-yard line. Flipped field position by booming a 56-yard punt in the opening quarter. Nailed a 54-yard punt to the Patriots' eight-yard line late in the second quarter. Lined up in the back of the end zone and booted a 55-yard punt in the third quarter.
- At San Diego (9/16), punted seven times for a then career-best 361 yards

- (51.6 avg.). Notched the third-best net punt average in franchise history with a then career-high 48.6 net punt average. Boomed a 63-yard punt to the Chargers' 25-yard line in the second quarter. Nailed a 54-yard punt that was marked out of bounds at the Chargers' 16-yard line in the third quarter.
- At Houston (9/30), punted seven times for 326 yards (46.6 avg.) and placed two kicks inside the 20-yard line. Boomed a 50-yard punt to the Texans' 14-yard line in the first quarter. Pinned the Texans deep in their own territory with a 52-yard punt to the Houston 12-yard line in the second stanza. Placed a 33-yard punt that was downed at the Houston seven-yard line. Blasted a 60-yard punt to the Texans' 14-yard line late in the third quarter.
- Against Pittsburgh (10/11), punted five times for 261 yards (52.2 avg.) with two kicks placed inside the 20-yard line. Boomed a 61-yard punt to the Steelers' 15-yard line in the second quarter. Flipped field position by nailing a 58-yard punt late in the second quarter.
- At Miami (11/11), punted four times for 208 yards (52.0 avg.) with a net avg. of 48.0 yards. Placed three kicks inside the 20-yard line. Boomed a career-long 71-yard punt that rolled out of bounds at the Dolphins' 15-yard line in the first quarter. Nailed a 50-yard punt to the Dolphins' 14-yard line in the second quarter. Placed a 36-yard punt that was downed at the Miami eight-yard line in the fourth quarter.
- At Jacksonville (11/25), punted four times for 201 yards (50.3 avg.) and posted a career-best 49.0 net punting average. The net punting average ranked third in Titans' franchise history.
- Against Houston (12/2), punted six times for 303 yards (50.5 avg.) with two kicks inside the 20-yard line. Boomed a 70-yard punt to flip field position in the first quarter. Pinned the Texans deep in their own territory with a 40-yard punt that was downed at the Houston one-yard line in the second quarter. Registered a special teams tackle on coverage units.
- At Indianapolis (12/9), punted three times for 165 yards (55.0 avg.) with one kick placed inside the 20-yard line. Boomed a 53-yard punt to the Colts' 16-yard line in the second quarter. Nailed a 57-yard punt to the Colts' 13-yard line late in the fourth quarter.
- Against N.Y. Jets (12/17), punted a career-best 10 times for a career-high 391 yards with four kicks placed inside the 20-yard line. Pinned the Jets deep in their territory with a 44-yard punt that was fair-caught at the New York seven-yard line in the second quarter. Flipped field position with a 43-yard punt that fair-caught at the Jets' eight-yard line in the fourth quarter.
- **2011 (16/0 Tennessee):** Appeared in all 16 games and set a new franchise record with his 39.4-yard net average, topping Craig Hentrich's previous franchise high of 39.2 yards, set in 1998. Registered a careerhigh 86 punts for 3,747 yards (43.6 avg.). Set a career-high with 31 punts placed inside the 20-yard line in 2011. Ranked seventh in the AFC with a 39.4-yard net punt avg. Boomed 22 punts of 50 or more yards in 2011.
- Against Baltimore (9/18), punted three times for 119 yards with two punts placed inside the 20-yard line. Nailed a 55-yard punt in the first quarter. Pinned the Ravens deep in their own territory with a 33-yard punt that was downed by Gerald McRath at the Baltimore four-yard line in the opening stanza.
- Against Denver (9/25), punted four times for 176 yards (44.0 avg.).
 Boomed a 62-yard punt in the first quarter. Nailed a 51-yard punt later in the opening stanza. Kept a Titans' scoring drive alive by scooping up an errant snap and racing 21 yards down the right sideline in the second quarter.
- Against Houston (10/23), punted seven times for 319 yards (45.6 avg.) with two kicks inside the 20-yard line. Tallied a 44-yard punt that was downed at the Texans' eight-yard line in the first quarter. Boomed a 54-yard punt in the second quarter that went out of bounds at the Texans' six-yard line. Launched a 53-yard punt early in the third quarter.
- Against Indianapolis (10/30), tied a career-high with eight punts for 330 yards (41.3 avg.). Placed a 30-yard punt that was fair caught at the Colts' 13-yard line late in the first stanza. Boomed a 55-yard punt in the third quarter and a 54-yard punt in the final stanza.
- At Indianapolis (12/18), punted seven times for 329 yards (47.0 avg.) with a 45.0-yard net avg. Boomed a 55-yard punt to the Colts' 14-yard line in the first quarter. Nailed a 58-yard punt early in the second stanza.
- Against Jacksonville (12/24), punted four times for 172 yards (43.0 avg.) with three kicks placed inside the 20-yard line. Nailed a 47-yard punt that was downed at the Jaguars' three-yard line in the first quarter. Placed a 30-yard punt that was downed at the Jaguars' eight-yard line in the second stanza. Boomed a 51-yard punt that was fair caught at the Jaguars' 16-yard line in the third quarter.
- At Houston (1/1), punted six times for 286 yards (47.7 avg.) and tied a season-best with four kicks placed inside the 20-yard line and a 45.8 net

avg. Placed a 35-yard punt that was downed at the Texans' 10-yard line in the first quarter. Nailed a 47-yard punt that was downed at the Texans' three-yard line in the second stanza. Boomed a 58-yard punt in the third quarter. Booted a 52-yard punt that went out of bounds at the Texans' five-yard line in the fourth quarter.

2010 (16/0 – Tennessee): Appeared in all 16 games and finished fifth in the AFC with a 39.1-yard net avg. Registered career-highs with 77 punts, 3,302 yards and 39.1 net avg. Tied a career high with four punts inside the 20-yard line at San Diego (10/31/10). Set new career-high with 352 punt yards at Kansas City (12/26/10). Boomed a career-best 68-yard punt against Philadelphia (10/24/10).

- Against Oakland (9/12), punted four times for 200 yards (50.0 avg.) with two kicks placed inside the 20-yard line. Booted a 37-yard punt that was downed at the Raiders' nine-yard line in the second quarter. Boomed a 59-yard punt in the fourth quarter.
- At N.Y. Giants (9/26), punted five times for 214 yards (42.8 avg.). Placed a 37-yard punt that was downed by Michael Griffin at the Giants' one-yard line, which led to a Titans' safety in the third quarter. Boomed a 55-yard punt in the third quarter.
- At Jacksonville (10/18), punted twice for 98 yards (49.0 avg.) with one kick placed inside the Jaguars' 20-yard line. Boomed a 51-yard punt to the Jaguars' seven-yard line and Mike Thomas registered a one-yard loss on the return in the first quarter.
- At San Diego (10/31), punted six times for 279 yards (46.5 avg.) and tied a career high by placing four punts inside the Chargers' 20-yard line.
 Placed a 35-yard punt that was downed at the San Diego nine-yard line.
 Boomed a 63-yard punt late in the third quarter. Nailed a 48-yard punt that was downed at the Chargers' three-yard line.
- At Houston (11/28), punted seven times for 328 yards (46.9 avg.) with two kicks placed inside the 20-yard line. Boomed a 56-yard punt to the Houston nine-yard line in the first quarter. Nailed a 50-yard punt later in the opening stanza. Booted a 56-yard punt to the Houston 15-yard line in the third quarter.
- **2009 (6/0 Denver; 10/0 Tennessee):** In 10 games with Titans, punted 37 times for 1,665 yards with 18 punts placed inside the 20-yard line and ranked fourth in the AFC with a 45.5 gross avg. Appeared in the first six games with the Denver Broncos and punted 27 times for 1,245 yards (46.1 avg.) while placing nine punts inside the 20-yard line.
- Against Dallas (10/4), boomed six punts for 305 yards (50.8 avg.) with two kicks downed inside the 20-yard line. Nailed four punts for a 55.3 average from Denver territory.
- Against Jacksonville (11/1), made his Titans debut and punted four times for 193 yards (48.3 avg.) with three punts placed inside the 20-yard line in the Titans' 30-13 victory. Boomed a 55-yard punt that sailed out of bounds at the Jaguars' seven-yard line in the second quarter. Nailed a 51-yard punt that was downed at the Jaguars' seven-yard line during the final stanza. Perfectly placed a 37-yard punt that was downed at the Jaguars' three-yard line late in the fourth quarter.
- Against Arizona (11/29), punted four times for 184 yards (46.0 avg.) with two kicks placed inside the 20-yard line in the Titans' 20-17 come-frombehind victory. Placed a 38-yard punt that was downed at the Cardinals' 10-yard line in the fourth quarter.
- At Seattle (1/3), punted four times for 214 yards (53.5 avg.), including a career-best 46.5 net avg. and a career-long 67-yard punt in the Titans' season-ending 17-13 victory. Nailed a 56-yard punt to the Seahawks' 19-yard line in the second quarter. Booted a career-best 67-yard punt in the second stanza.
- 2008 (16/0 Denver): Appeared in all 16 games and ranked fifth in the league with a 46.7-yard gross punting average that marked the third-best season total by a Bronco in club history (min. 45 punts). Received all-rookie honors from Pro Football Weekly/PFWA and The Sporting News. Punted 46 times for 2,150 yards (46.7 gross / 37.8 net) with 13 punts placed inside the 20-yard line. Tied for the third-fewest touchbacks in the NFL with four, marking the fewest in a season by a Bronco with at least 45 punts since 1997 (Tom Rouen, 4).
- Against San Diego (9/14), punted three times for 161 yards (53.7 avg.)
- Against Tampa Bay (10/5), posted five punts for 248 yards (49.6 avg.) with two kicks placed inside the 20-yard line.
- At N.Y. Jets (11/30), nailed five punts for 214 yards (42.8 avg.) with four kicks inside the 20-yard line.

COLLEGE:

- Played 47 career games at the University of Toledo, punting 189 times for 7,994 yards (42.3 avg.) with 59 punts placed inside the 20-yard line.
- Ranked second in the nation in gross punting average (46.1 yds., 52 punts for 2,399 yards) and was a finalist for the Ray Guy Award (nation's best punter) as a senior.
- Earned third team All-America honors as a senior as the only player from the Mid-American Conference to receive Associated Press All-America honors.
- Named Mid-American Conference's Special Teams Player of the Year as a senior.
- Earned a bachelor's degree in geography from Toledo and posted a 3.38 grade point average while earning CoSIDA second-team academic all-district recognition as a senior.

PERSONAL:

- Married to Tiffany Kern and the couple has a son, Bryce Jeremiah, and two daughters, Anelle Naomi and Quinn Eliana.
- Was a two-time first-team all-state selection at Grand Island High School in Grand Island, N.Y., and averaged 39 yards per punt as a senior and 42.5 yards per punt as a junior.
- Also played basketball and was a long jumper and high hurdler on the track team in high school.
- List of favorites: (movie) "Shooter"; (TV show) "Gold Rush"; (music artist)
 LeCrae, Thousand Foot Krutch, KB, tobyMac; (school subject) geography;
 (car) 1969 Dodge Charger; (video game) "FIFA," "Tiger Woods PGA Golf";
 (food) spaghetti; and (book) the Bible.
- Follow Kern on Twitter and on Instagram: @brettkern6.
- Born Brett Alan Kern on Feb. 17, 1986, in Grand Island, N.Y.

							BR	711	(ER	N'S	GAM	E-B	Y-G/	AME							
2008 Den	ver Bronco	os									2012 Ten	nessee Tit	ans								
Date	Орр	W/L	No	Yds	Avg	Net	TB	In 20	Lg	Blk	Date	Орр	W/L	No	Yds	Avg	Net	TB	In 20	Lg	Blk
Sept 8 Sept 14	@ Oak SD	W	2	80 161	40.0 53.7	38.5 42.0	0	1	42 64	0	Sept 9 Sept 16	NE @ SD	L	4 7	209 361	52.3 51.6	45.5 48.6	0 1	2	56 63	0
Sept 21	NO	W	2	105	52.5	37.5	0	0	56	0	Sept 10	Det	W	1	41	41.0	41.0	0	0	41	0
Sept 28	@ KC	L	2	77	38.5	38.0	0	0	51	0	Sept 30	@ Hou	L	7	326	46.6	41.7	0	2	60	0
Oct 5 Oct 12	TB Jax	W	5 4	248 192	49.6 48.0	45.8 39.5	0 1	2	63 52	0	Oct 7	@ Min Pit	L W	6	256	42.7	42.8	0	3	53	0
Oct 12	@ NE	Ĺ	5	243	48.6	32.0	1	1	62	0	Oct 11 Oct 21	@ Buf	W	5 3	261 124	52.2 41.3	44.8 34.7	1	2	61 57	0
Nov 2	Mia	L	4	185	46.3	45.0	0	3	61	0	Oct 28	Ind	Ĺ	3	130	43.3	39.0	0	1	61	0
Nov 6	@ Cle	W	1	29	29.0	24.0	0	0 1	29	0	Nov 4	Chi	L	6	299	49.8	30.0	1	1	59	1
Nov 16 Nov 23	@ Atl Oak	W	3 2	127 112	42.3 56.0	39.3 11.5	0	0	52 60	0	Nov 11 Nov 25	@ Mia @ Jax	W L	4	208 201	52.0 50.3	48.0 49.0	0	3 1	71 57	0
Nov 30	@ NYJ	W	5	214	42.8	41.4	0	4	52	0	Dec 2	Hou	Ĺ	6	303	50.5	39.3	0	2	70	0
Dec 7	KC	W	1	52	52.0	20.0	0	0	52	0	Dec 9	@ Ind	L	3	165	55.0	47.0	0	1	57	0
Dec 14 Dec 21	@ Car Buf	L L	5 0	241 0	48.2 0.0	39.8 0.0	1	0	57 0	0	Dec 17 Dec 23	NYJ @ GB	W L	10 8	391 376	39.1 47.0	36.4 34.4	1	4 2	55 54	0
Dec 28	@ SD	Ĺ	2	84	42.0	34.0	0	Ö	46	0	Dec 23	Jax	W	4	204	51.0	35.8	0	1	55	1
Totals		8-8	46	2,150	46.7	37.8	4	13	64	0	Totals		6-10	81	3,855	47.6	40.4	5	30	71	2
2009 Den	ver Bronco	os/Tenne	ssee Titan	ıs							2013 Ten	nessee Tit	ans								
Date Sopt 12	Opp @ Cin	W/L	No	Yds	Avg	Net	TB	In 20	Lg	Blk	Date	Opp	W/L	No	Yds	Avg	Net	ТВ	In 20	Lg	Blk
Sept 13 Sept 20	@ Cin Cle	W	8 2	340 109	42.5 54.5	36.4 42.5	0	3 1	56 57	0	Sept 8 Sept 15	@ Pit @ Hou	W L	5 8	208 382	41.6 47.8	41.4 46.6	0	4 1	55 54	0
Sept 27	@ Oak	W	2	81	40.5	27.0	1	0	48	0	Sept 22	SD	W	3	140	46.7	44.3	0	2	63	0
Oct 4	Dal	W	6	305	50.8	41.7	2	2	62	0	Sept 29	NYJ	W	7	293	41.9	40.9	0	4	54	0
Oct 11 Oct 19	NE @ SD	W	5 4	231 179	46.2 44.8	37.8 15.5	1 2	2 1	64 50	0	Oct 6	KC	L	6 4	272 140	45.3 35.0	38.8 31.3	0	2 1	56	0
Nov 1	Jax	W	4	193	48.3	43.3	1	3	55	0	Oct 13 Oct 20	⊚ Sea SF	L	6	263	35.0 43.8	43.8	0	3	46 55	0
Nov 8	@ SF	W	5	217	43.4	44.0	0	2	57	0	Nov 3	@ StL	W	5	228	45.6	35.0	1	1	55	0
Nov 15	Buf	W	3	119	39.7	31.3	0	2	58	0	Nov 10	Jax	L	5	219	43.8	42.6	0	1	53	0
Nov 23 Nov 29	@ Hou Ari	W	4 4	176 184	44.0 46.0	41.5 41.3	0 1	2	51 56	0	Nov 14 Nov 24	Ind @ Oak	L W	3	117 163	39.0 40.8	34.0 29.0	0	0 1	48 49	0 1
Dec 6	@ Ind	Ľ	2	78	39.0	39.0	0	1	46	0	Dec 1	@ Ind	Ľ	6	222	37.0	32.2	0	4	35	0
Dec 13	StL	W	3	115	38.3	36.3	0	1	54	0	Dec 8	@ Den	L	4	201	50.3	43.5	0	0	62	0
Dec 20 Dec 25	Mia SD	W L	5 3	244 125	48.8 41.7	44.0 39.7	1	2	59 46	0	Dec 15	Ari	L W	3	145	48.3	48.3	0 1	2	51	0
Jan 3	@ Sea	W	4	214	53.5	46.5	1	1	67	0	Dec 22 Dec 29	@ Jax Hou	W	3 6	140 253	46.7 42.2	38.7 42.2	0	6	50 56	0
Totals		14-2	64	2,910	45.5	38.5	10	27	67	0	Totals		7-9	78	3,386	43.4	39.7	2	32	63	1
^ First SIX	games wi	tn Denve	er; finai 10	games wi	in Tenness	see						T:									
											2014 Ten	nessee iit	ans								
	nessee Tita			V.I.		N		1.00		BII	2014 Ten	Орр	W/L	No	Yds	Avg	Net	ТВ	In 20	Lg	Blk
Date	Орр	W/L	No 4	Yds 200	Avg	Net 44.5	TB	In 20	Lg	Blk 0	Date Sept 7	Opp @ KC	W/L W	6	304	50.7	42.8	0	3	63	0
			No 4 5	Yds 200 244	Avg 50.0 48.8	Net 44.5 42.2	TB 0 0	In 20 2 1	Lg 60 57	Blk 0 0	Date Sept 7 Sept 14	Opp @ KC Dal	W/L W L		304 225	50.7 45.0	42.8 38.0	0 1	3 1	63 54	0
Date Sept 12 Sept 19 Sept 26	Opp Oak Pit @ NYG	W/L W L W	4 5 5	200 244 214	50.0 48.8 42.8	44.5 42.2 36.6	0 0 1	2 1 1	60 57 55	0 0 0	Date Sept 7 Sept 14 Sept 21 Sept 28	@ KC Dal @ Cin @ Ind	W/L W	6 5	304 225 141 265	50.7 45.0 35.3 44.2	42.8 38.0 25.3 41.8	0 1 2 0	3	63 54 45 55	0
Date Sept 12 Sept 19 Sept 26 Oct 3	Opp Oak Pit @ NYG Den	W/L W L W L	4 5 5 6	200 244 214 245	50.0 48.8 42.8 40.8	44.5 42.2 36.6 31.5	0 0 1 1	2 1 1 0	60 57 55 60	0 0 0	Date Sept 7 Sept 14 Sept 21 Sept 28 Oct 5	Opp @ KC Dal @ Cin @ Ind Cle	W/L W L L L	6 5 4 6 4	304 225 141 265 188	50.7 45.0 35.3 44.2 47.0	42.8 38.0 25.3 41.8 34.8	0 1 2 0 0	3 1 0 2 1	63 54 45 55 54	0 0 0 0
Date Sept 12 Sept 19 Sept 26	Opp Oak Pit @ NYG	W/L W L W	4 5 5	200 244 214	50.0 48.8 42.8	44.5 42.2 36.6	0 0 1	2 1 1	60 57 55	0 0 0	Date Sept 7 Sept 14 Sept 21 Sept 28 Oct 5 Oct 12	Opp @ KC Dal @ Cin @ Ind Cle Jax	W/L W L L L	6 5 4 6 4 5	304 225 141 265 188 249	50.7 45.0 35.3 44.2 47.0 49.8	42.8 38.0 25.3 41.8 34.8 39.8	0 1 2 0 0 2	3 1 0 2 1 3	63 54 45 55 54 69	0 0 0 0 1
Sept 12 Sept 19 Sept 26 Oct 3 Oct 10 Oct 18 Oct 24	Opp Oak Pit @ NYG Den @ Dal @ Jax Phi	W/L W L W L	4 5 5 6 5 2 4	200 244 214 245 174 98 192	50.0 48.8 42.8 40.8 34.8 49.0 48.0	44.5 42.2 36.6 31.5 34.6	0 0 1 1 0	2 1 1 0 2	60 57 55 60 45 51 68	0 0 0 0 0	Date Sept 7 Sept 14 Sept 21 Sept 28 Oct 5	Opp @ KC Dal @ Cin @ Ind Cle	W/L W L L L	6 5 4 6 4	304 225 141 265 188	50.7 45.0 35.3 44.2 47.0	42.8 38.0 25.3 41.8 34.8	0 1 2 0 0	3 1 0 2 1	63 54 45 55 54	0 0 0 0
Date Sept 12 Sept 19 Sept 26 Oct 3 Oct 10 Oct 18 Oct 24 Oct 31	Opp Oak Pit @ NYG Den @ Dal @ Jax Phi @ SD	W/L W L W W W W L	4 5 5 6 5 2 4 6	200 244 214 245 174 98 192 279	50.0 48.8 42.8 40.8 34.8 49.0 48.0 46.5	44.5 42.2 36.6 31.5 34.6 50.0 44.0 44.2	0 0 1 1 0 0 0	2 1 1 0 2 1 0 4	60 57 55 60 45 51 68 63	0 0 0 0 0 0	Date Sept 7 Sept 14 Sept 21 Sept 28 Oct 5 Oct 12 Oct 19 Oct 26 Nov 9	Opp @ KC Dal @ Cin @ Ind Cle Jax @ Was Hou @ Bal	W/L W L L L W	6 5 4 6 4 5 5 6	304 225 141 265 188 249 196 310 414	50.7 45.0 35.3 44.2 47.0 49.8 39.2 51.7 51.8	42.8 38.0 25.3 41.8 34.8 39.8 39.0 48.7 48.8	0 1 2 0 0 2 0 0	3 1 0 2 1 3 2 2 0	63 54 45 55 54 69 44 62 58	0 0 0 0 1 0 0 0
Date Sept 12 Sept 19 Sept 26 Oct 3 Oct 10 Oct 18 Oct 24 Oct 31 Nov 14	Opp Oak Pit @ NYG Den @ Dal @ Jax Phi @ SD @ Mia	W/L W L W L W W	4 5 5 6 5 2 4 6 5	200 244 214 245 174 98 192 279 209	50.0 48.8 42.8 40.8 34.8 49.0 48.0 46.5 41.8	44.5 42.2 36.6 31.5 34.6 50.0 44.0 44.2 37.8	0 0 1 1 0 0 0 0	2 1 1 0 2 1 0 4 2	60 57 55 60 45 51 68 63 52	0 0 0 0 0 0 0	Date Sept 7 Sept 14 Sept 21 Sept 28 Oct 5 Oct 12 Oct 19 Oct 26 Nov 9 Nov 17	Opp @ KC Dal @ Cin @ Ind Cle Jax @ Was Hou @ Bal Pit	W/L W L L W L L	6 5 4 6 4 5 5 6 8	304 225 141 265 188 249 196 310 414	50.7 45.0 35.3 44.2 47.0 49.8 39.2 51.7 51.8 35.3	42.8 38.0 25.3 41.8 34.8 39.8 39.0 48.7 48.8 31.8	0 1 2 0 0 2 0 0 0	3 1 0 2 1 3 2 2 0 2	63 54 45 55 54 69 44 62 58 51	0 0 0 0 1 0 0 0 0
Date Sept 12 Sept 19 Sept 26 Oct 3 Oct 10 Oct 18 Oct 24 Oct 31	Opp Oak Pit @ NYG Den @ Dal @ Jax Phi @ SD	W/L W L W W W W L	4 5 5 6 5 2 4 6	200 244 214 245 174 98 192 279	50.0 48.8 42.8 40.8 34.8 49.0 48.0 46.5	44.5 42.2 36.6 31.5 34.6 50.0 44.0 44.2	0 0 1 1 0 0 0	2 1 1 0 2 1 0 4	60 57 55 60 45 51 68 63	0 0 0 0 0 0	Date Sept 7 Sept 14 Sept 21 Sept 28 Oct 5 Oct 12 Oct 19 Oct 26 Nov 9	Opp @ KC Dal @ Cin @ Ind Cle Jax @ Was Hou @ Bal	W/L W L L L W	6 5 4 6 4 5 5 6	304 225 141 265 188 249 196 310 414	50.7 45.0 35.3 44.2 47.0 49.8 39.2 51.7 51.8	42.8 38.0 25.3 41.8 34.8 39.8 39.0 48.7 48.8	0 1 2 0 0 2 0 0	3 1 0 2 1 3 2 2 0	63 54 45 55 54 69 44 62 58	0 0 0 0 1 0 0 0
Date Sept 12 Sept 19 Sept 26 Oct 3 Oct 10 Oct 18 Oct 24 Oct 31 Nov 14 Nov 21 Nov 28 Dec 5	Opp Oak Pit @ NYG Den @ Dal @ Jax Phi @ SD @ Mia Was @ Hou Jax	W/L W L W W W W L	4 5 5 6 5 2 4 6 5 5 7 2	200 244 214 245 174 98 192 279 209 169 328 72	50.0 48.8 42.8 40.8 34.8 49.0 46.5 41.8 33.8 46.9 36.0	44.5 42.2 36.6 31.5 34.6 50.0 44.0 44.2 37.8 31.4 43.6 36.0	0 0 1 1 0 0 0 0 0 1 0	2 1 1 0 2 1 0 4 2 2 2 2 2	60 57 55 60 45 51 68 63 52 51 56 40	0 0 0 0 0 0 0 0 0	Sept 7 Sept 14 Sept 21 Sept 28 Oct 5 Oct 12 Oct 19 Oct 26 Nov 9 Nov 17 Nov 23 Nov 30 Dec 7	©pp @ KC Dal @ Cin @ Ind Cle Jax @ Was Hou @ Bal Pit @ Phi @ Hou NYG	W/L W L L U L L L L L L L L L L L L L L L	6 5 4 6 4 5 5 6 8 4 6 5 6	304 225 141 265 188 249 196 310 414 141 294 226 284	50.7 45.0 35.3 44.2 47.0 49.8 39.2 51.7 51.8 35.3 49.0 45.2 47.3	42.8 38.0 25.3 41.8 34.8 39.8 39.0 48.7 48.8 31.8 40.7 41.2 39.2	0 1 2 0 0 2 0 0 0 0 0	3 1 0 2 1 3 2 2 2 0 2 2 2	63 54 45 55 54 69 44 62 58 51 57 58	0 0 0 0 1 0 0 0 0 0
Date Sept 12 Sept 19 Sept 26 Oct 3 Oct 10 Oct 18 Oct 24 Oct 31 Nov 14 Nov 21 Nov 28 Dec 5 Dec 9	Opp Oak Pit @ NYG Den @ Dal @ Jax Phi @ SD @ Mia Was @ Hou Jax Ind	W/L W L W W U U U U U U U U U L L	4 5 5 6 5 2 4 6 5 7 2	200 244 214 245 174 98 192 279 209 169 328 72 165	50.0 48.8 42.8 40.8 34.8 49.0 46.5 41.8 33.8 46.9 36.0 41.3	44.5 42.2 36.6 31.5 34.6 50.0 44.0 44.2 37.8 31.4 43.6 36.0 41.3	0 0 1 1 1 0 0 0 0 0 1 0 0	2 1 1 0 2 1 0 4 2 2 2 2 2 0 0	60 57 55 60 45 51 68 63 52 51 56 40	0 0 0 0 0 0 0 0	Sept 7 Sept 14 Sept 21 Sept 28 Oct 5 Oct 12 Oct 19 Oct 26 Nov 9 Nov 17 Nov 23 Nov 30 Dec 7 Dec 14	© pp @ KC Dal @ Cin @ Ind Cle Jax @ Was Hou @ Bal Pit @ Phi @ Hou NYG NYJ	W/L W L L U L L L L L L L L L L L L L L L	6 5 4 6 4 5 5 6 8 4 6 5 6 6 6	304 225 141 265 188 249 196 310 414 141 294 226 284 295	50.7 45.0 35.3 44.2 47.0 49.8 39.2 51.7 51.8 35.3 49.0 45.2 47.3 49.2	42.8 38.0 25.3 41.8 34.8 39.8 39.0 48.7 48.8 31.8 40.7 41.2 39.2 45.3	0 1 2 0 0 2 0 0 0 0 0 0	3 1 0 2 1 3 2 2 0 2 2 2 2 1 3	63 54 45 55 54 69 44 62 58 51 57 58 55 56	0 0 0 0 1 0 0 0 0 0 0 0
Date Sept 12 Sept 19 Sept 26 Oct 3 Oct 10 Oct 18 Oct 24 Oct 31 Nov 14 Nov 21 Nov 28 Dec 5	Opp Oak Pit @ NYG Den @ Dal @ Jax Phi @ SD @ Mia Was @ Hou Jax	W/L W L W W W W L	4 5 5 6 5 2 4 6 5 5 7 2	200 244 214 245 174 98 192 279 209 169 328 72	50.0 48.8 42.8 40.8 34.8 49.0 46.5 41.8 33.8 46.9 36.0	44.5 42.2 36.6 31.5 34.6 50.0 44.0 44.2 37.8 31.4 43.6 36.0	0 0 1 1 0 0 0 0 0 1 0	2 1 1 0 2 1 0 4 2 2 2 2 2	60 57 55 60 45 51 68 63 52 51 56 40	0 0 0 0 0 0 0 0 0	Sept 7 Sept 14 Sept 21 Sept 28 Oct 5 Oct 12 Oct 19 Oct 26 Nov 9 Nov 17 Nov 23 Nov 30 Dec 7	©pp @ KC Dal @ Cin @ Ind Cle Jax @ Was Hou @ Bal Pit @ Phi @ Hou NYG	W/L W L L U L L L L L L L L L L L L L L L	6 5 4 6 4 5 5 6 8 4 6 5 6	304 225 141 265 188 249 196 310 414 141 294 226 284	50.7 45.0 35.3 44.2 47.0 49.8 39.2 51.7 51.8 35.3 49.0 45.2 47.3	42.8 38.0 25.3 41.8 34.8 39.8 39.0 48.7 48.8 31.8 40.7 41.2 39.2	0 1 2 0 0 2 0 0 0 0 0	3 1 0 2 1 3 2 2 2 0 2 2 2	63 54 45 55 54 69 44 62 58 51 57 58	0 0 0 0 1 0 0 0 0 0
Date Sept 12 Sept 19 Sept 26 Oct 3 Oct 10 Oct 18 Oct 24 Oct 31 Nov 14 Nov 21 Nov 28 Dec 5 Dec 9 Dec 19 Dec 26 Jan 2	Opp Oak Pit @ NYG Den @ Dal @ Jax Phi @ SD @ Mia Was @ Hou Jax Ind Hou	W/L W L W W L L L L L L L L	4 5 5 6 5 2 4 6 5 5 7 2 4 4 8 5 5 5 5 5 5 5 7	200 244 214 245 174 98 192 279 209 169 328 72 165 150 352 211	50.0 48.8 42.8 40.8 34.8 49.0 46.5 41.8 33.8 46.9 36.0 41.3 37.5 44.0 42.2	44.5 42.2 36.6 31.5 34.6 50.0 44.0 44.2 37.8 31.4 43.6 36.0 41.3 34.5 37.0 42.2	0 0 1 1 1 0 0 0 0 0 0 0 0 0 0 0 0 0 0 0	2 1 1 0 2 1 1 0 4 2 2 2 2 2 0 0 0 2 3 3 2 3 2 3 2 3 2 3 2	60 57 55 60 45 51 68 63 52 51 56 40 46 46 58 48	0 0 0 0 0 0 0 0 0 0	Date Sept 7 Sept 14 Sept 21 Sept 28 Oct 5 Oct 12 Oct 19 Oct 26 Nov 9 Nov 17 Nov 23 Nov 30 Dec 7 Dec 14 Dec 18	©pp @ KC Dal @ Cin @ Ind Cle Jax @ Was Hou @ Bal Pit @ Phi @ Hou NYG NYJ @ Jax	W/L W L L L L L L L L L L L L L L L L L	6 5 4 6 4 5 5 6 8 4 6 5 6 6 5 6 6 5 6 6 5 6 6 6 6 6 6 6 6	304 225 141 265 188 249 196 310 414 141 294 226 284 295 203	50.7 45.0 35.3 44.2 47.0 49.8 39.2 51.7 51.8 35.3 49.0 45.2 47.3 49.2 40.6	42.8 38.0 25.3 41.8 34.8 39.8 39.0 48.7 48.8 31.8 40.7 41.2 39.2 45.3 34.4	0 1 2 0 0 0 2 0 0 0 0 0 0 0 0 0 0 0 0 0	3 1 0 2 1 3 2 2 0 2 2 2 2 1 3 3	63 54 45 55 54 69 44 62 58 51 57 58 55 56	0 0 0 0 1 1 0 0 0 0 0 0
Date Sept 12 Sept 19 Sept 26 Oct 3 Oct 10 Oct 18 Oct 24 Oct 31 Nov 14 Nov 21 Nov 28 Dec 5 Dec 9 Dec 19 Dec 26	Opp Oak Pit @ NYG Den @ Dal @ Jax Phi @ SD @ Mia Was @ Hou Jax Ind Hou @ KC	W/L W L W W U U U U U U U U U L L	4 5 5 6 5 2 4 6 5 5 7 2 4 4 8	200 244 214 245 174 98 192 279 209 169 328 72 165 150 352	50.0 48.8 42.8 40.8 34.8 49.0 46.5 41.8 33.8 46.9 36.0 41.3 37.5 44.0	44.5 42.2 36.6 31.5 34.6 50.0 44.0 44.2 37.8 31.4 43.6 36.0 41.3 34.5 37.0	0 0 1 1 1 0 0 0 0 0 0 0 0 0 0 0 0 0 0 0	2 1 1 0 2 1 0 4 2 2 2 2 0 0 0 2 3	60 57 55 60 45 51 68 63 52 51 56 40 46 46 58	0 0 0 0 0 0 0 0 0 0	Date Sept 7 Sept 14 Sept 21 Sept 28 Oct 5 Oct 12 Oct 19 Oct 26 Nov 9 Nov 17 Nov 23 Nov 30 Dec 7 Dec 14 Dec 18 Dec 28 Totals	©pp @ KC Dal @ Cin @ Ind Cle Jax @ Was Hou @ Bal Pit @ Phi @ Hou NYG NYJ @ Jax	W/L W L L L U L L L L L L L L L L L L L L	6 5 4 6 4 5 6 8 4 6 5 6 6 5 7	304 225 141 265 188 249 196 310 414 141 294 226 284 295 203 383	50.7 45.0 35.3 44.2 47.0 49.8 39.2 51.7 51.8 35.3 49.0 45.2 47.3 49.2 40.6 54.7	42.8 38.0 25.3 41.8 34.8 39.8 39.0 48.7 48.8 31.8 40.7 41.2 39.2 45.3 34.4 46.1	0 1 2 0 0 2 0 0 0 0 0 0 0 0 0 0 0 0 0 0	3 1 0 2 1 3 2 2 2 0 2 2 2 1 3 3 1 3 3 1 3 1 3 1 3 1 3 1 3 1	63 54 45 55 54 69 44 62 58 51 57 58 55 56 51 79	0 0 0 0 1 0 0 0 0 0 0 0
Date Sept 12 Sept 19 Sept 26 Oct 3 Oct 10 Oct 18 Oct 24 Oct 31 Nov 14 Nov 24 Nov 28 Dec 5 Dec 9 Dec 19 Dec 26 Jan 2 Totals	Opp Oak Pit @ NYG Den @ Dal @ Jax Phi @ SD @ Mia Was @ Hou Jax Ind Hou @ KC @ Ind	W/L W L W W W U L U W U L L L L L U M A C 6-10	4 5 5 6 5 2 4 6 5 5 7 2 4 4 4 8 5 7 7	200 244 214 245 174 98 192 279 209 169 328 72 165 150 352 211 3,302	50.0 48.8 42.8 40.8 34.8 49.0 46.5 41.8 33.8 46.9 36.0 41.3 37.5 44.0 42.2	44.5 42.2 36.6 31.5 34.6 50.0 44.0 44.2 37.8 31.4 43.6 36.0 41.3 34.5 37.0 42.2 39.1	0 0 1 1 0 0 0 0 0 1 0 0 0 0 0 0 0 0 0 0	2 1 1 0 2 1 1 0 4 2 2 2 2 0 0 0 2 3 2 2 2 4 2 2 2 2 2 2 2 2 2 2 2 2 2 2	60 57 55 60 45 51 68 63 52 51 56 40 46 46 58 48	0 0 0 0 0 0 0 0 0 0 0 0 0 0 0 0 0 0 0	Sept 7 Sept 14 Sept 28 Oct 5 Oct 12 Oct 19 Oct 26 Nov 9 Nov 17 Nov 23 Nov 30 Dec 7 Dec 14 Dec 18 Dec 28 Totals 2015 Ten Date	Opp @ KC Dal @ Cin @ Ind Cle Jax @ Was Hou @ Bal Pit @ Phi @ Hou NYG NYJ @ Jax Ind	W/L W L L L L L L L L L L L L L L L L L	6 5 4 6 4 5 6 8 4 6 5 6 6 5 7 88	304 225 141 265 188 249 196 310 414 141 294 226 284 295 203 383 4,118	50.7 45.0 35.3 44.2 47.0 49.8 39.2 51.7 51.8 35.3 49.0 45.2 47.3 49.2 40.6 54.7 46.8	42.8 38.0 25.3 41.8 34.8 39.0 48.7 48.8 31.8 40.7 41.2 39.2 45.3 34.4 46.1 40.8	0 1 2 0 0 2 0 0 0 0 0 0 0 0 0 0 0 0 0 0	3 1 0 2 1 3 2 2 0 2 2 2 2 1 3 3 1 3 3 2 2 2 8 1 3 1 3 1 3 1 3 1 3 1 3 1 3 1 3 1 3 1	63 54 45 55 54 69 44 62 58 51 57 58 55 56 51 79 79	0 0 0 0 1 1 0 0 0 0 0 0 0 0 0 0 0 0 0 0
Date Sept 12 Sept 19 Sept 26 Oct 3 Oct 10 Oct 18 Oct 24 Oct 31 Nov 14 Nov 28 Dec 5 Dec 9 Dec 19 Dec 26 Jan 2 Totals	Opp Oak Pit @ NYG Den @ Dal @ Jax Phi @ SD @ Mia Was @ Hou Jax Ind Hou @ KC @ Ind	W/L W L W W W U L L L L L L L L C 6-10	4 5 5 6 5 2 4 6 5 5 7 2 4 4 8 5 5 5 5 5 5 5 7	200 244 214 245 174 98 192 279 209 169 328 72 165 150 352 211	50.0 48.8 42.8 40.8 34.8 49.0 46.5 41.8 33.8 46.9 36.0 41.3 37.5 44.0 42.2	44.5 42.2 36.6 31.5 34.6 50.0 44.0 44.2 37.8 31.4 43.6 36.0 41.3 34.5 37.0 42.2	0 0 1 1 1 0 0 0 0 0 0 0 0 0 0 0 0 0 0 0	2 1 1 0 2 1 1 0 4 2 2 2 2 2 0 0 0 2 3 3 2 3 2 3 2 3 2 3 2	60 57 55 60 45 51 68 63 52 51 56 40 46 46 58 48	0 0 0 0 0 0 0 0 0 0	Date Sept 7 Sept 14 Sept 21 Sept 28 Oct 5 Oct 12 Oct 19 Oct 26 Nov 9 Nov 17 Nov 23 Nov 30 Dec 7 Dec 14 Dec 18 Dec 28 Totals 2015 Ten Date Sept 13	Opp @ KC Dal @ Cin @ Ind Cle Jax @ Was Hou @ Bal Pit @ Phi @ Hou NYG NYJ @ Jax Ind nessee Tit Opp @ TB	W/L W L L W L L L L L L L L V V V V V V V	6 5 4 6 4 5 5 6 8 4 6 5 7 88	304 225 141 265 188 249 196 310 414 141 294 226 284 295 203 383 4,118	50.7 45.0 35.3 44.2 47.0 49.8 39.2 51.7 51.8 35.3 49.0 45.2 47.3 49.2 40.6 54.7 46.8	42.8 38.0 25.3 41.8 34.8 39.0 48.7 48.8 31.8 40.7 41.2 39.2 45.3 34.4 46.1 40.8	0 1 2 0 0 2 0 0 0 0 0 0 0 0 0 0 0 0 0 0	3 1 0 2 1 1 3 2 2 2 0 2 2 2 2 1 3 3 1 3 3 1 3 1 3 1 3 1 3 1 3	63 54 45 55 54 69 44 62 58 51 57 58 55 56 51 79 79	0 0 0 1 0 0 0 0 0 0 0 0 0 0 0 0 0 0 1 1 0
Date Sept 12 Sept 19 Sept 26 Oct 3 Oct 10 Oct 18 Oct 24 Oct 31 Nov 14 Nov 21 Nov 28 Dec 5 Dec 9 Dec 19 Dec 26 Jan 2 Totals 2011 Ten Date Sept 11 Sept 18	Opp Oak Pit @ NYG Den @ Dal @ Jax Phi @ SD @ Mia Was @ Hou Jax Ind Hou @ KC @ Ind nessee Tit: Opp @ Jax Bal	W/L	4 5 5 6 5 2 4 6 5 5 7 2 4 4 4 8 5 7 7 7 7 7 7 7 7 7 7 7 7 7 7 7 7 7 7	200 244 214 214 245 174 98 192 279 209 169 328 72 165 150 352 211 3,302 Yds 291 119	50.0 48.8 42.8 40.8 34.8 49.0 46.5 41.3 33.8 46.9 36.0 41.3 37.5 44.0 42.2 42.9	44.5 42.2 36.6 31.5 34.6 50.0 44.0 44.2 37.8 31.4 43.6 36.0 41.3 34.5 37.0 42.2 39.1	0 0 1 1 0 0 0 0 0 0 0 0 0 0 0 0 0 0 0 0	2 1 1 0 2 1 0 4 2 2 2 2 0 0 0 2 2 2 2 2 2 2 4 2 2 2 2	60 57 55 60 45 51 68 63 52 51 56 40 46 48 68 68	0 0 0 0 0 0 0 0 0 0 0 0 0 0 0 0 0 0 0	Sept 7 Sept 14 Sept 28 Oct 5 Oct 12 Oct 19 Oct 26 Nov 9 Nov 17 Nov 23 Nov 30 Dec 7 Dec 14 Dec 18 Dec 28 Totals 2015 Ten Date	Opp @ KC Dal @ Cin @ Ind Cle Jax @ Was Hou @ Bal Pit @ Hou NYG NYJ @ Jax Ind messee Tit Opp @ TB @ Cle Ind	W/L W L L L L L L L L L L L L L L L L L	6 5 4 6 4 5 5 6 8 4 6 5 7 88 No	304 225 141 265 188 249 196 310 414 141 294 226 284 295 203 383 4,118 Yds 189 298 212	50.7 45.0 35.3 44.2 47.0 49.8 39.2 51.7 51.8 35.3 49.0 45.2 47.3 49.2 40.6 54.7 46.8 Avg 47.3 49.7	42.8 38.0 25.3 41.8 34.8 39.0 48.7 48.8 31.8 40.7 41.2 39.2 45.3 34.4 46.1 40.8	0 1 2 0 0 2 0 0 0 0 0 0 0 0 0 0 0 0 0 0	3 1 0 2 1 1 3 2 2 2 2 2 2 2 2 2 2 2 2 2 2 1 3 3 2 2 2 2	63 54 45 55 54 69 44 62 58 51 57 58 55 56 51 79 79	0 0 0 1 1 0 0 0 0 0 0 0 0 0 0 0 0 1 1 0
Date Sept 12 Sept 19 Sept 26 Oct 3 Oct 10 Oct 18 Oct 24 Oct 31 Nov 14 Nov 21 Nov 28 Dec 5 Dec 9 Dec 19 Dec 26 Jan 2 Totals Sept 11 Sept 18 Sept 25	Opp Oak Pit @ NYG Den @ Dal @ Jax Phi @ SD @ Mia Was @ Hou Jax Ind Hou @ KC @ Ind nessee Titt Opp @ Jax Bal Den	W/L	4 5 5 6 5 2 4 6 5 5 7 2 4 4 4 8 5 7 7 7 7 7 7 7 7 7 7 7 7 7 7 7 7 7 7	200 244 214 245 174 98 192 279 209 169 328 72 165 150 352 211 3,302 Yds 291 119 176	50.0 48.8 42.8 40.8 34.8 49.0 46.5 41.8 33.8 46.9 36.0 41.3 37.5 44.0 Avg 41.6 39.7 44.0	44.5 42.2 36.6 31.5 34.6 50.0 44.0 44.2 37.8 31.4 43.6 36.0 41.3 34.5 37.0 42.2 39.1 Net 34.3 38.3 32.3	0 0 1 1 0 0 0 0 0 0 0 0 0 0 0 0 0 0 0 0	2 1 1 0 2 1 0 4 2 2 2 2 0 0 0 2 3 3 2 2 4 4 2 2 2 2 0 0 2 2 4 1 1 2 2 4 1 2 2 4 1 2 4 1 2 4 1 2 4 1 2 4 1 2 4 1 2 4 2 4	60 57 55 60 45 51 68 63 52 51 56 40 46 48 48 68	0 0 0 0 0 0 0 0 0 0 0 0 0 0 0 0 0 0 0	Date Sept 7 Sept 14 Sept 21 Sept 28 Oct 5 Oct 12 Oct 19 Oct 26 Nov 9 Nov 17 Nov 23 Nov 30 Dec 7 Dec 14 Dec 18 Dec 28 Totals 2015 Teni Date Sept 13 Sept 20 Sept 27 Oct 11	Opp @ KC Dal @ Cin @ Ind Cle Jax @ Was Hou @ Bal Pit @ Phi @ Hou NYG NYJ @ Jax Ind nessee Tit Opp @ TB @ Cle Ind Buf	W/L W L L L U L L L L L L L L L L L L L L	6 5 4 6 4 5 5 6 8 4 6 5 7 88 No	304 225 141 265 188 249 196 310 414 141 294 226 284 295 203 383 4,118 Yds 189 298 212 251	50.7 45.0 35.3 44.2 47.0 49.8 39.2 51.7 51.8 35.3 49.0 45.2 47.3 49.2 40.6 54.7 46.8 Avg 47.3 49.7 42.4 41.8	42.8 38.0 25.3 41.8 39.8 39.0 48.7 48.8 31.8 40.7 41.2 39.2 45.3 34.4 46.1 40.8 Net 43.0 24.0 42.4 31.8	0 1 2 0 0 2 0 0 0 0 0 0 0 0 0 0 0 7 7 7 7 7	3 1 0 2 1 1 3 2 2 2 0 2 2 2 2 1 3 3 1 3 2 2 2 2 1 3 1 3 2 8 8 1 1 1 3 1 2 8 8 1 1 1 1 2 8 1 1 1 1 2 8 1 1 1 1	63 54 45 55 54 69 44 62 58 51 57 58 55 56 79 79 Lg 57 55 49 58	0 0 0 1 1 0 0 0 0 0 0 0 0 0 0 0 0 1 1 0
Date Sept 12 Sept 19 Sept 26 Oct 3 Oct 10 Oct 18 Oct 24 Oct 31 Nov 14 Nov 28 Dec 5 Dec 9 Dec 19 Dec 26 Jan 2 Totals 2011 Ten Date Sept 11 Sept 18 Sept 25 Oct 2	Opp Oak Pit @ NYG Den @ Dal @ Jax Phi @ SD @ Mia Was @ Hou Jax Ind Hou @ KC @ Ind nessee Tit: Opp @ Jax Bal Den @ Cle	W/L	4 5 5 6 5 2 4 6 5 5 7 2 4 4 4 8 5 7 7 7 7 7 7 7 7 7 7 7 7 7 7 7 7 7 7	200 244 214 245 174 98 192 279 209 169 328 72 165 150 352 211 3,302 Yds 291 119 176 237	50.0 48.8 42.8 40.8 34.8 49.0 46.5 41.8 33.8 46.9 36.0 41.3 37.5 44.0 42.2 42.9 41.6 39.7 44.0 39.5	44.5 42.2 36.6 31.5 34.6 50.0 44.0 44.2 37.8 31.4 43.6 36.0 41.3 34.5 37.0 42.2 39.1 Net 34.3 38.3 32.3 36.5	0 0 1 1 0 0 0 0 0 0 0 0 0 0 0 0 0 0 0 0	2 1 1 0 2 1 0 4 2 2 2 2 0 0 0 2 2 2 2 2 2 2 4 2 2 2 2	60 57 55 60 45 51 68 63 52 51 56 40 46 48 68 68	0 0 0 0 0 0 0 0 0 0 0 0 0 0 0 0 0 0 0	Date Sept 7 Sept 14 Sept 21 Sept 28 Oct 5 Oct 12 Oct 19 Oct 26 Nov 9 Nov 17 Nov 23 Nov 30 Dec 7 Dec 14 Dec 18 Dec 28 Totals 2015 Teni Date Sept 13 Sept 20 Cot 11 Oct 18	Opp @ KC Dal @ Cin @ Ind Cle Jax @ Was Hou @ Bal Pit @ Hou NYG NYJ @ Jax Ind messee Tit Opp @ TB @ Cle Ind Buf Mia	W/L W L L L L L L L L L L L L L L L L L	6 5 4 6 4 5 6 6 5 7 88 No 4 6 3	304 225 141 265 188 249 196 310 414 141 294 226 284 295 203 383 4,118 Yds 189 298 212 251 125	50.7 45.0 35.3 44.2 47.0 49.8 39.2 51.7 51.8 35.3 49.0 45.2 47.3 49.2 40.6 54.7 46.8 Avg 47.3 49.1 41.8 41.8	42.8 38.0 25.3 41.8 39.8 39.0 48.7 48.8 31.8 40.7 41.2 39.2 45.3 34.4 46.1 40.8 Net 43.8 39.8 39.0 48.7 48.8 39.0 48.7 49.0 40.7 40.7 40.8 40.7 40.8 40.7 40.8 40.7 40.8 40.7 40.8 40.8 40.7 40.8 4	0 1 2 0 0 2 0 0 0 0 0 0 0 0 0 0 0 7 7 TB	3 1 0 2 1 1 3 2 2 2 0 2 2 2 2 1 3 3 1 3 2 2 2 2 1 3 1 3 2 8 8 8 8 8 8 8 8 8 8 8 8 8 8 8 8 8 8	63 54 45 55 54 69 44 62 58 51 57 58 55 56 51 79 79 Lg 57 55 49 58 61	0 0 0 0 1 1 0 0 0 0 0 0 0 0 0 0 0 0 0 0
Date Sept 12 Sept 19 Sept 26 Oct 3 Oct 10 Oct 18 Oct 24 Oct 31 Nov 14 Nov 21 Nov 28 Dec 5 Dec 9 Dec 19 Dec 26 Jan 2 Totals Sept 11 Sept 18 Sept 25	Opp Oak Pit @ NYG Den @ Dal @ Jax Phi @ SD @ Mia Was @ Hou Jax Ind Hou @ KC @ Ind nessee Titt Opp @ Jax Bal Den	W/L	4 5 5 6 5 2 4 6 5 5 7 2 4 4 8 8 5 77	200 244 214 245 174 98 192 279 209 169 328 72 165 150 352 211 3,302 Yds 291 119 176	50.0 48.8 42.8 40.8 34.8 49.0 46.5 41.8 33.8 46.9 36.0 41.3 37.5 44.0 Avg 41.6 39.7 44.0	44.5 42.2 36.6 31.5 34.6 50.0 44.0 44.2 37.8 31.4 43.6 36.0 41.3 34.5 37.0 42.2 39.1 Net 34.3 38.3 32.3	0 0 1 1 1 0 0 0 0 0 0 0 0 0 0 0 0 0 0 0	2 1 1 0 2 1 1 0 4 2 2 2 2 0 0 0 2 3 2 2 4 4 2 2 2 2 4 4 2 2 2 4 4 4 4 4	60 57 55 60 45 51 68 63 52 51 56 40 46 48 48 68	0 0 0 0 0 0 0 0 0 0 0 0 0 0 0 0 0 0 0	Date Sept 7 Sept 14 Sept 21 Sept 28 Oct 5 Oct 12 Oct 19 Oct 26 Nov 9 Nov 17 Nov 23 Nov 30 Dec 7 Dec 14 Dec 18 Dec 28 Totals 2015 Teni Date Sept 13 Sept 20 Sept 27 Oct 11	Opp @ KC Dal @ Cin @ Ind Cle Jax @ Was Hou @ Bal Pit @ Phi @ Hou NYG NYJ @ Jax Ind nessee Tit Opp @ TB @ Cle Ind Buf	W/L W L L L U L L L L L L L L L L L L L L	6 5 4 6 4 5 5 6 8 4 6 5 7 88 No	304 225 141 265 188 249 196 310 414 141 294 226 284 295 203 383 4,118 Yds 189 298 212 251	50.7 45.0 35.3 44.2 47.0 49.8 39.2 51.7 51.8 35.3 49.0 45.2 47.3 49.2 40.6 54.7 46.8 Avg 47.3 49.7 42.4 41.8	42.8 38.0 25.3 41.8 39.8 39.0 48.7 48.8 31.8 40.7 41.2 39.2 45.3 34.4 46.1 40.8 Net 43.0 24.0 42.4 31.8	0 1 2 0 0 2 0 0 0 0 0 0 0 0 0 0 0 7 7 7 7 7	3 1 0 2 1 1 3 2 2 2 0 2 2 2 2 1 3 3 1 3 2 2 2 2 1 3 1 3 2 8 8 1 1 1 3 1 2 8 8 1 1 1 1 2 8 1 1 1 1 2 8 1 1 1 1	63 54 45 55 54 69 44 62 58 51 57 58 55 56 79 79 Lg 57 55 49 58	0 0 0 1 1 0 0 0 0 0 0 0 0 0 0 0 0 1 1 0
Date Sept 12 Sept 19 Sept 26 Oct 3 Oct 10 Oct 18 Oct 24 Oct 31 Nov 14 Nov 21 Nov 28 Dec 5 Dec 9 Dec 19 Dec 26 Jan 2 Totals 2011 Ten Date Sept 11 Sept 18 Sept 25 Oct 2 Oct 2 Oct 3 Oct 30	Opp Oak Pit @ NYG Den @ Dal @ Jax Phi @ SD @ Mia Was @ Hou Jax Ind Hou @ KC @ Ind nessee Tit: Opp @ Jax Bal Den @ Cle @ Pit Hou Ind	W/L	4 5 5 6 5 2 4 6 5 5 7 2 4 4 8 5 7 77 No 7 3 4 6 6 7 7 7 7 8 8 7 7 7 7 7 7 8 7 7 8 7 7 7 8 7 7 7 8 8 7 7 7 8 7 8 7 7 8 7 8 7 8 7 8 7 8 7 8 8 7 8 7 8 8 7 8 7 8 8 7 8 8 7 8 7 8 8 7 8 7 8 8 7 8 7 8 7 8 7 8 7 8 7 8 7 8 7 8 7 8 7 8 7 8 7 7 8 7 8 7 8 7 8 7 8 7 7 8 7 8 7 7 8 7 8 7	200 244 214 214 245 174 98 192 279 209 169 328 72 165 150 352 211 3,302 Yds 291 119 176 237 169 319 330	50.0 48.8 42.8 40.8 49.0 48.0 46.5 41.8 33.8 46.9 36.0 41.3 37.5 44.0 42.2 42.9 Avg 41.6 39.7 44.0 39.7 44.0 39.5 42.3 45.6 41.3	44.5 42.2 36.6 31.5 34.6 50.0 44.0 44.2 37.8 31.4 43.6 36.0 41.3 34.5 37.0 42.2 39.1 Net 34.3 38.3 32.3 36.5 42.3 34.1	0 0 1 1 1 0 0 0 0 0 0 0 0 0 0 0 0 0 0 0	2 1 1 0 2 1 0 4 2 2 2 2 0 0 0 2 3 3 2 2 4 4 2 2 2 2 2 0 2 2 1 0 2 2 1 2 2 2 2 2 2 2	60 57 55 60 45 51 68 63 52 51 56 40 46 48 58 48 68 68	0 0 0 0 0 0 0 0 0 0 0 0 0 0 0 0 0 0 0	Date Sept 7 Sept 14 Sept 21 Sept 21 Sept 22 Oct 12 Oct 19 Oct 26 Nov 9 Nov 17 Nov 23 Nov 30 Dec 7 Dec 14 Dec 18 Dec 28 Totals Zo15 Ten Date Sept 13 Sept 20 Sept 27 Oct 11 Oct 18 Oct 25 Nov 1 Nov 8	Opp @ KC Dal @ Cin @ Ind Cle Jax @ Was Hou @ Bal Pit @ Phi @ Hou NYG NYJ @ Jax Ind messee Tit Opp @ TB @ Cle Ind Buf Mia Atl @ Hou @ NO	W/L W L L U U L L L L L L L L L L L L L L	6 5 4 6 4 5 5 6 8 4 6 5 7 88 No 4 6 3 7 7 5	304 225 141 265 188 249 196 310 414 141 294 226 284 295 203 383 4,118 Yds 189 298 212 251 125 305 349 253	50.7 45.0 35.3 44.2 47.0 49.8 39.2 51.7 51.8 35.3 49.0 45.2 47.3 49.2 40.6 54.7 46.8 47.3 49.7 42.4 41.8 41.8 41.7 43.6 49.9 50.6	42.8 38.0 25.3 41.8 39.8 39.0 48.7 48.3 31.8 40.7 41.2 39.2 45.3 34.4 46.1 40.8 Net 43.0 24.0 42.4 31.8 39.8 39.0 48.7 41.2 49.7 41.2 49.3 49.4 40.7 41.2 40.7 41.2 40.7 41.2 40.7 41.2 40.7 41.2 40.7 41.2 40.7 40.8 40.7 40.8 40.7 40.8 40.7 40.8 40.7 40.8 40.8 40.7 40.8 4	0 1 2 0 0 0 2 0 0 0 0 0 0 0 0 0 0 0 0 0	3 1 0 2 1 1 3 2 2 2 2 2 2 2 2 2 1 3 3 2 2 2 2	63 54 45 55 54 69 44 62 58 51 57 58 55 56 51 79 79 Lg 57 55 49 58 61 54 60 56	0 0 0 0 1 1 0 0 0 0 0 0 0 0 0 0 0 0 0 0
Date Sept 12 Sept 19 Sept 26 Oct 3 Oct 10 Oct 18 Oct 24 Oct 31 Nov 14 Nov 21 Nov 28 Dec 5 Dec 9 Dec 19 Dec 26 Jan 2 Totals 2011 Ten Date Sept 11 Sept 18 Sept 25 Oct 2 Oct 2 Oct 30 Nov 6	Opp Oak Pit @ NYG Den @ Dal @ Jax Phi @ SD @ Mia Was @ Hou Jax Ind Hou @ KC @ Ind messee Tit: Opp @ Jax Bal Den @ Cle @ Pit Hou Ind Cin	W/L	4 5 5 6 5 2 4 6 5 5 7 2 4 4 8 5 7 7 7 7 7 8 7 7 8 7 7 7 7 7 7 7 8 7	200 244 214 245 174 98 192 279 209 169 328 72 165 150 352 211 3,302 Yds 291 119 176 237 169 319 330 320	50.0 48.8 42.8 40.0 48.0 46.5 41.3 33.8 46.9 36.0 41.3 37.5 44.0 39.7 44.0 39.5 42.2 42.9	44.5 42.2 36.6 31.5 34.6 50.0 44.0 44.2 37.8 31.4 43.6 36.0 41.3 34.5 37.0 42.2 39.1 Net 34.3 38.3 32.3 36.5 42.3 42.7 34.1 41.6	0 0 1 1 0 0 0 0 0 0 0 0 0 0 0 0 0 0 0 0	2 1 1 0 2 1 0 4 2 2 2 2 0 0 0 2 3 3 2 2 24	60 57 55 60 45 51 68 63 52 51 56 40 46 48 68 68 68 68 Lg 48 55 62 64 44 44 55 55 55 62	0 0 0 0 0 0 0 0 0 0 0 0 0 0 0 0 0 0 0	Date Sept 7 Sept 14 Sept 21 Sept 28 Oct 5 Oct 12 Oct 19 Oct 26 Nov 9 Nov 17 Nov 23 Nov 30 Dec 7 Dec 14 Dec 18 Dec 28 Totals 2015 Ten Date Sept 13 Sept 20 Sept 27 Oct 11 Oct 18 Oct 25 Nov 1 Nov 8 Nov 15	Opp @ KC Dal @ Cin @ Ind Cle Jax @ Was Hou @ Bal Pit @ Hou NYG NYJ @ Jax Ind messee Tit Opp @ TB @ Cle Ind Buf Mia Atl @ Hou @ NO Car	W/L W L L L U U L L L L L L L L L L L L L	6 5 4 6 4 5 5 6 6 5 7 88 No 4 6 5 6 3 7 7 5 6	304 225 141 265 188 249 196 310 414 141 294 226 284 295 203 383 4,118 Yds 189 298 212 251 125 305 349 253 253	50.7 45.0 35.3 44.2 47.0 49.8 39.2 51.7 51.8 35.3 49.0 45.2 47.3 49.2 40.6 54.7 46.8 Avg 47.3 49.7 42.4 41.8 41.7 43.6 49.9 50.6 51.8	42.8 38.0 25.3 41.8 39.8 39.0 48.7 48.8 31.8 40.7 41.2 39.2 45.3 34.4 46.1 40.8 Net 43.0 24.0 42.4 31.8 39.7 41.9 45.9 46.4 39.6	0 1 2 0 0 0 2 0 0 0 0 0 0 0 0 0 0 0 0 0	3 1 0 2 1 1 3 2 2 2 0 2 2 2 1 3 1 3 28 In 20 1 1 2 3 2 5 3 2 0 0	63 54 45 55 54 69 44 62 58 51 57 58 55 56 51 79 79 Lg 57 55 49 58 61 54 60 56 56	0 0 0 0 1 1 0 0 0 0 0 0 0 0 0 0 0 0 0 0
Date Sept 12 Sept 19 Sept 26 Oct 3 Oct 10 Oct 18 Oct 24 Oct 31 Nov 14 Nov 21 Nov 28 Dec 5 Dec 9 Dec 19 Dec 26 Jan 2 Totals 2011 Ten Date Sept 11 Sept 18 Sept 25 Oct 2 Oct 2 Oct 3 Oct 30	Opp Oak Pit @ NYG Den @ Dal @ Jax Phi @ SD @ Mia Was @ Hou Jax Ind Hou @ KC @ Ind nessee Tit: Opp @ Jax Bal Den @ Cle @ Pit Hou Ind	W/L	4 5 5 6 5 2 4 6 5 5 7 2 4 4 8 5 7 77 No 7 3 4 6 6 7 7 7 7 8 8 7 7 7 7 7 7 8 7 7 8 7 7 7 8 7 7 7 8 8 7 7 7 8 7 8 7 7 8 7 8 7 8 7 8 7 8 7 8 8 7 8 7 8 8 7 8 7 8 8 7 8 8 7 8 7 8 8 7 8 7 8 8 7 8 7 8 7 8 7 8 7 8 7 8 7 8 7 8 7 8 7 8 7 8 7 7 8 7 8 7 8 7 8 7 8 7 7 8 7 8 7 7 8 7 8 7	200 244 214 214 245 174 98 192 279 209 169 328 72 165 150 352 211 3,302 Yds 291 119 176 237 169 319 330	50.0 48.8 42.8 40.8 49.0 48.0 46.5 41.8 33.8 46.9 36.0 41.3 37.5 44.0 42.2 42.9 Avg 41.6 39.7 44.0 39.7 44.0 39.5 42.3 45.6 41.3	44.5 42.2 36.6 31.5 34.6 50.0 44.0 44.2 37.8 31.4 43.6 36.0 41.3 34.5 37.0 42.2 39.1 Net 34.3 38.3 32.3 36.5 42.3 34.1	0 0 1 1 1 0 0 0 0 0 0 0 0 0 0 0 0 0 0 0	2 1 1 0 2 1 0 4 2 2 2 2 0 0 0 2 3 3 2 2 4 4 2 2 2 2 2 0 2 2 1 0 2 2 1 2 2 2 2 2 2 2	60 57 55 60 45 51 68 63 52 51 56 40 46 48 58 48 68 68	0 0 0 0 0 0 0 0 0 0 0 0 0 0 0 0 0 0 0	Date Sept 7 Sept 14 Sept 21 Sept 28 Cot 5 Oct 12 Oct 19 Oct 26 Nov 9 Nov 17 Nov 23 Nov 30 Dec 7 Dec 14 Dec 18 Dec 28 Totals 2015 Teni Date Sept 13 Sept 27 Oct 11 Oct 18 Oct 25 Nov 1 Nov 8 Nov 15 Nov 19	Opp @ KC Dal @ Cin @ Ind Cle Jax @ Was Hou @ Bal Pit @ Phi @ Hou NYG NYJ @ Jax Ind Dopp @ TB @ Cle Ind Buf Mia Atl @ Hou @ NO Car @ Jax	W/L W L L U U L L L L L L L L L L L L L L	6 5 4 6 4 5 5 6 8 4 6 5 7 88 No 4 6 3 7 7 5	304 225 141 265 188 249 196 310 414 141 294 226 284 295 203 383 4,118 Yds 189 298 212 251 125 305 349 253 259 226	50.7 45.0 35.3 44.2 47.0 49.8 39.2 51.7 51.8 35.3 49.0 45.2 47.3 49.2 40.6 54.7 46.8 Avg 47.3 49.7 42.4 41.8 41.7 43.6 49.9 50.6 51.8 45.2	42.8 38.0 25.3 41.8 39.8 39.0 48.7 48.8 31.8 40.7 41.2 39.2 45.3 34.4 46.1 40.8 Net 43.0 24.0 42.4 31.8 39.7 41.9 45.9 46.4 39.6 30.0	0 1 2 0 0 0 2 0 0 0 0 0 0 0 0 0 0 0 0 0	3 1 0 2 1 1 3 2 2 2 2 2 2 2 2 2 1 3 3 2 2 2 2	63 54 45 55 54 69 44 62 58 51 57 58 55 56 51 79 79 Lg 57 58 61 54 60 56 656 56	0 0 0 0 1 1 0 0 0 0 0 0 0 0 0 0 0 0 0 0
Date Sept 12 Sept 19 Sept 26 Oct 3 Oct 10 Oct 18 Oct 24 Oct 31 Nov 14 Nov 21 Nov 28 Dec 5 Dec 9 Dec 19 Dec 26 Jan 2 Totals 2011 Ten Date Sept 11 Sept 18 Sept 25 Oct 2 Oct 9 Oct 23 Oct 30 Nov 6 Nov 13 Nov 20 Nov 27	Opp Oak Pit @ NYG Den @ Dal @ Jax Phi @ SD @ Mia Was @ Hou Jax Ind Hou @ KC @ Ind Opp @ Jax Bal Den @ Cle @ Pit Hou Ind Cin @ Car @ Atl TB	W/L	4 5 5 6 5 2 4 6 5 5 7 2 4 4 8 8 5 7 7 8 7 8 7 8 7 8 7 8 7 8 7 8 7 8	200 244 214 245 174 98 192 279 209 169 328 72 165 150 352 211 3,302 Yds 291 119 176 237 169 319 330 320 221 225 88	50.0 48.8 42.8 40.8 49.0 48.0 46.5 41.8 33.8 46.9 36.0 41.3 37.5 44.0 42.2 42.9 Avg 41.6 39.7 44.0 39.7 44.0 39.5 42.3 45.6 41.3 45.7 44.0 29.3	44.5 42.2 36.6 31.5 34.6 50.0 44.0 44.2 37.8 31.4 43.6 36.0 41.3 34.5 37.0 42.2 39.1 Net 34.3 38.3 32.3 36.5 42.7 34.1 41.6 38.2 39.6 29.3	0 0 1 1 1 0 0 0 0 0 0 1 0 0 0 0 0 0 0 0	2 1 1 0 2 1 1 0 4 2 2 2 2 0 0 0 2 3 3 2 2 4 4 2 2 2 2 0 2 1 1 2 2 1 2 2 1 2 2 2 2 2 2	60 57 55 60 45 51 68 63 52 51 56 40 46 58 48 68 68 68	0 0 0 0 0 0 0 0 0 0 0 0 0 0 0 0 0 0 0	Date Sept 7 Sept 14 Sept 21 Sept 28 Oct 5 Oct 12 Oct 19 Oct 26 Nov 9 Nov 17 Nov 23 Nov 30 Dec 7 Dec 14 Dec 18 Dec 28 Totals 2015 Ten Date Sept 13 Sept 20 Sept 27 Oct 11 Oct 18 Oct 25 Nov 1 Nov 8 Nov 15	Opp @ KC Dal @ Cin @ Ind Cle Jax @ Was Hou @ Bal Pit @ Hou NYG NYJ @ Jax Ind messee Tit Opp @ TB @ Cle Ind Buf Mia Atl @ Hou @ NO Car	W/L W L L L L L L L L L L L L L L L L L	6 5 4 6 4 5 5 6 6 5 7 88 No 4 6 5 6 6 3 7 7 5 5 5 5 5 5 5 5 5 5 5 5 5 5 5 5 5	304 225 141 265 188 249 196 310 414 141 294 226 284 295 203 383 4,118 Yds 189 298 212 251 125 305 349 253 253	50.7 45.0 35.3 44.2 47.0 49.8 39.2 51.7 51.8 35.3 49.0 45.2 47.3 49.2 40.6 54.7 46.8 Avg 47.3 49.7 42.4 41.8 41.7 43.6 49.9 50.6 51.8	42.8 38.0 25.3 41.8 39.8 39.0 48.7 48.8 31.8 40.7 41.2 39.2 45.3 34.4 46.1 40.8 Net 43.0 24.0 42.4 31.8 39.7 41.9 45.9 46.4 39.6	0 1 2 0 0 0 2 0 0 0 0 0 0 0 0 0 0 0 0 7 7 7 7	3 1 0 2 1 1 3 2 2 2 2 2 2 2 2 2 1 3 3 2 8 8 8 8 8 8 8 8 8 8 8 9 8 8 8 8 8 8 8	63 54 45 55 54 69 44 62 58 51 57 58 55 56 51 79 79 Lg 57 55 49 58 61 54 60 56 56	0 0 0 0 1 1 0 0 0 0 0 0 0 0 0 0 0 0 0 0
Date Sept 12 Sept 19 Sept 26 Oct 3 Oct 10 Oct 18 Oct 24 Oct 31 Nov 14 Nov 21 Nov 28 Dec 5 Dec 9 Dec 19 Dec 26 Jan 2 Totals 2011 Ten Date Sept 11 Sept 18 Sept 25 Oct 2 Oct 30 Nov 6 Nov 13 Nov 20 Nov 27 Dec 4	Opp Oak Pit @ NYG Den @ Dal @ Jax Phi @ SD @ Mia Was @ Hou Jax Ind Hou @ KC @ Ind Opp @ Jax Bal Den @ Cle @ Pit Hou Ind Cin @ Car @ Atl TB @ Buf	W/L	4 5 5 6 5 2 4 6 5 5 7 2 4 4 8 5 7 7 7 7 8 7 7 8 8 7 8 7 8 7 8 7 8 7	200 244 214 214 245 174 98 192 279 209 169 328 72 165 150 352 211 3,302 Yds 291 119 176 237 169 319 330 320 221 225 88 239	50.0 48.8 42.8 40.8 49.0 48.0 46.5 41.8 33.8 46.9 36.0 41.3 37.5 44.0 42.2 42.9 Avg 41.6 39.7 44.0 39.7 44.0 39.5 42.3 45.6 41.3 45.7 44.2 45.0 29.3 47.8	44.5 42.2 36.6 31.5 34.6 50.0 44.0 44.2 37.8 31.4 43.6 36.0 41.3 34.5 37.0 42.2 39.1 Net 34.3 38.3 32.3 36.3 42.7 34.1 41.6 38.2 39.3 45.8	0 0 1 1 1 0 0 0 0 0 0 0 0 0 0 0 0 0 0 0	2 1 1 0 2 1 0 4 2 2 2 2 0 0 0 2 3 3 2 2 4 4 2 2 2 2 0 0 2 1 1 0 2 1 1 2 1 2 1 2 1 2	60 57 55 60 45 51 68 63 52 51 56 40 46 48 58 48 68 68 68 68 64 44 55 62 64 44 54 55 54 48 57 57	0 0 0 0 0 0 0 0 0 0 0 0 0 0 0 0 0 0 0	Date Sept 7 Sept 14 Sept 21 Sept 28 Oct 5 Oct 12 Oct 19 Oct 26 Nov 9 Nov 17 Nov 23 Nov 30 Dec 7 Dec 14 Dec 18 Dec 28 Totals Z015 Ten Date Sept 13 Sept 20 Sept 27 Oct 11 Oct 18 Oct 25 Nov 1 Nov 8 Nov 15 Nov 19 Nov 29 Dec 6 Dec 13	Opp @ KC Dal @ Cin @ Ind Cle Jax @ Was Hou @ Bal Pit @ Phi @ Hou NYG NYJ @ Jax Ind nessee Tit Opp @ TB @ Cle Ind Buf Mia Atl @ Hou @ NO Car @ Jax Oak Jax @ NYJ	W/L W L L U U L L L L L L L L L L L L L L	6 5 4 6 4 5 5 6 8 8 4 6 5 7 88 8 8 8 9 9 9 9 9 9 9 9 9 9 9 9 9 9	304 225 141 265 188 249 196 310 414 141 294 226 284 295 203 383 4,118 Yds 298 212 251 125 305 349 253 259 226 287 133 289	50.7 45.0 35.3 44.2 47.0 49.8 39.2 51.7 51.8 35.3 49.0 45.2 47.3 49.2 40.6 54.7 46.8 47.3 49.7 42.4 41.8 41.7 43.6 49.9 50.6 51.8 45.2 47.3 49.9 50.6 51.8 45.2 47.3 49.9 50.6 51.8 45.2 47.3 49.9 40.6 51.8 40.9 40.9 40.9 40.9 40.9 40.9 40.9 40.9	42.8 38.0 25.3 41.8 34.8 39.8 39.0 48.7 48.8 31.8 40.7 41.2 39.2 45.3 34.4 46.1 40.8 Net 43.0 24.0 42.4 31.8 39.7 41.9 46.4 39.6 30.0 39.7 38.3 42.8	0 1 2 0 0 0 2 0 0 0 0 0 0 0 0 0 0 0 0 0	3 1 0 2 1 1 3 2 2 2 2 2 2 2 2 2 2 2 3 3 2 8 8 8 8 8	63 54 45 55 54 69 44 62 58 51 57 58 55 56 51 79 79 Lg 57 55 49 58 61 54 60 56 56 56 56 56 56 56 56 56 56 56 56 56	0 0 0 0 1 1 0 0 0 0 0 0 0 0 0 0 0 0 0 0
Date Sept 12 Sept 19 Sept 26 Oct 3 Oct 10 Oct 18 Oct 24 Oct 31 Nov 14 Nov 21 Nov 28 Dec 5 Dec 9 Dec 19 Dec 26 Jan 2 Totals 2011 Ten Date Sept 11 Sept 18 Sept 25 Oct 2 Oct 2 Oct 30 Nov 6 Nov 13 Nov 27 Dec 4 Dec 11	Opp Oak Pit @ NYG Den @ Dal @ Jax Phi @ SD @ Mia Was @ Hou Jax Ind Hou @ KC @ Ind nessee Tit: Opp @ Jax Bal Den @ Cle @ Pit Hou Ind Cin @ Car @ Atl TB @ Buf NO	W/L	4 5 5 6 5 2 4 6 5 5 7 2 4 4 8 8 5 7 7 7 7 8 7 8 7 8 8 7 8 7 8 7 8 8 7 8 7 8 8 7 8 7 8 7 8 7 8 8 7 8 7 8 8 7 7 8 7 8 7 8 7 8 7 8 7 7 8 8 7 8 7 8 7 8 7 8 8 7 8 7 8 8 7 8 7 8 8 5 8 5	200 244 214 245 174 98 192 279 209 169 328 72 165 150 351 3,302 Yds 291 119 176 237 169 319 330 320 221 225 88 239 226	50.0 48.8 42.8 40.8 34.8 49.0 48.0 46.5 41.8 33.8 46.9 36.0 41.3 37.5 44.0 42.2 42.9 Avg 41.6 39.7 44.0 39.5 42.3 45.6 41.3 45.7 44.2 45.0 29.3 47.8 45.2	44.5 42.2 36.6 31.5 34.6 50.0 44.0 44.2 37.8 31.4 43.6 36.0 41.3 34.5 37.0 42.2 39.1 Net 34.3 38.3 32.3 36.5 42.3 34.6 41.6 38.2 39.3 45.8 37.6	0 0 1 1 0 0 0 0 0 0 0 0 0 0 0 0 0 0 0 0	2 1 1 0 2 1 1 0 0 4 4 2 2 2 2 0 0 0 2 2 3 3 2 2 2 4 2 2 0 0 2 2 1 1 1 0 0 3 3 4 4 1 1	60 57 55 60 45 51 68 63 52 51 56 40 46 48 68 68 68 68 68 64 44 44 55 62 64 44 45 48 55 62 64 44 55 63 63 63 63 63 63 63 63 63 63 63 63 63	0 0 0 0 0 0 0 0 0 0 0 0 0 0 0 0 0 0 0	Date Sept 7 Sept 14 Sept 21 Sept 22 Oct 19 Oct 12 Oct 19 Oct 26 Nov 9 Nov 17 Nov 23 Nov 30 Dec 7 Dec 14 Dec 18 Dec 28 Totals Z015 Ten Date Sept 13 Sept 20 Sept 27 Oct 11 Oct 18 Oct 25 Nov 1 Nov 8 Nov 15 Nov 19 Nov 29 Dec 6 Dec 13 Dec 20	Opp @ KC Dal @ Cin @ Ind Cle Jax @ Was Hou @ Bal Pit @ Phi @ Hou NYG NYJ @ Jax Ind messee Tit Opp @ TB @ Cle Ind Buf Mia Atl @ Hou @ NO Car @ Jax Oak Jax Oak Jax @ NYJ @ NE	W/L W L L L L L L L L L L L L L L L L L	6 5 4 6 4 5 5 6 6 5 7 88 8 8 9 9 9 9 9 9 9 9 9 9 9 9 9 9 9	304 225 141 265 188 249 196 310 414 141 294 226 284 295 203 383 4,118 Yds 298 212 251 125 305 349 253 259 226 286 287 298 212 251 125 305 349 251 251 251 251 251 251 251 251 251 251	50.7 45.0 35.3 44.2 47.0 49.8 39.2 51.7 51.8 35.3 49.0 45.2 47.3 49.2 40.6 54.7 46.8 41.8 41.8 41.7 43.6 49.9 50.6 51.8 45.2 47.3 49.9 50.6 51.8 45.2 47.3 49.9 45.2 47.4 41.8 41.6 41.6 41.6 41.6 41.6 41.6 41.6 41.6	42.8 38.0 25.3 41.8 34.8 39.8 39.0 48.7 48.2 39.2 45.3 34.4 46.1 40.8 Net 43.0 24.0 42.4 31.8 39.7 41.9 45.9 46.4 39.6 30.0 39.7 38.3 42.8 47.2	0 1 2 0 0 0 2 0 0 0 0 0 0 0 0 0 0 0 0 0	3 1 0 2 1 1 3 2 2 2 0 2 2 2 1 3 1 3 28 In 20 1 1 2 3 2 5 3 2 0 2 1 1 1 1 1	63 54 45 55 54 69 44 62 58 51 57 58 55 56 51 79 79 Lg 57 55 49 58 61 54 60 56 56 56 56 56 56 56 56 56 56 56 56 56	0 0 0 0 1 1 0 0 0 0 0 0 0 0 0 0 0 0 0 0
Date Sept 12 Sept 19 Sept 26 Oct 3 Oct 10 Oct 18 Oct 24 Oct 31 Nov 14 Nov 21 Nov 28 Dec 5 Dec 9 Dec 19 Dec 26 Jan 2 Totals 2011 Ten Date Sept 11 Sept 18 Sept 25 Oct 2 Oct 30 Nov 6 Nov 13 Nov 20 Nov 27 Dec 4	Opp Oak Pit @ NYG Den @ Dal @ Jax Phi @ SD @ Mia Was @ Hou Jax Ind Hou @ KC @ Ind Opp @ Jax Bal Den @ Cle @ Pit Hou Ind Cin @ Car @ Atl TB @ Buf	W/L	4 5 5 6 5 2 4 6 5 5 7 2 4 4 8 5 7 7 7 7 8 7 7 8 8 7 8 7 8 7 8 7 8 7	200 244 214 214 245 174 98 192 279 209 169 328 72 165 150 352 211 3,302 Yds 291 119 176 237 169 319 330 320 221 225 88 239	50.0 48.8 42.8 40.8 49.0 48.0 46.5 41.8 33.8 46.9 36.0 41.3 37.5 44.0 42.2 42.9 Avg 41.6 39.7 44.0 39.7 44.0 39.5 42.3 45.6 41.3 45.7 44.2 45.0 29.3 47.8	44.5 42.2 36.6 31.5 34.6 50.0 44.0 44.2 37.8 31.4 43.6 36.0 41.3 34.5 37.0 42.2 39.1 Net 34.3 38.3 32.3 36.3 42.7 34.1 41.6 38.2 39.3 45.8	0 0 1 1 1 0 0 0 0 0 0 0 0 0 0 0 0 0 0 0	2 1 1 0 2 1 0 4 2 2 2 2 0 0 0 2 3 3 2 2 4 4 2 2 2 2 0 0 2 1 1 0 2 1 1 2 1 2 1 2 1 2	60 57 55 60 45 51 68 63 52 51 56 40 46 48 58 48 68 68 68 68 64 44 55 62 64 44 54 55 54 48 57 57	0 0 0 0 0 0 0 0 0 0 0 0 0 0 0 0 0 0 0	Date Sept 7 Sept 14 Sept 21 Sept 28 Oct 5 Oct 12 Oct 19 Oct 26 Nov 9 Nov 17 Nov 23 Nov 30 Dec 7 Dec 14 Dec 18 Dec 28 Totals Z015 Ten Date Sept 13 Sept 20 Sept 27 Oct 11 Oct 18 Oct 25 Nov 1 Nov 8 Nov 15 Nov 19 Nov 29 Dec 6 Dec 13	Opp @ KC Dal @ Cin @ Ind Cle Jax @ Was Hou @ Bal Pit @ Phi @ Hou NYG NYJ @ Jax Ind nessee Tit Opp @ TB @ Cle Ind Buf Mia Atl @ Hou @ NO Car @ Jax Oak Jax @ NYJ	W/L W L L U U L L L L L L L L L L L L L L	6 5 4 6 4 5 5 6 8 8 4 6 5 7 88 8 8 8 9 9 9 9 9 9 9 9 9 9 9 9 9 9	304 225 141 265 188 249 196 310 414 141 294 226 284 295 203 383 4,118 Yds 298 212 251 125 305 349 253 259 226 287 133 289	50.7 45.0 35.3 44.2 47.0 49.8 39.2 51.7 51.8 35.3 49.0 45.2 47.3 49.2 40.6 54.7 46.8 47.3 49.7 42.4 41.8 41.7 43.6 49.9 50.6 51.8 45.2 47.3 49.9 50.6 51.8 45.2 47.3 49.9 50.6 51.8 45.2 47.3 49.9 40.6 51.8 40.9 40.9 40.9 40.9 40.9 40.9 40.9 40.9	42.8 38.0 25.3 41.8 34.8 39.8 39.0 48.7 48.8 31.8 40.7 41.2 39.2 45.3 34.4 46.1 40.8 Net 43.0 24.0 42.4 31.8 39.7 41.9 46.4 39.6 30.0 39.7 38.3 42.8	0 1 2 0 0 0 2 0 0 0 0 0 0 0 0 0 0 0 0 0	3 1 0 2 1 1 3 2 2 2 2 2 2 2 2 2 2 2 3 3 2 8 8 8 8 8	63 54 45 55 54 69 44 62 58 51 57 58 55 56 51 79 79 Lg 57 55 49 58 61 54 60 56 56 56 56 56 56 56 56 56 56 56 56 56	0 0 0 0 1 1 0 0 0 0 0 0 0 0 0 0 0 0 0 0
Date Sept 12 Sept 19 Sept 26 Cot 3 Oct 10 Oct 18 Oct 24 Oct 31 Nov 14 Nov 21 Nov 28 Dec 5 Dec 9 Dec 19 Dec 26 Jan 2 Totals 2011 Ten Date Sept 11 Sept 18 Sept 25 Oct 2 Oct 9 Oct 23 Oct 30 Nov 6 Nov 13 Nov 20 Nov 27 Dec 4 Dec 18 Dec 24 Jan 1	Opp Oak Pit @ NYG Den @ Dal @ Jax Phi @ SD @ Mia Was @ Hou Jax Ind Hou @ KC @ Ind Opp @ Jax Bal Den @ Cle @ Pit Hou Ind Cin @ Car @ Att TB @ Buf NO @ Ind	W/L	4 5 5 6 5 2 4 6 5 5 7 2 4 4 8 8 5 7 7 8 7 8 7 8 7 8 7 8 7 8 7 8 7 8	200 244 214 245 174 98 192 279 209 169 328 72 165 150 352 211 3,302 Yds 291 119 176 237 169 319 330 320 221 225 88 239 226 329 172 286	50.0 48.8 42.8 40.8 49.0 48.0 46.5 41.8 33.8 46.9 36.0 41.3 47.0 42.2 42.9 41.6 39.7 44.0 39.7 44.0 39.7 44.0 42.2 42.9 41.6 39.7 44.0 42.2 42.9 41.6 41.3 45.6 41.3 45.7 44.0 42.3 45.0 47.7	44.5 42.2 36.6 31.5 34.6 50.0 44.0 44.2 37.8 31.4 43.6 36.0 41.3 34.5 37.0 42.2 39.1 Net 34.3 38.3 32.3 36.5 42.3 42.7 34.1 41.6 38.2 39.6 29.3 45.8 37.6 45.0 41.8 45.8	0 0 1 1 1 0 0 0 0 0 0 0 0 1 0 0 0 0 0 4 4 7 1 0 0 0 0 0 0 0 1 0 0 0 0 0 0 0 0 0 0	2 1 1 0 2 1 0 4 2 2 2 0 0 2 2 3 2 2 4 In 20 2 2 1 1 0 3 4 1 3 3 4 1 3 3 4	60 57 55 60 45 51 68 63 52 51 56 40 46 58 48 55 62 64 44 55 54 48 55 54 48 55 54 49 55 51 56 51 56 58 58 58 58 58 58 58 58 58 58 58 58 58	0 0 0 0 0 0 0 0 0 0 0 0 0 0 0 0 0 0 0	Date Sept 7 Sept 14 Sept 21 Sept 22 Oct 19 Oct 12 Oct 19 Oct 26 Nov 9 Nov 17 Nov 23 Nov 30 Dec 7 Dec 14 Dec 18 Dec 28 Totals 2015 Ten Date Sept 13 Sept 20 Sept 27 Oct 11 Oct 18 Oct 25 Nov 1 Nov 8 Nov 15 Nov 19 Nov 29 Dec 6 Dec 13 Dec 20 Dec 27	Opp @ KC Dal @ Cin @ Ind Cle Jax @ Was Hou @ Bal Pit @ Hou NYG NYJ @ Jax Ind messee Tit Opp @ TB @ Cle Ind Buf Mia Atl @ Hou @ NO Car @ Jax Oak Jax Oak Jax Oak Hou Hou Hou Hou	W/L W L L L L L L L L L L L L L L L L L	6 5 4 6 4 5 5 6 6 5 7 88 8 8 8 9	304 225 141 265 188 249 196 310 414 141 294 226 284 295 203 383 4,118 Yds 189 298 212 251 125 305 349 253 259 226 287 133 289 272 427	50.7 45.0 35.3 44.2 47.0 49.8 39.2 51.7 51.8 35.3 49.0 45.2 47.3 49.2 40.6 54.7 46.8 41.7 42.4 41.8 41.7 43.6 49.9 50.6 51.8 45.2 47.8 44.4 47.4	42.8 38.0 25.3 41.8 39.8 39.0 48.7 48.8 31.8 40.7 41.2 39.2 45.3 34.4 46.1 40.8 Net 43.0 24.0 42.4 31.8 39.7 41.9 45.9 46.4 39.6 30.0 39.7 38.3 42.8 47.2 43.3	0 1 2 0 0 0 2 0 0 0 0 0 0 0 0 0 0 0 0 0	3 1 0 2 1 1 3 2 2 2 0 2 2 2 1 3 1 3 28 In 20 1 1 2 3 2 2 1 1 1 7	63 54 45 55 54 69 44 62 58 51 57 58 55 56 79 79 Lg 57 55 49 58 61 54 60 56 60 51 55 61 60	0 0 0 0 1 1 0 0 0 0 0 0 0 0 0 0 0 0 0 0
Date Sept 12 Sept 19 Sept 26 Oct 3 Oct 10 Oct 18 Oct 24 Oct 31 Nov 14 Nov 28 Dec 5 Dec 9 Dec 19 Dec 26 Jan 2 Totals Z011 Ten Date Sept 11 Sept 18 Sept 25 Oct 2 Oct 3 Oct 30 Nov 6 Nov 13 Nov 20 Nov 27 Dec 11 Dec 18 Dec 18 Dec 24	Opp Oak Pit @ NYG Den @ Dal @ Jax Phi @ SD @ Mia Was @ Hou Jax Ind Hou @ KC @ Ind Den @ Jax Bal Den @ Cle @ Pit Hou Ind Cin @ Car @ Atl TB @ Buf NO @ Ind Jax	W/L	4 5 5 6 5 2 4 6 5 5 7 2 4 4 8 8 5 7 7 7 8 8 7 7 8 7 8 7 8 7 8 7 8 7	200 244 214 245 174 98 192 279 209 169 328 72 165 150 352 211 3,302 Yds 291 119 330 320 221 225 88 239 226 329 172	50.0 48.8 42.8 40.8 34.8 49.0 48.0 46.5 41.8 33.8 46.9 36.0 41.3 37.5 44.0 42.2 42.9 Avg 41.6 39.7 44.0 39.5 42.3 45.6 41.3 45.7 44.2 45.0 29.3 47.0 43.0	44.5 42.2 36.6 31.5 34.6 50.0 44.0 44.2 37.8 31.4 43.6 36.0 41.3 34.5 37.0 42.2 39.1 Net 34.3 38.3 36.5 42.3 42.7 34.1 41.6 38.2 39.6 29.3 45.8 37.6 45.0 41.8	0 0 1 1 1 0 0 0 0 0 0 0 0 0 0 0 0 0 0 0	2 1 1 0 2 1 1 0 4 2 2 2 2 0 0 0 2 3 2 2 2 4 2 2 2 1 1 0 2 2 1 1 2 2 1 2 1 2 2 1 2 2 1 2 1	60 57 55 60 45 51 68 63 52 51 56 40 46 48 68 68 68 68 68 68 55 62 64 44 55 54 48 55 54 48 55 54 55 54 55 56 57 57 57 57 57 57 57 57 57 57 57 57 57	0 0 0 0 0 0 0 0 0 0 0 0 0 0 0 0 0 0 0	Date Sept 7 Sept 14 Sept 27 Sept 14 Sept 28 Oct 5 Oct 12 Oct 19 Oct 26 Nov 9 Nov 17 Nov 23 Nov 30 Dec 7 Dec 14 Dec 18 Dec 28 Totals 2015 Tent Date Sept 13 Sept 20 Sept 27 Oct 11 Nov 8 Nov 15 Nov 19 Nov 29 Dec 6 Dec 13 Dec 20 Dec 27 Jan 3	Opp @ KC Dal @ Cin @ Ind Cle Jax @ Was Hou @ Bal Pit @ Hou NYG NYJ @ Jax Ind messee Tit Opp @ TB @ Cle Ind Buf Mia Atl @ Hou @ NO Car @ Jax Oak Jax Oak Jax Oak Hou Hou Hou Hou	W/L W L L U L L L L L L L L L L L L L L L	6 5 4 6 4 5 5 6 6 5 7 88 8 8 9 6 3 6 5 5 6 3 7 7 5 5 6 6 3 6 3 6 5 5 6 6 6 7 5 5 6 6 7 5 5 6 6 7 5 5 6 6 7 5 5 6 6 7 5 7 5	304 225 141 265 188 249 196 310 414 141 294 226 284 295 203 383 4,118 Yds 189 298 212 251 125 305 349 251 251 125 305 349 272 427 300	50.7 45.0 35.3 44.2 47.0 49.8 39.2 51.7 51.8 35.3 49.0 45.2 47.3 49.6 54.7 46.8 Avg 47.3 49.7 42.4 41.8 41.7 43.6 49.9 50.6 51.8 5	42.8 38.0 25.3 41.8 39.8 39.0 48.7 48.8 31.8 40.7 41.2 39.2 45.3 34.4 46.1 40.8 Net 43.0 24.0 42.4 31.8 39.7 41.9 45.9 46.4 39.6 30.0 39.7 38.3 42.8 47.2 43.3 47.0	0 1 2 0 0 0 2 0 0 0 0 0 0 0 0 0 0 0 0 0	3 1 0 2 1 1 3 2 2 0 2 2 2 1 3 1 3 28 In 20 1 1 2 3 2 5 3 2 0 2 1 1 1 7 2	63 54 45 55 54 69 44 62 58 51 57 58 55 56 51 79 79 Lg 57 55 49 58 61 54 60 56 56 56 60 51 55 61 60 51 55 61 60 52	0 0 0 0 0 0 0 0 0 0 0 0 0 0 0 0 0 0 0

						BR	ЭШ	KER	N'S	GAI	МЕ-В	Y-G	AME	E CC	DNT.
2016 Ten	nessee Tit	ans									2017 Ten	nessee Tit	ans		
Date	Opp	W/L	No	Yds	Avg	Net	TB	In 20	Lg	Blk	Date	Орр	W/L	No	Yds
Sept 11	Min	L	5	231	46.2	38.4	1	1	64	0	Sept 10	Oak	L	4	188
Sept 18	@ Det	W	3	142	47.3	39.7	0	1	54	0	Sept 17	@ Jax	W	3	125
Sept 25	Oak	L	6	311	51.8	45.5	0	3	62	0	Sept 24	Sea	W	6	341
Oct 2	@ Hou	L	5	257	51.4	30.6	1	1	71	0	Oct 1	@ Hou	L	5	246
Oct 9	@ Mia	W	5	175	35.0	17.8	0	3	51	0	Oct 8	@ Mia	L	10	549
Oct 16	Cle	W	5	225	45.0	43.8	0	3	52	0	Oct 16	Ind	W	1	44
Oct 23	Ind	L	4	188	47.0	42.5	0	3	62	0	Oct 22	@ Cle	W	4	208
Oct 27	Jax	W	4	155	38.8	38.8	0	2	44	0	Nov 5	Bal	W	5	256
Nov 6	@ SD	L	4	182	45.5	44.8	0	1	55	0	Nov 12	Cin	W	6	339
Nov 13	GB	W	4	166	41.5	38.0	0	0	46	0	Nov 16	@ Pit	L	3	142
Nov 20	@ Ind	L	5	219	43.8	37.4	1	1	57	0	Nov 26	@ Ind	W	3	139
Nov 27	@ Chi	W	4	177	44.3	43.3	0	2	47	0	Dec 3	Hou	W	4	199
Dec 11	Den	W	7	308	44.0	38.1	1	3	61	0	Dec 10	@ Ari	L	6	313
Dec 18	@ KC	W	4	142	35.5	34.8	0	0	38	0	Dec 17	@ SF	L	2	111
Dec 24	@ Jax	L	7	313	44.7	43.3	0	3	54	0	Dec 24	LAR	L	4	145
Jan 1	Hou	W	5	211	42.2	41.0	0	5	48	0	Dec 31	Jax	W	9	383
Totals		9-7	77	3,402	44.2	38.6	4	32	71	0	Totals		9-7	75	3,728

Date	Орр	W/L	No	Yds	Avg	Net	TB	In 20	Lg	Blk
Sept 10	Oak	L	4	188	47.0	40.8	1	2	53	0
Sept 17	@ Jax	W	3	125	41.7	40.3	0	0	42	0
Sept 24	Sea	W	6	341	56.8	48.2	1	2	66	0
Oct 1	@ Hou	L	5	246	49.2	48.4	0	1	54	0
Oct 8	@ Mia	L	10	549	54.9	50.2	0	4	71	0
Oct 16	Ind	W	1	44	44.0	44.0	0	1	44	0
Oct 22	@ Cle	W	4	208	52.0	43.8	1	2	58	0
Nov 5	Bal	W	5	256	51.2	46.8	0	3	56	0
Nov 12	Cin	W	6	339	56.5	42.2	2	1	74	0
Nov 16	@ Pit	L	3	142	47.3	39.7	0	0	54	0
Nov 26	@ Ind	W	3	139	46.3	46.3	0	1	58	0
Dec 3	Hou	W	4	199	49.8	42.5	0	2	59	0
Dec 10	@ Ari	L	6	313	52.2	46.7	0	2	58	0
Dec 17	@ SF	L	2	111	55.5	49.5	0	1	59	0
Dec 24	LAR	L	4	145	36.3	35.5	0	2	62	0
Dec 31	Jax	W	9	383	42.6	41.1	0	4	70	0
Totals		9-7	75	3,728	49.7	44.6	5	28	74	0
Playoffs										
Jan 6	@ KC	W	3	131	43.7	41.0	0	2	57	0
Jan 13	@ NE	L	7	316	45.1	41.3	0	2	62	0
Totals		1-1	10	447	44.7	41.2	0	4	62	0

			BRE	TT KER	N'S N	FL ST	ATISTIC	cs				
REGUL	_AR SEASON			P	UNTING							
Year	Team	GP	No.	Yds	Avg	Ret	Yds	ТВ	In	Lg	Blk	Net
2008	Denver	16	46	2,150	46.7	28	330	4	13	64	0	37.8
2009	Denver/Tennessee	16	64	2,910	45.5	27	249	10	27	67	0	38.5
2010	Tennessee	16	77	3,302	42.9	35	214	4	24	68	0	39.1
2011	Tennessee	16	86	3,747	43.6	36	221	7	31	64	0	39.4
2012	Tennessee	16	81	3,855	47.6	39	405	5	30	71	2	40.4
2013	Tennessee	16	78	3,386	43.4	35	210	2	32	63	1	39.7
2014	Tennessee	16	88	4,118	46.8	43	350	7	28	79	1	40.8
2015	Tennessee	16	88	4,175	47.4	47	605	1	34	61	0	40.3
2016	Tennessee	16	77	3,402	44.2	36	347	4	32	71	0	38.6
2017	Tennessee	16	75	3,728	49.7	40	286	5	28	74	0	44.6
NFL To	otals	160	760	34,773	45.8	366	3,217	49	279	79	4	40.0
PLAYO	FFS			P	UNTING							
Year	Team	GP	No.	Yds	Avg	Ret	Yds	TB	In	Lg	Blk	Net
2017	Tennessee	2	10	447	44.7	5	35	0	4	62	0	41.2
NFL To	otals	2	10	447	44.7	5	35	0	4	62	0	41.2

Single-Game Highs

Punts - 10 (Twice, last at Miami 10/8/17)

Yards - 549 at Miami (10/8/17)

Gross Avg. - 56.8 vs. Seattle (9/24/17)

Net Avg. - 50.2 at Miami (10/8/17)

Long Punt - 79 vs. Indianapolis (12/28/14)

In20 - 7 vs. Houston (12/27/15)

Playoff Single-Game Highs

Punts - 7 at New England (1/13/18)

Yards - 316 at New England (1/13/18)

Gross Avg. - 45.1 at New England (1/13/18)

Net Avg. - 41.3 at New England (1/13/18)

Long Punt - 62 at New England (1/13/18)

In20 - 2 (Twice, last at New England (1/13/18)

Additional Statistics

Rushing - 1 rush for 21 yards vs. Denver (9/25/11)



PRO: The Titans traded for defensive lineman David King at the end of the 2017 preseason to provide depth and flexibility on the defensive line. Following his four-year career at Oklahoma, King was originally drafted in the seventh round (239th overall) of the 2013 NFL Draft by the Philadelphia Eagles. King has also spent time with the Cincinnati Bengals, Seattle Seahawks and Kansas City Chiefs.

CAREER HIGHLIGHTS:

 In 2017, King appeared in a career-high seven contests and posted a career-high four tackles and a sack.

TITANS TIDBITS:

- During his sophomore season at Oklahoma, King's mother, Gladys King, passed away. Gladys raised King in a single-parent home. King credits his aunts, cousins, teammates and coaches at Oklahoma for helping him overcome this tragedy.
- Due to his hard work on the field and in the classroom, King earned scholarships dating back to middle school. He was granted a scholarship at Houston PREP, an institution with a mission to help underprivileged children get into private schools. "We had meetings every Saturday, we were involved in community service and I took summer classes. Going to [Houston PREP] helped tremendously and it opened many doors in my life," King said.

CAREER TRANSACTIONS:

- The Houston, Texas, native was selected by the Philadelphia Eagles in the seventh round (239th overall) of the 2013 NFL Draft.
- Waived by the Eagles on Aug. 30, 2013.
- Signed by the Cincinnati Bengals to the practice squad on Oct. 22, 2013.
- Signed by the Bengals on Jan. 6, 2014.
- Waived by the Bengals on Aug. 30, 2014.
- Signed by the Bengals to the practice squad on Aug. 31, 2014.
- Signed by the Seattle Seahawks to the active roster from the Bengals practice squad on Dec. 11, 2014.
- Waived by the Seahawks on Nov. 16, 2015.
- Claimed off waivers by the Kansas City Chiefs on Nov. 17, 2015.
- Waived by the Chiefs on Sept. 3, 2016.
- Signed by the Chiefs to the practice squad on Sept. 4, 2016.
- Signed by the Chiefs to the active roster off of their practice squad on Nov. 5, 2016.
- Waived by the Chiefs on Nov. 14, 2016.
- Signed by the Chiefs to the practice squad on Nov. 16, 2016.
- Signed by the Chiefs to the active roster off of their practice squad on Dec. 17, 2016.
- Waived by the Chiefs on Dec. 30, 2016.
- Signed by the Chiefs to the practice squad on Jan. 3, 2017.
- Signed by the Chiefs on Jan. 17, 2017.
- Traded from the Chiefs to the Titans on Sept. 1, 2017 in exchange for a conditional seventh round pick in the 2018 NFL Draft.

SEASON RECAPS:

2017 (7/0, 1/0 - Tennessee): Played in seven games as a reserve defensive end in his first season with the Titans and compiled four tackles, including a sack. Was inactive for nine contests. Saw action in one postseason contest and recorded two tackles. Was inactive for the other postseason game.

• At Jacksonville (9/17), made his Titans debut as a reserve on the

defensive front and collected a tackle.

- Against Seattle (9/24), played as a reserve at defensive tackle and notched a tackle.
- At Arizona (12/10), played as a reserve at defensive end and tallied a sack. Ended a Cardinals' drive by sacking Blaine Gabbert for a one-yard loss on third-and-four in the second stanza.
- At Kansas City (1/6), saw action as a reserve at defensive end and recorded two tackles.

2016 (2/0 - Kansas City): Spent the season with the Kansas City Chiefs as a member of the practice squad and active roster. Appeared in two games as a reserve defensive lineman but did not record a statistic.

2015 (5/0 - Seattle, Kansas City): Was a member of the Seahawks for the first nine contests of the season before being waived and claimed by the Kansas City Chiefs on Nov. 17. Appeared in four games for Seattle, recording three tackles, a half sack and two passes defensed. Was inactive for five games with the Seahawks. Appeared in one game for Kansas City on special teams and was inactive for the team's two postseason contests.

2014 (3/0, 1/0 - Cincinnati, Seattle): Spent training camp and preseason with the Cincinnati Bengals before being signed to the practice squad during roster cuts. Signed to the Seattle Seahawks active roster off of the Bengals practice squad on Dec. 11. Appeared in the final three contests of the regular season and posted one tackle and one sack for the Seahawks. Contributed as a reserve defensive lineman in his lone career postseason appearance against Carolina (1/10/15) and was inactive for Seattle's two following postseason contests including Super Bowl XLIX.

2013 (0/0 - Cincinnati): Originally drafted by the Philadelphia Eagles in the seventh round (239th overall) of the 2013 NFL Draft, but was waived during roster cuts. Signed by the Cincinnati Bengals to the practice squad on Oct. 22 where he remained for duration of the season.

COLLEGE:

- Appeared in 43 games with 21 starts for Oklahoma. Recorded 75 tackles, seven tackles for loss, 5.5 sacks and one fumble recovery over his fouryear career.
- As a senior (2012), started all 13 games with three starts at defensive tackle and 10 at defensive end. Notched 27 tackles and 2.5 sacks. Named All-Big 12 Second Team.
- As a junior (2011), appeared in 13 games and made five starts. Totaled 31 tackles, four tackles for loss, two sacks and one fumble recovery.
- As a sophomore (2010), saw action in 13 games with three starts at defensive end. Recorded 11 tackles, one tackle for loss and one sack. Also contributed at defensive tackle.
- As a freshman (2009), played in four games as a reserve on the defensive line and posted one tackle.
- Redshirted in 2008.
- Graduated with a degree in human relations from Oklahoma.

PERSONAL:

- Attended Strake Jesuit (Texas) High School where he was named the unanimous district Defensive MVP and elected to the All-Greater Houston team by the Houston Chronicle.
- Totaled 46 tackles, nine tackles for loss, 4.5 sacks and one interception as a senior. Also played basketball and participated in shotput in high school.
- Son of the late Gladys King.
- Has one half-sister, Anjetta.

- Follow King on Instagram and Twitter: @king_david1989.
 Born David Jamal Andrew King on Dec. 27, 1989 in Houston, Texas.

											D	AV	1	D	K	IN	G	'S	GAI	M	E-B	Y-	G/	AM	E													
2014 Sea	attle Sea	hawks	;																2016	Kan	sas City	Chie	fs															
Date	Орр	W/L	P/S	Tot S	Solo	Asst	Sk	- Yds	QBP	TFL	Int-	Yds ·	·TD	PD	FF	FR-	Yds	SpT	Date		Opp	W/L	P/S	Tot S	iolo A	sst	Sk	- Yds	QBP	TFL	Int -	Yds -	TD	PD	FF F	R-Y	ds S	SpT
Dec 14	SF	W	p	0	0	0	0.0	0.0	0	0	0	0	0	0	0	0	0	0	Nov 6	6	Jax	W E	ONP															
Dec 21	@ Ari	W	p	1	1	0	1.0	6.0	2	1	0	0	0	0	0	0	0	0	Nov 1	3	@ Car	W	p	0	0	0	0.0	0.0	0	0	0	0	0	0	0	0	0	0
Dec 28	StL	W	р	0	0	0	0.0	0.0	0	0	0	0	0	0	0	0	0	0	Dec 1	8	Ten	L	р	0	0	0	0.0	0.0	0	0	0	0	0	0	0	0	0	0
Totals		3-0	3/0	1	1	0	1.0	6.0	2	1	0	0	0	0	0	0	0	0	Total	S		2-1	2/0	0	0	0	0.0	0.0	0	0	0	0	0	0	0	0	0	0
Playoffs																																						
Date	Орр	W/L	P/S	Tot S	Solo	Asst	Sk	- Yds	QBP	TFL	Int -	Yds ·	·TD	PD	FF	FR-	Yds	SpT			nessee 1																	
Jan 10	Car	W	p	0	0	0	0.0	0.0	0	0	0	0	0	0	0	0	0	0	Date				P/S	Tot S	iolo A	sst	Sk	- Yds	QBP	TFL	Int -	Yds -	TD	PD	FF F	R - Y	ds S	SpT
Jan 18	GB	W																	Sept			L	IA															
Feb 1	NE		IA																Sept		@ Jax	W	p	1	1	0	0.0	0.0	0	0	0	0	0	0	0	0	0	0
Totals		1-0	1/0	0	0	0	0.0	0.0	0	0	0	0	0	0	0	0	0	0	Sept 1		Sea @ Hou	W	р	1	1	0	0.0	0.0	0	0	0	0	0	0	0	0	0	0
																			Oct 1 Oct 8		@ Mia	L	IA	0	0	۸	0.0	0.0	0	0	0	٥	٥	۸	۸	٥	0	0
2015 Sea							01	V I.	000	T.		V I.		-			v 1.	о. т	Oct 1		w iviia Ind	W	р	0	0	0	0.0	0.0	0	0	0	0	0	0	0	0	0	0
Date	Орр		P/S	lot S	010	Asst	Sk	- Yds	QBP	IFL	Int -	Yds ·	·ID	עץ	FF.	FK-	Yds	Spi			@ Cle		р	U	U	U	0.0	0.0	U	U	U	U	U	U	U	U	U	U
Sept 13		IA																	Oct 2 Nov 5		@ Cie Bal	W	IA IA															
Sept 20	at GB	IA																	Nov 1		Cin		IA IA															
Sept 27	Chi	IA																	Nov 1		@ Pit	L	IA															
Oct 5	Det	W	p	1	0	1	0.0	0.0	0	0	0	0	0	0	0	0	0	0	Nov 2		@ Ind	W	IA IA															
Oct 11	@ Cin	L	p	0	0	0	0.0	0.0	0	0	0	0	0	1	0	0	0	0	Dec 3		Hou	W	IA															
Oct 18	Car	L	p	0	0	0	0.0	0.0	0	0	0	0	0	1	0	0	0	0	Dec 3		@ Ari	VV	D	4	4	0	1.0	1.0	٥	٥	٥	٥	٥	٥	۸	٥	٨	0
Oct 22	at SF	W	p	2	1	1	0.5	4.5	1	0	0	0	0	0	0	0	0	0	Dec 1		@ SF	Ŀ	р	1	0	0	0.0	0.0	0	0	0	0	0	0	0	0	0	0
Nov 1	at Dal	IA																	Dec 1		LAR	Ĺ	ΙA	U	U	U	0.0	0.0	U	U	U	U	U	U	U	U	U	U
Nov 15	Ari at SD	IA																	Dec 2		Jax	W	D	1	0	1	0.0	0.0	0	0	0	0	0	0	0	0	0	0
Nov 22	at SD Buf	IA																	Total		udx	9-7	7/0	4	3	1	1.0	1.0	0	0	0	0	0	0	0	0	0	0
Nov 29	at Oak	IA																	Playo	-		3-1	110	*	J	1	1.0	1.0	U	U	U	U	U	U	U	U	U	U
Dec 6	at Oak SD		_	0	0	٥	0.0	0.0	0	0	۸	0	٥	0	0	٥	٥	^	Jan 6		@ KC	W	р	2	2	0	0.0	0.0	0	0	٥	0	0	0	0	0	0	0
Dec 13	at Bal	W	p	0	0	0	0.0	0.0	0	0	0	0	0	0	0	0	0	0	Jan 1		@ NE	L		2	4	U	0.0	0.0	U	U	U	U	U	U	U	U	U	U
Dec 20 Dec 27	at Bai	IA IA																	Total		₩ INL	1-0		2	2	0	0.0	0.0	0	n	0	٥	0	0	0	0	0	0
	Oak																		Total	3		1-0	1/0	2	4	U	0.0	0.0	U	U	U	U	J	U	v	U	J	U
Jan 3 Totals	Uak	1A 3-2	5/0	3	1	2	0.5	4.5	1	0	0	0	0	2	0	0	0	0																				
		3-2	310	J	'	4	0.3	4.3	'	U	U	U	U	2	U	U	U	U																				
Playoffs Date	Opp	W/I	P/S	Tot 9	Solo	Acet	S۲	- Vde	QBP	TEI	Int -	Vde	.TD	ΡN	FF	ED.	Vde	SnT																				
Jan 9	@ Hou			101 3	JUIU I	กออเ	٥ĸ	- 1u5	QDP	IFL	mu-	ıus '	עו	טיו	r r	ı ı,	ıus	JUI	. [
Jan 9 Jan 16	@ NE																																					
Totals	₩ INE		0/0	0	0	0	0.0	0.0	0	0	0	0	0	0	0	0	0	0	•																			
iotais		0-0	0/0	U	v	U	0.0	0.0	v	U	U	U	J	J	0	J	U	U																				

					D/	AVID	KIN	lG'S	NFL	. STA	\TIS	TICS							
REGU	LAR SEASON			TAC	KLES						INT	ERCE	PTIO	NS		FUN	/IBLE	S	
Year	Team	GP	GS	Tot	Solo	Asst	Sk	Yds	QBP	TFL	No	Yds	Lg	TD	PD	FF	FR	Yds	SpT
2014	Seattle	3	0	1	1	0	1.0	6.0	2	1	0	0	0	0	0	0	0	0	0
2015	Seattle/KC	5	0	3	1	2	0.5	4.5	1	0	0	0	0	0	2	0	0	0	0
2016	Kansas City	2	0	0	0	0	0.0	0.0	0	0	0	0	0	0	0	0	0	0	0
2017	Tennessee	7	0	4	3	1	1.0	1.0	0	0	0	0	0	0	0	0	0	0	0
NFL T	otals	17	0	8	5	3	2.5	11.5	3	0	0	0	0	0	2	0	0	0	0

PLAY	OFFS			TAC	CKLES	3					INT	ERCE	PTIO	NS		FUN	/IBLE	S	
Year	Team	GP	GS	Tot	Solo	Asst	Sk	Yds	QBP	TFL	No	Yds	Lg	TD	PD	FF	FR	Yds	SpT
2014	Seattle	1	0	0	0	0	0.0	0.0	0	0	0	0	0	0	0	0	0	0	0
2017	Tennessee	1	0	2	2	0	0.0	0.0	0	0	0	0	0	0	0	0	0	0	0
NFL T	otals	2	0	2	2	0	0.0	0.0	0	0	0	0	0	0	0	0	0	0	0

Single-Game Highs
Tackles - 2 at San Francisco (10/22/15)
Sacks - 1 (Twice, last at Arizona 12/10/17)

Passes Defensed - 1 (Twice, last vs. Carolina 10/18/15)

Tackles for Loss - 1 at Arizona (12/21/14)

Playoff Single-Game Highs
Tackles - 2 at Kansas City (1/6/18)



PRO: The Titans claimed Josh Kline off waivers from the New England Patriots prior to the start of 2016 regular season to add competition, experience and depth to the interior of the offensive line. He started 30 of the next 32 games in his first two seasons with the club before signing a contract extension in 2018. The 6-foot-3-inch, 300-pounder spent the first three seasons of his NFL career with the New England Patriots and was a member of their 2014 Super Bowl championship team.

CAREER HIGHLIGHTS:

- In 2017, Kline recorded 16 starts for the first time in his career—all at right guard.
- In 2016, Kline started 14 games at right guard in his first season with the Titans and was a part of an offensive front that blocked for the NFL's third-ranked rushing attack which averaged 136.7 rush yards per game.
- In 2015, Kline made 13 starts at both guard spots for the Patriots and blocked for the NFL's sixth-ranked offense which averaged 374.4 total yards per game.

TITANS TIDBITS:

• Kline was a standout wrestler in high school, winning the state title as a senior and finishing with a 45-1 record that year.

CAREER TRANSACTIONS:

- A native of Mason, Ohio, Kline was originally signed by the New England Patriots as a rookie free agent on May 3, 2013.
- Released by the Patriots on Sept. 2, 2013 and signed to the team's practice squad on Sept. 4, 2013.
- Signed by the Patriots to their active roster from the practice squad on Sept. 7, 2013.
- Released by the Patriots on Sept. 11, 2013 and signed to the team's practice squad on Sept. 13, 2013.
- Signed by the Patriots to their active roster from the practice squad on Nov. 2, 2013.
- Released by the Patriots on Sept. 7, 2016.
- Claimed by the Titans off waivers from the Patriots on Sept. 8, 2016.

SEASON RECAPS:

2017 (16/16, 2/2 - Tennessee): Started all 16 games and both postseason contests at right guard in his second campaign with the Titans.

- Against Oakland (9/10), was a part of an offensive line that helped produce 350 total yards and allow just one sack on 41 pass attempts.
- At Jacksonville (9/17), opened holes for a rushing attack that amassed 179 yards on 36 carries (5.0 avg.). Member of a unit that allowed just one sack on 27 pass attempts.
- Against Seattle (9/24), helped block for Titans' ball carriers to collect 195 rushing yards on 35 carries (5.6 avg.). Member of an offensive front that did not allow a sack on 32 pass attempts.
- Against Indianapolis (10/16), was a member of an offensive front that helped produce 473 total yards and allow just one sack for one yard on 32 pass attempts.
- Against Cincinnati (11/12), helped open holes for Titans' rushers to gain 180 yards on the ground.
- Against Houston (12/3), helped open holes for Titans' ball carriers to gain 198 yards on 25 carries with two scores on the ground.
- Against Los Angeles Rams (12/24), was a member of an offensive line that allowed just one sack on 39 pass attempts.
- At Kansas City (1/6), started at right guard and helped open holes for Titans' ball carriers to gain 202 rushing yards on 31 carries (6.5 avg.).

2016 (14/14 - Tennessee): Started 14 games at right guard in his first season with the Titans and was a part of an offensive front that blocked for the NFL's third-ranked rushing attack which averaged 136.7 rush yards per game. Was inactive for the first two contests after being acquired off waivers from the Patriots on Sept. 8.

- Against Oakland (9/25), started at right guard and was a part of an offensive line that helped produce 393 total yards and allow just one sack on 33 pass attempts.
- At Miami (10/9), was a member of an offensive front that opened holes for Titans' rushers to gain 235 yards on the ground and did not allow a sack on 29 pass attempts.
- Against Cleveland (10/16), blocked for an offense that compiled a season-high 407 total yards, including 137 rushing yards.
- Against Jacksonville (10/27), opened holes for Titans' ball carriers to accumulate 214 yards on the ground. Was a part of an offensive front that did not allow a sack in 23 pass attempts.
- At San Diego (11/6), was a part of an offensive line that did not allow a sack on 43 pass attempts.
- Against Green Bay (11/13), blocked for an offense that amassed 446 total yards and six touchdowns in a 47-25 victory against the Packers.
- At Chicago (11/27), was a member of an offensive front that did not allow a sack on 23 pass attempts. Blocked for Titans' ball carriers to gain 149 yards on the ground.
- Against Denver (12/11), was a part of an offensive line that opened holes for Titans' rushers to amass 180 rushing yards on 42 carries in a 13-10 victory over the Broncos.
- At Kansas City (12/18), helped pave the way for Titans' ball carriers to gain 148 yards on the ground. Member of an offensive front that allowed just one sack for zero yards on 33 pass attempts.

2015 (14/13, 2/2 - New England): Played in 14 regular season games with 13 starts - seven at right guard and six at left guard. Due to injuries and rotations, appeared at both guard spots in several games throughout the season. Started at left guard for both playoff contests. Was inactive due to injury twice.

 Against Washington (11/8), started at right guard and rotated between both guard positions in the win. Despite injuries and changes to the rotation, the Patriots rushed for 161 yards rushing and did not allow a sack in the game.

2014 (12/4, 2/1 - New England): Played in 12 regular season games with four starts - two at right guard and two at left guard. Played in two playoff games and made his first career playoff start at right guard in the AFC Championship win. Was inactive for four games.

- At Buffalo (10/12), started his first game of the season at right guard in the win when Ryan Wendell replaced an injured Bryan Stork at center.
- Against Seattle (2/1), dressed but did not play in the Super Bowl XLIX win
- **2013 (7/1, 0/0 New England):** Played in seven regular-season games with one start. Spent majority of the season on the practice squad with two separate stints on the 53-man roster. Was active but did not play in the postseason.
- Against Pittsburgh (11/3), appeared in his first NFL game coming in at left guard for the final play kneel down.
- At Miami (12/15), came on to play left guard after Nate Solder left with a head injury and Logan Mankins slid over to left tackle.
- At Baltimore (12/22), made the first start of his career at left guard in place

of Logan Mankins starting at left tackle for an injured Nate Solder.

COLLEGE

- Appeared at right guard, right tackle and on special teams in four seasons after redshirting as a freshman.
- Named to Phil Steele's All-MAC team and earned second-team All-MAC honors as a senior.
- As a senior, played primarily at left guard. Earned second-team all Mid-American Conference honors as the Golden Flashes had their best season in 40 years, going 11-3 overall, winning the MAC East title and playing in the MAC Championship Game.
- As a junior in 2011, started 12 games making seven starts at right tackle before sliding inside to right guard for the final five games.
- As a sophomore in 2010, started in eight of 12 games.
- Redshirted in 2008 before playing in all 12 games of his redshirt freshman campaign in 2009.
- · Majored in history at Kent State.

PERSONAL:

- Married his wife, Natalie, during the 2016 offseason.
- Was two-time second-team all-conference pick at Mason (Ohio) High School
- Played tackle and center, earning second-team All-Greater Miami Conference honors as the Comets' center his senior year.
- Follow Kline on Twitter at @joshkline64.
- Follow Kline on Instagram at @jkline64.
- Born Josh Kline on Dec. 29, 1989 in Hoffman Estates, III.

JOSH KLINE'S NFL STATISTICS

REGU	LAK SEASUN			
Year	Team	GP	GS	
2013	New England	7	1	
2014	New England	12	4	
2015	New England	14	13	
2016	Tennessee	14	14	
2017	Tennessee	16	16	
NFL To	otals	63	48	

PLAYOFFS

DECILIAD SEASON


Year	Team	GP	GS	
2013	New England	0	0	
2014	New England	2	1	
2015	New England	2	2	
2017	Tennessee	2	2	
NFL T	otals	6	5	

Starts Breakdown:

2013 - LG 1; 2014 - 2 LG, 2 RG (Playoffs - RG 1); 2015 - 7 RG, 6 LG (Playoffs - LG 2); 2016 - RG 14; 2017 - RG 16 (Playoffs - RG 2)

Additional Career Statistics

Tackles - 1 (2015), 1 (2016)





PRO: The Titans traded up to select outside linebacker Harold Landry with the 41st overall pick in the second round of the 2018 NFL Draft. The 6-foot-2-inch, 252-pound defender possesses a unique ability to bend the edge as a pass rusher and use his speed, athleticism and long arms to get to the quarterback. He finished his career at Boston College ranked second in school history with 26 career sacks.

CAREER HIGHLIGHTS:

- Landry's 26 career sacks at Boston College were exceeded in school history by only Mathias Kiwanuka (37.5 from 2002-05).
- In 2016, he set a Boston College record and led the nation with 16.5 sacks. His seven forced fumbles also ranked first nationally.

TITANS TIDBITS:

- Landry could have entered the NFL Draft following his 16.5-sack junior season at Boston College. However, he chose to stay in school and received his degree in communications in December 2017.
- · Landry enjoys traveling. One of his favorite getaways is Destin, Fla.
- He and his son, Greyson, share the same June 5 birthday.

CAREER TRANSACTIONS:

• The Spring Lake, N.C., native was selected by the Titans in the second round (41st overall) of the 2018 NFL Draft.

COLLEGE:

 In 46 career games playing defensive end for Boston College, he totaled 160 tackles, 26 sacks, 47.5 tackles for loss, seven passes defensed, 10 forced fumbles, one fumble recovery and one interception. His sack total and tackles for loss total ranked second in Eagles history.

AS A SENIOR (2017), played and started eight games before a seasonending ankle injury ended his year. Finished second on the team with five sacks and totaled 38 tackles, 8.5 tackles for loss and two passes defensed. Named third-team All-ACC and SBNation honorable mention All-American.

- Against Wake Forest (9/9), tallied five tackles, two tackles for loss, one sack and one pass defensed.
- At No. 2 Clemson (9/23), posted a season-high eight tackles, including one tackle for loss.
- Against Central Michigan (9/30), registered five tackles, one sack and two tackles for loss.
- Against No. 16 Virginia Tech (10/7), tied his career high with three sacks, becoming the third player in college football since 2014 to have three separate games with at least three sacks, joining Texas A&M's Myles Garrett and Tennessee's Derek Barnett. Moved into sole possession of second place in BC career history in sacks and tackles for loss.

AS A JUNIOR (2016), played in all 13 games and recorded 12 starts. Set the school's single-season record with 16.5 sacks, which led the nation. Recorded seven forced fumbles, which also led the country, while his 22 tackles for loss ranked fifth nationally and ranked second all-time for the Eagles. His numerous honors included Walter Camp second-team All-America, AP second-team All-America, Phil Steele fourth-team All-America, second-team All-ACC (Atlantic Coast Sports Media Association and head coaches), AP and Phil Steele first-team All-ACC, the Division I Gold Helmet of the Year and the George "Bulger" Lowe awards.

- At Massachusetts (9/10), notched 1.5 sacks while recording three total tackles and a forced fumble.
- Against Wagner (9/24), set a career high with three sacks and five tackles

for loss.

- Against Clemson (10/7), recorded a sack and his fourth forced fumble with six total tackles.
- At NC State (10/29), recorded a sack and a forced fumble and was named Co-ACC Defensive Lineman of the Week.
- At Florida State (11/11), tallied six solo tackles, including four tackles for loss, two sacks and a forced fumble.
- Against Connecticut (11/19), tallied a sack and his seventh forced fumble of the season.
- At Wake Forest (11/26), recorded a season-high seven tackles, including 4.5 tackles for loss and three sacks, in the victory. Broke the Eagles' single-season sack record and earned ACC Defensive Lineman of the Week recognition.
- In the Quick Lane Bowl victory over Maryland (12/26), notched four tackles, including 1.5 tackles for loss, plus his first career interception with a return of 20 yards. He was part of the defensive line that was voted bowl MVP.

AS A SOPHOMORE (2015), appeared in all 12 games with 11 starts, including the final nine games of the season. Recorded 60 tackles, 15.5 tackles for a loss, 4.5 sacks, three forced fumbles and one fumble recovery. Earned honorable mention All-ACC honors from the league's coaches. He was a member of a defense that was ranked first nationally in total defense (254.3 yards per game). In the ACC, tied for fourth in forced fumbles and tied for eighth in tackles for loss.

- Against Maine (9/5), recorded his first career sack and forced two fumbles.
- Against Florida State (9/18), notched a career-high 11 tackles, including 4.5 tackles for a loss and 1.5 sacks. Earned ACC Defensive Lineman of the Week honors.
- At Louisville (10/24), in addition to five tackles, he forced a fumble and recovered a fumble with a 34-yard return.
- Against Florida State (11/11), tallied six solo tackles, four tackles for loss, two sacks, and his sixth forced fumble of the season.

AS A FRESHMAN (2014), appeared in all 13 games and recorded 11 tackles and 1.5 tackles for a loss.

- Against Pittsburgh (9/5), registered his first career tackles (two solo).
- Against Southern California (9/13), tallied a season-high three stops.
- Graduated from Boston College with a degree in communications in December 2017.

PERSONAL:

- He and his wife, Danielle, have a son, Greyson.
- At Pine Forest (Fayetteville, N.C.) High School, earned Semper Fi All-America honors as a senior in 2013. Also garnered Associated Press All-State and first-team All-Conference honors in 2013. Ranked seventh among all high school players in North Carolina by Rivals.com. Named the 2013 Mid-South Defensive Player of the Year. Finished the 2013 campaign with 96 tackles (78 solo), 15 tackles for a loss and 17 sacks.
- Tallied second-team All-Conference honors in 2012.
- List of favorites: (TV show) "Suits"; (movie) "Transformers"; (musicians) 21 Savage and Drake; (song on his pregame playlist) "Dreams and Nightmares" by Meek Mill; (meal) Honeycomb cereal; (dessert) vanilla ice cream; and (throwback jersey) Dwyane Wade's Marquette jersey.
- He is the son of Doreen and Harold Landry.
- Follow Landry on Twitter and Instagram at @haroldlandry.
- Born Harold Antonio Landry III on June 5, 1996 in Spring Lake, N.C.

				HA	ROLI	D LA	NDF	RY'S	COL	LE(GE S	TAT	STI	CS				
REGUI	AR SEASON			TAC	KLES					INT	ERCE	OIT	IS		FUN	/IBLE	S	
Year	Team	GP	GS	Tot	Solo	Asst	Sk	Yds	TFL	No	Yds	Lg	TD	PD	FF	FR	Yds	
2014	Boston College	13	0	11	6	5	0.0	0	1.5	0	0	0	0	0	0	0	0	
2015	Boston College	12	11	60	37	23	4.5	38	15.5	0	0	0	0	0	3	1	34	
2016	Boston College	13	12	51	34	17	16.5	143	22.0	1	20	20	0	5	7	0	0	
2017	Boston College	8	8	38	23	15	5.0	30	8.5	0	0	0	0	2	0	0	0	
College	e Totals	46	31	160	100	60	26.0	211	47.5	1	20	20	0	7	10	1	34	

<u>Single-Game Highs</u> Tackles - 11 vs. Florida State (9/18/15) Tackles for Loss - 5 vs. Wagner (9/24/16)

Sacks - 3 (three times, last vs. Virginia Tech, 10/7/17)

Interceptions - 1 vs. Maryland (12/26/16)

Forced Fumbles - 2 vs. Maine (9/5/15) Fumble Recovery - 1 at Louisville (10/24/15)





PRO: The Titans selected Corey Levin with the 34th pick of the sixth round (217th overall) of the 2017 NFL Draft. The 6-foot-4-inch, 307-pounder has the versatility to play along the offensive line at both guard and center. The Dacula, Ga., native was a three-time All-American at Chattanooga where he also started 51 career games, including 45 consecutive contests.

TITANS TIDBITS:

- · Levin is the first member of his immediate family to graduate from college.
- A multi-sport athlete in high school, Levin also competed in baseball as a pitcher and third baseman.
- A four-year starter at Chattanooga, Levin first began playing football at age five.

CAREER TRANSACTIONS:

• The Dacula, Ga., native was selected by the Titans in the sixth round (217th overall) of the 2017 NFL Draft.

SEASON RECAPS:

2017 (0/0, 0/0): Did not play in two games and was inactive for 14 contests. Was inactive for both postseason games.

- Against Baltimore (11/5), suited up but did not play.
- Against Cincinnati (11/12), did not play.

COLLEGE:

- In four seasons at Chattanooga (2013-16), Levin appeared in 52 career games with 51 starts, 45 of which were consecutive. A three-year starter on the offensive line, Levin proved his versatility making starts at left guard and at both left and right tackle. Three of Chattanooga's top five rushing totals in school history came with Levin starting on the offensive line, and he is one of only five three-time All-Americans in school history.
- As a senior (2016), started all 13 games with 12 coming at left guard and one at right tackle. Named first-team All-American by the American Football Coaches Association and earned second-team All-American honors from the Associated Press. Also named first team All-SoCon by the league's coaches and media for the second consecutive year.
- As a junior (2015), started all 13 games with seven starts at left tackle and six at left guard. Named first-team All-American by the AFCA and secondteam All-American by the Associated Press. Earned the Jacobs Blocking Award for the second consecutive year and became the first player in Chattanooga history to win that honor twice.
- As a sophomore (2014), started all 14 games with three starts at left tackle and 11 at left guard. Earned the Jacobs Blocking Award given to the top offensive lineman in the Southern Conference and was the first Moc to win the award since 1983. Named first-team All-SoCon by the league's coaches and media and earned third-team All-American honors by Sports Network.

- As a redshirt freshman (2013), appeared in all 12 games with 11 starts at left tackle. Named to the Southern Conference All-Freshman Team as well as the College Sports Journal FCS National All-Freshman Second Team.
- As a freshman (2012), redshirted.
- Graduated from Chattanooga in December 2016 with a degree in exercise science.

PERSONAL:

- Attended Dacula (Ga.) High School where he was named team captain and made the Gwinnett County All-Star team.
- · Son of Grant and Linda Levin.
- Has three older sisters, Jennifer, Heather and Tiffany.
- Father, Grant, played golf at Florida International.
- Follow Levin on Twitter and Instagram at @Coreylevin62.
- List of favorites: (TV show) "Shameless"; (movie) "Varsity Blues"; (musician) Red Hot Chili Peppers; (athlete as a child) Ed Reed; and (food) pizza.
- Born Corey Michael Levin on Aug. 12, 1994 in Dacula, Ga.

COREY LEVIN'S NFL STATISTICS

REGU Year	LAR SEASON Team	GP	GS
2017	Tennessee	0	0
NFL T	otals	0	0
PLAY			
Year	Team	GP	GS
	Tennessee	0	0
2017	1 0111103300		





Pro Bowl: 2016, 2017

PRO: With the 11th overall selection in the 2014 NFL Draft, the Titans selected former Michigan left tackle Taylor Lewan (pronounced leh-WAHN). The 6-foot-7-inch, 309-pound lineman is considered one of the top young tackles in the NFL, evidenced by his Pro Bowl berths following the 2016 and 2017 campaigns. An outgoing personality off the field, he is tenacious and aggressive on it. At Michigan, he was a four-year starter, anchoring the line at left tackle for 48 career starts. Lewan became the first offensive tackle selected by the Titans/Oilers in the first round since tackle Brad Hopkins (13th overall) in 1993.

CAREER HIGHLIGHTS:

- In 2017, Lewan was named to his second Pro Bowl after starting every game at left tackle for the second consecutive season. He became the team's first offensive lineman to make multiple Pro Bowls since center Kevin Mawae from 2008–2009.
- In 2016, Lewan was named to his first career Pro Bowl after starting all 16 games at left tackle and blocking for the NFL's third-ranked rushing attack which averaged 136.7 rush yards per game.
- Lewan was named the Big Ten Conference Offensive Lineman of the Year in 2012 and 2013.
- At the conclusion of the 2011 season, during which Lewan helped pave the way for a pair of 1,000-yard rushers (Denard Robinson and Fitzgerald Toussaint), the Wolverines scored an overtime victory over Virginia Tech in the Sugar Bowl.

TITANS TIDBITS:

- Lewan was the originator of the 2018 Offseason Titan Games, inspired by the popular video game Fortnite. The entire 90-man roster engaged in a contest in which two-man teams could eliminate other players anywhere other than at Saint Thomas Sports Park using foam swords. The contest lasted several weeks, and eventually fellow offensive lineman John Theus was declared the winner.
- Lewan owns a taxidermied beaver named Steve. The fedoradonning stuffed rodent, who was a gift from Lewan's wife, Taylin, makes appearances around the Titans locker room, often appearing at the locker of an unsuspecting rookie.
- Lewan chose to wear jersey number 77 at Michigan and then at the prolevel because of the legacy of Wolverine tackles who have donned the number, including Jake Long and Jon Jansen.
- His father, Dave, was a defensive lineman at the University of Minnesota.
- Lewan has a mustache tattooed on his right index finger and a stick figure tattooed on the outside edge of his right hand that he calls his "right-hand man."
- One of Lewan's close friends is former Carolina Panthers defensive end Craig Roh. The two played together as high school seniors and then went to Michigan at the same time.
- At the 2014 NFL Scouting Combine, Lewan ran the 40-yard dash in 4.87 seconds, beating all other offensive linemen in his class and clocking the fourth-fastest time among offensive linemen from 2010-14. He also ranked among the top offensive linemen at the 2014 combine in the broad jump (first at nine feet, nine inches), vertical jump (tied for third at 30.5 inches) and three-cone drill (fourth at 7.39 seconds).

CAREER TRANSACTIONS:

• A native of Cave Creek, Ariz., Lewan was selected by the Titans in the first round (11th overall) of the 2014 NFL Draft.

SEASON RECAPS:

2017 (16/16, 2/2): Named to his second consecutive Pro Bowl. Started all 16 games and both postseason contests at left tackle.

- Against Oakland (9/10), was a part of an offensive line that helped produce 350 total yards and allow just one sack on 41 pass attempts.
- At Jacksonville (9/17), opened holes for a rushing attack that amassed 179 yards on 36 carries (5.0 avg.). Member of a unit that allowed just one sack on 27 pass attempts.
- Against Seattle (9/24), helped block for Titans' ball carriers to collect 195 rushing yards on 35 carries (5.6 avg.). Member of an offensive front that did not allow a sack on 32 pass attempts.
- Against Indianapolis (10/16), was a member of an offensive front that helped produce 473 total yards and allow just one sack for one yard on 32 pass attempts.
- Against Baltimore (11/5), started at left tackle in his 50th career game.
- Against Cincinnati (11/12), helped open holes for Titans' rushers to gain 180 yards on the ground.
- Against Houston (12/3), helped open holes for Titans' ball carriers to gain 198 yards on 25 carries with two scores on the ground.
- At San Francisco (12/17), was a part of an offensive front that allowed just one sack on 33 pass attempts.
- Against Los Angeles Rams (12/24), was a member of an offensive line that allowed just one sack on 39 pass attempts.
- At Kansas City (1/6), started at left tackle in his first career postseason game and helped open holes for Titans' ball carriers to gain 202 rushing yards on 31 carries (6.5 avg.).

2016 (16/16): Named to the Pro Bowl. Started all 16 games at left tackle for the first time in his career and was a part of an offensive front that blocked for the NFL's third-ranked rushing attack which averaged 136.7 rush yards per game.

- At Detroit (9/18), blocked for an offense that amassed 363 total yards in a 16-15 comeback win.
- Against Oakland (9/25), was a part of an offensive line that helped produce 393 total yards and allow just one sack on 33 pass attempts.
- At Miami (10/9), was a member of an offensive front that opened holes for Titans' rushers to gain 235 yards on the ground and did not allow a sack on 29 pass attempts.
- Against Cleveland (10/16), blocked for an offense that compiled a seasonhigh 407 total yards, including 137 rushing yards.
- Against Indianapolis (10/23), started at left tackle. Gave the Titans a 6-0 lead with his first career reception, a 10-yard touchdown, on a tackle eligible play with 9:14 left to play in the first quarter.
- Against Jacksonville (10/27), opened holes for Titans' ball carriers to accumulate 214 yards on the ground. Was a part of an offensive front that did not allow a sack in 23 pass attempts.
- At San Diego (11/6), was a part of an offensive line that did not allow a sack on 43 pass attempts.
- Against Green Bay (11/13), started at left tackle but was disqualified early in the first quarter for contacting an official.
- At Indianapolis (11/20), started at left tackle but left the game late in the fourth quarter with an injury.
- At Chicago (11/27), was a member of an offensive front that did not allow a sack on 23 pass attempts. Blocked for Titans' ball carriers to gain 149 yards on the ground.
- Against Denver (12/11), was a part of an offensive line that opened holes for Titans' rushers to amass 180 rushing yards on 42 carries in a 13-10 victory over the Broncos.
- At Kansas City (12/18), helped pave the way for Titans' ball carriers to

gain 148 yards on the ground. Member of an offensive front that allowed just one sack for zero yards on 33 pass attempts.

2015 (15/15): Started 15 games at left tackle. Was inactive for the regular season finale.

- At Tampa Bay (9/13), started at left tackle and was a member of an offensive front that opened holes for Titans rushers to gain 124 yards on the ground.
- At Cleveland (9/20), started at left tackle and helped block for Titans ball carriers to amass 166 rushing yards on 30 carries.
- Against Indianapolis (9/27), started at left tackle and helped protect Marcus Mariota, allowing him to pass for 367 yards.
- At New Orleans (11/8), started at left tackle and was a member of an offensive line that did not allow a sack on 39 pass attempts and allowed Marcus Mariota to throw for 371 yards and four touchdowns.
- Against Jacksonville (12/6), started at left tackle and helped block for a Titans' offense that amassed 467 total yards.

2014 (11/6): Named to the *Pro Football Writers of America* All-Rookie team. Appeared in 11 games with six starts at left tackle during his rookie campaign. Was inactive for the final five games because of injury. Made his NFL debut at Kansas City (9/7/14). Made his first career NFL start at left tackle against Jacksonville (10/12/14).

- At Kansas City (9/7), made his NFL debut as a reserve on special teams.
 Lined up at left tackle late in the fourth quarter.
- Against Jacksonville (10/12), made his first career NFL start at left tackle.
- Against Pittsburgh (11/17), started at left tackle and was a part of an offensive front that did not allow a sack on 24 pass attempts.
- At Philadelphia (11/23), started at left tackle and left the game midway through the fourth quarter with an injury.

COLLEGE:

- In four seasons at Michigan, Lewan appeared in 50 games with 48 starts at left tackle. He started the final 41 games of his career.
- As a senior (2013), started all 13 games at left tackle for the third consecutive season. Named first-team All-American by *Sporting News*, second-team All-American by Walter Camp, *Associated Press, CBSSports. com* and *SI.com*. Won the Hugh R. Rader Memorial Award for U-M's top offensive lineman and named Big Ten Rimington-Pace Offensive Lineman of the Year for second consecutive season. Added first-team All-Big Ten (coaches and media), *Sporting News* All-Big Ten, *Athlon Sports* All-Big Ten honors.
- As a junior (2012), started all 13 games at left tackle. Named first-team All-American by Walter Camp, Associated Press, ESPN.com and Sl.com. Added Big Ten Rimington-Pace Offensive Lineman of the Year, first-team All-Big Ten (coaches and media), second-team CBSSports.com All-American, second-team Phil Steele Postseason All-American, first-team Phil Steele Postseason All-Big Ten, Hugh R. Rader Memorial Award. Against Massachusetts (9/15), scored a touchdown on a fumble recovery to become the first Michigan offensive lineman since 1948 (Bob Erben) to score a touchdown.
- As a sophomore (2011), started all 13 games at left tackle and helped the Wolverines to a Sugar Bowl title. Named second-team All-Big Ten by the league's coaches and honorable mention from the media.
- As a redshirt freshman (2010), appeared in 11 games and started nine contests at left tackle. Named second-team Freshman All-American by CollegeFootballNews.com.
- Graduated in December 2013 with a degree in general studies.

PERSONAL!

- Married to Taylin, the couple has a daughter, Wynne.
- Attended Chaparral (Scottsdale, Ariz.) High School for his senior year (2009) after spending three years at Cactus Shadows (Phoenix, Ariz.) High School. Played offensive line for the first time as a senior after previously lining up on the defensive line.
- As a senior, started every game and helped lead his team to the 2008 Class 4A-I State Championship Game.
- Senior honors included SuperPrep All-American; Under Armour All-American game participant; Frank Kush Award as the state of Arizona's top interior offensive lineman; *Arizona Republic* and *East Valley Tribune* first-team All-State; and *Desert Sky* first-team All-Region.
- Totaled 96 tackles and seven sacks as a defensive lineman, including 46 tackles and two sacks as a junior.
- List of favorites: (movies) "Animal House," "Wedding Crashers"; (TV show) "Scrubs"; (actor) Vince Vaughn; (music artist) Eric Church; (school subjects) history; (car) Ford; (favorite athlete as a child) John Elway; (video game) Super Smash Bros.; and (food) "Anything chicken."
- Follow Lewan on Twitter at @TaylorLewan77.
- Follow Lewan on Instagram at @taylorlewan.
- Born Taylor Curtis Lewan on July 22, 1991 in Loomis, Calif.

TAYLOR LEWAN'S NFL STATISTICS

REGULAR SEASON GP GS Year Team 2014 Tennessee 11 6 2015 15 Tennessee 15 2016 Tennessee 16 16 2017 Tennessee 16 16 **NFL Totals** 58 53

PLAYOFFS

Year	Team	GP	GS	
2017	Tennessee	2	2	
NFL T	otals	2	2	

Starts Breakdown:

2014 - LT 6; 2015 - LT 15; 2016 - LT 16; 2017 - LT 16 (Playoffs - LT 2)

Additional Career Statistics

Misc. Tackles - 2 (2015), 3 (2016)

Receptions - 10-yard touchdown vs. Indianapolis (10/23/16)



PRO: Early in the 2018 offseason, the Titans signed unrestricted free agent Dion Lewis. The 5-foot-8-inch, 195-pounder brings versatility and veteran leadership to the Titans' running back corps. Lewis is strong runner that can excel between the tackles and a skilled pass catcher that flourishes as a receiver out of the backfield. The University of Pittsburgh product is

as a receiver out of the backfield. The University of Pittsburgh product is also a talented kick returner with two career touchdown returns in his first six seasons. He enjoyed one of his best campaigns with the New England Patriots last season when he led the team with 896 rushing yards and six touchdowns. A former fifth-round draft choice, Lewis spent his first two seasons with the Philadelphia Eagles before stops with the Cleveland Browns, Indianapolis Colts and Patriots.

CAREER HIGHLIGHTS:

- In 2017, Lewis led the Patriots with 896 rushing yards on 180 carries with six touchdowns. In the last eight games of the campaign, he led the NFL with 625 rushing yards. Compared to all running backs with 150 or more rushing attempts, his per-carry average of 4.98 yards led the NFL.
- In 2016, Lewis returned from injury to play in seven regular season games with five starts and total 64 rushing attempts for 283 yards and 17 receptions for 94 yards. He helped the Patriots capture the Super Bowl title by playing in all three playoff games with two starts. He contributed in all three phases rushing 25 times for 79 yards and a touchdown, catching five passes for 33 yards and a touchdown and returning five kickoffs for 162 yards and a touchdown.

TITANS TIDBITS:

- Lewis credits his parents, Leroy (former construction worker) and Linda (social worker) as the biggest influences on his career. "Growing up, they were hard on me and they made sure I stayed out of trouble," Lewis said. "That helped me out a lot later on in life."
- Lewis attended the University of Pittsburgh, but he was offered a scholarship from just two other schools, Miami of Ohio and Tulane.

CAREER TRANSACTIONS:

- The Albany, N.Y., native was originally selected by the Philadelphia Eagles in the fifth round (149th overall) of the 2011 NFL Draft.
- Traded by the Philadelphia Eagles to the Cleveland Browns in exchange for linebacker Emmanuel Acho on April 11, 2013.
- Released by the Browns on Aug. 30, 2014.
- Signed by the Indianapolis Colts as a free agent on Sept. 10, 2014.
- · Released by the Colts on Sept. 16, 2014.
- Signed by the New England Patriots as a free agent on Feb. 6, 2015.
- Signed by the Titans as an unrestricted free agent on March 16, 2018.

SEASON RECAPS:

2017 (16/8, 3/3 - New England): Played in all 16 games with eight starts at running back and led the team with 896 rushing yards on 180 carries with six touchdowns. Caught 32 passes for 214 yards and three touchdowns, while also serving as the team's primary kickoff returner including 23 returns, 570 yards with one touchdown. In the last eight games of the 2017 season, led the NFL in rushing yards (625), with an average of 5.12 yards per carry. Compared to all backs with 150 or more rushing attempts, his per-carry average of 4.98 yards led the NFL in 2017. Started all three postseason games and carried the ball 33 times for 135 yards. Caught 16 passes for 111 yards. Returned six kickoffs for 106 yards.

• Against Carolina (10/1), rushed four times for 18 yards, adding his first touchdown of the season on an eight-yard rush in the fourth quarter to cut the deficit to seven. Also caught one pass for nine yards and handled

kickoff return duties, returning one kick for 23 yards.

- At N.Y. Jets (10/15), made his first start of the season and led the team in rushing with 52 yards and a touchdown on 11 carries, while also handling kickoff return duties with one return for 17 yards.
- Against Atlanta (10/22), made his second consecutive start and was a key contributor in the running game, finishing with a game-high 76 yards on just 13 carries. Also added one reception for six yards. His 25-yard second quarter run put the Patriots into Atlanta territory on their first scoring drive of the night while his four carries and 30 yards on the final offensive drive of the night helped seal the win as the Patriots ran the clock out. Also returned one kickoff for 14 yards.
- At Denver (11/12), started at running back and finished with a game-high 55 yards on 14 carries, including an eight-yard touchdown run, while also returning a first quarter kickoff 103 yards for a touchdown in the win. It was the first multi-touchdown game of his regular season career. He earned AFC Special Teams Player of the Week for his efforts.
- At Oakland (11/19), started and totaled 60 yards rushing on 10 carries while also adding four catches for 28 yards, including a 15-yard touchdown reception from Tom Brady that gave the Patriots the early lead in their 33-8 victory in Mexico City's Estadio Azteca. Lewis made three defenders miss after catching the short pass from Brady on the way to his first receiving touchdown of the season.
- Against Miami (11/26), set a career-high with 112 yards rushing on just 15 carries, amassing three carries of 20 or more yards. Also caught one pass for one yard, while handling kickoff return duties with two returns for a total of 35 yards.
- At Pittsburgh (12/17), started and rushed 13 times for 67 yards, while adding an eight-yard touchdown run with 56 seconds left in the game to put the Patriots ahead for good. Also caught one pass for 13 yards and returned four kickoffs for a total of 74 yards.
- Against Buffalo (12/24), set a career-high with 129 yards rushing and a touchdown on 24 carries, while also adding five receptions for 24 yards and a 12-yard touchdown reception that broke the game open in the fourth quarter. Also returned two kickoffs for 43 yards. He earned AFC Offensive Player of the Week for his efforts.
- Against N.Y. Jets (12/31), started at running back and amassed a seasonhigh 26 carries for 93 yards and a touchdown, while also leading the team with six catches out of the backfield for 40 yards and another touchdown. It was the second straight week Lewis has scored two touchdowns in a game and the third time overall in his career.
- Against Tennessee (1/13), finished with 141 yards from scrimmage, consisting of 62 yards on the ground on 15 carries and catching a careerhigh nine passes for 79 yards in the divisional round victory. Also returned one kickoff for 27 yards.
- Against Philadelphia (2/4), start at running back and rushed nine times for 39 yards, while also handling kickoff return duties with three returns for 45 yards in Super Bowl LII.

2016 (7/5, 3/2 - New England): Started the regular season on the reserve/ physically unable to perform list before being activated to the 53-man roster on Nov. 12. Appeared in seven regular season games with five starts and totaled 64 rushing attempts for 283 yards and 17 receptions for 94 yards. Also returned two kickoffs for 35 yards. Played in all three playoff games with two starts and rushed 25 times for 79 yards and a touchdown, caught five passes for 33 yards and one touchdown. Also returned five kickoffs for 162 yards and one touchdown.

- Was inactive vs. Seattle (11/13) after being activated to the 53-man roster the day before
- At San Francisco (11/20), in his season deubt, rushed five times for 23

yards and added three catches for 26 yards.

- At Denver (12/18), started at running back and set a career-high with 18 rushing attempts for 95 yards. Also caught two passes for nine yards.
- Against Houston (1/14), became the first player in NFL postseason history to have a rushing touchdown, a receiving touchdown and return a kickoff for a touchdown in a single game. Scored on a 13-yard reception and returned a kick 98 yards for a touchdown in the first quarter before adding a one-yard touchdown run in the fourth quarter. Finished the game with two receptions for 23 yards and 41 rushing yards on 13 attempts. The contest also marked his NFL postseason debut while he scored his first touchdowns of the season in his first postseason game. His 98-yard kickoff return was the first kickoff return for a touchdown in team playoff history. Also became the sixth player in NFL history to score two touchdowns in the first quarter of a divisional playoff game.

2015 (7/6, 0/0 - New England): Played in seven regular season games with six starts before suffering a knee injury and was placed on injured reserve on Nov. 9. Finished the season with 49 rushing attempts for 234 yards with two touchdowns and registered 36 receptions for 388 yards with two touchdowns.

- Against Pittsburgh (9/10), made his first career start in season opener, where he recorded 120 yards from scrimmage on 19 touches, totaling 69 rushing yards on 15 carries and 51 receiving yards on four receptions.
- At Buffalo (9/20), rushed seven times for 40 yards and his first Patriots touchdown on a six-yard run in the win. Also caught six passes for a careerhigh 98 yards, including a 40-yard reception in the second guarter.
- At Dallas (10/11), rushed six times for 34 yards and caught a team-high eight passes for 59 yards, including his first career touchdown reception on a 10-yard pass from Tom Brady in the third quarter.
- Against Miami (10/29), returned to action and rushed five times for 19 yards and caught six passes for 93 yards, including a 16-yard touchdown reception in the second quarter.
- Against Washington (11/8), recorded four rushes for 14 yards and four catches for 39 yards before suffering a knee injury in the third quarter.

2014 (0/0 - Indianapolis): Spent training camp with the Cleveland Browns, but was released prior to the start of the regular season. Signed by the Indianapolis Colts in September and spent one week on the active roster before being released.

 Against Philadelphia (9/15), was inactive for the Colts Monday Night Football contest.

2013 (0/0 - Cleveland): Acquired by the Browns in a trade with the Eagles in exchange for linebacker Emmanuel Acho on April 11, 2013.

• Suffered a leg injury in the preseason and was placed on season-ending injured reserve on Aug. 26, 2013.

2012 (9/0 - Philadelphia): Played in nine games as a reserve running back for the Eagles, carrying the ball 13 times for 69 yards and one touchdown, while also catching two passes for 24 yards.

• At Tampa Bay (9/9), set a then career high by hauling in a 28-yard reception in the win. Also returned his only kickoff of the season 33 yards, tying a then career high.

2011 (15/0 - Philadelphia): Played in 15 games as a rookie with the Eagles, rushing 23 times for 102 yards and one touchdown and catching one pass for minus-three yards.

- Served as the primary kickoff returner, taking back 31 kickoffs for 669 yards (21.6 avg.), with a long of 33 yards.
- At St. Louis (9/11), made his NFL debut in the win, rushing twice for 10 yards, catching his first career pass for minus-three yards and returning two kickoffs for 36 yards.
- Against Washington (1/1), set career highs with 12 carries for 58 yards and his first career touchdown in the season finale.

COLLEGE:

- Played two seasons at Pittsburgh (2009-10), where he finished fourth on the school's all-time rushing list with 2,860 yards.
- As a sophomore (2010), led the team with 1,061 rushing yards and 13 touchdowns.
- As a freshman (2009), became the first player since Michael Vick (Virginia Tech, 1999) to earn Big East Offensive Player of the Year and Rookie of the Year honors in the same season after rushing 325 times for 1,799 yards (5.5 avg.) and 18 total touchdowns.

- Earned unanimous first-team All-Big East, Freshman All-American and second-team All-American honors in 2009.
- Broke Tony Dorsett's freshman rushing record (1,686 yards in 1973) and tied his freshman record with 10 100-yard rushing games.
- Broke Craig Heyward's record at Pittsburgh for rushes in a single game with 47 against University of Cincinnati in the Big East Championship game, totaling 194 rushing yards, three touchdowns, as well as five catches for 34 yards.
- · Majored in communications at Pittsburgh.

PERSONAL:

- Attended Albany High School and Albany Academy in Albany, N.Y. before transferring to Blair Academy in Blairstown, N.J.
- Was named the New Jersey Prep Offensive Player of the Year in 2008 after rushing 88 times for 1,243 yards and 23 touchdowns as a senior at Blair Academy (N.J.). Added two punt return touchdowns and one receiving touchdown.
- Helped lead Blair Academy to a 17-1 record in his final two seasons, including two Mid-Atlantic Prep League Championships and a New Jersey Prep state title.
- Had 79 carries for 979 yards and 14 touchdowns as a junior in 2007.
- Was also a three-year letterman in track & field at Blair Academy, where he competed in sprints (11.09 seconds in 100m and 23.06 seconds in 200m), long jump (20'2") and relays (44.29 seconds in 4x100).
- Has two brothers, Lamar and Deavonn, as well as a sister, Shaquana.
- Follow Lewis on Twitter at @ DionLewisRB and on Instagram at @d lew33.
- Born Dion John Lewis on Sept. 27, 1990 in Albany, N.Y.

	DION LEWIS'	AME-BY-GAME
2011 Philadelphia Eagles RUSHING	RECEIVING	2016 New England Patriots RUSHING RECEIVING
·	TD No Yds Avg Lg TD	Date Opp W/L P/S Att Yds Avg Lg TD No Yds Avg Lg TD
Sept 11 @ StL W p 2 10 5.0 6	0 1 -3 -3.0 -3 0	Oct 30 @ Buf Activated from PUP on Nov. 12
Sept 18 @ Atl L p 0 0 - 0	0 0 0 - 0 0	Nov 13 Sea L IA
Sept 25 NYG L p 1 3 3.0 3	0 0 0 - 0 0	Nov 20 @ SF W S 5 23 4.6 12 0 3 26 8.7 9 0
Oct 2 SF L p 0 0 - 0	0 0 0 - 0 0	Nov 27 @ NYJ W p 6 24 4.0 15 0 4 34 8.5 16 0
Oct 9 @ Buf L p 2 8 4.0 6	0 0 0 - 0 0	Dec 4 LAR W S 5 27 5.4 9 0 4 11 2.8 16 0
Oct 16 @ Was W p 2 10 5.0 7 Oct 30 Dal W IA	0 0 - 0 0	Dec 12 Balt W p 3 14 4.7 8 0 1 5 5.0 5 0 Dec 18 @ Den W S 18 95 5.3 14 0 2 9 4.5 5 0
Oct 30 Dal W IA Nov 7 Chi L p 0 0 - 0	0 0 0 - 0 0	Dec 18 @ Den W S 18 95 5.3 14 0 2 9 4.5 5 0 Dec 24 NYJ W S 16 52 3.3 9 0 1 5 5.0 5 0
Nov 13 Ari L p 1 2 2.0 2	0 0 0 - 0 0	Jan 1 @ Mia W S 11 48 4.4 12 0 2 4 2.0 4 0
Nov 20 @ NYG W p 1 1 1.0 1	0 0 0 - 0 0	Totals 8-1 7/5 64 283 4.4 15 0 17 94 5.5 16 0
Nov 27 NE L p 0 0 - 0	0 0 0 - 0 0	Playoffs
Dec 1 @ Sea L p 0 0 - 0	0 0 0 - 0 0	Jan 14 Hou W S 13 41 3.2 9 1 2 23 11.5 13t 1
Dec 11 @ Mia W p 0 0 - 0	0 0 0 - 0 0	Jan 22 Pit W p 6 11 1.8 8 0 2 8 4.0 5 0
Dec 18 NYJ W p 2 10 5.0 7	0 0 0 - 0 0	Feb 5 Atl W S 6 27 4.5 13 0 1 2 2.0 2 0
Dec 24 @ Dal W p 0 0 - 0	0 0 0 - 0 0	Totals 3-0 3/2 25 79 3.2 13 1 5 33 6.6 13t 1
Jan 1 Was W p 12 58 4.8 20	1 0 0 - 0 0	PURING PERIODS
Totals 8-8 15/0 23 102 4.4 20	1 1 -3 -3.0 -3 0	2017 New England Patriots RUSHING RECEIVING
2012 Philadelphia Eagles RUSHING	RECEIVING	Date Opp W/L P/S Att Yds Avg Lg TD No Yds Avg Lg TD Sept 7 KC L p 2 9 4.5 5 0 0 0 - 0 0
·	TD No Yds Avg Lg TD	Sept 17 @ NO W p 4 14 3.5 13 0 1 11 11.0 11 0
Sept 9 @ Cle W IA	15 110 140 111g 2g 15	Sept 24 Hou W p 2 5 2.5 3 0 3 12 4.0 5 0
Sept 16 Bal W IA		Oct 1 Car L p 4 18 4.5 8t 1 1 9 9.0 9 0
Sept 23 @ Ari L IA		Oct 5 @ TB W p 7 53 7.6 31 0 2 10 5.0 7 0
Sept 30 NYG W IA		Oct 15 @ NYJ W S 11 52 4.7 11 1 0 0 - 0 0
Oct 7 @ Pit L p 0 0 - 0	0 0 0 - 0 0	Oct 22 Atl W S 13 76 5.8 25 0 1 6 6.0 6 0
Oct 14 Det L IA		Oct 29 LAC W S 15 44 2.9 10 0 2 10 5.0 11 0
10/28 Atl L IA		Nov 12 @ Den W S 14 55 3.9 9 1 0 0 - 0 0
11/05 @ NO L DNP 11/11 Dal L p 0 0 - 0	0 0 0 - 0 0	Nov 19 @ Oak W S 10 60 6.0 20 0 4 28 7.0 15t 1 Nov 26 Mia W p 15 112 7.5 25 0 1 1 1.0 1 0
11/11 Dal L p 0 0 - 0 11/18 @ Was L p 0 0 - 0	0 0 0 - 0 0	Nov 26 Mia W p 15 112 7.5 25 0 1 1 1 1.0 1 0 Dec 3 @ Buf W p 15 92 6.1 44 0 0 0 - 0 0
11/26 Car L p 5 24 4.8 11	0 0 0 - 0 0	Dec 11 @ Mia L p 5 17 3.4 11 0 5 50 10.0 20 0
12/02 @ Dal L p 2 14 7.0 11	0 0 0 - 0 0	Dec 17 @ Pit W S 13 67 5.2 12 1 1 13 13.0 13 0
12/09 @ TB W p 1 -4 -4.0 -4	- 1 28 28.0 28 0	Dec 24 Buf W S 24 129 5.4 16 1 5 24 4.8 12t 1
12/13 Cin L p 1 3 3.0 3	0 1 -4 -4.0 -4 0	Dec 31 NYJ W S 26 93 3.6 17 1 6 40 6.7 10 1
12/23 Was L p 1 17 17.0 17t	1 0 0 - 0 0	Totals 13-3 16/8 180 896 5.0 44 6 32 214 6.7 20 3
<u>12/30 @ NYG L p 3 15 5.0 8</u>	0 0 0 - 0 0	Playoffs
2012 Totals 4-12 9/0 13 69 5.3 17t	1 2 24 12.0 28 0	Jan 13 Ten W S 15 62 4.1 10 0 9 79 8.8 31 0
2015 New England Patriots RUSHING	DECEMBLO	Jan 21 Jax W S 9 34 3.8 18 0 7 32 4.6 20 0 Feb 4 Phi I S 9 39 4.3 8 0 0 0 - 0 0
	RECEIVING TD No Yds Avg Lg TD	Feb 4 Phi L S 9 39 4.3 8 0 0 0 - 0 0 Totals 2-1 3/3 33 135 4.1 18 0 16 111 6.9 31 0
Sept 10 Pit W S 15 69 4.6 13	0 4 51 12.8 19 0	1000 0 100 41 10 0 10 111 0.0 51 0
Sept 20 @ Buf W S 7 40 5.7 13	1 6 98 16.3 40 0	
Sept 27 Jax W S 8 37 4.6 10	1 5 30 6.0 9 0	
Oct 11 @ Dal W S 6 34 5.7 13	0 8 59 7.4 14 1	
Oct 18 @ Ind W S 4 21 5.3 8	0 3 18 6.0 12 0	
Oct 25 NYJ W IA		
Oct 29 Mia W p 5 19 3.8 11	0 6 93 15.5 19 1	
Nov 8 Was W S 4 14 3.5 9	0 4 39 9.8 15 0	
Nov 15 @ NYG Placed on injured reserve on Nov		
Totals 8-0 7/6 49 234 4.8 13	2 36 388 10.8 40 2	

				D	ION LI	EWIS'	NFL S	TATIS	TICS				
REGU	LAR SEASON				RUSI	HING				RECE	IVING		
Year	Team	GP	GS	Att	Yds	Avg	Lg	TD	No	Yds	Avg	Lg	TD
2011	Philadelphia	15	0	23	102	4.4	20	1	1	-3	-3.0	-3	0
2012	Philadelphia	9	0	13	69	5.3	17t	1	2	24	12.0	28	0
2013	Cleveland	0	0			In	jured Res	serve					
2014	Indianapolis	0	0	0	0	-	0	0	0	0	-	0	0
2015	New England	7	6	49	234	4.8	13	2	36	388	10.8	40	2
2016	New England	7	5	64	283	4.4	15	0	17	94	5.5	16	0
2017	New England	16	8	180	896	5.0	44	6	32	214	6.7	20	3
NFL T	otals	54	19	329	1,584	4.8	44	10	88	717	8.1	40	5
				ETURNS					KOFF RE	TURNS			
Year	Team	No	FC	Yds	Avg	Lg	TD	No	Yds	Avg	Lg	TD	
2011	Philadelphia	0	0	0	-	0	0	31	669	21.6	33	0	
2012	Philadelphia	0	0	0	-	0	0	1	33	33.0	33	0	
2016	New England	0	0	0	-	0	0	2	35	17.5	23	0	
2017	New England	0	0	0	-	0	0	23	570	24.8	103t	1	
NFL T	otals	0	0	0	-	0	0	57	1,307	22.9	103t	1	
					D. 10								
	SEASON	0.0			RUSI			TD			IVING		
Year	Team	GP 0	GS	Att	Yds	Avg	Lg	TD	No	Yds	Avg	Lg	TD
2015	New England	-	0	0	0	-	•	•	0	0	-	0	•
2016	New England	3	2	25	79	3.2	13	1	5	33 111	6.6	13t	1
2017 NFL T	New England	<u>3</u>	3 5	33 58	135 214	4.1 3.7	18 18	0 1	16 21	144	6.9 6.9	31 31	0 1
NFL I	otais	0	Э	30	214	3.7	10	1	21	144	6.9	31	
		Р	UNT R	ETURNS				KIC	KOFF RE	TURNS			
Year	Team	No	FC	Yds	Avg	Lg	TD	No	Yds	Avg	Lg	TD	
2015	New England	0	0	0	-	0	0	0	0	-	0	0	
2016	New England	0	0	0	-	0	0	5	162	32.4	98t	1	
2017	New England	0	0	0	-	0	0	6	106	17.7	27	0	
NFL T		0	0	0	-	0	0	11	268	24.4	98t	1	

Single-Game Highs

Rushing Attempts - 26 vs. N.Y. Jets (12/31/17)

Rushing Yards - 129 vs. Buffalo (12/24/17)

Long Rush - 44 at Buffalo (12/5/17)

Rushing Touchdowns - 1 (10 Times, last vs. N.Y. Jets 12/31/17)

Receptions - 8 at Dallas (10/11/15)

Receiving Yards - 98 at Buffalo (9/20/15)

Long Reception - 40 at Buffalo (9/20/15)

Receiving Touchdowns - 1 (Five times, last vs. N.Y. Jets 12/31/17)

Kickoff Returns - 5 at Atlanta (9/18/11)

Kickoff Return Yards - 113 at Atlanta (9/18/11)

Kickoff Return Long - 103t at Denver (11/12/17)

Kickoff Return Touchdowns - 1 at Denver (11/12/17)

Playoff Single-Game Highs

Rushing Attempts - 15 vs. Tennessee (1/13/18)

Rushing Yards - 62 vs. Tennessee (1/13/18)

Long Rush - 18 vs. Jacksonville (1/21/18)

Rushing Touchdowns - 1 vs. Houston (1/14/17)

Receptions - 9 vs. Tennessee (1/13/18)

Receiving Yards - 79 vs. Tennessee (1/13/18)

Long Reception - 31 vs. Tennessee (1/13/18)

Receiving Touchdowns - 1 vs. Houston (1/14/17)

Kickoff Returns - 3 (Twice, last vs. Philadelphia 2/4/18)

Kickoff Return Yards - 124 vs. Houston (1/14/17)

Kickoff Return Long - 98t vs. Houston (1/14/17)

Kickoff Return Touchdowns - 1 vs. Houston (1/14/17)



PRO: The Titans signed free agent Kendrick Lewis late in the 2018 offseason to add experience to the safety position. Prior to his arrival in Tennessee, the 6-foot, 205-pounder spent two seasons with the Baltimore Ravens. Lewis was originally drafted by the Kansas City Chiefs in the fifth round of the 2010 NFL Draft and played his first four NFL seasons with the club. The Ole Miss product also spent one campaign (2014) with the Houston Texans.

CAREER HIGHLIGHTS:

- In 2014, Lewis established a career-high and led the Texans with 84 tackles and three forced fumbles. Also notched two interceptions, six passes defensed and a fumble recovery.
- In 2011, Lewis started all 16 games at safety for the first time in his career and produced 58 tackles, a career-high 10 passes defensed and three interceptions.
- As a rookie in 2010, Lewis started 10 games for the Chiefs and tallied career-high-tying three interceptions.

TITANS TIDBITS:

- Just prior to the start of his high school senior year, Lewis' family relocated to Georgia from New Orleans immediately following Hurricane Katrina.
- Lewis was initially recruited as a wide receiver out of high school. He played receiver during his first year at Ole Miss before making the switch to defense for his final three collegiate seasons.

CAREER TRANSACTIONS:

- The New Orleans, La., native was originally selected by the Kansas City Chiefs in the fifth round (136th overall) of the 2010 NFL Draft.
- Signed by the Houston Texans as an unrestricted free agent on March 21, 2014.
- Signed by the Baltimore Ravens as an unrestricted free agent on March 17, 2015.
- Released by the Ravens on March 7, 2017.
- Signed by the Titans as a free agent on May 2, 2018.

SEASON RECAPS:

2016 (6/0 - Baltimore): Appeared as a reserve in the first six games and posted a tackle on defense and five special teams stops on coverage units. Placed on injured reserve with a thigh injury on Oct. 22, 2016.

2015 (15/15 - Baltimore): Started 15 games at safety and totaled 60 tackles, five passes defensed and a forced fumble for the NFL's eighthranked defense (337.4 ypg), which finished No. 2 overall (291.1 ypg) and No. 1 against the pass (183.3 ypg) over the season's final eight games. Was inactive for one contest.

- Against St. Louis (11/22), led the Ravens' secondary with a season-high eight tackles for a defense that held the Rams to 131 net passing yards in the 16-13 victory.
- At Miami (12/6), forced a fourth-quarter fumble and posted five solo tackles for a defense that allowed just eight first downs.
- Against Pittsburgh (12/27), recorded five tackles, including a stop for loss, for a defense that allowed 193 net passing yards and snapped the Steelers' streak of six-straight 30-point performances in the 20-17 victory.

2014 (16/16 - Houston): Started all 16 games at safety in his first season with the Texans and notched career-highs with 84 tackles and three forced fumbles. Added two interceptions, including one returned for a touchdown, six passes defensed and a fumble recovery.

• At N.Y. Giants (9/21), recorded a career-high 12 tackles to go along with

a forced fumble.

- At Dallas (10/5), posted three tackles, an interception, a pass defensed and a forced fumble. Forced a DeMarco Murray fumble in the first quarter.
 Intercepted a Tony Romo pass intended for Dez Bryant early in the fourth quarter.
- At Indianapolis (12/14), produced five tackles, two passes defensed and an interception, which he returned 27 yards for a touchdown. Picked off an Andrew Luck pass intended for Colby Fleener and returned it 27 yards for a touchdown.

2013 (16/15, 1/1 - Kansas City): Appeared in all 16 games with 15 starts at safety and registered 56 tackles, an interception and four passes defensed. Started the postseason contest and collected five tackles and a pass defensed.

- At Buffalo (11/3), posted nine tackles, an interception and a pass defensed. Picked off a Jeff Tuel pass intended for Scott Chandler in the second quarter.
- At Indianapolis (1/4), posted five tackles and a pass defensed in the Wild Card matchup.

2012 (9/9 - Kansas City): Started nine games at safety and tallied 26 tackles and two passes defensed. Was inactive for seven games with a shoulder injury.

 Against Denver (11/25), netted five solo tackles before leaving with a shoulder injury.

2011 (16/16 - Kansas City): Started all 16 games at safety for the first time in his career and tallied 83 tackles, a career-high 11 passes defensed and three interceptions.

- At San Diego (9/25), posted four tackles, an interception which he returned 50 yards and a pass defensed.
- At Oakland (10/23), registered five tackles, an interception and a pass defensed. Intercepted a Kyle Boller pass and raced 59 yards for his firstcareer touchdown in the first quarter.

2010 (12/10, 1/1 - Kansas City): Appeared in 12 games with 10 starts at safety as a rookie and established a career-high with three interceptions. Notched 47 tackles, nine passes defensed and a forced fumble. Was inactive for four games. Started his first career postseason contest and posted four tackles.

- At Cleveland (9/19), made his first career start and posted four tackles.
- At Seattle (11/28), recorded three tackles, a pass defensed and his firstcareer interception off Matt Hasselbeck which he returned 22 yards in the second quarter.
- At St. Louis (12/19), established a career-high with two interceptions.

COLLEGE

- Played in 44 games with 38 starts at Mississippi, recording 226 tackles, 10 tackles for loss, three sacks for 34 yards, six interceptions, 18 passes defensed, four forced fumbles, a fumble recovery and two blocked kicks.
 Also recovered a blocked punt for a touchdown. Caught five passes for 31 yards at wide receiver before switching to safety prior to his sophomore season.
- As a senior (2009), started all 13 games at free safety and earned All-SEC honors. Posted a team-high 84 tackles, five tackles for loss, a sack, two interceptions, 10 passes defensed, three forced fumbles and two blocked kicks.
- As a junior (2008), started all 13 games at free safety and led the team with 85 tackles. Led the squad with four interceptions and tied for team

lead with six passes defensed. Also notched 2.5 tackles for loss, one sack, one forced fumble and one fumble recovery.

- As a sophomore (2007), in his first season on defense, played in all 12 games with seven starts - six at free safety and one at strong safety.
 Collected 57 tackles, 2.5 stops for loss and a sack. Also posted two passes defensed and two quarterback hurries.
- As a freshman (2006), appeared in six games as a wide receiver and collected five receptions for 31 yards.
- Graduated from Mississippi with a degree in criminal justice.

PERSONAL:

- Played at O. Perry Walker (New Orleans, La.) High School before moving to Gainesville, Ga.
- Attended Gainesville (Ga.) High School after relocating from New Orleans following Hurricane Katrina, which occured just prior to the start of his senior year (2005).
- Recorded 41 receptions for 740 yards and nine touchdowns as a senior wide receiver. Earned first-team All-State from the Atlanta Journal-Constitution and District 9-AAAAA Player of the Year honors. Was named to the SuperPrep All-Dixie Team.
- Posted 2,260 total yards and 34 combined touchdowns passing, receiving and rushing as a junior.
- Follow Lewis on Twitter at @klewis and Instagram at @im klewis23.
- Born Kendrick Lewis on June 16, 1988 in New Orleans, La.

KENDRICK LEWIS	S' GAME-BY-GAME
2010 Kansas City Chiefs	Playoffs
Date Opp W/L P/S Tot Solo Asst Sk - Yds QBP TFL Int-Yds-TD PD FF FR-Yds SpT Sept 13 SD W D 0	Jan 4 @ Ind L S 5 3 2 0.0 0 NA 0 0 0 0 1 0 0 0 0 Totals 0-1 1/1 5 3 2 0.0 0 NA 0 0 0 0 1 0 0 0 0
Sept 13 SD W p 0 0 0 0.0 0 NA 0 0 0 0 1 0 0 0 0 Sept 19 @ Cle W S 4 2 2 0.0 0 NA 0 0 0 0 0 0 0 0 0	Totals 0-1 1/1 5 3 2 0.0 0 NA 0 0 0 0 1 0 0 0
Sept 26 SF W S 2 1 1 0.0 0 NA 0 0 0 0 1 0 0 0 0	2014 Houston Texans
Oct 10 @ Ind L S 6 2 4 0.0 0 NA 0 0 0 0 0 0 0 0 0 Oct 17 @ Hou L IA	Date Opp W/L P/S Tot Solo Asst Sk - Yds QBP TFL Int-Yds-TD PD FF FR-Yds SpT Sept 7 Was W S 5 4 1 0.0 0
Oct 17 @ Hou L IA Oct 24 Jax W S	Sept 14 @ Oak W S
Oct 31 Buf W S 6 3 3 0.0 0 NA 1 0 0 0 1 0 0 0	Sept 21 @ NYG L S 12 11 1 0.0 0 0 0 0 0 0 1 0 0 0
Nov 7 @ Oak L IA Nov 14 @ Den L IA	Sept 28 Buf W S 6 4 2 0.0 0 0 1 0 0 0 0 0 0 0 0 0 0 0 0 0 0 0
Nov 21 Ari W S 6 4 2 0.0 0 NA 0 0 0 0 0 0 0 0	Oct 9 Ind L S 10 6 4 0.0 0 0 0 0 0 0 0 0 0 0
Nov 28 @ Sea W S 3 2 1 0.0 0 NA 0 1 22 0 1 0 0 0 0	Oct 20 @ Pit L S 6 3 3 0.0 0 0 0 0 0 0 0 0 0 0
Dec 5 Den W IA Dec 12 @ SD L p 4 2 2 0.0 0 NA 0 0 0 0 1 1 0 0 0	Oct 26 @ Ten W S
Dec 19 @ StL W S 1 0 1 0.0 0 NA 0 2 24 0 2 0 0 0 0	Nov 16 @ Cle W S 2 1 1 0.0 0 0 0 0 0 0 0 0 0 0
Dec 26 Ten W S 4 1 3 0.0 0 NA 0 0 0 0 1 0 0 0 0 0 0 0 0 0 0 0 0 0 0	Nov 23 Cin L S 9 4 5 0.0 0 0 1 0 0 0 0 0 0 0 0 Nov 30 Ten W S 5 3 2 0.0 0 0 0 0 0 0 1 0 0 0 0
Totals 10-6 12/10 47 25 22 0.0 0 NA 1 3 46 0 9 1 0 0 0	Dec 7 @ Jax W S 2 2 0 0.0 0 0 0 0 0 1 0 0 0 0
Playoffs	Dec 14 @ Ind L S 5 3 2 0.0 0 0 1 27t 27t 2 0 0 0 0
Jan 9 Bal L S 4 3 1 0.0 0 NA 0 0 0 0 0 0 0 0 0 0 Totals 0-1 1/1 4 3 1 0.0 0 NA 0 0 0 0 0 0 0 0 0 0	Dec 21 Bal W S 4 2 2 0.0 0
	Totals 9-7 16/16 84 52 32 0.0 0 1 4 2 32 27t 6 3 1 0 0
2011 Kansas City Chiefs Date Opp W/L P/S Tot Solo Asst Sk - Yds QBP TFL Int - Yds -TD PD FF FR - Yds SpT	2015 Baltimore Ravens
Sept 11 Buf L S 5 4 1 0.0 0 NA 0 0 0 0 0 0 0 0	Date Opp W/L P/S Tot Solo Asst Sk - Yds QBP TFL Int - Yds -TD PD FF FR - Yds SpT
Sept 18 @ Det L S 5 5 0 0.0 0 NA 0 0 0 0 0 0 0 0 0 0 0 0 0 0 0 0 0	Sept 13 @ Den L S
Sept 25 @ SD L S 4 2 2 0.0 0 NA 0 1 50 0 1 0 0 0 0 0 0 0 0 1 0 0 0 0 0	Sept 20 @ Oak L S 3 1 2 0.0 0 NA NA 0 0 0 0 0 0 0 0 Sept 27 Cin L S 1 0 1 0.0 0 NA NA 0 0 0 1 0 0 0 0
Oct 9 @ Ind W S 4 2 2 0.0 0 NA 0 0 0 0 0 0 0 1	Oct 1 @ Pit W S 2 2 0 0.0 0 NA NA 0 0 0 0 0 0 0
Oct 23 @ Oak W S	Oct 11 Cle L S 6 5 1 0.0 0 NA NA 0 0 0 1 0 0 0 0 0 0 0 0 0 0 0 0 0 0 0
Nov 6 Mia L S 6 4 2 0.0 0 NA 0 0 0 0 1 0 0 0 0	Oct 26 @ Ari L IA
Nov13 Den L S 8 4 4 0.0 0 NA 0 0 0 0 2 0 0 0 0 Nov21 @ NE L S 3 2 1 0.0 0 NA 0 0 0 0 0 0 0 0 0	Nov1 SD W S 6 3 3 0.0 0 NA NA 0 0 0 0 0 0 0 0 Nov15 Jax L S 5 2 3 0.0 0 NA NA 0 0 0 2 0 0 0 0
Nov 21 @ NE L S 3 2 1 0.0 0 NA 0 0 0 0 0 0 0 0 0 Nov 27 Pit L S 5 2 3 0.0 0 NA 0 0 0 0 0 0 0 0 0	Nov15 Jax L S 5 2 3 0.0 0 NA NA 0 0 0 2 0 0 0 0 Nov22 StL W S 8 4 4 0.0 0 NA NA 0 0 0 0 0 0 0 0
Dec 4 @ Chi W S 7 4 3 0.0 0 NA 0 0 0 1 0 0 0 0	Nov 30 @ Cle W S 4 4 0 0.0 0 NA NA 0 0 0 1 0 0 0 1
Dec 11 @ NYJ L S 7 5 2 0.0 0 NA 0 0 0 0 0 0 0 0 0 Dec 18 GB W S 3 2 1 0.0 0 NA 0 0 0 0 1 0 0 0	Dec 6 @ Mia L S 5 5 0 0.0 0 NA NA 0 0 0 0 1 0 0 0 Dec 13 Sea L S 3 1 2 0.0 0 NA NA 0 0 0 0 0 0 0 0 0
Dec 24 Oak L S 5 4 1 0.0 0 NA 0 0 0 0 2 0 0 0 0	Dec 20 KC L S 7 5 2 0.0 0 NA NA 0 0 0 0 0 0 0
Jan 1 @ Den W S 5 3 2 0.0 0 NA 0 0 0 0 0 1 0 0 0 Totals 7-9 16/16 83 53 30 0.0 0 NA 0 3 119 1 11 1 1 0 2	Dec 27 Pit W S 5 2 3 0.0 0 NA NA 0 0 0 0 0 0 0 0 Jan 3 @ Cin L S 3 1 2 0.0 0 NA NA 0 0 0 0 0 0 0 0
Totals 7-9 16/16 83 53 30 0.0 0 NA 0 3 119 1 11 1 1 0 2	Totals 5-11 15/15 60 37 23 0.0 0 NA NA 0 0 0 5 1 0 0 1
2012 Kansas City Chiefs Date Opp W/L P/S Tot Solo Asst Sk - Yds QBP TFL Int - Yds -TD PD FF FR - Yds SpT	2016 Baltimore Ravens
Sept 9 Atl L IA	Date Opp W/L P/S Tot Solo Asst Sk - Yds QBP TFL Int - Yds -TD PD FF FR - Yds SpT
Sept 16 @ Buf L IA Sept 23 @ NO W IA	Sept 11 Buf W p 0 0 0 0.0 0 NA NA 0 0 0 0 0 0 0 1 Sept 18 @ Cle W p 0 0 0 0.0 0 NA NA 0 0 0 0 0 0 0 2
Sept 23 @ NO W IA Sept 30 SD L IA	Sept 18 @ Cle W p 0 0 0 0.0 0 NA NA 0 0 0 0 0 0 0 2 Sept 25 @ Jax W p 0 0 0 0.0 0 NA NA 0 0 0 0 0 0 0 0
Oct 7 Bal L IA	Oct 2 Oak L p 0 0 0.0 0 NA NA 0 0 0 0 0 0 1
Oct 14 @ TB L S 3 3 0 0.0 0 NA 0 0 0 0 0 0 0 0 0 O O O O O O O O O O	Oct 9 Was L p 0 0 0 0.0 0 NA NA 0 0 0 0 0 0 0 1 Oct 16 @ NYG L p 1 1 0 0.0 0 NA NA 0 0 0 0 0 0 0 0
Nov 1 @ SD L S 1 1 0 0.0 0 NA 0 0 0 0 0 0 0 0	Oct 23 @ NYJ L Placed on injured reserve on Oct. 22, 2016
Nov 12 @ Pit L S 2 2 0 0.0 0 NA 0 0 0 0 0 0 0 0 0 0 NA 0 0 0 0 0	Nov 6 Pit W
Nov18 Cin L S 2 2 0 0.0 0 NA 0 0 0 0 0 0 0 0 0 Nov25 Den L S 5 5 0 0.0 0 NA 0 0 0 0 0 0 0 0 0	Nov 10 Cle W Nov 20 @ Dal L
Dec 2 Car W IA	Nov 27 Cin W
Dec 9 @ Cle L IA Dec 16 @ Oak L S 0 0 0 0.0 0 NA 0 0 0 0 1 0 0 0	Dec 4 Mia W Dec 12 @ NE L
Dec 23 Ind L S 3 3 0 0.0 0 NA 0 0 0 1 0 0 0 0	Dec 18 Phi W
Dec 30 @ Den L S 5 4 1 0.0 0 NA 0 <	Dec 25 @ Pit L Jan 1 @ Cin L
	Totals 8-8 6/0 1 1 0 0.0 0 NA NA 0 0 0 0 0 0 5
2013 Kansas City Chiefs Date Opp W/L P/S Tot Solo Asst Sk - Yds QBP TFL Int - Yds -TD PD FF FR - Yds SpT	
Sept 8 @ Jax W S 3 3 0 0.0 0 NA 1 0 0 0 0 0 0 0	
Sept 15 Dal W S 2 2 0 0.0 0 NA 1 0 0 0 1 0 0 0 0 Sept 19 @ Phi W S 3 2 1 0.0 0 NA 0 0 0 0 0 0 0 0 0	
Sept 19 @ Phi W S 3 2 1 0.0 0 NA 0 0 0 0 0 0 0 0 0 Sept 29 NYG W S 1 1 0 0.0 0 NA 0 0 0 0 0 0 0 0 0	
Oct 6 @ Ten W S 3 3 0 0.0 0 NA 0 0 0 0 0 0 0 0	
Oct 13 Oak W S 2 2 0 0.0 0 NA 0 0 0 0 0 0 0 0 0 O OCt 20 Hou W S 4 4 0 0.0 0 NA 1 0 0 0 1 0 0 0	
Oct 27 Cle W S 2 2 0 0.0 0 NA 0 0 0 0 0 0 0 0	
Nov 3 @ Buf W S 9 6 3 0.0 0 NA 0 1 1 0 1 0 0 0 0 Nov 17 @ Den L S 5 4 1 0.0 0 NA 0 0 0 0 0 0 0 0	
Nov17 @ Den L S 5 4 1 0.0 0 NA 0 0 0 0 0 0 0 0 0 0 Nov 24 SD L S 4 3 1 0.0 0 NA 0 0 0 0 0 0 0 0 0 0	
Dec1 Den L S 1 1 0 0.0 0 NA 0 0 0 0 0 0 0 0	
Dec 8 @ Was W S	
Dec 22 Ind L S 4 3 1 0.0 0 NA 0 0 0 0 0 0 0 0	
Dec 29 @ SD L p 2 2 0 0.0 0 NA 0 0 0 0 0 0 0 0 0 0 Totals 11-5 16/15 56 46 10 0.0 0 NA 3 1 1 0 4 0 0 0 0	
10 10 10 10 10 00 TO 10 0.0 0 HA 0 1 1 0 4 0 0 0 0	

					KEN	DRIC	K L	EWI.	5 ' N	FL S	TAT	ISTI	CS						
REGU	LAR SEASON			TAC	KLES						INT	ERCE	PTIOI	NS		FUN	/BLE	S	
Year	Team	GP	GS	Tot	Solo	Asst	Sk	Yds	QBP	TFL	No	Yds	Lg	TD	PD	FF	FR	Yds	SpT
2010	Kansas City	12	10	47	25	22	0.0	0	NA	1	3	46	24	0	9	1	0	0	0
2011	Kansas City	16	16	83	53	30	0.0	0	NA	0	3	119	59t	1	11	1	1	0	2
2012	Kansas City	9	9	26	24	2	0.0	0	NA	0	0	0	-	0	2	0	0	0	0
2013	Kansas City	16	15	56	46	10	0.0	0	NA	3	1	1	1	0	4	0	0	0	0
2014	Houston	16	16	84	52	32	0.0	0	1	4	2	32	27t	1	6	3	1	0	0
2015	Baltimore	15	15	60	37	23	0.0	0	NA	NA	0	0	-	0	5	1	0	0	1
2016	Baltimore	6	0	1	1	0	0.0	0	NA	NA	0	0	-	0	0	0	0	0	5_
NFL T	otals	90	81	357	238	119	0.0	0	1	8	9	197	59t	2	37	6	2	0	8

PLAY	OFFS			TAC	CKLES	i					INT	ERCE	PTIO	NS		FUN	/BLE	S	
Year	Team	GP	GS	Tot	Solo	Asst	Sk	Yds	QBP	TFL	No	Yds	Lg	TD	PD	FF	FR	Yds	SpT
2010	Kansas City	1	1	4	3	1	0.0	0	NA	0	0	0	-	0	0	0	0	0	0
2013	Kansas City	1	1	5	3	2	0.0	0	NA	0	0	0	-	0	0	0	0	0	0
NFI T	otals	2	2	9	6	3	0.0	0	NΔ	0	0	0	_	0	0	0	0	0	0

Single-Game Highs

Tackles - 12 at New York Giants (9/21/14) Interceptions - 2 at St. Louis (12/19/10)

Forced Fumble - 1 (Six times, last at Miami 12/6/15)

Fumble Recovery - 1 (Twice, last vs. Washington 9/7/14)
Passes Defensed - 2 (Six times, last vs. Jacksonville 11/15/15)

Playoff Single-Game Highs

Tackles - 5 at Indianapolis (1/4/14)

Additional Statistics

Special Teams Forced Fumble - 1 at Cleveland (9/18/16) Touchdowns - 2 (59-yard interception return at Oakland

10/23/11; 27-yard interception return at Indianapolis (12/14/14)



PRO: The Titans signed unrestricted free agent Bennie Logan during the 2018 offseason to add experience and run-stuffing ability to the interior of the defensive front. Prior to his arrival in Tennessee, the 6-foot-2-inch, 315-pounder spent one season with the Kansas City Chiefs. Logan was originally drafted in the third round of the 2013 NFL Draft and played his first four NFL seasons with the Philadelphia Eagles.

CAREER HIGHLIGHTS:

- Over his first five seasons in the NFL (2013-17), Logan ranked ninth among defensive linemen in "stuffs" (a tackle for loss on a rushing attempt) with 31, according to STATS, Inc.
- In 2016, Logan posted 33 tackles and a career-best 2.5 sacks.
- In 2015, Logan produced a career-high 67 tackles and nine stops for loss.

TITANS TIDBITS:

- At Louisiana State, it has become a customary tradition for a player who possesses a selfless attitude to don the prestigious No. 18 jersey. The tradition of the number, which has become synonymous with success both on and off the field, originated in 2003 when LSU quarterback Matt Mauck helped guide the school to its first national championship since 1958. Entering his junior season, Logan was presented with the honor by graduating LSU defensive back Brandon Taylor.
- Logan credits his grandmother, Ella Faye Bonner, and his cousin, Harry Gary, as the two biggest influences in his life. "My grandmother is my hero because when my mother passed away, she took me in and raised me from junior high to high school and even helped me through college," said Logan. "My cousin, Harry, pushed me to work hard and motivated me and stayed on me. He paid for me to go to LSU's camp and that's when I really came onto the scene. Without him helping me by paying for me to go the camp and by pushing me to work hard, I wouldn't be in the place that I am right now."

CAREER TRANSACTIONS:

- The Coushatta, La., native was originally selected by the Philadelphia Eagles in the third round (67th overall) of the 2013 NFL Draft.
- Signed by the Kansas City Chiefs as an unrestricted free agent on March 13, 2017.
- Signed by the Titans as an unrestricted free agent on April 9, 2018.

SEASON RECAPS:

2017 (15/12, 1/1 - Kansas City): Saw action in 15 games with 12 starts in his first season with the Chiefs. Tallied 52 tackles, 1.5 sacks, nine stops for loss, three quarterback pressures and a pass defensed. Was inactive for the regular season finale. Started the postseason contest and posted a tackle.

- Against Philadelphia (9/17), notched two tackles, including a sack, a quarterback pressure and a pass defensed.
- Against Denver (10/30), recorded five tackles, a half sack and a quarterback pressure.
- At N.Y. Jets (12/3), posted six tackles, including two stops for loss.

2016 (13/13 - Philadelphia): Started all 13 games he appeared in and collected 33 tackles, 2.5 sacks, six quarterback pressures, five stops for loss, two forced fumbles and a fumble recovery. Was inactive for three contests.

- Against Pittsburgh (9/25), notched three tackles, including a sack and a stop for loss.
- At Detroit (10/9), registered three tackles, a sack and two tackles for loss.
- At Cincinnati (12/4), posted two tackles and forced a fumble which he

recovered.

 Against Washington (12/11), amassed six tackles, a half sack and a quarterback pressure.

2015 (14/14 - Philadelphia): Started 14 games and registered a careerbest 67 tackles, a sack, nine stops for loss and two quarterback pressures. Was inactive for one contest before being placed on injured reserve on Jan. 2, 2016.

- Against Dallas (9/20), recorded season-high seven tackles.
- Against New Orleans (10/11), posted six tackles, three stops for loss and a sack of Drew Brees.
- Against Miami (11/15), notched five tackles, including two stops for loss.

2014 (16/16 - Philadelphia): Started all 16 games for the first time in his career and collected 61 tackles, eight stops for loss, a quarterback pressure, a pass defensed and a forced fumble.

- At Indianapolis (9/15), tied a career-high eight tackles, including a stop for loss.
- Against Washington (9/21), matched his career-high with eight tackles and a tackle for loss.
- Against Tennessee (11/23), forced a fumble against Bishop Sankey, the first of his career.

2013 (16/8, 1/0 - Philadelphia): Saw action in all 16 games with eight starts as a rookie and totaled 43 tackles, two sacks, five quarterback pressures, five stops for loss, a pass defensed and a fumble recovery. Played in his first career postseason game and collected five tackles.

- At N.Y. Giants (10/6), recorded two tackles, a sack and a quarterback pressure. Dropped Eli Manning for his first career sack late in the fourth quarter.
- At Tampa Bay (10/13), posted two tackles, a sack and two quarterback pressures.
- At Green Bay (10/10), notched a career-high eight tackles and a quarterback pressure.
- Against Arizona (12/1), produced four tackles and his first career fumble recovery.

COLLEGE

- Appeared in 30 games with 25 starts at Louisiana State and totaled 107 tackles, 12.5 tackles for loss and five sacks. Opted to forgo his senior season and enter the 2013 NFL Draft.
- As a junior (2012), played in all 13 games with 12 starts and earned second team All-SEC honors from the Associated Press in what was his second year as a starter on the defensive line for the Tigers. Finished the year with 45 tackles, 5.5 tackles for loss and two sacks. Added a pair of blocked field goals, three pass breakups and a pair of quarterback hurries.
- As a sophomore (2011), played in all 14 games with 13 starts and shined in his first season as a starter on the defensive line. Finished the year ranked sixth on the team with 57 total tackles, including 6.5 tackles for loss and three sacks.
- As a redshirt freshman (2010), played in three games. Posted five tackles against Louisiana-Monroe, including a tackle for a loss.
- Redshirted during his first year with the Tigers in 2009.
- Majored in general studies at Louisiana State.

PERSONAL:

- Attended Red River High School where he was a four-year starter.
- Earned District 3-2A Defensive MVP and 2A first-team honors as a senior after registering 116 tackles, 30 tackles for loss and 15 sacks.

- Selected as the District 3-2A Defensive Co-MVP and received first-team all-state accolades following a junior season where he posted 93 tackles and 15 tackles for loss.
- Also participated in track and field (discus, shotput and javelin) and played basketball in high school.
- Has seven siblings Lacey, Jeremy, Corey, Adrian, Jessica, Carl and Mark
- Logan's hobbies include horseback riding, fourwheeling, hunting and playing basketball.
- Follow Logan on Twitter and Instagram at @da_king_son18.
- Born Bennie Cordell Logan on Dec. 28, 1989 in Coushatta, La.

										В	ΕN	N	E	L()G	Al	ď	G GA	ME-	·B	Y-(ЗA	M	Ε											
2013 Phi	ladelnhi	Fanl	20															Nov 15	Mia	L	S	5	3	2	0.0	0	0	2	0	0	0	0	0 0	0	0
Date	Орр	W/L	P/S	Tot S	Solo A	sst	Sk	- Yds	QBP	TFL	Int - Y	ds -T	D PD	FF	FR - Y	'ds Sr	ıΤ	Nov 22	TB	Ĺ	S	6	5 6	0	0.0	0	0	1	0	0	-	•	0 0	0	0
Sept 9	@ Was		D	0	0	0	0.0	0	0	0	0		0 0	0	0		0	Nov 26	@ Det	Ĺ	S	4	4	0	0.0	0	0	1	0	0	•		0 0	0	0
Sept 15	SD	L	D	2	1	1	0.0	0	0	0	0	0	0 0	0	0	0	0	Dec 6	@ NE	W	S	1	1	0	0.0	0	0	0	0	0	0	-	0 0	0	0
Sept 19	KC	L	p	0	0	0	0.0	0	0	0	0	0	0 0	0	0	0	0	Dec 13	Buf	W	S	3	2	1	0.0	0	0	0	0	0	0	0	0 0	0	0
Sept 29	@ Den	L	p	2	1	1	0.0	0	0	0	0	0	0 0	0	0	0	0	Dec 20	Ari	L	S	5	3	2	0.0	0	0	0	0	0	0	0	0 0	0	0
Oct 6	@ NYG	W	p	2	2	0	1.0	4	1	1	0	0	0 0	0	0	0	0	Dec 26	Was	L	IA														
Oct 13	@ TB	W	р	2	2	0	1.0	5	2	1	0	0	0 0	0	0	0	0	Jan 3	@ NYG	W				Р	laced	on injur	ed rese	rve on	Jan.	2, 201	6				
Oct 20	Dal	L	р	1	1	0	0.0	0	0	0	0	0	0 0	0	0	0	0	Totals		7-9	14/14	67	53	14	1.0	7	2	9	0	0	0	0	0 0	0	0
Oct 27	NYG	L	р	2	1	1	0.0	0	0	0	0	0	0 0	0	0	•	0																		
Nov 3	@ Oak	W	S	4	2	2	0.0	0	0	0	0	0	0 0	0	0	0	0	2016 Phi	ladelphia																
Nov 10	@ GB	W	S	8	4	4	0.0	0	1	0	0	0	0 0	0	0	•	0	Date	Орр	W/L	P/S	Tot S	olo A	sst		- Yds	QBP	TFL	Int -	Yds -	TD P	PD F	F FR	- Yds	SpT
Nov 17	Was	W	S	3	2	1	0.0	0	0	1	0	0	0 0	0	0	•	0	Sept 11	Cle	W	S	1	0	1	0.0	0	0	0	0	0	0	0	0 0	0	0
Dec 1	Ari	W	S	4	3	1	0.0	0	0	0	0	0	0 0	0	1	•	0	Sept 19	@ Chi	W	S	1	1	0	0.0	0	0	0	0	0	0	0	1 0	0	0
Dec 8	Det	W	S	5	2	3	0.0	0	0	1	0	0	0 0	0	0	•	0	Sept 25	Pit	W	S	3	2	1	1.0	8	1	1	0	0	•	•	0 0	0	0
Dec 15	@ Min	W	S	3	2	1	0.0	0	1	0	0	0	0 1	0	0	•	0	Oct 9	@ Det	L	S	3	3	0	1.0	1	2	2	0	0	•	•	0 0	0	0
Dec 22	Chi	W	S	2	1	1	0.0	0	0	1	0	0	0 0	0	0	•	0	Oct 16	@ Was	L	S	2	2	0	0.0	0	0	0	0	0	0	0	0 0	0	0
Dec 29	@ Dal	W	S	3	1	2	0.0	0	0	0	0	_	0 0	0	0	-	0	Oct 23	Min		IA														
Totals		10-6	16/8	43	25	18	2.0	9	5	5	0	0	0 1	0	1	0	0	Oct 30	@ Dal	L	IA														
Playoffs	NO			-	4		0.0	^	^	^	0	٥	^ ^	^	0	0	^	Nov 6	@ NYG	L	IA	_	_	_		_		_	_	_				_	_
Jan 4	NO	L	p	5	4	1	0.0	0	0	0	0		0 0		0		0	Nov 13	Atl	W	S	0	0	0	0.0	0	1	0	0	0	•	-	0 0	0	0
Totals		0-1	1/0	5	4	1	0.0	0	0	0	0	0	0 0	0	0	0	0	Nov 20	@ Sea	L	S	3	1	2	0.0	0	1	0	0	0	•	-	0 0	0	0
0044 DL:																		Nov 28	GB	L	S	4	0	4	0.0	0	0	0	0	0	0	0	0 0	0	0
2014 Phi	Opp			T-4 C	A		Sk	Vda	ODD	TEI	Im4 V	/da T	חם ח	гг	ED V	/da C.	т.	Dec 4	@ Cin	L	S	2	1	1	0.0	0	0	0	0	0	0	0	1 1	0	0
Date Sont 7	- 1.1.	W/L W	S S	Tot S	2 2	()	0.0	- Yds 0	QBP 0	TFL 0	0	08 -1	0 O	0	0	'ds Sp O	0	Dec 11	Was	L	S	6	4	2	0.5	3	1	0	0	0	•	•	0 0	0	0
Sept 7	Jax	W	S	8	7	1		-	0	4	0	-	0 0	0	0	-	-	Dec 18	@ Bal	L	S	5	4	1	0.0	0	0	2	0	0	0	•	0 0	0	0
Sept 15	@ Ind Was	W	S	8	8	0	0.0	0	0	1	0	0	0 0	0	0		0	Dec 22	NYG	W	S	1	1	0	0.0	0	0	0	0	0	•	-	0 0	0	0
Sept 21 Sept 28	@ SF	L	S	4	3	1	0.0	0	0	0	0	0	0 0	0	0	-	0	Jan 1	Dal	W	S	2	7	1	0.0	0	0	0	0	0			0 0	0	0_
Oct 5	© Sr StL	W	S	3	1	2	0.0	0	0	0	0	0	0 0	0	0	-	0	Totals		7-9	13/13	33	20	13	2.5	12	6	5	0	0	0	0	2 1	0	0
Oct 12	NYG	W	S	2	2	0	0.0	0	0	0	0	0	0 0	0	0	-	0	0047 1/	0:4	01:-4															
Oct 12	@ Ari	L	S	4	3	1	0.0	0	1	0	0	0	0 0	0	0	-	0	Date	isas City		P/S	Tot C	Solo A	o o é	Sk	- Yds	QBP	TFL	Int -	Vda .	TD E	D F	F FR	Vda	CnT
Nov 2	@ Hou	W	S	3	3	0	0.0	0	0	2	0	0	0 0	0	0	-	0	Sept 7	Opp @ NE	W	S	5	2 2	3	0.0	- rus	QDF ()	0	0	1 us -			0 0	1 us	0 0
Nov 10	Car	W	S	5	5	0	0.0	0	0	0	0	0	0 0	0	0	-	0	Sept 17	Phi	W	S	2	1	1	1.0	9	1	1	0	0	0	•	0 0	0	0
Nov 16	@ GB	Ľ	S	1	1	0	0.0	0	0	1	0	0	0 0	0	0	-	0	Sept 17	@ LAC	W	S	2	2	0	0.0	0	1	1	0	0	•		0 0	0	0
Nov 23	Ten	W	S	1	1	0	0.0	0	0	'n	0	0	0 0	1	0	0	0	Oct 2	Was	W	S	4	4	0	0.0	0	0	0	0	0	0	-	0 0	0	0
Nov 27	@ Dal	W	S	5	2	3	0.0	0	0	0	0	0	0 0	0	0	-	0	Oct 8	@ Hou	W	P	3	3	0	0.0	0	1	1	0	0	0	0	0 0	0	0
Dec 7	Sea	Ľ	S	3	2	1	0.0	0	0	0	0	0	0 0	0	0	•	0	Oct 15	⊌ ⊓ou Pit	ı v	S	3	1	2	0.0	0	0	n	N	0	0	0	0 0	0	0
Dec 14	Dal	Ĺ	S	7	4	3	0.0	0	0	2	0	•	0 0	0	0	-	0	Oct 19	@ Oak	ī	S	6	4	2	0.0	0	n	n	N	n	U	0	0 0	0	0
Dec 14	@ Was	_	S	3	3	0	0.0	0	0	0	0	•	0 0	0	0	•	0	Oct 30	Den	W	S	5	4	1	0.5	0.5	1	0	0	0	0	0	0 0	0	0
Dec 28	@ NYG		S	2	2	0	0.0	0	0	1	0	•	0 0	0	0		0	Nov 5	@ Dal	ľ	S	2	1	1	0.0	0.5	n	1	n	n	U	0	0 0	٥	0
Totals	2 0		16/16			12	0.0	0	1	8	0		0 1	1	0		0	Nov 19	@ NYG	i	S	4	1	3	0.0	0	0	1	N	0	0	0	0 0	0	0
				•.		-		•		•	•	•		•	•	•	-	Nov 26	Buf	Ĺ	S	6	4	2	0.0	0	0	1	0	0	0	0	0 0	0	0
2015 Phi	ladelphia	a Eagle	es															Dec 3	@ NYJ	ī	P	6	4	2	0.0	0	0	2	0	0	0	•	0 0	0	0
Date	Орр	W/L		Tot S	olo A	sst	Sk	- Yds	QBP	TFL	Int - Y	'ds -T	D PD	FF	FR - Y	'ds Sp	T	Dec 10	Oak	W	S	0	0	0	0.0	0	0	0	0	0	•		0 0	0	0
Sept 14	@ Atl	L	S	6	6	0	0.0	0	0	1	0		0 0	0	0	•	0	Dec 16	LAC	W	S	2	2	0	0.0	0	0	0	0	0	•	•	0 0	0	0
Sept 20	Dal	Ĺ	S	7	5	2	0.0	0	0	0	0	0	0 0	0	0	0	0	Dec 24	Mia	W	P	2	2	0	0.0	0	0	1	0	0	•	•	0 0	0	0
Sept 27	@ NYJ	W	S	6	4	2	0.0	0	0	0	0	0	0 0	0	0	0	0	Dec 31	@ Den		ΙA	-	-	·	0.0	,	,	•	•	·	•	•	- 0	,	•
Oct 4	@ Was		S	6	6	0	0.0	0	1	0	0	0	0 0	0	0	0	0	Totals	J 20.1		15/12	52	35	17	1.5	9.5	3	9	0	0	0	1	0 0	0	0
Oct 11	NO	W	S	6	4	2	1.0	7	1	3	0	0	0 0	0	0	-	0	Playoffs				J_				310	٠	٠	•	٠	٠	•		•	•
Oct 19	NYG	W	S	5	3	2	0.0	0	0	1	0	0	0 0	0	0		0	Jan 6	Ten	L	S	1	0	1	0.0	0.0	0	0	0	0	0	0	0 0	0	0
Oct 25	@ Car	L	S	4	3	1	0.0	0	0	0	0	0	0 0	0	0	0	0	Totals		0-1	1/1	1	0	1	0.0	0.0	0	0	0	0	_		0 0	0	0
Nov 8	@ Dal	W	S	3	3	0	0.0	0	0	0	0	0	0 0	0	0		0			٠.		•	•	•		<i></i>	•	٠	•	٠	-	-		•	•
																		I																	

					BEL	INIE	LOC	iAN'	S Ni	·LS	IAIL	5110	;5						
REGU	LAR SEASON			TAC	KLES						INT	ERCE	PTIOI	NS		FUN	/IBLES	S	
Year	Team	GP	GS	Tot	Solo	Asst	Sk	Yds	QBP	TFL	No	Yds	Lg	TD	PD	FF	FR	Yds	SpT
2013	Philadelphia	16	8	43	25	18	2.0	9.0	5	5	0	0	0	0	1	0	1	0	0
2014	Philadelphia	16	16	61	49	12	0.0	0.0	1	8	0	0	0	0	1	1	0	0	0
2015	Philadelphia	14	14	67	53	14	1.0	7.0	2	9	0	0	0	0	0	0	0	0	0
2016	Philadelphia	13	13	33	20	13	2.5	12.0	6	5	0	0	0	0	0	2	1	0	0
2017	Kansas City	15	12	52	35	17	1.5	9.5	3	9	0	0	0	0	1	0	0	0	0
NFL To	otals	74	63	256	182	74	7.0	37.5	17	36	0	0	0	0	3	3	2	0	0

PLAY	OFFS			TAC	KLES	i					INT	ERCE	PTIO	NS		FUN	/IBLE	S	
Year	Team	GP	GS	Tot	Solo	Asst	Sk	Yds	QBP	TFL	No	Yds	Lg	TD	PD	FF	FR	Yds	SpT
2013	Philadelphia	1	0	5	4	1	0.0	0.0	0	0	0	0	Ō	0	0	0	0	0	0
2017	Kansas City	1	1	1	0	1	0.0	0.0	0	0	0	0	0	0	0	0	0	0	0
NFL T	otals	2	1	6	4	2	0.0	0.0	0	0	0	0	0	0	0	0	0	0	0

Single-Game Highs

Tackles - 8 (Three times, last vs. Washington 9/21/14) Sacks - 1.0 (Six times, last vs. Philadelphia 9/17/17) Tackles for Loss - 2 (Five times, last at New York Jets

Forced Fumble - 1 (Three times, last at Cincinnati 12/4/16) Fumble Recovery - 1 (Twice, last at Cincinnati 12/4/16) Quarterback Pressures - 2 (Twice, last at Detroit 10/9/16) Passes Defensed - 1 (Three times, last vs. Philadelphia 9/17/17)

Playoff Single-Game Highs

Tackles - 5 vs. New Orleans (1/4/14)



Captain: 2015, 2016, 2017

PRO: The Titans used the second overall pick in the 2015 NFL Draft on Oregon guarterback Marcus Mariota. In his first three NFL seasons, Mariota passed for 9,476 yards and 58 touchdowns, while rushing for 913 yards and nine more scores. His 93.8 passer rating in his first two seasons ranked sixth in NFL history for a player's first two NFL campaigns, trailing only Kurt Warner (107.9), Dan Marino (104.5), Nick Foles (101.0), Russell Wilson (100.6) and Ben Roethlisberger (98.3). As a rookie, the 6-foot-4inch, 222-pound signal caller validated his draft selection by posting the third-highest passer rating in franchise history (91.5) and the fifth-highest rookie completion percentage in NFL history (62.2). He was the first player in franchise history to open his rookie season in Week 1 as the starting quarterback. He became the second rookie quarterback in NFL history (Peyton Manning) to complete three touchdown passes in four different games and the only NFL rookie to record two games with four touchdown passes and no interceptions. Mariota was the fifth Heisman Trophy winner to be drafted by the Oilers/Titans (Derrick Henry became the sixth in 2016), joining Billy Cannon, Earl Campbell, Mike Rozier and Eddie George.

CAREER HIGHLIGHTS:

- In 2017, Mariota led the Titans to their first playoff berth in nine years and their first postseason victory since January 2004. He completed 281 of 453 passes for 3,232 yards with 13 touchdowns and tied a career-high with 60 rushes for 312 yards with a career-best five rushing touchdowns. He engineered five game-winning drives, including four in the regular season and one in the postseason.
- In 2016, Mariota completed 276 of 451 passes for 3,426 yards and ranked fourth in the AFC and 10th in the NFL with a 95.6 passer rating and sixth in the AFC and tied for 10th in the NFL with 26 touchdown passes. He was named first alternate for the Pro Bowl but was unable to play because of injury.
- Mariota's 16 games with at least two touchdown passes in his first two NFL seasons tied for third all-time in the NFL, equaling Peyton Manning and Russell Wilson and trailing only Dan Marino (22) and Derek Carr (17).
- Mariota was named AFC Offensive Player of the Month for November 2016 after completing 86 of 130 passes for 1,124 yards with 11 touchdowns and two interceptions for a 115.0 passer rating, in addition to rushing for 89 vards and a score.
- During his rookie season, Mariota completed 230 of his 370 passes for 2,818 yards, 19 touchdowns—all franchise rookie records—while throwing only 10 interceptions. His 91.5 passer rating ranks third in franchise history behind only Steve McNair's 2003 MVP season (100.4) and Pro Football Hall of Famer Warren Moon's 1990 AP Offensive Player of the Year campaign (96.8).
- Mariota set a franchise rookie record by completing 62.2 percent of his passes. That was the fifth-highest percentage by a rookie quarterback in NFL history and the eighth-highest completion percentage in a season by any quarterback in Titans/Oilers history.
- Mariota joined Peyton Manning (1998) as the only rookie quarterbacks in NFL history to complete three touchdown passes in four different games, and he became the lone NFL rookie to ever record two games with four touchdown passes and no interceptions (Sept. 13 at Tampa Bay and Nov. 8 at New Orleans).
- Mariota's 252 rushing yards in 2015 included an 87-yard touchdown run against Jacksonville (Dec. 6), which was the fifth-longest rushing play in franchise history.
- Prior to Mariota in 2015, the last NFL player to record touchdowns of at least 40 yards passing, rushing and receiving in the same season was Walter Payton in 1983.
- · At the 2015 NFL Scouting Combine, he finished among the top three

quarterbacks in the 40-yard dash, vertical jump, broad jump, three-cone drill and 20-yard shuttle. His 4.52-second 40-yard dash gave him the fastest quarterback time at the Combine since Robert Griffin III's 4.41 in 2012.

- Mariota earned a 36-5 starting record as a starter at Oregon. He completed at least one touchdown pass in all 41 games during his three seasons there, which ranks second in NCAA history. He became one of four players in FBS history to pass for over 10,000 yards (10,796) and run for over 2,000 yards (2,237) in a career (Dan LeFevour, Robert Griffin III and Colin Kaepernick).
- Mariota was awarded the Heisman Trophy on Dec. 13, 2014. He became the first winner from the University of Oregon and the first player born in Hawaii to receive the honor. In the balloting, he received 2,534 total points, or 90.9 percent of the total points possible. Only one player in Heisman history—Ohio State quarterback Troy Smith in 2006—garnered a higher percentage. Mariota received 788 first-place votes, while the runner-up, Wisconsin running back Melvin Gordon, received 1,250 total points and 37 first-place votes. Alabama wide receiver Amari Cooper finished third with 1,023 points and 49 first-place votes. The point total is reached by a system of three points for a first place vote, two for a second and one for a third.
- As a junior in 2014, Mariota led Oregon to an appearance in the College Football Playoff Championship Game after completing 304 of 445 passes for 4,454 yards with 42 touchdown passes and only four interceptions. He also rushed for 770 yards and 15 touchdowns and even caught a touchdown pass. His 58 total touchdowns in a season (passing, rushing and receiving) shattered the previous Pac-12 record of 41 (Matt Barkley, 2011).

TITANS TIDBITS:

- In 2016, Mariota launched of his Motiv8 Foundation, which serves the communities of Middle Tennessee, Eugene and Honolulu. The Motiv8 Foundation aims to create and support economic and educational programs and athletic activities to provide an alternative outlet for youth of troubled neighborhoods and backgrounds. The Foundation's programming centers around the tools for success that will allow more children to fully matriculate through grade-school and eventually attend college. Since its launch, the Motiv8 Foundation has awarded hundreds of thousands of dollars towards healthy lifestyle programming, and will continue to fulfill its mission through signature programs, strategic partnerships and fundraising initiatives
- The Motiv8 Foundation puts on two full scale golf tournaments in Honolulu and Portland. Both tournaments are in their second year. The Honolulu tournament is presented by First Hawaiian Bank and features high level sponsors Nissan, Heisman Trophy, Beats by Dre, Nike, See More Putters, Island Insurance and Albert Chong and Associates. The Portland tournament is presented by Dutch Bros. and was held at Langdon Farms Golf Club for the first time in 2018.
- The Motiv8 Foundation has put the spotlight on homelessness and recently fed 5,000 homeless and workers in the homeless field on Oahu and Maui and additionally donated 1,000 pounds of dog food to two dog shelters on Oahu. Motiv8 continues to grow in its work with the homeless and will be hosting a job fair for homeless families and will be also donating a year supply of toiletries to more than 30 shelters across the state of Hawaii.
- Mariota has a special place in his heart for children and remembers the
 impact attending a game had on him when he was growing up. Annually,
 Motiv8 gives nearly 2,000 young students a football game experience to
 remember. Motiv8 sponsors the attendance of 1,200+ kids to a University
 of Hawaii game, 300+ kids to a Oregon Ducks game and more than a 100

kids to a Tennessee Titans game. The kids are treated to a game ticket, meal at the game, Motiv8 t-shirt and transportation to the game.

- Motiv8 also continues to be a major player in high school football in the state of Hawaii with is presenting sponsorship of the nationally televised Polynesian Bowl featuring the nation's top football players including every nationally ranked Polynesian player in America, Hawaii High School allstar game - Life Champions Bowl and the scholarship generating GPA Showcase Hawaii.
- In 2018, the Motiv8 Foundation launched the Ardel Deppe Community Football Coach Award. The award recognizes three Hawaii football coaches (one top winner) from any level of play who best exemplify Marcus' grandfather's spirit of going the extra mile and giving back to the community. The winners all receive Riddell equipment allowances with the winner receiving \$10,000 in equipment value.
- He is the oldest son of Toa and Alana Mariota. His younger brother, Matthew, is a tight end at Oregon.
- Mariota credits much of his athletic success to playing soccer in his youth. By the time he was eight years old, he was wearing a soccer jersey with the number 8, and he has kept the jersey number ever since then.
- During his time in Eugene, Mariota became a fixture at the Boys and Girls Club of Emerald Valley, spending time on a weekly basis with kids at the center. For his efforts in the community, he was awarded with the inaugural Play It Forward Award at the 63rd Annual Oregon Sports Awards in June 2015.

CAREER TRANSACTIONS:

 The Honolulu, Hawaii, native was selected by the Titans in the first round (second overall) of the 2015 NFL Draft.

SEASON RECAPS:

2017 (15/15, 2/2): Started 15 games at quarterback and completed 281 of 453 passes for 3.232 vards with 13 touchdowns and 15 interceptions. Tied a career-high with 60 rushes for 312 yards with a career-best five rushing touchdowns. Was inactive for one contest. Started his first two career postseason contests and completed 41 of 68 passes for 459 yards with four touchdowns and an interception. Rushed 12 times for 83 yards. Has engineered nine career comeback performances (including the playoffs), defined as a game-winning drive when the team trailed or was tied in the fourth quarter or overtime, including five in 2017 (vs. IND, at CLE, vs. CIN, at IND, at KC). Tied for second on the team with five rushing touchdowns. Has posted 13 career games with a 100.0 or better passer rating, including three in 2017 (vs. SEA, vs. BAL, at SF). Has registered five career games with at least 300 passing yards, including two in 2017 (vs. IND, at PIT). Has led the team in rushing yards three times in 2017 (at HOU, vs. JAX, at NE). Posted a career-long 75-yard touchdown pass at Pittsburgh (11/16/17). Moved into fifth place in franchise history in career passing yards at Pittsburgh (11/16/17).

- At Jacksonville (9/17), started at quarterback and completed 15 of 27 passes for 215 yards with a touchdown and an interception. Carried the ball six times for 24 yards. Set up the Titans second touchdown of the day with a 42-yard bomb to Taywan Taylor down the left sideline in the third quarter. Gave the Titans a 30-3 lead with a 32-yard touchdown toss to Jonnu Smith with 9:57 remaining in the fourth quarter.
- Against Seattle (9/24), completed 20 of 32 passes for 225 yards with two touchdowns for a 104.3 passer rating. Rushed the ball seven times for 27 yards. Extended the Titans' opening scoring drive with a 17-yard strike to Eric Decker on third-and-15 late in the first quarter. Kept the Titans' second scoring drive alive with a pair of third-down conversions: a six-yard pass to Rishard Matthews on third-and-two and a seven-yard connection to Delanie Walker on third-and-three in the second quarter. Connected on six of seven passes for 47 yards during the Titans' two-minute drive that resulted in a field goal as time expired in the first half. Gave the Titans a 16-14 lead with a 55-yard touchdown pass to Matthews on a wide receiver screen with 7:34 left to play in the third quarter. Increased the Titans lead to 23-14 with a 24-yard touchdown pass to Jonnu Smith with 3:50 left to play in the third quarter.
- At Houston (10/1), started at quarterback but left the game after a half with an injury.
- Against Indianapolis (10/16), started at quarterback and completed 23 of 32 passes for 305 yards with a touchdown for a 99.2 passer rating. Extended the Titans' second scoring drive with an 18-yard pass to DeMarco Murray on third-and-seven in the first quarter. Kept the Titans' second quarter field goal drive alive with an 11-yard toss to Murray on third-and-two in the second stanza. Converted a third-and-six with an eight-yard pass to Eric Decker during a scoring drive in the third quarter. Extended the Titans'

initial touchdown drive with a pair of third-down conversions: a one-yard sneak on fourth-and-one and a 16-yard strike to Rishard Matthews on third-and-12 in the fourth quarter. Gave the Titans a 29-22 lead with a 53-yard touchdown bomb to Taywan Taylor with 5:29 left to play in the game.

- At Cleveland (10/22), started at quarterback and completed 21 of 34 passes for 203 yards. Rushed once for eight yards and a first down. Was credited with his sixth career career game-winning drive in 33 career starts. Extended the Titans' second scoring drive with a pair of third down conversions: a seven-yard pass to Delanie Walker on third-and-five and an eight-yard rush on third-and-seven in the second quarter. Kept the Titans' game-winning scoring drive alive with an eight-yard pass to Rishard Matthews on third-and-three in overtime.
- Against Baltimore (11/5), started at quarterback and completed 19 of 28 passes for 218 yards with two touchdowns and an interception for a 100.0 passer rating. Rushed three times for six yards. Kickstarted the Titans' opening scoring drive with a 29-yard pass to Rishard Matthews on the first play of the game. Gave the Titans a 10-3 lead with a 16-yard touchdown toss to Matthews with 1:04 left to play in the opening quarter. With the score reached 50 career touchdown passes and did so in his 34th career game, which ranks second in franchise history. In the first quarter, attempted the 1,000th pass of his three-year career and since 1991, among all quarterbacks attempting their first 1,000 career passes, Mariota's 92.0 passer rating ranked eighth. Extended the Titans' gamewinning touchdown drive with a six-yard pass to Derrick Henry on third-and-three in the fourth quarter. Gave the Titans a 23-13 lead with an 11-yard touchdown pass to Eric Decker on third-and-three in the fourth quarter.
- Against Cincinnati (11/12), started at quarterback and engineered his seventh career comeback performance. Completed 25 of a career-high tying 44 pass attempts for 264 yards with a touchdown and an interception. Rushed six times for 51 yards. Kickstarted the Titans' opening touchdown drive with a 28-yard scramble off left end in the first quarter. Extended the Titans' opening touchdown drive with a six-yard toss to Delanie Walker on third-and-four in the first quarter. Kept the Titans' scoring drive just before the half alive with an eight-yard pass to Rishard Matthews on third-and-five. Gave the Titans a 24-20 advantage with the game-winning scoring strike to DeMarco Murray from seven yards out with 36 seconds remaining in the game.
- At Indianapolis (11/26), started at quarterback and completed 17 of 25 passes for 184 yards with a touchdown and two interceptions on his way to orchestrating his eighth career comeback performance. Kept the Titans' opening drive alive with a 17-yard strike to Eric Decker on third-and-six in the first quarter. Cut the Colts' lead to 16-13 with a two-yard touchdown toss to Delanie Walker late in the third quarter.
- At San Francisco (12/17), started at quarterback and completed 23 of 33 passes for 241 yards with two touchdowns for a 110.8 passer rating. Rushed twice for four yards. Kept the Titans' first scoring drive alive with a 21-yard pass to Rishard Matthews on third-and-two late in the first quarter. Cut the 49ers' lead to 16-10 with a four-yard touchdown toss to Delanie Walker with 29 seconds left to play in the first half. Completed five of six passes for 64 yards during the touchdown drive before halftime. Extended the Titans' scoring drive in the third quarter with a 12-yard hookup with Eric Decker on third-and-10. Converted a third-and-four with a 21-yard connection to Matthews during the Titans' second touchdown drive late in the third stanza. Gave the Titans a 20-16 lead with an eight-yard touchdown pass to Matthews on third-and-goal early in the final quarter. Gained a key first down during the Titans' fourth-quarter field goal drive by picking up two yards on a fourth-and-one sneak.
- Against Jacksonville (12/31), started at quarterback and completed 12 of 21 passes for 134 yards with a touchdown. Led the team with 60 rushing yards on a season-high 10 carries. Extended the Titans' touchdown drive with a five-yard pass to Eric Decker on third-and-five late in the first quarter. Gave the Titans a 6-0 lead with a 66-yard touchdown toss to Derrick Henry on a screen pass early in the second quarter. Kept the Titans' third-quarter scoring drive alive with an eight-yard connection to Decker on third-and-five. Helped seal the victory with a clutch 13-yard scramble on third-and-five with 2:00 remaining in the fourth quarter.
- At Kansas City (1/6), started at quarterback in his first career postseason game and completed 19 of 31 passes for 205 yards with two touchdowns and an interception for a 88.8 passer rating. Rushed eight times for 46 yards and added a six-yard touchdown reception. Extended the Titans' first touchdown drive with an 11-yard scramble on third-and-nine in the third quarter. On third-and-goal from the six-yard line in the third quarter, attempted a pass into the end zone, only to have the ball batted by cornerback Darrelle Revis. However, he caught the batted ball on the run and extended to the pylon for a touchdown. Became the first quarterback

to catch a touchdown pass in a playoff game since the 1970 AFC-NFC merger. Also became the first quarterback in league history to complete a touchdown pass to himself in the playoffs. Including regular season games, he became the second quarterback in NFL history to complete a touchdown pass to himself. Kept the Titans' second touchdown drive alive with a 14-yard connection to Delanie Walker on third-and-10 on the final play of the third quarter. Converted three critical third downs during the Titans' game-winning touchdown drive in the fourth quarter: a nine-yard toss to Walker on third-and-three, a 17-yard run on third-and-eight and a 10-yard pass to Jonnu Smith on third-and-two. Gave the Titans a 22-21 lead with a 22-yard touchdown strike to Eric Decker with 6:06 remaining in the game. Helped seal the victory with a key block on Derrick Henry's 22-yard run for a first down on third-and-10 with 1:53 remaining in the game. In the second half he completed 12 of 18 passes for 123 yards and two touchdowns (123.1 passer rating) and had six total third-down conversions via pass or run.

• At New England (1/13), started at quarterback and completed 22 of 37 passes for 254 yards with two touchdowns for a 98.3 passer rating. Led the team with 37 rushing yards on four rushes. Kickstarted the Titans' first touchdown drive with a 36-yard pass to Delanie Walker over the middle in the first quarter. Extended the Titans' initial touchdown drive with a pair of third-down conversions: an 11-yard scramble on third-and-seven and an eight-yard pass to Rishard Matthews on third-and-three in the first stanza. Gave the Titans a 7-0 lead with a 15-yard touchdown pass to Corey Davis with 1:14 left to play in the opening quarter. Kept the Titans' final touchdown drive alive with three key conversions: a 12-yard pass to Eric Decker on third-and-four, a 22-yard connection to Decker on third-and-10 and a 17-yard strike to Corey Davis on fourth-and-11. Found Davis in the corner of the end zone for an 11-yard touchdown pass with 1:55 left to play in the fourth quarter.

2016 (15/15): Started 15 games at guarterback and ranked fourth in the AFC and 10th in the NFL with a 95.6 passer rating. Ranked sixth in the AFC and tied for 10th in the NFL with 26 touchdown passes. Completed 276 of 451 passes for 3,426 yards. Rushed 60 times for 349 yards with two touchdowns. Completed 50 passes of at least 20 yards in 2016. Placed on injured reserve on Dec. 27, 2016. Has engineered four career comeback performances, defined as a game-winning drive when the team trailed or was tied in the fourth quarter or overtime, including two in 2016 (at DET, at KC). Has posted 10 career games with a 100.0 or better passer rating, including seven in 2016 (at DET, at MIA, vs. CLE, vs. JAX, vs. GB, at IND, at CHI). Has registered three career games with at least 300 passing yards, including one in 2016 (at SD). Named AFC Offensive Player of the Week after connecting on 19 of 26 passes for 295 yards with four touchdowns for a 149.8 passer rating against Green Bay (11/13/16). Named AFC Offensive Player of the Month for November after completing 86 of 130 passes for 1,124 yards with 11 touchdowns and two interceptions for a 115.0 passer rating, in addition to rushing for 89 yards and a score. Became the third quarterback in franchise history to throw at least 25 touchdown passes in a season (George Blanda and Warren Moon).

- Against Minnesota (9/11), started at quarterback and completed 25 of 41 passes for 271 yards with two touchdowns and one interception. Rushed four times for 19 yards. Became the 17th player in franchise history to reach 3,000 career passing yards. Gave the Titans a 10-0 advantage with a six-yard touchdown pass to Murray with 41 seconds left to play in the first half. Found Murray for a four-yard touchdown pass with less than a minute remaining in the game.
- At Detroit (9/18), registered his third career comeback performance on his way to completing 25 of 33 passes for 238 yards with two touchdowns and one interception. Notched a 102.8 passer rating, his fourth career game with a plus 100.0 rating. In the fourth quarter, completed 11 of 13 passes for 107 yards, two touchdowns and a 140.5 passer rating. On the game-winning drive, he completed all nine of his attempts for 74 yards and a touchdown. Cut the Lions' lead to 15-10 with a 30-yard touchdown strike to Delanie Walker on the first play of the fourth quarter. Extended the Titans' game-winning touchdown drive with a pair of third-down conversions: a seven-yard pass to Tajaé Sharpe on third-and-five and a five-yard toss to DeMarco Murray on third-and-one in the fourth quarter. Gave the Titans a 16-15 lead by finding Andre Johnson in the back of the end zone for the game-winning, nine-yard score on fourth-and-four with 1:13 remaining in the fourth quarter.
- At Miami (10/9), completed 20 of 29 passes for 163 yards with three touchdowns for a 117.5 passer rating. Rushed seven times for 60 yards with his first rushing touchdown of the season. Gave the Titans an early 7-0 lead with a five-yard touchdown run with 23 seconds remaining in the

opening stanza. Gave the Titans a 14-7 lead with a five-yard touchdown strike to Andre Johnson with 5:30 left to play in the second quarter. Found Delanie Walker for a 20-yard touchdown pass with 47 seconds remaining in the first half. Sealed the Titans' 30-17 victory with a four-yard touchdown toss to Rishard Matthews with 8:23 left to play in the game.

- Against Cleveland (10/16), completed 17 of 24 passes for 284 yards with three touchdowns and an interception for a then season-best 132.6 passer rating. Rushed seven times for 64 yards. Kickstarted the opening touchdown drive with a 41-yard run down the left sideline on the first play from scrimmage. Gave the Titans a 7-0 advantage with an 11-yard touchdown pass to Rishard Matthews with 10:37 remaining in the first quarter. Increased the Titans lead to 14-6 with a 48-yard touchdown bomb to Kendall Wright early in the second stanza. Gave the Titans a 28-13 lead with a 15-yard touchdown toss to Anthony Fasano with 6:43 left to play in the game. In the first half, reached the 4,000-yard career passing mark, becoming the 13th player in franchise history to total at least 4,000 passing yards.
- Against Indianapolis (10/23), connected on 22 of 37 passes for 232 yards with two touchdowns for a 95.8 passer rating. Rushed twice for 14 yards. Gave the Titans a 6-0 lead with a 10-yard touchdown toss to tackle eligible Taylor Lewan with 9:14 left to play in the first quarter. Evened the score at 20-20 with a seven-yard touchdown pass to Walker on third-and-seven with 12:39 left to play in the fourth quarter.
- Against Jacksonville (10/27), completed 18 of 22 passes for 270 yards with two touchdowns for a season-best 148.1 passer rating. Rushed three times for 11 yards. Gave the Titans a 10-0 advantage with a 36-yard touchdown strike to Kendall Wright on the first play of the second quarter. Converted a third-and-seven during the Titans' third-quarter touchdown drive with a 47-yard hookup with Delanie Walker down the right sideline. Increased the Titans lead to 33-8 with a four-yard touchdown toss to Rishard Matthews on third-and-goal with 6:53 remaining in the third quarter.
- At San Diego (11/6), completed 27 of 43 passes for 313 yards with three touchdowns and two interceptions. Carried the ball three times for 14 yards with a rushing score. Cut the Chargers' lead to 16-7 with a 16-yard touchdown toss to Rishard Matthews with 11:14 left to play in the second quarter. Found Matthews in the left corner of the end zone for his second touchdown of the afternoon, a seven-yard reception, with 14 seconds remaining in the first half. Gave the Titans a 21-19 lead with a 14-yard touchdown run which was capped off with an athletic dive to clip the pylon in the third quarter. Cut the Chargers' lead to 33-28 with an eight-yard touchdown strike to Delanie Walker with 9:51 left to play in fourth quarter.
- Against Green Bay (11/13), named AFC Offensive Player of the Week after connecting on 19 of 26 passes for 295 yards with four touchdowns for a 149.8 passer rating. Accounted for four total touchdowns passing and/or rushing in a game for the sixth time in his career. In NFL history, no player has recorded more four-touchdown performances in his first 22 NFL games. Completed 73.1 percent of his passes (19 of 26) against Green Bay, becoming the first guarterback in NFL history to have three games with a 70.0-plus completion percentage, at least four touchdown passes and no interceptions in his first two seasons. Increased the Titans lead to 21-0 with a nine-yard touchdown toss to Anthony Fasano with eight seconds left to play in the first quarter. Found Rishard Matthews in the end zone for a 32-yard touchdown strike with 8:45 left to play in the second quarter. Extended the Titans advantage to 35-10 with a six-yard touchdown strike to Kendall Wright on third-and-four late in the second quarter. Increased the Titans lead to 41-22 with a 33-yard touchdown pass to Sharpe midway through the third quarter.
- At Indianapolis (11/20), completed 25 of 38 passes for 290 yards with two touchdowns for a 106.2 passer rating. Rushed five times for 29 yards. Set a new franchise record with his seventh consecutive game with multiple touchdown passes, breaking Warren Moon's mark accomplished in 1987. Cut the Colts' lead to 21-7 with a three-yard touchdown pass to DeMarco Murray on third-and-goal with 20 seconds remaining in the first half. Found a streaking Tajaé Sharpe in the end zone for a 34-yard touchdown pass midway through the third quarter.
- At Chicago (11/27), connected on 15 of 23 passes for 226 yards with two touchdowns for a 126.4 passer rating. Rushed four times for 46 yards. Extended his streak to eight consecutive games with at least two touchdown passes, which improved upon his franchise record. Gave the Titans a 14-7 lead with a four-yard touchdown strike to Walker on third-andgoal in the second quarter. Increased the Titans lead to 21-7 with a 29-yard touchdown bomb to Rishard Matthews with 1:15 left to play in the first half.
 Against Denver (12/11), completed six of 20 pass attempts for 88 yards.
- Against Denver (12/11), completed six of 20 pass attempts for 88 yards
 Rushed a season-high eight times for 38 yards.
- At Kansas City (12/18), connected on 19 of 33 passes for 241 yards with

an interception while registering his fourth career comeback performance. Set up the Titans' inital touchdown with a 46-yard pass to Rishard Matthews on a flea-flicker early in the second stanza. Converted a pair of third downs during the Titans' final touchdown drive: a 16-yard pass to Delanie Walker on third-and-five and a 14-yard toss to Walker on third-and-10 in the fourth quarter. Found DeMarco Murray for a 15-yard pass on fourth-and-five during the Titans' final touchdown drive. Set up the Titans' game-winning field goal by connecting with Walker for a 15-yard reception on third-and-four late in the fourth quarter. In the second quarter, he reached the 6,000-yard passing mark for his career. In doing so, he became the seventh player in NFL history with at least 6,000 passing yards and 600 rushing yards in his first two seasons, joining Jeff Garcia (1999-2000), Cam Newton (2011-2012), Robert Griffin (2012-2013), Russell Wilson (2012-2013), Andrew Luck (2012-2013) and Blake Bortles (2014-2015).

 At Jacksonville (12/24), completed eight of 20 passes for 99 yards with a touchdown before leaving the game in the third quarter with an injury.
 Cut the Jaguars' lead to 10-7 with a three-yard touchdown pass to Rishard Matthews on third-and-three with 8:59 left to play in the second quarter.

2015 (12/12): Started 12 games at guarterback and set franchise rookie records with 230 completions, 370 pass attempts, 2,818 passing yards and 19 passing touchdowns. Finished second on the team with 252 rushing yards with two touchdowns. Was inactive for four contests, including the final two games. Became the only player in NFL history to pass for at least 250 yards with three touchdowns and rush for more than 100 yards in the same game against Jacksonville (12/6/15). Notched four games with at least three touchdown passes, tying Peyton Manning (1998) for the most ever by an NFL rookie. Made his NFL debut and first career start at Tampa Bay (9/13/15) and became the second rookie in NFL history to throw at least three touchdown passes in a season opener. He joined former Vikings quarterback Fran Tarkenton, who passed for four touchdowns on Sept. 17, 1961. Became the first quarterback in NFL history to record six total touchdown passes within the first two games of his career. His 129.9 passer rating was the highest rating by any Super Bowl-era quarterback (since 1966) in his first two career starts. Was named NFL Offensive Rookie of the Month for September after completing 61 of 96 passes for 833 yards with eight touchdowns for a 110.3 passer rating. Was named AFC Offensive Player of the Week after completing 13 of 15 passes for 209 yards with four touchdown passes to record a perfect passer rating of 158.3 at Tampa Bay (9/13/15). He is the first player since at least 1933 with a perfect passer rating in his first game (minimum 10 attempts) and the first player in the Super Bowl era (since 1966) with a perfect rating in his first start (minimum 10 attempts). Received his second AFC Offensive Player of the Week honor after connecting on 28 of 39 passes for 371 yards with four touchdowns in leading the Titans to a 34-28 overtime victory against New Orleans (11/8/15). Broke his own franchise rookie record with 371 passing yards at New Orleans (11/8/15), topping the 367 yards he recorded against the Indianapolis Colts (9/27/15). Rushed for a career-high 112 yards against Jacksonville (12/6/15), the most by a quarterback in franchise history in a single game. His 87-yard touchdown run against Jacksonville (12/6/15) was the longest run in franchise history by a quarterback and the fifth-longest run overall for the team. Since 1960, only two quarterbacks have recorded a run longer than Mariota's 87-yarder (Terrelle Pryor 93-yard touchdown on 10/27/13 and Colin Kaepernick 90-yard touchdown run on 12/20/14). Led the team in rushing twice in 2015 (vs. BUF, vs. JAX).

- At Tampa Bay (9/13), started at quarterback in his NFL debut. Named AFC Offensive Player of the Week after completing 13 of 15 passes for 209 yards with four touchdowns for a perfect passer rating of 158.3. He is the first player since at least 1933 with a perfect passer rating in his first game (minimum 10 attempts) and the first player in the Super Bowl era (since 1966) with a perfect rating in his first start (minimum 10 attempts). He also became the first quarterback in franchise history to start the opening game of his rookie season. Gave the Titans a 7-0 lead with a 52-yard touchdown toss to Kendall Wright with 13:10 left to play in the first quarter. Made the score 21-0 with a 12-yard touchdown toss to Bishop Sankey with 6:49 left to play in the first stanza. Connected with Harry Douglas for a four-yard touchdown on third-and-four in the second quarter. Posted his fourth touchdown pass of the afternoon with a one-yard strike to Walker on third-and-one with 48 seconds remaining in the first half.
- At Cleveland (9/20), started at quarterback and completed 21 of 37 passes for 257 yards with two touchdowns passes for a 96.3 passer rating.
 Rushed three times for 19 yards. Got the Titans on the scoreboard with a 19-yard touchdown pass to Fasano with 1:36 remaining in the third quarter.
 Cut the Browns' lead to 21-14 with a 13-yard touchdown strike to Dorial Green-Beckham on fourth-and-six with 6:42 left to play in the game.

- Against Indianapolis (9/27), started at quarterback and completed 27 of 44 passes for 367 yards with two touchdowns and two interceptions. Cut the Colts' lead to 14-10 with a seven-yard touchdown pass to Kendall Wright with 19 seconds remaining in the second quarter. Gave the Titans a 24-14 advantage with a three-yard touchdown toss to Dorial Green-Beckham in the corner of the end zone with 9:36 left to play in the third stanza.
- Against Buffalo (10/11), started at quarterback and completed 21 of 32 passes for 187 yards with an interception. Led the team with 47 rushing yards on five carries.
- Against Miami (10/18), started at quarterback and connected on 21 of 33 passes for 219 yards with a touchdown and two interceptions. Cut the Dolphins' lead to 24-10 with a three-yard touchdown toss to Dexter McCluster on the final play of the third quarter.
- At New Orleans (11/8), returned to the lineup as the starter at quarterback. Named AFC Offensive Player of the Week after completing 28 of 39 passes for franchise rookie record 371 yards with four touchdowns in leading the Titans to a 34-28 overtime victory. Connected on all six passes for 62 yards and a touchdown during the game-winning overtime drive. With four touchdown passes, improved his season total to 13 and broke the franchise's single-season rookie record for touchdown passes. Cut the Saints' lead to 14-10 by lobbing up a pass to Delanie Walker that was deflected, caught and turned into a 61-yard touchdown pass with a minute left to play in the opening stanza. Found Walker for a two-yard touchdown pass in the back of the end zone with 8:08 remaining in the second quarter. Connected with Justin Hunter on an eight-yard touchdown pass and then hooked up with Delanie Walker for a two-point conversion to even the score at 28-28 with 7:06 left to play in the fourth quarter. Extended the Titans' game-winning touchdown drive with a nine-yard pass to Dorial Green-Beckham on third-and-two in overtime. Gave the Titans a 34-28 overtime victory with a five-yard touchdown pass to Anthony Fasano with 9:50 left to play in the extra session.
- Against Carolina (11/15), started at quarterback and completed 16 of 24 passes for 185 yards with an interception. Rushed five times for 24 yards.
- At Jacksonville (11/19), started at quarterback and completed 22 of 35 passes for 231 yards. Rushed five times for 29 yards with his first career rushing touchdown. Gave the Titans a 13-9 lead with a 23-yard touchdown run with 5:22 left to play in the third quarter.
- Against Oakland (11/29), started at quarterback and completed 17 of 37 passes for 218 yards with three touchdowns and two interceptions. Gave the Titans an early 6-0 lead with a 20-yard touchdown pass to Craig Stevens with 5:53 left to play in the opening stanza. Cut the Raiders' lead to 17-14 with a 13-yard touchdown pass to Harry Douglas and a two-point conversion connection with Dorial Green-Beckham with 6:22 left to play in the third quarter. Gave the Titans a 21-17 lead with a one-yard touchdown toss to Jalston Fowler with less than five minutes to play in the fourth quarter. During the fourth quarter, broke Vince Young's franchise record for the most passing yards during a rookie season.
- Against Jacksonville (12/6), started at quarterback and completed 20 of 29 passes for 268 yards with three touchdowns and an interception for a 118.2 passer rating. Rushed nine times for a career-best 112 yards with a touchdown. Became the only player in NFL history to pass for at least 250 yards with three touchdowns and rush for more than 100 yards in the same game. His 112 rushing yards are the most by a quarterback in franchise history in a single game. Gave the Titans a 7-0 lead with a 10-yard touchdown pass to Craig Stevens with 4:15 remaining in the first quarter. Increased the Titans' lead to 14-6 with a seven-yard touchdown pass to Walker on third-and-seven in the second stanza. Gave the Titans a 28-19 lead with a 47-yard touchdown pass to Green-Beckham on the first play of the fourth guarter. Helped the Titans recapture the lead at 35-32 with a record-breaking 87-yard touchdown run on third-and-seven midway through the fourth quarter. The 87-yard touchdown run was the longest run in franchise history by a quarterback, the third longest run by a quarterback in NFL history and the fifth-longest run overall for the team.
- At N.Y. Jets (12/13), started at quarterback and completed 21 of 39 passes for 274 yards with an interception. Collected his first career reception which resulted in a 41-yard touchdown. Scored the Titans only touchdown with a 41-yard touchdown reception down the right sideline from Antonio Andrews with 4:09 left to play in the third quarter. Converted the two-point conversion with a pass to Dexter McCluster. He became the first player since Walter Payton in 1983 to record touchdowns of at least 40 yards passing, rushing and receiving in the same season.
- At New England (12/20), started at quarterback and completed three of six passes for 32 yards before leaving the game in the second quarter with an injury.

COLLEGE:

- At Oregon, Mariota broke nearly every major passing record for the school, totaling 10,796 career passing yards and 105 touchdown passes. The three-time All-Pac-12 selection started every game over his three collegiate seasons (2012-14), earned a 36-5 record, completed at least one touchdown pass in every game, and is one of four players in FBS history to pass for 10,000 yards and rush for 2,000 yards (2,237) in a career, joining Dan LeFevour, Robert Griffin III and Colin Kaepernick.
- His career passing statistics included 1,167 attempts, 779 completions, 10,796 yards, 105 touchdowns, 14 interceptions and an efficiency rating of 171.8. Additionally, he rushed 337 times for 2,237 yards and 29 touchdowns and recorded two touchdown receptions.
- He became one of four players in FBS history to pass for over 10,000 yards (10,796) and run for over 2,000 yards (2,237) in a career. He set University of Oregon records for career total offense (13,033 yards), passing yards (10,796), completions (779), touchdown passes (105), rushing yards by a quarterback (2,237), completion percentage (66.8), total touchdowns (136) and total points accounted for (816). He was the 14th player in conference history to eclipse the 10,000-yard barrier in total offense, and he ended his career ranked seventh all-time in Pac-12 career passing yards.
- He completed at least one touchdown pass in all 41 games in which he played, good for second in NCAA history behind Marshall's Rakeem Cato (46).
- From 2012 to 2013, Mariota set the Pac-12 record with 353 consecutive passes without an interception. He became the only player in league history to put together multiple interception-free streaks of 200 attempts or more.
- Mariota became the Pac-12's first quarterback ever to be named first-team All-Conference three times.
- As a junior (2014), started all 15 games en route to the team's appearance in the College Football Playoff Championship Game. Completed 304 of 445 pass attempts for 4,454 yards (third in FBS) with 42 touchdowns (second) and four interceptions. Rushed 135 times for 770 yards and 15 touchdowns. Had the nation's top passer efficiency rating at 181.7.
- Became the Ducks' first Heisman Trophy winner and the first Heisman winner from the state of Hawaii. Also became Oregon's second unanimous first-team All-American of all time. Additional honors included Player of the Year by the Associated Press and the Walter Camp Football Foundation, the Maxwell Award, the Davey O'Brien National Quarterback Award and the Johnny Unitas Golden Arm Award. Named Pac-12 Offensive Player of the Year and 2015 Rose Bowl Offensive MVP.
- His 58 total touchdowns—42 passing, 15 rushing and one receiving—set the single-season conference record, breaking Matt Barkley's (USC) mark of 41 from 2011. His passing touchdowns also marked a new conference best.
- Led the Ducks to No. 2 in the final Associated Press rankings. Directed the third-overall rated offense in the country (547 yards per game) and the 10th-ranked passing offense (312.5).
- Against Florida State (1/1/15), recorded a season-high 26 completions (36 attempts) for 338 yards, scoring two touchdowns through the air and one on the ground in the College Football Playoff Semifinal Rose Bowl victory.
- Against Ohio State (1/12/15) in the inaugural College Football Playoff Championship game, completed 24 passes for 333 yards and two touchdowns, including a 70-yard touchdown toss. Added 39 rushing yards.
- As a sophomore (2013), started all 13 games and was 245-of-386 passing (65.8 percent) for 3,665 yards, 31 touchdowns and four interceptions. Rushed 96 times for 715 yards and nine touchdowns.
- Named first-team All-Pac-12 for the second consecutive season and named Oregon's Most Inspirational Player in a vote of his teammates. Led the Pac-12 in passing efficiency (167.7), passing yards per completion (14.96 avg.) and total points responsible for (240) while ranking seventh in the country in the former two categories and tied for ninth in the latter. Nationally, rated ninth in total offense (336.9), 12th in touchdown passes (31) and 14th in passing yards per game (281.9). Became the first player in school history to eclipse 4,000 yards of total offense in a single season (4,380) and was one of three league players to surpass the previous Pac-12 season record in 2013. Set school records for most points responsible for, completions (245) and most total touchdowns (40), and finished second on the single-season passing yards ledger (3,665). Broke Pac-12 and Oregon pinnacles for consecutive pass attempts without an interception in both a single season (285) and a career (353). Extended his streak of tossing at least one touchdown pass in every game of his career (26).
- As a redshirt freshman (2012), started all 13 games and was 230-of-336

passing for 2,677 yards with 32 touchdowns and six interceptions. Rushed 106 times for 752 yards and five touchdowns. Won honorable mention All-American and Pac-12 Offensive Freshman of the Year honors and became the Pac-12's first freshman quarterback to earn first-team all-league honors in 23 years. Recorded at least one touchdown pass in every game and set a conference freshman record for most touchdown passes in a season. Led the conference and ranked seventh in the country in passing efficiency (163.23). Led the league in completion percentage (68.45), falling just short of the NCAA freshman record of 69.5 percent (Sam Bradford, Oklahoma, 2007). Finished second on Oregon's single-season total offensive yards list (3,429) and ninth in passing yards (2,677). The Ducks' second-leading rusher (752) also ran for more yards in one year than any other quarterback in school history, including a single-game best 135 yards at Arizona State.

- Also in 2012, threw only one interception over his final seven games, a stretch that included 119 consecutive pass attempts without an interception.
- Redshirted in 2011.
- The second-team academic all-conference choice graduated from Oregon in December 2014 with a degree in general science.

PERSONAL:

- Splits time between Nashville and Honolulu, Hawaii.
- Attended Saint Louis (Honolulu, Hawaii) High School, where as a senior he threw for 2,597 yards on 165-of-255 passing (64.7%), including 32 touchdowns against only five interceptions. Guided the Crusaders to an 11-1 record and a state title. Also rushed the ball 60 times for 455 yards (7.6 yards per carry) and seven scores.
- Rated a four-star recruit by 247Sports.com and garnered three stars from both Rivals.com and Scout.com. Rated the No. 6 recruiting prospect in the state of Hawaii and No. 12 overall quarterback in the nation by Rivals.com. Named PrepStar Magazine All-West Region, Interscholastic League of Honolulu Offensive Player of the Year and first-team All-ILH. Played in the NUC All-World Gridiron Classic, a high school all-star bowl in Columbia, S.C.
- List of favorites: (movie) "The Longest Yard"; (TV show) "The Fresh Prince of Bel-Air"; (actor) Dwayne Johnson; (pregame playlist) The Green, Drake; (video game) "FIFA"; (food) steak, Kalua pork; (guilty pleasure) Cookies 'n' Cream Pizookie from BJ's Restaurant & Brewhouse; and (athlete as a child) Emmitt Smith.
- Born Marcus Ardel Taulauniu Mariota on Oct. 30, 1993 in Honolulu, Hawaii.

							MA	RCL	JS N	ЛΑІ	RIO	TA'S	S G	AMI	E-BY	-GA	ME					
2015 Ter	nacc	oo Titan					D	ASSING									DI	USHING			COMBINED	RUSH + PASS
Date	111622	Opp	W/L	P/S	Att	Cmp	Pct		/ds/Att	TD	Int	Lg	Sk	Lst	Rating	Att	Yds	Avg	Lg	TD	Yards	Touchdowns
Sept 13	@	TB	W	S	15	13	86.7	209	13.9	4	0	52t	2	24	158.3	2	6	3.0	9	0	215	52, 12, 4, 1
Sept 20	@	Cle	L	S	37	21	56.8	257	6.9	2	0	33	7	38	96.3	3	19	6.3	12	0	276	19, 13
Sept 27		Ind	L	S	44	27	61.4	367	8.3	2	2	35	3	22	84.2	0	0	-	0	0	367	7, 3
Oct 11		Buf	L	S	32	21	65.6	187	5.8	0	1	23	2	8	68.1	5	47	9.4	22	0	234	0
Oct 18 Oct 25		Mia Atl	L	S IA	33	21	63.6	219	6.6	1	2	32	5	37	67.6	0	0	-	0	0	219	3
Nov 1	@	Hou	L	IA																		
Nov 8	@	NO	W	S	39	28	71.8	371	9.5	4	0	61t	0	0	135.7	1	5	5.0	5	0	376	61, 2, 8, 5
Nov 15	_	Car	L	S	24	16	66.7	185	7.7	0	1	24	1	7	72.4	5	24	4.8	10	0	209	, -, -, -
Nov 19	@	Jax	L	S	35	22	62.9	231	6.6	0	0	29	4	19	82.0	5	29	5.8	23t	1	260	23r
Nov 29		Oak	L	S	37	17	45.9	218	5.9	3	2	36	2	13	69.4	1	7	7.0	7	0	225	20, 13, 1
Dec 6		Jax	W	S	29	20	69.0	268	9.2	3	1	47t	4	11	118.2	9	112	12.4	87t	1	380	10, 7, 47, 87r
Dec 13	@	NYJ	L	S	39	21	53.8	274	7.0	0	1	51	5	47	65.5	3	3	1.0	3	0	277	
Dec 20	@	NE	L	S IA	6	3	50.0	32	5.3	0	0	19	3	32	66.0	0	0	-	0	0	32	
Dec 27 Jan 3	@	Hou Ind	L	IA IA																		
Totals	•	IIIu	3-13	12/12	370	230	62.2	2,818	7.6	19	10	61t	38	258	91.5	34	252	7.4	87t	2	3,070	
2016 Ter	ness	ee Titans	S				Р	ASSING									R	USHING			COMBINED	RUSH + PASS
Date		Орр	W/L	P/S	Att	Cmp	Pct		/ds/Att	TD	Int	Lg	Sk	Lst	Rating	Att	Yds	Avg	Lg	TD	Yards	Touchdowns
Sept 11	0	Min	L	S	41	25	61.0	271	6.6	2	1	29	2	19	86.5	4	19	4.8	10	0	290	6, 4
Sept 18	@	Det	W L	S S	33 33	25 17	75.8 51.5	238 214	7.2 6.5	2	1	32 26	3 1	14 2	102.8	2 3	11 22	5.5 7.3	6	0	249	30, 9
Sept 25 Oct 2	@	Oak Hou	L	S	33 29	13	44.8	202	7.0	0	1	20 60	1	6	46.8 54.1	4	20	7.3 5.0	9	0	236 222	
Oct 9	@	Mia	W	S	29	20	69.0	163	5.6	3	0	29	0	0	117.5	7	60	8.6	21	1	223	5r, 5, 20, 4
Oct 16	•	Cle	W	S	24	17	70.8	284	11.8	3	1	48t	2	14	132.6	7	64	9.1	41	0	348	11, 48, 15
Oct 23		Ind	Ĺ	S	37	22	59.5	232	6.3	2	0	26	3	25	95.8	2	14	7.0	14	0	246	10, 7
Oct 27		Jax	W	S	22	18	81.8	270	12.3	2	0	47	0	0	148.1	3	11	3.7	7	0	281	36, 4
Nov 6	@	SD	L	S	43	27	62.8	313	7.3	3	2	48	0	0	88.6	3	14	4.7	14t	1	327	16, 7, 14r, 8
Nov 13		GB	W	S	26	19	73.1	295	11.3	4	0	41	1	13	149.8	5	0	0.0	6	0	295	9, 32, 6, 33
Nov 20	@	Ind	L	S	38	25	65.8	290	7.6	2	0	35	5	36	106.3	5	29	5.8	12	0	319	3, 34
Nov 27 Dec 11	@	Chi Den	W	S S	23 20	15 6	65.2 30.0	226 88	9.8 4.4	2	0	38 26	0 2	0 15	126.4 45.4	8	46 38	11.5 4.8	29 13	0	272 126	4, 29
Dec 11	@	KC	W	S	33	19	57.6	241	7.3	0	1	46	1	0	43.4 67.9	0	-2	-2.0	-2	0	239	
Dec 10	@	Jax	Ľ	S	20	8	40.0	99	5.0	1	0	18	2	12	72.7	2	3	1.5	4	0	102	3
Jan 1	Ŭ	Hou	W					laced on		eserve o	n Dec.					_			·			
Totals			9-7	15/15	451	276	61.2	3,426	7.6	26	9	60	23	156	95.6	60	349	5.8	41	2	3,775	
2017 Ter	ness	ee Titans	-					ASSING								ı		USHING			1	RUSH + PASS
Date Cont 10		Opp	W/L	P/S	Att	Cmp	Pct		/ds/Att	TD	Int	Lg	Sk	Lst	Rating	Att	Yds	Avg	Lg	TD	Yards	Touchdowns
Sept 10 Sept 17	@	Oak Jax	L W	S S	41 27	25 15	61.0 55.6	256 215	6.2 8.0	0	0	24 42	1	1 4	78.9 78.5	3 6	26 24	8.7 4.0	15 8	1	282 239	10r 32
Sept 17 Sept 24	w	Sea	W	S	32	20	62.5	215	7.0	2	0	42 55t	0	0	104.3	7	24 27	3.9	10	0	252	55, 24
Oct 1	@	Hou	L	S	10	6	60.0	96	9.6	0	2	28	0	0	52.5	4	39	9.8	34t	2	135	34r, 2r
Oct 8	@	Mia	Ĺ	IA		-				-	_		-	-		'				_		,
Oct 16		Ind	W	S	32	23	71.9	306	9.6	1	1	53t	1	1	99.2	2	0	0.0	1	0	306	53
Oct 22	@	Cle	W	S	34	21	61.8	203	6.0	0	0	23	2	14	78.4	1	8	8.0	8	0	211	
Nov 5		Bal	W	S	28	19	67.9	218	7.8	2	1	29	3	32	100.0	3	6	2.0	7	0	224	16, 11
Nov 12	@	Cin	W	S	44	25	56.8	264	6.0	1	1	20	4	28	72.5	6	51	8.5	28	0	315	7 7: 75
Nov 16 Nov 26	@ @	Pit Ind	L W	S S	33 25	22 17	66.7 68.0	306 184	9.3 7.4	1 1	4 2	75t 37	5 0	42 0	66.8 69.4	5 3	5 4	1.0 1.3	7t 6	1	311 188	7r, 75 2
Dec 3	٣	Hou	W	S	23	15	65.2	150	6.5	1	0	24t	2	4	98.1	3	23	7.7	12	1	173	9r, 24
Dec 10	@	Ari	Ľ	S	31	16	51.6	159	5.1	0	2	29	3	20	39.6	2	11	5.5	7	0	170	VI, E I
Dec 17	@	SF	L	S	33	23	69.7	241	7.3	2	0	25	1	3	110.8	2	4	2.0	2	0	245	4, 8
Dec 24		LAR	L	S	39	22	56.4	275	7.1	0	1	37	1	6	67.8	3	24	8.0	14	0	299	
Dec 31		Jax	W	S	21	12	57.1	134	6.4	1	0	66t	3	18	92.2	10	60	6.0	15	0	194	66
Totals Playoffs			9-7	15/15	453	281	62.0	3,232	7.1	13	15	75t	27	173	79.3	60	312	5.2	34t	5	3,544	
Jan 6	@	KC	W	S	31	19	61.3	205	6.6	2	1	29	2	10	88.8	8	46	5.8	17	0	251	6, 22
<u>Jan 13</u>	@	NE	L	S	37	22	59.5	254	6.9	2	0	36	8	52	98.3	4	37	9.3	11	0	291	15, 11
Totals			1-1	2/2	68	41	60.3	459	6.8	4	1	36	10	62	93.9	12	83	6.9	17	0	542	

				V	MARC	SUS M	IARIO	TA'S	NF	L ST	ATIS	TICS						
REGL	JLAR S	EASON				PASSI	NG								RUS	HING		
Year	Team	GP/GS	Att	Cmp	Pct	Yds	Yd/Att	TD	INT	Lg	Sk	Yds	Rat	Att	Yds	Avg	Lg	TD
2015	TEN	12/12	370	230	62.2	2,818	7.6	19	10	61t	38	258	91.5	34	252	7.4	87t	2
2016	TEN	15/15	451	276	61.2	3,426	7.6	26	9	60	23	156	95.6	60	349	5.8	41	2
2017	TEN	15/15	453	281	62.0	3,232	7.1	13	15	75t	27	173	79.3	60	312	5.2	34t	5
NFL 1	otals	42/42	1274	787	61.8	9,476	7.4	58	34	75t	88	587	88.6	154	913	5.9	87t	9
Regu	lar Seas	son Care	er reco	ord as s	tarter: 2	20-22 (.4	176); Pla y	offs:	1-1 (.5	(00								

PLAY	OFFS					PASSI	NG								RUS	SHING		
Year	Team	GP/GS	Att	Cmp	Pct	Yds	Yd/Att	TD	INT	Lg	Sk	Yds	Rat	Att	Yds	Avg	Lg	TD
2017	TEN	2/2	68	41	60.3	459	6.8	4	1	36	10	62	93.9	12	83	6.9	17	0
NFL 1	Totals	2/2	68	41	60.3	459	6.8	4	1	36	10	62	93.9	12	83	6.9	17	0

Single-Game Highs

Attempts - 44 (Twice, last vs. Cincinnati 11/12/17)

Completions - 28 at New Orleans (11/8/15)

Passing Yards - 371 at New Orleans (11/8/15)

Touchdown Passes - 4 (Three times, last at Green Bay 11/13/16)

Long Completion - 75t at Pittsburgh (11/16/17)

Rushes - 10 vs. Jacksonville (12/31/17)

Rushing Yards - 112 vs. Jacksonville (12/6/15)

Long Rush - 87t vs. Jacksonville (12/6/15)

Rushing Touchdowns - 2 at Houston (10/1/17)

Playoff Single-Game Highs

Attempts - 37 at New England (1/13/18)

Completions - 22 at New England (1/13/18)

Passing Yards - 254 at New England (1/13/18)

Touchdown Passes - 2 (Twice, last at New England 1/13/18)

Long Completion - 36 at New England (1/13/18)

Rushes - 8 at Kansas City (1/6/18)

Rushing Yards - 46 at Kansas City (1/6/18)

Long Rush - 17 at Kansas City (1/6/18)

Additional Statistics

Receptions - 41-yard touchdown (at N.Y. Jets 12/13/15); 6-yard

touchdown (at Kansas City 1/6/18)

Fumble Recovery - 2 (2016)

Misc. Tackles - 2 (2017)





PRO: Tyler Marz was originally signed by the Titans as a rookie free agent following the 2016 NFL Draft. The 6-foot-7-inch, 316-pounder participated in training camp and spent the 2016 season as a member of the Titans practice squad. In 2017, Marz began the season on the Titans practice squad. He was signed to the Los Angeles Chargers active roster, where he spent Weeks 3-8, but did not see field action before being waived and resigned to the Titans practice squad for the remainder of the season.

TITANS TIDBITS:

• Marz has previously worked with Kids Against Hunger.

CAREER TRANSACTIONS:

- The Springfield, Minn., native was originally signed by the Titans as an undrafted free agent on May 9, 2016.
- Waived by the Titans on Sept. 2, 2016.
- Signed by the Titans to their practice squad on Sept. 5, 2016.
- Signed by the Titans to a futures contract on Jan. 2, 2017.
- Waived by the Titans on Sept. 2, 2017 and signed to the team's practice squad a day later.
- Signed by the Los Angeles Chargers to the active roster on Sept. 20, 2017.
- Waived by the Chargers on Nov. 7, 2017.
- Signed by the Titans to the team's practice squad on Nov. 9, 2017.
- · Signed by the Tltans to a futures contract on Jan. 15, 2018.

SEASON RECAPS:

2017 (0/0 - Tennessee, L.A. Chargers): Spent training camp with the Titans and was signed to the team's practice squad following roster cuts. Was on the practice squad Weeks 1-2 before being signed by the Los Angeles Chargers to the team's active roster. Was inactive for the Chargers Weeks 3-8 before being waived and resigned to the Titans practice squad for the remainder of the season.

2016 (0/0 - Tennessee): Signed by the Titans as an undrafted rookie free agent and spent the entire 2016 as a member of the practice squad.

COLLEGE:

 Appeared in 51 games with 40 consecutive starts at left tackle for the University of Wisconsin. Lettered all four seasons and helped anchor offensive lines that paved the way for two of the three best single-season rushing performaces in school history at 283.8 yards per game in 2013 and a school record 320.1 yards per game in 2014. With Marz at left tackle, Wisconsin allowed 1.07 sacks per game during the 2013-14 seasons, the eight-lowest average in the FBS during that time.

- As a senior (2015), started and played in all 13 games. Anchored an offensive line that helped the Badgers produce 228.3 passing yards per game, the third-best average in program history.
- As a junior (2014), started all 14 games at left tackle. Helped Wisconsin produce 468.9 yards of total offense per game which ranked third-best in school history. The Badgers allowed an anverage of just 0.93 sacks per game, the sixth-lowest in the FBS.
- As a sophomore (2013), started all 13 games at left tackle. Contributed to an offensive line that paved the way for school record in total offense with 480.8 yards per game, rushing yards with 3,689 and rushing average with 6.62 yards per carry.
- As a redshirt freshman (2012), saw action in 11 games.
- · As a freshman (2011), redshirted.
- Received his bachelor's degree in life sciences communication from Wisconsin in May 2015.

PERSONAL:

- Attended Springfield (Minn.) High School and was an all-conference player as both a junior and senior.
- His honors include being named a three-star recruit and rated the No. 7 player in Minnesota by Rivals, No. 10 player by Scout and No. 17 player by ESPN/Scouts Inc.
- Also played baseball and basketball in high school.
- · Enjoys hunting and fishing.
- Follow Marz on Twitter at @Tylermarz61.
- Follow Marz on Instagram at @Tylermarz.
- Born Tyler Jordan Marz on Sept. 9, 1992 in Springfield, Minn.

TYLER MARZ'S NFL STATISTICS

REGU	LAR SEASON		
Year	Team	GP	GS
2016	Tennessee	PS	
2017	Tennessee/	PS	
	L.A. Chargers	0	0
NFL T	otals	0	0





PRO: The Titans signed Rishard Matthews early in the 2016 free agency period to bring veteran experience and big-play potential to the wide receiver position. From 2016 through 2017, he led the team with 1,740 receiving yards and 13 touchdown receptions and ranked second on the team behind tight end Delanie Walker with 118 receptions. His 14.7 yards per reception ranked ninth among all NFL players with at least 100 catches during that time. The 6-foot, 217-pounder spent his first four NFL campaigns with the Miami Dolphins after being drafted by the team in the seventh round of the 2012 NFL Draft. The University of Nevada product is a versatile player, having lined up outside and in the slot.

CAREER HIGHLIGHTS:

- In 2017, Matthews posted 53 receptions for 795 yards and a team-high four touchdowns. He finished third on the team in catches and second in receiving yards.
- In 2016, Matthews set career highs with 65 receptions (tied for team lead), a team-high 945 receiving yards and a team-high nine touchdown receptions.
- His nine touchdowns in 2016 more than doubled his previous career total
 of eight touchdowns in his first four NFL seasons, all of which he spent in
 Miami. His 2016 total tied for sixth in the NFL and tied for second in the
 AFC. In franchise history, Matthews' nine touchdown catches tied for ninth
 all-time.
- In 2015, Matthews set career-highs with 43 catches, 662 receiving yards and four touchdown receptions despite playing in just 11 games for the Miami Dolphins.
- In 2013, Matthews appeared in all 16 games with the Dolphins and hauled in 41 receptions for 448 yards with two touchdowns.

TITANS TIDBITS:

- Matthews' father, Andre, is a retired U.S. Marine Corps master sergeant.
- In October 2015, Matthews' half-brother Christopher Ruiz was killed while serving as a retired Marine working as a private defense contractor in Afghanistan. Ruiz served in the Marines for 10 years, and served overseas in Operation Iraqi Freedom. He was in Afghanistan training locals to fight for their country, when he was killed. Ruiz was one of six U.S. Airmen and five other civilian contractors killed in the crash of an Air Force C-130 as it tried to put down at the Jalalabad Airfield on Oct. 2.
- Matthews wears a bracelet with the words "Forever by my side." It has his fallen brother's name on it, along with the Marines logo. He wears the bracelet every day.

CAREER TRANSACTIONS:

- The Santa Ana, Calif., native was originally selected by the Miami Dolphins in the seventh round (227th overall) of the 2012 NFL Draft.
- Signed by the Titans as an unrestricted free agent on March 11, 2016.

SEASON RECAPS:

2017 (14/11, 2/2 - Tennessee): Played in 14 games with 11 starts at wide receiver and led the team with four receiving touchdowns. Ranked second on the team with 795 receiving yards and third on the squad with 53 receptions. Was inactive for two contests. Started his first two career postseason games and posted four receptions for 42 yards. Had one of his seven career 100-yard receiving performances in 2017 (at PIT). Led or tied for the team lead in receptions three times (vs. SEA, at HOU, at SF). Led or tied for the team lead in receiving yards four times (vs. SEA, at MIA, at PIT, at SF). Hauled in a career-long 75-yard touchdown catch at Pittsburgh (11/16/17).

• Against Oakland (9/10), started at wide receiver and finished second on

the squad with 71 receiving yards on five catches. Notched two third-down conversions during the Titans' opening touchdown drive in the first quarter: a 19-yard catch on third-and-10 and a nine-yard grab on third-and-eight. Extended the Titans' second scoring drive with a 24-yard reception on third-and-five in the second stanza.

- Against Seattle (9/24), started at wide receiver and led the team with six receptions and 87 receiving yards with a touchdown. Kept the Titans' second scoring drive alive with a six-yard catch on third-and-two in the second quarter. Gave the Titans a 16-14 lead with a nifty, 55-yard touchdown catch on a wide receiver screen with 7:34 left to play in the third quarter. The 55-yard reception was the second-longest catch of his career.
- At Houston (10/1), saw action as a reserve at wide receiver and tied for the team lead with three receptions for 49 yards. Set up the Titans' second touchdown with a 28-yard catch down to the Texans' two-yard line in the second quarter.
- Against Indianapolis (10/16), started at wide receiver and hauled in four receptions for 69 yards. Kickstarted the Titans' late third-quarter scoring drive with a 27-yard grab. Extended the Titans' initial touchdown drive with a leaping, 16-yard grab on third-and-12 in the fourth quarter.
- At Cleveland (10/22), started at wide receiver and caught three passes for 40 yards. Kept the Titans' game-winning scoring drive alive with an eight-yard reception on third-and-three in overtime.
- Against Baltimore (11/5), started at wide receiver and snared four receptions for 70 yards with a touchdown. Kickstarted the Titans' opening scoring drive with his 200th career reception, a 29-yard catch on the first play of the game. Gave the Titans a 10-3 lead with a 16-yard touchdown catch in the end zone with 1:04 left to play in the opening quarter.
- At Pittsburgh (11/16), started at wide receiver and posted his seventh career 100-yard receiving performance with a team-best 113 receiving yards on five catches including a touchdown. Kept the Titans' first touchdown drive alive with an eight-yard catch on third-and-six in the first quarter. Opened the second half with a career-long 75-yard touchdown catch to make the score 16-14.
- At San Francisco (12/17), saw action as a reserve at wide receiver and led the team with six receptions and 95 receiving yards with a touchdown. Kept the Titans' first scoring drive alive with a 21-yard reception on third-and-two late in the first quarter and in the process went over the 3,000-yard career mark. Hauled in a 25-yard catch to the 49ers' four-yard line during the Titans' touchdown drive before halftime. Converted a third-and-four with a 21-yard reception during the Titans' second touchdown drive late in the third stanza. Gave the Titans a 20-16 lead with an eight-yard touchdown catch on third-and-goal early in the final quarter.
- Against Los Angeles Rams (12/24), started at wide receiver and snared two receptions for 48 yards. Kept the Titans' touchdown drive alive with a 25-yard catch-and-run reception on third-and-six in the third stanza. Converted a thrid-and-three with a 25-yard catch during a Titans' scoring drive late in the third quarter.
- At Kansas City (1/6), started at wide receiver and notched one reception for 15 yards in his first career postseason game.

2016 (16/9 - Tennessee): Saw action in all 16 games with nine starts at wide receiver and led the team with a career-best nine receiving touchdowns and a career-high 945 receiving yards. Tied for the team lead with a career-best 65 receptions. Led the team in receiving yards five times (at HOU, at IND, at CHI, at KC, vs. HOU). Led or tied for the team lead in receptions three times (vs. JAX, at IND, vs. HOU). Posted a career-high 122 receiving yards at Indianapolis (11/20/16).

 Against Minnesota (9/11), made his Titans debut as a reserve at wide receiver and snared three receptions for 26 yards.

- At Houston (10/2), saw action as a reserve at wide receiver and led the team with 82 receiving yards on two catches. Set up the Titans' first touchdown with a career-long 60-yard reception down the left sideline in the second quarter. Kept the Titans' third-quarter scoring drive alive with a 22-yard reception on third-and-nine.
- At Miami (10/9), sealed the Titans' 30-17 victory with a diving, four-yard touchdown catch with 8:23 left to play in the game.
- Against Cleveland (10/16), saw action as a reserve at wide receiver and hauled in three receptions for 70 yards with a touchdown. Gave the Titans a 7-0 advantage with an 11-yard touchdown catch with 10:37 remaining in the first quarter. Set up the Titans' third touchdown with a diving, 43-yard reception in the third quarter.
- Against Jacksonville (10/27), started at wide receiver and tied for the team lead with four receptions for 38 yards with a touchdown. Extended the Titans' first scoring drive with a 16-yard catch on third-and-four in the first quarter. Increased the Titans lead to 33-8 with a four-yard touchdown catch on third-and-goal with 6:53 remaining in the third quarter.
- At San Diego (11/6), played as a reserve at wide receiver and caught six passes for 63 yards while tying a career-high with two receiving touchdowns. Cut the Chargers' lead to 16-7 with a 16-yard touchdown reception with 11:14 left to play in the second quarter. Got open in the left corner of the end zone for his second touchdown of the afternoon, a sevenyard reception, with 14 seconds remaining in the first half.
- Against Green Bay (11/13), started at wide receiver and collected three receptions for 63 yards with a touchdown. Got open in the end zone for a 32-yard touchdown catch with 8:45 left to play in the second quarter. Extended the Titans' final scoring drive with a 22-yard reception on thirdand-three in the fourth quarter.
- At Indianapolis (11/20), started at wide receiver and led the team with a career-high 122 receiving yards on a team-best nine receptions. Hauled in a 35-yard reception in the second quarter.
- At Chicago (11/27), started at wide receiver and led the team with 64 receiving yards on three receptions, including a touchdown. Increased the Titans lead to 21-7 with a diving, 29-yard touchdown grab in the end zone with 1:15 left play in the first half. Extended the Titans' third-quarter scoring drive with an 11-yard reception on third-and-nine.
- At Kansas City (12/18), led the team with 105 receiving yards on four catches. Set up the Titans' inital touchdown with a leaping, 46-yard grab on a flea-flicker early in the second stanza.
- At Jacksonville (12/24), cut the Jaguars' lead to 10-7 with a three-yard touchdown catch on third-and-three with 8:59 left to play in the second quarter.
- Against Houston (1/1), started at wide receiver and led the team with nine receptions and 114 receiving yards with a touchdown. Extended the Titans' second quarter touchdown drive with a leaping 25-yard catch on third-and-16. Increased the Titans' lead to 14-0 with a two-yard touchdown reception with 23 seconds remaining in the first half. Registered a pair of third-down conversions during the Titans' final scoring drive: an eight-yard grab on third-and-four and a 50-yard bomb on third-and-17 in the fourth quarter.
- **2015 (11/11 Miami):** Started the first 11 games of the season and totaled career-highs with 43 receptions for 662 yards (15.4 avg.) and four touchdowns. Missed the final five contests due to injury. Was placed on injured reserve on Jan. 2, 2016. His 662 receiving yards ranked second on the team and his 43 receptions ranked third on the squad. Added one rush for four yards. Made one miscellaneous tackle. Had one punt return for nine yards.
- At Washington (9/13), started the season opener and had four receptions for 34 yards and one touchdown.
- At Jacksonville (9/20), started at wide receiver and posted a season-high six receptions for 115 yards. Recorded a 48-yard reception on the team's opening drive in the first quarter.
- Against Buffalo (9/27), caught six passes for 113 yards and two touchdowns.
- Against Houston (10/25), was named a team captain and caught three passes for 75 yards and one touchdown in 44-26 victory.
- At New England (10/29), caught a season-high seven passes for 62 yards.
- **2014 (14/0 Miami):** Played in 14 games as a reserve and finished the season with 12 receptions for 135 yards and two touchdowns. Added one rush for three yards. Posted four tackles on special teams.
- At Oakland (9/28), had two catches for 27 yards with a season-long 23-yard reception in London.

- At Jacksonville (10/26), recorded a three-yard touchdown reception.
- Against San Diego (11/2), had one reception for a 21-yard touchdown on the opening possession of the second half. Recorded touchdown receptions in consecutive games for the first time in his career.

2013 (16/5 - Miami): Played in all 16 games with five starts and recorded 41 catches for 448 yards and two touchdowns. Led the team in receptions once and in receiving yardage twice. Had one game of double figure receptions and one game of 100-plus yards in receptions.

- · Against Atlanta (9/22), had four catches for 42 yards.
- At Tampa Bay (11/11), made his first start of season and led the Dolphins in receptions and receiving yardage with 11 catches for 120 yards and two touchdowns. It was his first career 100-yard reception game and the first touchdowns of his NFL career. He became the first player in Dolphins history to record 11 or more receptions and two or more touchdown catches in the same game.
- Against New England (12/15), registered five receptions for 64 yards.
- Against N.Y. Jets (12/29), led the team in receiving yards with four catches for 58 yards.

2012 (8/1 - Miami): Played in eight games with one start and recorded 11 catches for 151 yards. Did not play once and was inactive seven games.

- At Buffalo (11/15), made first NFL reception with one catch for 19 yards.
- Against Jacksonville (12/16), registered three receptions for 23 yards.
- Against Buffalo (12/23), posted two catches for 37 yards, including season-long 30-yard catch.
- At New England (12/30), made his first NFL start and collected three catches for 36 yards.

COLLEGE:

- Was a two-year starter at Nevada (2010-11). Also attended Bakersfield College (2009) and Santa Ana (Calif.) College (2007-08).
- Played in 26 career games with 25 starts at Nevada and recorded 147 receptions for 2,243 yards (15.4 avg.) and 13 touchdowns. Added 10 rushes for 75 yards and two scores. Returned 48 punts for 551 yards (11.5 avg.) with two scores and totaled 91 yards on five kickoff returns (18.2 avg.).
- As a junior (2011), started 12 games and named second-team All-American and first-team All-Western Athletic Conference as a punt returner and receiver. Recorded 91 receptions for 1,364 yards (15.4 avg.) and eight touchdowns. Led the WAC and ranked 10th nationally with an average of 7.58 receptions per game. Returned 23 punts for 307 yards (13.4 avg.). Posted seven games with 100-plus receiving yards, including two games of 200-plus yards.
- As a sophomore (2010), played in 14 games with 13 starts as a sophomore and was named as an honorable mention All-American and first-team All-WAC. Recorded 56 receptions for 879 yards (15.7 avg.) and five touchdowns. Scored twice on five carries for 76 yards (15.2 avg.). Added 91 yards on five kickoff returns (18.2 avg.) and had 25 punt returns for 244 yards (9.8 avg.) with a touchdown.
- In 2009, played in 11 games at Bakersfield College and led the team with 47 receptions for 619 yards (13.2 avg.) and six touchdowns. Carried seven times for 20 yards and added 17 punt returns for 319 yards (18.9 avg.).
- Attended Santa Ana (Calif.) College from 2007-08.
- Majored in physical education at Nevada.

PERSONAL:

- Attended Saddleback (Santa Ana, Calif.) High School and earned All-State, All-Golden West Football Conference and All-CIF Southern section honors as a receiver and strong safety as a senior.
- Caught 47 passes for 1,058 yards (22.5 avg.) and 16 touchdowns. Added 98 yards and a score on 13 carries (7.5 avg.). Produced a total of 132 points that included 22 touchdowns, as he scored twice on 11 punt returns for 270 yards (24.55 avg), adding two more touchdowns on 10 kickoff returns for 407 yards (40.7 avg).
- Also lettered for the basketball team, as he averaged 9.8 points, 6.8 rebounds, 2.6 assists, 0.3 blocks and 2.3 steals.
- Attended Clovis (N.M.) High School in 2005 and rushed 29 times for 358 yards (12.4 avg.) and five touchdowns. Added 43 receptions for 839 yards and 12 touchdowns.
- Follow Matthews on Instagram at @rishardmatthews.
- Born Rishard Andre Matthews on Oct. 12, 1989 in San Diego, Calif.

						RISH/	ARD	MAT	THEV	vs' G	AN	1E-E	3 Y- 0	MA	E				
2012 Mia	mi Do	lphins				RECEIVING				2015 Mia	mi Do	lphins				RECEIVING			
Date		Opp.	W/L	P/S	No	Yds	Avg	Lg	TD	Date		Орр.	W/L	P/S	No	Yds	Avg	Lg	TD
Sept 9	@	Hou	L	IA	0	0			0	Sept 13	@	Was	W	S	4	34	8.5	15	1
Sept 16		Oak NYJ	W L	р	0	0	-	•	0	Sept 20	@	Jax	L	S	6	115	19.2	48	0
Sept 23 Sept 30	@	Ari	L	IA IA						Sept 27 Oct 4		Buf NYJ	L	S S	6 1	113 16	18.8 16.0	46t 16	2 0
Oct 7	@	Cin	W	IA						Oct 4	@	Ten	W	S	6	85	14.2	24	0
Oct 14	•	StL	W	ΙA						Oct 15	•	Hou	W	S	3	75	25.0	53t	1
Oct 28	@	NYJ	W	IA						Oct 29	@	NE	L	S	7	62	8.9	17	0
Nov 4	@	Ind	L	DNP						Nov 8	@	Buf	L	S	4	54	13.5	21	0
Nov 11		Ten	L	IA						Nov 15	@	Phi	W	S	5	93	18.6	43	0
Nov 15	@	Buf	L	р	1	19	19.0	19	0	Nov 22		Dal	L	S	1	15	15.0	15	0
Nov 25		Sea	W	р	0	0	-	-	0	Nov 29	@	NYJ	L	S	0	0	-	-	0
Dec 2		NE	L	р	1	28	28.0	28	0	Dec 6		Bal	W	IA					
Dec 9 Dec 16	@	SF	L W	р	1	8 23	8.0 7.7	8 11	0	Dec 14		NYG	L	IA					
Dec 16		Jax Buf	W	p p	2	23 37	18.5	30	0	Dec 20 Dec 27	@	SD Ind	L	IA IA					
Dec 23	@	NE	ı,	S	3	36	12.0	20	0	Jan 3		NE	W		aced on ini	ured reserve on	lan 2 2016		
Totals		.,,_	7-9	8/1	11	151	13.7	30	0	Totals		IVL	6-10	11/11	43	662	15.4	53t	4
2013 Mia	mi Do	lphins				RECEIVING				2016 Ten	nesse	e Titans				RECEIVING			
Date		Opp.	W/L	P/S	No	Yds	Avg	Lg	TD	Date		Opp.	W/L	P/S	No	Yds	Avg	Lg	TD
Sept 8	@	Cle	W	р	0	0	-	-	0	Sept 11		Min	L	р	3	26	8.7	11	0
Sept 15	@	Ind	W	р	0	0	-	-	0	Sept 18	@	Det	W	S	4	40	10.0	20	0
Sept 22		Atl	W	р	4	42	10.5	14	0	Sept 25		Oak	L	S	3	32	10.7	14	0
Sept 30	@	NO	L	р	1	21	21.0	21	0	Oct 2	@	Hou	L	р	2	82	41.0	60	0
Oct 6		Bal	L	р	0	0	-	-	0	Oct 9	@	Mia	W	р	4	32	8.0	11	1
Oct 20	@	Buf	L	р	0	0	- 10.0	-	0	Oct 16		Cle	W	р	3	70	23.3	43	1
Oct 27 Oct 31	@	NE Cin	L W	р	3 2	30 24	10.0 12.0	20 16	0	Oct 23		Ind	L	p	4	37 38	9.3	20	0 1
Nov 11	@	TB	VV L	p S	11	120	10.9	19t	2	Oct 27 Nov 6	@	Jax SD	W L	S p	4	38 63	9.5 10.5	16 16t	
Nov 17	œ.	SD	W	р	4	52	13.0	29	0	Nov 0	w	GB	W	S	3	63	21.0	32t	2
Nov 24		Car	Ľ	S	3	2	0.7	4	0	Nov 20	@	Ind	Ľ	S	9	122	13.6	35	0
Dec 1	@	NYJ	W	S	2	21	10.5	13	0	Nov 27	@	Chi	W	S	3	64	21.3	29t	1
Dec 8	@	Pit	W	р	1	5	5.0	5	0	Dec 11	•	Den	W	S	1	26	26.0	26	0
Dec 15		NE	W	Š	5	64	12.8	24	0	Dec 18	@	KC	W	р	4	105	26.3	46	0
Dec 22	@	Buf	L	S	1	9	9.0	9	0	Dec 24	@	Jax	L	S	3	31	10.3	14	1
Dec 29		NYJ	L	p	4	58	14.5	21	0	Jan 1		Hou	W	S	9	114	12.7	50	11
Totals			8-8	16/5	41	448	10.9	29	2	Totals			9-7	16/9	65	945	14.5	60	9
2014 Mia	mi Do	• .	14/2	D/0		RECEIVING			TD	2017 Ten	nesse			B / 0		RECEIVING			
Date Sont 7		Opp.	W/L	P/S	No	Yds	Avg	Lg	<u>TD</u>	Date		Opp.	W/L	P/S	No	Yds	Avg	Lg	TD
Sept 7 Sept 14	@	NE Buf	W L	p	0	0 4	4.0	4	0	Sept 10	<u>@</u>	Oak	L	S	5	71	14.2	24	0
Sept 14 Sept 21	w	KC	L	p p	1	13	13.0	13	0	Sept 17 Sept 24	@	Jax Sea	W	S S	3	43 87	14.3 14.5	20 55t	0 1
Sept 28	@	Oak	W	p p	2	27	13.5	23	0	Sept 24 Oct 1	@	Hou	L	р	3	49	16.3	28	0
Oct 12	J	GB	Ľ	p	0	0	-		0	Oct 8	@	Mia	Ĺ	S	3	34	11.3	17	0
Oct 19	@	Chi	W	р	0	0	-	-	0	Oct 16	_	Ind	W	S	4	69	17.3	27	0
Oct 26	@	Jax	W	p	1	3	3.0	3t	1	Oct 22	@	Cle	W	S	3	40	13.3	18	0
Nov 2		SD	W	p	1	21	21.0	21t	1	Nov 5		Bal	W	S	4	70	17.5	29	1
Nov 9	@	Det	L	р	1	14	14.0	14	0	Nov 12		Cin	W	S	5	50	10.0	20	0
Nov 13	^	Buf	W	р	0	0	-	-	0	Nov 16	@	Pit	L	S	5	113	22.6	75t	1
Nov 23	@	Den	L	р	2	24	12.0	18	0	Nov 26	@	Ind	W	IA					
Dec 1	@	NYJ	W	р	0	0	12.0	- 12	0	Dec 3	@	Hou	W	IA	^	40	0.0	40	^
Dec 7 Dec 14	@	Bal NE	L L	p n	1 2	13 16	13.0 8.0	13 11	0	Dec 10	@	Ari SF	L	р	3	19	6.3	10 25	0
Dec 14 Dec 21	w	Min	W	p IA	2	10	0.0	11	U	Dec 17 Dec 24	w	LAR	L	p S	6 2	95 48	15.8 24.0	25 25	1 0
Dec 21		NYJ	Ľ	ΙA						Dec 24 Dec 31		Jax	W	S	1	7	7.0	7	0
Totals			8-8	14/0	12	135	11.3	23	2	Totals		JUA	9-7	14/11	53	795	15.0	75t	4
										Playoffs	0	140							•
										Jan 6 Jan 13	@	KC NE	W L	S S	1	15 27	15.0 9.0	15 12	0
										Totals	w	INE	1-1	2/2	<u>3</u>	42	10.5	15	0
										· Julio			1.1	£1 £	7	76	10.0	10	Ů

RISHARD MATTHEWS' NFL STATISTICS														
REGULAR SEASON			RECEIVING							RUSHING				
Year	Team	GP	GS	No	Yds	Avg	Lg	TD	Att	Yds	Avg	Lg	TD	
2012	Miami	8	1	11	151	13.7	30	0	0	0	-	0	0	
2013	Miami	16	5	41	448	10.9	29	2	0	0	-	0	0	
2014	Miami	14	0	12	135	11.3	23	2	1	3	3.0	3	0	
2015	Miami	11	11	43	662	15.4	53t	4	1	4	4.0	4	0	
2016	Tennessee	16	9	65	945	14.5	60	9	0	0	-	0	0	
2017	Tennessee	14	11	53	795	15.0	75t	4	1	-3	-3.0	-3	0	
NFL Totals		79	37	225	3,136	13.9	75t	21	3	4	1.3	4	0	

PLAYOFFS				RECEIVING						RUSHING					
Year	Team	GP	GS	No	Yds	Avg	Lg	TD	Att	Yds	Avg	Lg	TD		
2017	Tennessee	2	2	4	42	10.5	15	0	0	0	-	Ō	0		
NFL Totals		2	2	4	42	10.5	15	0	0	0	-	0	0		

Single-Game Highs

Receptions - 11 at Tampa Bay (11/11/13) Receiving Yards - 122 at Indianapolis (11/20/16)

Long Reception - 75t at Pittsburgh (11/16/17)

Touchdowns - 2 (Three times, last at San Diego 11/6/16)

Additional Statistics

Punt Returns - 1 FC (2012); 1 for 9 yards (2015) Special Teams Tackles - 2 (2013), 4 (2014)


Misc. Tackles - 2 (2012), 3 (2013), 1 (2015), 2 (2017)

Playoff Single-Game Highs

Receptions - 3 at New England (1/13/18) Receiving Yards - 27 at New England (1/13/18) Long Reception - 15 at Kansas City (1/6/18)

Additional Playoff Statistics

Misc. Tackles - 1 (2017)





PRO: Derrick Morgan was drafted by the Titans with the 16th overall pick in the 2010 NFL Draft, and since then, he has become a consistent presence on the defense, first as a defensive end and more recently as a 3-4 outside linebacker. Through the 2017 campaign, Morgan ranked ninth in franchise history with 44 career sacks, a total that also led the Titans from 2010–2017. At the end of 2017, Morgan's five total seasons with at least six sacks ranked fourth for the franchise since 1982, behind only Ray Childress (eight seasons), William Fuller (six) and Sean Jones (six). The 6-foot-4-inch, 261-pounder combines with Brian Orakpo to make a formidable duo as the team's starting outside linebackers. The Georgia Tech product has a reputation as a gritty player with a non-stop motor, and he has the ability to play on either side of the defensive line or at outside linebacker.

CAREER HIGHLIGHTS:

- In 2017, Morgan led the team with 7.5 sacks. It was his fifth career season with at least six sacks. He also set a career high with 59 quarterback pressures.
- In 2016, tallied a team-leading 56 quarterback pressures. Morgan also recorded a career-high nine sacks, which ranked second on the team and tied for ninth in the AFC.
- In his first season at outside linebacker in 2014, Morgan led the team with 6.5 sacks and tied for the team lead and set career-best marks with 26 quarterback pressures and 13 tackles for loss. He also posted a career-high 82 tackles, nine passes defensed and two forced fumbles.
- In 2012, Morgan led the team with 6.5 sacks and 19 quarterback pressures, while also posting a then-career-high 66 tackles.
- In 2011, Morgan led the team with 20 quarterback pressures.
- As a rookie in 2010, saw action in four games and amassed 10 tackles and 1.5 sacks before being placed on season-ending injured reserve.
- In 2009, Morgan's junior year at Georgia Tech, he won Conference Defensive Player of the Year honors after leading the ACC with 12.5 sacks and finishing second in the conference with 18.5 tackles for loss.

TITANS TIDBITS:

- With help from his wife, Chef Charity Morgan (chefcharitymorgan.com;
 @chefcharitymorgan on Instagram), Derrick sparked a change in many of his teammates that they credit with maximizing their energy and athleticism.
 After he transitioned to a vegan diet, several teammates followed—particularly on defense—and as of 2017 there were more than 10 Titans players on plant-based diets.
- Morgan is a 2016 graduate of the University of Miami's Executive MBA for Artists and Athletes program.
- As an angel investor, Morgan supports startup businesses he believes in by providing funding in exchange for equity.
- Morgan's entrepreneurial and community interests coalesced with his co-founding of Huddle Ventures, which he launched "to address challenges facing minority entrepreneurs by providing access to influencers in order to design smarter pathways to growing and sustaining wealth." Morgan and his company sent 100 students to South by Southwest in 2017 to help them pursue jobs with tech firms.
- During the 2017 offseason, Morgan hosted his All Pro 2.0 Football and Tech Camp in Nashville, during which participants were "introduced to a new world of imagination and creativity through football and STEM based learning using professional-grade technology and methods that your typical football camp will not have."
- Morgan helped deliver his daughter at home in April 2015.
- Morgan changed his jersey number from 90 to 91 during the 2012 offseason. He is familiar with the number 91, having worn it during his three seasons at Georgia Tech. Former Titans defensive lineman Jason Jones

wore 91 in Morgan's first two seasons with the club.

 Morgan credits his mother, Pamela Sweigart, as his primary role model in life. He also says that she should be credited with his football success, since, even as a single parent, she managed to take him to every practice and every game during his youth.

CAREER TRANSACTIONS:

 The Coatesville, Pa., native was selected by the Titans in the first round (16th overall) of the 2010 NFL Draft.

SEASON RECAPS:

2017 (14/14, 2/2): Started 14 games at outside linebacker and led the team with 7.5 sacks while ranking second on the squad with a career-best 59 quarterback pressures. Posted 40 tackles, seven stops for loss, two passes defensed and two fumble recoveries. Was inactive for two contests. Started his first two career postseason contests and recorded eight tackles, a team-high-tying six quarterback pressures and a stop for loss. Ranks ninth in franchise history with 44 career sacks. With 1.5 sacks at Cleveland (10/22/17), became the ninth player in franchise history to reach 40.0 career sacks. In the "Titans era" (1999-present), only Morgan and Jevon Kearse (52.0) have accomplished the feat. Moved ahead of former defensive end Kyle Vanden Bosch (38.5 career sacks) for ninth place on the team's all-time sack list at Houston (10/1/17). Led or tied for the team lead in quarterback pressures seven times (vs. OAK, at JAX, at HOU, vs. BAL, at IND, vs. LAR, at KC). Led or tied for the team lead in sacks five times (vs. OAK, at JAX, at HOU, at CLE, at PIT). Played in his 100th career regular season game against Cincinnati (11/12/17).

- Against Oakland (9/10), posted four tackles, a sack, a team-best five quarterback pressures and a team-high two stops for loss. Ended a Raiders' drive by sacking Derek Carr for a seven-yard loss on third-and-13 in the second quarter. Stuffed Marshawn Lynch for a two-yard loss on a third-and-two rush late in the fourth quarter.
- At Jacksonville (9/17), collected four tackles, a sack, a stop for loss, four quarterback pressures and a pass defensed. Batted down a pass intended for Ben Koyack in the first quarter. Combined with Kevin Byard to stonewall Leonard Fournette for no gain on a rush off left end in the second quarter. Ended a Jaguars' drive with dropping Blake Bortles for a five-yard sack on third-and-19 in the third quarter. The sack tied Morgan with former Titans defensive end Kyle Vanden Bosch (38.5) for ninth on the team's all-time sack list
- At Houston (10/1), tallied two tackles, a sack, a team-best five quarterback pressures and a stop for loss. Dropped Tom Savage for an eight-yard sack in the fourth quarter. The sack moved him ahead of former defensive end Kyle Vanden Bosch (38.5 career sacks) for ninth place on the team's all-time sack list.
- At Cleveland (10/22), posted three tackles, including 1.5 sacks, a stop for loss and five quarterback pressures. Became the ninth player in franchise history to reach 40.0 career sacks. In the "Titans era" (1999–present), only Morgan and Jevon Kearse (52.0) have accomplished the feat. Dropped Cody Kessler for a five-yard sack in the fourth quarter. Ended a Browns' drive in overtime by combining with Brian Orakpo to sack Cody Kessler for a 12-yard loss on third-and-eight.
- Against Baltimore (11/5), collected three tackles, including a half sack and three quarterback pressures. Halted a Ravens' drive by combining with Karl Klug to sack Joe Flacco for a four-yard loss on third-and-11 late in the second quarter.
- Against Cincinnati (11/12), started at outside linebacker in his 100th career regular season game and recorded a career-best two fumble recoveries. Halted a Bengals' drive by recovering an Andy Dalton fumble

after a Brian Orakpo strip-sack on third-and-11 in the second quarter. Collected his second fumble recovery of the afternoon by pouncing on a Dalton aborted snap late in the second quarter.

- At Pittsburgh (11/16), notched four tackles, including a sack, a stop for loss and four quarterback pressures. Ended a Steelers' drive by dropping Ben Roethlisberger for a six-yard sack on third-and-11 in the second quarter.
- At Indianapolis (11/26), registered five tackles, including a sack, a stop for loss and a team-best eight quarterback pressures. Halted a Colts' drive by combining with Jayon Brown to sack Jacoby Brissett for a three-yard sack on third-and-12 in the first quarter. Combined with Brian Orakpo to sack Jacoby Brissett for an eight-yard loss in the second quarter.
- Against Houston (12/3), produced four tackles, including a half sack and six quarterback pressures. Teamed with Jurrell Casey to stop Alfred Blue for no gain on a rush off right guard in the second quarter. Ended the game by combining with Brian Orakpo to sack Tom Savage for a 19-yard loss.
- At Kansas City (1/6), started at outside linebacker and recorded seven tackles, including a sack, a team-best four quarterback pressures and a stop for loss in his first career postseason game. Dropped Alex Smith for a sack on third-and-nine during the Chiefs' final drive in the fourth quarter.

2016 (15/15): Started 15 games at outside linebacker and ranked second on the squad and tied for ninth in the AFC with a career-best nine sacks. Led the squad with 56 quarterback pressures. Compiled 50 tackles, including four stops for loss and a pass defensed. Was inactive for one contest. Led or tied for the team lead in sacks six times (at MIA, vs. CLE, vs. IND, vs. JAX, at IND, vs. DEN). Led or tied for the team lead in quarterback pressures eight times (vs. CLE, vs. IND, at SD, vs. GB, at IND, at CHI, at JAX, vs. HOU). Registered a career-high nine quarterback pressures at Indianapolis (11/20/16) and at Jacksonville (12/24/16).

- At Miami (10/9), started at outside linebacker and registered four tackles, including two sacks and two quarterback pressures. Dropped Ryan Tannehill for a seven-yard sack in the first quarter. Sacked Tannehill for a two-yard loss midway through the third quarter.
- Against Cleveland (10/16), started at outside linebacker and notched three tackles, including a sack and a team-best and career-high five quarterback pressures. Shot through the line and dropped Cody Kessler for a 10-yard sack late in the fourth quarter.
- Against Indianapolis (10/23), started at outside linebacker and collected four tackles, 1.5 sacks, three quarterback pressures and a tackle for loss.
 Dropped Andrew Luck for a six-yard sack late in the second quarter.
 Forced a Colts' field goal by combining with Karl Klug to sack Andrew Luck for a six-yard loss in the third quarter.
- Against Jacksonville (10/27), started at outside linebacker and posted a sack and a quarterback pressure. Ended a Jaguars' drive by dropping Blake Bortles for a six-yard sack on third-and-20, marking his fourth consecutive game with at least one sack.
- At San Diego (11/6), started at outside linebacker and tallied four tackles, including a stop for loss and a team-best four quarterback pressures.
 Stonewalled Melvin Gordon for a four-yard loss on a rush up the middle in the second quarter.
- Against Green Bay (11/13), started at outside linebacker and notched two tackles, including a sack, and tied the team lead with four quarterback pressures. Sacked Aaron Rodgers for a nine-yard loss in the fourth quarter.
- At Indianapolis (11/20), started at outside linebacker and recorded four tackles, 1.5 sacks and a career-best nine quarterback pressures.
 Combined with Wesley Woodyard to stuff Frank Gore for no gain on a rush up the middle in the second stanza. Dropped Andrew Luck for a fiveyard sack early in the third quarter. Halted a Colts' drive by stonewalling Gore for no gain on a third-and-one rush up the middle in the third quarter.
 Teamed with Austin Johnson to sack Luck for a six-yard loss in the fourth quarter.
- Against Denver (12/11), started at outside linebacker and collected a tackle, a sack and three quarterback pressures. Ended the Broncos' first drive by sacking Trevor Siemian for a six-yard sack on third-and-one.
- At Jacksonville (12/24), started at outside linebacker and posted six tackles, including a stop for loss and a career-best-tying nine quarterback pressures. Stuffed Chris Ivory for a five-yard loss on a rush off right end in the third quarter.

2015 (10/9): Played in 10 games with nine starts at outside linebacker and registered 34 tackles, 4.5 sacks, 13 quarterback pressures, six tackles for loss, two passes defensed and a forced fumble. Was inactive for three games before being placed on injured reserve on Dec. 17, 2015. Led or

tied for the team lead in sacks three times in 2015 (at TB, at CLE, vs. BUF). Tied for the team lead in quarterback pressures twice (vs. BUF, at HOU). Tied for the team lead in passes defensed twice (vs. IND, at HOU). Tied a career-high with two sacks at Tampa Bay (9/13/15) and became the third player in the Titans era (1999–present) to reach 25 sacks with the club.

- At Tampa Bay (9/13), started at outside linebacker and tied a career-high with two sacks. Collected seven tackles, two quarterback pressures and two tackles for loss. Pushed a Bucs offensive lineman into Jameis Winston and notched a 14-yard sack in the third quarter. Dropped Winston for a two-yard sack in the third quarter.
- At Cleveland (9/20), started at outside linebacker and amassed seven tackles, including a sack, forced fumble and a stop for loss. Combined with Da'Norris Searcy to stop Duke Johnson for no gain on a rush off right guard in the third quarter. Halted a Cleveland drive by sacking Johnny Manziel and forcing a fumble that was recovered by the Browns on third-and-five on the final play of the third quarter.
- Against Indianapolis (9/27), started at outside linebacker and totaled a tackle, a quarterback pressure and a pass defensed. Ended a Colts' drive by knocking down a third-and-four pass intended for Tyler Varga late in the third quarter.
- Against Buffalo (10/11), started at outside linebacker and posted three tackles, including 1.5 sacks, two quarterback pressures and a stop for loss.
 Halted a Bills' drive by teamming with Jurrell Casey to drop Tyrod Taylor for a five-yard sack on third-and-10 in the second quarter. Ended a Bills' drive by sacking Taylor for an 11-yard loss late in the fourth quarter.
- Against Atlanta (10/25), started at outside linebacker and amassed three tackles, including a stop for loss and two quarterback pressures. Stuffed Tevin Coleman for a one-yard loss on a rush off right tackle in the first quarter.
- At Houston (11/1), started at outside linebacker and registered three tackles, including three quarterback pressures and a pass defensed.
 Batted down a pass intended for DeAndre Hopkins on the first play from scrimmage. Combined with DaQuan Jones to stop Alfred Blue for no gain on a rush off right tackle in the second quarter.

2014 (16/16): Started all 16 games at outside linebacker and led the team with 6.5 sacks. Tied for the team lead and set career-best marks with 26 quarterback pressures and 13 tackles for loss. Posted a career-high 82 tackles, nine passes defensed and two forced fumbles. Led or tied for the team lead in tackles twice in 2014 (at PHI, at JAX). Led or tied for the team lead in quarterback pressures eight times in 2014 (at KC, vs. DAL, at IND, vs. CLE, vs. JAX, at WAS, at BAL, at JAX). Led or tied for the team lead in sacks five times in 2014 (at WAS, at BAL, at PHI, vs. NYJ, at JAX). Tied for the team lead in passes defensed three times in 2014 (at KC, at BAL, at JAX).

- At Kansas City (9/7), started at outside linebacker and collected four tackles. Tied for the team lead with a career-high tying four quarterback pressures and two passes defensed. Knocked down a pass intended for Travis Kelce in the second quarter. Batted down a pass intended for Donnie Avery in the final stanza.
- Against Dallas (9/14), started at outside linebacker and notched five solo tackles and a team-best two quarterback pressures. Stuffed DeMarco Murray for no gain on a rush off right tackle in the second quarter. Teamed with Wesley Woodyard to stop Murray for no gain on a rush off left guard in the third quarter. Stopped DeMarco Murray for no gain on a rush off right quard in the fourth quarter.
- Against Jacksonville (10/12), started at outside linebacker and totaled two tackles, a team-high four quarterback pressures and a pass defensed.
 Batted down a pass intended for Cecil Shorts III on the final drive in the fourth quarter.
- At Washington (10/19), started at outside linebacker and collected seven tackles, including a sack, a forced fumble, two quarterback pressures and two stops for loss. Strip-sacked Kirk Cousins and the fumble was recovered by Avery Williamson in the first quarter. Stonewalled Roy Helu for a three-yard loss on a short pass in the second quarter. Stuffed Roy Helu for a one-yard loss on a rush off right guard late in the fourth quarter.
- At Baltimore (11/9), started at outside linebacker and tallied five tackles, including a sack, a stop for loss, two quarterback pressures and a pass defensed. Deflected a pass intended for Crockett Gillmore in the second stanza. Dropped Joe Flacco for an eight-yard sack on the final play of the first half.
- Against Pittsburgh (11/17), started at outside linebacker and notched six tackles, including a half sack and and a pass defensed. Teamed with Avery Williamson to sack Ben Roethlisberger for a one-yard loss in the second quarter.

- At Philadelphia (11/23), started at outside linebacker and led the team with a career-high 13 tackles, including a sack, three stops for loss and two quarterback pressures. Dropped LeSean McCoy for a one-yard loss on a rush off right end in the third stanza. Sacked Marck Sanchez for a two-yard loss in the fourth quarter. Stuffed Chris Polk for a two-yard loss on the third-and-five run late in the fourth quarter.
- At Houston (11/30), started at outside linebacker and notched six tackles, including two stops for loss and a quarterback pressure. Pounced on Ryan Fitzpatrick for a four-yard loss on a rush up the middle in the first quarter. Teamed with Avery Williamson to stop Damaria Johnson for a seven-yard loss on a reverse in the fourth quarter.
- Against N.Y. Jets (12/14), started at outside linebacker and collected six tackles, including a sack, a stop for loss and a quarterback pressure.
 Dropped Geno Smith for a nine-yard sack in the fourth quarter.
- At Jacksonville (12/18), started at outside linebacker and tied for the team lead with six tackles, including two sacks, a forced fumble, a stop for loss, a pass defensed and a quarterback pressure. Came off the edge and strip-sacked Blake Bortles for a six-yard loss but the fumble was recovered by the Jaguars in the second quarter. Deflected a pass intended for Allen Hurns late in the second quarter. Ended a Jaguars' drive by dropping Bortles for a six-yard sack on third-and-10 in the fourth quarter.
- Against Indianapolis (12/28), started at outside linebacker and tallied seven tackles, including a team-high three stops for loss and a quarterback pressure. Stuffed Dan Herron for no gain on a rush off right tackle in the third quarter. Tackled Zurlon Tipton for no gain on a third-and-one rush in the fourth quarter. On the next play, stonewalled Tipton for a one-yard loss on a fourth-and-one rush. Nailed Tipton for no gain on a rush off right guard in the final stanza.
- 2013 (15/14): Played in 15 games with 14 starts at defensive end and ranked second on the team with six sacks and eight quarterback pressures. Registered 54 tackles, including three stops for loss, a pass defensed, a forced fumble and a fumble recovery. Led or tied for the team lead in sacks five times in 2013 (at HOU, vs. JAX, vs. IND, at JAX, vs. HOU). Led or tied for the team lead in quarterback pressures six times in 2013 (at PIT, at HOU, vs. SD, vs. NYJ, vs. JAX, vs. IND).
- At Pittsburgh (9/8), started at defensive end and tallied four tackles, including a sack and two quarterback pressures. Dropped Ben Roethlisberger for a five-yard sack on the final play of the first half.
- At Houston (9/15), started at defensive end and compiled four tackles, including a sack, a stop for loss and a quarterback pressure. Stonewalled Arian Foster for a three-yard loss on a rush off left tackle in the third quarter. Dropped Matt Schaub for a seven-yard sack in the fourth quarter.
- Against N.Y. Jets (9/29), started at defensive end and posted four tackles, including a stop for loss and two quarterback pressures. Combined with Michael Griffin to stonewall Alex Green for a two-yard loss on a fourthand-one toss in the fourth quarter.
- At St. Louis (11/3), started at defensive end and collected two tackles and a fumble recovery. Recovered a Kellen Clemens fumble at the Rams' 19-yard line after a Jurrell Casey strip-sack in the fourth quarter.
- Against Jacksonville (11/10), started at defensive end and notched eight tackles, a sack, a tackle for loss and a quarterback pressure. Stuffed Maurice Jones-Drew for no gain on a rush up the middle in the second quarter. Teamed with Sammie Hill to stuff Jones-Drew for a two-yard loss on a carry off left tackle in the second quarter. Halted a Jaguars' drive by dropping Chad Henne for a nine-yard sack on third-and-six in the fourth quarter. Combined with Michael Griffin to stuff Jones-Drew for a two-yard loss on a rush off right end in the fourth quarter.
- Against Indianapolis (11/14), started at defensive end and compiled five tackles, including a sack and a quarterback pressure. Forced the Colts to settle for a field goal by dropping Andrew Luck for a three-yard sack on third-and-five late in the second quarter.
- At Indianapolis (12/1), started at defensive end and amassed three tackles and a forced fumble. During a Jurrell Casey sack forced an Andrew Luck fumble but the ball was recovered by the Colts in the second quarter.
- At Jacksonville (12/22), started at defensive end and tied for the team lead with a career-high nine tackles, including a sack. Sacked Chad Henne for a seven-yard loss in the third quarter.
- Against Houston (12/29), started at defensive end and tallied four tackles, including a sack. Dropped Matt Schaub for a six-yard sack in the fourth quarter.

2012 (16/16): Started all 16 games at defensive end for the first time in his career. Led the team with 6.5 sacks and 19 quarterback pressures. Also posted a career-high 66 tackles, five tackles for loss, five passes

- defensed, a forced fumble and a fumble recovery. Tied a career-best with eight tackles against New England (9/9/12). Led or tied for the team lead in sacks three times in 2012 (at SD, vs. PIT, vs. JAX). Led or tied for the team lead in quarterback pressures seven times in 2012 (vs. DET, vs. PIT, vs. CHI, at MIA, at JAX, vs. NYJ, at GB). Tied for the team lead in passes defensed once in 2012 (at BUF).
- Against New England (9/9), started at defensive end and tied a career-high with eight tackles, including a stop for loss. Stopped Stevan Ridley for a one-yard loss on a rush off right end early in the third quarter. Stuffed Brandon Bolden for no gain on a rush off left tackle late in the fourth quarter.
- At San Diego (9/16), started at defensive end and totaled five tackles, including a sack, a tackle for loss and a quarterback pressure. Teamed with Robert Johnson to stop Curtis Brinkley for a third-yard loss on a rush off right end in the first stanza. Stopped Eddie Royal for a two-yard loss on a short pass in the second quarter. Ended a Chargers' drive by sacking Philip Rivers for a five-yard loss on third-and-four late in the second quarter.
- Against Pittsburgh (10/11), started at defensive end and posted two tackles, including a sack, a stop for loss, two quarterback pressures and a pass defensed. Knocked down a pass intended for Antonio Brown in the second quarter. Ended a Steelers' drive by sacking Ben Roethlisberger for a seven-yard loss on third-and-six in the second quarter. Teamed with Kamerion Wimbley to stop Baron Batch for no gain on a rush up the middle early in the fourth quarter. Stonewalled Batch for a one-yard loss on a rush up the middle in the fourth quarter.
- At Buffalo (10/21), started at defensive end and posted five tackles, a fumble recovery and a pass defensed. Teamed with Kamerion Wimbley to stuff C.J. Spiller for a three-yard loss on a rush off right guard in the second stanza. Batted down a pass intended for Fred Jackson in the second quarter. Pounced on a fumble at the Buffalo 32-yard line after Kamerion Wimbley came off the edge and strip-sacked Ryan Fitzpatrick early in the third quarter. Helped get the Titans' offense the ball back late in the fourth quarter by pressuring Ryan Fitzpatrick on a third-and-seven pass that was then intercepted by Jason McCourty along the sideline.
- Against Indianapolis (10/28), started at defensive end and tallied two tackles, a half sack, a forced fumble, a quarterback pressure and a pass defensed. Batted down a pass intended for Reggie Wayne at the line of scrimmage in the second quarter. Combined with Kamerion Wimbley to drop Andrew Luck for a four-yard sack and forced a fumble that was recovered by the Colts in the second quarter.
- At Miami (11/11), started at defensive end and recorded three tackles, a team-best four quarterback pressures, a tackle for loss and a pass defensed. Stonewalled Reggie Bush for a three-yard loss on a rush off right tackle in the first quarter. Batted down a pass at the line of scrimmage that was intended for Lamar Miller in the second quarter.
- At Indianapolis (12/9), started at defensive end and tallied three tackles, including a sack. Halted a Colts' drive by dropping Andrew Luck for a eight-yard sack on third-and-seven in the second quarter.
- Against N.Y. Jets (12/17), started at defensive end and registered four tackles, including a sack and two quarterback pressures. Sacked Mark Sanchez for a seven-yard loss in the second quarter.
- Against Jacksonville (12/30), started at defensive end and recorded three tackles, including two sacks. Stonewalled Keith Toston for no gain on a Wildcat run in the first quarter. Combined with Kamerion Wimbley to sack Chad Henne for a seven-yard loss in the second quarter. Ended a Jaguars' drive by sacking Chad Henne for a six-yard loss on third-and-five late in the second quarter. Halted a Jaguars' drive by teaming with Akeem Ayers to drop Chad Henne for a six-yard sack on third-and-12 in the fourth quarter.
- 2011 (15/10): Appeared in 15 games with 10 starts and led the team with 20 quarterback pressures. Added 47 tackles, 2.5 sacks, three tackles for loss and two passes defensed. Tied for the team lead in tackles once in 2011 (at IND). Tied for the team lead in sacks twice in 2011 (vs. BAL, at CLE). Led or tied for the team lead in quarterback pressures six times in 2011 (at PIT, vs. IND, vs. CIN, at BUF, vs. NO, vs. JAX). Made his first career start against Indianapolis (10/30/11). Was inactive for the season opener at Jacksonville (9/11).
- Against Baltimore (9/18), returned to the lineup as a reserve defensive end and tallied three tackles, a sack and two quarterback pressures. Dropped Joe Flacco for a five-yard sack on the final play of the game.
- Against Denver (9/25), played in a reserve role at defensive end and notched three tackles, including a stop for loss and a quarterback pressure.
 Completed a four-play goalline stand by stuffing Willis McGahee for a oneyard loss on a fourth-and-one rush in the final stanza.
- At Cleveland (10/2), played in a reserve role at defensive end and

collected three solo tackles, including a sack and a quarterback pressure. Dropped Colt McCoy for a sack late in the fourth quarter.

- Against Indianapolis (10/30), made his first career start at defensive end and posted four tackles, three quarterback pressures and a pass defensed.
 Batted down a pass intended for Pierre Garcon at the line of scrimmage late in the fourth quarter.
- Against Cincinnati (11/6), started at defensive end and notched three tackles, including a stop for loss and a team-best three quarterback pressures. Dropped Cedric Benson for a one-yard loss on a rush off right guard early in the third quarter.
- At Indianapolis (12/18), started at defensive end and tied for the team lead with eight tackles.
- Against Jacksonville (12/24), started at defensive end and totaled seven tackles, a team-best three quarterback pressures, a stop for loss and a pass defensed. Stuffed Maurice Jones-Drew for a three-yard loss on a rush off right tackle in the first quarter. Batted down a pass intended for Jarett Dilliard at the line of scrimmage in the second quarter.
- At Houston (1/1), started at defensive end and collected three tackles, including a half sack and a quarterback pressure. Teamed with Jurrell Casey to drop T.J. Yates for a five-yard sack on the Texans' first play from scrimmage.

2010 (4/0): Appeared in four games as a reserve defensive end and collected 10 tackles and 1.5 sacks. Placed on injured reserve on Oct. 5, 2010 with a knee injury. Collected his first career sack in his first career game against Oakland (9/12/10). Tied for the team lead in sacks once in 2010 (vs. OAK).

- Against Oakland (9/12), played in a reserve role at defensive end in his first NFL contest and posted a sack and a pass defensed. Registered his first career sack by dropping Jason Campbell for an eight-yard loss in the first quarter. Batted down a pass intended for Darren McFadden in the fourth quarter.
- Against Pittsburgh (9/19), played in a reserve role at defensive end and collected five tackles, including a half sack. Halted a Steelers' drive by combining with Tony Brown to sack Charlie Batch for a five-yard loss on third-and-15 in the third quarter.
- Against Denver (10/3), played in a reserve role at defensive end before leaving the game in the second quarter with an injury.

COLLEGE:

- In three seasons at Georgia Tech, Morgan totaled 115 tackles, 19.5 sacks, 29.5 tackles for loss, five passes defensed, six fumble recoveries and two forced fumbles in 39 games. He played in 12 games as a reserve defensive end during his freshman season and then started all 27 of the team's games during his sophomore and junior seasons at left defensive end. His 19.5 sacks ranked seventh in Georgia Tech history.
- As a junior (2009), named the ACC Defensive Player of the Year after leading the conference (eighth in nation) with 12.5 sacks, which tied for fourth on school's single-season record list. During his team's ACC Championship season, his career-best 55 tackles ranked fifth on the squad. With 18.5 tackles for losses, he ranked second in the ACC and also tied for seventh on Tech's annual record chart. He added one pass defensed, two fumble recoveries and two forced fumbles in 14 games. Earned first-team All-American honors from The NFL Draft Report, Associated Press and American Football Coaches Assocation, and added second-team honors from Walter Camp, Sports Illustrated and The Sporting News.
- As a sophomore (2008), started all 13 games and ranked second on the team (eighth in ACC) with seven sacks. Also led the team's defensive linemen with 51 tackles and added 9.5 tackles for loss, three passes defensed, four fumble recoveries (tied for second in nation) and one blocked field goal.
- As a freshman (2007), saw action in 12 of 13 games as a reserve and registered nine tackles, 1.5 tackles for loss and one pass defensed.
- · Enrolled in January 2007 and participated in spring practice.
- Majored in business management.

- Married and has a son and a daughter.
- Listed by Rivals.com and SuperPrep as the first-overall prospect in Pennsylvania when he was coming out of Coatesville (Pa.) High School. He earned first-team All-State and league Defensive Player of the Year honors after collecting seven sacks, six tackles for loss and 47 tackles as a senior defensive end. He also recorded 523 yards and eight touchdowns as a running back.
- · Member of Kappa Alpha Psi fraternity.

- List of favorites: (movie) "Boyz n the Hood"; (TV show) "The Fresh Prince of Bel Air"; (actor) Will Smith; (music artist) The Notorious B.I.G.; (school subject) entrepreneurship; (video game) Call of Duty; (food) pizza; (sports hero) Jerry Rice; and (sports team as a child) San Francisco 49ers.
- Follow Morgan on Twitter and Instagram at @dmorg91.
- Born Derrick Lee Morgan on Jan. 6, 1989 in Lancaster, Pa.

DERRICK MORGAN'S GAME-BY-GAME CONT. 2016 Tennessee Titans 2017 Tennessee Titans W/L P/S Tot Solo Asst Sk - Yds QBP TFL Int - Yds -TD PD FF FR - Yds SpT W/L P/S Tot Solo Asst Sk - Yds QBP TFL Int - Yds -TD PD FF FR - Yds SpT Date aaO Date aaO Sept 11 Min S 2 0.0 0.0 0 0 0 0 0 0 0 0 Sept 10 Oak L L S 4 3 1 1.0 7.0 5 2 0 0 0 0 0 0 0 0 Sept 18 @ Det W IA Sept 17 @ Jax W S 3 1.0 5.0 Λ 0 Λ Λ 0 0 0 Sept 25 Oak S 2 2 0.0 0.0 0 0 0 0 0 0 0 0 0 Sept 24 Sea W 3 2 0.0 0.0 0 0 0 0 0 0 0 0 0 @ Hou @ Hou S L Oct 2 0.0 0.0 0 Oct 1 0 1.0 8.0 Oct 9 @ Mia 0 2.0 9.0 Oct 8 @ Mia 0.0 0.0 W S Oct 16 Cle 3 2 1 1.0 10.0 5 0 0 0 0 0 0 Oct 16 W S 0 0.0 0.0 0 0 Ind 0 0 0 0 0 0 0 Oct 23 Ind 1 S 2 1.5 90 3 Λ Λ Λ Λ Λ Oct 22 @ Cle W S 3 2 1 15 11.0 5 Λ Λ Oct 27 Jax W S 1 0 1.0 6.0 0 0 0 0 0 0 0 0 0 Nov 5 Bal W S 3 2 1 0.5 2.0 3 0 0 0 0 0 0 0 0 0 Nov 6 @ SD 1 S 2 2 0.0 0.0 0 0 Nov 12 Cin W S 0 0 0 0.0 0.0 0 0 @ Pit Nov 13 GB 0 1.0 9.0 0 Nov 16 1 1.0 6.0 Nov 20 @ Ind S 2 1.5 8.0 9 0 0 @ Ind W S 1.0 8 0 0 0 0 0 0 Nov 26 5 2 3 5.5 0 0 1 @ Chi W 2 0.0 0 Nov 27 S 2 0.0 3 0 0 1 0 0 Dec 3 Hou W S 2 2 0.5 9.5 6 0 0 0 Dec 11 Den W S 1 0 1.0 6.0 3 Λ Λ Λ Λ Λ 0 Ω 0 Dec 10 @ Ari L IΑ Dec 18 @ KC W S 6 5 0.0 0.0 2 0 0 0 0 0 0 0 Dec 17 @ SF L IΑ @ Jax Dec 24 LAR Dec 24 S 4 0.0 0.0 9 0 0 0 0 0 1 0 1 0.0 0.0 5 0 0 0 0 1 0 0 0 S 3 0.0 0.0 8 0 0 0 0 0 0 0 W S Jan 1 Hou Dec 31 Jax 3 1 2 0.0 0.0 3 0 0 0 0 0 0 0 9-7 14/14 40 23 17 7.5 54.0 9-7 15/15 50 29 21 9.0 57.0 56 4 0 Totals 0 0 1 0 0 59 7 0 0 0 2 0 2 Totals Playoffs Jan 6 @ KC W S 5 2 1.0 0.0 4 1 0 0 0 0 0 0 Jan 13 1 0 0.0 0.0 0 0 0 0 0 0 0 0 Totals 8 6 2 1.0 0.0 6 1 0 0 0 0 0 0

				D	ERR	ICK	МО	RGA	N'S	NFL	STA	\TIS	rics	•					
REGU	LAR SEASON	l		TAC	KLES						INT	ERCE	PTIOI	NS		FUN	/IBLE	S	
Year	Team	GP	GS	Tot	Solo	Asst	Sk	Yds	QBP	TFL	No	Yds	Lg	TD	PD	FF	FR	Yds	SpT
2010	Tennessee	4	0	10	6	4	1.5	10.5	1	0	0	0	0	0	1	0	0	0	0
2011	Tennessee	15	10	47	23	24	2.5	8.5	20	3	0	0	0	0	2	0	0	0	0
2012	Tennessee	16	16	66	35	31	6.5	42.5	19	5	0	0	0	0	5	1	1	0	0
2013	Tennessee	15	14	54	31	23	6.0	37.0	8	3	0	0	0	0	1	1	1	0	0
2014	Tennessee	16	16	82	52	30	6.5	35.5	27	13	0	0	0	0	9	2	0	0	0
2015	Tennessee	10	9	34	20	14	4.5	33.5	13	6	0	0	0	0	2	1	0	0	0
2016	Tennessee	15	15	50	29	21	9.0	57.0	56	4	0	0	0	0	1	0	0	0	0
2017	Tennessee	14	14	40	23	17	7.5	54.0	59	7	0	0	0	0	2	0	2	0	0
NFL To	otals	105	94	383	219	164	44.0	278.5	203	41	0	0	0	0	23	5	4	0	0
PLAY	OFFS			TAC	KLES						INT	ERCE	PTIOI	NS		FUN	/IBLE	S	
Year	Team	GP	GS	Tot	Solo	Asst	Sk	Yds	QBP	TFL	No	Yds	Lg	TD	PD	FF	FR	Yds	SpT
2017	Tennessee	2	2	8	6	2	1.0	0.0	6	1	0	0	0	0	0	0	0	0	0
NFL To	otals	2	2	8	6	2	1.0	0.0	6	1	0	0	0	0	0	0	0	0	0

Single-Game Highs

Tackles - 13 at Philadelphia (11/23/14)

Sacks - 2 (Four times, last at Miami 10/9/16)

Quarterback Pressures - 9 (Twice, last at Jacksonville

(12/24/16)

Fumble Recovery - 2 vs. Cincinnati (11/12/17)

Forced Fumble - 1 (Four times, last at Jacksonville 12/18/14)

Tackles For Loss - 3 (Twice, last vs. Indianapolis 12/28/14)

Playoff Single-Game Highs

Tackles - 7 at Kansas City (1/6/18)

Sacks - 1 at Kansas City (1/6/18)

Quarterback Pressures - 4 at Kansas City (1/6/18)

Tackle For Loss - 1 at Kansas City (1/6/18)



BRIAN ORAKPO OUTSIDE LINEBACKER • 6'4" • 257 LBS • COLLEGE: TEXAS ACQUIRED: UNRESTRICTED FREE AGENT (WASHINGTON) - 2015 NFL EXPERIENCE (NFL/TITANS): 10/4 • HOMETOWN: HOUSTON, TEXAS

Captain: 2015, 2016, 2017



Pro Bowl: 2009, 2010, 2013, 2016

GAMES PLAYED/GAMES STARTED: 119/119 (PLAYOFFS: 2/2)

PRO: The Titans entered the 2015 NFL free agency period looking to add pass rushing talent from the outside linebacker spot in their 3-4 defensive alignment. The club found just that when they signed Brian Orakpo as an unrestricted free agent on March 13, 2015. The 6-foot-4-inch, 257-pounder arrived in Tennessee as a three-time Pro Bowl selection, having registered 40 career sacks and 156 quarterback pressures in six seasons (2009-14) with the Washington Redskins. In his first campaign with the Titans, Orakpo tied for the team lead with seven sacks, in 2016, he earned his fourth Pro Bowl berth while leading the team with 10.5 sacks and ranking second on the squad with 49 quarterback pressures, and in 2017, he posted seven sacks and a career-high 73 quarterback pressures. The University of Texas product was originally drafted by the Redskins in the first round (13th overall) of the 2009 NFL Draft.

CAREER HIGHLIGHTS:

- In 2017, Orakpo led the team with a career-best 73 quarterback pressures, while racking up seven sacks and 10 tackles for loss.
- In 2016, Orakpo was named to his fourth Pro Bowl after leading the team and tying for sixth in the AFC in sacks with 10.5. He also ranked second on the team with 49 quarterback pressures.
- In 2015, Orakpo started all 16 games in his first season with the Titans and tied for the team lead with seven sacks. He also led the squad with 12 tackles for loss and 37 quarterback pressures.
- In 2013, Orakpo earned his third career Pro Bowl berth after leading the Redskins with 10 sacks.
- Orakpo led or tied for the team lead in sacks in each of his first three seasons with the Redskins.
- In 2009, Orakpo was selected to his second consecutive Pro Bowl after leading the squad with 8.5 sacks.
- In 2009, Orakpo earned a Pro Bowl berth and was named to the PFW/ PFWA All-Rookie Team after setting a Redskins rookie record and leading all NFL rookies with 11 sacks.

TITANS TIDBITS:

- Orakpo annually hosts The Brian Orakpo Leukemia Golf Classic to raise money for the National Capital Area Chapter of the Leukemia and Lymphoma Society.
- Orakpo is a good friend with former Titans safety Michael Griffin. The two played together for three seasons at the University of Texas and Griffin was an integral part in helping recruit Orakpo to Nashville.
- In 2018, Orakpo and Griffin opened a Gigi's Cupcakes shop in Bee Cave, Texas which is located just outside of Austin. The teammates were very hands-on leading up to the grand opening. They had their own two-a-day trainings, which involved working from 6:00 a.m. to 8:00 p.m. for three consecutive weeks while learning how to open the shop, bake and decorate cupcakes, be the cashier and close the shop. Orakpo and Griffin plan for this to be the first of several business ventures they pursue.

CAREER TRANSACTIONS:

- The Houston, Texas, native was selected by the Washington Redskins in the first round (13th overall) of the 2009 NFL Draft.
- Signed by the Redskins as their franchise player on March 27, 2014.
- Signed by the Titans as an unrestricted free agent on March 13, 2015.

SEASON RECAPS:

2017 (16/16, 2/2 - Tennessee): Started all 16 games at outside linebacker and led the team with 73 quarterback pressures. Ranked second on the squad with seven sacks and 10 tackles for loss. Registered 60 tackles, two passes defensed and three forced fumbles. Started his first two

career postseason games and tallied five tackles, a team-best 1.5 sacks, a team-high-tying six quarterback pressures and a stop for loss. Became the first Titans player since Jevon Kearse (1999–2001) to record at least seven sacks in three consecutive seasons. Led or tied for the team lead in quarterback pressures eight times in 2017 (at JAX, vs. SEA, at MIA, at CLE, vs. CIN, at PIT, vs. HOU, vs. JAX). Led or tied for the team lead in sacks four times in 2017 (at JAX, vs. CIN, vs. JAX, at KC). Posted his 60th career sack against Cincinnati (11/12/17).

- Against Oakland (9/10), started at outside linebacker and posted five tackles, a pass defensed, a forced fumble and a quarterback pressure.
 Deflected a pass intended Amari Cooper in the end zone late in the first quarter. Forced a Derek Carr fumble that went out of bounds in the third quarter.
- At Jacksonville (9/17), started at outside linebacker and collected five tackles, a sack, a forced fumble, four quarterback pressures and a stop for loss. Stuffed Chris Ivory for no gain on a rush off left end in the first quarter. Came off the edge and strip-sacked Blake Bortles for a seven-yard loss and the loose ball was recovered by Erik Walden in the second quarter.
- Against Seattle (9/24), started at outside linebacker and notched two tackles, a stop for loss, a team-best 10 quarterback pressures and a pass defensed. Stonewallled Chris Carson for no gain on a rush off right guard in the first quarter. Batted down a pass intended for Paul Richardson in the opening quarter.
- At Cleveland (10/22), started at outside linebacker and posted six tackles, including a half sack, a stop for loss and a team-best seven quarterback pressures. Ended a Browns' drive by stuffing Isaiah Crowell for no gain on a third-and-one rush off left guard in the first quarter. Ended a Browns' drive in overtime by combining with Derrick Morgan to sack Cody Kessler for a 12-yard loss on third-and-eight.
- Against Cincinnati (11/12), started at outside linebacker and recorded two tackles, including a sack, a forced fumble, a stop for loss and a team-high six quarterback pressures. Notched his 60th career sack and halted a Bengals' drive by coming off the edge and strip-sacking Andy Dalton with the loose ball being recovered by Derrick Morgan on third-and-11 in the second quarter.
- At Indianapolis (11/26), started at outside linebacker and registered five tackles, 1.5 sacks and four quarterback pressures. Combined with Derrick Morgan to sack Jacoby Brissett for an eight-yard loss in the second quarter. Ended a Colts' drive by sacking Brissett for a nine-yard loss on third-and-three in the third quarter.
- Against Houston (12/3), started at outside linebacker and produced five tackles, including a sack and a team-best eight quarterback pressures.
 Halted a Texans' drive by teaming with DaQuan Jones to sack Tom Savage for a eight-yard loss on third-and-10 late in the second quarter. Ended the game by combining with Derrick Morgan to sack Tom Savage for a 19-yard loss.
- At Arizona (12/10), started at outside linebacker and tallied two tackles, including a sack, a stop for loss and three quarterback pressures. Forced the Cardinals to settle for a field goal by sacking Blaine Gabbert for a nine-yard loss on third-and-seven in the third quarter.
- Against Jacksonville (12/31), started at outside linebacker and tallied three tackles, including a sack, a quarterback pressure and a team-best 10 quarterback pressures. Came off the edge and sacked Blake Bortles for a 10-yard loss late in the fourth quarter.
- At Kansas City (1/6), started at outside linebacker and recorded three tackles, including a team-high 1.5 sacks, three quarterback pressures and a stop for loss in his first career postseason game. Teamed with Wesley Woodyard to drop Alex Smith for an eight-yard sack in the second quarter. Dropped Smith for a sack during the Chiefs' final drive in the fourth quarter.

• At New England (1/13), started at outside linebacker and registered two tackles and three quarterback pressures. Combined with Sylvester Williams to stuff Jacob Hollister for no gain on a short pass in the fourth quarter.

2016 (16/16 - Tennessee): Named to the Pro Bowl. Started all 16 games at outside linebacker and led the team and tied for sixth in the AFC with 10.5 sacks. Ranked second on the team with 49 quarterback pressures. Registered 55 tackles, including four stops for loss, a forced fumble and five passes defensed. Tied for the team lead in tackles once in 2016 (at MIA). Led or tied for the team lead in sacks eight times in 2016 (at DET, vs. OAK, at HOU, at MIA, vs. CLE, vs. GB, vs. DEN, at KC). Led or tied for the team lead in quarterback pressures six times in 2016 (at DET, vs. OAK, at HOU, vs. GB, vs. DEN, at KC). Tied for the team lead in passes defensed once in 2016 (vs. HOU). Tied a career-high with eight tackles at Miami (10/9/16). • At Detroit (9/18), started at outside linebacker and posted five tackles, including two sacks, a team-high four quarterback pressures and two stops for loss. Dropped Matthew Stafford for a one-yard sack early in the third

· Against Oakland (9/25), started at outside linebacker and tallied two tackles, including a sack and a team-best three quarterback pressures. Ended a Raiders' drive by dropping Derek Carr for a four-yard sack on third-and-nine late in the third quarter.

quarter. Came off the edge and sacked Stafford for a nine-yard loss during

the Lions' final drive in the fourth quarter.

- At Houston (10/2), started at outside linebacker and recorded four tackles, a sack, four quarterback pressures and a pass defensed. Combined with Al Woods to stop Lamar Miller for no gain on a rush off left tackle in the first quarter. Sacked Brock Osweiler for a 10-yard loss in the first quarter. Broke up a pass intended for DeAndre Hopkins in the second quarter.
- At Miami (10/9), started at outside linebacker and tied a career-high with eight tackles, including two sacks, three quarterback pressures and a stop for loss. Became the third player in franchise history to record six or more sacks in the first five games of a season since individual sacks became an official statistic in 1982. Stuffed Dominique Jones for a one-yard loss on a short pass in the left flat in the third quarter. Dropped Ryan Tannehill for a nine-yard sack midway through the fourth quarter. Two plays later, sacked Tannehill for a 10-yard loss on third-and-10.
- Against Cleveland (10/16), started at outside linebacker and notched four tackles, including a sack and three quarterback pressures. Dropped Cody Kessler for a nine-yard sack midway through the third quarter. The play gave Orakpo five consecutive games with at least one sack, marking the eighth time in franchise history a player accomplished the feat.
- Against Green Bay (11/13), started at outside linebacker and notched four tackles, including a team-best two sacks and tied for the club lead with four quarterback pressures. Sacked Aaron Rodgers for an 11-yard loss late in the third quarter. Registered his second sack of the afternoon by dropping Rodgers for an eight-yard loss late in the fourth quarter.
- At Indianapolis (11/20), started at outside linebacker and recorded five tackles, five quarterback pressures and a pass defensed. Batted down a screen pass intended for Jordan Todman in the second quarter.
- · Against Denver (12/11), started at outside linebacker in his 100th career NFL game and collected four tackles, a sack and a team-high six quarterback pressures. Dropped Trevor Siemian for a five-yard sack late in the third quarter.
- At Kansas City (12/18), started at outside linebacker and tallied five tackles, a half sack, four quarterback pressures and a pass defensed. Ended a Chiefs drive by batting down a third-and-nine pass intended for Jeremy Maclin late in the first quarter. Teamed with DaQuan Jones to drop Alex Smith for a four-yard sack in the third guarter.
- Against Houston (1/1), started at outside linebacker and registered a tackle for loss, three quarterback pressures and a team-best two passes defensed. Batted down a pass intended for Will Fuller on third-and-eight late in the third quarter. Sealed the victory by batting down a fourth-down pass intended for Will Fuller late in the fourth quarter.

2015 (16/16 - Tennessee): Started all 16 games at outside linebacker in his first season with the Titans and tied for the team lead with seven sacks. Led the squad with 12 tackles for loss and 37 quarterback pressures. Registered 64 tackles, five passes defensed, a forced fumble and a blocked field goal. With his sack at Jacksonville (11/19/15), tied a career high with his fourth consecutive game with at least one sack. Led or tied for the team lead in sacks five times in 2015 (vs. MIA, at HOU, at NO, vs. CAR, at JAX). Led or tied for the team lead in quarterback pressures 11 times in 2015 (at TB, at CLE, vs. MIA, vs. ATL, at HOU, at NO, at JAX, vs. JAX, at NE, vs. HOU, at IND). Led or tied for the team lead in tackles for loss four times in • At New Orleans (9/9), produced two solo tackles and three passes

2015 (vs. IND, at NO, vs. OAK, at IND). Tied for the team lead in passes defensed four times in 2015 (at HOU, at NO, at JAX, vs. HOU).

- At Tampa Bay (9/13), started at outside linebacker in his Titans debut and led the team with four quarterback pressures. Collected a tackle.
- · Against Indianapolis (9/27), started at outside linebacker and totaled a sack, a tackle for loss and a quarterback pressure. Halted a Colts drive and registered his first sack with the Titans by dropping Andrew Luck for a six-yard loss on third-and-three in the second quarter.
- · Against Miami (10/18), started at outside linebacker and tallied five tackles, including a sack, a stop for loss and a quarterback pressure. Ended a Dolphins' drive by sacking Ryan Tannehill for a two-yard loss on third-and-eight late in the third quarter.
- · Against Atlanta (10/25), started at outside linebacker and amassed five tackles and three quarterback pressures.
- At Houston (11/1), started at outside linebacker and registered three tackles, including a sack, two tackles for loss, three quarterback pressures and a pass defensed. Stuffed Chris Polk for no gain on a rush off right end in the second quarter. Dropped Brian Hoyer for a seven-yard sack late in the second quarter. Ended a Texans' drive by breaking up a pass intended for Garrett Graham on third-and-eight in the final stanza.
- At New Orleans (11/8), started at outside linebacker and totaled five tackles, including two sacks, two tackles for loss, five quarterback pressures and a pass defensed. Broke up a pass intended for Willie Snead in the first quarter. Dropped Drew Brees for a four-yard sack in the second quarter. Sacked Brees for an eight-yard loss late in the fourth quarter. Deflected Kai Forbath's potential 46-yard game-winning field goal with less than a minute to play in the fourth quarter.
- Against Carolina (11/15), started at outside linebacker and tallied six tackles, including a sack, a stop for loss and a quarterback pressure. Teamed with Daimion Stafford to stuff Greg Olsen for a six-yard loss on a short pass in the second quarter. Ended a Panthers' drive by sacking Cam Newton for a six-yard loss on third-and-18 early in the third guarter.
- At Jacksonville (11/19), started at outside linebacker and collected four tackles, a sack, a forced fumble, a team-best four quarterback pressures, a stop for loss and a pass defensed. Knocked down a pass intended for Julius Thomas on the Jaguars' first play from scrimmage. Forced a Blake Bortles fumble on a third-and-one rush that was recovered by David Bass at the Titans' 45-yard line in the second stanza. Made the Jaguars attempt a field goal by sacking Bortles for a nine-yard loss on third-and-three in the second quarter. With his sack, he tied a career high with his fourth consecutive game with at least one sack.
- At Indianapolis (1/3), started at outside linebacker and recorded four tackles with a team-high five quarterback pressures and a stop for loss. Stuffed Frank Gore for a one-yard loss on a rush up the middle in the first quarter. Teamed with Coty Sensabaugh to stuff Trey Williams for no gain on a rush off right end in the fourth quarter.
- 2014 (7/7 Washington): Started seven games and made 28 tackles, a half sack, nine quarterback pressures, a tackle for loss and a pass defensed prior to being placed on injured reserve on Oct. 21, 2014.
- Against Seattle (10/6), tied a career high with eight tackles.
- 2013 (15/15 Washington): Started 15 games one season removed from injury, earning his third career Pro Bowl berth after leading the team with 10.0 sacks. Also added the first interception and first touchdown of his career. Was inactive for one game.
- At Green Bay (9/15), registered five tackles with one sack, pushing him past the 30-sack milestone for his career.
- At Oakland (9/29), posted four tackles, two passes defensed and two
- Against Chicago (10/20), collected four tackles and added the first interception of his career, which he returned 29 yards for his first career touchdown. The pick was the first of his life at any level.
- At Denver (10/27), recovered a Peyton Manning fumble to set up a Redskins touchdown.
- At Philadelphia (11/17), posted five tackles, including 1.5 sacks.
- Against N.Y. Giants (12/1), notched six tackles and two sacks.
- At Atlanta (12/15), tallied a team-high eight tackles, including 1.5 sacks and a fumble recovery.
- 2012 (2/2 Washington): Started two games before suffering a seasonending injury to his pectoral. Posted eight tackles, including a sack, three quarterback pressures, a tackle for loss, a forced fumble and three passes defensed. Placed on injured reserve on Sept. 18, 2012.

defensed in a season-opening win.

• At St. Louis (9/16), registered three tackles and a strip-sack before leaving the game with an injury.

2011 (16/16 - Washington): Started all 16 games and notched nine sacks, which led the team for the third consecutive season. Finished with 66 tackles, 35 quarterback pressures, seven tackles for loss, five passes defensed and three forced fumbles.

- Against Arizona (9/18), finished with one solo tackle, one sack and a forced fumble.
- At St. Louis (10/2), earned NFC Defensive Player of the Week honors after recording five tackles. 2.5 sacks and one forced fumble.
- At Carolina (10/23), recorded seven tackles and one sack.
- Against San Francisco (11/6), posted five tackles and one sack.
- At Seattle (11/27), notched four tackles, one sack and one pass defensed.
- At N.Y. Giants (12/18), tallied two tackles, one sack and one pass defensed.

2010 (15/15 - Washington): Started 15 games in his second campaign and amassed 78 tackles, a team-best 8.5 sacks, 47 quarterback pressures, nine tackles for loss and one forced fumble. Named to his second Pro Bowl. Was inactive for one contest.

- Against Dallas (9/12), recorded two tackles, as well as three quarterback pressures. Forced a holding penalty which negated what would have been the game tying touchdown with time expiring in the fourth quarter.
- Against Houston (9/19), totaled six tackles and a sack. His sack of quarterback Matt Schaub marked the 12th of his career.
- At St. Louis (9/26), had seven tackles and one sack.
- Against Green Bay (10/10), collected five tackles and two sacks.
- Against Indianapolis (10/17), totaled three tackles, one sack, four quarterback pressures and one forced fumble.
- At Chicago (10/24), registered six tackles, two sacks and three quarterback pressures. It marked the third consecutive game in which he recorded a sack, the first time in his career he accomplished the feat.
- Against Philadelphia (11/15), posted nine tackles and half a sack.
- Against Minnesota (11/28), amassed six tackles and one sack.

2009 (16/16 - Washington): Started all 16 regular season games and totaled 61 tackles, 11 sacks, 13 tackles for loss and 20 quarterback pressures. Named to the Pro Bowl and finished fourth in balloting for the Associated Press Defensive Rookie of the Year award. Set a Redskins rookie record for sacks (11), surpassing the previous high of six shared by Dean Hamel (1985) and Andre Collins (1990). Led all NFL rookies, finished tied for fourth in the NFC and tied for seventh in the NFL with 11 sacks. Became the first Redskins rookie to have at least a half-sack in four straight games.

- Against Detroit (9/27), recorded his first career sack.
- At Atlanta (11/8), posted two sacks, marking the first multi-sack game of his career
- At Oakland (12/23), tied a Redskins record with a career-high four sacks and became the first NFL rookie to record four sacks in a game since Cornelius Bennett on Dec. 27, 1987.

COLLEGE:

- Won the Nagurski Trophy (nation's top defensive player), Lombardi Award (nation's top lineman), Hendricks Award (nation's top defensive end) and was a finalist for the Lott Trophy (defensive IMPACT player of the year) in 2008.
- Was a unanimous first-team All-America selection by the American Football Coaches Association, Associated Press, Football Writers Association of America, Sporting News and Walter Camp Football Foundation.
- Was the consensus Big 12 Defensive Player of the Year and unanimous first-team All-Big 12 selection.
- Named to the Playboy All-American team as a senior in 2008.
- Posted 132 career tackles, 22 sacks (tied for 10th on Texas' all-time list), 38 tackles for a loss, 62 pressures, six passes defensed, six forced fumbles and one fumble recovery during his career.
- As a senior (2008), posted 42 tackles and led the team with 11.5 sacks (sixth in NCAA), 19 tackles for loss (tied for seventh NCAA), 30 pressures and four forced fumbles (tied-12th NCAA).
- As a junior (2007), appeared in nine games, starting eight, and tallied 37 tackles, nine tackles for loss, 5.5 sacks, 12 pressures, two passes defensed and a forced fumble.
- As a sophomore (2006), played in all 13 games, recording 26 tackles, six tackles for loss, 4.5 sacks and two passes defensed.

- As a redshirt freshman (2005), was named Defensive Freshman of the Year and first-team Freshman All-America by *The Sporting News*. Earned Big 12 Defensive Freshman of the Year from the league's coaches and *The Sporting News* after recording 27 tackles and four tackles for loss.
- Graduated from Texas with a degree in youth and community studies in December 2008

- Married to Bitura, and the couple has one son, Brian Jr. and two daughters, Brianna and Brea.
- Played for Lamar (Texas) High School and was a three-year letterman and starter at defensive end as a sophomore, junior and senior. Was a two-time first-team all-district selection and was part of a Lamar squad that posted at least nine victories all three years (29-8 record).
- Posted 36 tackles, 12 tackles for loss and nine sacks and was tabbed second-team All-Greater Houston and first-team all-district 18-5A as a junior and senior.
- Also played high school basketball during his freshman through junior years.
- Was a member of University of Texas' Athletic Director's Honor Roll (Spring 2008) and was a prep honor roll student who posted better than a 3.0 GPA.
- Has a brother, Michael, who played collegiately at Colorado State and Texas State, and a sister, Jennifer.
- · Follow Orakpo on Twitter at @rak98.
- Follow Orakpo on Instagram at @orakpo98.
- Born Brian Ndubisi Orakpo on July 31, 1986 in Houston, Texas.

BRIAN ORAKPO'S	S GAME-BY-GAME
2009 Washington Redskins Date Opp W/L P/S Tot Solo Asst Sk - Yds QBP TFL Int- Yds -TD PD FF FR - Yds SPT Sept 13 @ NYG L S 2 2 0 0.0 0.0 NA NA 0 0 0 0 0 0 0 0 0	Dec 15 @ Atl L S 8 7 1 1.5 10.0 NA NA 0 0 0 0 0 1 0 0 Dec 22 Dal L S 2 2 0 0.0 0.0 NA NA 0
Oct 11 @ Car L S 5 1 4 0.5 4.0 NA NA 0	Date Opp W/L P/S Tot Solo Asst Sk - Yds QBP TFL Int - Yds - TD PD FF FR - Yds SpT
Date Opp W/L P/S Tot Solo Asst Sk - Yds QBP TFL Int- Yds -TD PD FF FR- Yds SpT	Date Opp W/L P/S Tot Solo Asst Sk - Yds QBP TFL Int - Yds - TD PD FF FR - Yds SpT
Dan 2 NYG L S 4 3 1 0.0 0.0 NA NA 0 0 0 0 0 0 0 0 0	Date Opp W/L P/S Tot Solo Asst Sk - Yds QBP TFL Int - Yds - TD PD FF FR - Yds SpT
Totals	Date Opp W/L P/S Tot Solo Asst Sk - Yds QBP TFL Int - Yds - TD PD FF FR - Yds SpT

					BRI	AN C	PRA	KPO	'S N	FL S	TAT	ISTI	CS						
REGU	LAR SEASON			TAC	KLES						INT	ERCE	PTIO	NS		FUN	/IBLE	S	
Year	Team	GP	GS	Tot	Solo	Asst	Sk	Yds	QBP	TFL	No	Yds	Lg	TD	PD	FF	FR	Yds	SpT
2009	Washington	16	16	61	40	21	11.0	83.5	20	13	0	0	0	0	1	1	0	0	0
2010	Washington	15	15	78	62	16	8.5	39.5	47	9	0	0	0	0	2	1	0	0	0
2011	Washington	16	16	66	40	26	9.0	60.5	35	7	0	0	0	0	5	3	1	0	0
2012	Washington	2	2	8	6	2	1.0	2.0	3	1	0	0	0	0	3	1	0	0	0
2013	Washington	15	15	70	47	23	10.0	67.0	42	15	1	29	29t	1	5	0	2	0	0
2014	Washington	7	7	28	18	10	0.5	5.5	9	1	0	0	0	0	1	0	0	0	0
2015	Tennessee	16	16	64	44	20	7.0	42.0	37	12	0	0	0	0	5	1	0	0	0
2016	Tennessee	16	16	55	40	15	10.5	78.0	49	4	0	0	0	0	5	1	0	0	0
2017	Tennessee	16	16	60	39	21	7.0	68.5	73	10	0	0	0	0	2	3	0	0	0_
NFL T	NFL Totals 119 119				336	154	64.5	446.5	315	72	1	29	29t	1	29	11	3	0	0
ΡΙ ΔΥ(OFFS		TΔC	KI FS						INT	FRCF	PTIO	NS.		FUN	/RIF	s		

Yds QBP TFL

4.0

4.0

Sk

1.5

1.5

Single-Game Highs

Team

Tennessee

2017

NFL Totals

Tackles - 8 (Four times, last at Miami 10/9/16)

GP GS

Tot Solo Asst

Sacks - 4 at Oakland (12/13/09)

Interceptions - 1 vs. Chicago (10/20/13)

Forced Fumble - 1 (11 times, last vs. Cincinnati 11/12/17)

Fumble Recovery - 1 (Three times, last at Atlanta 12/15/13)

Passes Defensed - 3 at New Orleans (9/9/12)

Playoff Single-Game Highs

Tackles - 3 at Kansas City (1/6/18)

No Yds

Sacks - 1.5 at Kansas City (1/6/18)

Quarterback Pressures - 3 (Twice, last at New England

TD

PD

FR Yds SpT

(1/13/18)

Tackle For Loss - 1 at Kansas City (1/6/18)

Additional Statistics

Touchdowns - 1 - 29-yard interception return vs. Chicago (10/20/13)

Blocked Field Goal - 1 vs. N.Y. Giants (9/11/11), 1 at New Orleans (11/8/15)





PRO: The Titans claimed Nate Palmer off waivers during the 2016 offseason to bring experience and versatility to the linebacker position. The 6-foot-2-inch, 248-pounder spent his first three NFL seasons with the Green Bay Packers. The Illinois State product played in 24 games with 12 starts from 2013-15, while missing the entirety of his second season with an injury. In his first season with the Titans, he led the team in special teams stops with 12, and followed that up with 12 stops in his second campaign with the team. Palmer has played both inside and outside linebacker during his NFL career and brings great flexibility to the linebacker corps.

CAREER HIGHLIGHTS:

- In 2017, Palmer posted 10 special teams tackles, marking two consecutive seasons with double-digit special teams stops.
- In 2016, Palmer notched a team-leading 12 special teams tackles.
- In 2015, he played in a career-best 16 games with 10 starts for Green Bay and collected career-highs with 80 tackles, a sack, two quarterback pressures and three passes defensed.

TITANS TIDBITS:

- Palmer was the high school basketball teammate of NBA point guard Derrick Rose for two seasons.
- Palmer names his father, Nathan Sr., as the biggest influence on him as he never made excuses and successfully started his own trucking business in Chicago.
- During college, Palmer held summer jobs at the Boys and Girls Club in Champaign and later as a busboy and food expediter at the Bloomington (III.) Country Club.

CAREER TRANSACTIONS:

- The Chicago, Ill., native was originally selected by the Green Bay Packers in the sixth round (193rd overall) of the 2013 NFL Draft.
- Released by the Packers April 8, 2016.
- Claimed off waivers by the Titans from the Packers on April 11, 2016.

SEASON RECAPS:

2017 (10/0, 1/0 - Tennessee): Saw action in 10 games as a reserve linebacker and on special teams. Tied for fourth on the team with 10 special teams tackles. Notched three tackles on defense. Was inactive for six contests. Played in one postseason contest and was inactive for the other postseason game. Posted a career-high four special teams tackles at Arizona (12/10/17). Tied for the team lead in special teams tackles twice in 2017 (at CLE, vs. LAR).

- At Houston (10/1), made his season debut as a reserve linebacker and tallied two tackles. Combined with Wesley Woodyard to stuff Lamar Miller for a one-yard loss on a rush off left tackle in the third quarter.
- At Miami (10/8), played as a reserve on special teams and totaled a special teams tackle.
- Against Indianapolis (10/16), notched a special teams tackle on coverage units.
- At Cleveland (10/22), tied for the team lead with a special teams tackle on coverage units. Saw limited action at outside linebacker and posted a tackle. Teamed with Jayon Brown to stuff Duke Johnson for no gain on a rush off left guard late in the fourth guarter.
- At Arizona (12/10), saw action as a reserve on special teams and tallied a career-high four tackles on coverage units.
- Against Los Angeles Rams (12/24), tied for the team lead with three special teams tackles. Stonewalled Pharoh Cooper for just a 12-yard kickoff return to the Rams' 10-yard line on the opening play of the game.
- At New England (1/13), saw action as a reserve on special teams.

2016 (14/0 - Tennessee): Saw action in 14 games primarily on special teams in his first season with the Titans. Led the team with 12 special teams tackles. Registered two tackles, including a stop for loss on defense. Was inactive for two contests. Tied for the team lead in special teams tackles six times in 2016 (at DET, vs. CLE, vs. JAX, at SD, vs. DEN, at KC).

- Against Minnesota (9/11), made his Titans debut as a reserve on special teams.
- At Detroit (9/18), played as a reserve on special teams and tied for the team lead with two special teams tackles.
- Against Oakland (9/25), saw action as a reserve on special teams and tallied a tackle on coverage units.
- Against Cleveland (10/16), saw action as a reserve on special teams and tied for the team lead with one stop.
- Against Indianapolis (10/23), played as a reserve on special teams and saw a few snaps as a linebacker on defense as well.
- Against Jacksonville (10/27), saw limited action as a reserve at linebacker.
 Tied for the team lead with a special teams tackle.
- At San Diego (11/6), tied for the team lead with a special teams tackle on coverage units.
- Against Green Bay (11/13), played as a reserve on special teams and saw limited action at linebacker. Registered a special teams stop on coverage units
- Against Denver (12/11), saw action as a reserve on special teams and tied for the team lead with a special teams stop.
- At Kansas City (12/18), tied for the team lead with two special teams tackles on coverage units.
- At Jacksonville (12/24), played as a reserve on special teams and saw action in a limited role at linebacker. Posted two tackles, including a stop for loss on defense.

2015 (16/10, 2/0 - Green Bay): Played in all 16 games with 10 starts at linebacker and finished third on the team with 80 tackles and added a sack, two quarterback pressures and three passes defensed. Added four tackles on special teams. Appeared in both postseason contests.

- At Chicago (9/13), saw significant action as a reserve and finished second on the team with nine tackles and a pass defensed.
- Against Seattle (9/20), made the first start of his career on the inside, and led the linebackers with six tackles and a pass defensed.
- At San Francisco (10/4), started and led the linebackers with six tackles and a pass defensed.
- Against San Diego (10/18), started and finished with a team-leading and career-high 13 tackles. Added a quarterback pressure and helped limit the Chargers to just 60 yards rushing on 21 carries.
- Against Detroit (11/15), started at linebacker and registered 11 tackles, including a stop of fullback Michael Burton for no gain on a third-and-one in the fourth quarter to force a Detroit punt.
- At Minnesota (11/22), started and finished with five tackles and his first career sack. Midway through the second quarter, came up after initially dropping into coverage to bring down Teddy Bridgewater for a sack.
- Against Chicago (11/26), started and posted 11 tackles.

2014 (0/0, 0/0 - Green Bay): Spent the entire season on injured reserve after suffering a knee injury in the preseason finale. Placed on injured reserve on Aug. 30.

2013 (8/2, 0/0 - Green Bay): Played in eight games with two starts at outside linebacker during his rookie campaign. Posted 18 tackles and an additional tackle on special teams. Was a healthy inactive for eight games and the team's playoff contest.

• At Cincinnati (9/22), made his NFL debut on special teams, but did not record any statistics.

- Against Cleveland (10/20), made his first pro start and finished with six tackles, two pressures and a quarterback hit.
- Against Chicago (11/4), saw extended action in the second half after fellow rookie outside lienbacker Andy Mulumba left the game with an ankle injury. Registered a then career-high seven tackles and a quarterback hit.

COLLEGE:

- Started all 24 games during his two seasons at Illinois State (2011-12) after playing his first two collegiate seasons at the University of Illinois (2009-10).
- Earned second-team All-Missouri Valley Football Conference honors at defensive end following both of his junior and senior seasons. Registered 117 tackles, including 25.5 for a loss, 17 sacks, five forced fumbles and two fumble recoveries for the Redbirds.
- Appeared in 21 games during his two seasons at Illinois, and saw time primarily on special teams for the Fighting Illini, but also registered nine tackles as a reserve defensive end.
- As a senior (2012), earned second-team All-MVFC honors for the second consecutive season after starting all 13 games and collecting career highs with 71 tackles and 15½ tackles for a loss. Added 7.5 sacks, three forced fumbles, a fumble recovery and a pass defensed.
- Was selected to play in the NFL Players Association Collegiate Bowl following the season, becoming the 15th Illinois State player to be chosen for a postseason all-star game and the first since 2008.
- As a junior (2011), started all 11 games and earning second-team All-MVFC honors after leading the conference with a career-best 9.5 sacks.
 Also posted 46 tackles, including 10.5 stops for a loss, two forced fumbles, a fumble recovery for a touchdown and a pass defensed. Was also named to the MVFC All-Newcomer team as one of the lynchpins on a Redbirds defense that ranked No. 1 in the conference in yards allowed per game.
- As a sophomore (2010), appeared in nine games as a reserve linebacker for the Illini, seeing most of his playing time come on special teams. Tallied six tackles on defense.
- As a redshirt freshman (2009), appeared in all 12 games, playing predominantly on special teams, but also sparingly on defense, where he recorded three assisted tackles. Also earned Academic All-Big Ten honors.
- Earned his degree in health science from Illinois State.

- Was a four-sport letterman at Simeon (Chicago, III.) High School and was named to the 2007 All-Public League team by the Chicago Sun-Times and the special mention all-state team by the Champaign News-Gazette following his senior season.
- Earned All-American acclaim from both SuperPrep and PrepStar after seeing action at defensive end, tight end, linebacker and offensive line during his high school career.
- Recorded 128 tackles and 18 sacks on defense, and 10 catches for 250 yards and a touchdown on offense.
- Also lettered two years each in baseball, track and field, and basketball.
- · Follow Palmer on Twitter and Instagram at @natep4.
- Born Nathan Palmer Jr. on Sept. 23, 1989 in Chicago, Ill.

NATE PALMER'S GAME-BY-GAME 2013 Green Bay Packers 2016 Tennessee Titans Date Opp W/L P/S Tot Solo Asst Sk - Yds QBP TFL Int - Yds -TD PD FF FR - Yds SpT Date Opp W/L P/S Tot Solo Asst Sk - Yds QBP TFL Int- Yds -TD PD FF FR - Yds SpT @ SF Min 0 0 0 0.0 0.0 Sept 8 L Sept 11 0 0 0 0 0 0 0 0 0 L р 0 W IA Sept 18 @ Det W 0 0 0 0 0 Sept 15 Was р 0 0 0 0 0 0.0 0 0 0 0 2 Sept 22 @ Cin L р 0 0 0 0.0 0.0 NA NA 0 0 0 0 0 0 0 Sept 25 Oak 1 0 0 0.0 0.0 0 0 0 0 0 0 0 0 0 Oct 6 Det W IA Oct 2 @ Hou 1 IA @ Bal W 0 0.0 NA 0 0 0 0 0 0 Oct 9 @ Mia W IΑ р 0 Oct 20 Cle W 6 0.0 0.0 NA 0 0 0 0 0 0 Oct 16 Cle W 0 0 0.0 0.0 0 0 0 0 0 0 0 0 3 3 р Oct 27 @ Min W S 0 0.0 0.0 NA NA 0 0 0 0 0 0 Oct 23 Ind 0 0 0 00 0.0 0 0 0 0 0 0 0 0 0 0 1 D Chi NA NA 0 W 0 0 0 0 0 0 Nov 4 1 р 7 6 1 0.0 0.0 0 0 0 0 0 0 0 Oct 27 .lax р 0.0 0.0 0 0 0 0 0 0 1 Nov 10 Phi 3 3 0 0 0 0.0 NA NA 0 0 0 0 0 0 0 0 Nov 6 @ SD - 1 0 0 0 0.0 0.0 0 0 0 0 0 0 0 0 1 р Nov 17 @ NYG L 1 0 1 0.0 0.0 NA NA 0 0 0 0 0 0 Nov 13 GB W 0 0 0 0.0 0.0 0 0 Λ 0 0 Λ 0 0 0 р 1 @ Ind 0.0 Nov 24 Min Nov 20 0 0 0 0.0 0 0 р Nov 28 @ Det @ Chi W 0.0 0 0 Nov 27 0 0 0.0 0 1 р 0 0 Atl W IA Den W 0 0 0.0 0.0 0 0 0 0 0 0 0 Dec 8 Dec 11 р 0 1 Dec 15 @ Dal W IA @ KC W Dec 18 р 0 0 0 0 0 0.0 0 0 0 0 0 0 0 0 2 Dec 22 Pit L IA Dec 24 @ Jax L р 2 2 0 0.0 0.0 0 1 Λ Λ 0 0 0 0 Λ 0 Dec 29 @ Chi W p 0 0 0 0.0 0.0 NA NA 0 0 0 0 0 0 W 0 0 0 0.0 Jan 1 Hou _p 0.0 0 0 8-7-1 8/2 18 12 6 0.0 0.0 0 NA NA 0 0 0 0 9-7 14/0 2 2 0.0 0.0 0 0 0 **Totals Totals** 0 1 Plavoffs Jan 5 SF I IA 2017 Tennessee Titans **Totals** 0-1 0/0 0 0 0.0 0.0 NA NA 0 0 0 0 0 0 0 Date Opp W/L P/S Tot Solo Asst Sk - Yds QBP TFL Int - Yds -TD PD FF FR - Yds SpT Sept 10 Oak IA 2014 Green Bay Packers Sept 17 @ .lax W IA Date Opp W/L P/S Tot Solo Asst Sk - Yds QBP TFL Int - Yds -TD PD FF FR - Yds SpT W IA Sept 24 Sea Placed on Injured Reserve on Aug. 30, 2014 Oct 1 @ Hou I 2 1 1 00 0.0 0 0 0 0 0 0 0 0 0 0 р Totals 0/0 0 0 0 0.0 0.0 0 0 0 0 0 0 0 0 Oct 8 @ Mia L 0 0 0 0.0 0.0 Λ 0 0 0 0 0 0 0 Λ 1 Oct 16 Ind W 0 0 0 0.0 0.0 0 0 Λ 0 0 0 0 0 0 1 р 2015 Green Bay Packers @ Cle W 0 0 Oct 22 0 0.0 0 0 р Date Opp W/L P/S Tot Solo Asst Sk - Yds QBP TFL Int- Yds -TD PD FF FR- Yds SpT Nov 5 Bal W W NA NA 0 0 0 1 0 0 Nov 12 W IA Sept 13 @ Chi 9 6 3 0.0 0.0 Cin 0 0 р NΑ NΑ @ Pit Λ Λ 0 0 0 Λ 0 0 0 0 0 0 0 Sept 20 Sea W S 6 4 2 0.0 0.0 Λ 0 0 0 0 Λ Λ Nov 16 1 р 0.0 Λ Λ Sept 28 KC W S 4 3 0.0 0.0 NA NΑ 0 Λ Λ Λ Λ Λ Λ 0 Nov 26 @ Ind W р Λ Λ 0 0.0 0.0 Λ Λ Λ Λ Λ Λ Λ Λ Λ 0 Oct 4 @ SF W S 6 5 1 0.0 0.0 NA NA Λ Λ Λ 0 Λ 0 Dec 3 Hou W 0 0 0 0.0 0.0 0 0 0 0 0 Λ 0 0 0 0 р StL W S NA NA 0 Oct 11 0.0 0.0 0 Dec 10 @ Ari L 0 0 0.0 0.0 0 р Oct 18 SD W S 13 4 0.0 0.0 NA NA 0 0 Dec 17 @ SF L 0 0 0.0 0.0 0 0 0 0 0 0 0 0 0 р @ Den L NA 0 Dec 24 LAR Nov 1 S 8 6 2 0.0 0.0 NA 0 0 0 0 0 0 0 L р 0 0 0 0.0 0.0 0 0 0 0 0 0 0 0 0 3 Nov 8 @ Car 1 S 2 Λ 2 0.0 0.0 NΑ NΑ Λ Λ Λ Λ Λ Λ Dec 31 Jax W IA Nov 15 Det S 11 6 5 0.0 0.0 NA NA 0 Λ 0 0 0 0 0 0 **Totals** 9-7 10/0 3 1 2 0.0 0.0 0 0 0 0 0 0 0 0 Nov 22 @ Min W S 5 1.0 0.0 NA NA 0 0 0 0 0 0 4 0 Playoffs 3 @ KC W IA Nov 26 Chi S 0.0 0.0 NA Jan 6 @ Det W NA 0 0 0 0 0.0 0.0 0 0 0 0 0 0 0 0 Dec 3 0 0 0 0.0 0.0 NA 0 0 0 0 0 0 0 Jan 13 @ NE L p р Dec 13 Dal W р 0 0 0 0.0 0.0 NA NA 0 0 0 0 0 0 0 Totals 1-1 1/0 0 0 0.0 0.0 0 0 0 0 0 0 0 0 0 NA Dec 20 @ Oak W 0 Ω Λ 0.0 0.0 NΑ Λ Λ 0 0 Λ Λ Λ 1 р @ Ari L p Dec 27 0 0 0 0.0 0.0 NA NA 0 0 0 0 0 0 0 0 0.0 NA NA 0 0 0 0 0 0 Jan 3 0 0 0.0 0 1 р Totals 10-6 16/10 80 55 25 1.0 0.0 NA NA 0 0 0 3 0 0 Playoffs Jan 10 @ Was W p 0 0 0 00 00 NA NA 0 0 0 0 0 0 0 Jan 16 @ Ari 0 0 0.0 0.0 NA NA 0 0 0 0 0 0 0 1-1 2/0 0 0 0 0.0 0.0 NA NA 0 0 0 0 0 0

				NA	EP/	ALIV	EK"	5 NF	LSI	AII	SIIC	5						
LAR SEASON	l		TAC	KLES						INT	ERCE	PTIOI	NS		FUN	/IBLE	S	
Team	GP	GS	Tot	Solo	Asst	Sk	Yds	QBP	TFL	No	Yds	Lg	TD	PD	FF	FR	Yds	SpT
Green Bay	8	2	18	12	6	0.0	0.0	NA	NA	0	0	0	0	0	0	0	0	1
Green Bay	0	0				lı	njured	Reser	ve									
Green Bay	16	10	80	55	25	1.0	0.0	NA	NA	0	0	0	0	3	0	0	0	4
Tennessee	14	0	2	2	0	0.0	0.0	0	1	0	0	0	0	0	0	0	0	12
Tennessee	10	0	3	1	2	0.0	0.0	0	0	0	0	0	0	0	0	0	0	10
NFL Totals 48 12		12	103	70	33	1.0	0.0	0	1	0	0	0	0	3	0	0	0	27
	Team Green Bay Green Bay Green Bay Tennessee Tennessee	Green Bay 8 Green Bay 0 Green Bay 16 Tennessee 14 Tennessee 10	Team GP GS Green Bay 8 2 Green Bay 0 0 Green Bay 16 10 Tennessee 14 0 Tennessee 10 0	Team GP GS Tot Green Bay 8 2 18 Green Bay 0 0 0 Green Bay 16 10 80 Tennessee 14 0 2 Tennessee 10 0 3	TACKLES Team GP GS Tot Solo Green Bay 8 2 18 12 Green Bay 0 0 0 Green Bay 16 10 80 55 Tennessee 14 0 2 2 Tennessee 10 0 3 1	TACKLES Team GP GS Tot Solo Asst Green Bay 8 2 18 12 6 Green Bay 0 0 0 55 25 Tennessee 14 0 2 2 0 Tennessee 10 0 3 1 2	TACKLES Team GP GS Tot Solo Asst Sk Green Bay 8 2 18 12 6 0.0 Green Bay 0 0 II III III <t< th=""><th>TACKLES Team GP GS Tot Solo Asst Sk Yds Green Bay 8 2 18 12 6 0.0 0.0 Green Bay 0 0 Injured Green Bay 16 10 80 55 25 1.0 0.0 Tennessee 14 0 2 2 0 0.0 0.0 Tennessee 10 0 3 1 2 0.0 0.0</th><th>TACKLES Team GP GS Tot Solo Asst Sk Yds QBP Green Bay 8 2 18 12 6 0.0 0.0 NA Green Bay 0 0 10</th><th>TACKLES Team GP GS Tot Solo Asst Sk Yds QBP TFL Green Bay 8 2 18 12 6 0.0 0.0 NA NA Green Bay 0 0 Injured Reserve Reserve Green Bay 16 10 80 55 25 1.0 0.0 NA NA Tennessee 14 0 2 2 0 0.0 0.0 0 1 Tennessee 10 0 3 1 2 0.0 0.0 0 0 0</th><th>TACKLES INT Team GP GS Tot Solo Asst Sk Yds QBP TFL No Green Bay 8 2 18 12 6 0.0 0.0 NA NA 0 Green Bay 0 0 0 0.0 NA NA 0 Green Bay 16 10 80 55 25 1.0 0.0 NA NA 0 Tennessee 14 0 2 2 0 0.0 0.0 0 1 0 Tennessee 10 0 3 1 2 0.0 0.0 0 0 0</th><th>TACKLES INTERCE Team GP GS Tot Solo Asst Sk Yds QBP TFL No Yds Green Bay 8 2 18 12 6 0.0 0.0 NA NA 0 0 Green Bay 16 10 80 55 25 1.0 0.0 NA NA 0 0 Tennessee 14 0 2 2 0 0.0 0.0 0 1 0 0 Tennessee 10 0 3 1 2 0.0 0.0 0 0 0 0 0</th><th>Team GP GS Tot Solo Asst Sk Yds QBP TFL No Yds Lg Green Bay 8 2 18 12 6 0.0 0.0 NA NA 0</th><th> TACKLES Team GP GS Tot Solo Asst Sk Yds QBP TFL No Yds Lg TD </th><th> Tackles Tack</th><th>TACKLES INTERCEPTIONS FUN Team GP GS Tot Solo Asst Sk Yds QBP TFL No Yds Lg TD PD FF Green Bay 8 2 18 12 6 0.0 0.0 NA NA 0<th>TACKLES INTERCEPTIONS FUMBLES Team GP GS Tot Solo Asst Sk Yds QBP TFL No Yds Lg TD PD FF FR Green Bay 0</th><th> TACKLES Team GP GS Tot Solo Asst Sk Yds QBP TFL No Yds Lg TD PD FF FR Yds </th></th></t<>	TACKLES Team GP GS Tot Solo Asst Sk Yds Green Bay 8 2 18 12 6 0.0 0.0 Green Bay 0 0 Injured Green Bay 16 10 80 55 25 1.0 0.0 Tennessee 14 0 2 2 0 0.0 0.0 Tennessee 10 0 3 1 2 0.0 0.0	TACKLES Team GP GS Tot Solo Asst Sk Yds QBP Green Bay 8 2 18 12 6 0.0 0.0 NA Green Bay 0 0 10	TACKLES Team GP GS Tot Solo Asst Sk Yds QBP TFL Green Bay 8 2 18 12 6 0.0 0.0 NA NA Green Bay 0 0 Injured Reserve Reserve Green Bay 16 10 80 55 25 1.0 0.0 NA NA Tennessee 14 0 2 2 0 0.0 0.0 0 1 Tennessee 10 0 3 1 2 0.0 0.0 0 0 0	TACKLES INT Team GP GS Tot Solo Asst Sk Yds QBP TFL No Green Bay 8 2 18 12 6 0.0 0.0 NA NA 0 Green Bay 0 0 0 0.0 NA NA 0 Green Bay 16 10 80 55 25 1.0 0.0 NA NA 0 Tennessee 14 0 2 2 0 0.0 0.0 0 1 0 Tennessee 10 0 3 1 2 0.0 0.0 0 0 0	TACKLES INTERCE Team GP GS Tot Solo Asst Sk Yds QBP TFL No Yds Green Bay 8 2 18 12 6 0.0 0.0 NA NA 0 0 Green Bay 16 10 80 55 25 1.0 0.0 NA NA 0 0 Tennessee 14 0 2 2 0 0.0 0.0 0 1 0 0 Tennessee 10 0 3 1 2 0.0 0.0 0 0 0 0 0	Team GP GS Tot Solo Asst Sk Yds QBP TFL No Yds Lg Green Bay 8 2 18 12 6 0.0 0.0 NA NA 0	TACKLES Team GP GS Tot Solo Asst Sk Yds QBP TFL No Yds Lg TD	Tackles Tack	TACKLES INTERCEPTIONS FUN Team GP GS Tot Solo Asst Sk Yds QBP TFL No Yds Lg TD PD FF Green Bay 8 2 18 12 6 0.0 0.0 NA NA 0 <th>TACKLES INTERCEPTIONS FUMBLES Team GP GS Tot Solo Asst Sk Yds QBP TFL No Yds Lg TD PD FF FR Green Bay 0</th> <th> TACKLES Team GP GS Tot Solo Asst Sk Yds QBP TFL No Yds Lg TD PD FF FR Yds </th>	TACKLES INTERCEPTIONS FUMBLES Team GP GS Tot Solo Asst Sk Yds QBP TFL No Yds Lg TD PD FF FR Green Bay 0	TACKLES Team GP GS Tot Solo Asst Sk Yds QBP TFL No Yds Lg TD PD FF FR Yds

PLAY	OFFS			TAC	KLES						INT	ERCE	PTIO	NS		FUN	/IBLE	S	
Year	Team	GP	GS	Tot	Solo	Asst	Sk	Yds	QBP	TFL	No	Yds	Lg	TD	PD	FF	FR	Yds	SpT
2013	Green Bay	0	0	0	0	0	0.0	0.0	NA	NA	0	0	0	0	0	0	0	0	0
2014	Green Bay	0	0				ve												
2015	Green Bay	2	0	0	0	0	0.0	0.0	NA	NA	0	0	0	0	0	0	0	0	0
2017	Tennessee	1	0	0	0	0	0.0	0.0	0	0	0	0	0	0	0	0	0	0	0
NFL To	otals	3	0	0	0	0	0.0	0.0	0	0	0	0	0	0	0	0	0	0	0

Single-Game Highs

Tackles - 13 vs. San Diego (10/18/15)

Special Teams Tackles - 4 at Arizona (12/10/17)

Sacks - 1 at Minnesota (11/22/15)

Passes Defensed - 1 (Three times, last at San Francisco (10/4/15)





PRO: The Titans signed Kevin Pamphile during the 2018 free agency period to bring versatility, starting experience and competition to the interior of the offensive line. The 6-foot-5-inch, 315-pounder was originally selected by the Tampa Bay Buccaneers in the fifth round of the 2014 NFL Draft. The Purdue University product is a versatile player, having started contests at guard, tackle and as an extra tight end in his first four seasons with the Buccaneers.

CAREER HIGHLIGHTS:

- In his last two seasons in Tampa Bay (2016-17), Pamphile appeared in 30 games with 29 starts. He started 28 games at left guard and one contest at right tackle.
- In 2017, Pamphile played in all 16 games with 15 starts at left guard and was a part of a line that helped block for an offensive unit that produced 5,816 total yards, the third-most for a single season in team history.

TITANS TIDBITS:

- Pamphile has been active in sending school supplies and hygiene kits to students in his parents' homeland of Haiti. In February of 2017, he made his first trip to Haiti to donate goods and spend time with children and families battling challenging circumstances.
- In July 2017, Pamphile returned to Haiti to host a youth football camp for about 250 children.
- For his work in the Tampa area and in Haiti, Pamphile was the Buccaneers' 2016 winner of the Ed Block Courage Award.

CAREER TRANSACTIONS:

- A native of Miami, Fla., Pamphile was originally selected by the Tampa Bay Buccaneers in the fifth round (149th overall) of the 2014 NFL Draft.
- Signed by the Titans as an unrestricted free agent on March 29, 2018.

SEASON RECAPS:

2017 (16/15 - Tampa Bay): Played in all 16 games with 15 starts at left guard. Member of an offensive front that helped amass 5,816 total yards, the third-most in a single season in team history and 38 touchdowns, the sixth-most in a single season in team history.

- Against Chicago (9/17), part of an offensive line that blocked for 117 rushing yards and did not allow any pass pressures in 35 pass attempts.
- At Arizona (10/15), started at left guard and was a part of an offensive line that helped block for 414 yards and only allow one sack and hurry in 49 pass blocking attempts.

2016 (14/14 - Tampa Bay): Started all 14 games in which he played - 13 games at left guard and one contest at right tackle. Was inactive for two games.

- At Atlanta (9/11), started at left guard as part of an offensive line that did not allow a sack.
- Against Los Angeles Rams (9/25), part of an offensive unit that totaled 472 yards of offense, the 10th-most in a single game in team history.
- At San Francisco (10/23), started and was part of an offensive line that helped the team total 513 total yards of offense, tied for the fourth-most in a single game in team history, including 249 rushing yards, the fourth-most in a single game in franchise history.
- Against Seattle (11/27), returned to action as part of an offensive line that blocked for 118 rushing yards and did not allow a sack against the Seahawks, who entered the game tied for the league lead in sacks.
- At New Orleans (12/24), with injuries to Demar Dotson and Gosder Cherilus, moved from left guard and started at right tackle.

2015 (16/2 - Tampa Bay): Appeared in all 16 games with two starts. Helped block for an offense that finished the season ranked fifth in the league in total offense (375.9 ypg) and fifth in rushing (134.9 ypg), while tying for the league lead in rushing average (4.8). Part of a unit that helped the offense to a franchise-record 6,014 net yards on the year, while also recording 2,162 rushing yards for the second-most in a single season in team history. Part of an offensive line that allowed only 27 sacks over the season, the third-fewest since 1983 when sacks became an official statistic.

- Against Jacksonville (10/11), recorded his first start of the season, serving as left guard for an injured Logan Mankins. Was part of a unit that helped Doug Martin rush for 123 yards with two rushing touchdowns against the Jaguars' No. 4-ranked run defense. The team's 183 rushing yards against Jacksonville are the most this season and tied for the most in the past two seasons (also vs. New Orleans, 12/28/14).
- Against New York Giants (11/8), started as a sixth offensive lineman.
 Helped the team to 136 rushing yards, marking the fifth consecutive game with at least 100 yards on the ground, the longest streak for the franchise since 2010 (seven games).
- At Philadelphia (11/22), helped the team to a historic 283 rushing yards, the most in team history, including 235 rushing yards for running back Doug Martin, marking the second-most single-game rushing yards for a player in team history. Part of a unit that aided in a collection of 216 yards in the first half, the most by an NFL team in a first half since 2006 (Jacksonville, 251 vs. Indianapolis,12/10/06).
- Against Atlanta (12/6), saw action as a reserve on the offensive front, where he helped the team to 166 rushing yards and 388 yards from scrimmage, marking the team's fifth game this season with at least 375 vards.

2014 (7/2 - Tampa Bay): Played in seven games with two starts as an extra tight end. Was inactive for nine games.

- At Cleveland (11/2), made his NFL and Buccaneers debut, seeing seven snaps on offense and five on special teams.
- Against Atlanta (11/9), saw time as a reserve at both right and left tackle.
- At Carolina (12/14), made his first career start as a tight end, logging 18 snaps on offense and three on special teams.
- Against New Orleans (12/28), played a season-high 45 snaps as a reserve on the offensive front.

COLLEGE:

- Played in 35 games at Purdue (2009-13), with 21 starts on the offensive line.
- As a senior (2013), started all 12 games at left tackle for the Boilermakers.
- As a junior (2012), played in all 13 games making nine starts. Was a part of an offensive line that helped block for a single-game school record 9.2 rushing average, with 392 rushing yards on 42 attempts against Eastern Michigan (9/15/12).
- As a sophomore (2011), made the switch from defense to offense in the fall, playing in four games.
- As a redshirt freshman (2010), played in six games on the defensive line.
- · Redshirted in 2009.
- · Majored in communications at Purdue.

- Attended Miami (Fla.) Central High School and in his only season as a prep football player registered 31 tackles and 12 sacks.
- Named All-Dade County and invited to play in the Nike South Florida All-Star Game following his senior season.

- Also played basketball, averaging 19 points and 10 rebounds per game as a junior and 20 points and 11 rebounds as a senior.
- Nicknamed 'Big Kev.'
- Follow Pamphile on Twitter at @KevinPamphile64 and on Instagram at @kevin_pamphile64.
- Born Kevin Serge Pamphile on Nov. 27, 1990, in Miami, Fla.

KEVIN PAMPHILE'S NFL STATISTICS

REGULAR SEASON

Year	Team	GP	GS	
2014	Tampa Bay	7	2	
2015	Tampa Bay	16	2	
2016	Tampa Bay	14	14	
2017	Tampa Bay	16	15	
NFI T	otals	53	33	

Starts Breakdown:

2014 - TE 2; 2015 - LG 1, TE 1; 2016 - LG 13, RT 1; 2017 - LG 15

Additional Career Statistics

Tackles - 3 (2016)





PRO: The Titans added outside linebacker Gimel President during the 2018 offseason to add competition to the linebacker corps. The 6-foot-4-inch, 275-pounder entered the league as a undrafted free agent with the Houston Texans in 2017 and appeared in four games during his rookie campaign. He was claimed off waivers by the Titans in May 2018 and has familiarity with Titans head coach Mike Vrabel's system having worked with him in Houston.

TITANS TIDBITS:

- When President transferred from Auburn prior to his senior season he did so by writing a heartfelt letter thanking Tigers head coach Gus Malzahn, defensive line coach Rodney Garner and athletics director Jay Jacobs.
- Gimel is one of just two players in NFL history with the last name 'President' to appear in a regular season game. Tight end Andre President saw action in a combined three games with the New England Patriots and Chicago Bears in 1995.

CAREER TRANSACTIONS:

- The Mount Pleasant, S.C. native was originally signed by the Houston Texans as a rookie free agent on May 12, 2017.
- Waived by the Texans on Sept. 2, 2017 and signed to the team's practice squad a day later.
- Signed by the Texans to the active roster from the team's practice squad on Nov. 29, 2017.
- Waived by the Texans on April 30, 2018.
- Claimed by the Titans off waivers from the Texans on May 1, 2018.

SEASON RECAPS:

2017 (4/0 - Houston): Played in four games as a reserve outside linebacker and collected two tackles. Posted a special teams tackle on coverage units. Was inactive for one contest. Spent the first 11 weeks on the Texans' practice squad.

- At Tennessee (12/3), made his NFL debut as a reserve outside linebacker and notched two tackles.
- Against San Francisco (12/10), posted a special teams tackle on coverage units.

COLLEGE:

 Played three seasons at Auburn (2013-15) before transferring to Illinois for his final collegiate campaign. Tallied 45 tackles, seven tackles for

loss and three sacks during his three seasons at Auburn. Was granted immediate eligibility at Illinois in 2016 after graduating from Auburn.

- As a senior (2016), played in all 12 games with one start on the defensive line in his lone season at Illinois. Tallied 40 tackles and 4.5 sacks while finishing third on the team with 12.5 tackles for loss.
- As a junior (2015), played in 10 games as a reserve defensive end at Auburn and registered 12 tackles, two tackles for loss and two sacks for the Tigers.
- As a sophomore (2014), played in 12 games and made nine starts for the Tigers and notched 30 tackles, a sack and five tackles for loss.
- As a redshirt freshman (2013), played in three games for the SEC Champions and totaled three tackles and a stop for loss.
- Redshirted during the 2012 season.
- Graduated from Auburn with a degree in fitness, conditioning and performance.

PERSONAL:

- Attended Wando (Mount Pleasant, S.C.) High School.
- Named to the 2012 Parade All-America team and was selected to the ESPN All-South Carolina Team prior to senior season.
- Participated in the 2011 Shrine Bowl of the Carolinas following his senior season.
- As a senior (2011), recorded 77 tackles, including 24 tackles for loss, five sacks, three forced fumbles, three fumble recoveries and 11 pass breakups.
- As a junior (2010), recorded 83 tackles and three tackles for loss.
- Follow President on Instagram at @_gp14.
- Born Gimel DeShaun President on June 24, 1993 in Mount Pleasant, S.C.

GIMEL PRESIDENT'S NFL STATISTICS

REGU	LAR SEASON			TAC	KLES						INT	ERCE	PTIO	NS		FUN	/BLE	S	
Year	Team	GP	GS	Tot	Solo	Asst	Sk	Yds	QBP	TFL	No	Yds	Lg	TD	PD	FF	FR	Yds	SpT
2017	Tennessee	4	0	2	1	1	0.0	0.0	0	0	0	0	0	0	0	0	0	0	1
NFL Totals		4	0	2	1	1	0.0	0.0	0	0	0	0	0	0	0	0	0	0	1

Single-Game Highs

Tackles - 2 at Tennessee (12/3/17)

Special Teams Tackles - 1 vs. San Francisco (12/10/17)



PRO: Kalan Reed was selected by the Titans with the final pick in the seventh round of the 2016 NFL Draft. The 5-foot-11-inch, 192-pounder saw action in four games as a rookie and three contests in his second campaign. Reed was a three-year starter at Southern Mississippi and has a knack for finding the end zone having returned three of his eight collegiate interceptions for touchdowns. His youth and athleticism adds to an already-competitive defensive back unit, and he also will compete for playing time on special teams coverage units.

CAREER HIGHLIGHTS:

• In 2015, Reed was named first-team All-Conference USA after notching a school record 19 passes defensed, including a career-high four interceptions, two which he returned for touchdowns.

TITANS TIDBITS:

- The Titans selected Reed with the 253rd pick in the draft making him "Mr. Irrelevant," an unofficial title bestowed upon the last person selected in the NFL Draft. Reed was flown to California in early June for Irrelevant Week, which includes media events, fundraisers, and a banquet at which the honoree is given the Lowsman Trophy as opposed to the Heisman Trophy.
- Reed lived in Nashville from the time he was two years old until he was six. He started playing football in Antioch, Tenn., with the Flatrock Vols pee-wee team and played during halftime of a Titans game when he was five years old.
- Reed's cousin, Maurice Kelly, played safety with the Seattle Seahawks and is currently the Vice President of Player Engagement for the organization. Reed's mother, Keyaschei, once worked in the Memphis Grizzlies ticket office.

CAREER TRANSACTIONS:

- The Birmingham, Ala., native was selected by the Titans in the seventh round (253rd overall) of the 2016 NFL Draft.
- Waived by the Titans on Sept. 3, 2016 and signed to the team's practice squad a day later.
- Signed by the Titans from their practice squad to the active roster on Nov. 28, 2016.

SEASON RECAPS:

2017 (3/0, 2/0): Saw action in three games as a reserve primarily on special teams. Registered a pass defensed on defense. Was inactive for 13 games. Played as a reserve in his first two career postseason contests.

- Against Oakland (9/10), played as a reserve on special teams.
- Against Los Angeles Rams (12/24), saw action as a reserve on special teams.
- Against Jacksonville (12/31), saw action as a reserve at cornerback and tallied a pass defensed. Forced the Jaguars to kick a field goal by breaking up a pass intended for Allen Hurns on third-and-11 in the second quarter.
- At Kansas City (1/6), saw limited snaps as a reserve on special teams in his first career postseason game.
- At New England (1/13), saw action as a reserve on special teams.

2016 (4/0): Played in four games as a rookie and collected a tackle on defense and a special teams stop on coverage units. Spent the first 12 weeks of the season on the Titans' practice squad. Appeared in his first career NFL game against Denver (12/11/16).

 Against Denver (12/11), made his NFL debut as a reserve on special teams

• At Jacksonville (12/24), played as a reserve at cornerback after LeShaun Sims left the game in the third quarter with an injury and posted a tackle.

 Against Houston (1/1), registered a special teams tackle on coverage units.

COLLEGE:

- In four seasons at Southern Mississippi (2012-15), finished his collegiate career having played in 48 games with 39 starts. Registered 152 career tackles, eight interceptions (three returned for touchdowns), 35 passes defensed and 8.5 tackles for loss.
- As a senior (2015), named first-team All-Conference USA after starting all 14 games and registering 56 tackles, which was fourth-best on the team. Added a single-season school record 19 pass breakups and four interceptions, four tackles for loss for 14 yards, two fumble recoveries and two forced fumbles. Selected to play in the NFLPA Collegiate Bowl. Against Austin Peay (9/12), recorded his first interception on the season and returned it 76 yards for a touchdown. At Western Kentucky (12/5), registered an interception off Brandon Doughty and returned for a 40-yard touchdown in the Conference-USA Championship game.
- As a junior (2014), started all 12 games and recorded 34 tackles, a tackle for loss, two interceptions and a team-high nine pass breakups.
- As a sophomore (2013), started 10 games at cornerback and tallied 41 total tackles with 2.5 tackles for loss, an interception, five passes defensed, a forced fumble and a fumble recovery. Named to the 2013-14 C-USA Commissioner's Academic Honor Roll.
- As a freshman (2012), jumped into the fold right away appearing in all 12 games with three starts. Posted 21 tackles on the year with one tackle for loss and two pass breakups. Named to the 2012-13 C-USA Commissioner's Academic Honor Roll. Against Marshall (10/20), collected his first career interception and returned it 19 yards for a touchdown.
- Majored in sports management at Southern Mississippi.

- Single, splits time between Nashville and Birmingham, Ala.
- Attended Briarwood Christian (Birmingham, Ala.) High School and helped the Lions reach the State Playoffs final three years of high school, including the State Championship as a junior.
- As a senior (2011), recorded 29 tackles, two interceptions and seven pass break ups.
- Also played basketball and was a member of the track & field team. Won State Championship in track in the 110-meter hurdles 300-meter hurdles and long jump as a senior, while taking second in the 110m hurdles and long jump as a junior.
- List of favorites: (TV show) "Law & Order"; (movie) "Ride Along" and "Remember the Titans"; (musician or band) Drake; (food) cajun pasta with crawfish, sausage and shrimp; (guilty pleasure) Nutella; (teams as a child) Tennessee Titans, Memphis Grizzlies and Atlanta Braves and (athlete as a child) LaDainian Tomlinson.
- Follow Reed on Twitter at @kalan reed11.
- Follow Reed on Instagram at @kalan_uno_uno.
- Born Kalan Ascher Reed on Dec. 29, 1993 in Dallas, Texas.

	KALAN REED'S (GAME-BY-GAME
Dec 18 @ KC W p 0 0 0 0.0	- Yds QBP TFL Int- Yds -TD PD FF FR- Yds SpT 0.0 0 0 0 0 0 0 0 0 0 0 0 0 0 0.0 0 0 0	Oct 22 @ Cle W IA Nov 5 Bal W IA Nov 12 Cin W IA Nov 16 @ Pit L IA Nov 26 @ Ind W IA
Jan 1 Hou W p 0 0 0 0.0 Totals 3-1 4/0 1 1 0 0.0	0.0 0 0 0 0 0 0 0 0 0 0 1	Dec 3 Hou W IA Dec 10 @ Ari L IA Dec 17 @ SF L IA
2017 Tennessee Titans Date Opp W/L P/S Tot Solo Asst Sk - Y	•	Dec 24 LAR L p 0 0 0 0.0 0.0 0 0 0 0 0 0 0 0 0 0 0 0
Sept 10 Oak L p 0 0 0 0.0 Sept 17 @ Jax W IA Sept 24 Sea W IA Oct 1 @ Hou L IA Oct 8 @ Mia L IA Oct 16 Ind W IA	0.0 0 0 0 0 0 0 0 0 0 0	Totals 9-7 3/0 0 0 0 0 0 0 0 0 1 0

	KALAN REED'S NFL STATISTICS																		
REGU	LAR SEASON	ı		TAC	KLES						INT	ERCE	PTIO	NS		FUN	/IBLE	S	
Year	Team	GP	GS	Tot	Solo	Asst	Sk	Yds	QBP	TFL	No	Yds	Lg	TD	PD	FF	FR	Yds	SpT
2016	Tennessee	4	0	1	1	0	0.0	0.0	0	0	0	0	0	0	0	0	0	0	1
2017	Tennessee	3	0	0	0	0	0.0	0.0	0	0	0	0	0	0	1	0	0	0	0
NFL T	otals	7	0	1	1	0	0.0	0.0	0	0	0	0	0	0	1	0	0	0	1
PLAY	OFFS			TAC	KLES	i					INT	ERCE	PTIO	NS		FUN	/BLE	S	
Year	Team	GP	GS	Tot	Solo	Asst	Sk	Yds	QBP	TFL	No	Yds	Lg	TD	PD	FF	FR	Yds	SpT
2017	Tennessee	2	0	0	0	0	0.0	0.0	0	0	0	0	-	0	0	0	0	0	0
NFL T	FL Totals 2 0				0	0	0.0	0.0	0	0	0	0	-	0	0	0	0	0	0
Cinalo	Cama Higha																		

Single-Game Highs
Tackles - 1 at Jacksonville (12/24/16)
Pass Defensed - 1 vs. Jacksonville (12/31/17)
Special Teams Tackles - 1 vs. Houston (1/1/17)



Super Bowl: 2014, 2016

PRO: The Titans entered the 2017 NFL free agency period looking to add leadership and experience to their secondary. The club found just that when they signed two-time Super Bowl Champion Logan Ryan as an unrestricted free agent on March 11, 2017. The 5-foot-11-inch, 195-pounder collected 13 total interceptions in four seasons (2013-16) with the New England Patriots and his first campaign with the Titans, a total that ranked 10th in the NFL among all cornerbacks. The Rutgers product was originally drafted by the Patriots in the third round (83rd overall) of the 2013 NFL Draft.

CAREER HIGHLIGHTS:

- Ryan set a career high in 2017 with 15 starts during the regular season.
- Ryan is a two-time Super Bowl champion, having captured the title with the New England Patriots in 2014 and 2016.
- In 2016, Ryan posted 92 tackles, two interceptions, a sack, 11 passes defensed, three quarterback pressures and a forced fumble. He started all three postseason games and collected 22 tackles, an interception, a sack, four passes defensed and a quarterback hit.
- In 2015, Ryan collected 82 tackles, a team-high four interceptions and 14 passes defensed.
- In 2013, Ryan led all rookies and finished tied for the AFC lead with five interceptions.

TITANS TIDBITS:

- Logan and his wife, Ashley, are the founders of The Ryan Animal Rescue Foundation (ryananimalfoundation.org). RARF works with animal welfare organizations to promote adoption and provide grants and educational opportunities.
- Every month on the 26th—the day corresponding to his jersey number he posts a photo on social media with a dog that is in need of adoption along with the hashtag #ryansmonthlyrescue.
- During Super Bowl weekend in February 2018, RARF partnered with Animal Planet in the first-ever Dog Bowl, which featued adoptable adult and senior dogs.
- During the 2018 offseason, Ryan and several other Titans defensive backs spent extensive time training in the Nashville area. Ryan also spent some time working with former running back Eddie George and George's long-time boxing coach.
- In 2017, while taking wedding photos in the St. Lucian town of Soufriere, Logan and Ashley came across a group of stray dogs. One dog in particular followed them through the streets and impacted the newlyweds. Determined to help the dog, the couple donated to HelpAWS (@helpaws), a St. Lucian-based dog rescue, and encouraged all friends and family to donate rather than give wedding gifts. After the couple posted a photo on social media, HelpAWS found the particular dog, named her Logan, and part of the donation paid for her spay.
- During the 2017 and 2018 offseasons, Ryan and N.Y. Giants cornerback Eli Apple funded and hosted their #ThursdayNightLights Football Camp at Eastern High School in Vorhees, N.J., where they both attended. The free event for kids was filled with football, celebrity guests and music.
- In June 2017, Ryan surprised his big brother, Jordan, by paying off his student loans for his 29th birthday. Logan cut a check for \$82,000 to the American Education Services to cover Jordan's loans from earning his engineering degree from Drexel University. "My man got accepted to college, graduated with honors, and now works as an engineer. He did everything the right way and still lived with a ridiculous amount of student loan debt. The system is broke and makes no sense. I'm fortunate and blessed to be able to take care of that for him."
- · When Ryan decided to leave Rutgers and enter the NFL Draft after his

redshirt junior season in 2012, he made a promise to his parents that after his rookie year, he would return to school and earn his degree. Ryan kept his promise and graduated in the spring of 2014 with a degree in labor relations and a minor in psychology. "I committed to Rutgers, not only as a football player, but as a student, so I was going to make sure I finished that end too. It's a big accomplishment in my life. I held my word to my parents and stuck with it and I'm fortunate. It took a lot of work, but I was able to go back and finish and walk in graduation."

CAREER TRANSACTIONS:

- The Voorhees, N.J., native was originally selected by the New England Patriots in the third round (83rd overall) of the 2013 NFL Draft.
- Signed by the Titans as a unrestricted free agent on March 11, 2017.

SEASON RECAPS:

2017 (15/15, 2/2 - Tennessee): Started 15 games at cornerback in his first season with the Titans and ranked third on the team with 14 passes defensed. Registered 73 tackles, two quarterback pressures, two stops for loss and a forced fumble. Was inactive for one contest. Started at cornerback in both postseason contests and tallied 12 tackles, a pass defensed and a stop for loss. Led or tied for the team lead in passes defensed three times (vs. SEA, vs. IND, vs. HOU). Led the team in tackles once (at NE).

- Against Oakland (9/10), started at cornerback in his Titans debut and posted four tackles and a forced fumble. Forced an Amari Cooper fumble that went out of bounds in the third quarter.
- Against Seattle (9/24), notched eight tackles and a team-high three passes defensed. Broke up a first-and-goal pass intended for Doug Baldwin late in the second quarter. Batted down a pass intended for Jimmy Graham in the end zone in the fourth quarter. Knocked down a third-andsix pass intended for Tyler Lockett in the fourth quarter.
- At Miami (10/8), totaled two tackles, including a stop for loss. Ended a Dolphins' drive by stopping Jakeem Grant for a one-yard loss on a short, third-and-17 yard pass in the third stanza.
- Against Indianapolis (10/16), recorded three tackles, a team-high two
 passes defensed and a stop for loss. Halted a Colts' drive by knocking
 down a third-and-six pass intended for T.Y. Hilton in the third quarter.
 Stonewalled Robert Turbin for a three-yard loss on a rush up the middle
 in the fourth quarter. Broke up a pass intended for Jack Doyle late in the
 final stanza.
- Against Baltimore (11/5), collected seven tackles and three passes defensed. Broke up a deep pass intended for Breshad Perriman in the opening quarter. Jarred loose a pass intended for Perriman and the ball was corralled by Kevin Byard for an interception in the first stanza.
- Against Cincinnati (11/12), recorded five tackles and a pass defensed. Ended a Bengals' drive by breaking up a pass intended for A.J. Green on third-and-11 in the third quarter.
- At Pittsburgh (11/16), notched seven tackles and two passes defensed. Broke up a deep pass intended for Martavis Bryant in the second guarter.
- At Indianapolis (11/26), started at cornerback in his 75th career game and registered four tackles and two quarterback pressures.
- Against Houston (12/3), produced six tackles and a team-best three passes defensed before leaving the game in the third quarter with an injury.
 Broke up a pass intended for DeAndre Hopkins in the end zone in the first quarter. Deflected a deep pass intended for Hopkins in the third quarter.
- At San Francisco (12/17), posted four tackles before leaving the game in the second quarter with an injury.
- At Kansas City (1/6), recorded a stop for loss in a Wild Card victory.
- At New England (1/13), started at cornerback and led the team with 11

tackles and a pass defensed. Combined with Johnathan Cyprien to stuff Dion Lewis for a one-yard loss on a rush off right guard in the first quarter.

2016 (16/13, 3/3 - New England): Saw action in all 16 games with 13 starts and amassed 92 tackles, two interceptions, a sack, 11 passes defensed, three quarterback pressures and a forced fumble. Started all three postseason games and collected 22 tackles, an interception, a sack, four passes defensed and a quarterback hit.

- Against Miami (9/18), finished second on the team with seven tackles and a forced fumble at the Miami 46 that was recovered by Chris Long in the win
- Against Buffalo (10/2), led the team with a career-best 17 tackles.
- At San Francisco (11/20), recorded three tackles and two passes defensed starting at right cornerback in the win.
- At N.Y. Jets (11/27), led the team with seven tackles and added two passes defensed in the win.
- Against Los Angeles (12/4), sacked quarterback Jared Goff for a loss of 12.5 yards in the second quarter of the win for his first sack since he recorded 1.5 sacks as a rookie in 2013.
- At Denver (12/18), led the team with seven tackles while also adding an interception and a pass defensed in the win.
- At Miami (1/1), started at cornerback and had a team-leading seven tackles to go along with an interception and a pass defensed in the win.
- Against Houston (1/14), picked off Brock Osweiler for a 23-yard return in the fourth quarter of the Divisional Round game. Added a five-yard sack of Osweiler to go along with seven total tackles and three passes defensed.
- Against Pittsburgh (1/22), started at cornerback and led the team with nine tackles, while also contributing a pass defense in the AFC Championship game.
- Against Atlanta (2/5), started at cornerback and tied for the team lead with six tackles in the victory over the Falcons in Super Bowl LI.

2015 (16/14, 2/2 - New England): Played in all 16 regular season contests with 14 starts at cornerback and accumulated 82 tackles, a team-high four interceptions and 14 passes defensed. Started both playoff games and accumulated 14 tackles and one pass defensed.

- At Buffalo (9/20), registered four tackles and an interception late in the fourth quarter that helped New England seal the victory.
- At Indianapolis (10/18), started at right cornerback, and played every defensive snap in the win while recording a single-game, career-high 11 tackles and one pass defensed.
- Against Miami (10/29), started at right cornerback and recorded eight tackles, one pass defensed and an interception that set up a Patriots field goal in the win.
- Against Kansas City (1/16), made his first postseason start and recorded nine tackles in the Divisional playoff victory.

2014 (16/6, 3/0 - New England): Played all 16 regular season games with six starts and compiled 36 tackles, two interceptions, six passes defensed, one forced fumble and eight special teams tackles. Appeared in all three playoff games as a reserve and made four tackles, one pass defensed and forced one fumble.

- At Miami (9/7), rotated in at defensive back in the season opener and forced his second career fumble that was recovered by Darrelle Revis in Patriots territory to prevent a Miami scoring drive.
- At Minnesota (9/14), started at cornerback and recorded his first interception of the season off Matt Cassel that led to a Patriots field goal in the win.
- Against Detroit (11/23), intercepted a Matthew Stafford pass intended for Golden Tate in the win.
- Against Baltimore (1/10), posted one tackle and forced a fumble in the AFC Divisional win.
- Against Seattle (2/1), posted one tackle and one pass defensed in the Super Bowl XLIX win.

2013 (16/7, 2/0 - New England): Played all 16 regular season games with seven starts and posted 41 tackles, 1.5 sacks, five interceptions for 82 return yards and one touchdown, 10 passes defensed and one forced fumble. Played in both postseason games as a reserve and registered 12 tackles. Led all NFL rookies and tied for the AFC lead with a team-high five interceptions.

- Against New Orleans (10/13), made his first career start.
- At N.Y. Jets (10/20), returned his first career interception 79 yards for a touchdown. Also collected four tackles.
- Against Miami (10/27), forced a fumble on his first NFL sack. Strip-

sacked Ryan Tannehill, forcing a fumble that was recovered by Rob Ninkovich deep in Miami territory. New England scored a touchdown three plays later. Finished the game with four tackles, 1.5 sacks for 18 yards, one pass defensed and one forced fumble.

- Against Denver (11/24), started as the nickel cornerback and intercepted a Peyton Manning pass early in the fourth quarter that led to a touchdown.
 Also posted four tackles.
- At Houston (12/1), intercepted a pass for the second straight game and made three tackles.
- At Baltimore (12/22), picked off two passes for the first two interception game of his career. The offense turned the interceptions into 10 points en route to a 41-7 win.

COLLEGE:

- Started 27 of 37 games at cornerback for Rutgers and recorded 170 career tackles with a half sack, 11 stops for losses of 49 yards and a quarterback pressure. Also forced two fumbles and recovered four others, returning one 18 yards. Deflected 39 passes and made seven interceptions for 73 yards in returns, including one touchdown.
- Earned first team All-American honors (Pro Football Weekly) and secondteam All-America accolades from The NFL Draft Report, All-Big East Conference.
- As a junior (2012), started all 13 games, recording 94 tackles, 17 pass breakups and four interceptions. Named to All-Big East first team at cornerback and was named a semifinalist for the Jim Thorpe Award, given annually to college football's top defensive back. Earned Axe Player of the Year at RU banquet. Was a three-time member of the Big East All-Academic Football Team.
- As a sophomore (2011), started all 13 games and recorded 67 tackles, including 5.5 tackles for loss and a half sack. Named All-Big East second team for his efforts. Was a member of the Big East All-Academic Football Team.
- As a redshirt freshman (2010), appeared in 11 games at cornerback and posted nine tackles. Named a member of the Big East All-Academic Football Team.
- In 2009, reshirted in his first year with the Scarlet Knights.
- · Majored in labor studies at Rutgers.

- He and his wife, Ashley, have a daughter, Avery, and a son, Otto.
- Played both quarterback and cornerback at Eastern High School. Was rated the No. 1 cornerback in New Jersey by Rivals.com and ranked as the No. 9 overall prospect in New Jersey by Rivals.com and the No. 15 cornerback prospect nationally by ESPN.com.
- As a senior, threw for 1,070 yards and eight touchdowns and rushed for 699 yards and nine touchdowns while running a spread offense. Also tallied 43 tackles, two tackles for loss and five interceptions in earning South Jersey Player of the Year Defensive honors from the Philadelphia Inquirer.
- During his final two scholastic campaigns, Ryan threw for more than 2,500 yards and accounted for 35 total touchdowns in guiding Eastern to a 16-5 record and consecutive state playoff berths.
- \bullet Follow Ryan on Twitter and Instagram at @realloganryan.
- Born Logan Daniel Ryan on Feb. 9, 1991 in Berlin, N.J.

LOGAN RYAN'S GAME-BY-GAME	
2013 New England Patriots Dec 13 @ Hou W S 5 3 2 0.0 0.0 NA NA	0 0 0 2 0 0 0 0
	0 0 0 0 0 0 0 0
	0 0 0 0 0 0 0 0 0
0.400 TD 111	4 39 0 14 0 0 0 0
Sept 29 @Atl W p 3 2 1 0.0 0.0 NA NA 0 0 0 0 0 0 0 Playoffs	
	0 0 0 0 0 0 0 0 0
0.00 E 0 0 0 0.0 0.0 W/ W/	0 0 0 1 0 0 0 0 0 0 0 1 0 0 0 0
Oct 27 Mia W p 4 4 0 1.5 14.0 NA NA 0 0 0 1 1 0 0 0	
Nov 3 Pit W p 3 3 0 0.0 0.0 NA NA 0 0 0 0 0 0 0 0 0 0 0 0 0 0 0 0	I V-I- TD DD EE ED V-I- C-T
	Int - Yds -TD PD FF FR - Yds SpT
300 th 37th 17 5 5 10 th	0 0 0 0 1 0 0 0
	0 0 0 1 0 0 0 0
	0 0 0 0 0 0 0 0
	0 0 0 0 0 0 0 0
Totals 12-4 16/7 41 33 8 1.5 14.0 NA NA 5 82 1 10 1 0 0 0 Oct 23 @ Pit W p 4 3 1 0.0 0.0 NA NA	0 0 0 1 0 0 0 0
,	0 0 0 0 0 0 0 0
100.10 000 2 7 000 000 100 100	0 0 0 1 0 0 0 0
	0 0 0 2 0 0 0 0
	0 0 0 0 0 0 0 0
B	0 0 0 0 0 0 0 0 0 1 46 0 1 0 0 0 0
	0 0 0 1 0 0 0 0
Sept14 @ Min W S 2 2 0 0.0 0.0 NA NA 1 0 0 2 0 0 0 1 J <u>an1 @ Mia W S 7 6 1 0.0 0.0 NA NA</u>	1 0 0 1 0 0 0 0
A	2 46 0 11 1 0 0 0
0.5 0. W 4 4 0 00 00 10 10 10 0 0 0 0 0 0 0 0 0	1 23 0 3 0 0 0 0
Oct 12 @ Buf W p 0 0 0 0.0 NA NA 0 0 0 0 0 0 0 Jan 22 Pit W S 9 8 1 0.0 0.0 NA NA	0 0 0 1 0 0 0 0
	0 0 0 0 0 0 0
Oct 26 Chi W S 4 3 1 0.0 0.0 NA NA 0 0 0 0 0 0 0 0 0 0 0 0 0 0 0 0	1 23 0 4 0 0 0 0
Nov 16 @ Ind W p 3 2 1 0.0 0.0 NA NA 0 0 0 2 0 0 0 2017 Tennessee Titans	
	Int-Yds-TD PD FF FR-Yds SpT
	0 0 0 0 1 0 0 0
	0 0 0 0 0 0 0 0
Dec 21 @ NYJ W p 4 2 2 0.0 0.0 NA NA 0 0 0 0 0 0 1 Oct1 @ Hou L S 6 6 0 0.0 0.0 0	0 0 0 0 0 0 0 0
Dec 28 Buf L S 5 2 3 0.0 0.0 NA NA 0 0 0 0 0 0 0 0 0 0 Oct 8 @ Mia L S 2 2 0 0.0 0.0 0 1 Totals 12-4 16/6 36 24 12 0.0 0.0 NA NA 2 0 0 6 0 0 0 8 Oct 16 Ind W S 3 2 1 0.0 0.0 1	0 0 0 0 0 0 0 0
B1 #	0 0 0 2 0 0 0 0
Jan 10 Bal W p 1 1 0 0.0 0.0 NA NA 0 0 0 0 1 0 0 0 Nov5 Bal W S 7 5 2 0.0 0.0 0	0 0 0 3 0 0 0 0
	0 0 0 1 0 0 0 0
Feb1 Sea W p 1 1 0 0 0 NA 0 0 1 0 </td <td>0 0 0 2 0 0 0 0</td>	0 0 0 2 0 0 0 0
100 20 6 110 17 0 1 2 2 0.0 0.0 2	0 0 0 0 0 0 0 0
2015 New England Patriots Dec 10 @ Ari L S 7 6 1 0.0 0.0 0	0 0 0 0 0 0 0 0
	0 0 0 0 0 0 0 0
0-100 @ D.f. W - 4 0 4 00 00 NA NA 4 0 0 4 0 0 0 0	0 0 0 0 0 0 0 0
Sept 27 Jax W S 4 4 0 0.0 0.0 NA NA 0 0 0 0 0 0 0 0 Totals 9-7 15/15 73 54 19 0.0 0.0 2 2	0 0 0 14 1 0 0 0
Oct 11 @ Dal W S 5 4 1 0.0 0.0 NA NA 1 25 0 1 0 0 0 Playoffs	0 0 0 0 0 0 0
	0 0 0 0 0 0 0 0 0 0 0 0 0 0 0 0 0 0 0 0
	0 0 0 1 0 0 0 0
Nov 8 Was W S 6 6 0 0.0 0.0 NA NA 1 13 0 2 0 0 0 0	
Nov 15 @ NYG W S 3 3 0 0.0 0.0 NA NA 0 0 0 1 0 0 0 0 Nov 23 Buf W S 9 7 2 0.0 0.0 NA NA 0 0 0 1 0 0 0	
Nov 29 @ Den L S 5 2 3 0.0 0.0 NA NA 0 0 0 1 0 0 0 0	
Dec 6 Phi L S 3 2 1 0.0 0.0 NA NA 0 0 0 0 0 0 0	

					LO	GAN	RY	AN'S	NF	L ST/	ATIS	TIC	5						
REGU	LAR SEASON			TAC	KLES						INT	ERCE	PTIOI	NS		FUN	/IBLES	S	
Year	Team	GP	GS	Tot	Solo	Asst	Sk	Yds	QBP	TFL	No	Yds	Lg	TD	PD	FF	FR	Yds	SpT
2013	New England	16	7	41	33	8	1.5	14.0	NA	NA	5	82	79t	1	10	1	0	0	0
2014	New England	16	6	36	24	12	0.0	0.0	NA	NA	2	0	0	0	6	1	0	0	8
2015	New England	16	14	82	62	20	0.0	0.0	NA	NA	4	39	25	0	14	0	0	0	0
2016	New England	16	13	92	74	18	1.0	12.0	NA	NA	2	46	46	0	11	1	0	0	0
2017	Tennessee	15	15	73	54	19	0.0	0.0	2	2	0	0	0	0	14	1	0	0	0
NFL T	otals	79	55	324	247	77	2.5	26.0	2	2	13	167	79t	1	55	4	0	0	8

PLAYO	OFFS			TAC	KLES						INT	ERCE	PTIO	NS		FUN	IBLES	S	
Year	Team	GP	GS	Tot	Solo	Asst	Sk	Yds	QBP	TFL	No	Yds	Lg	TD	PD	FF	FR	Yds	SpT
2013	New England	2	0	12	9	3	0.0	0.0	NA	NA	0	0	0	0	0	0	0	0	0
2014	New England	3	0	4	4	0	0.0	0.0	NA	NA	0	0	0	0	1	1	0	0	0
2015	New England	2	2	14	13	1	0.0	0.0	NA	NA	0	0	0	0	1	0	0	0	0
2016	New England	3	3	22	16	6	1.0	5.0	NA	NA	1	23	23	0	4	0	0	0	0
2017	Tennessee	2	2	12	10	2	0.0	0.0	0	1	0	0	0	0	1	0	0	0	0
Playof	f Totals	12	7	64	52	12	1.0	5.0	0	1	1	23	23	0	7	1	0	0	0

Single-Game Highs

Tackles - 17 vs. Buffalo (10/2/16)

Interceptions - 2 at Baltimore (12/22/13)

Interception Long - 79t at N.Y. Jets (10/20/13)

Sacks - 1.5 vs. Miami (10/27/13)

Passes Defensed - 4 at Denver (11/29/15)

Forced Fumble - 1 (Four times, last vs. Oakland 9/10/17)

Playoff Single-Game Highs

Tackles - 11 at New England (1/13/18)

Interceptions - 1 vs. Houston (1/14/17)

Interception Long - 23 vs. Houston (1/14/17)

Sacks - 1 vs. Houston (1/14/17)

Passes Defensed - 3 vs. Houston (1/14/17)

Forced Fumble - 1 vs. Baltimore (1/10/14)

Additional Statistics

Touchdowns - 1, 79-yard interception return at N.Y. Jets (10/20/13)





PRO: The Titans signed Tim Semisch early in the 2017 offseason to add competition and depth to the tight end position. The 6-foot-8-inch, 275-pounder out of Northern Illinois was originally signed as a rookie free agent by the Miami Dolphins in the 2015 offseason and has spent time on the practice squads of the Dolphins and San Diego Chargers.

TITANS TIDBITS:

- In addition to football, Semisch was an accomplished lacrosse and hockey player in his youth. He was a hockey center and goalie and played for Northern Illinois in his fifth year of college.
- Semisch is a registered coach for lacrosse and hockey. During the
 offseason, he serves as the defensive coordinator for the Metro Outlaws,
 which is the Nashville Metro Public Schools varsity lacrosse team. He is
 also a certified crossfit trainer and strength coach.
- His goal after a long NFL playing career is to work at a Division II or NAIA school where he can coach football in the fall and lacrosse in the spring.

CAREER TRANSACTIONS:

- The Omaha, Neb, native was originally signed by the Miami Dolphins as an undrafted free agent on May 5, 2015.
- Released by the Dolphins on Sept. 5, 2015 and added to the team's practice squad one day later.
- Released by the Dolphins on Nov. 17, 2015.
- Signed by the San Diego Chargers to the team's practice squad on Dec. 9, 2015.
- Signed by the Chargers to a future contract on Jan. 5, 2016.
- · Released by the Chargers on Sept. 3, 2016.
- Signed by the Titans to a future contract on Jan. 3, 2017.
- Released by the Titans on Sept. 2, 2017 and signed to the practice squad Sept. 11, 2017.
- Re-signed by the Titans on Jan. 15, 2018.

SEASON RECAPS:

2017 (0/0): Served on the practice squad for the final 16 weeks of the regular season and during the playoffs.

2016 (0/0): Spent training camp with the Chargers but was released prior to the start of the regular season.

2015 (0/0 - Miami; 0/0 - San Diego): Spent training camp with the Dolphins after signing as an undrafted free agent. Spent the first 10 weeks of the regular season on Miami's practice squad and the last four weeks on San Diego's practice squad.

COLLEGE:

- Appeared in 49 games during his four year career (2011-14) at Northern Illinois, recording 10 receptions for 100 yards and three touchdowns.
- As a senior (2014), played in 11 games and saw action primarily on special teams.
- As a junior (2013), appeared in 13 games with one start and made seven catches for 84 yards and a touchdown.
- As a sophomore (2012), played in 13 games with three starts at tight end and totaled two catches for nine yards, including one touchdown.
- As a freshman (2011), started two of 12 games and recorded his first career pass for seven-yard touchdown.
- Redshirted the 2010 season at the University of Nebraska Omaha and transferred to Northern Illinois after UNO dropped its football program.
- Majored in organizational/corporate communication at Nortthern Illinois.

- Attended Millard North (Neb.) High School, where he was a three-time letterwinner in football and four-time letterman in hockey and lacrosse.
- Earned all-state honors for both hockey and lacrosse in each of his last three years.
- Follow Semisch on Twitter at @TDSemisch82.
- Follow Semisch on Instagram at @TDSemisch85.
- Born Timothy Douglas Semisch on Sept. 18, 1991 in Omaha, Neb.

				TIM	SEM	ISCH'S	S NFL	STATI	STICS					
REGU	LAR SEASON				RECI	EIVING				RUSH	IING			
Year	Team	GP	GS	No	Yds	Avg	Lg	TD	Att	Yds	Avg	Lg	TD	
2015	Mia./S.D.					Pra	actice So	quad						
2017	Tennessee					Pra	actice So	quad						
NFL T	otals	0	0	0	0	0.0	-	0	0	0	0.0	-	0	





PRO: The Titans selected Tajaé Sharpe in the fifth round (140th overall) of the 2016 NFL Draft. The 6-foot-2-inch, 194-pounder is known for his precise route-running and he shows excellent body control and concentration when the ball is in the air. Sharpe led the nation with 111 receptions as a senior and finished his career as the University of Massachusetts all-time leader in receptions, receiving yards and catches in a single game. As a rookie in 2016, he totaled 41 receptions for 522 yards and a pair of touchdowns.

CAREER HIGHLIGHTS:

- He appeared in all 16 games with 10 starts as a rookie in 2016, and became one of four rookies in the "Titans era" (1999-present) to tally at least 500 receiving yards. Finished the season ranked fourth on the team with 41 receptions and third on the team with 522 receiving yards.
- In 2015, Sharpe enjoyed a stellar senior campaign by by being named a Walter Camp All-American and first-team All-Mid-American Conference selection. Sharpe led the nation with 111 receptions and led the Minutemen with 1,319 receiving yards and five touchdowns. He topped 100 receiving yards in six games and recorded at least 11 receptions in six games.
- Sharpe caught at least one pass in all 47 career games in which he appeared at Massachusetts.
- In 2014, Sharpe was selected All-MAC first team after leading all Minutemen with 85 receptions, 1,281 receiving yards and seven touchdown receptions.

TITANS TIDBITS:

- Sharpe's grandmother, Cozy Little, is a breast cancer survivor who was initially diagnosed in 2001. She was honored as the 12th Titan prior to a 2016 home game against the Cleveland Browns in conjunction with the team's Breast Cancer Awareness Month efforts.
- Sharpe was so excited to get into football mode that he brought his own football to the first day of the Titans rookie minicamp. He says he usually goes to sleep with it and carries one around as much as he can, just because.
- Sharpe's family members nicknamed him "Show," which is short for "Showtime."

CAREER TRANSACTIONS:

 The Piscataway, N.J., native was selected by the Titans in the fifth round (140th overall) the 2016 NFL Draft.

SEASON RECAPS:

2017 (0/0): Suffered a foot injury in the preseason and was placed on injured reserve on Sept. 2 where he spent the entire season.

2016 (16/10): Played in all 16 games with 10 starts at wide receiver as a rookie and ranked fourth on the team with 41 receptions and third on the squad with 522 receiving yards. Collected two receiving touchdowns. Joined Kenny Britt (2009), Kendall Wright (2012) and Dorial Green-Beckham (2015) as the only rookies in the "Titans era" (1999–present) with at least 500 receiving yards. Led the team in receptions once in 2016 (vs. MIN). Led or tied for the team lead in receiving yards twice in 2016 (vs. MIN, at JAX). Collected his first career touchdown against Green Bay (11/13/16). Appeared in his first career NFL game as the starter at wide receiver and became the team's first rookie wide receiver to start a season opener in the "Titans era" (1999–present) against Minnesota (9/11/16).

 Against Minnesota (9/11), made his NFL debut as a starter at wide receiver and led the team with seven receptions and 76 receiving yards.
 Became the team's first rookie wide receiver to start a season opener in the "Titans era" (1999–present). In franchise history, only one rookie—Sid Blanks in 1964—had more receptions in a season opener. Hauled in his first career reception with a 12-yard catch from Marcus Mariota in the first quarter. Extended the Titans' first touchdown drive with an eight-yard catch on third-and-eight late in the second quarter.

- At Detroit (9/18), started at wide receiver and hauled in four receptions for 33 yards. Extended the Titans' game-winning touchdown drive with a seven-yard catch on third-and-five in the fourth guarter.
- Against Oakland (9/25), started at wide receiver and registered three receptions for 48 yards. Hauled in a 23-yard pass and a 19-yard reception during the final drive in the fourth quarter.
- Against Indianapolis (10/23), saw action as a reserve at wide receiver and hauled in four passes for 59 yards. Extended the Titans' final touchdown drive with a 16-yard catch on third-and-15 late in the third quarter.
- At San Diego (11/6), saw action as a reserve at wide receiver and snared four receptions for 58 yards. Extended the Titans' second touchdown drive with a 29-yard reception along the left sideline on third-and-one late in the second quarter. Hauled in three receptions for 29 yards during the Titans' go-ahead touchdown drive to open the third quarter.
- Against Green Bay (11/13), started at wide receiver and collected three receptions for 68 yards with his first career receiving touchdown. Kept the Titans' second touchdown drive alive with a leaping, 22-yard catch on third-and-14 in the first quarter. Registered his first career NFL touchdown with a 33-yard catch from Marcus Mariota midway through the third quarter.
- At Indianapolis (11/20), started at wide receiver and caught four passes for 68 yards with a touchdown. Got open deep in the end zone for a 34-yard touchdown pass midway through the third quarter.
- At Jacksonville (12/24), played as a reserve at wide receiver and recorded three receptions for 48 yards. Extended the Titans' initial touchdown drive by hauling in a 13-yard reception on third-and-12 early in the second quarter.

COLLEGE:

- In four seasons at Massachusetts (2012-15), Sharpe appeared in 47 games with 43 starts and finished his career as the school's all-time leader with 277 receptions and 3,486 receiving yards. The two-time All-MAC first team performer ended his collegiate career ranked third in Minuteman history with 16 touchdowns and sixth with 3,497 all-purpose yards.
- As a senior (2015), was a 2015 Walter Camp All-American and first-team All-Mid-American Conference honoree. Started all 12 games and for the second consecutive season led the team in receptions (111), receiving yards (1,319), touchdown catches (five) and yards per game (109.9). Caught at least one pass in all 47 career games in which he appeared.
- Against Florida International (10/3), set a school record and career-best with 15 receptions for 159 receiving yards with a score.
- As a junior (2014), named All-MAC first team wide receiver after starting all 12 games and leading all Minutemen with 1,281 receiving yards, 85 catches, seven touchdown receptions and 106.8 yards receiving per game. Was on the midseason Biletnikoff Award watch list and named a Phil Steele first team All-MAC wide receiver. Ranked ninth nationally among NCAA Division I FBS competitors in receiving yards per game (106.8) 10th for total receiving yards (1,281) and 11th in receptions per game (7.1). Finished first in the Mid-American Conference in receptions per game and second for receiving yards and receiving yards per game.
- Against Ball State (11/12), set a personal best with 239 receiving yards and tied the single game program record for the third time with 13 receptions. The 239 receiving yards he put up against Ball State were the most by a MAC player in 2014 and third-highest total in NCAA Division I.
- As a sophomore (2013), started 11 of 12 games at wide receiver and

led the team with 61 receptions, 680 receiving yards (680) and four touchdowns. Finished second on the team with 680 all-purpose yards. Finished ninth in the MAC and 64th nationally with his 5.1 receptions per game.

- As a freshman (2012), played in 11 games with eight starts at wide receiver. Caught 20 passes for 206 yards and made four grabs for 20 or more yards. Had at least one catch in each contest.
- · Majored in communications at Massachusetts.

PERSONAL:

- Attended Piscataway Township (N.J.) High School and was MSG Athlete
 of the Year. Was selected second team all-state selection and first team
 all-county and all-area teams.
- Served as team captain as a senior while playing wide receiver and safety. Led Piscataway High School to a pair of state championship titles in 2010 and 2011.
- Also played basketball in high school.
- List of favorites: (TV show) "Martin"; (movie) "Friday"; (musician) Meek Mill; (athlete as a child) Allen Iverson and LeBron James; (food) seafood; and (guilty pleasure) M&Ms.
- Follow Sharpe on Twitter and Instagram at @Show19ine.
- Follow Sharpe on Snapchat at @godsgift23.
- Born Tajaé Lamar Sharpe on Dec. 23, 1994 in Newark, N.J.

2016 Ten	nesse	e Titans			RE	CEIVING			
Date		Opp.	W/L	P/S	No	Yds	Avg	Lg	TD
Sept 11		Min	L	S	7	76	10.9	17	0
Sept 18	@	Det	W	S	4	33	8.3	12	0
Sept 25		Oak	L	S	3	48	16.0	23	0
Oct 2	@	Hou	L	S	2	15	7.5	10	0
Oct 9	@	Mia	W	S	2	17	8.5	9	0
Oct 16		Cle	W	р	0	0	-	0	0
Oct 23		Ind	L	p	4	59	14.8	21	0
Oct 27		Jax	W	р	1	11	11.0	11	0
Nov 6	@	SD	L	p	4	58	14.5	29	0
Nov 13		GB	W	Š	3	68	22.7	33t	1
Nov 20	@	Ind	L	S	4	68	17.0	34t	1
Nov 27	@	Chi	W	S	2	11	5.5	6	0
Dec 11		Den	W	S	0	0	-	0	0
Dec 18	@	KC	W	S	2	10	5.0	6	0
Dec 24	@	Jax	L	р	3	48	16.0	24	0
Jan 1		Hou	W	р	0	0	-	0	0
Totals			9-7	16/10	41	522	12.7	34t	2

				TAJ/	AÉ SH	ARPE	'S NFI	L STAT	ISTICS	;				
REGU	LAR SEASON				RECI	EIVING				RUSH	IING			
Year	Team	GP	GS	No	Yds	Avg	Lg	TD	Att	Yds	Avg	Lg	TD	
2016	Tennessee	16	10	41	522	12.7	34t	2	1	1	1.0	1	0	
2017	Tennessee	0	0			Inj	ured Res	serve						
NFL T	otals	16	10	41	522	12.7	34t	2	1	1	1.0	1	0	

Single-Game Highs

Receptions - 7 vs. Minnesota (9/11/16) Receiving Yards - 76 vs. Minnesota (9/11/16) Long Reception - 33t vs. Green Bay (11/13/16) Touchdowns - 1 (Twice, last at Indianapolis (11/20/16)





PRO: The Titans signed Brandon Shippen late in the 2018 offseason to bolster the depth and competition at the wide receiver position. The 5-foot-11-inch, 196-pounder was originally signed by the Miami Dolphins as a rookie free agent in 2016. Prior to his arrival in Nashville, the Temple University product also spent time with the Los Angeles Rams and Kansas City Chiefs.

TITANS TIDBITS:

· Shippen started his collegiate career at Temple as a defensive back. Prior to his junior campaign he transitioned to wide receiver and his first career reception was a 35-yard touchdown at Vanderbilt.

CAREER TRANSACTIONS:

- The Norristown, Pa. native was originally signed by the Miami Dolphins as a rookie free agent on May 6, 2016.
- · Waived by the Dolphins on Aug. 27, 2016.
- · Signed by the Los Angeles Rams to the team's practice squad on Dec. 28, 2016.
- Signed by the Rams to a future's contract Jan. 3, 2017.
- · Waived by the Rams on Sept. 2, 2017.
- Signed by the Kansas City Chiefs to a future's contract on Jan. 3, 2018.
- · Waived by the Chiefs on May 8, 2018.
- Signed by the Titans as a free agent on June 14, 2018.

SEASON RECAPS:

2016 (0/0 - Los Angeles): Spent the final week on the Rams' practice squad.

COLLEGE:

- Was a four-year lettermen at Temple (2012-15) who played in 41 career games with 12 starts. Played wide receiver the final two years of his collegiate career after spending his freshman and sophomore seasons as a defensive back.
- · Recorded career totals of 32 receptions for 453 yards and two touchdowns. Added eight carries for 48 yards. Totaled 28 tackles, one forced fumble and one pass defensed on defense.
- As a senior (2015), played in 13 games with four starts and recorded 20 receptions for 288 yards and a touchdown. Added six carries for 41 yards. Also contributed nine tackles and a forced fumble.
- As a junior (2014), played in 12 games with eight starts at wide receiver as a junior after transitioning from defensive back. Notched 12 catches for 165 yards and a touchdown. Added two carries for seven yards and a solo tackle.
- As a sophomore (2013), played in 12 games at defensive back and registered 18 tackles and a pass defensed.

- As a freshman (2012), played in three games.
- Graduated from Temple with a degree in criminal justice.

PERSONAL:

- · Attended Norristown Area (Pa.) High School and played running back, cornerback and kick returner. Earned all-conference honors at running back and defensive back.
- Recorded 2,074 rushing yards, 27 touchdowns and 439 receiving yards in his career. Added 61 career tackles and seven interceptions on defense.
- As a senior, totaled 1,200 rushing yards, 12 touchdowns, 184 receiving yards, three interceptions and 20 tackles.
- As a junior, rushed for 760 yards and had 15 receptions.
- Also ran track in high school.
- Follow Shippen on Twitter at @BrandonShippen and on Instagram at @ star_ship17.
- Born Brandon Alexander Shippen on May 17, 1994 in Philadelphia, Pa.

				BRANI	OON S	HIPPE	EN'S I	NFL ST	ATISTI	CS				
REGU	LAR SEASON				REC	EIVING				RUSH	IING			
Year	Team	GP	GS	No	Yds	Avg	Lg	TD	Att	Yds	Avg	Lg	TD	
2016	Los Angeles	0	0			Pra	actice So	quad						
NFL T	otals	0	0	0	0	0.0	0	0	0	0	0.0	0	0	
Single	-Game Highs													

Receptions -

Receiving Yards -

Long Reception -Touchdowns -



PRO: LeShaun Sims was selected by the Titans in the fifth round of the 2016 NFL Draft. The six-foot, 203-pounder saw action in 26 games over his first two seasons and registered 51 tackles, two interceptions, two stops for loss, 11 passes defensed and 13 special teams tackles. Sims' presence adds more youth and athleticism to an already-competitive defensive back unit. With the reputation as a tough and physical corner and a willing tackler, he possesses the physical tools to match up with NFL receivers after a successful four-year career at Southern Utah.

CAREER HIGHLIGHTS:

- In 2017, Sims saw action in 13 games with five starts before being placed on injured reserve with a hamstring injury. His season totals included a career-high 33 tackles, one interception, five passes defensed, and a career-high seven special teams tackles.
- As a rookie in 2016, Sims played in 13 games with two starts at cornerback and registered 18 tackles, an interception, a stop for loss and six passes defensed.
- In 2015, Sims was a first-team All-Big Sky performer at Southern Utah, finishing the campaign with a pair of interceptions and 54 tackles. He helped the Thunderbirds win the conference title.

TITANS TIDBITS:

- He was commonly referred to as "Swis" in college because for his first college game the name on the back of his jersey was upside down. The nickname stuck.
- Prior to Sims, no prior student-athlete from Andre Agassi Prep in Las Vegas, Nev., had ever earned an athletic scholarship. When he was a high school freshman, the Stars played eight-man football in the public charter school's first year with a football team. They moved to 11-man football during his sophomore year, and by his senior season, the team won a league title.
- Sims is a movie buff who lists "Training Day" among his all-time favorites.

CAREER TRANSACTIONS:

 The Las Vegas, Nev., native was selected by the Titans in the fifth round (157th overall) of the 2016 NFL Draft.

SEASON RECAPS:

2017 (13/5): Played in 13 games with five starts at cornerback and tallied a career-high 33 tackles, an interception, a forced fumble, a stop for loss and five passes defensed. Notched seven special teams tackles on coverage units. Placed on injured reserve on Dec. 22, 2017. Tied for the team lead in special teams tackles three times in 2017 (at HOU, vs. IND, at CLE).

- At Jacksonville (9/17), made his season debut as a reserve cornerback and collected two tackles and a forced fumble.
- Against Seattle (9/24), started at cornerback as the team opened in a nickel package and notched two tackles and two passes defensed. Ended a Seahawks' drive by breaking up a third-and-10 pass intended for Paul Richardson in the second quarter.
- At Houston (10/1), played as a reserve at cornerback and tied a careerhigh with four tackles. Tied for the team lead with a special teams tackle.
- At Miami (10/8), started at cornerback as the team opened the game in a nickle package and totaled two tackles. Registered a special teams tackle on coverage units. Pinned the Dolphins deep in their own territory by downing Brett Kern's 48-yard punt at the Miami three-yard line in the opening stanza.
- Against Indianapolis (10/16), started at cornerback as the team opened the game in a nickle package and recorded a stop for loss. Led the team

with two special teams tackles on coverage units. Stuffed Marlon Mack for a four-yard loss on a rush off right end in the first quarter.

- At Cleveland (10/22), played as a reserve at cornerback and posted three tackles. Tied for the team lead with a special teams tackle on coverage units
- Against Cincinnati (11/12), started at cornerback as the team opened the game in a nickel package and recorded two tackles.
- At Pittsburgh (11/16), started at cornerback as the team opened the game in a nickel package and notched two tackles and a pass defensed. Broke up a deep pass intended for JuJu Smith-Schuster in the third quarter.
- Against Houston (12/3), played as a reserve at cornerback and produced two tackles and an interception. Helped seal the victory by intercepting a Tom Savage pass intended for DeAndre Hopkins in the end zone late in the fourth quarter.

2016 (13/2): Played in 13 games with two starts at cornerback as a rookie and registered 18 tackles, an interception, a stop for loss and six passes defensed. Collected six special teams tackles and two fumble recoveries on coverage units. Was inactive for the first three contests. Led or tied for the team lead in passes defensed twice in 2016 (vs. DEN, at KC). Tied for the team lead in special teams tackles four times in 2016 (at HOU, vs. JAX, at SD, at JAX). Collected his first career interception at Kansas City (12/18/16). Appeared in his first career NFL game at Houston (10/2/16). Registered his first career NFL start at Jacksonville (12/24/16).

- At Houston (10/2), made his NFL debut as a reserve on special teams and recorded a tackle on coverage units.
- Against Jacksonville (10/27), played one snap as a reserve in the secondary. Tied for the team lead with a special teams tackle. Recovered a muffed punt by Marquise Lee at the Jaguars' 35-yard line late in the third quarter to set up a Ryan Succop field goal.
- Against Green Bay (11/13), played as a reserve on special teams and saw limited action at cornerback. Notched two tackles on defense. Recovered a Trevor Davis muffed punt at the Packers' 24-yard line in the second quarter. Registered a special teams stop on coverage units.
- Against Denver (12/11), played a significant role as a reserve at cornerback and collected four tackles, a team-high two passes defensed and a stop for loss. Broke up a pass intended for Jordan Taylor in the end zone late in the third quarter. Two plays later, defended a third-and-goal pass intended for Demaryius Thomas in the end zone.
- At Kansas City (12/18), saw significant action as a reserve at cornerback and tallied a tackle, his first career interception and another pass defensed.
 Notched a special teams tackle on coverage units. Collected his first career interception by picking off an Alex Smith pass intended for Jeremy Maclin in the end zone during the third quarter.
- At Jacksonville (12/24), made his first career NFL start at cornerback and posted four tackles before leaving the game in the third quarter with an injury. Tied for the team lead with a special teams tackle on coverage units.
- Against Houston (1/1), started at cornerback and registered three tackles and a pass defensed.

COLLEGE:

- In four seasons at Southern Utah, he appeared in 47 total games with 46 starts, including starts in every game during his final three seasons. His career totals included 220 tackles, eight interceptions, 27 passes defensed, one forced fumble, five fumble recoveries and four tackles for loss.
- As a senior (2015), started all 12 games for the Thunderbirds and finished the season with two interceptions (one returned for a touchdown), 12 passes defensed, 54 tackles, 2.5 tackles for loss and one forced fumble.
 Named first-team All-Big Sky Conference at cornerback. Played in the

East-West Shrine Game following the season's conclusion.

- As a junior (2014), appeared in all 12 games and tallied 67 total tackles, two fumble recoveries and nine pass breakups. Named third-team All-Big Sky.
- As a sophomore (2013), started all 13 games at cornerback. Led the team's corners with 62 tackles and tied for second on the team with three interceptions and four passes defensed. Added two fumble recoveries and 1.5 tackles for loss.
- As a redshirt freshman (2012), played in 10 games with nine starts, missing one contest due to injury. Tallied 37 tackles and tied for the team lead with three interceptions. Added two passes defensed and recovered a fumble.
- As a freshman (2011), redshirted.
- Graduated in April 2016 with a degree in exercise science.

PERSONAL:

- Single, splits time between Nashville and Las Vegas, Nev.
- Attended Andre Agassi Prep (Las Vegas, Nev.), where he earned second-team all-state honors as a wide receiver and defensive back. As a senior, he tallied 52 tackles and a team-leading six interceptions on defense. On offense, he produced more than 400 receiving yards and five receiving touchdowns while rushing for 170 yards and another score.
- Follow Sims on Twitter at @LeshaunSims.
- List of favorites: (movie) "Training Day"; (musician or band) J. Cole; (food) spaghetti; (guilty pleasure) Oreo McFlurry; and (athlete as a child) Allen Iverson.
- Born LeShaun V. Sims on Sept. 18, 1993 in Las Vegas, Nev.

										L	e	3H	A	Ul	1	SIN	1S	GAI	ME-	B)	/-G	A	И													
2016 Tenr				T-4.0)-l- A		CI.	V-1-	ODD	TEI	lest 3	v.i. •		.D. E		. V.I.	OT		nnessee '																	
	Орр	VV/L	P/S	Tot S	010 <i>P</i>	ASST	SK	- ras	QBP	IFL	ınt-	ras -	יו ע	יז עי		R - Yds	Spi	Date	Орр	W/L		Tot S	olo A	sst	Sk	- Yds	QBP	TFL	Int - \	rds -	TD	PD	FF F	-R - Y	ds S	pΤ
	Min	L	IA															Sept 10	Oak	L	IA															
Sept 18	@ Det	W	IA															Sept 17	@ Jax	W	р	2	2	0	0.0	0.0	0	0	0	0	0	0	1	0	0	0
	Oak	L	IΑ															Sept 24	Sea	W	S	2	2	0	0.0	0.0	0	0	0	0	0	2	0	0	0	0
	@ Hou	L	р	0	0	0	0.0	0.0	0	0	0	0	0	0	0 (0 0	1	Oct 1	@ Hou	L	р	4	4	0	0.0	0.0	0	0	0	0	0	0	0	0	0	1
Oct 9	@ Mia	W	р	0	0	0	0.0	0.0	0	0	0	0	0	0	0 (0 0	0	Oct 8	@ Mia	L	S	2	1	1	0.0	0.0	0	0	0	0	0	0	0	0	0	1
Oct 16	Cle	W	р	0	0	0	0.0	0.0	0	0	0	0	0	0	0 (0 (0	Oct 16	Ind	W	S	1	1	0	0.0	0.0	0	1	0	0	0	0	0	0	0	2
Oct 23	Ind	L	p	0	0	0	0.0	0.0	0	0	0	0	0	0	0 (0 0	0	Oct 22	@ Cle	W	D	3	3	0	0.0	0.0	0	0	0	0	0	0	0	0	0	1
Oct 27	Jax	W	p	0	0	0	0.0	0.0	0	0	0	0	0	0	0 (0 0	1	Nov 5	Bal	W	D	1	1	0	0.0	0.0	0	0	0	0	0	0	0	0	0	2
Nov 6	@ SD	L	D	0	0	0	0.0	0.0	0	0	0	0	0	0	0 (0 0	1	Nov 12	Cin	W	Ś	2	1	1	0.0	0.0	0	0	0	0	0	0	0	0	0	0
	GB	W	D	2	2	0	0.0	0.0	0	0	0	0	0	0	0 (0	1	Nov 16	@ Pit	1	S	2	2	n	0.0	0.0	0	0	0	n	n	1	0	0	n	0
	@ Ind	i	n	0	0	0	0.0	0.0	0	0	0	0	0	0	0 () ()	0	Nov 26	@ Ind	١٨/	n	1	1	٥	0.0	0.0	٥	0	٥	٥	n	'n	٥	٥	n	٥
	@ Chi	w	n	4	4	0	0.0	0.0	0	0	0	0	0	1	n () ()	0	Dec 3	Hou	۱۸/	P n	2	1	1	0.0	0.0	0	0	1	n	n	1	n	٥	n	0
	Den	W	n n	1	1	n	0.0	0.0	٥	1	٥	٥	٥	2	nr	1 1	٥	Dec 10	@ Ari		P	2	4	2	0.0	0.0	٥	0	٥	٥	٥	٨	0	٥	٥	٥
	@ KC	W	۲	1	0	1	0.0	0.0	0	٨	1	٥	٥	2	n) (1		@ SF	L	h	0	4	2	0.0		0	0	0	0	U	U 4	0	0	0	0
	@ Jax	1	, h	1	4	1	0.0		0	0	0	0	٥	0	u (, 0	4	Dec 17		L	þ	5	э	U	0.0	0.0	, 0	U	U	. U	0.4.7	1	U	U	U	U
		L	0	4	4	0	0.0	0.0	0	0	0	U	0	U	0 () 0	1	Dec 24	LAR					Ρ	aced	on injur	ea reser	ve on	Dec.	22, 2	01/					
	Hou	VV	3	3	3	0	0.0	0.0	0	0	U	U	U	1	0 () ()	U	Dec 31	Jax					_							_	_				
Totals		9-7	13/2	18	17	1	0.0	0.0	0	1	1	0	0	6	0 (0	6	Totals		8-6	13/5	33	28	5	0.0	0.0	0	1	1	0	0	5	1	0	0	7

					Les	SHAU	JN S	SIMS	' NF	L SI	ATI	STIC	S						
REGU	LAR SEASON	l		TAC	KLES						INT	ERCE	PTIO	NS		FUN	/IBLE	S	
Year	Team	GP	GS	Tot	Solo	Asst	Sk	Yds	QBP	TFL	No	Yds	Lg	TD	PD	FF	FR	Yds	SpT
2016	Tennessee	13	2	18	17	1	0.0	0.0	0	1	1	0	0	0	6	0	0	0	6
2017	Tennessee	13	5	33	28	5	0.0	0.0	0	1	1	0	0	0	5	1	0	0	7
NFL T	otals	26	7	51	45	6	0.0	0.0	0	2	2	0	0	0	11	1	0	0	13

Single-Game Highs

Tackles - 6 at Arizona (12/10/17)

Interceptions - 1 (Twice, last vs. Houston 12/3/17)

Passes Defensed - 2 (Three times, last vs. Seattle 9/24/17)

Forced Fumble - 1 at Jacksonville (9/17/17)

Special Teams Tackles - 2 (Twice, last vs. Baltimore (10/16/17)

Additional Career Statistics

Special Teams Fumble Recovery - 2 (1 vs. Jacksonville, 10/27/16; 1 vs. Green Bay 11/13/16)



PRO: The Titans selected Jonnu Smith in the third round (100th overall) of the 2017 NFL Draft. The 6-foot-3-inch, 248-pound tight end participated in every game as a rookie and ranked fifth among rookie tight ends in receptions (18). Smith was a prolific passer catcher in his four seasons at Florida International. Smith concluded his career as FIU's all-time leader for tight ends in receptions and receiving yards and his 18 career receiving touchdowns ranked third in the school's record books. Smith possesses the ability to flash after the catch and has the speed to attack all three levels of the field. He is also known for his strength and willingness to block in the run game.

CAREER HIGHLIGHTS:

- During the 2017 regular season, Smith was one of three rookie tight ends to appear in all 16 games (Gerald Everett and David Njoku) and one of two rookie tight ends with at least 13 starts (O.J. Howard). His 18 receptions, which resulted in 157 yards and two touchdowns, ranked fifth among all rookie tight ends.
- Smith finished his career as Florida International's all-time leader for tight ends in receptions and receiving yards. Smith ended his career ranking fourth on the school's career receptions list and fifth on the program's receiving yardage list. His 18 career receiving touchdowns rank third in school annals.
- As a sophomore (2014), led all college tight ends with 61 receptions, 710 receiving yards and eight touchdown catches.

TITANS TIDBITS:

- Smith credits his mother, Karen, for his successes. Jonnu's father passed away as a result of a tow truck accident when he was four years old and his mother raised all six children by herself. "My mother is my rock. It was tough, but we always got what we needed—not necessarily what we wanted all the time—but what we needed. She was so strong all the time."
 Smith endured a lot of challenges as a youngster in Philadelphia and after
- Smith endured a lot of challenges as a youngster in Philadelphia and after his brother was arrested and one of his friends was killed on the streets, a decison needed to be made. His family didn't have the financial means to just uproot, so for his own safety Jonnu moved in with his mother's sister and brother-in-law, Darla and Mike Kirkland, in Ocala, Fla. He started playing high school football and even though he was far from a touted recruit, he earned a scholarship to Florida International where his play took off.
- Smith's best friend Willie "Quasim" Jefferson tragically died from a gun shot in October 2016. Jonnu gave his son the middle name Quasim in honor of him.

CAREER TRANSACTIONS:

• The Philadelphia, Pa., native was selected by the Titans in the third round (100th overall) of the 2017 NFL Draft.

SEASON RECAPS:

2017 (16/13, 2/1): Played in all 16 games with 13 starts at tight end in his rookie campaign and snared 18 receptions for 157 yards with a pair of touchdowns. Saw action in both postseason contests with one start and grabbed three passes for 19 yards. Led or tied for the team lead in receptions twice (at MIA, vs. JAX). Registered his first career receiving touchdown at Jacksonville (9/17/17). Appeared in his first career NFL game and made his first career start against Oakland (9/10/17).

- Against Oakland (9/10), started at tight end in his NFL debut.
- At Jacksonville (9/17), started at tight end and snared two receptions for 30 yards, including his first career receiving touchdown. Gave the Titans a

30-3 lead with a 32-yard touchdown on a screen pass with 9:57 remaining in the fourth quarter.

- Against Seattle (9/24), started at tight end and caught a 24-yard touchdown pass. Helped block for Titans' ball carriers to collect 195 rushing yards on 35 carries (5.6 avg.). Increased the Titans lead to 23-14 with a 24-yard touchdown catch on a wheel route with 3:50 left to play in the third quarter.
- At Miami (10/8), started at tight end and led the team with five catches for 21 yards.
- Against Jacksonville (12/31), started at tight end and tied for the team lead with three receptions for 12 yards.
- At Kansas City (1/6), started at tight end and grabbed two receptions for 15 yards in his first career postseason game. Converted a critical third down with a 10-yard catch on third-and-two during the Titans' gamewinning touchdown drive in the fourth quarter.
- At New England (1/13), played as a reserve at tight end and notched one catch for four yards before leaving the game late in the third quarter with an injury.

COLLEGE:

- In four seasons at Florida International (2013-16), Smith appeared in 43 career games and tallied 178 receptions for 2,001 yards with 18 touchdowns.
- As a senior (2016), started in 11 games for the Panthers and was a second team, All-Conference USA honoree. Caught 42 passes for 506 yards and four touchdowns. Became the fifth player in Florida International history to register over 2,000 yards receiving during a career (2,001 yards). Finished his career registering at least one reception in every game he played (43-straight second-most in school history).
- As a junior (2015), started eight games for the Panthers and recorded 36 catches for 397 yards and four touchdowns. Finished fourth on the team in receptions, third in receiving yards and second in receiving touchdowns. Missed the final four games of the season due to injury.
- As a sophomore (2014), appeared and started in all 12 games for the Panthers and earned first team All-Conference USA honors. Led Florida International with 710 yards on 61 catches and eight touchdowns. Also led all tight ends nationally in touchdowns, receiving yards and receptions. Set the school record for tight ends in receiving yards, touchdowns and receptions and his eight receiving touchdowns broke the previous school season-best of seven set by T.Y. Hilton (2008, 2011) and Cory McKinney (2002). The 710 receiving yards ranked seventh all-time at FIU for a season and his 61 catches were tied for fourth in a single year.
- As a freshman (2013), started all 12 games as a true freshman and earned All-Conference USA honorable mention honors as well as a spot on the league's All-Freshmen team. Led all Florida International players with 39 receptions for 388 yards and was the only FIU receiver to have a catch in all 12 games. Either led or tied for the team-lead in receptions or receiving yards in eight of 12 games. Was the first true freshman to lead the team in receptions and receiving yards since T.Y. Hilton in 2008.
- · Majored in liberal studies at Florida International.

- Has a son, Jaiyen.
- Attended West Port (Ocala, Fla.) High School and was named to the 2012 Ocala Star Banner All-County first team and the 2012 Florida Athletic Coaches Association All-District 7 Football team.
- As a senior, posted a team leading 34 catches for 517 yards and two touchdowns.

- As a junior, notched nine receptions for 101 yards and two touchdowns.
- Also competed in weightlifting, finishing second in the county in the 219pound weight class.
- List of favorites: (movie) all the "Halloween" Michael Myers' films; (TV show) "Stranger Things"; (musician or band) Meek Mill; (food) chicken and shrimp alfredo; (guilty pleasure) Swedish fish; (sports team as a child) Philadelphia Eagles and (athlete as a child) LeBron James.
- Follow Smith on Twitter at @EasyMoney_87.
- Follow Smith on Instagram at @jonnusmith87.
- Born Jonnu Andre Smith on Aug. 22, 1995 in Philadelphia, Pa.

						JO	UNN	SMI	TH'S	GAM	E-I	BY-G	AN	IE					
2017 Ten	nesse	e Titans			RE	CEIVING				Dec 3		Hou	W	S	0	0	-	0	0
Date		Opp.	W/L	P/S	No	Yds	Avg	Lg	TD	Dec 10	@	Ari	L	S	0	0	-	0	0
Sept 10		Oak	L	S	0	0		0	0	Dec 17	@	SF	L	р	1	5	5.0	5	0
Sept 17	@	Jax	W	S	2	30	15.0	32t	1	Dec 24		LAR	L	Š	1	13	13.0	13	0
Sept 24		Sea	W	S	1	24	24.0	24t	1	Dec 31		Jax	W	S	3	12	4.0	5	0
Oct 1	@	Hou	L	S	0	0	-	0	0	Totals			9-7	16/13	18	157	8.7	32t	2
Oct 8	@	Mia	L	S	5	21	4.2	9	0	Playoffs									
Oct 16		Ind	W	р	1	10	10.0	10	0	Jan 6	@	KC	W	S	2	15	7.5	10	0
Oct 22	@	Cle	W	Ś	2	22	11.0	14	0	Jan 13	@	NE	L	р	1	4	4.0	4	0
Nov 5		Bal	W	S	0	0	-	0	0	Totals			1-1	2/1	3	19	6.3	10	0
Nov 12		Cin	W	S	2	20	10.0	12	0										
Nov 16	@	Pit	L	р	0	0	-	0	0										
Nov 26	@	Ind	W	Ś	0	0	-	0	0										
										I									

				JOI	INU S	MITH'	S NFL	. STATI	STICS					
REGU	LAR SEASON				RECI	EIVING				RUSH	ING			
Year	Team	GP	GS	No	Yds	Avg	Lg	TD	Att	Yds	Avg	Lg	TD	
2017	Tennessee	16	13	18	157	8.7	32t	2	0	0	-	0	0	
NFL T	otals	16	13	18	157	8.7	32t	2	0	0	-	0	0	
PLAY	OFFS				RECI	EIVING				RUSH	ING			
Year	Team	GP	GS	No	Yds	Avg	Lg	TD	Att	Yds	Avg	Lg	TD	
2017	Tennessee	2	1	3	19	6.3	10	0	0	0	-	0	0	
NFL T	otals	2	1	3	19	6.3	10	0	0	0	-	0	0	

Single-Game Highs

Receptions - 5 at Miami (10/8/17)

Receiving Yards - 30 at Jacksonville (9/17/17)

Long Reception - 32t at Jacksonville (9/17/17)

Touchdowns - 1 (Twice, last vs. Seattle 9/24/17)

Playoff Single-Game Highs

Receptions - 2 at Kansas City (1/6/18)

Receiving Yards - 15 at Kansas City (1/6/18)

Long Reception - 10 at Kansas City (1/6/18)

Additional Career Statistics

Misc. Tackles - 1 (2017)



PRO: The Titans added free agent cornerback Tye Smith to the roster during the 2017 offseason to provide competition and flexibility in the secondary. The 6-foot, 195-pounder made the Titans' roster out of training camp in 2017 and set career-highs with 11 tackles, an interception and eight special teams tackles. Smith entered the league as the Seattle Seahawks fifth round pick (170th overall) in the 2015 NFL Draft. He spent the 2016 season on the Seahawks and Washington Redskins practice squads.

CAREER HIGHLIGHTS:

• In 2017, Smith played in a career-high 15 games in his first season with the Titans and posted career-bests with 11 tackles, an interception and eight special teams stops.

TITANS TIDBITS:

- In the spring of 2018, Smith hosted his first "Simple Greatness" youth football clinic at St. Augustine University in his hometown of Raleigh, N.C. Smith says Simple Greatness to him means, "It can't be measured. It means heart, dedication. It's all the intangibles that we as a society overlook because we look so much at things we can measure." Fellow NFL players Todd Gurley II of the Los Angeles Rams and Jamison Crowder and Keith Marshall of the Washington Redskins were special guest coaches.
- Smith enjoys volunteering his free time in the community and he helped raise money for Habitat for Humanity in 2018 with a bowling event and kids field day activity in his hometown of Raleigh, N.C.

CAREER TRANSACTIONS:

- The Raleigh, N.C. native was selected by the Seattle Seahawks in the fifth round (170th overall) of the 2015 NFL Draft.
- Waived by the Seahawks on Sept. 3, 2016.
- Signed by the Seahawks to the team's practice squad on Sept. 8, 2016.
- Waived by the Seahawks on Sept. 20, 2016.
- Signed by the Washington Redskins to the team's practice squad on Sept. 27, 2016.
- Signed by the Titans as a free agent on Jan. 1, 2017.

SEASON RECAPS:

2017 (15/1, 2/2 - Tennessee): Played in 15 games with one start at cornerback and set career-highs with 11 tackles, an interception and eight special teams tackles. Was inactive for one contest. Started his first two career postseason games and tallied eight tackles and two special teams stops. Collected his first career NFL interception at Miami (10/8/17). Made his first career NFL start at cornerback against the Los Angeles Rams (12/24/17). Led or tied for the team lead in special teams tackles twice in 2017 (vs. HOU, at SF).

- Against Oakland (9/10), saw action as a reserve on special teams and limited snaps as an extra cornerback. Posted his first career tackle on defense.
- At Miami (10/8), played as a reserve at cornerback and notched his first career interception. Notched two special teams tackles on coverage units.
 Registered his first career interception when he picked off a Jay Cutler pass that was deflected by Wesley Woodyard in the second quarter.
- Against Houston (12/3), tied for the team lead with two special teams tackles on coverage units.
- At San Francisco (12/17), led the team with two special teams tackles on coverage units.
- Against Los Angeles Rams (12/24), made his first career NFL start at cornerback and notched six tackles. Registered a special teams tackle on

coverage units.

- Against Jacksonville (12/31), saw significant action as a reserve at cornerback and tallied four tackles.
- At Kansas City (1/6), started at cornerback and recorded five tackles in his first career postseason game. Posted a special teams tackle.
- At New England (1/13), started at cornerback and registered three tackles. Notched a special teams tackle on coverage units. Stopped James White for no gain on a rush off left tackle in the final stanza.

2016 (0/0 - Seattle, Washington): Spent time on the Seahawks and Redskins practice squads.

2015 (4/0 - Seattle): Was inactive for most of the season but appeared in four games on special teams and recorded one special teams tackle.

• Against Chicago (9/27), made his NFL debut and posted one special teams tackle.

COLLEGE:

- Appeared in 50 games with 42 starts over his four-year career at Towson. Recorded the fifth-most tackles in program history with 312, five interceptions with one returned for a touchdown, 28 passes defensed, four sacks, five forced fumbles and two fumble recoveries.
- As a senior (2014), started all 12 games at cornerback. Posted 84 tackles,
 2.5 tackles for loss, one interception, six passes defensed, forced one fumble and recovered one fumble. Was first team All-CAA selection and AP FCS All-American as a senior.
- As a junior (2013), appeared in all 16 games and started 15. Recorded 103 tackles, 4.5 for loss, one sack, two interceptions, ranked eighth in the league in passes defensed with 14, forced two fumbles and recovered one fumble. Named second team All-CAA and was a member of the preseason All-CAA team.
- As a sophomore (2012), started all 11 games for the Tigers. Had a teamleading 75 tackles, one interception, forced two fumbles and recovered one fumble. Earned third team All-CAA honors.
- As a freshman (2011), appeared in 11 games and made four starts as a true freshman. Posted 49 tackles, two interceptions for 45 yards, forced one fumble and recovered one fumble.
- Majored on sports management and minored in business at Towson.

- Attended Wakefield (N.C.) High School where he played cornerback, wide receiver and returned kicks. Posted 88 tackles, four interceptions, eight pass breakups and three tackles for loss as a senior. Also caught 16 passes for 307 yards and three touchdowns on offense and tallied 515 yards as a return specialist in 2010.
- Son of Willie and Keyya Frederick.
- Has eight siblings.
- List of favorites: (movie) the "Bourne Series"; (musician or band) Lil Wayne; (athlete) LeBron James; (book) the Bible; (hobbies) reading and playing XBox.
- Follow Smith on Instagram at @TyeSmith.
- Follow Smith on Twitter at @TyeSmithCB.
- Born Tye Smith on May 3, 1993 in Raleigh, N.C.

											1	YE	§	31	Ш	Ш	ľ	S G	AMI	E-B	Y- (GA	M	Ξ													
2015 Sea	ttle Seal	nawks																	2017 Ter	nessee '	Titans	S															
Date	Орр	W/L	P/S	Tot S	olo A	sst	Sk	- Yds	QBP	TFL	Int - \	/ds -	TD I	PD	FF I	-R - \	Yds S	βpT	Date	Opp	W/L	P/S	Tot S	olo A	sst	Sk	- Yds	QBP	TFL	Int -	Yds -	TD I	PD I	FF F	R - Yo	ls Si	τC
Sept 13	@ StL	LD																	Sept 10	Oak	L	р	1	1	0	0.0	0.0	0	0	0	0	0	0	0	0	0	0
Sept 20	@ GB	L	IA																Sept 17	@ Jax	W	IA															
Sept 27	Chi	W	р	0	0	0	0.0	0.0	0	0	0	0	0	0	0	0	0	1	Sept 24	Sea	W	р	0	0	0	0.0	0.0	0	0	0	0	0	0	0	0	0	0
Oct 5	Det	W	p	0	0	0	0.0	0.0	0	0	0	0	0	0	0	0	0	0	Oct 1	@ Hou	L	p	0	0	0	0.0	0.0	0	0	0	0	0	0	0	0	0	0
Oct 11	@ Cin	L	IA																Oct 8	@ Mia	L	p	0	0	0	0.0	0.0	0	0	1	14	0	1	0	0	0	2
Oct 18	Car		IA																Oct 16	Ind	W	p	0	0	0	0.0	0.0	0	0	0	0	0	0	0	0	0	0
Oct 22	@ SF	WD																	Oct 22	@ Cle	W	p	0	0	0	0.0	0.0	0	0	0	0	0	0	0	0	0	0
Nov 1	@ Dal	W																	Nov 5	Bal	W	p	0	0	0	0.0	0.0	0	0	0	0	0	0	0	0	0	1
Nov 15	Ari	L	IA																Nov 12	Cin	W	р	0	0	0	0.0	0.0	0	0	0	0	0	0	0	0	0	0
Nov 22	SF	W																	Nov 16	@ Pit	L	р	0	0	0	0.0	0.0	0	0	0	0	0	0	0	0	0	0
Nov 29	Pit	W																	Nov 26	@ Ind	W	р	0	0	0	0.0	0.0	0	0	0	0	0	0	0	0	0	0
Dec 6	@ Min	W																	Dec 3	Hou	W	р	0	0	0	0.0	0.0	0	0	0	0	0	0	0	0	0	2
Dec 13	@ Bal	W	IA																Dec 10	@ Ari	L	р	0	0	0	0.0	0.0	0	0	0	0	0	0	0	0	0	0
Dec 20	Cle	W	р	0	0	0	0.0	0.0	0	0	0	0	0	0	0	0	0	0	Dec 17	@ SF	L	р	0	0	0	0.0	0.0	0	0	0	0	0	0	0	0	0	2
Dec 27	StL	L	p	0	0	0	0.0	0.0	0	0	0	0	0	0	0	0	0	0	Dec 24	LAR	L	S	6	6	0	0.0	0.0	0	0	0	0	0	0	0	0	0	1
Jan 3	@ Ari		IA																Dec 31	Jax	W	р	4	3	1	0.0	0.0	0	0	0	0	0	0	0	0	0	0
Totals		10-6	4/0	0	0	0	0.0	0.0	0	0	0	0	0	0	0	0	0	1	Totals		9-7	15/1	11	10	1	0.0	0.0	0	0	1	14	0	1	0	0	0	8
																			Playoffs																		
																			Jan 6	@ KC	W	S	5	4	1	0.0	0.0	0	0	0	0	0	0	0	0	0	1
																			Jan 13	@ NE	L	S	3	2	1	0.0	0.0	0	0	0	0	0	0	0	0	0	1
																			Totals		1-1	2/2	8	6	2	0.0	0.0	0	0	0	0	0	0	0	0	0	2
																			I																		

					T'	YE SI	MITI	H'S I	NFL	STAT	rist	ics							
REGU	LAR SEASON			TAC	KLES						INT	ERCE	PTIOI	NS		FUN	/BLE	S	
Year	Team	GP	GS	Tot	Solo	Asst	Sk	Yds	QBP	TFL	No	Yds	Lg	TD	PD	FF	FR	Yds	SpT
2015	Seattle	4	0	0	0	0	0.0	0.0	0	0	0	0	0	0	0	0	0	0	1
2016	Seattle/Wash	n 0	0			F	ractic	e Squ	ad										
2017	Tennessee	15	1	11	10	1	0.0	0.0	0	0	1	14	14	0	1	0	0	0	8
NFL T	otals	19	1	11	10	1	0.0	0.0	0	0	1	14	14	0	1	0	0	0	9
PLAY	OFFS			TAC	KLES						INT	ERCE	PTIOI	NS		FUN	/BLE	S	
Year	Team	GP	GS	Tot	Solo	Asst	Sk	Yds	QBP	TFL	No	Yds	Lg	TD	PD	FF	FR	Yds	SpT
2017	Tennessee	2	2	8	6	2	0.0	0.0	0	0	0	0	0	0	0	0	0	0	2
NFL T	otals	2	2	8	6	2	0.0	0.0	0	0	0	0	0	0	0	0	0	0	2
Single Tackle	-Game Highs								<u>Play</u>	off Si	ngle-	Game	Highs	<u> </u>					



PRO: Quinton Spain was one of two rookie free agents to make the Titans' 53-man roster out of training camp in 2015. After playing sparingly at the beginning of his rookie campaign, he started the final six games at left guard and became a full-time contributor in 2016-17 with 27 starts at left guard. The 6-foot-4-inch, 330-pounder has the versatility to play both guard and tackle on the pro level. The Petersburg, Va., native was a two-time All-Big 12 selection during his tenure at West Virginia University.

CAREER HIGHLIGHTS:

- In 2017, Spain started a career-high 14 games and started his first two career postseason contests.
- In 2016, he made 13 starts at left guard and appeared in a career-high 14 games while blocking for the NFL's third-ranked rushing attack.
- Spain started the final six games of his 2015 rookie season at left guard.
- Spain recorded his first NFL start 11 games into his rookie season on Nov. 29, 2015 against the Oakland Raiders.
- He made his professional debut against Buffalo on Oct. 11, 2015.

TITANS TIDBITS:

 Spain has hosted a Football Skills Camp the last three years in his hometown of Petersburg, Va. During his camp on July 1, 2017, Petersburg Mayor Sam Parham gave Spain a proclamation and officially declared it Quinton Spain Day.

CAREER TRANSACTIONS:

 The Petersburg, Va., native was signed by the Titans as an undrafted free agent on May 11, 2015.

SEASON RECAPS:

2017 (14/14, 2/2): Started 14 games and both postseason contests at left guard. Was inactive for two regular season games.

- Against Oakland (9/10), started at left guard and was a part of an offensive line that helped produce 350 total yards and allow just one sack on 41 pass attempts.
- At Jacksonville (9/17), started at left guard and opened holes for a rushing attack that amassed 179 yards on 36 carries (5.0 avg.). Member of a unit that allowed just one sack on 27 pass attempts.
- Against Seattle (9/24), started at left guard and helped block for Titans' ball carriers to collect 195 rushing yards on 35 carries (5.6 avg.). Member of an offensive front that did not allow a sack on 32 pass attempts.
- Against Indianapolis (10/16), started at left guard and was a member of an offensive front that helped produce 473 total yards and allow just one sack for one yard on 32 pass attempts.
- At Indianapolis (11/26), started at left guard and was a part of an offensive front that did not allow a sack on 25 pass attempts.
- Against Houston (12/3), started at left guard and helped open holes for Titans' ball carriers to gain 198 yards on 25 carries with two scores on the ground.
- At San Francisco (12/17), started at left guard and was a part of an offensive front that allowed just one sack on 33 pass attempts.
- Against Los Angeles Rams (12/24), started at left guard and was a member of an offensive line that allowed just one sack on 39 pass attempts.
- At Kansas City (1/6), started at left guard in his first career postseason game and helped open holes for Titans' ball carriers to gain 202 rushing yards on 31 carries (6.5 avg.).

2016 (14/13): Played in a career-high 14 games with 13 starts at left guard and was a part of an offensive front that blocked for the NFL's third-ranked

rushing attack which averaged 136.7 rush yards per game. Was inactive for two contests (vs. JAX, at SD).

- At Detroit (9/18), started at left guard and blocked for an offense that amassed 363 total yards in a 16-15 comeback win.
- Against Oakland (9/25), started at left guard and was a part of an offensive line that helped produce 393 total yards and allow just one sack on 33 pass attempts.
- At Miami (10/9), started at left guard and was a member of an offensive front that opened holes for Titans' rushers to gain 235 yards on the ground and did not allow a sack on 29 pass attempts.
- Against Cleveland (10/16), started at left guard and blocked for an offense that compiled a season-high 407 total yards, including 137 rushing yards.
- Against Indianapolis (10/23), started at left guard before leaving the game early in the second quarter with an injury.
- Against Green Bay (11/13), saw limited action as a reserve tackle.
- At Chicago (11/27), started at left guard and was a member of an offensive front that did not allow a sack on 23 pass attempts. Blocked for Titans' ball carriers to gain 149 yards on the ground.
- Against Denver (12/11), started at left guard and was a part of an offensive line that opened holes for Titans' rushers to amass 180 rushing yards on 42 carries in a 13-10 victory over the Broncos.
- At Kansas City (12/18), started at left guard and helped pave the way for Titans' ball carriers to gain 148 yards on the ground. Member of an offensive front that allowed just one sack for zero yards on 33 pass attempts.

2015 (7/6): Played in seven games with six starts at left guard as a rookie. Was inactive for eight games and did not play in another contest. Made his first career NFL start at Oakland (11/29/15). Made his NFL debut as a reserve against Buffalo (10/11/15).

- Against Buffalo (10/11), played in his first career NFL game as a reserve at left guard when Taylor Lewan left the game briefly with an injury.
- Against Oakland (11/29), made his first career NFL start at left guard.
- Against Jacksonville (12/6), started at left guard and helped block for a Titans' offense that amassed 467 total yards.
- Against Houston (12/27), started at left guard. Moved to right tackle for one snap when Byron Bell left the game with an injury.

COLLEGE:

- Played in 50 career games with 38 starts at West Virginia and was a twotime All-Big 12 team honoree.
- As a senior (2014), started 12 games at left guard and was named All-Big 12 first team by ESPN.com, All-Big 12 second team by Associated Press and All-Big 12 honorable mention by the coaches. Was used on 1,084 plays, including 1,009 offensive plays. Helped pave the way for the offense to average 499.8 yards per game of total offense, 33.5 points per game, 182.8 rushing yards and 317.0 passing yards.
- As a junior (2013), named All-Big 12 Conference third team by Phil Steele and All-Big 12 Conference honorable mention by the coaches. Started all 12 games, the first four at left tackle and the final eight contests at left guard. Was used on 791 offensive plays, the second most on the offense.
- As a sophomore (2012), started all 13 games at left tackle. Also saw action at guard. Saw action in 967 of 998 offensive plays in 2012 and finished year No. 2 on the line with 57.5 knockdowns.
- As a redshirt freshman (2011), added depth at both tackle positions.
 Played in 13 games with one start and saw action on 266 plays. Only allowed one sack the entire season. Saw action in 30 or more plays in four games.
- As a freshman (2010), redshirted.

PERSONAL:

- Has a son, Kingston Lamar Spain.
- Attended Petersburg (Va.) High School and played in the U.S. Army All-American game.
- As a senior, scored four touchdowns as a fullback on goal line packages.
 Collected 103 tackles as a defensive tackle and forced seven fumbles and recovered five fumbles. Also recorded 23 tackles for loss, five sacks and had seven games with 10 or more tackles.
- Follow Spain on Twitter at @quinton_spain.
- Follow Spain on Instagram at @mr.undrafted.
- Born Quinton Lamar Spain on Aug. 7, 1991 in Petersburg, Va.

QUINTON SPAIN'S NFL STATISTICS

REGU	LAR SEASON			
Year	Team	GP	GS	
2015	Tennessee	7	6	
2016	Tennessee	14	13	
2017	Tennessee	14	14	
NFL T	otals	35	33	

PLAYOFFS

Year	Team	GP	GS	
2017	Tennessee	2	2	
NFL T	otals	2	2	_

Starts Breakdown:

2015 - LG 6; 2016 - LG 13; 2017 - LG 14 (Playoffs - LG 2)

Additional Statistics

Misc. Tackles - 1 (2015), 1 (2017)



PRO: The Titans signed Luke Stocker in December 2017 to add competition and depth to the tight end position. The 6-foot-5-inch, 253-pounder is a physical presence known for his blocking in the run game. The University of Tennessee product was selected by the Tampa Bay Buccaneers in the fourth round of the 2011 NFL Draft. Stocker appeared in 80 games with 56 starts in his seven seasons with the Buccaneers (2011-17) and recorded 52 receptions for 400 yards and three touchdowns.

CAREER HIGHLIGHTS:

• In 2012, Stocker saw action in all 16 games for the only time of his career and posted career-highs with 16 receptions and 165 receiving yards.

TITANS TIDBITS:

- Stocker played in the 2010 Music City Bowl and in the process set a Tennessee record for position players by competing in all 52 games of his collegiate career.
- He is an avid bass fisherman and has participated in several small, local fishing tournaments. His goal is to be on the professional circuit after his NFL playing career is finished.

CAREER TRANSACTIONS:

- The Berea, Ky., native was originally selected by the Tampa Bay Buccaneers in the fourth round (104th overall) of the 2011 NFL Draft.
- Released by the Buccaneers on Nov. 28, 2017.
- Signed by the Titans as a free agent on Dec. 4, 2017.

SEASON RECAPS:

2017 (9/4 - Tampa Bay; 3/2, 2/0 - Tennessee): Played in nine games with four starts as a member of the Buccaneers and registered three catches for 18 yards. Released by Tampa Bay on Nov. 28, 2017. Signed by the Titans on Dec. 4, 2017. Saw action in three games with two starts at tight end and grabbed one reception for 12 yards. Posted a special teams tackle. Was inactive for one game. Played as a reserve in his first two career postseason contests.

- At New Orleans (11/5), caught two passes for 13 yards, with an eightyard touchdown catch as a member of the Buccaneers.
- At Arizona (12/10), was inactive in his first week with the Titans.
- At San Francisco (12/17), played as a reserve at tight end in his first game in a Titans uniform.
- Against Los Angeles Rams (12/24), started at tight end.
- Against Jacksonville (12/31), started at tight end and caught one pass for 12 yards. Notched a special teams tackle on coverage units.
- At Kansas City (1/6), played as a reserve at tight end and helped the team amass 202 rushing yards on 31 carries (6.5 avg.) in his first career postseason game.
- At New England (1/13), saw action as a reserve at tight end and on special teams.

2016 (12/10 - Tampa Bay): Played in 12 games with 10 starts and collected five receptions for 23 yards. Was inactive for four games.

- At San Francisco (10/23), started at tight end and assisted an offense totaling 513 total yards, tied for the fourth-most in a single game in team history, including 249 rushing yards, the fourth-most in a single game in franchise history.
- Against Oakland (10/30), caught two passes for eight yards.
- Against Chicago (11/13), caught one pass for 11 yards.

2015 (14/13 - Tampa Bay): Saw action in 14 games with 13 starts and notched nine receptions for 61 yards with a touchdown. Was inactive for

two games.

- At Washington (10/25), started at tight end and tied a career-high with three receptions for 22 yards.
- At St. Louis (12/17), caught three passes for 29 yards and one touchdown. Recovered a key fumble near the goal line, keeping the Buccaneers offense on the field and proceeded to catch the three-yard scoring reception on the next play.

2014 (13/7 - Tampa Bay): Appeared in 13 games with seven starts and amassed seven receptions for 41 yards. Was inactive for three games.

- At Atlanta (9/18), finished with two catches for 15 yards.
- At Detroit (12/7), finished with one reception for four yards, two miscellaneous tackles and one forced fumble, which was recovered by Tampa Bay and led to a Buccaneers touchdown.
- Against Green Bay (12/21), started at tight end and tallied two receptions for eight yards.

2013 (2/2 - Tampa Bay): Started the first two games of the season. Was inactive for one contest before being placed on injured reserve on Sept. 23.

2012 (16/11 - Tampa Bay): Appeared in all 16 games with 11 starts and posted career-highs with 16 receptions and 165 yards with one touchdown.

- At Dallas (9/23), recorded his first NFL touchdown on a one-yard pass from Josh Freeman.
- Against New Orleans (10/21), notched a career-long 33-yard reception.
- At New Orleans (12/16), tallied three receptions for 23 yards.
- At Atlanta (12/30), posted three receptions for a career-high 50 yards.

2011 (14/9 - Tampa Bay): Played in 14 games with nine starts for the Buccaneers and posted 12 receptions for 92 yards. Was inactive for two games.

- At Minnesota (9/18), recorded his first career NFL reception for 17 yards.
- Against Atlanta (9/25), caught two passes for 33 yards.
- At Carolina (12/24), registered three catches for 14 yards.

COLLEGE:

- Started in 38 of 52 games played, including his last 38 games during his Tennessee career (2007-10) and recorded 85 receptions for 956 yards and eight touchdowns.
- Named team captain as a senior and finished the season by collecting 39 receptions for 417 yards to rank third on team in both categories, while adding two touchdowns.
- One of 10 players to start every 2010 game for Tennessee and only Volunteer with reception in every game, including 11 contests with multiple catches
- Named 2010 Mackey Award Semifinalist (nation's top tight end), All-SEC second-team by Phil Steele and was selected to the 2011 Senior Bowl.
- As a junior, recorded 29 catches for 389 yards and finished second on the team with five touchdowns.
- Shared Tennessee's 2010 Fourth Quarter Award presented to players who compete with intangible values that provide foundation of UT Football Program: attitude, discipline, toughness, effort and team.
- Graduated with a degree in sport management and had begun work on second degree in recreation and leisure studies.

- He and his wife, Daine, have three children: son Liam and daughters Collins and Laurel.
- Attended Madison Southern High School (Berea, Ky.), where he was an

honor student and three-year starter for head coach Doug Carter.

- Named two-time All-Conference and Class 3A All-District VII, 2006 Class of the Commonwealth and 2005 All-State. Played in Kentucky-Tennessee All-Star Game.
- As a senior, caught 36 passes for 560 yards and five touchdowns on offense and also made 48 tackles on defensive line, including 21 tackles for loss and 14 sacks.
- Also a standout basketball player, averaging 17 points as junior forward, making All-District and All-Region.
- Was named Academic All-State in football and basketball.
- Follow Stocker on Twitter and Instagram at @LukeStocker88.
- Born Lucas Aaron Stocker on July 17, 1988 in Berea, Ky.

LUKE STOCKER'S GAME-BY-GAME																			
2011 Tampa Bay Buccaneers RECEIVING						2014 Tampa Bay Buccaneers RECEIVING													
Date	ipa D	Opp.	W/L	P/S	No	Yds	Avg	Lg	TD	Date	ipa De	Opp.	W/L	P/S	No	Yds	Avg	Lg	TD
Sept 11		Det	L	S	0	0	7119	_ _ 9	0	Sept 7		Car	L	р	1	8	8.0	- 9	0
Sept 18	@	Min	W	S	1	17	17.0	17	0	Sept 14		StL	Ĺ	S	0	0	-	0	0
Sept 25	Ŭ	Atl	W	S	2	33	16.5	24	0	Sept 21	@	Atl	L	S	2	15	7.5	11	0
Oct 3		Ind	W	Š	2	9	4.5	5	0	Sept 28	@	Pit	W	р	0	0	-	0	0
Oct 9	@	SF	L	IA	=	•			•	Oct 5	@	NO	Ĺ	р	0	0		0	0
Oct 16	Ŭ	NO	W	IA						Oct 19	_	Bal	L	р	0	0		0	0
Oct 23		Chi	Ľ	р	2	14	7.0	10	0	Oct 27		Min	Ĺ	S	0	0	-	0	0
Nov 6	@	NO	L	Ś	0	0	-	0	0	Nov 2	@	Cle	L	р	0	0	-	0	0
Nov 13	_	Hou	L	S	0	0	-	0	0	Nov 9		Atl	L	ΙÀ					
Nov 20	@	GB	L	р	1	1	1.0	1	0	Nov 16	@	Was	W	IA					
Nov 27	@	Ten	L	p	0	0	-	0	0	Nov 23	@	Chi	L	р	1	6	6.0	6	0
Dec 4		Car	L	p	0	0	-	0	0	Nov 27		Cin	L	ΙÀ					
Dec 11	@	Jax	L	Š	0	0	-	0	0	Dec 7	@	Det	L	S	1	4	4.0	4	0
Dec 17		Dal	L	S	1	4	4.0	4	0	Dec 14	@	Car	L	S	0	0	-	0	0
Dec 24	@	Car	L	S	3	14	4.7	9	0	Dec 21		GB	L	S	2	8	4.0	8	0
Jan 1	@	Atl	L	р	0	0	-	0	0	Dec 28		NO	L	S	0	0	-	0	0
Totals			4-12	14/9	12	92	7.7	24	0	Totals			2-14	13/7	7	41	5.9	11	0
2012 Tam	ра В		aneers		RE	CEIVING				2015 Tampa Bay Buccaneers RECEIVING									
Date		Орр.	W/L	P/S	No	Yds	Avg	Lg	TD	Date		Орр.	W/L	P/S	No	Yds	Avg	Lg	TD
Sept 9		Car	W	S	0	0	-	0	0	Sept 13		Ten	L	S	0	0	-	0	0
Sept 16	@	NYG	L	S	0	0	-	0	0	Sept 20	@	NO	W	S	0	0	-	0	0
Sept 23	@	Dal	L	р	1	1	1.0	1t	1	Sept 27	@	Hou	L	р	0	0	-	0	0
Sept 30		Was	L	S	1	5	5.0	5	0	Oct 4		Car	L	IA					
Oct 14		KC	W	p	0	0	-	0	0	Oct 11		Jax	W	IA					
Oct 21		NO	L	p	1	33	33.0	33	0	Oct 25	@	Was	L	S	3	22	7.3	11	0
Oct 25	@	Min	W	S	0	0	-	0	0	Nov 1	@	Atl	W	S	0	0	-	0	0
Nov 4	@	Oak	W	p	1	2	2.0	2	0	Nov 8		NYG	L	S	0	0	-	0	0
Nov 11		SD	W	p	1	11	11.0	11	0	Nov 15		Dal	W	S	0	0	-	0	0
Nov 18	@	Car	W	S	0	0	-	0	0	Nov 22	@	Phi	W	S	0	0	-	0	0
Nov 25	_	Atl	L	S	1	5	5.0	5	0	Nov 29	@	Ind	L	S	0	0	-	0	0
Dec 2	@	Den	L	S	2	19	9.5	11	0	Dec 6		Atl	W	S	1	4	4.0	4	0
Dec 9		Phi	L	S	0	0		0	0	Dec 13	_	NO	L	S	0	0		0	0
Dec 16	@	NO	L	S	3	23	7.7	15	0	Dec 17	@	StL	L	S	3	25	8.3	14	1
Dec 23	_	StL	L	S	2	16	8.0	10	0	Dec 27	_	Chi	L	S	1	7	7.0	7	0
Dec 30	@	Atl	W	S	3	50	16.7	26	0	Jan 3	@	Car	L	S	1	3	3.0	3	0
Totals			7-9	16/11	16	165	10.3	33	1	Totals			6-10	14/13	9	61	6.8	14	1
2042 To	2013 Tampa Bay Buccaneers RECEIVING																		
	іра Б	•		D/C			Aum	l m	TD										
Date Sont 9	@	Opp. NYJ	W/L	P/S	No	Yds 0	Avg	Lg 0	TD 0										
Sept 8	w	NYJ NO	L	S S	0	0	-	0	0										
Sept 15	@	NE NE	L	S IA	U	U	-	U	U										
Sept 22 Sept 29	w	NE Ari	L		ced on injured	racarua an C	Cant 22 20	17											
Totals		AII	0-4	2/2	0 00 injured	0	0.0	0	0										
IUIAIS			U-4	212	U	U	0.0	U	U	I									

						LUK	(E ST	OCK	(ER'S	S GAN	ΙE	-BY-	GAI	ME					
2016 Tam	pa B	ay Bucca	neers		RE	CEIVING				2017 Tam	ра В	ay Bucca	neers/Te	ennessee 1	itans RE0	CEIVING			
Date		Орр.	W/L	P/S	No	Yds	Avg	Lg	TD	Date		Орр.	W/L	P/S	No	Yds	Avg	Lg	TD
Sept 11	@	Atl	W	S	0	0	-	0	0	Sept 17		Chi	W	S	0	0	-	0	0
Sept 18	@	Ari	L	S	0	0	-	0	0	Sept 24	@	Min	L	р	0	0	-	0	0
Sept 25		LAR	L	IA						Oct 1		NYG	W	S	0	0	-	0	0
Oct 2		Den	L	IA						Oct 5		NE	L	р	0	0	-	0	0
Oct 10	@	Car	W	IA						Oct 15	@	Ari	L	р	1	5	5.0	5	0
Oct 23	@	SF	W	S	0	0	-	0	0	Oct 22	@	Buf	L	р	0	0	-	0	0
Oct 30		Oak	L	S	2	8	4.0	10	0	Oct 29		Car	L	р	0	0	-	0	0
Nov 3		Atl	L	S	0	0	-	0	0	Nov 5	@	NO	L	S	2	13	6.5	8t	1
Nov 13		Chi	W	S	1	11	11.0	11	0	Nov 12		NYJ	W	S	0	0	-	0	0
Nov 20	@	KC	W	S	0	0	-	0	0	Nov 19	@	Mia	W	IA					
Nov 27		Sea	W	S	1	3	3.0	3	0	Nov 26	@	Atl	L	IA					
Dec 4	@	SD	W	S	0	0	-	0	0					Rele	ased by the E	Buccaneers o	n Nov. 28, 2	2017	
Dec 11		NO	W	IA						Dec 10	@	Ari	L	IA					
Dec 18	@	Dal	L	S	0	0	-	0	0	Dec 17	@	SF	L	р	0	0	-	0	0
Dec 24	@	NO	L	S	0	0	-	0	0	Dec 24		LAR	L	S	0	0	-	0	0
Jan 1		Car	W	S	1	1	1.0	1	0	Dec 31		Jax	W	S	1	12	12.0	12	0
Totals			9-7	12/10	5	23	4.6	11	0	Totals			4-9	12/6	4	30	7.5	12	1
										Playoffs									
										Jan 6	@	KC	W	р	0	0	-	0	0
										Jan 13	@	NE	L	p	0	0	-	0	0
										Totals			1-1	2/0	0	0	0.0	0	0
										I .									

				LUK	E STO	CKER	'S NF	L STAT	ISTICS	;				
REGU	LAR SEASON				RECI	EIVING				RUSH	ING			
Year	Team	GP	GS	No	Yds	Avg	Lg	TD	Att	Yds	Avg	Lg	TD	
2011	Tampa Bay	14	9	12	92	7.7	24	0	0	0	-	0	0	
2012	Tampa Bay	16	11	16	165	10.3	33	1	0	0	-	0	0	
2013	Tampa Bay	2	2	0	0	-	0	0	0	0	-	0	0	
2014	Tampa Bay	13	7	7	41	5.9	11	0	0	0	-	0	0	
2015	Tampa Bay	14	13	9	61	6.8	14	1	0	0	-	0	0	
2016	Tampa Bay	12	10	5	23	4.6	11	0	0	0	-	0	0	
2017	TB/Tenn.	12	6	4	30	7.5	12	1	0	0	-	0	0	
NFL T	otals	83	58	53	412	7.8	33	3	0	0	-	0	0	
PLAY	OFFS				RECI	EIVING				RUSH	ING			
<u>Year</u>	Team	GP	GS	No	Yds	Avg	Lg	TD	Att	Yds	Avg	Lg	TD	
2017	Tennessee	2	0	0	0	-	0	0	0	0	-	0	0	
NFL T	otals	2	0	0	0	-	0	0	0	0	-	0	0	

Single-Game Highs

Receptions - 3 (Four times, last at St. Louis 12/17/15)

Receiving Yards - 50 at Atlanta (12/30/12)

Long Reception - 33 vs. New Orleans (10/21/12)

Touchdowns - 1 (Three times, last at New Orleans 11/5/17)

Additional Statistics

Special Teams Tackles - 1 (2011), 1 (2014), 1 (2017)

Tackles - 1 (2011), 1 (2012), 3 (2014), 1 (2015), 1 (2017) Special Teams Forced Fumble - 1 (2014)

Fumble Recoveries - 1 (2015)





PRO: The Titans signed Xavier Su'a-Filo during the 2018 free agency period to bring starting experience and competition to the interior of the offensive line. The 6-foot-4-inch, 310-pounder was originally selected by the Houston Texans in the second round of the 2014 NFL Draft. The UCLA product started 43 total contests, all at guard, in his first four seasons with the Texans.

CAREER HIGHLIGHTS:

• In his last two seasons in Houston (2016-17), Su'a-Filo appeared in all 34 games with 33 starts at left guard, including the postseason.

TITANS TIDBITS:

- Su'a-Filo is fluent in Spanish. He learned the language on his two-year church mission trips to Alabama and Florida.
- Su'a-Filo was a high school teammate of current Baltimore Ravens defensive end Bronson Kaufusi and former NFL defensive tackle Stephen Paea.

CAREER TRANSACTIONS:

- A native of Pleasant Grove, Utah, Su'a-Filo was originally selected by the Houston Texans with the first pick in the second round (33rd overall) of the 2014 NFL Draft.
- Signed by the Titans as an unrestricted free agent on April 3, 2018.

SEASON RECAPS:

2017 (16/16 - Houston): Started all 16 games at left guard and helped blocked for an offensive unit that averaged 115.1 rushing yards per game.
Against Tennessee (10/1), opened holes for Lamar Miller to gain 75 yards on 19 carries with a touchdown.

2016 (16/15, 2/2 - Houston): Played in all 16 games with 15 starts at left guard. Started both postseason contests at left guard.

- Against Indianapolis (10/16), started at left guard and helped open holes for Lamar Miller to rush for 149 yards on 24 carries with a touchdown.
- At Oakland (11/21), started at left guard and blocked for Lamar Miller to gain 107 rushing yards on 21 carries with a touchdown.
- At Indianapolis (12/11), came off the bench to fill in at left guard in Week
 14.
- Against Oakland (1/7), started and split time at left guard in the AFC Wild Card round.

2015 (11/9, 1/1 - Houston): Played in 11 games with nine starts at left guard. Was inactive for four games and did not play in another contest. Started the lone postseason contest at left guard.

- At Miami (10/25), made his first start of the season at left guard.
- Against Kansas City (1/9), started at left guard in the AFC Wild Card matchup with the Chiefs.

2014 (13/1 - Houston): Saw action in 13 games with one start at right guard. Was inactive for the final three games of the season.

- Against Washington (9/7), made his NFL debut in a reserve role.
- Against Indianapolis (10/9), made his first career start at right guard vs. Indianapolis (10/9) in Week 6.
- Against Tennessee (11/30), saw extended playing time at left guard.

COLLEGE:

 Played three seasons (2009, 2012-13) at the UCLA. Started all 40 games that he suited up for with the Bruins, playing 21 contests at left guard and 19 at left tackle. Served on a Mormon mission during the 2010 and 2011 seasons.

- As a junior (2013), started all 13 games seven games at left guard and six games at left tackle. Was named second-team All-American and firstteam All-Pac-12.
- As a sophomore (2012), started all 14 games at left guard. Also saw some action at left tackle during the year. Helped pave the way for running back Johnathan Franklin who set new school records for most career rushing yardage and most single-season rushing yardage. Named first-team All-Pac-12 pick by coaches, Phil Steele and collegefootballnews.com.
- Returned to UCLA for the 2012 season after serving a two-year Mormon mission. Re-enrolled in school for the 2012 Winter Quarter.
- As a freshman (2009), started all 13 games at left tackle which were the most starts by a Bruin true freshman at any non-kicking position. Became the first Bruin true freshman to start a season-opener on the offensive side of the ball. Earned Honorable Mention All-Pac-10 honors and named second-team Freshman All-American by Phil Steele. Was the co-winner of UCLA's John Boncheff, Jr. Memorial team award for Rookie of the Year.
- · Majored in history with a minor in Spanish at UCLA.

PERSONAL:

- Attended Timpview (Provo, Utah) High School and started on the offensive line since his sophomore season.
- Earned Class 4A first-team All-State honors as a junior and senior.
- Helped to lead his high school team to the state championships in 2006, 2007 and 2008 and a state-record 36 consecutive wins.
- Selected to play in the Under Armour All-America game.
- In 2008, was named Utah State 4A Offensive Player of the Year.
- Has two sisters, Hayley and Natasha, and a brother, Wilson.
- Follow Su'a-Filo on Twitter at @bigxmanee.
- Born Xavier Filoitumua Su'a-Filo on Jan. 1, 1991, in American Fork, Utah.

XAVIER SU'A-FILO'S NFL STATISTICS

REGUI	14004
REGIN	- A S () N

Year	Team	GP	GS	
2014	Houston	13	1	
2015	Houston	11	9	
2016	Houston	16	15	
2017	Houston	16	16	
NFL T	otals	56	41	

PLAYOFFS

Year	Team	GP	GS	
2015	Houston	1	1	
2016	Houston	2	2	
NFL T	otals	3	3	

Starts Breakdown:

2014 - RG 1; 2015 - LG 9 (Playoffs - LG 1); 2016 - LG 15 (Playoffs - LG 2); 2017 - LG 16

Additional Career Statistics

Tackles - 1 (2016)

Additional Career Playoff Statistics

Tackles - 1 (2016)



PRO: A powerful right-footed kicker in his 10th NFL campaign, Ryan Succop joined the Titans prior to the start of the 2014 regular season. Succop arrived in Tennessee after five seasons with the Kansas City Chiefs, where he posted four 100-plus point seasons and connected on 81 percent of his field goal attempts. In his first four seasons (2014-17) with the Titans, the University of South Carolina product made good on 86.5 percent of his field goals. The 6-foot-2-inch, 218-pounder set an NFL record by connecting on 56 consecutive successful field goals from inside 50 yards from 2014-17. His 91.7 percent success rate in 2016 qualified as the third-highest in Titans franchise history.

CAREER HIGHLIGHTS:

- Set an NFL record by connecting on 56 consecutive successful field goals from inside 50 yards (2014-17).
- In 2017, Succop posted career-highs with 136 points and 35 field goals. He was named AFC Special Teams Player of the Month for September after leading the NFL with 38 points and 10 field goals.
- In 2016, Succop's 91.7 percent field goal rate (22 of 24) was the best single-season performance of his career and the third-best percentage in franchise history (92.3 by Rob Bironas in 2010 and 92.3 by Al Del Greco in 1998). Succop's percentage ranked third in the NFL in 2016 behind only Justin Tucker (97.4) and Matt Bryant (91.9).
- At Kansas City on Dec. 18, 2016, he became the first kicker in NFL history to defeat his former team by converting a game-winning, comefrom-behind field goal of 50 or more yards (53) as time expired. It tied for the second-longest game-winning field goal in franchise history.
- In 2015, Succop set a then-career-best by connecting on 87.5 percent of his kicks (14 of 16 field goals) and recording 43 touchbacks, the secondmost of his career.
- In 2014, Succop played in all 16 games in his first season with the Titans and connected on a then career-high 86.4 percent of his field goals. He converted 19 of 22 field goals and all 27 extra point attempts for 84 points.
- Succop has appeared in two postseason contests, making all three field goals attempted and all six extra points for 15 points.
- In 2013, posted 118 points, setting a new single-season career-high for points, passing his old mark of 104 set in his rookie season in 2009.
- Set a Chiefs franchise record for most points in a postseason game, accounting for 14 points in the Chiefs 2013 AFC Wild Card Game at Indianapolis (1/4/14).
- In 2009, Succop converted 86.2 percent of his field goals (25 of 29), tying as the highest make percentage by a rookie since the AFL-NFL merger (min. 20 attempts). He also led all NFL rookies with 104 points.
- Succop was named All-Rookie from Pro Football Weekly/PFWA and was voted the Chiefs' 2009 Mack Lee Hill Award winner by his peers for his rookie success.
- Succop set a career high and a Chiefs franchise single-game record by converting all six field goals he attempted at New Orleans (9/23/12).

TITANS TIDBITS:

- Succop was given the title "Mr. Irrelevant" after being selected with the final pick (256th overall) of the 2009 NFL Draft.
- Succop is an avid golfer that sports a +2.2 handicap. He has played prestigious golf courses like Pine Valley, Silverleaf and Pinehurst.
- Succop caddied for his friend, Wesley Bryan, at the 2016 Nashville Golf Open, a Web.com event at Nashville Golf & Athletic Club. Succop and Bryan went to school together at the University of South Carolina,
- Succop registered 104 career goals and was a four-time all-conference

and two-time all-state soccer selection at Hickory (N.C.) High School.

 Succop handled both the kicking and punting duties during his sophomore and junior seasons at South Carolina.

CAREER TRANSACTIONS:

- The Hickory, N.C., native was originally selected by the Kansas City Chiefs in the seventh round (256th overall) of the 2009 NFL Draft.
- Released by the Chiefs on Aug. 30, 2014.
- Signed by the Titans as a free agent on Sept. 2, 2014.

SEASON RECAPS:

2017 (16/0, 2/0 - Tennessee): Saw action in all 16 games and collected a career-high 136 points and a career-best 35 field goals. The 136 points tied for the most in franchise history. The 35 field goals is the second-highest number of field goals in franchise history in a single season. Named AFC Special Teams Player of the Month for September after leading the NFL with 38 points and 10 field goals. Named AFC Special Teams Player of the Week after connecting on all five field goals (48, 32, 40, 48, 23) and all three extra point chances against Indianapolis (10/16/17). Has made seven career game-winning field goals, including one in 2017 (at CLE). Set the NFL record with his 47th consecutive field goal make under 50 yards against Indianapolis (10/16/17). Made 56 consecutive successful field goals from inside 50 yards (2014-17), which is an NFL record. Passed former Titans running back Chris Johnson (350 career points) for eighth place on the franchise scoring list at Indianapolis (11/26/17). Tied for the team lead in special teams tackles once in 2017 (vs. OAK).

- Against Oakland (9/10), made three of four field goals (23, 26, 52) with a 52-yard miss. Connected on his lone extra point try. Tied for the team lead with a special teams tackle, his first tackle since 2013. Evened the score at 10-10 with a 23-yard field goal with 43 seconds left to play in the first half. Cut the Raiders' lead to 16-13 with a 26-yard field goal on the final play of the third quarter. Made good on a 52-yard field goal to cut the Raiders' lead to 23-16 with 4:49 left to play in the game. The kick extended his streak to 19 successful field goals of any distance before missing another attempt from 52 yards. The 19-kick streak tied for the fifth-longest streak in franchise history, only one off the club record of 20 (accomplished three times by Rob Bironas and once by Al Del Greco).
- At Jacksonville (9/17), connected on all three field goals (40, 41, 26) and all four extra point chances. Tied the score at 3-3 with a 40-yard field goal with 2:16 left to play in the first quarter. Gave the Titans a 6-3 halftime advantage with a 41-yard field goal as time expired in the second quarter. Gave the Titans a 9-3 lead with a 26-yard field goal early in the third quarter.
- Against Seattle (9/24), made good on all four field goals (24, 37, 47, 35) and all three extra point tries. Posted a career-high seven touchbacks. Gave the Titans a 3-0 lead with a 24-yard field goal early in the second quarter. Extended the Titans' lead to 6-0 with a 37-yard field goal with 5:51 left to play in the second quarter. Gave the Titans a 9-7 halftime lead with a 47-yard field goal as time expired in the second quarter. Gave the Titans a 33-20 lead with a 35-yard field goal with 10:00 left to play in the fourth quarter. His 10 field goals rank as the most by any player in franchise history in the first three weeks of a season, topping Al Del Greco's previous benchmark of eight field goals in the first three weeks of 1996.
- At Miami (10/8), made his lone field goal (45) and his only extra point chance. Cut the Dolphins' lead to 10-3 with a 45-yard field goal with 9:37 remaining in the second quarter. With the field goal, Succop registered his 46th consecutive made field goal on attempts under 50 yards, tying the NFL record set by Atlanta Falcons kicker Matt Bryant from 2013-2015.
- Against Indianapolis (10/16), was named AFC Special Teams Player of

the Week after connecting on all five field goals (48, 32, 40, 48, 23) and all three extra point chances. Notched a special teams tackle on coverage units. Set the NFL record with his 47th consecutive field goal make under 50 yards when he nailed a 48-yard field goal with 11:15 left to play in the first quarter. Gave the Titans a 6-3 lead with a 32-yard field goal late in the first stanza. Cut the Colts' lead 10-9 with a 40-yard field goal with 4:10 left to play in the first half. Got the Titans to within 19-12 with a 48-yard field goal in the third quarter. Booted a 23-yard field goal with 4:35 left to play in the third quarter to cut the Indianapolis lead to 19-15.

- At Cleveland (10/22), connected on four of five field goals (43, 23, 46, 47), including the game-winner in overtime. Missed from 53 yards out. Gave the Titans a 3-0 lead with a 43-yard field goal with 8:38 left to play in the first quarter. Extended the Titans lead to 6-3 with a 23-yard field goal with 1:37 remaining in the first half. Increased the Titans lead to 9-6 with a 46-yard field goal on the second play of the fourth quarter. Gave the Titans a 12-9 overtime victory and connected on his seventh career game-winner with a 47-yard field goal with 1:55 left to play in the extra session.
- At Indianapolis (11/26), connected on both field goals (29, 45) and both extra point tries. Gave the Titans an early 3-0 lead with a 29-yard field goal with 7:54 left to play in the first quarter. With the kick, passed former Titans running back Chris Johnson (350 career points) for eighth place on the franchise scoring list. Extended the Titans lead to 6-0 with a 45-yard field goal late in the first quarter.
- At San Francisco (12/17), made good on all three field goal attempts (40, 31, 50) and both extra point chances. Cut the 49ers' lead to 6-3 with a 40-yard field goal with 14:06 left to play in the second quarter. Cut the San Francisco lead to 16-13 with a 31-yard field goal midway through the third stanza. Gave the Titans a 23-22 lead with a 50-yard field goal with 1:07 remaining in the game.
- Against Jacksonville (12/31), connected on all three field goals (25, 39, 38) and had his lone extra point blocked. Extended the Titans' lead to 9-3 with a 25-yard field goal with 1:21 left to play in the first half. Gave the Titans a 12-3 halftime lead with a 39-yard field goal as time expired in the second quarter. Increased the Titans lead to 15-3 with a 38-yard field goal midway through the third quarter.
- At Kansas City (1/6), made good on his lone field goal (49) and his only extra point attempt. Got the Titans on the scoreboard with a 49-yard field goal with 1:55 left to play in the first half.
- **2016 (16/0 Tennessee):** Connected on a career-best 91.7 percent of his field goals (22 of 24) and 39 of 41 extra points for 105 points. His 91.7 percent rate was third among all NFL kickers with at least 20 attempts and was the third-best percentage in franchise history. Recorded his fifth career season with at least 100 points and his first such season with the Titans. Tallied a career-best 58 touchbacks. Finished the 2016 campaign by making his last 16 field goal attempts.
- At Houston (10/2), made good on both field goals (48, 26) and both extra point attempts. Boomed four touchbacks on kickoffs. Cut the Texans' lead to 14-3 with a 48-yard field goal with 2:36 left to play in the first quarter. Evened the score at 20-20 with a 26-yard field goal midway through the third quarter.
- Against Indianapolis (10/23), connected on both field goals (48, 44) and two extra point chances. Gave the Titans a 23-20 lead with a 48-yard field goal with 6:02 left to play in the game. Cut the Colts' lead to 34-26 with a 44-yard field goal with 43 seconds left to play in the game. The two scores extended his streak to 25 consecutive made field goals on attempts inside 50 yards, which broke Al Del Greco's franchise record of 24 straight that was set from 1995–1996.
- Against Jacksonville (10/27), made good on all three field goals (32, 22, 33) and three of four extra point tries. Gave the Titans an early 3-0 lead with a 32-yard field goal with 3:31 left to play in the first quarter. Concluded the first half scoring with a 22-yard field goal as time expired to give the Titans a 27-0 halftime lead. Nailed a 33-yard field goal and increased the Titans lead to 36-8 with 12:32 left to play in the game.
- At San Diego (11/6), connected on all five extra point tries while booting six touchbacks on six kickoffs.
- Against Green Bay (11/13), made good on both field goals (51, 23) and all five extra point chances. Gave the Titans a 44-25 lead with a 51-yard field goal with 9:56 left to play in the fourth quarter. Increased the Titans lead to 47-25 with a 23-yard field goal with less than five minutes remaining in the game.
- At Chicago (11/27), made good on both field goals (19, 31) and all three extra point tries. Extended the Titans lead to 24-7 with a 19-yard field goal with 4:07 left to play in the third quarter. Increased the Titans lead to 27-7 with a 31-yard field goal with 13:45 left to play in the fourth quarter.

- Against Denver (12/11), appeared in his 125th career NFL game and connected on both field goals (53, 41) and his lone extra point attempt. Extended the Titans lead to 10-0 with a season-long 53-yard field goal with 5:48 left to play in the first quarter. Gave the Titans a 13-0 lead with a 41-yard field goal with 1:27 remaining in the first half.
- At Kansas City (12/18), made good on both field goals (39, 53), including his sixth career game-winning kick and his first as a member of the Titans. Cut the Chiefs' lead to 17-10 with a 39-yard field goal early in the fourth quarter. Gave the Titans a 19-17 victory with a 53-yard, game-winning field goal as time expired in the game. Succop's field goal tied for the second-longest game-winner in franchise history, equaling Rob Bironas' 53-yard effort at Houston on Nov. 23, 2009 and behind only Bironas' 60-yarder against Indianapolis on Dec. 3, 2006.

2015 (16/0 - Tennessee): Saw action in all 16 games and made 14 of 16 field goals and 29 of 31 extra point chances. Posted 43 touchbacks on kickoffs. Played in his 100th career regular season game against Buffalo (10/11/15). Connected on his 200th career extra point against Miami (10/18/15).

- Against Indianapolis (9/27), nailed both field goals (38, 21) and all three extra point chances. Booted six touchbacks on seven kickoffs, with the only other kickoff being a failed onside try. Nailed a 38-yard field goal to cut the Colts lead to 14-3 with 8:29 left to play in the second quarter. Extended the Titans lead to 27-14 with a 21-yard field goal with 3:04 left to play in the third quarter.
- Against Buffalo (10/11), played in his 100th career regular season game and made both field goals (21, 41) and his lone extra point chance. Gave the Titans a 3-0 advantage with a 21-yard field goal with 14:09 left to play in the second quarter. Increased the Titans' lead to 13-7 with a 41-yard field goal with 9:36 left to play in the fourth quarter.
- Against Miami (10/18), made good on his lone field goal (37) and connected on his 200th career extra point. Cut the Dolphins' lead to 7-3 with a 37-yard field goal with 5:28 left to play in the opening quarter.
- At Houston (11/1), made good on both field goal chances (35, 44). Gave the Titans a 3-0 lead with a 35-yard field goal with 9:05 remaining in the first quarter. Cut the Texans' lead to 10-6 with a 44-yard field goal midway through the third quarter.
- At New Orleans (11/8), connected on two of three field goals (51, 29) and both extra point tries. Cut the Saints' lead to 7-3 with a 51-yard field goal with 6:58 left to play in the first quarter. Nailed a 29-yard field goal with 7:17 left to play in the third quarter to cut the Saints' lead to 21-20.
- At Jacksonville (11/19), connected on two of three field goals (47, 49) while missing from 53 yards out. Made good on his lone extra point chance. Gave the Titans a 3-0 lead with a 47-yard field goal during the Titans' opening drive in the first quarter. Gave the Titans a 6-3 advantage with a 49-yard field goal with 10:58 remaining in the second quarter.
- Against Jacksonville (12/6), tied a career-high with six extra point connections.
- **2014** (16/0 Tennessee): Played in all 16 games in his first season with the Titans and made good on a career-high 86.4 percent of his field goals. Connected on 19 of 22 field goals and all 27 extra point attempts for 84 points. Registered 31 touchbacks on 65 kickoffs.
- At Kansas City (9/7), made his Titans' debut and connected on all four field goals (36, 31, 46, 47) and both extra point chances against his former team. Booted four touchbacks on seven kickoffs. Gave the Titans a 10-3 halftime lead with a 36-yard field goal with seven seconds left to play in the second stanza. Connected on a 31-yard field goal in the third stanza. Extended the Titans' lead to 23-3 with a 46-yard field goal with 12:39 left to play in the fourth quarter. Concluded the scoring with a 47-yard field goal with 4:50 remaining in the game.
- Against Dallas (9/14), made good on his lone field goal attempt (47) and his only extra point chance. Nailed a 47-yard field goal with 10:57 left to play in the third quarter.
- Against Jacksonville (10/12), made good on all three field goal attempts (25, 21, 42) and his lone extra point chance. Cut the Jaguars' lead to 7-3 with a 25-yard field goal with 44 seconds left to play in the first quarter. Extended the Titans' lead to 13-7 with a 21-yard field goal midway through the third quarter. Gave the Titans a 16-7 advantage with a 42-yard field goal with 14:49 left to play in the fourth quarter.
- Against N.Y. Jets (12/14), made good on all three field goal attempts (40, 33, 51). Gave the Titans an early 3-0 lead with a 40-yard field goal with 3:16 remaining in the first quarter. Extended the Titans' lead to 8-3 with a 33-yard field goal with 6:03 left to play in the third quarter. Nailed a season-long 51-yard field goal to give the Titans an 11-10 lead late in the

third stanza.

• At Jacksonville (12/18), connected on both field goals (50, 23) and his lone extra point chance. Extended the Titans' lead to 10-0 with a 50-yard field goal with 3:46 left to play in the first half. Cut the Jaguars' lead to 21-13 with a 23-yard field goal with 6:06 left to play in the fourth quarter.

2013 (16/0, 1/0 - Kansas City): Appeared in all 16 games, making all 52 extra points and 22 of 28 field goals (78.6 percent) for a career-high 118 points.

 At Indianapolis (1/4), converted all three field goals and all five PATs for a Chiefs franchise single-game postseason record 14 points in an AFC Wild Card Game.

2012 (16/0 - Kansas City): Appeared in 16 contests, converting 28 of 34 field goals (82.4 percent) and all 17 extra points for 101 points and had two special teams tackles.

- At New Orleans (9/23), connected on six of six field goals and one PAT for 19 points, setting a new franchise single-game record for most field goals converted and setting a career high for most points in a single game.
- Against Oakland (10/28), made all three field goal attempts, including a season-long 52-yard attempt, and one PAT for 10 points.
- Against Denver (11/25), hit all three field goals for nine points and had two special teams stops.
- Against Carolina (12/2), converted both field goals, including one from 52 yards, and three PATs for nine points.

2011 (16/0 - Kansas City): Appeared in 16 games, connecting on 24 of 30 field goals and all 20 extra points for a team-high 92 points. Had a career-long streak of 22 consecutive field goals made starting against Minnesota (10/2) before having a kick blocked against Oakland (12/24). Had 31 touchbacks to rank 10th in the AFC and hiis 80 percent field goal percentage ranked 10th in the AFC.

- Against Minnesota (10/2), converted all five of his field goals and one PAT for a career-high 16 points and had five touchbacks to earn AFC Special Teams Player of the Week honors. Also converted a career-long 54-yard field goal, tied a Chiefs record with five made field goals and became the third Chiefs kicker to convert two 50-plus-yard field goals in one game.
- Against San Diego (10/31), made good on all three of his field goals, including a game-winning 30-yard effort in overtime.
- Against N.Y. Jets (12/11), connected on a 53-yard field goal.
- Against Green Bay (12/18), made all four field goals and one PAT for 13
 points and had three touchbacks, earning AFC Special Teams Player of the
 Week honors for the second time during the season.

2010 (16/0, 1/0 - Kansas City): Played in 16 games as the club's kicker and converted 20 of 26 field goals and all 42 extra points for 102 points. Landed 52 of his 78 kickoffs inside the 10-yard line. Had two special teams tackles • Against Buffalo (10/31), nailed a game-winning 35-yard field goal as time expired in overtime.

• At St. Louis (12/19), tied a then career long with a 53-yard field goal.

2009 (16/0 - Kansas City): Handled place-kicking duties in all 16 games and connected on 25 of 29 field goals (86.2 percent) and all 29 of his extra points for a team-high 104 points. Landed 59 of his 75 kickoffs inside the 10-yard line with seven touchbacks. Also had one special teams tackle. Named the club's Mack Lee Hill Award winner, an honor bestowed on Kansas City's top rookie or first-year player. Earned All-Rookie honors from Pro Football Weekly/PFWA. Produced an 86.2 field goal percentage, tying as the highest make percentage by a rookie since the AFL-NFL merger (min. 20 attempts). His 86.2 field goal percentage ranked sixth in the AFC and 10th in the NFL. Was one of five kickers in the AFC and one of seven kickers in the NFL to not miss from inside 40 yards, going 17-17. Led all NFL rookies with 104 points and tied for 10th in the AFC with seven touchbacks. Ranked first in Chiefs history among rookies with 25 made field goals, while his 29 field goal attempts were third in team annals among rookies.

- At Baltimore (9/13), hit a 53-yard field goal and three PATs for six points in his first NFL gameHis 53-yard field goal was the longest made field goal by a rookie kicker on his first regular season NFL attempt since Baltimore's Steve Hauschka hit a 54-yard field goal at Houston (11/9/08).
- At Washington (10/18), hit a season-high four field goals (39, 46, 46 and 24 yards) for 12 points.
- Against Pittsburgh (11/22), hit a 22-yard game-winning field goal in

overtime

 At Denver (1/3), made all three of his field goals and five PATs for a season-best 14 points.

COLLEGE:

- Played in 50 games at South Carolina, hitting 49 of 69 field goals (71.0 percent) with a career long of 55 yards. Converted 104 of 106 PATs and racked up a total of 251 points, the second-highest total in school history.
- Spent his sophomore and junior seasons handling both the kicking and punting duties. Had 85 punts for 3,597 yards (42.3 gross, 34.9 net) with 21 kicks inside the 20 and three touchbacks. Had 69 touchbacks on 192 kickoffs.
- Played in 13 games his senior campaign in 2008, earning honorable mention All-Southeastern Conference honors. Connected on 20 of 30 field goals, leading the SEC in both makes and attempts. Converted all 30 of his PATs for 90 points. Had 25 touchbacks on kickoffs. Finished the season fourth in the SEC in field goal percentage (66.7 percent) and ninth in scoring (6.9 ppg).
- Appeared in 12 games as a kicker and punter as a junior in 2007 and converted 13 of 17 field goals and all 37 of his PATs for 76 points. Had 56 punts for 2,330 yards (41.6 gross, 34.4 net), landing 15 inside the 20.
 Named honorable mention All-SEC.
- Saw action in 13 contests his sophomore season in 2006. Earned second-team All-SEC honors and was a semi-finalist for the Lou Groza Award. Connected on 16 of 20 field goals and 37 of 39 PATs for a teamhigh 85 points. Had 29 punts for 1,267 yards (43.7 gross, 36.0 net) with six inside the 20 and three touchbacks. Had 29 touchbacks on kickoffs.
- Played in all 12 games as a true freshman in 2005. Missed his only two field goal attempts. Had 29 touchbacks on kickoffs.
- Majored in Finance and Real Estate at South Carolina.

PERSONAL:

- Married to Paige and the couple splits time between Nashville and Charleston, S.C.
- Was a four-time all-conference and two-time all-state selection at Hickory (N.C.) High School.
- Was a three-time conference Special Teams Player of the Year.
 Converted 12 of 14 field goals and all 42 of his PATs for 78 points while averaging 41 yards per punt and had 98.0 percent of his kickoffs go for touchbacks as a senior.
- Was a three-time all-state selection in soccer with 104 career goals.
- Last name is pronounced Suck-up.
- Follow Succop on Twitter at @ryansuccop.
- Born Ryan Barrow Succop on Sept. 19, 1986 in Hickory N.C.

						RYA	N SI	JC	COP	'S G	AN	IE-E	3 Y -	GA	ME					
2009 Kansas Cit	y Chie																			
Date Opp	W/L	PAT Ma Att	Ma	FG Att	Pct	1-19 Ma Att	20-2 Ma	29 Att	30-39 Ma Att		0-49 Att	50 Ma	0+ Att	LG	Pts	Kick-by-Kick	No	Kic InEZ	koffs TB	PctTB
Sept 13 @ Bal	L	3 3		1	100.0	0 0	0	0	0 0		0	1	1	53	6	53	5	2	1	20.0
Sept 20 Oak	L	1 1	1	1	100.0	0 0	1	1	0 0	0	0	0	0	23	4	23	2	0	0	0.0
Sept 27 @ Phi	L	2 2		0	-	0 0	0	0	0 0	0	0	0	0	-	2		2	1	0	0.0
Oct 4 NYG	L	1 1		1	100.0	0 0	0	0	1 1	0	0	0	0	34	4	34	2	2	2	100.0
Oct 11 Dal Oct 18 @ Was	L W	2 2		3	66.7 100.0	0 0	0	0 1	1 1	1 2	1 2	0 0	1	47 46	8 12	47, 38, 53b 39, 46, 46, 24	5 5	1 2	0	0.0 0.0
Oct 25 SD	L	1 1	0	1	0.0	0 0	0	0	0 0	0	1	0	0	-	1	43n	2	2	0	0.0
Nov 8 @ Jax	L	1 1	2	3	66.7	0 0	1	1	0 0	1	1	0	1	45	7	45, 21, 56n	3	3	1	33.3
Nov 15 @ Oak		1 1	3	4	75.0	0 0	1	1	1 1	0	0	1	2	50	10	50, 25, 52n, 31	5	0	0	0.0
Nov 22 Pit	W	3 3	2	2	100.0	0 0	2	2	0 0	0	0	0	0	27	9	27, 22	6	4	2	33.3
Nov 29 @ SD Dec 6 Den	L	2 2	0 2	0	100.0	0 0	0	0 1	0 0	0	0 1	0 0	0	- 47	2 7	22, 47	3	0	0	0.0 0.0
Dec 0 Ben Dec 13 Buf	L	1 1	1	1	100.0	0 0	1	1	0 0	0	0	0	0	21	4	21	3	2	0	0.0
Dec 20 Cle	L	4 4	2	2	100.0	0 0	1	1	1 1	0	0	0	0	30	10	30, 27	7	3	0	0.0
Dec 27 @ Cin	L	1 1	1	1	100.0	0 0	0	0	1 1	0	0	0	0	30	4	30	3	1	0	0.0
Jan 3 @ Den		5 5	3	3	100.0	0 0	1	1	1 1	1	1	0	0	47	14	20, 36, 47	9	5	1	11.1
Totals	4-12	29 29	25	29	86.2	0 0	10	10	7 7	6	7	2	5	53	104		66	29	7	10.6
2010 Kansas Cit	y Chie	efs																		
	14.0	PAT	1	FG		1-19	20-2		30-39		0-49		0+	٠, ١		10.1.10.	1		koffs	5 .==
Date Opp Sept 13 SD	W/L W	Ma Att		Att 0	Pct	Ma Att 0 0	Ma 0	Att 0	Ma Att 0 0	Ma 0	Att 0	Ma 0	Att 0	LG	Pts 3	Kick-by-Kick	No 4	InEZ 2	TB 2	PctTB 50.0
Sept 13 SD Sept 19 @ Cle	W	1 1	3	3	100.0	0 0	2	2	1 1	0	0	0	0	35	3 10	35, 26, 23	5	0	0	0.0
Sept 26 SF	W	4 4		2	50.0	0 0	0	0	1 2	0	0	0	0	32	7	38n, 32	5	1	1	20.0
Oct 10 @ Ind	L	0 0	3	4	75.0	0 0	0	0	1 1	2	2	0	1	45	9	45, 35, 43, 51n	3	2	0	0.0
Oct 17 @ Hou		4 4		1	100.0	0 0	1	1	0 0	0	0	0	0	24	7	24	6	3	1	16.7
Oct 24 Jax Oct 31 Buf	W	6 6	0 2	0	66.7	0 0	0	0 1	0 0	0	0	0 0	0	- 2E	6 7	28, 39n, 35	7	0 2	0 1	0.0 25.0
Oct 31 Buf Nov 7 @ Oak		2 2		2	100.0	0 0	1	1	0 0	1	0 1	0	0	35 43	8	43, 25	4 5	2	0	0.0
Nov 14 @ Den	L	2 2		2	50.0	0 0	0	0	0 0	1	1	0	1	40	5	52n, 40	4	3	1	25.0
Nov 21 Ari	W	4 4	1	1	100.0	0 0	1	1	0 0	0	0	0	0	23	7	23	6	5	2	33.3
Nov 28 @ Sea		6 6	0	1	0.0	0 0	0	0	0 0	0	1	0	0	-	6	43b	7	0	0	0.0
Dec 5 Den Dec 12 @ SD	W	1 1	1 0	1	100.0	0 0	0	0	0 0	1 0	1	0 0	0	47	4	47	3	0	0	0.0 0.0
Dec 12 @ SD Dec 19 @ StL	L W	3 3		2	100.0	0 0	0	0	1 1	0	0	1	1	53	0 9	53, 38	6	4	0	0.0
Dec 26 Ten	W	4 4		3	66.7	0 0	0	0	1 1	1	2	0	0	42	10	35, 47n, 42	7	0	0	0.0
Jan 2 Oak	L	1 1	1	1	100.0	0 0	0	0	1 1	0	0	0	0	30	4	30	3	0	0	0.0
Totals	10-6	42 42	20	26	76.9	0 0	6	6	7 9	6	8	1	3	53	102		76	25	8	10.5
Playoffs Jan 9 Bal	1	1 1	0	0	0.0	0 0	0	0	0 0	0	0	0	0	_	1		2	1	1	50.0
Totals	0-1	1 1	_	0	0.0	0 0	0	0	0 0		0	0	0		1		2	1	1	50.0
2011 Kansas Cit	. Chi	40																		
ZUTT Nations Cit	y Cille	PAT		FG		1-19	20-2	29	30-39	. 4	0-49	50	0+					Kio	ckoffs	
Date Opp	W/L	Ma Att		Att	Pct	Ma Att		Att	Ma Att		Att	Ma	Att	LG	Pts	Kick-by-Kick		InEZ	TB	PctTB
Sept 11 Buf	L	1 1	0	1	0.0	0 0	0	0	0 0		1	0	0	- 22	1	49n	2	2	1	50.0
Sept 18 @ Det Sept 25 @ SD	L L	0 0 2 2		2	50.0 50.0	0 0	0	0	1 1 1 1	0	1 0	0 0	0	33 33	3 5	33, 44n 38n, 33	2 4	2	2	100.0 50.0
Oct 2 Min	W	1 1		5	100.0	0 0	2	2	0 0		1	2	2	54	16	40, 24, 51, 54, 22	6	6	4	66.7
Oct 9 @ Ind	W	0 0		0	-	0 0	0	0	0 0		0	0	0	-	0		5	4	4	80.0
Oct 23 @ Oak		4 4		0		0 0	0	0	0 0		0	0	0	-	4		5	4	4	80.0
Oct 31 SD	W	2 2		3	100.0	0 0	0	0	2 2		1	0	0	47	11	36, 47, 30	6	5	4	66.7
Nov 6 Mia Nov 13 Den	L L	0 0		1	100.0 100.0	0 0	0	0	0 0	1 0	1 0	0 0	0	43 32	3 4	43 32	2 2	2	2	100.0 100.0
Nov 21 @ NE	L	0 0		1		0 0	1	1	0 0		0	0	0	26	3	26	1	1	0	0.0
Nov 27 Pit	Ĺ	0 0		3		0 0	0	0	0 0		3	0	0	49	9	41, 49, 40	4	2	0	0.0
Dec 4 @ Chi	W	1 1		1	100.0	0 0	1	1	0 0		0	0	0	21	4	21	2	0	0	0.0
Dec 11 @ NYJ		1 1		1	100.0	0 0	0	0	0 0		0	1	1	53	4	53	2	1	0	0.0
Dec 18 GB Dec 24 Oak	W L	1 1		4	100.0 50.0	1 1 0 0	1 2	1 2	1 1	1 0	1 2	0 0	0	46 23	13 7	19, 32, 46, 20 23, 49b, 20, 49b	6 5	5 4	3	50.0 40.0
Jan 1 @ Den		1 1		1	0.0	0 0	0	0	0 0		1	0	0	-	1	44n	2	2	1	50.0
Totals	7-9	20 20		30	80.0	1 1	7	7	6 7		12	3	3	54	92		56	44	31	55.4

			RY	AN S	UCCO	P'S G	AME-I	BY-GA	ME CO	ONT.			
2012 Kansas City Chi	efs PAT		FG	1-19	20-29	30-39	40-49	50+				Kickoffs	
Date Opp W/L		Ma	Att Pct	Ma Att	Ma Att	Ma Att	Ma Att	Ma Att	LG Pts	Kick-by-Kick	No In		PctTB
Sept 9 Atl L	3 3	1	2 50.0	0 0	0 0	1 1	0 1	0 0	39 6	39, 40n	5	5 2	40.0
Sept 16 @ Buf L	2 2	1	1 100.0	0 0	0 0	1 1	0 0	0 0	33 5	33	4	3 3	75.0
Sept 23 @ NO W	1 1	6	6 100.0	0 0	1 1	3 3	2 2	0 0	45 19	25, 45, 34, 38, 43, 31	7	6 2	28.6
Sept 30 SD L	2 2	0	0 -	0 0	0 0	0 0	0 0	0 0	- 2		4	4 2	50.0
Oct 7 Bal L		2	2 100.0	0 0	0 0	2 2	0 0	0 0	31 6	30, 31	3	3 1	33.3
Oct 14 @ TB L		1	1 100.0	0 0	0 0	1 1	0 0	0 0	38 4	38	3	3 1	33.3
Oct 28 Oak L	1 1	3 2	3 100.0	0 0	0 0	1 1	1 1	1 1	52 10 49 7	30, 42, 52	4	3 2	50.0
Nov 1 @ SD L Nov 12 @ Pit L	1 1	2	3 66.7 3 66.7	0 0	0 0	0 1	2 2	0 0	49 7 46 7	49, 39n, 41 22, 33n, 46	3	3 2 2 1	66.7 33.3
Nov 18 Cin L		2	2 100.0	0 0	0 0	2 2	0 0	0 0	34 6	34, 33	2	2 1	50.0
Nov 25 Den L		3	3 100.0	0 0	1 1	1 1	1 1	0 0	49 9	34, 22, 49	4	4 2	50.0
Dec 2 Car W	3 3	2	2 100.0	0 0	0 0	0 0	1 1	1 1	52 9	42, 52	5	4 3	60.0
Dec 9 @ Cle L	1 1	0	1 0.0	0 0	0 1	0 0	0 0	0 0	- 1	27n	2	0 0	0.0
Dec 16 @ Oak L	0 0	0	0 -	0 0	0 0	0 0	0 0	0 0	- 0		1	1 1	100.0
Dec 23 Ind L	1 1	2	3 66.7	0 0	0 0	0 0	2 3	0 0	47 7	47, 43n, 47	4	4 2	50.0
Dec 30 @ Den L	0 0	1	2 50.0	0 0	1 1	0 1	0 0	0 0	23 3	23, 33n	2	2 2	100.0
Totals 2-14	17 17	28	34 82.4	0 0	4 5	12 15	10 12	2 2	52 101		56	49 27	48.2
2013 Kansas City Chi	efs												
2010 Kunsus Oity Oili	PAT		FG	1-19	20-29	30-39	40-49	50+				Kickoffs	
Date Opp W/L	Ma Att	Ma	Att Pct	Ma Att	Ma Att	Ma Att	Ma Att	Ma Att	LG Pts	Kick-by-Kick	No In	Z TB	PctTB
Sept 8 @ Jax W	4 4	0	0 -	0 0	0 0	0 0	0 0	0 0	- 4		5	5 4	80.0
Sept 15 Dal W	2 2	1	2 50.0	0 0	0 0	0 0	1 1	0 1	40 5	57b, 40	4	4 3	75.0
Sept 19 @ Phi W	2 2	4	5 80.0	0 0	0 0	4 4	0 0	0 1	38 14	33, 51n, 31, 34, 38	7	7 4	57.1
Sept 29 NYG W	4 4	1	1 100.0	0 0	0 0	0 0	0 0	1 1	51 7	51	6	6 3	50.0
Oct 6 @ Ten W	2 2 3 3	4	4 100.0	0 0	2 2	1 1	1 1	0 0	48 14	29, 24, 33, 48	7	7 5 5 4	71.4
Oct 13 Oak W Oct 20 Hou W	2 2	1	1 100.0 1 100.0	0 0	0 0	0 0	0 0	0 0	33 6 22 5	33	5 4	4 3	80.0 75.0
Oct 20 Hou W Oct 27 Cle W	2 2	3	4 75.0	0 0	0 0	1 1	2 2	0 0	42 11	42, 35, 52n, 40	6	6 3	50.0
Nov 3 @ Buf W	2 2	3	3 100.0	0 0	1 1	1 1	1 1	0 0	41 11	27, 41, 39	6	6 5	83.3
Nov 17 @ Den L	2 2	1	1 100.0	0 0	1 1	0 0	0 0	0 0	20 5	20	4	4 3	75.0
Nov 24 SD L	5 5	1	1 100.0	0 0	1 1	0 0	0 0	0 0	25 8	25	7	3 1	14.3
Dec 1 Den L	4 4	0	0 -	0 0	0 0	0 0	0 0	0 0	- 4		5	2 1	20.0
Dec 8 @ Was W	6 6	1	2 50.0	0 0	0 0	1 2	0 0	0 0	33 9	33, 34n	8	2 0	0.0
Dec 15 @ Oak W	8 8	0	0 -	0 0	0 0	0 0	0 0	0 0	- 8		9	8 3	33.3
Dec 22 Ind L	1 1 3 3	0	1 - 2 50.0	0 0	0 0	0 0	0 1 1 2	0 0	- 1	47n	2	2 2 6 3	100.0
Dec 29 @ SD L Totals 11-5			2 50.0 28 78.6	0 0 0 0	0 0 6 6	9 10	6 8	0 0 1 4	46 6 51 118	46, 41n		6 3 77 47	50.0 51.6
Playoffs	JZ JZ		20 70.0	0 0	0 0	3 10	0 0	' 7	31 110		31	11 71	31.0
Jan 4 @ Ind L	5 5	3	3 100.0	1 1	0 0	0 0	2 2	0 0	43 14	19, 42, 43	9	9 6	66.7
Totals 0-1	5 5	3	3 100.0	1 1	0 0	0 0	2 2	0 0	43 14		9	9 6	66.7
2014 Tennessee Titar	ne												
2014 Territessee Tital	PAT		FG	1-19	20-29	30-39	40-49	50+				Kickoffs	
Date Opp W/L		Ma	Att Pct	Ma Att	Ma Att	Ma Att	Ma Att	Ma Att	LG Pts	Kick-by-Kick	No In		PctTB
Sept 7 @ KC W	2 2	4	4 100.0	0 0	0 0	2 2	2 2	0 0	47 14	36, 31, 46, 47	7	6 4	57.1
Sept 14 Dal L		1	1 100.0	0 0	0 0	0 0	1 1	0 0	47 4	47	3	3 3	100.0
Sept 21 @ Cin L		0	2 0.0	0 0	0 0	0 0	0 2	0 0	- 1	40n, 44n	3	1 1	33.3
Sept 28 @ Ind L	2 2 4 4	1	1 100.0 0 -	0 0	0 0	1 1	0 0	0 0	36 5 - 4	36	4	4 2	50.0
Oct 5 Cle L Oct 12 Jax W		0	3 100.0	0 0	0 0 2 2	0 0	0 0	0 0	42 10	25, 21, 42	6 5	3 2 5 4	33.3 80.0
Oct 12 Jax W Oct 19 @ Was L		1	1 100.0	0 0	0 0	1 1	0 0	0 0	36 5	36	4	3 2	50.0
Oct 26 Hou L		1	1 100.0	0 0	0 0	1 1	0 0	0 0	35 4	35	4	3 3	75.0
Nov 9 @ Bal L	1 1	0	0 -	0 0	0 0	0 0	0 0	0 0	- 1		2	2 1	50.0
Nov 17 Pit L	3 3	1	1 100.0	0 0	1 1	0 0	0 0	0 0	20 6	20	5	3 0	0.0
Nov 23 @ Phi L	3 3	1	1 100.0	0 0	1 1	0 0	0 0	0 0	20 6	20	5	2 1	20.0
Nov 30 @ Hou L		0	0 -	0 0	0 0	0 0	0 0	0 0	- 3		4	3 3	75.0
Dec 7 NYG L		0	1 0.0	0 0	0 0	0 0	0 1	0 0	- 1	42n	2	2 1	50.0
Dec 14 NYJ L		3	3 100.0	0 0	0 0	1 1	1 1	1 1	51 9	40, 33, 51	4	4 1	25.0
Dec 18 @ Jax L	1 1	2	2 100.0 1 100.0	0 0	1 1	0 0	0 0	1 1	50 7	50, 23 31	4 3	4 3 3 0	75.0 0.0
Dec 28 Ind L Totals 2-14			22 86.4	0 0 0 0	0 0 5 5	7 7	0 0 5 8	0 0 2 2	31 4 51 84	31		3 0 51 31	47.7
.00 2-14			00.7	• •		' '			J. 04	I	30 (VI	

			RY	AN S	UCCO	P'S G	AME-E	Y-GA	ME C	ONT.	
2015 Tennessee Titan					-2.00		*2.40				
Date Opp W/L	PAT Ma Att	Ma	FG Att Pct	1-19 Ma Att	20-29 Ma Att	30-39 Ma Att	40-49 Ma Att	50+ Ma Att	LG Pts	Kick-by-Kick	Kickoffs No InEZ TB PctTB
Date Opp W/L Sept 13 @ TB W	6 6	0	0 -	0 0	0 0	0 0	0 0	0 0	- 6	NICK-DY-NICK	7 6 4 57.1
Sept 20 @ Cle L	2 2	0	0 -	0 0	0 0	0 0	0 0	0 0	- 2		3 3 2 66.7
Sept 27 Ind L	3 3	2	2 100.0	0 0	1 1	1 1	0 0	0 0	38 9	38, 21	7 6 6 85.7
Oct 11 Buf L	1 1	2	2 100.0	0 0	1 1	0 0	1 1	0 0	41 7	21, 41	4 4 3 75.0
Oct 18 Mia L	1 1	1	1 100.0	0 0	0 0	1 1	0 0	0 0	37 4	37	3 3 1 33.3
Oct 25 Atl L	1 1 0 0	0 2	0 - 2 100.0	0 0	0 0	0 0	0 0 1 1	0 0	- 1	25 44	2 1 1 50.0 3 3 2 66.7
Nov 1 @ Hou L Nov 8 @ NO W	0 0 2 2	2	2 100.0 3 66.7	0 0	0 0	0 0	0 0	0 0 1 2	44 6 51 8	35, 44 51, 29, 55cr	3 3 2 66.7 6 6 3 50.0
Nov 15 Car L	1 1	1	1 100.0	0 0	0 0	0 0	1 1	0 0	45 4	45	3 3 2 66.7
Nov 19 @ Jax L	1 1	2	3 66.7	0 0	0 0	0 0	2 2	0 1	49 7	47, 49, 53wl	4 4 4 100.0
Nov 29 Oak L	1 2	0	0 -	0 0	0 0	0 0	0 0	0 0	- 1		4 2 0 0.0
Dec 6 Jax W	6 6	0	0 -	0 0	0 0	0 0	0 0	0 0	- 6		7 6 4 57.1
Dec 13 @ NYJ L Dec 20 @ NE L	0 0 1 2	0	0 - 1 100.0	0 0	0 0	0 0 0 0	0 0 1 1	0 0	- 0 49 4	49	2 2 2 100.0 4 4 3 75.0
Dec 27 Hou L	0 0	0	0 -	0 0	0 0	0 0	0 0	0 0	- 0	70	2 2 2 100.0
Jan 3 @ Ind L	3 3	1	1 100.0	0 0	0 0	0 0	1 1	0 0	49 6	49	5 5 4 80.0
Totals 3-13	29 31	14	16 87.5	0 0	3 3	3 3	7 7	1 3	51 71		66 60 43 65.2
2016 Tennessee Titan	ıs										
D	PAT		FG	1-19	20-29	30-39	40-49	50+		V. 1. 1. 10. 1	Kickoffs
Date Opp W/L Sept 11 Min L	Ma Att	Ma 1	Att Pct 1 100.0	Ma Att 0 0	Ma Att	Ma Att 0 0	Ma Att 0 0	Ma Att 0 0	LG Pts 28 4	Kick-by-Kick 28	No InEZ TB PctTB 4 2 2 50.0
Sept 11 Min L Sept 18 @ Det W	1 1	1	2 50.0	0 0	0 0	0 0	1 1	0 0	46 4	51wl, 46	5 4 3 60.0
Sept 25 Oak L	1 1	1	1 100.0	0 0	0 0	1 1	0 0	0 0	34 4	34	3 1 1 33.3
Oct 2 @ Hou L	2 2	2	2 100.0	0 0	1 1	0 0	1 1	0 0	48 8	48, 26	5 4 4 80.0
Oct 9 @ Mia W	3 4	1	1 100.0	0 0	0 0	0 0	1 1	0 0	40 6	40	6 6 4 66.7
Oct 16 Cle W	4 4	0	1 0.0	0 0	0 0	0 0	0 0	0 1	- 4	58wr	5 5 4 80.0
Oct 23 Ind L Oct 27 Jax W	2 2 3 4	2	2 100.0 3 100.0	0 0	0 0	0 0 2 2	2 2 0 0	0 0	48 8 33 12	48, 44 32, 22, 33	6 5 4 66.7 7 6 5 71.4
Nov 6 @ SD L	5 5	0	0 -	0 0	0 0	0 0	0 0	0 0	- 5	02, 22, 00	6 6 6 100.0
Nov 13 GB W	5 5	2	2 100.0	0 0	1 1	0 0	0 0	1 1	51 11	51, 23	9 7 6 66.7
Nov 20 @ Ind L	2 2	1	1 100.0	0 0	0 0	0 0	1 1	0 0	47 5	47	4 2 2 50.0
Nov 27 @ Chi W	3 3	2	2 100.0	1 1	0 0	1 1	0 0	0 0	31 9	19, 31	6 5 4 66.7
Dec 11 Den W Dec 18 @ KC W	1 1	2 2	2 100.0 2 100.0	0 0 0 0	0 0	0 0	1 1 0 0	1 1	53 7 53 7	53, 41 39, 53	4 4 4 100.0 4 2 2 50.0
Dec 16 @ RC W	2 2	1	1 100.0	0 0	0 0	0 0	1 1	0 0	42 5	42	4 4 4 100.0
Jan 1 Hou W	3 3	1	1 100.0	0 0	0 0	1 1	0 0	0 0	35 6	35	5 4 3 60.0
Totals 9-7	39 41	22	24 91.7	1 1	4 4	6 6	8 8	3 5	53 105		83 67 58 69.9
2017 Tennessee Titan	ıs										
Data Onn W/I	PAT	l Ma	FG	1-19	20-29	30-39	40-49	50+	LO Dia	Viale her Viale	Kickoffs
Date Opp W/L Sept 10 Oak L	Ma Att	Ma 3	Att Pct 4 75.0	Ma Att 0 0	Ma Att 2 2	Ma Att 0 0	Ma Att 0 0	Ma Att 1 2	LG Pts 52 10	Kick-by-Kick 23, 26, 52, 52wr	No InEZ TB PctTB 5 4 3 60.0
Sept 17 @ Jax W	4 4	3	3 100.0	0 0	1 1	0 0	2 2	0 0	41 13	40, 41, 26	7 6 3 42.9
Sept 24 Sea W	3 3	4	4 100.0	0 0	1 1	2 2	1 1	0 0	47 15	24, 37, 47, 35	7 7 7 100.0
Oct 1 @ Hou L	2 2	0	0 -	0 0	0 0	0 0	0 0	0 0	- 2		3 3 2 66.7
Oct 8 @ Mia L	1 1	1	1 100.0	0 0	0 0	0 0	1 1	0 0	45 4	45	3 2 1 33.3
Oct 16 Ind W Oct 22 @ Cle W	3 3	5 4	5 100.0 5 80.0	0 0	1 1	1 1 0 0	3 3 3	0 0 0 1	48 18 47 12	48, 32, 40, 48, 23 43, 23, 46, 53wl, 47	9 8 4 44.4 5 5 4 80.0
Nov 5 Bal W	2 3	1	1 100.0	0 0	0 0	0 0	1 1	0 0	48 5	48	5 4 4 80.0
Nov 12 Cin W	3 3	1	2 50.0	0 0	0 0	0 0	1 2	0 0	44 6	48wr, 44	4 4 3 75.0
Nov 16 @ Pit L	2 2	1	2 50.0	0 0	0 0	0 0	1 2	0 0	44 5	48b, 44	4 3 3 75.0
Nov 26 @ Ind W	2 2	2	2 100.0	0 0	1 1	0 0	1 1	0 0	45 8	29, 45	5 5 5 100.0
Dec 3 Hou W Dec 10 @ Ari L	3 3	1 0	2 50.0 1 0.0	0 0	0 0	0 0	1 2	0 0 0 1	43 6	40wr, 43	5 3 3 60.0 2 0 0 0.0
Dec 17 @ SF L	2 2	3	3 100.0	0 0	0 0	1 1	1 1	1 1	50 11	40, 31, 50	6 4 2 33.3
Dec 24 LAR L	2 2	3	4 75.0	0 0	2 2	1 1	0 1	0 0	37 11	25, 37, 45wr, 27	6 6 2 33.3
Dec 31 Jax W		3	3 100.0	0 0	1 1	2 2	0 0	0 0	39 9	25, 39, 38	4 2 1 25.0
Totals 9-7 Playoffs	31 33	35	42 83.3	0 0	10 10	7 7	16 20	2 5	52 136		80 66 47 58.8
Jan 6 @ KC W		1	1 100.0	0 0	0 0	0 0	1 1	0 0	49 4	49	5 4 1 20.0
Jan 13 @ NE L	2 2	0	0 -	0 0	0 0	0 0	0 0	0 0	0 2		3 2 1 33.3
Totals 1-1	3 3	1	1 100.0	0 0	0 0	0 0	1 1	0 0	49 6		8 6 2 25.0

RYAN SUCCOP'S NEL STATISTICS

					VIA.	IN SU		,01	•	ш	L	ш	ШЭ	ш	•							
REGULAR SEASO	ON	P	ΑT		FG		1-	19	20	-29	30-	-39	40-	-49	50	0+				Kicko	offs	
Date Team	GP	Ma	Att	Ma	Att	Pct	Ма	Att	Ма	Att	Ма	Att	Ма	Att	Ма	Att	LG	Pts	No	InEZ	TB I	PctTB
2009 Kansas City	16	29	29	25	29	86.2	0	0	10	10	7	7	6	7	2	5	53	104	66	29	7	10.6
2010 Kansas City	16	42	42	20	26	76.9	0	0	6	6	7	9	6	8	1	3	53	102	76	25	8	10.5
2011 Kansas City	16	20	20	24	30	80.0	1	1	7	7	6	7	7	12	3	3	54	92	56	44	31	55.4
2012 Kansas City	16	17	17	28	34	82.4	0	0	4	5	12	15	10	12	2	2	52	101	56	49	27	48.2
2013 Kansas City	16	52	52	22	28	78.6	0	0	6	6	9	10	6	8	1	4	51	118	91	77	47	51.6
2014 Tennessee	16	27	27	19	22	86.4	0	0	5	5	7	7	5	8	2	2	51	84	65	51	31	47.7
2015 Tennessee	16	29	31	14	16	87.5	0	0	3	3	3	3	7	7	1	3	51	71	66	60	43	65.2
2016 Tennessee	16	39	41	22	24	91.7	1	1	4	4	6	6	8	8	3	5	53	105	83	67	58	69.9
2017 Tennessee	16	31	33	35	42	83.3	0	0	10	10	7	7	16	20	2	5	52	136	80	66	47	58.8
NFL Totals	144	286	292	209	251	83.3	2	2	55	56	64	71	71	90	17	32	54	913	639	468	299	46.8

PLAYOFFS		P	ΑT		FG		1-	19	20	-29	30	-39	40	-49	5	0+				Kick	offs	
Date Team	GP	Ma	Att	Ma	Att	Pct	Ma	Att	Ма	Att	Ма	Att	Ма	Att	Ma	Att	LG	Pts	No	InEZ	TB I	PctTB
2010 Kansas City	1	1	1	0	0	-	0	0	0	0	0	0	0	0	0	0	-	1	2	1	1	50.0
2013 Kansas City	1	5	5	3	3	100.0	1	1	0	0	0	0	2	2	0	0	43	14	9	9	6	66.7
2017 Tennessee	2	3	3	1	1	100.0	0	0	0	0	0	0	1	1	0	0	49	6	8	6	2	25.0
Playoff Totals	4	9	9	4	4	100.0	1	1	0	0	0	0	3	3	0	0	49	21	19	16	9	47.4

Single-Game Highs

Field Goals Made - 6 at New Orleans (9/23/12)

Field Goal Attempts - 6 at New Orleans (9/23/12)

Longest Field Goal - 54 vs. Minnesota (10/2/11)

PATs Made - 6 (Four times, last vs. Jacksonville 12/6/15)

PATs Attempted - 6 (Four times, last vs. Jacksonville 12/6/15)

Points - 19 at New Orleans (9/23/12)

Consecutive Field Goals Made - 22 (10/2/11-12/24/11)

Touchbacks - 7 vs. Seattle (9/24/17)

Additional Career Statistics

Punts - 1 for 33 yards at Oakland (11/7/10)

Special Teams Tackles - 1 (2009), 2 (2010), 2 (2012), 1 (2013), 2 (2017)

Recovered Onside Kick - 1 at Jacksonville (11/8/09)

Playoff Single-Game Highs

Field Goals Made - 3 at Indianapolis (1/4/14)

Field Goals Attempts - 3 at Indianapolis (1/4/14)

Longest Field Goal - 49 at Kansas City (1/6/18)

PATs Made - 5 at Indianapolis (1/4/14)

PATs Attempted - 5 at Indianapolis (1/4/14)

Points - 14 at Indianapolis (1/4/14)

Game-Winning Field Goals*

11/22/09 vs. Pittsburgh (22 yards, OT)

10/31/10 vs. Buffalo (35 yards, OT)

9/19/10 at Cleveland (23 yards)

10/31/11 vs. San Diego (30 yards, OT)

9/23/12 at New Orleans (31 yards, OT)

12/18/16 at Kansas City (53 yards)

10/22/17 at Cleveland (47 yards, OT)

* A game-winning field goal is defined as one that was the final score of the game and gave the kicker's team the lead at any time in the fourth quarter or overtime.



PRO: The Titans signed Phillip Supernaw late in the 2015 offseason to add competition and depth to the tight end position. He responded with the first season of his career in which he appeared in all 16 games, becoming one of the team's special teams leaders. In 2016, Supernaw played in 15 games with two starts at tight end and set career-highs with four receptions and 62 receiving yards. In 2017, he saw action in all 16 games on offense and as a key contributor on special teams. He tied a career-high with four receptions for 39 yards and scored his first career touchdown. The 6-foot-5-inch, 255-pounder was originally signed as a rookie free agent by the Houston Texans following the 2012 NFL Draft. The Ouachita Baptist product spent parts of his first two seasons with the Texans before splitting time with the Baltimore Ravens and Kansas City Chiefs during the 2014 campaign.

CAREER HIGHLIGHTS:

- In 2017, Supernaw played in all 16 games with three starts and appeared in his first two career postseason contests. He tied a career-high with four receptions for 39 yards and scored his first career touchdown.
- In 2016, Supernaw collected career-highs with four receptions and 62 receiving yards and tied for third on the Titans with eight special teams tackles.
- In 2015, Supernaw ranked second on the Titans with 14 special teams tackles.

TITANS TIDBITS:

- Supernaw's father is country music singer Doug Supernaw. Doug Supernaw has released four studio albums: Red and Rio Grande (1993), Deep Thoughts from a Shallow Mind (1994), You Still Got Me (1995), and Fadin' Renegade (1999), as well as a compilation album, 1997's The Encore Collection. Between 1993 and 1996, he charted 11 singles on the Billboard Hot Country Singles & Tracks charts, including "I Don't Call Him Daddy," a number one single in late 1993.
- Supernaw was actually born in Nashville, but moved to the Houston area at an early age and attended high school in Katy, Texas.
- A member at Vanderbilt Legends Club in Franklin, Tenn., the golf enthusiast plays whenever he can during the offseason and is a 2.0 handicap.

CAREER TRANSACTIONS:

- The Katy, Texas, native was originally signed by the Houston Texans as an undrafted free agent on May 14, 2012.
- Released by the Texans on Aug. 31, 2012 and signed to the team's practice squad a day later.
- Released from the Texans' practice squad on Oct. 18, 2012.
- Signed by the Texans as a free agent on March 11, 2013.
- Released by the Texans on July 25, 2013.
- Signed to the Texans' practice squad on Dec. 17, 2013 and signed to the team's active roster on Dec. 27, 2013.
- Released by the Texans on May 14, 2014.
- Signed by the Baltimore Ravens as a free agent on May 19, 2014.
- Released by the Ravens on Aug. 30, 2014 and signed to the team's practice squad a day later.
- Signed by the Ravens to their active roster from the practice squad on Sept. 23, 2014.
- Released by the Ravens on Oct. 7, 2014 and signed to the team's practice squad two days later.
- Signed by the Ravens to their active roster from the practice squad on Oct. 25, 2014.
- · Released by the Ravens on Nov. 4, 2014 and signed to the team's

practice squad a day later.

- Signed by the Kansas City Chiefs to their active roster from the Ravens' practice squad Nov. 11, 2014.
- Released by the Chiefs on Dec. 1, 2014.
- Signed by the Ravens to their practice squad on Dec. 3, 2014.
- Signed by the Ravens to their active roster from the practice squad on Dec. 5, 2014.
- · Released by the Ravens on May 12, 2015.
- · Signed by the Titans as a free agent on June 2, 2015.

SEASON RECAPS:

2017 (16/3, 2/0 - Tennessee): Played in all 16 games with three starts at tight end and tied a career-high with four receptions for 39 yards with his first career touchdown. Tied for fourth on the team with 10 special teams tackles. Saw action as a reserve in his first two career postseason games and notched a pair of special teams stops. Collected his first career touchdown reception at Miami (10/8/17). Led or tied for the team lead in special teams tackles five times in 2017 (at JAX, at HOU, at PIT, vs. JAX, at NE). Played in his 50th career regular season game at Pittsburgh (11/16/17).

- At Jacksonville (9/17), started at tight end and helped open holes for a rushing attack that amassed 179 yards on 36 carries (5.0 avg.). Tied for the team lead with two special teams tackles on coverage units.
- Against Seattle (9/24), played as a reserve at tight end and caught one pass for three yards. Had a big block during Rishard Matthews' 55-yard touchdown catch on a wide receiver screen in the third quarter.
- At Miami (10/8), played as a reserve at tight end and tied a career-best with two receptions for 16 yards, including his first career touchdown.
 Notched two special teams tackles on coverage units. Evened the score at 10-10 with an 11-yard touchdown catch with 7:17 remaining in the third quarter.
- At Pittsburgh (11/16), played as a reserve at tight end and on special teams in his 50th career regular season game. Tied for the team lead with a special teams tackle on coverage units.
- Against Houston (12/3), played as a reserve at tight end and hauled in a 20-yard reception.
- Against Jacksonville (12/31), led the team with three special teams tackles and a fumble recovery on coverage units. Recovered a Jaydon Mickens muffed punt at the Jaguars' 23-yard line in the second quarter.
- At Kansas City (1/6), saw action as a reserve on special teams in his first career postseason game.
- At New England (1/13), played as a reserve at tight end and on special teams. Led the team with two special teams tackles.

2016 (15/2 - Tennessee): Appeared in 15 games with two starts at tight end and collected career-highs with four receptions and 62 receiving yards. Tied for third on the team with eight special teams tackles. Was inactive for one contest. Led or tied for the team lead in special teams tackles four times in 2016 (vs. CLE, vs. GB, at KC, vs. HOU).

- At Detroit (9/18), saw action as a reserve at tight end and on special teams. Hauled in one reception for seven yards during the Titans' gamewinning touchdown drive in the fourth quarter.
- Against Oakland (9/25), started at tight end and notched a special teams tackle on coverage units.
- Against Cleveland (10/16), played as a reserve at tight end and tied a career-high with two receptions for 25 yards. Played on special teams and tied for the team lead with one stop. Extended the Titans' second touchdown drive with an eight-yard catch on third-and-seven in the second quarter.

- Against Jacksonville (10/27), started at tight end and snared a career-long 30-yard catch-and-run reception down the right sideline during the Titans' third touchdown drive in the second quarter. Helped open holes for Titans' ball carriers to accumulate 214 yards on the ground.
- Against Green Bay (11/13), played as a reserve at tight end and on special teams. Tied for the team lead with two special teams tackles.
- Against Denver (12/11), played as a reserve at tight end and helped open holes for Titans' rushers to amass 180 rushing yards on 42 carries in a 13-10 victory over the Broncos.
- At Kansas City (12/18), saw action as a reserve at tight end and on special teams and tied for the team lead with two tackles on coverage units.
- Against Houston (1/1), saw action as a reserve at tight end and on special teams. Led the team with two special teams tackles on coverage units.
- 2015 (16/1 Tennessee): Played in all 16 games for the first time in his career in his first season with the Titans. Ranked second on the team with 14 special teams tackles. Caught three passes for 32 yards. Led or tied for the team lead in special teams tackles five times in 2015 (at CLE, vs. MIA, vs. ATL, vs. JAX).
- At Tampa Bay (9/13), played as a reserve on special teams and at tight end in his Titans debut. Collected a special teams tackle on coverage units. Helped pin the Buccaneers deep in their territory by fielding Brett Kern's 38-yard punt and throwing it to Avery Williamson who downed it at the two-yard line in the third guarter.
- At New Orleans (11/8), saw action as a reserve on special teams and at tight end. Totaled two special teams tackles and a forced fumble on coverage units.
- At Jacksonville (11/19), saw action as a reserve at tight end and caught two passes for 16 yards.
- Against Oakland (11/29), played as a reserve on special teams and tied for the team lead with three special teams tackles.
- Against Jacksonville (12/6), led the team with two special teams tackles on coverage units.
- At N.Y. Jets (12/13), saw action as a reserve at tight end and caught one pass for 16 yards.
- At New England (12/20), started at tight end. Collected a special teams tackle and a forced fumble on coverage units. Forced a Danny Amendola fumble on a punt return that was recovered by Cody Riggs, helping set up the Titans' first field goal.
- **2014 (2/1 Kansas City; 6/0, 0/0 Baltimore):** Played in two games with one start for the Chiefs and posted one reception for three yards. Played in six games with the Ravens and amassed two receptions for 27 yards. Was inactive for two games and did not play in another contest. Was inactive for the postseason game.
- At Miami (12/7), caught a career-long 29-yard reception.
- **2013 (1/0 Houston):** Spent training camp with the Texans before being released prior to the regular season. Re-signed by the Texans and spent the final two weeks of the season with the team (Week 16 on their practice squad and Week 17 on the active roster).
- At Tennessee (12/29), saw action in his first career game in the season finale after being signed to Houston's active roster from their practice squad on Dec. 27.

2012 (0/0 - Houston): Spent the first six weeks of the season on the Texans' practice squad before being placed on the practice squad/injured list.

COLLEGE:

- Was a four-year starter at Ouachita Baptist and saw action in 40 career games with 36 starts. Tallied 64 receptions for 710 yards and 10 touchdowns.
- Helped lead the Tigers to the inaugural Great American Conference Championship in 2011, as he recorded 22 catches for 301 yards and three touchdowns as a senior.
- Named first-team All-Gulf South Conference as a junior in 2009.

PERSONAL

- Engaged, splits time between Katy, Texas, and Nashville.
- Attended James E. Taylor (Katy, Texas) High School.
- Follow Supernaw on Twitter at @PSupernaw11.
- Follow Supernaw on Instagram at @phillipsupernaw.
- Born Phillip Steven Supernaw on Jan. 30, 1990 in Nashville, Tenn.

						HILL	IP Sl	JPE	RNA	N'S G	A٨	ΛE-E	BY-G	AMI	Ε				
2015 Ten	nesse	e Titans			RE	CEIVING				Nov 27	@	Chi	W	IA					
Date		Орр.	W/L	P/S	No	Yds	Avg	Lg	TD	Dec 11		Den	W	р	0	0	-	0	0
Sept 13	@	TB	W	р	0	0	-	0	0	Dec 18	@	KC	W	р	0	0	-	0	0
Sept 20	@	Cle	L	p p	0	0	-	0	0	Dec 24	@	Jax	L	р	0	0	-	0	0
Sept 27		Ind	L	p	0	0	-	0	0	Jan 1		Hou	W	p	0	0	-	0	0
Oct 11		Buf	L	p	0	0	-	0	0	Totals			9-7	15/2	4	62	15.5	30	0
Oct 18		Mia	L	p	0	0	-	0	0										
Oct 25		Atl	L	p	0	0	-	0	0	2017 Ten	nesse	e Titans			RE	CEIVING			
Nov 1	@	Hou	L	p	0	0	-	0	0	Date		Орр.	W/L	P/S	No	Yds	Avg	Lg	TD
Nov 8	@	NO	W	р	0	0	-	0	0	Sept 10		Oak	L	р	0	0	-	0	0
Nov 15		Car	L	р	0	0	-	0	0	Sept 17	@	Jax	W	S	0	0	-	0	0
Nov 19	@	Jax	L	р	2	16	8.0	8	0	Sept 24		Sea	W	р	1	3	3.0	3	0
Nov 29		Oak	L	р	0	0	-	0	0	Oct 1	@	Hou	L	р	0	0	-	0	0
Dec 6		Jax	W	р	0	0	-	0	0	Oct 8	@	Mia	L	p	2	16	8.0	11t	1
Dec 13	@	NYJ	L	р	1	16	16.0	16	0	Oct 16		Ind	W	p	0	0	-	0	0
Dec 20	@	NE	L	S	0	0	-	0	0	Oct 22	@	Cle	W	p	0	0	-	0	0
Dec 27		Hou	L	р	0	0	-	0	0	Nov 5		Bal	W	S	0	0	-	0	0
Jan 3	@	Ind	L	р	0	0	-	0	0	Nov 12		Cin	W	p	0	0	-	0	0
Totals			3-13	16/1	3	32	10.7	16	0	Nov 16	@	Pit	L	p	0	0	-	0	0
										Nov 26	@	Ind	W	S	0	0	-	0	0
2016 Ten	nesse					CEIVING				Dec 3	_	Hou	W	р	1	20	20.0	20	0
Date		Орр.	W/L	P/S	No	Yds	Avg	Lg	TD	Dec 10	@	Ari	L	р	0	0	-	0	0
Sept 11	_	Min	L	р	0	0	-	0	0	Dec 17	@	SF	L	р	0	0	-	0	0
Sept 18	@	Det	W	р	1	7	7.0	7	0	Dec 24		LAR	L	р	0	0	-	0	0
Sept 25	_	Oak	L	S	0	0	-	0	0	Dec 31		Jax	W	р	0	0	-	0	0
Oct 2	@	Hou	L	р	0	0	-	0	0	Totals			9-7	16/3	4	39	9.8	20	1
Oct 9	@	Mia	W	р	0	0	-	0	0	Playoffs	_								
Oct 16		Cle	W	р	2	25	12.5	17	0	Jan 6	@	KC	W	р	0	0	-	0	0
Oct 23		Ind	L	p	0	0	-	0	0	Jan 13	@	NE	L	p	0	0	-	0	0
Oct 27	_	Jax	W	S	1	30	30.0	30	0	Totals			1-1	2/0	0	0	0.0	0	0
Nov 6	@	SD	L	р	0	0	-	0	0										
Nov 13	_	GB	W	р	0	0	-	0	0										
Nov 20	@	Ind	L	р	0	0	-	0	0										
										I									

			P	HILLI	P SUF	ERNA	W'S I	NFL ST	ATISTI	CS				
REGU	LAR SEASON				RECI	EIVING				RUSH	IING			
Year	Team	GP	GS	No	Yds	Avg	Lg	TD	Att	Yds	Avg	Lg	TD	
2012	Houston	0	0			Pra	actice So	quad						
2013	Houston	1	0	0	0	-	0	0	0	0	-	0	0	
2014	BAL/KC	8	1	3	30	10.0	29	0	0	0	-	0	0	
2015	Tennessee	16	1	3	32	10.7	16	0	0	0	-	0	0	
2016	Tennessee	15	2	4	62	15.5	30	0	0	0	-	0	0	
2017	Tennessee	16	3	4	39	9.8	20	1	0	0	-	0	0	
NFL T	otals	56	7	14	163	11.6	30	1	0	0	-	0	0	
PLAY	OFFS				RECI	EIVING				RUSH	IING			
Year	Team	GP	GS	No	Yds	Avg	Lg	TD	Att	Yds	Avg	Lg	TD	
2017	Tennessee	2	0	0	0	-	0	0	0	0	-	0	0	
NFL T	otals	2	0	0	0	-	0	0	0	0	-	0	0	

Single-Game Highs

Receptions - 2 (Three times, last at Miami 10/8/17) Receiving Yards - 30 vs. Jacksonville (10/27/16) Long Reception - 30 vs. Jacksonville (10/27/16) Touchdowns - 1 at Miami (10/8/17)

Playoff Single-Game Highs

Special Teams Tackles - 2 at New England (1/13/18)

Additional Statistics

Special Teams Tackles - 14 (2015), 8 (2016), 10 (2017) Special Teams Forced Fumble - 1 (2015) Special Teams Fumble Recovery - 1 (2017)

Tackles - 1 (2015), 1 (2016)





PRO: The Titans selected Taywan Taylor (first name pronounced TAYwahn) with their first of two third-round picks in the 2017 NFL Draft. A shifty route-runner with exceptional burst and run-after-catch ability, he has the ability to play in the slot or on the outside. As a rookie in 2017, the 5-foot-11-inch, 203-pounder saw action in all 16 games and amassed 16 receptions for 231 yards with a touchdown. At Western Kentucky, he broke every major single-season and career receiving record and accounted for 34 touchdown receptions over his final two campaigns. Taylor became the first Western Kentucky player drafted by the Titans since the team arrived in Tennessee.

CAREER HIGHLIGHTS:

- As a rookie in 2017, Taylor played in all 16 games and notched 16 catches for 231 yards with a touchdown.
- The most prolific wide receiver in Western Kentucky history, Taylor accumulated 253 career receptions for 4,234 yards and 41 touchdowns in four seasons, setting team records in each category.
- In 2016, he had the best single season of any receiver in Western Kentucky history, setting Hilltopper records with 98 catches (ranked fifth in the nation), 1,730 receiving yards (third) and 17 touchdowns (tied for third).

TITANS TIDBITS:

- Taylor's football life has taken him south on Interstate 65. A native of Louisville, which is approximately a three-hour drive from Nashville, he attended Western Kentucky University in Bowling Green, Ky., a one-hour commute from Nashville on the same highway.
- Taylor lists his football role model as Randy Moss.

CAREER TRANSACTIONS:

 The Louisville, Ky., native was selected by the Titans in the third round (72nd overall) of the 2017 NFL Draft.

SEASON RECAPS:

2017 (16/4, 2/0): Played in all 16 games with four starts at wide receiver during his rookie campaign and grabbed 16 receptions for 231 yards with a touchdown. Notched seven special teams tackles. Rushed the ball eight times for 43 yards. Saw action as a reserve in his first two career postseason contests and caught two passes for nine yards. Tied for the team lead in special teams tackles twice in 2017 (at CLE, at PIT). Collected his first career receiving touchdown with a 53-yard catch against Indianapolis (10/16/17). Appeared in his first career NFL game against Oakland (9/10/17). Made his first career NFL start at Miami (10/8).

- Against Oakland (9/10), played as a reserve wide receiver in his NFL debut and caught two passes for 14 yards.
- At Jacksonville (9/17), saw action as a reserve at wide receiver and caught a game-long 42-yard reception. Rushed the ball twice for 16 yards. Collected his first career special teams tackle on coverage units. Set up the Titans second touchdown of the day with a diving 42-yard catch down the left sideline in the third guarter.
- At Miami (10/8), started his first career NFL contest and rushed once for five yards.
- Against Indianapolis (10/16), started at wide receiver and snared two receptions for 61 yards with a touchdown. Gave the Titans a 29-22 lead with a 53-yard touchdown catch with 5:29 left to play in the game.
- At Cleveland (10/22), played as a reserve at wide receiver and caught three passes for 45 yards. Tied for the team lead with a special teams tackle on coverage units. Set up the Titans third field goal of the afternoon with a 17-yard catch off of a flea-flicker late in the third quarter.

- Against Cincinnati (11/12), played as a reserve at wide receiver and snared two receptions for 34 yards.
- Against Jacksonville (12/31), played as a reserve at wide receiver and on special teams. Carried the ball once for five yards. Posted two special teams tackles on coverage units. Helped force a Jaydon Mickens muffed punt that was recovered by Phillip Supernaw at the Jaguars' 23-yard line in the second quarter.
- At Kansas City (1/6), played as a reserve at wide receiver and hauled in one catch for four yards in his first career postseason game.
- At New England (1/13), saw action as a reserve at wide receiver and caught one pass for five yards.

COLLEGE:

- In four seasons at Western Kentucky (2013-16), Taylor appeared in 52 games with 33 starts. He established Hilltopper career records with 253 receptions, 4,234 receiving yards and 41 receiving touchdowns, and he also set the single-season records with 98 receptions, 1,730 yards and 17 touchdowns, the latter of which he hit in both his junior and senior seasons. He authored 19 100-yard receiving performances. Taylor helped lead the team to a pair of Conference USA titles and three consecutive bowl championships. He was a two-time semifinalist for the Fred Biletnikoff Award, given to the nation's top wide receiver.
- As a senior (2016), broke his own single-season records for receptions and receiving yards and tied his touchdown reception record, finishing the season with 98 receptions for 1,730 yards and 17 touchdowns. Posted nine games with at least 100 yards receiving, second-most nationally, while his 11 games of catching at least one touchdown pass led the nation. His 1,730 receiving yards ranked third nationally, and his 98 receptions ranked fifth. He was a team captain, Biletnikoff Award semifinalist and first-team All-Conference USA.
- As a junior (2015), became the second 1,000-yard receiver in program history and set Western Kentucky single-season records for receiving yards (1,467), receptions (86) and touchdown catches (17). His 1,467 yards were the second-most in C-USA history, while his 17 touchdown receptions were fourth-most. The consensus first-team All-Conference USA selection also was named second-team All-American by ProFootballFocus.com. Ranked third nationally and led the conference in receiving yards, while his 104.8 yards per game ranked No. 10 nationally. Had 100 receiving yards or more in eight games, tied for the most in C-USA.
- As a sophomore (2014), started seven games while appearing in all 13. Finished second on the team with 767 yards and was third in touchdown receptions with seven. His 45 receptions were fourth-most for the Hilltoppers, and he led all primary pass catchers with a 17.0 yards-percatch average, the best average among receivers with over 40 receptions in the league. Had 50 yards in seven of 13 games to go along with a pair of 100-yard performances. Led the team with 13 receptions of 20 yards or longer. Of his seven touchdowns, five went for 45 yards or longer. Earned All-Conference USA honorable mention.
- As a freshman (2013), saw action in 11 games, earning seven starts.
 Caught 24 passes for 270 yards, second among freshman wideouts and sixth overall on the team.
- Received his degree in elementary education from Western Kentucky in May 2017.

PERSONAL:

 Attended Pleasure Ridge Park (Louisville, Ky.) High School, where he helped lead the team to a 14-1 season as a senior in 2012 by posting a team-high 52 receptions for 1,169 yards. He scored 18 total touchdowns, including 14 touchdown receptions. The team advanced to the Class 6A

state title game before losing for the first time all season. He earned All-District honors from the Greater Louisville Football Coaches Association and also was named Honorable Mention All-State by the Courier-Journal.

- List of favorites: (TV show) "Everybody Hates Chris"; (movies) "Rush Hour" and "Red Dawn"; (musician) Nipsey Hussle; (athlete as a child) Tracy McGrady; (foods) chicken alfredo, steak, baked potatoes and lasagna; and (songs on your pregame playlist) Lil Wayne songs plus a variety of other music.
- Follow Taylor on Twitter and Instagram at @SilentGrind2.
- Follow Taylor on Snapchat at taywan.
- Born Taywan Marshawn Taylor on March 2, 1995 in Louisville, Ky.

2017 Ten	nes	see Tit	ans			RE(CEIVIN	G			R	USHING	3		Dec 10	@	Ari	L	р	0	0	-	0	0	0	0	-	0	0
Date		Орр	W/L	P/S	No	Yds	Avg	Lg	TD	Att	Yds	Avg	Lg	TD	Dec 17	@	SF	L	S	0	0	-	0	0	1	8	8.0	8	0
Sept 10		Oak	L	р	2	14	7.0	10	0	0	0	-	0	0	Dec 24		LAR	L	р	0	0	-	0	0	0	0	-	0	0
Sept 17	@	Jax	W	р	1	42	42.0	42	0	2	16	8.0	17	0	Dec 31		Jax	W	р	0	0	-	0	0	1	5	5.0	5	0
Sept 24		Sea	W	p	2	16	8.0	11	0	1	-1	-1.0	-1	0	Totals			9-7	16/4	16	231	14.4	53t	1	8	43	5.4	17	0
Oct 1	@	Hou	L	р	0	0	-	0	0	1	6	6.0	6	0	Playoffs	;													
Oct 8	@	Mia	L	S	0	0	-	0	0	1	5	5.0	5	0	Jan 6	@	KC	W	р	1	4	4.0	4	0	0	0	-	0	0
Oct 16		Ind	W	S	2	61	30.5	53t	1	0	0	-	0	0	Jan 13	@	NE	L	p	1	5	5.0	5	0	0	0	-	0	0
Oct 22	@	Cle	W	р	3	45	15.0	23	0	0	0	-	0	0	Totals			1-1	2/0	2	9	4.5	5	0	0	0		0	0
Nov 5		Bal	W	p p	1	-4	-4.0	-4	0	0	0	-	0	0															
Nov 12		Cin	W	p	2	34	17.0	20	0	1	4	4.0	4	0															
Nov 16	@	Pit	L	S	0	0	-	0	0	0	0	-	0	0															
Nov 26	@	Ind	W	р	1	8	8.0	8	0	0	0	-	0	0															
Dec 3		Hou	W	p	2	15	7.5	15	0	0	0	_	0	0															

				TAYV	VAN T	AYLOF	R'S NE	L STA	ristic:	S				
REGU	LAR SEASON				RECI	EIVING				RUSH	IING			
Year	Team	GP	GS	No	Yds	Avg	Lg	TD	Att	Yds	Avg	Lg	TD	
2017	Tennessee	16	4	16	231	14.4	53t	1	8	43	5.4	17	0	
NFL T	otals	16	4	16	231	14.4	53t	1	8	43	5.4	17	0	
PLAY	OFFS				RECI	EIVING				RUSH	IING			
Year	Team	GP	GS	No	Yds	Avg	Lg	TD	Att	Yds	Avg	Lg	TD	
2017	Tennessee	2	0	2	9	4.5	5	0	0	0	-	0	0	
NFL T	otals	2	0	2	9	4.5	5	0	0	0	-	0	0	

Single-Game Highs

Receptions - 3 at Cleveland (10/22/17)

Receiving Yards - 61 vs. Indianapolis (10/16/17)

Long Reception - 53t vs. Indianapolis (10/16/17)

Receiving Touchdowns - 1 vs. Indianapolis (10/16/17)

Rushes - 2 at Jacksonville (9/17/17)

Rushing Yards - 16 at Jacksonville (9/17/17)

Long Rush - 17 at Jacksonville (9/17/17)

Playoff Single-Game Highs

Receptions - 1 (Twice, last at New England 1/13/18)

Receiving Yards - 5 at New England (1/13/18)

Long Reception - 5 at New England (1/13/18)

Additional Statistics

Special Teams Tackles - 7 (2017)

Misc. Tackles - 3 (2017)





PRO: The Titans acquired John Theus late in the 2018 offseason to bring competition to the offensive tackle position. The 6-foot-6-inch, 303-pounder was originally selected by the San Francisco 49ers in the fifth round of the 2016 NFL Draft. The University of Georgia product spent the majoirty of the 2017 season as a member of the Carolina Panthers. Prior to arriving in Nashville, Theus spent part of the 2018 offseason with the New Orleans Saints.

TITANS TIDBITS:

- In 2013, Theus took a mission trip to Haiti during spring break where he worked in a village. In the morning, he painted houses and tilled the land and in the afternoon he led Bible study.
- Theus' brother, Nathan, played long snapper at Georgia (2012-15) and the two went through the NFL Draft process together in 2016.

CAREER TRANSACTIONS:

- The Jacksonville, Fla., native was originally selected by the San Francisco 49ers in the fifth round (145th overall) of the 2016 NFL Draft.
- Waived by the 49ers on Sept. 13, 2017.
- Claimed by the Carolina Panthers off waivers from the 49ers on Sept. 14, 2017.
- Waived by the Panthers on Feb. 26, 2018.
- Claimed by the New Orleans Saints off waivers from the Panthers on Feb. 27, 2018.
- Waived by the Saints on May 16, 2018.
- Claimed by the Titans off waivers from the Saints on May 17, 2018.

SEASON RECAPS:

2017 (0/0 - San Francisco; 0/0 - Carolina): Was inactive for one game with the 49ers before being released. Claimed off waivers by the Panthers and was inactive for 10 games before being placed on injured reserve on Dec. 2, 2017.

2016 (4/1 - San Francisco): Appeared in the final four games of his rookie season and made one start. Was inactive for the first 12 games.

• At Los Angeles Rams (12/24), made his first NFL start at right tackle.

COLLEGE:

- In four seasons at Georgia, played in 53 games with 48 starts for the Bulldogs.
- As a senior (2015), started all 13 games and was voted the Bulldogs overall team captain and also won one of four Coaches' Leadership Awards. Also earned First-Team All-SEC honors.
- As a junior (2014), started all 13 games and earned AP Honorable Mention All-SEC honors as the offense led the SEC in rushing (257.8 yds. per game).
- As a sophomore (2013), played in 13 games with eight starts and was part of an offense that ranked second in the SEC in passing.
- As a true freshman (2012), was named to The Sporting News All-America Freshman Team. Started all 14 games and became just the third true freshman to start at tackle in a season opener for Georgia since freshmen became eligible in 1973. Was also named to the SEC First Year Academic Honor Roll.
- Majored in human development & family science at Georgia.

PERSONAL:

 Attended The Bolles School (Jacksonville, Fla.) and earned 2011 USA Today First-Team All-America honors. After the season, Theus played in the U.S. Army All-American Bowl.

- Helped lead Bolles to the FHSAA state titles in 2009 and 2011, as well as an undefeated season and district title in 2010.
- Also competed in shot put and discus on the track and field team.
- Born John Bailey Theus on Jan. 19, 1994 in Jacksonville, Fla.

JOHN THEUS' NFL STATISTICS

REGU	LAR SEASON		
Year	Team	GP	GS
2016	San Francisco	4	1
2017	SF/Carolina	0	0
NFL T	otals	4	1

Starts Breakdown:

2016 - RT 1





Pro Bowl: 2017

PRO: Brynden Trawick is a versatile defensive back that has excelled on special teams in his first five NFL seasons. He joined the Titans after spending time with the Baltimore Ravens and Oakland Raiders. Trawick, a former undrafted free agent, made an impact as a core member of the Titans' special teams coverage units. In 2017, he was elected to his first career Pro Bowl as a special teamer.

CAREER HIGHLIGHTS:

- In 2017, Trawick was named to his first career Pro Bowl as a special teamer. Posted a team-best and career-high 17 special teams tackles.
- In 2016, Trawick led the Raiders with a career-best 14 special teams tackles.

TITANS TIDBITS:

 Trawick's father, George, was the head basketball coach at DeVry University in the early 1990s. He coached in the highest-scoring men's basketball game in NCAA history, regardless of division classification. On Jan. 12, 1992, Troy State University defeated DeVry 258–141 in a game that is considered to have established several unbreakable records.

CAREER TRANSACTIONS:

- The Marietta, Ga., native was originally signed by Baltimore Ravens as an undrafted free agent on May 3, 2013.
- Waived by the Ravens on Sept. 23, 2013 and signed to the team's practice squad two days later.
- Signed by the Ravens to the active roster from their practice squad on Oct. 30, 2013.
- Signed by Oakland Raiders as a free agent on March 16, 2016.
- Signed by the Titans as an unrestricted free agent on March 11, 2017.

SEASON RECAPS:

2017 (16/0, 2/0 - Tennessee): Named to his first career Pro Bowl. Played in all 16 games as a reserve in his first season with the Titans and led the team with a career-high 17 special teams tackles. Saw action as a reserve in both postseason contests and notched two special teams stops. Led or tied for the team lead in special teams tackles eight times in 2017 (vs. OAK, at JAX, vs. SEA, at HOU, at CLE, vs. HOU, at ARZ, at KC).

- Against Oakland (9/10), saw action as a reserve on special teams in his Titans debut and tied for the team lead with a special teams tackle. Played limited snaps as a reserve safety.
- At Jacksonville (9/17), tied for the team lead with two special teams tackles on coverage units.
- Against Houston (12/3), tied for the team lead with two special teams tackles on coverage units.
- At Arizona (12/10), led the team with five special teams tackles on coverage units.
- At Kansas City (1/6), tied for the team lead with two special teams tackles on coverage units.

2016 (15/0, 1/0 - Oakland): Played as a reserve in 15 games and led the team with 14 special teams tackles. Collected nine tackles and an interception on defense. Was inactive for one contest. Saw action as a reserve in the postseason contest and amassed three tackles.

- At New Orleans (9/11), made his Raiders debut and saw all of his action on special teams. Tied for the team lead with two special teams tackles.
- Against Atlanta (9/18), recorded two special teams tackles.
- At Baltimore (10/2), tied for a team-high two tackles on special teams.
- Against San Diego (10/9), added to his team lead in special teams tackles, notching two stops on coverage units.

• At Denver (1/1), with Karl Joseph inactive and an early injury to Nate Allen, was forced into the safety role and recorded his first career interception on the following play from scrimmage after the Raiders' first score of the game. Collected a career-best nine tackles, one interception and one pass defensed in his first action on defense this season, while also notching his team-leading 14th special teams tackle.

• At Houston (1/7), notched three stops on defense, while seeing extensive playing time on special teams.

2015 (16/1 - Baltimore): Saw action in all 16 games with a start. Registered a team-high nine special teams stops and a then career-high seven tackles and a pass defensed on defense.

- Against Cincinnati (9/27), recorded his first career pass defensed and two special teams tackles.
- Against Cleveland (10/11), tallied two special teams tackles.
- At Arizona (10/26), made his first career start at safety and posted four tackles.
- At Cincinnati (1/3), notched a special teams stop and a tackle on defense in the season finale.

2014 (14/0, 2/0 - Baltimore): Saw action as a reserve in 14 games and totaled four special teams tackles and three tackles on defense. Saw action on special teams in both postseason contests.

- Against Carolina (9/28), recorded his first career tackles on defense, finishing with two solo stops.
- At Indianapolis (10/5), posted one tackle on defense and one special teams stop.

2013 (8/0 - Baltimore): Appeared in eight games and tied for third on the team with eight special teams tackles. Played in three games before spending the next four weeks on the team's practice squad. Signed to the Ravens' active roster again on Oct. 30. Was inactive for four games.

- At Denver (9/5), saw action in his first career NFL game and recorded a special teams tackle.
- Against Cleveland (9/15), led the team with a then career-high two solo special teams.
- Against Cincinnati (11/10), led the team with two solo special teams tackles.

COLLEGE:

- Spent time at Troy University, Northeast Mississippi Community College and Michigan State during his collegiate career.
- As a senior (2012), earned first-team All-Sun Belt honors after recording 83 tackles, three interceptions and four passes defensed.
- As a junior (2011), was the only player in the Sun Belt to average doubledigit tackles (10.2 per game), while ranking 16th in the NCAA with his tackles-per-game total. Amassed 123 tackles and led the Trojans in tackles in eight games. Also posted a fumble recovery, two pass breakups and 2.5 tackles for loss.
- Spent the 2010 season playing for Northeast Mississippi Community College, where he recorded 58 tackles, nine tackles for loss, an interception, six passes defensed, four forced fumbles and two fumble recoveries.
- As a redshirt freshman (2009), provided depth and saw action on special teams at Michigan State.
- In 2008, redshirted as a true freshman at Michigan State.
- Majored in social science at Troy.

PERSONAL

• Attended Sprayberry (Marietta, Ga.) High School. Was a three-year

starter and two-time All-League and All-County selection.

- As a senior in 2007, recorded 69 tackles, an interception, two fumble recoveries and two blocked extra points. Totaled more than 600 all-purpose yards, four touchdowns, caught 15 passes for 195 yards and rushed 17 times for 156 yards during his final high school season.
- As a junior, registered 78 tackles and three interceptions, returning two picks for touchdowns. Had eight receptions for 278 yards (34.8 avg.) in 2006
- Started at linebacker as a sophomore and intercepted two passes.
- Also participated in track and field for the Yellow Jackets and finished third in the long jump (20-10.5) in Region 6AAAAA as a junior.
- Last name is pronounced TRAH-wick.
- Follow Trawick on Twitter at @YoungTrawick_.
- Follow Trawick on Instagram at @bt_riseabove.
- Born Brynden George Trawick on Oct. 23, 1989 in Marietta, Ga.

								BR'	ΥN	D	ΞN	T	R	A۱	V	IC	K	'S '	ITA	NS	G/	M	E-	B/	/-(A£	ΜE										
2017 Ter	nessee '	Titans	5																Dec 3	Hou	W	р	0	0	0	0.0	0.0	0	0	0	0	0	0	0)	0	2
Date	Opp	W/L	P/S	Tot S	olo A	sst	Sk	- Yds	QBP	TFL	Int - \	/ds -	TD I	PD F	FF	R - Y	ds S	pΤ	Dec 10	@ Ari	L	p	0	0	0	0.0	0.0	0	0	0	0	0	0	0)	0	5
Sept 10	Oak	L	p	0	0	0	0.0	0.0	0	0	0	0	0	0	0	0	0	1	Dec 17	@ SF	L	p p	0	0	0	0.0	0.0	0	0	0	0	0	0	0)	0	0
Sept 17	@ Jax	W	p	0	0	0	0.0	0.0	0	0	0	0	0	0	0	0	0	2	Dec 24	LAR	L	p	0	0	0	0.0	0.0	0	0	0	0	0	0	0)	0	0
Sept 24	Sea	W	p	0	0	0	0.0	0.0	0	0	0	0	0	0	0	0	0	1	Dec 31	Jax	W	p	0	0	0	0.0	0.0	0	0	0	0	0	0	0)	0	1
Oct 1	@ Hou	L	p	0	0	0	0.0	0.0	0	0	0	0	0	0	0	0	0	1	Totals		9-7	16/0	0	0	0	0.0	0.0	0	0	0	0	0	0	0)	0 ′	17
Oct 8	@ Mia	L	p	0	0	0	0.0	0.0	0	0	0	0	0	0	0	0	0	1	Playoffs																		
Oct 16	Ind	W	p	0	0	0	0.0	0.0	0	0	0	0	0	0	0	0	0	0	Jan 6	@ KC	W	р	0	0	0	0.0	0.0	0	0	0	0	0	0	0)	0	2
Oct 22	@ Cle	W	p	0	0	0	0.0	0.0	0	0	0	0	0	0	0	0	0	1	Jan 13	@ NE	L	p	0	0	0	0.0	0.0	0	0	0	0	0	0	0)	0	0
Nov 5	Bal	W	p	0	0	0	0.0	0.0	0	0	0	0	0	0	0	0	0	1	Totals		1-1	2/0	0	0	0	0.0	0.0	0	0	0	0	0	0	0)	0	2
Nov 12	Cin	W	р	0	0	0	0.0	0.0	0	0	0	0	0	0	0	0	0	1																			
Nov 16	@ Pit	L	p	0	0	0	0.0	0.0	0	0	0	0	0	0	0	0	0	0																			
Nov 26	@ Ind	W	p	0	0	0	0.0	0.0	0	0	0	0	0	0	0	0	0	0																			

				В	RYNI	DEN	TRA	WIC	:K'S	NFL	ST/	ATIS	TICS	5					
REGU	LAR SEASON			TAC	KLES						INT	ERCE	PTIOI	NS		FUN	/BLE	S	
Year	Team	GP	GS	Tot	Solo	Asst	Sk	Yds	QBP	TFL	No	Yds	Lg	TD	PD	FF	FR	Yds	SpT
2013	Baltimore	8	0	0	0	0	0.0	0.0	NA	NA	0	0	-	0	0	0	0	0	8
2014	Baltimore	14	0	3	2	1	0.0	0.0	NA	NA	0	0	-	0	0	0	0	0	4
2015	Baltimore	16	1	7	5	2	0.0	0.0	NA	NA	0	0	-	0	1	0	0	0	9
2016	Oakland	15	0	9	7	2	0.0	0.0	NA	NA	1	0	-	0	1	0	0	0	14
2017	Tennessee	16	0	0	0	0	0.0	0.0	0	0	0	0	-	0	0	0	0	0	17
NFL T	otals	69	1	19	14	5	0.0	0.0	0	0	1	0	-	0	2	0	0	0	52
PLAY	OFFS			TAC	KLES						INT	ERCE	PTIOI	NS		FUN	/BLE	S	
Year	Team	GP	GS	Tot	Solo	Asst	Sk	Yds	QBP	TFL	No	Yds	Lg	TD	PD	FF	FR	Yds	SpT
2014	Baltimore	2	0	0	0	0	0.0	0.0	NA	NA	0	0	-	0	0	0	0	0	0
2016	Oakland	1	0	3	2	1	0.0	0.0	NA	NA	0	0	-	0	0	0	0	0	0
2017	Tennessee	2	0	0	0	0	0.0	0.0	0	0	0	0	-	0	0	0	0	0	2_
NFL T	otals	5	0	3	2	1	0.0	0.0	0	0	0	0	-	0	0	0	0	0	2
Single	-Game Highs								Play	voff Si	nale-	Game	High	s					

Single-Game Highs

Tackles - 9 at Denver (1/1/17) Interceptions - 1 at Denver (1/1/17)

Passes Defensed - 1 (Twice, last at Denver 1/1/17)

Playoff Single-Game Highs

Tackles - 3 at Houston (1/7/17)

Special Teams Tackles - 2 at Kansas City (1/6/18)



82 DELANIE WALKER

TIGHT END • 6'2" • 248 LBS • COLLEGE: CENTRAL MISSOURI ACQUIRED: UNRESTRICTED FREE AGENT (SF) - 2013 NFL EXPERIENCE (NFL/TITANS): 13/6 • HOMETOWN: POMONA, CALIF.

GAMES PLAYED/GAMES STARTED: 175/95 (PLAYOFFS: 6/4)



Captain: 2015, 2016, 2017



Pro Bowl: 2015, 2016, 2017



Community Man of the Year: 2013 (TEN), 2015 (TEN)

PRO: The Titans targeted Delanie Walker early in the 2013 free agency period to bring physicality, versatility and leadership to the offense. He has delivered that and more, becoming one of the NFL's top play-making tight ends. The tight end brings a unique element to the offense and poses match-up problems for defenses with his ability to line up in the backfield, on the line, in the slot and as a wideout. The 6-foot-2-inch, 248-pounder spent the first seven years of his career with the San Francisco 49ers after being selected in the sixth round of the 2006 NFL Draft. His first five seasons in Tennessee arguably resulted in the best five-year stretch in franchise history by a player at his position. During that time period, his 356 receptions and 4,156 receiving yards (to go with 26 touchdowns) set a franchise high for a tight end in any consecutive five-year period. During that timespan, his reception total led all NFL tight ends and his yardage total ranked third among all NFL tight ends. In 2015, he set the singleseason franchise records among tight ends with 94 receptions and 1,088 receiving yards, leading to his first career Pro Bowl invitation.

CAREER HIGHLIGHTS:

- During his first five seasons with the Titans (2013-2017), Walker leads all NFL tight ends with 356 receptions and ranks third in the NFL with 4,156 vards.
- In 2017, Walker was named to his third consecutive Pro Bowl after leading the team with 74 receptions and 807 receiving yards. He earned Offensive MVP honors in the Pro Bowl after catching two touchdown passes, including an 18-yard, game-winning score late in the fourth quarter.
 In 2016, Walker was named to his second consecutive Pro Bowl
- In 2016, Walker was named to his second consecutive Pro Bowl after tying for the team lead with 65 receptions and finishing second on the squad with 800 receiving yards and a career-high seven receiving touchdowns.
- In 2015, Walker was named to his first Pro Bowl. He set new team records among tight ends with 94 receptions and 1,088 receiving yards, and he caught six touchdown passes for the second time in three years (2013). He broke his own receiving yardage record (890 in 2014) and Frank Wycheck's reception record (70 in 1998 and 2000) for franchise tight ends.
- On the team's all-time single-season receptions list, regardless of position, Walker tied wide receiver Kendall Wright (94 receptions in 2013) for the fifth-highest total in 2015. Walker's 94 receptions tied Jason Witten (94 catches in 2009 and 2010) for the 10th-highest total in NFL history by a tight end.
- In 2014, Walker's team-leading 890 receiving yards set a career high and marked the highest total in franchise history by a tight end, eclipsing Frank Wycheck's 768 receiving yards in 1998. Walker's 63 receptions in 2014 also led the team, set a career high, and tied for fourth in team annals.
- In 2013, Walker's first season in Tennessee, he totaled 60 receptions for 571 yards and six touchdowns, setting career highs in all three categories. Also, he became the only tight end in franchise history other than Titans Ring of Honor member Frank Wycheck (1997–2001) to reach 60 receptions in a single season. Walker's six touchdown receptions tied for fourth place in franchise history among tight ends and were the most since Wycheck's six in 1996.
- In 2012, Walker played an integral role in the 49ers' second consecutive playoff season, as he teamed with Vernon Davis to form one of the NFL's top tight-end duos. He saw action in all 16 regular-season games with four starts and set a career high with 344 yards and three touchdowns (matched career high) on 21 receptions. His average of 16.4 yards per catch was the highest among all NFL tight ends with 20 or more catches.
- During the 2012 playoffs, Walker appeared in all three games and started

in Super Bowl XLVII. In the Super Bowl, he recorded three receptions for 48 yards.

• In 2010, he played in 14 games with eight starts and tallied a then-careerbest 29 receptions for 331 yards.

TITANS TIDBITS:

- Walker was named the Tennessee Titans Community Man of the Year in 2013 and 2015, due in large part to his tireless work with Mothers Against Drunk Driving. He teamed with MADD to help raise awareness of the dangers of drinking and driving after losing his aunt and uncle in a horrific accident near New Orleans after Super Bowl XLVII. The morning after San Francisco's loss to Baltimore at the Superdome, an alleged drunk driver killed Alice and Bryan Young only hours after Walker hugged Alice and Bryan at the team's postgame party. In addition to his work with MADD, Walker is an ambassador with the Tennessee Governor's Highway Safety Office's "Booze It and Lose It" campaign.
- In April 2017, Walker took part in an eight-day overseas trip to the Middle East to visit U.S. servicemen and women as part of a United Service Organization tour. The group was on their USO tour, and visiting an Army base in Kuwait, when Syrian president Bashar al-Assad launched a chemical attack against civilians in his country on April 4. The NFL players traveled to another region in the Middle East the following day, unsure if their scheduled visit with Marines and Air Force airmen would be allowed to proceed. The group was eventually cleared for the visit, but before they could leave one base, military police boarded their bus and forced the players to delete any pictures and videos taken at the base from their cameras and cell phones.
- In 2014, Walker established the Delanie Walker Gives Back Foundation (delaniewalker.org) to provide inner city and low-income children with the educational opportunities and resources to reach their full potential and beat the odds.
- During the 2016 offseason, Walker spearheaded a benefit dinner and auction for his foundation called "Carving It Up with Delanie Walker." He also launched "Delanie Walker's Imagination Station" at Fall-Hamilton Elementary School in collaboration with Scholastic Book Fairs to provide a new fully-furnished reading room for students.
- Walker was one of five finalists for the NFL's 2015 Byron "Whizzer" White Award, which recognizes community service.
- During the 2015 and 2016 offseasons, the Delanie Walker Gives Back Foundation hosted a Celebrity Go-Karting Challenge, raising more than \$75,000 to benefit the foundation. Walker launched the non-profit to provide inner-city and low-income children with the educational opportunities and resources to reach their full potential and beat the odds. Proceeds from the go-karting event will help fund community outreach programs such as Back to School COOL, Delanie's Imagination Stations, and College Bound. Walker's offseason also includes hosting a youth football camp.
- Over the years, Walker has owned quite a selection of cars, ranging from classics to newer models. His collection has included a 1964 Chevy Impala, 1972 Buick Skylark, 1989 Camaro IROC-Z28 and 2010 F250 truck. Walker's passion for cars can be traced back to his childhood, where he would spend countless hours refurbishing old autos with the help of his friend's father, who was a mechanic. "Growing up we didn't have much money, so we would buy cars from the junkyard and fix them up. We'd spend all day taking off parts and replacing them, just like new. The most important lesson I learned was 'the way you take it off is the way you put it back on." Walker admits that cars these days have become more advanced and that he is only comfortable working on models that are pre-

1990. After his playing days are over, he envisions owning a car restoration shop.

- Having grown up in a tough neighborhood, Walker knows first-hand how difficult it is to overcome obstacles in order to achieve one's goals. During his time in San Francisco, he visited delinquent youths across the Bay Area, making it a point to share his story and give positive reinforcement to those who can relate to him. "It's very important that people know about what I've been through. You can grow up in the worst neighborhood and still make it to the NFL. That's why I want kids, especially in the Bay Area, to understand that you can overcome those situations, because I did."
- For a 248-pound tight end, Walker makes a lot of tacklers miss. His speed on the field can be linked to his success on the track as a high school senior. Despite lettering only one year, he won the Division III 100m (10.6) and long jump (21-5) titles, while also serving as a member of the winning 4x100m relay team at the 2002 Miramonte League Meet. Delanie's younger brother, Anthony, competed in the 400m and 4x400m at the collegiate level, and has his hopes set on making the Olympic team one day.
- On Feb. 14, 2015, Walker was inducted into the Central Missouri Athletic Hall of Fame.

CAREER TRANSACTIONS:

- The Pomona, Calif., native was selected by the 49ers in the sixth round (175th overall) of the 2006 NFL Draft.
- Signed by the Titans as an unrestricted free agent on March 14, 2013.

SEASON RECAPS:

2017 (16/11, 2/2 - Tennessee): Named to his third consecutive Pro Bowl and won Offensive MVP honors after catching four passes for 29 yards and two touchdowns. Played in all 16 games with 11 starts at tight end and led the team with 74 receptions and 807 receiving yards. Ranked second on the squad with three receiving touchdowns. Started at tight end in both postseason contests and tied for the team lead with nine receptions for a team-best 123 yards. Reached the 800-yard receiving mark for the fourth consecutive season while no other tight end in franchise history has a single 800-yard receiving season. Reached the 5,000-yard career receiving mark at Houston (10/1/17). Became the 10th player in franchise history to record 300 receptions at Houston (10/1/17). Moved into sole possession of ninth place on the team's all-time receptions list at Cleveland (10/22/17), passing former Titans wide receiver Nate Washington (307). Recorded his 323rd reception as a member of the Titans against Cincinnati (11/12/17), passing former Oilers wide receiver Curtis Duncan (322) for eighth place on the franchise's all-time receptions list. Registered his first career rushing touchdown at Jacksonville (9/17/17). Registered his fifth consecutive seasons with at least 60 receptions, becoming only the fourth player and second tight end in franchise history to accomplish the feat. Led or tied for the team lead in receptions 12 times in 2017 (vs. OAK, at JAX, at HOU, at CLE, vs. BAL, vs. CIN, at PIT, at IND, vs. HOU, at ARZ, vs. JAX, at KC). Led the team in receiving yards nine times in 2017 (vs. OAK, at JAX, at HOU, at CLE, vs. BAL, vs. CIN, at IND, vs. HOU, at KC).

- Against Oakland (9/10), started at tight end and led the team with seven receptions and 76 receiving yards. Both totals were the best of Walker's career in a Week 1 performance. Delivered a punishing block during Marcus Mariota's 10-yard touchdown run off left end with 6:58 remaining in the first quarter. Extended the Titans' second scoring drive with a 10-yard grab on third-and-six in the second stanza.
- At Jacksonville (9/17), played as a reserve at tight end and led the team with four receptions and 61 receiving yards. Scored his first career rushing touchdown on his lone carry. Kept the Titans' opening scoring drive alive with a eight-yard grab on third-and-six in the first quarter. Extended the Titans' third scoring drive with a 19-yard catch on third-and-11 in the third stanza. Increased the Titans lead to 23-3 with a one-yard touchdown run on a jet sweep with 2:49 left to play in the third quarter.
- At Houston (10/1), started at tight end and tied for the team lead with three receptions for a team-best 51 receiving yards. Set up the Titans' opening touchdown with a 21-yard reception in the second quarter. On a 21-yard reception, he reached the 5,000-yard career receiving mark. Became the 10th player in franchise history to reach 300 receptions with the Titans.
- At Cleveland (10/22), started at tight end and led the team with seven catches and 63 receiving yards. With his first reception of the game, he moved into sole possession of ninth place on the team's all-time receptions list, passing former Titans wide receiver Nate Washington (307). Extended the Titans' second scoring drive with a seven-yard reception on third-andfive in the second quarter.
- Against Baltimore (11/5), played as a reserve at tight end and led the

team with five receptions and 71 receiving yards. Helped set up the Titans' game-winning touchdown with a 25-yard reception over the middle in the fourth quarter.

- Against Cincinnati (11/12), started at tight end and led the team with six catches and 63 receiving yards. Extended the Titans' opening touchdown drive with a six-yard catch on third-and-four in the first quarter. On his fourth catch of the day, recorded his 323rd reception as a member of the Titans, passing former Oilers wide receiver Curtis Duncan (322) for eighth place on the franchise's all-time receptions list.
- At Indianapolis (11/26), played as a reserve at tight end and tied for the team lead with four receptions for a team-high 63 receiving yards and a touchdown. On his first reception of the game, a 14-yarder, became the sixth player in franchise history to record 50 receptions in at least five different seasons and only the fifth to do so in five consecutive seasons. Set up the Titans' second field goal with a 37-yard reception in the first quarter. Cut the Colts' lead to 16-13 with a two-yard touchdown grab late in the third quarter.
- Against Houston (12/3), started at tight end and led the team with five receptions and 63 receiving yards with a touchdown. Extended the Titans' second touchdown drive with a 18-yard catch along the sideline on third-and-eight in the third stanza. Gave the Titans a 17-10 lead with a 24-yard touchdown grab late in the third quarter. Recorded his 25th touchdown reception in a Titans uniform and in doing so, he tied former Titans wide receiver Drew Bennett (25) for the 10th place on the franchise's all-time list for career touchdown receptions. Extended his streak to 79 consecutive individual games with at least one reception, dating back to his final seven games with the San Francisco 49ers in 2012. It was also his 72nd game as a member of the Titans with at least one catch and put him ahead of former wide receiver Nate Washington (71 consecutive games) for the fifth-longest such streak in franchise history.
- At San Francisco (12/17), started at tight end and hauled in five receptions for 37 yards with a touchdown. Cut the 49ers' lead to 16-10 with a four-yard touchdown catch in the back of the end zone with 29 seconds left to play in the first half. It also was his 26th touchdown catch as a member of the Titans, which surpassed former wide receiver Drew Bennett's career total (25) for 10th place on the franchise's all-time touchdown receptions list.
- Against Jacksonville (12/31), played as a reserve at tight end in his 175th career regular season game and tied for the team lead with three catches for 19 yards.
- At Kansas City (1/6), started at tight end and led the team with six catches for 74 yards. Kept the Titans' second touchdown drive alive with a 14-yard catch on third-and-10 on the final play of the third quarter. Converted a critical third down with a nine-yard grab on third-and-three during the Titans' game-winning touchdown drive in the fourth quarter.

2016 (15/9 - Tennessee): Named to the Pro Bowl. Played in 15 games with nine starts at tight end. Tied for the team lead with 65 receptions and finished second on the squad with 800 receiving yards. Ranked second on the club with a career-high seven receiving touchdowns. Was inactive in one game. Has four career 100-yard receiving performances, including one in 2016 (vs. GB). Led the team in receiving yards five times in 2016 (at DET, at MIA, vs. IND, vs. GB, vs. DEN). Led or tied for the team lead in receptions six times in 2016 (at MIA, vs. IND, vs. JAX, vs. GB, vs. DEN, at KC).

- At Detroit (9/18), saw significant action as a reserve at tight end and led the team with 83 receiving yards on six catches including a touchdown. Hauled in a 32-yard catch over the middle in the first quarter. Cut the Lions' lead to 15-10 with a 30-yard touchdown grab on the first play of the fourth quarter. With the touchdown reception, his 17th as a member of the Titans, he tied Dave Casper for fourth place on the franchise's touchdown receptions list among tight ends.
- At Houston (10/2), started at tight end and grabbed two receptions for 34 yards. Set up the Titans' first field goal with his 350th career reception, a 24-yard catch to the Texans' 35-yard line in the first quarter.
- At Miami (10/9), played as a reserve at tight end and tied for the team lead with five catches for a team-best 66 receiving yards with a touchdown. Kickstarted the Titans' first touchdown drive with a 29-yard reception over the middle in the first quarter. Gave the Titans a 21-14 halftime lead with a 20-yard touchdown reception with 47 seconds remaining in the first half. It marked his 18th touchdown in a Titans uniform, which moved him past Dave Casper (17) for fourth in franchise history among tight ends.
- Against Indianapolis (10/23), started at tight end in his 150th career regular season game and led the team with seven receptions and 84 receiving yards with a touchdown. Extended the Titans' opening touchdown drive with a 14-yard grab on third-and-three in the first quarter. Set up the Titans'

second touchdown by drawing a 27-yard pass interference penalty at the Colts' two-yard line late in the second quarter. Evened the score at 20-20 with a seven-yard touchdown catch on third-and-seven with 12:39 left to play in the fourth quarter. Converted a third-and-six with a leaping 26-yard reception during the Titans' final scoring drive in the fourth quarter.

- Against Jacksonville (10/27), started at tight end and tied for the team lead with four receptions for 75 yards.
- At San Diego (11/6), started at tight end and snared five receptions for 42 yards with a touchdown. Kickstarted the Titans' first touchdown drive with a 20-yard catch down the left sideline in the second quarter. Cut the Chargers' lead to 33-28 with an eight-yard touchdown grab with 9:51 left to play in the fourth quarter.
- Against Green Bay (11/13), played as a reserve at tight end and led the team with nine receptions for 124 yards with a touchdown. Set up the Titans' second touchdown with a 41-yard catch-and-run down the right sideline in the first quarter. Gave the Titans a 14-0 lead by hauling in a 10-yard touchdown pass from DeMarco Murray on a halfback pass with 6:58 remaining in the first quarter. Converted a pair of third downs during the Titans' third touchdown drive: a 14-yard reception on third-and-seven and a 19-yard catch on third-and-three.
- At Chicago (11/27), saw significant action as a reserve at tight end and snagged three receptions for 50 yards with a touchdown. Set up the Titans' opening touchdown with a 38-yard grab over the middle late in the opening stanza. Kept the Titans' initial touchdown drive alive with an eight-yard reception on third-and-six in the first quarter. Gave the Titans a 14-7 lead with a four-yard touchdown grab on third-and-goal in the second quarter.
- At Kansas City (12/18), played as a reserve at tight end and led the team with six receptions for 55 yards. Converted a pair of third downs during the Titans' final touchdown drive: a 16-yard catch on third-and-five and a 14-yard reception on third-and-10 in the fourth quarter. Set up the Titans' game-winning field goal by hauling in a 15-yard reception on third-and-four late in the fourth quarter.
- At Jacksonville (12/24), started at tight end and hauled in three receptions for 23 yards with a touchdown. Set a new career high with his seventh touchdown reception on a 14-yard toss from Matt Cassel on third-and-eight with 8:42 left to play in the final quarter.

2015 (15/10 - Tennessee): Named to the Pro Bowl. Played in 15 games with 10 starts at tight end. Led the team, all NFL tight ends and ranked ninth in the NFL with a career-high 94 receptions. Led the team and ranked tied for 11th in the AFC with a career-best 1,088 receiving yards. Led the team and tied a career-high with six receiving touchdowns. Set the franchise record for tight ends with 94 catches and 1,088 receiving yards. Became the ninth tight end in NFL history to reach 90 receptions in a season, and those nine players have produced 17 total 90-catch seasons. Was inactive for one contest. His receiving yardage total of 1,978 yards from 2014-15 is the highest two-year total in franchise history by a tight end. Posted one of his three career 100-yard receiving performances (at JAX). Led or tied for the team lead in receptions 12 times in 2015 (vs. IND, vs. BUF, vs. MIA, vs. ATL, at HOU, at NO, at JAX, vs. OAK, vs. JAX, at NYJ, vs. HOU, at IND). Led the team in receiving yards nine times (vs. MIA, vs. ATL, at HOU, at NO, vs. CAR, at JAX, vs. OAK, at NYJ, at IND). Collected a career-high two receiving touchdowns at New Orleans (11/8/15) and at New England (12/20/15).

- At Tampa Bay (9/13), started at tight end and caught three passes for 43 yards with a touchdown before leaving the game in the third quarter with an injury. Extended the Titans' opening touchdown drive with a 22-yard grab on third-and-10 in the first quarter. Gave the Titans a 35-7 advantage with a one-yard touchdown catch on third-and-one with 48 seconds remaining in the first half.
- Against Indianapolis (9/27), started at tight end and tied for the team lead with seven receptions for 68 yards. In the second quarter, his first reception of the game (six yards) gave him his 250th career NFL reception. Extended the Titans' first touchdown drive with a 19-yard reception on third-and-13 in the second stanza. Walker passed the 3,000-yard receiving mark for his career with the catch. Kept the Titans' final touchdown drive alive with a 13-yard catch on third-and-10 in the fourth quarter.
- Against Miami (10/18), led the team with eight receptions and 97 receiving yards.
- Against Atlanta (10/25), started at tight end and led the team with seven catches and 55 receiving yards. With an eight-yard reception in the third quarter, became the fifth tight end in franchise history to reach 150 catches with the club.
- At Houston (11/1), played as a reserve at tight end and led the team with six receptions and 62 receiving yards. Extended the Titans' opening

scoring drive with a six-yard reception on third-and-one in the first quarter.

• At New Orleans (11/8), played as a reserve at tight end and led the team with seven receptions, 95 receiving yards and two touchdowns. Cut the

- with seven receptions, 95 receiving yards and two touchdowns. Cut the Saints' lead to 14-10 by hauling in a deflected pass from Marcus Mariota and racing 61 yards for a touchdown with a minute left to play in the opening stanza. Got open in the back of the end zone and hauled in a two-yard touchdown pass with 8:08 remaining in the second quarter. Snared a two-point conversion to even the score at 28-28 with 7:06 left to play in the fourth quarter.
- Against Carolina (11/15), started at tight end and led the team with 52 receiving yards on three receptions. Extended the Titans' first touchdown drive with a 21-yard catch on third-and-12 in the first guarter.
- At Jacksonville (11/19), started at tight end and led the team with eight receptions and 109 receiving yards.
- Against Oakland (11/29), started at tight end and led the team with six receptions and 91 receiving yards. Kickstarted the Titans' first touchdown drive with a 36-yard grab in the first quarter, which also was the 300th reception of his 10-year career.
- Against Jacksonville (12/6), led the team with eight catches for 92 yards with a touchdown. Extended the Titans' second touchdown drive with a 29-yard reception on third-and-seven in the second quarter. Increased the Titans' lead to 14-6 with a seven-yard touchdown catch on third-and-seven in the second stanza.
- At N.Y. Jets (12/13), started at tight end and led the team with seven receptions and 71 receiving yards. In the fourth quarter, recorded his fourth reception of the game and on the catch—his 71st of the season—he broke Frank Wycheck's franchise record for the most receptions in a season by a tight end.
- At New England (12/20), started at tight end and caught two passes for 64 yards with two touchdowns. Hauled in a seven-yard touchdown pass from Zach Mettenberger with 10:05 left to play in the third quarter. Collected his second touchdown of the afternoon with a 57-yard catch-andrun rumble down the right sideline with 6:52 left to play in the fourth quarter. On a 57-yard touchdown reception, broke his own franchise record for the most receiving yards in a season by a tight end.
- Against Houston (12/27), played as a reserve at tight end and led the team with nine catches for 59 yards. In the first quarter, caught his 200th reception as a member of the Titans.
- At Indianapolis (1/3), started at tight end and led the team with nine catches and 94 receiving yards. Rushed once for 36 yards. With a 13-yard catch in the first quarter, became the first tight end in franchise history to reach 1,000 receiving yards in a season. Extended the Titans' second touchdown drive with a 17-yard catch on third-and-seven in the second quarter. On the next play, took a handoff on a reverse and scampered for 36 yards down the right sideline in the second stanza. Extended the Titans' scoring drive in the third quarter with an 11-yard reception on third-and-one. Kept the Titans' fourth-quarter touchdown drive alive with a nine-yard catch on third-and-four.
- 2014 (15/14 Tennessee): Played in 15 games with 14 starts at tight end and led the team with a career-high 63 receptions. Led the team and ranked second among AFC tight ends with a career-best 890 receiving yards, which is a franchise single-season record for tight ends. Ranked second on the team with four receiving touchdowns. Was inactive for one contest. Led or tied for the team lead in receptions five times in 2014 (vs. DAL, at IND, vs. HOU, at PHI, vs. IND). Led the team in receiving yards five times in 2014 (vs. DAL, at CIN, at IND, at PHI, vs. IND). Tied a career-high with 10 receptions against Dallas (9/14/14). Set a career-best with 155 receiving yards at Philadelphia (11/23/14). Posted two 100-yard receiving performances (vs. DAL, at PHI). With a 12-yard catch in the second quarter at Cincinnati (9/21/14), reached 200 career receptions.
- At Kansas City (9/7), hauled in three receptions for 37 yards with a touchdown. Gave the Titans a 7-3 lead with a leaping five-yard touchdown grab in the back of the end zone with 3:31 left to play in the second quarter.
- Against Dallas (9/14), led the team with a then-career-best 142 receiving yards, while tying a career-high with a team-high 10 receptions and a touchdown. In addition to setting a then-career high, Walker's 142 receiving yards qualified as the third-highest total in franchise history by a tight end. Cut the Cowboys' lead to 16-10 with a career-long 61-yard touchdown catch-and-run on third-and-three with 7:45 remaining in the third quarter.
- At Cincinnati (9/21), led the team with 54 receiving yards on four catches. With a 12-yard catch in the second quarter, reached 200 career receptions.
- At Indianapolis (9/28), tied for the team lead with five receptions for a team-best 84 receiving yards and a touchdown. Kickstarted the Titans' first

scoring drive with a 31-yard reception in the second quarter. Cut the Colts lead to 20-10 with an acrobatic seven-yard touchdown reception in the back of the end zone with 17 seconds left to play in the first half.

- Against Jacksonville (10/12), snared three receptions for 57 yards.
 Extended the Titans' first scoring drive with an 18-yard grab on third-and-one in the first stanza. Kickstarted the Titans' touchdown drive with a 37-yard grab in the second quarter.
- Against Houston (10/26), tied for the team lead with four receptions for 37 yards with a touchdown. Got the Titans in the end zone with a six-yard touchdown catch with 2:12 left to play in the third quarter.
- At Baltimore (11/9), hauled in three receptions for 37 yards before leaving the game in the second quarter with an injury. Converted two third downs with a 15-yard reception on third-and-nine and a 17-yard grab on third-andseven during the opening drive of the game.
- Against Pittsburgh (11/17), was inactive.
- At Philadelphia (11/23), led the team with five receptions for a career-high 155 receiving yards which is the second-highest receiving yardage total by a tight end in franchise history. Set up the Titans second touchdown with a 68-yard catch-and-run reception in the second stanza. Extended the Titans' third scoring drive with a 21-yard reception on third-and-two in the second quarter. Kickstarted the Titans' final touchdown drive with a 27-yard catch down to the Eagles' 10-yard line in the final quarter.
- Against N.Y. Jets (12/14), collected four receptions for 93 yards and in the process set a new single-season franchise record for receiving yards by a tight end.
- Against Indianapolis (12/28), started at tight end and led the team with seven receptions and 43 receiving yards.
- 2013 (15/11 Tennessee): Played in 15 games with 11 starts in his first season with the Titans and led the team with a career-high six receiving touchdowns. Ranked second on the team with a career-high 60 receptions and third on the squad with 571 receiving yards. Became just the second franchise tight end (Frank Wycheck) to amass 60 receptions in a season. Led the team in receptions once in 2013 (vs. IND). Led the team in receiving yards once in 2013 (vs. IND). Set career-highs with 10 receptions and 91 receiving yards against Indianapolis (11/14/13). Went over the 2,000-yard career receiving mark at Jacksonville (12/22/13).
- At Pittsburgh (9/8), made his Titans debut and caught three passes for 40 yards. Extended the Titans' second scoring drive with a 25-yard reception on third-and-15 in the third quarter. Drew a 24-yard pass interference penalty deep in Steelers' territory in the fourth quarter.
- At Houston (9/15), gave the Titans a 17-16 lead with a 10-yard touchdown pass from Jake Locker with 6:37 left to play in the fourth quarter.
- Against San Diego (9/22), made his first start in a Titans uniform and caught five passes for 49 yards. Helped block for Titans' rushers to gain 170 yards on the ground. Kickstarted the Titans' initial touchdown drive with a 17-yard grab in the second quarter.
- Against N.Y. Jets (9/29), got the Titans on the scoreboard with a one-yard touchdown reception on third-and-goal with 11:57 left to play in the first quarter.
- Against San Francisco (10/20), caught three passes for 52 yards with a touchdown. Snared a 26-yard touchdown pass with 3:17 left to play in the fourth quarter.
- Against Jacksonville (11/10), snared four receptions for 62 yards with a touchdown. Extended the Titans' final touchdown drive with a 33-yard grab on third-and-10 late in the fourth quarter. Got open in the end zone for a 14-yard touchdown with 40 seconds remaining in the game.
- Against Indianapolis (11/14), led the team with career-highs in receptions (10) and receiving yards (91), while adding a touchdown catch. Extended the Titans' initial touchdown drive with a 12-yard grab on third-and-one in the opening stanza. Kept the Titans' second touchdown drive alive with a 14-yard catch on third-and-seven in the first quarter. Converted a third-and-nine with an 18-yard reception during the Titans' scoring drive early in the final stanza. Got open and hauled in a 19-yard touchdown pass with 1:54 left to play in the game.
- At Indianapolis (12/1), snared one reception for five yards before leaving the game in the first quarter with an injury.
- Against Arizona (12/15), snared eight catches for 53 yards with a touchdown. Helped set up the Titans' first touchdown with a 22-yard reception to the Cardinals' 33-yard line in the first quarter. Made the score 17-13 with a one-yard touchdown catch on a play-action fake with 6:16 left to play in the third quarter.

2012 (16/4, 3/1 - San Francisco): Appeared in all 16 games with four

starts and compiled 21 receptions. Set a single-season career-high with 344 receiving yards and tied a career best with three receiving touchdowns. Appeared in all three postseason contests with a start and posted five receptions for 85 yards. Tallied four special teams tackles in the postseason, tying for the team lead (Michael Wilhoite).

- Against Seattle (10/18), hauled in his first touchdown of the season and the sixth of his career on an 11-yard pass from Alex Smith.
- At New England (12/16), recorded two receptions for 34 yards and a touchdown from Colin Kaepernick. Walker also recovered the Patriots onside kick attempt late in the fourth quarter to seal the victory.
- At Seattle (12/23), caught an 18-yard touchdown pass from Colin Kaepernick in the fourth quarter, giving him three receiving touchdowns in 2012, tying a career high (3 2011). He finished the game with four receptions for 54 yards.
- Against Baltimore (2/3), led the team with three special teams tackles in Super Bowl XLVII.

2011 (15/7, 1/1 - San Francisco): Appeared in 15 games with seven starts and caught 19 passes for 198 yards with three touchdowns. Started the playoff contest and caught two passes for 36 yards, including a long reception of 29 yards.

- Against Seattle (9/11), led team with three special teams tackles.
- Against Dallas (9/18), hauled in a 29-yard touchdown pass to record his third career score and first since at Carolina (12/2/07).
- Against Tampa Bay (10/9), recorded his second touchdown of the season with a 26-yard touchdown catch on the 49ers opening drive, marking the first time in his career that he had multiple touchdowns in a season.
- At Detroit (10/16), caught a game-winning six-yard touchdown pass on fourth down with 1:51 left from Alex Smith for the 25-19 victory over the previously unbeaten Lions.
- Against N.Y. Giants (11/13), recovered the onside kick by David Akers in the second quarter. Tied his career high with six receptions for 69 yards.

2010 (14/8 - San Francisco): Saw action in 14 games with eight starts and tallied a career-best 29 receptions for 331 yards.

- Against Denver (10/31), registered a career-high 85 receiving yards on five receptions, including a 38-yard catch to the one-yard line to set up the 49ers first touchdown.
- Against St. Louis (11/14), hauled in four receptions for 80 yards, marking the first time he posted 80 receiving yards in back-to-back games.
- **2009 (16/8 San Francisco):** Played in all 16 games with eight starts and caught 21 passes for 233 yards. Carried the ball three times for 34 yards. Ranked tied for third on the team with a career-high 20 special teams tackles.
- Against Jacksonville (11/29), registered a season-high four receptions for 52 yards, including two catches for more than 20 yards.

2008 (15/2 - San Francisco): Played in 15 games with two starts and hauled in 10 catches for 155 yards and a touchdown.

- Against New England (10/5), started his first game of season and caught one pass for eight yards.
- Against Philadelphia (10/12), filled in at fullback when Zak Keasey (bicep) left the game in the second quarter.
- Against Seattle (10/26), hauled in a career-long 53-yard catch from J.T.
 O'Sullivan in the first quarter to set up the 49ers first score of game. Left the game in second quarter with an elbow injury and did not return.
- At Dallas (11/23), returned five kickoffs for 112 yards after kick returner Allen Rossum left game with an ankle injury.

2007 (16/10 - San Francisco): Saw action 16 games with 10 starts and posted 21 receptions for 174 yards and one touchdown. Also recovered two onside kicks on special teams.

- At Pittsburgh (9/23), made first start of season and caught three passes for 19 yards, while returning three kickoffs for 63 yds.
- At Carolina (12/2), recorded his first career touchdown on a 21-yard pass from Trent Dilfer.
- Against Minnesota (12/9), established then career-highs with six catches for 66 yards.

2006 (7/1 - San Francisco): Appeared in seven games as a rookie and registered two catches for 30 yards. Returned one kickoff for 25 yards.

Injured shoulder early in training camp and missed first month of season.

- Against Oakland (10/8), played first career game and recorded his first NFL touch when he returned a kickoff 25 yds.
- At New Orleans (12/3), made first career start in a two-tight end set and saw extended playing time due to a knee injury suffered by Eric Johnson.

COLLEGE:

- Attended Central Missouri State, where he played 20 games and finished his college career tied with Anthony Simpson (1994-95) for eighth on school's career-record list with 113 receptions.
- Upon leaving UCM, his 1,347 receiving yards ranked 11th in school history, while his 965 yards on kickoff returns ranked seventh and 2,578 all-purpose yards ranked ninth.
- His two kickoff returns for touchdowns in 2004 tied a school seasonrecord first set by Walter Rhome in 1971, and his three kickoff returns for scores tied CMSU's all-time record also held by Rhome (1969-72).
- Spent his first two seasons (2002-03) at Mt. San Antonio (Calif.) Community College and appeared in 19 games.
- Caught 199 total passes for 2,659 yds. and 23 touchdowns in 39 contests during his collegiate career.
- Majored in video production, with a minor in criminal justice at Central Missouri.

PERSONAL:

- Has a son, Delanie Jr., and a daughter, Erra Paris.
- Attended Pomona (Calif.) High School, where he was a first-team All-Region selection by *The Los Angeles Times*, adding all-division and All-San Gabriel Valley honors as a senior.
- Twice chosen Miramonte League Offensive Player of the Year and was selected as the 2001 Pomona Red Devil of the Year.
- Follow Walker on Twitter and Instagram at @delaniewalker82.
- Born Delanie Walker on Aug. 12, 1984 in Pomona, Calif.

						DELA	NIE	WAL	KER	'S GA	M	E-B	Y-G/	AME					
2006 San	Fran	cisco 49	ers		RI	ECEIVING				Nov 29		Jax	W	S	4	52	0.0	22	0
Date		Орр.	W/L	P/S	No	Yds	Avg	Lg	TD	Dec 6	@	Sea	L	S	3	28	9.3	18	0
Sept 10	@	Ari	L	IA						Dec 14		Ari	W	S	1	2	2.0	2	0
Sept 17		StL Phi	W	IA IA						Dec 20	@	Phi	L	S	3	28	9.3	13	0
Sept 24 Oct 1	@	KC	L	DNP						Dec 27 Jan 3	@	Det StL	W	p p	3 2	36 6	12.0 3.0	22 5	0 0
Oct 8	•	Oak	W	р	0	0	0.0	0	0	Totals	w	JIL	8-8	16/8	21	233	11.1	39	0
Oct 15		SD	L	p	0	0	0.0	0	0									••	·
Oct 29	@	Chi	L	p	0	0	0.0	0	0	2010 San	Franc					RECEIVING			
Nov 5	@	Min	W	p	0	0	0.0	0	0	Date		Opp.	W/L	P/S	No	Yds	Avg	Lg	TD
Nov 12 Nov 19	@	Det Sea	W	p IA	0	0	0.0	0	0	Sept 12	@	Sea NO	L	S	3 2	27 26	9.0 13.0	14 22	0 0
Nov 19	@	StL	L	IA						Sept 20 Sept 26	@	KC	L I	p p	1	6	6.0	6	0
Dec 3	@	NO	L	S	0	0	0.0	0	0	Oct 3	@	Atl	Ĺ	р	1	6	6.0	6	0
Dec 10		GB	L	р	2	30	15.0	29	0	Oct 10	_	Phi	Ĺ	ΙÄ					
Dec 14	@	Sea	W	DNP						Oct 17		Oak	W	IA					
Dec 24	@	Ari	L	IA						Oct 24	@	Car	L	р	0	0	0.0	0	0
Dec 31 Totals	@	Den	7-9	IA 7/1	2	30	15.0	29	0	Oct 31		Den	W	S	5	85	17.0	38	0
Iolais			1-9	771	2	30	13.0	23	U	Nov 14 Nov 21		StL TB	W L	S p	4	80 27	20.0 9.0	36 14	0 0
2007 San	Fran	cisco 49	ers		RI	ECEIVING				Nov 29	@	Ari	W	S	0	0	0.0	0	0
Date		Орр.	W/L	P/S	No	Yds	Avg	Lg	TD	Dec 5	@	GB	Ĺ	S	2	19	9.5	15	0
Sept 10	_	Ari	W	р	0	0	0.0	0	0	Dec 12		Sea	W	S	1	7	7.0	7	0
Sept 16	@	StL	W	p	0	0	0.0	0	0	Dec 16	@	SD	L	p	3	14	4.7	6	0
Sept 23 Sept 30	@	Pit Sea	L	S S	3 1	19 7	6.3 7.0	13 7	0 0	Dec 26	@	StL	L	S	3 1	17	5.7	7	0
Oct 7		Bal	L I	S	0	0	0.0	0	0	Jan 2 Totals		Ari	6-10	S 14/8	29	17 331	17.0 11.4	17 38	0 0
Oct 21	@	NYG	Ĺ	S	1	4	4.0	4	0	Totals			0-10	17/0	23	331	11.7	30	Ů
Oct 28		NO	L	S	1	0	0.0	0	0	2011 San	Franc	cisco 49	ers			RECEIVING			
Nov 4	@	Atl	L	р	0	0	0.0	0	0	Date		Орр.	W/L	P/S	No	Yds	Avg	Lg	TD
Nov 12	@	Sea	L	р	1	2	2.0	2	0	Sept 11		Sea	W	S	1	-1	-1.0	-1	0
Nov 18	@	StL	L W	S S	0	0 5	0.0	0	0	Sept 18		Dal	L	р	2	38	19.0	29t	1
Nov 25 Dec 2	@	Ari Car	VV L	p	1	ວ 21	5.0 21.0	5 21	0 1	Sept 25 Oct 2	@ @	Cin Phi	W	p	1	9 20	9.0 6.7	9 11	0 0
Dec 9	۳	Min	Ĺ	S	6	66	10.8	26	0	Oct 9	w	TB	W	p S	2	37	18.5	26t	1
Dec 15		Cin	W	S	2	13	6.5	7	0	Oct 16	@	Det	W	р	2	11	5.5	6t	1
Dec 23		TB	W	р	2	23	11.5	14	0	Oct 30		Cle	W	p	0	0	0.0	0	0
Dec 30	@	Cle	L	S	2	14	7.0	10	0	Nov 6	@	Was	W	S	2	15	7.5	10	0
Totals			5-11	16/10	21	174	8.3	26	1	Nov 13		NYG	W	S	6	69	11.5	19	0
2008 San	Fran	cisco 49	ers		RI	ECEIVING				Nov 20 Nov 24	@	Ari Bal	W L	p S	0	0	0.0	0	0 0
Date	i i i uii	Opp.	W/L	P/S	No	Yds	Avg	Lg	TD	Dec 4	w	StL	W	D	0	0	0.0	0	0
Sept 7		Ari	W	р	0	0	0.0	0	0	Dec 11	@	Ari	L	р	0	0	0.0	0	0
Sept 14	@	Sea	W	р	3	44	14.7	24t	1	Dec 19		Pit	W	Š	0	0	0.0	0	0
Sept 21		Det	L	р	1	21	21.0	21	0	Dex 24	@	Sea	W	S	0	0	0.0	0	0
Sept 28 Oct 5	@	NO NE	L	p S	1	8 0	8.0 0.0	8	0 0	Jan 1 Totals	@	StL	W	1A 15/7	19	400	40.4	204	3
Oct 12		Phi	Ī	S	0	0	0.0	0	0	Playoffs				13/1	19	198	10.4	29t	3
Oct 19	@	NYG	Ĺ	р	2	53	26.5	53	0	Jan 14		NO	W	IA					
Oct 26		Sea	L	p	1	4	4.0	4	0	Jan 22		NYG	Ľ	S	2	36	18.0	29	0
Nov 10	@	Ari	W	IA	•	•				Totals				1/1	2	36	18.0	29	0
Nov 16	⋒	StL	L	р	0	0	0.0	0	0	0040.0	F	10				DECENTRA			
Nov 24 Nov 31	@ @	Dal Buf	W	p p	0 1	0 15	0.0 15.0	0 15	0 0	2012 San Date	rand	cisco 49 Opp.	ers W/L	P/S	No	RECEIVING Yds	Avg	Lg	TD
Dec 7	۳	NYJ	Ľ	p p	1	10	10.0	10	0	Sept 9	@	GB	W	Р/3	0	0	0.0	0	0
Dec 14	@	Mia	W	р	0	0	0.0	0	0	Sept 16	Ü	Det	W	p	1	7	7.0	7	0
Dec 21	@	StL	W	р	0	0	0.0	0	0	Sept 23	@	Min	L	р	1	1	1.0	1	0
Dec 28		Was	W	p	0	0	0.0	0	0	Sept 30	@	NYJ	W	S	2	31	15.5	25	0
Totals			8-8	15/2	10	155	15.5	53	1	Oct 7		Buf	W	p	0	0	0.0	0	0
2009 San	Fran	risco 49	ers		RI	ECEIVING				Oct 14 Oct 18		NYG Sea	L W	p S	0 1	0 12	0.0 12.0	0 12	0 1
Date	···uii	Opp.	W/L	P/S	No	Yds	Avg	Lg	TD	Oct 18	@	Sea Ari	W	S D	2	38	19.0	23	0
Sept 13	@	Ari	W	р	1	17	0.0	0	0	Nov 11	•	StL	T	р	0	0	0.0	0	0
Sept 20	_	Sea	W	p	0	0	0.0	0	0	Nov 19		Chi	W	p	1	9	9.0	9	0
Sept 27	@	Min	L	p	0	0	0.0	0	0	Nov 25	@	NO	W	p	3	81	27.0	45	0
Oct 4		StL	W	S S	1 1	10 39	10.0	10	0	Dec 2	@	StL	L	p	1	7	7.0	7	0
Oct 11 Oct 25	@	Atl Hou	L	5 p	1	39 2	39.0 2.0	39 2	0 0	Dec 9 Dec 16	@	Mia NE	W	S	1 2	20 34	20.0 17.0	20 34t	0 1
Nov 1	@	Ind	Ĺ	S	0	0	0.0	0	0	Dec 16 Dec 23	@	Sea	VV L	p D	4	54 54	13.5	23	1
Nov 8	~	Ten	Ĺ	S	1	13	13.0	13	0	Dec 30		Ari	W	S	2	50	25.0	27	0
Nov 12		Chi	W	р	0	0	0.0	0	0	Totals			11-4-1	16/4	21	344	16.4	45	3
Nov 22	@	GB	L	р	0	0	0.0	0	0	•									

					DE	LANII	E WA	LKE	R'S (GAME	-B	Y-G/	AMI	E CO	NT.				
Playoffs										2016 Ten	nesse	e Titans				RECEIVING			
Jan 12		GB	W	р	1	17	17.0	17	0	Date		Орр.	W/L	P/S	No	Yds	Avg	Lg	TD
Jan 20	@	Atl	W	р	1	20	20.0	20	0	Sept 11		Min	L	S	3	42	14.0	26	0
Feb 3		Bal	L	S	3	48	16.0	28	0	Sept 18	@	Det	W	р	6	83	13.8	32	1
Totals			2-1	3/1	5	85	17.0	28	0	Sept 25	_	Oak	L	IA					
0040 T		Tit				.050/010				Oct 2	@	Hou	L	S	2	34	17.0	24	0
2013 Ten	inesse			P/S		CEIVING	Ave	1	TD	Oct 9 Oct 16	@	Mia	W	p S	ე 1	66 21	13.2 21.0	29 21	1 0
Date Sept 8	@	Opp. Pit	W/L W	P/3	No 3	Yds 40	Avg 13.3	Lg 25	TD 0	Oct 16		Cle Ind	VV L	S	7	84	12.0	26	1
Sept 0	@	Hou	L	р	1	10	10.0	10t	1	Oct 23		Jax	W	S	4	75	18.8	47	0
Sept 22	•	SD	W	S	5	49	9.8	17	0	Nov 6	@	SD	Ľ	S	5	42	8.4	20	1
Sept 29		NYJ	W	р	3	14	4.7	7	1	Nov 13	0	GB	W	р	9	124	13.8	41	1
Oct 6		KC	L	Ś	4	43	10.8	15	0	Nov 20	@	Ind	L	Ś	4	36	9.0	14	0
Oct 13	@	Sea	L	S	4	29	7.3	11	0	Nov 27	@	Chi	W	р	3	50	16.7	38	1
Oct 20		SF	L	S	3	52	17.3	26t	1	Dec 11		Den	W	S	2	30	15.0	23	0
Nov 3	@	StL	W	р	2	13	6.5	8	0	Dec 18	@	KC	W	р	6	55	9.2	16	0
Nov 10		Jax	L	S	4	62	15.5	33	1	Dec 24	@	Jax	L	S	3	23	7.7	14t	1
Nov 14		Ind	L	S	10	91	9.1	19t	1	Jan 1		Hou	W	p	5	35	7.0	15	0
Nov 24	@	Oak	W	S	5	46	9.2	14	0	Totals			9-7	15/9	65	800	12.3	47	7
Dec 1	@	Ind	L	S	1	5	5.0	5	0	2047 Tan		. Titana				DECEIVING			
Dec 8 Dec 15	@	Den Ari	L L	IA S	8	53	6.6	22	1	2017 Ten Date	116226	e ritans Opp.	W/L	P/S	No	RECEIVING Yds	Avg	Lg	TD
Dec 15	@	Jax	W	S	o 4	35	8.8	11	0	Sept 10		Oak	VV/L	S	7	76	10.9	23	0
Dec 22	w.	Hou	W	S	3	29	9.7	11	0	Sept 17	@	Jax	W	р	4	61	15.3	19	0
Totals		Hou	7-9	15/11	60	571	9.5	33	6	Sept 24	0	Sea	W	S	4	31	7.8	11	0
1014.10			. •	. •	••	•	•.•	•	·	Oct 1	@	Hou	L	S	3	51	17.0	21	0
2014 Ten	nesse	e Titans	3		RE	CEIVING				Oct 8	@	Mia	L	S	3	25	8.3	12	0
Date		Орр.	W/L	P/S	No	Yds	Avg	Lg	TD	Oct 16		Ind	W	S	4	17	4.3	10	0
Sept 7	@	KC	W	S	3	37	12.3	17	1	Oct 22	@	Cle	W	S	7	63	9.0	16	0
Sept 14		Dal	L	S	10	142	14.2	61t	1	Nov 5		Bal	W	р	5	71	14.2	25	0
Sept 21	@	Cin	L	S	4	54	13.5	23	0	Nov 12		Cin	W	S	6	63	10.5	20	0
Sept 28	@	Ind	L	S	5	84	16.8	31	1	Nov 16	@	Pit	L	S	6	92	15.3	42	0
Oct 5		Cle	L W	S	4	47	11.8	21	0	Nov 26 Dec 3	@	Ind Hou	W	p	4 5	63 63	15.8 12.6	37 24t	1
Oct 12 Oct 19	@	Jax Was	vv L	S S	3 2	57 17	19.0 8.5	37 12	0	Dec 3 Dec 10	@	⊓ou Ari	VV L	S S	5 5	63 42	8.4	24t 11	0
Oct 19	w	Hou	Ĺ	p	4	37	9.3	15	1	Dec 10	@	SF	L	S	5	37	7.4	13	1
Nov 9	@	Bal	Ĺ	S	3	37	12.3	17	0	Dec 17	•	LAR	Ĺ	р	3	33	11.0	15	0
Nov 17	0	Pit	Ĺ	IA	Ü	01	12.0		Ŭ	Dec 31		Jax	W	D	3	19	6.3	9	0
Nov 23	@	Phi	L	S	5	155	31.0	68	0	Totals			9-7	16/11	74	807	10.9	42	3
Nov 30	@	Hou	L	S	1	6	6.0	6	0	Playoffs									
Dec 7		NYG	L	S	4	27	6.8	12	0	Jan 6	@	KC	W	S	6	74	12.3	22	0
Dec 14		NYJ	L	S	4	93	23.3	33	0	Jan 13	@	NE	L	S	3	49	16.3	36	0
Dec 18	@	Jax	L	S	4	54	13.5	21	0	Totals			1-1	2/2	9	123	13.7	36	0
Dec 28		Ind	L	S	7	43	6.1	10	0										
Totals			2-14	15/14	63	890	14.1	68	4										
2015 Ten	nesse	e Titans	:		RF	CEIVING													
Date		Opp.	W/L	P/S	No	Yds	Avg	Lg	TD										
Sept 13	@	TB	W	S	3	43	14.3	22	1										
Sept 20	@	Cle	L	IA															
Sept 27		Ind	L	S	7	68	9.7	19	0										
Oct 11		Buf	L	S	4	36	9.0	16	0										
Oct 18		Mia	L	p	8	97	12.1	25	0										
Oct 25	0	Atl	L	S	7	55	7.9	12	0										
Nov 1	@	Hou NO	L W	p	6 7	62 95	10.3 13.6	15 61t	0 2										
Nov 8 Nov 15	ш	Car	VV L	p S	3	95 52	17.3	21	0										
Nov 19	@	Jax	L	S	8	109	13.6	29	0										
Nov 29	٣	Oak	Ĺ	S	6	91	15.2	36	0										
Dec 6		Jax	W	р	8	92	11.5	29	1										
Dec 13	@	NYJ	Ľ	S	7	71	10.1	16	0										
Dec 20	@	NE	L	S	2	64	32.0	57t	2										
Dec 27		Hou	L	р	9	59	6.6	21	0										
Jan 3	@	Ind	L	S	9	94	10.4	29	0										
Totals			3-13	15/10	94	1,088	11.6	61t	6										

				DELA	NIE W	ALKE	R'S N	FL STA	TISTIC	S				
REGU	LAR SEASON				REC	EIVING				RUSH	IING			
Year	Team	GP	GS	No	Yds	Avg	Lg	TD	Att	Yds	Avg	Lg	TD	
2006	San Francisco	7	1	2	30	15.0	29	0	0	0	-	Ō	0	
2007	San Francisco	16	10	21	174	8.3	26	1	0	0	-	0	0	
2008	San Francisco	15	2	10	155	15.5	53	1	2	-13	-6.5	-3	0	
2009	San Francisco	16	8	21	233	11.1	39	0	3	34	11.3	16	0	
2010	San Francisco	14	8	29	331	11.4	38	0	3	18	6.0	10	0	
2011	San Francisco	15	7	19	198	10.4	29t	3	3	5	1.7	14	0	
2012	San Francisco	16	4	21	344	16.4	45	3	0	0	-	0	0	
2013	Tennessee	15	11	60	571	9.5	33	6	0	0	-	0	0	
2014	Tennessee	15	14	63	890	14.1	68	4	0	0	-	0	0	
2015	Tennessee	15	10	94	1,088	11.6	61t	6	1	36	36.0	36	0	
2016	Tennessee	15	9	65	800	12.3	47	7	2	11	5.5	8	0	
2017	Tennessee	16	11	74	807	10.9	42	3	2	-2	-1.0	1t	1	
NFL T	otals	175	95	479	5,621	11.7	68	34	16	89	5.6	36	1	

REGU	LAR SEASON		KIC	COFF F	RETUR	RNS		PUI	NT RE	TURN	S	
Year	Team	No	Yds	Avg	Lg	TD	No	FC	Yds	Avg	Lg	TD
2006	San Francisco	1	25	25.0	25	0	0	0	0	-	-	0
2007	San Francisco	3	63	21.0	30	0	0	0	0	-	-	0
2008	San Francisco	13	257	19.8	35	0	0	0	0	-	-	0
2009	San Francisco	5	85	17.0	25	0	0	0	0	-	-	0
2010	San Francisco	5	70	14.0	20	0	0	0	0	-	-	0
2012	San Francisco	4	28	7.0	18	0	0	0	0	-	-	0
NFL To	otals	31	528	17.0	35	0	0	0	0	-	-	0

PLAY	OFFS				RECI	EIVING				RUSH	IING			
Year	Team	GP	GS	No	Yds	Avg	Lg	TD	Att	Yds	Avg	Lg	TD	
2011	San Francisco	1	1	2	36	18.0	29	0	0	0	-	0	0	
2012	San Francisco	3	1	5	85	17.0	28	0	0	0	-	0	0	
2017	Tennessee	2	2	9	123	13.7	36	0	0	0	-	0	0	
NFL T	otals	6	4	16	244	15.3	36	0	0	0	-	0	0	

Single-Game Highs

Receptions - 10 (Twice, last vs. Dallas 9/14/14)

Receiving Yards - 155 at Philadelphia (11/23/14)

Long Reception - 68 at Philadelphia (11/23/14)

Touchdowns - 2 (Twice, last at New England 12/20/15)

Kickoff Returns - 5 at Dallas (11/23/08)

Kickoff Return Yards - 112 at Dallas (11/23/08)

Long Kickoff Return - 35 at Dallas (11/23/08)

Rushes - 1 (16 times, last vs. Indianapolis 10/16/17)

Rushing Yards - 36 at Indianapolis (1/3/16)

Long Rush - 36 at Indianapolis (1/3/16)

Rushing Touchdowns - 1 at Jacksonville (9/17/17)

Playoff Single-Game Highs

Receptions - 6 at Kansas City (1/6/18)

Receiving Yards - 74 at Kansas City (1/6/18)

Long Reception - 36 at New England (1/13/18)

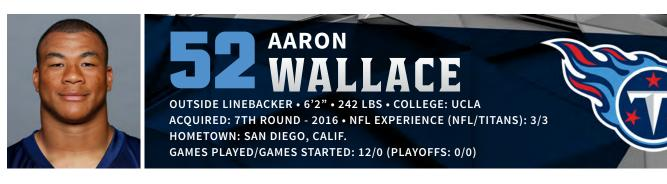
Additional Statistics

Special Teams Tackles - 2 (2007), 15 (2008), 20 (2009), 13 (2010), 8 (2011), 3 (2012)

Misc. Tackles - 2 (2013), 1 (2014), 3 (2015), 1 (2016), 3 (2017)

Onside Kick Recoveries - 2 (2007), 1 (2011), 1 (2012)

Fumble Recovery - 1 (2013), 3 (2014), 1 (2016)



PRO: The Titans selected Aaron Wallace in the seventh round of the 2016 NFL Draft, viewing the 6-foot-2-inch, 242-pound defender as a player with tremendous upside. As a rookie, he logged 10 games and tallied one sack and five special teams stops. He spent most of his second campaign on injured reserve. During Wallace's career at UCLA, he waited patiently for an opportunity to play regularly during his first three seasons and then became a mainstay for the Bruins as a senior. He led the team with seven sacks in his final year on campus. He is a versatile player, capable of lining up at multiple linebacker spots.

CAREER HIGHLIGHTS:

- As a rookie in 2016, appeared in 10 games and tallied 15 tackles, one sack and five quarterback pressures. Made his NFL debut at outside linebacker in Week 2 at Detroit (9/18).
- In 2015, his seven sacks and 12.5 tackles for loss led UCLA as a senior.
 He played in all 13 games and recorded eight starts.

TITANS TIDBITS:

- Wallace is one-quarter Chinese on his mother's side of the family. One of his "bucket list" items is to walk on the Great Wall of China.
- His father, Aaron Wallace Sr., was a three-time All-Southwest Conference selection at linebacker for Texas A&M (1986-89) and was selected in the second round of the 1990 NFL Draft by the Oakland Raiders. Aaron Sr. went on to play eight seasons in the NFL, collecting 21 sacks in 102 career games.
- His mother, Sandra Broussard, is on the board of a foundation in San Diego called the Berry Good Food Foundation, which promotes nutritional education and organic food.
- He aspires to be a strength and conditioning coach following his playing career.

CAREER TRANSACTIONS:

• The San Diego, Calif., native was selected by the Titans in the seventh round (222nd overall) of the 2016 NFL Draft.

SEASON RECAPS:

2017 (2/0): Saw action as a reserve in two games and collected a quarterback pressure and two special teams tackles. Placed on injured reserve on Sept. 20, 2017. Tied for the team lead in special teams tackles once in 2017 (at JAX).

- Against Oakland (9/10), played as a reserve on special teams and saw limited snaps as a reserve outside linebacker.
- At Jacksonville (9/17), saw action as a reserve at outside linebacker and collected a quarterback pressure. Tied for the team lead with two special teams tackles on coverage units.

2016 (10/0): Played in 10 games as a reserve as a rookie and registered 15 tackles, a sack and five quarterback pressures. Collected five special teams tackles on coverage units. Was inactive for six games. Tied for the team lead in sacks once in 2016 (vs. DEN). Tied for the team lead in special teams tackles three times in 2016 (at HOU, at MIA, vs. DEN). Appeared in his first career NFL game at Detroit (9/18/16). Registered his first career sack against Denver (12/11/16).

- At Detroit (9/18), made his NFL debut as a reserve outside linebacker and posted three tackles. Combined with Rashad Johnson to stuff Theo Riddick for a one-yard loss on a rush off right tackle in the second quarter.
- At Houston (10/2), recorded a tackle on coverage units.
- At Miami (10/9), tied for the team lead with one special teams tackle.

- Against Jacksonville (10/27), played as a reserve at outside linebacker and posted a quarterback pressure.
- At Indianapolis (11/20), saw action as a reserve at outside linebacker and on special teams. Recorded a career-high four tackles on defense.
- At Chicago (11/27), played as a reserve at outside linebacker and registered a quarterback pressure. Notched a special teams tackle.
- Against Denver (12/11), saw action as a reserve at outside linebacker and collected a tackle, his first career sack and three quarterback pressures.
 Tied for the team lead with a special teams stop. Registered his first career NFL sack by dropping Trevor Siemian for a nine-yard loss in the fourth quarter.
- At Kansas City (12/18), saw action as a reserve at outside linebacker and tallied a tackle. Notched a special teams tackle on coverage units.
- At Jacksonville (12/24), played as a reserve at outside linebacker and tied a career high with four tackles. Teamed with Wesley Woodyard to stonewall Chris Ivory for a two-yard loss on a rush off right end late in the first stanza.
- Against Houston (1/1), saw action as a reserve at outside linebacker and registered two tackles.

COLLEGE:

- During a four-year career at UCLA, he played in 49 games and recorded 12 starts. His career totals included 92 tackles, seven sacks, 12.5 tackles for loss and one pass defensed.
- As a senior (2015), played 13 games for the third consecutive season and set a career high with eight starts. Led the team with 12.5 tackles for loss (ninth in the Pac-12) and seven sacks (tied for fourth in the conference). Ranked sixth on the team with 65 tackles, posting at least five tackles in seven contests. Posted at least 0.5 tackles for loss in each of the last seven games of the season. Earned All-Conference honorable mention from the league's coaches.
- As a junior (2014), appeared in all 13 games with one start. Recorded 19 tackles and 0.5 tackles for loss.
- As a sophomore (2013), appeared in 13 games and recorded three starts. Totaled five tackles.
- As a redshirt freshman (2012), saw action in 10 games as a reserve linebacker and on special teams. Recorded three tackles on the season and forced one fumble.
- As a freshman (2011), redshirted.
- Graduated from UCLA in December 2015 with a degree in sociology.

PERSONAL

- Single, splits time between Nashville and San Diego, Calif.
- Attended Rancho Bernardo (San Diego, Calif.) High School, where he was rated No. 62 among all linebackers and No. 88 among California players by rivals.com. Ranked No. 34 among outside linebackers by scout. com. Earned PrepStar All-Region honors.
- Missed his entire senior high school season due to an ankle injury.
- As a junior in high school, produced 65 tackles.
- Also participated on high school baseball (outfielder) and track and field teams (triple jump, long jump).
- List of favorites: (TV show) "It's Always Sunny in Philadelphia"; (movie) "The Pursuit of Happyness" and "Django Unchained"; (musician or band) Outkast; (childhood sports teams) San Antonio Spurs; (athlete as a child) Ken Griffey, Jr.; (food) sushi; and (quilty pleasure) any dessert.
- Follow Wallace on Instagram at @wallace51.
- Born Aaron Jon Wallace, Jr. on July 8, 1993 in Los Angeles, Calif.

										AA	R	10	1	W	4	Į	A	CE	'S G	AM	E-	BY	-G	AM	Ε												
2016 Te	nnessee	Titans	5																2017 Te	nnessee	Titans	5															
Date	Орр	W/L	P/S	Tot S	Solo A	sst	Sk	- Yds	QBP	TFL	Int - '	Yds -	TD I	PD F	FF	R - Y	ds S	pΤ	Date	Opp	W/L	P/S	Tot S	olo Ass	st S	k - Yds	QBP	TFL	. In	t - Yd	ls -T	D PE	D FF	FR	- Yds	SpT	
Sept 11	Min	L	IA																Sept 10	Oak	L	р	0	0	0 0.	0.0) 0	0) (0	0	0 (0 (0 (0	0	
Sept 18	@ Det	W	р	3	2	1	0.0	0.0	0	0	0	0	0	0	0	0	0	0	Sept 17	@ Jax	W	p	0	0	0 0.	0.0) 1	0) (0	0	0 (0 (0 (0	2	
Sept 25	Oak	L	IA																Sept 24	Sea					Place	d on inj	ured res	erve o	n Se	ept. 2	0, 20	17					
Oct 2	@ Hou	L	р	0	0	0	0.0	0.0	0	0	0	0	0	0	0	0	0	1	Oct 1	@ Hou																	
Oct 9	@ Mia	W	р	0	0	0	0.0	0.0	0	0	0	0	0	0	0	0	0	1	Oct 8	@ Mia																	
Oct 16	Cle	W	IA																Oct 16	Ind																	
Oct 23	Ind	L	IA																Oct 22	@ Cle																	
Oct 27	Jax	W	р	0	0	0	0.0	0.0	1	0	0	0	0	0	0	0	0	0	Nov 5	Bal																	
Nov 6	@ SD	L	IA																Nov 12	Cin																	
Nov 13	GB	W	IA																Nov 16	@ Pit																	
Nov 20	@ Ind	L	р	4	2	2	0.0	0.0	0	0	0	0	0	0	0	0	0	0	Nov 26	@ Ind																	
Nov 27	@ Chi	W	р	0	0	0	0.0	0.0	1	0	0	0	0	0	0	0	0	1	Dec 3	Hou																	
Dec 11	Den	W	р	1	1	0	1.0	9.0	3	0	0	0	0	0	0	0	0	1	Dec 10	@ Ari																	
Dec 18	@ KC	W	р	1	1	0	0.0	0.0	0	0	0	0	0	0	0	0	0	1	Dec 17	@ SF																	
Dec 24	@ Jax	L	р	4	3	1	0.0	0.0	0	0	0	0	0	0	0	0	0	0	Dec 24	LAR																	
Jan 1	Hou	W	р	2	0	2	0.0	0.0	0	0	0	0	0	0	0	0	0	0	Dec 31	Jax																	
Totals		9-7	10/0	15	9	6	1.0	9.0	5	0	0	0	0	0	0	0	0	5	Totals		1-1	2/0	0	0	0 0.	0.0) 1	0) (0	0	0 (0 (0	0	2	_

REGU	LAR SEASON			TAC	KLES						INT	ERCE	PTION	NS		FUN	1BLE	S	
Year	Team	GP	GS	Tot	Solo	Asst	Sk	Yds	QBP	TFL	No	Yds	Lg	TD	PD	FF	FR	Yds	SpT
2016	Tennessee	10	0	15	9	6	1.0	9.0	5	0	0	0	0	0	0	0	0	0	5
2017	Tennessee	2	0	0	0	0	0.0	0.0	1	0	0	0	0	0	0	0	0	0	2
NFL T	otals	12	0	15	9	6	1.0	9.0	6	0	0	0	0	0	0	0	0	0	7
<u>Single</u>	-Game Highs																		
Tackle	s - 4 (Twice, la	st at	Jackso	onville	12/24/	/16)			Spe	cial Te	ams -	Tackle	s - 2 a	at Jac	ksonvi	lle (9/	17/17))	
Sacks	- 1 vs. Denver	(12/1)	1/16)																





PRO: The Titans added defensive end Julius Warmsley to their practice squad during the 2017 season. He arrived after having previous stints with the Houston Texans (2014), Seattle Seahawks (2014-15) and Miami Dolphins (2015-17). He appeared in five games with the Dolphins in 2016.

CAREER HIGHLIGHTS:

 In 2016, Warmsley appeared in five games and totaled eight tackles as a member of the Miami Dolphins.

TITANS TIDBITS:

- As a true freshman at Tulane, Warmsley competed in track and field in addition to playing on the football team. He posted team-best distances in the javelin (60.33m) and the discus (41.16m).
- Warmsley was a prolific athlete at St. Michael's High School in Baton Rouge, La. In addition to his exploits on the gridiron, he was a weightlifter who won the 105-kilogram class and had the second-best overall lift of 211 kg at the Louisiana State High School Olympic Weightlifting Championships. Additionally, he was the Class 4A runner-up in the javelin (182-7) and was a first-team All-District basketball player.
- His brother, Titus, played collegiate basketball at Texas and Montana State before joining the Boston Celtics and later playing professionally in Europe.

CAREER TRANSACTIONS:

- The Jacksonville, Fla., native was signed by the Houston Texans as an undrafted free agent on May 19, 2014.
- Waived by Houston on Aug. 30, 2014.
- Signed to the Seattle Seahawks practice squad on Sept. 1, 2014 and released on Nov. 11, 2014.
- Signed by Seattle on Feb. 4, 2015 and waived on May 5, 2015.
- Signed by Seattle on May 11, 2015 and waived on Sept. 5, 2015.
- Signed to Seattle's practice squad on Nov. 10, 2015 and released on Nov. 18, 2015.
- Signed to Seattle's practice squad on Nov. 28, 2015 and released on Dec. 1, 2015.
- Signed to the Miami Dolphins practice squad on Dec. 17, 2015.
- Re-signed by the Dolphins on Jan. 5, 2016 and waived on Oct. 26, 2016.
- Signed to the Dolphins practice squad on Oct. 31, 2016.
- Re-signed by the Dolphins on Jan. 10, 2017 and waived Sept. 2, 2017.
- Signed to the Titans' practice squad on Oct. 24, 2017.
- Re-signed by the Titans on Jan. 15, 2018.

SEASON RECAPS:

2017 (0/0, 0/0 - Tennessee): Spent 10 weeks during the regular season and two weeks during the postseason with the Titans on the practice squad.

2016 (5/0 - Miami): Played in five games and was inactive for two games with the Dolphins. Spent nine games on the Dolphins practice squad. Totaled eight tackles (four solo).

- At Seattle (9/11), totaled two tackles in his first career game.
- At New England (9/18), registered two tackles.
- Against Cleveland (9/25), recorded two solo tackles.
- At Cincinnati (9/29), totaled one assisted tackle.
- Against Tennessee (10/9), registered one assisted tackle.

2015 (0/0 - Seattle, 0/0 - Miami): Spent time on the practice squad with the Seattle Seahawks and Miami Dolphins.

2014 (0/0 - Houston, 0/0 - Seattle): Spent time on the practice squad with the Houston Texans and Seattle Seahawks.

COLLEGE:

- Played in 44 games with 24 starts during his four-year career at Tulane (2010-13). Recorded career totals of 102 tackles, 14.5 sacks, five pass breakups, four forced fumbles and one fumble recovery. He added a pair of blocked kicks. Finished his career ranked No. 5 in school history in tackles for loss (30.5) and No. 6 in sacks (14.5).
- As a senior (2013), started all 13 games with 10 starts at defensive tackle and three at defensive end. Recorded 46 tackles, six sacks, two pass breakups and two forced fumbles. Earned first-team All-Conference USA honors. Led the team with 18.5 tackles for loss, and his 1.42 tackles for loss per game average was tops in C-USA.
- As a junior (2012), played in 11 games with nine starts. Started seven games at nose tackle, one at defensive tackle and one at defensive end. Recorded 26 tackles, three sacks, one forced fumble and two blocked field goals. Earned honorable mention All-C-USA honors. Ranked No. 2 on the team with six tackles for loss and three sacks.
- As a sophomore (2011), played in all 13 games and recorded 27 tackles, 5.5 sacks, three pass breakups, one forced fumble and one fumble recovery. Ranked second on the team with 5.5 sacks and tied for ninth in C-USA in sacks per game (0.42).
- As a true freshman (2010), played in seven games with two starts and recorded three tackles.
- Also competed in track and field as a true freshman, posting team-best distances in the javelin (60.33m) and discus (41.16m).
- Majored in business management at Tulane.

PERSONAL:

- · Married to Simonetti.
- Attended U.S. Military Preparatory School in West Point, N.Y., in 2009, starting all six games along the defensive line. Also competed in shot put and javelin for the track and field team.
- Attended St. Michael's (Baton Rouge, La.) High School, where he lettered three seasons at tight end and defensive end. Recorded 107 tackles and 13 sacks as a senior, earning first-team all-state and all-metro honors.
- Named Athlete of the Year by the Advocate in Baton Rouge.
- Selected to play in the 2008 U.S. Army Red Stick Bowl.
- Recorded 82 tackles and seven sacks as a junior after posting 30 tackles,
 11 sacks, seven forced fumbles and three blocked kicks as a sophomore.
- Also participated in basketball, weightlifting and track and field at St. Michael's.
- Follow Warmsley on Twitter at @JuliusAWarmsley and on Instagram at @awarmsley.
- Born Julius Alexander Warmsley on May 16, 1990 in Baton Rouge, La.

	JULIUS WARMSLEY'S NFL STATISTICS																		
REGULAR SEASON			TACKLES						INTERCEPTIONS				FUMBLES						
Year	Team	GP	GS	Tot	Solo	Asst	Sk	Yds	QBP	TFL	No	Yds	Lg	TD	PD	FF	FR	Yds	SpT
2014	Hou./Sea.	0	0			F	ractic	e Squa	ad				_						-
2015	Sea./Mia.	0	0			F	ractic	e Squa	ad										
2016	Miami	5	0	8	4	4	0.0	0.0	0	0	0	0	0	0	0	0	0	0	0
2017	Tennessee	0	0			F	ractic	e Squa	ad										
NFL Totals		5	0	8	4	4	0.0	0.0	0	0	0	0	0	0	0	0	0	0	0
											•					•			



PRO: The Titans signed offensive lineman Cody Wichmann to the practice squad early in the 2017 season to add depth to the position group. He was re-signed in 2018. The former sixth-round pick arrived in Tennessee with two years of experience and 18 total starts at guard with the Rams.

CAREER HIGHLIGHTS:

- In 2016, Wichmann started a career-high 11 games for the Rams—all at right guard.
- As a rookie in 2015, he appeared in 12 games, including starts in the final seven contests at right guard.

TITANS TIDBITS:

- Wichmann attended Mariposa High School in California, the same high school that produced NFL All-Pro and fellow Fresno State Bulldog offensive lineman Logan Mankins.
- He enjoys outdoor activities such as fishing, hunting, rafting and camping, a passion since his father, Michael, took him to Mammoth Pool Reservoir in the Sierra National Forest as a child.

CAREER TRANSACTIONS:

- A native of Mariposa, Calif., Wichmann was originally drafted by the St. Louis Rams in the sixth round (215th overall) of the 2015 NFL Draft.
- Waived by the Rams on Sept. 2, 2017.
- Signed by the Titans to the practice squad on Sept. 12, 2017.
- Re-signed by the Titans on Jan. 15, 2018.

SEASON RECAPS:

2017 (0/0 - Tennessee): Spent all but Week 1 on the Titans practice squad after being waived by the Rams following the preseason.

2016 (12/11 - L.A. Rams): Started 11 of the 12 games in which he saw action—all at right guard.

- At Tampa Bay (9/25), started at right guard and generated holes in the red zone for running back Todd Gurley to find the end zone twice.
- At Arizona (10/2), started at right guard and played on all 59 offensive snaps.
- At New Orleans (11/27), started at right guard and helped to provide time for quarterback Jared Goff to throw three first half touchdowns.

2015 (12/7 - St. Louis): Played in 12 games with seven starts at right guard as a rookie.

- Against Seattle (9/13), made his NFL debut on special teams.
- Against Chicago (11/15), saw action on special teams and made his first appearance on the offensive line.
- At Baltimore (11/22), made his first career start in the NFL at right guard.
- Against Detroit (12/13), started at right guard and opened up holes for running back Todd Gurley to rush for 140 yards and two touchdowns.
- Against Tampa Bay (12/17), started at right guard and helped offense to 319 yards and four touchdowns.

COLLEGE:

- Started in 50 career games at Fresno State, the second most starts by any Bulldog in the eight years. A two-time All-Mountain West selection, he garnered second-team accolades as a senior in 2014 and honorable mention in 2013.
- As a senior in 2014, started all 14 games at right guard. Member of an offensive line that helped produce 406.1 yards of offense per game that

ranked No. 4 in the Mountain West. The offensive line was Fresno State's first to start every regular season game together since starts by game began being recorded in 1990.

- As a junior in 2013, started all 13 games of the season at right guard and helped Fresno State lead the nation in passing behind quarterback Derek Carr. Part of a 2013 offensive line that ranked No. 6 in the FBS in fewest sacks allowed (11). The Bulldogs led the FBS in passing (394.8 ypg), ranked third in total offense (547.8 ypg) and ranked sixth in scoring (43.4 ppg).
- As a sophomore in 2012, started all 13 games, including the first eight games at right tackle and the last five at right guard. Fresno State led the Mountain West in scoring (37.9), passing (325.6) and was second in total offense (477.5) behind the Bulldog offensive line...
- As a redshirt freshman in 2011, played in all 13 games with 10 starts on the offensive line. Blocked for running back Robbie Rouse (1,549 rushing yards) and helped quarterback Derek Carr become the fifth Bulldog to throw for over 3,000 yards in a season.
- · Redshirted in 2010.
- · Majored in criminology-law enforcement at Fresno State.

PERSONAL:

- · Married to Alina.
- At Mariposa (Calif.) High School, played on the offensive line and at tight end. Named a Modesto Bee All-Star. Registered 11 receptions for 131 vards with a touchdown.
- · Hobbies include rafting, fishing and swimming.
- Born Cody Michael Wichmann on March 2, 1992 in Tuscon, Ariz.

CODY WICHMANN'S NFL STATISTICS

REGULAR SEASON

Year	Team	GP	GS
2015	St. Louis	12	7
2016	L.A. Rams	12	11
2017	Tennessee	Practic	e Squad
NFL T	otals	24	18

Starts Breakdown:

2015 - RG 7; 2016 - RG 11



PRO: The Titans signed Nick Williams late in the 2018 offseason to bolster the wide receiving corps. The 5-foot-10-inch, 184-pounder originally entered the NFL as a rookie free agent with the Washington Redskins in 2013 before spending the last three seasons with the Atlanta Falcons. The University of Connecticut product is familiar with offensive coordinator Matt LaFleur's offense, having spent time with the Titans' playcaller in Washington and Atlanta.

CAREER HIGHLIGHTS:

 In 2015, Williams saw action in a career-high 14 contests for the Falcons and tallied career-bests with 17 receptions, 159 receiving yards and two touchdowns.

TITANS TIDBITS:

- While training to return to the NFL in 2014, Williams founded and operated HB/Performance LLC, an athletic training facility in New Jersey.
- Williams enrolled in the NFL's Kelly School of Business MBA program in 2015

CAREER TRANSACTIONS:

- The East Windsor, N.J., native was originally signed by the Washington Redskins as a rookie free agent on May 2, 2013.
- Waived by the Redskins on Aug. 31, 2013 and signed to the team's practice squad a day later.
- Signed by the Redskins to their active roster from the practice squad on Nov. 12, 2013.
- Waived by the Redskins on Aug. 30, 2014 and signed to the team's practice squad a day later.
- Released by the Redskins from their practice squad on Sept. 9, 2014.
- Signed by the Atlanta Falcons as a free agent on Feb. 24, 2015.
- Waived by the Falcons on Sept. 4, 2016 and signed to the team's practice squad two days later.
- Signed by the Falcons to their active roster from the practice squad on Dec. 9, 2016.
- Signed by the Titans as a free agent on May 16, 2018.

SEASON RECAPS:

2017 (1/0, 2/0 - Atlanta): Saw action in one contest and tallied three receptions for 30 yards. Was inactive for 15 games. Played in his first two postseason contests.

• Against Buffalo (10/1), played as a reserve at wide receiver and collected three receptions for 30 yards.

2016 (2/0 - Atlanta): Appeared in two games as a reserve and hauled in five passes for 59 yards. Was inactive for two contests. Spent the first 12 weeks of the season on the practice squad. Was inactive for all three postseason contests, including Super Bowl LI.

• At Los Angeles (12/11), played as a reserve at wide receiver and posted four receptions for a career-best 49 yards.

2015 (14/0 - Atlanta): Played in 14 contests as a reserve and tallied 17 receptions for 159 yards with two touchdowns in his first season with the Falcons. Was inactive for two games.

- At Tennessee (10/25), saw action at wide receiver and hauled in three passes for 43 yards.
- Against Minnesota (11/29), played as a reserve at wide receiver and posted three catches for 16 yards with a touchdown. Snared a one-yard touchdown reception from Matt Ryan late in the fourth quarter.

- At Tampa Bay (12/6), saw action at wide receiver and snared a five-yard touchdown catch from Matt Ryan in the fourth quarter.
- At Carolina (12/27), notched a season-high four receptions for 40 yards.

2014 (0/0 - Washington): Spent the first week of the season on the Redskins' practice squad.

2013 (4/0 - Washington): Saw action in four games as a rookie and caught three passes for 15 yards. Returned nine kickoffs for 188 yards (20.9 avg.) and one punt for zero yards. Spent the first nine weeks of the season on the practice squad. Suited up but did not play in two contests.

COLLEGE:

- Appeared in 42 games at Connecticut (2009-12) and recorded 43 career receptions for 588 yards and two receiving touchdowns. Added 11 career rushing attempts for 43 yards and one rushing touchdown. Amassed 2,045 yards on 79 career kick returns with two touchdowns, an average of 25.9 yards per return with a career long of 100 yards. Also had 52 punt returns for 470 yards with two touchdowns and a long of 80 yards.
- When he graduated, held the Huskies school record for career kickoff return yards (2,045) and ranked second in yards per return (25.9). He is the only player in UConn history with at least two kickoff returns and two punt returns for touchdowns in a career.
- As a senior (2012), earned second-team All-Big East honors after finishing with 253 punt return yards and two touchdowns. Had 334 receiving yards and one rushing touchdown.
- As a junior (2011), appeared in 12 games as the primary kickoff returner with 37 returns for 920 yards and an average of 24.9 yards per return.
- As a sophomore (2010), ranked first in the nation in kickoff returns with a single-season record 35.29 yards per return, earning first-team All-Big East honors. Was only the second player in school history to have two kickoff returns for a touchdown in a single season.
- As a true freshman (2009), appeared in seven games.
- Graduated with a degree in economics from Connecticut.

PERSONAL:

- · Attended the Hun School in Princeton, N.J.
- As a senior in 2008, was named the Trenton Times Player of the Year and earned all-conference honors on both offense and defense.
- As a junior, made 50 tackles with three interceptions and was named allconference on both offense and defense.
- As a sophomore in 2006, earned all-conference honors on defense with 11 interceptions.
- Follow Williams on Twitter at @NickyWilz13 and on Instagram at @nickytrillz.
- Born Nick Williams on Nov. 23, 1990 in Hightstown, N.J.


NICK WILLIAMS' NFL STATISTICS														
REGU	LAR SEASON				REC	EIVING								
Year	Team	GP	GS	No	Yds	Avg	Lg	TD	Att	Yds	Avg	Lg	TD	
2013	Washington	5	0	3	15	5.0	6	0	0	0	-	0	0	
2015	Atlanta	14	0	17	159	9.4	29	2	0	0	-	0	0	
2016	Atlanta	2	0	5	59	11.8	19	0	0	0	-	0	0	
2017	Atlanta	1	0	3	30	10.0	14	0	0	0	-	0	0	
NFL Totals		22	0	28	263	9.4	29	2	0	0	-	0	0	
PUNT RETURNS								KICKOFF RETURNS						
Year	Team	No	FC	Yds	Avg	Lg	TD	No	Yds	Avg	Lg	TD		
2013	Washington	1	1	0	0.0	0	0		400	00.0	29	0		
NFL To					0.0	U	U	9	188	20.9	29	0		
	otals	1	1	0	0.0	0	0	9	188	20.9 20.9	29 29	0		
	otals	1	1											
PLAY		1	1		0.0						29			
		1 GP	1 GS		0.0	0				20.9	29		TD	
PLAY	OFFS	GP	GS 0	0	0.0 RECI	0 EIVING	0	9	188	20.9 RUSH	29 ING	0	TD 0	
PLAY(OFFS Team			0 No	0.0 RECI Yds	0 EIVING	0 Lg	9 TD	188	20.9 RUSH Yds	29 ING	0 Lg		

Single-Game Highs

Receptions - 4 (Twice, last at L.A. Rams 12/11/16) Receiving Yards - 49 at L.A. Rams (12/11/16) Long Reception - 29 at Carolina (12/13/15)

Receiving Touchdowns - 1 (Twice, last at Tampa Bay 12/6/15)

Kickoff Returns - 5 at N.Y. Giants (12/29/13) Kickoff Return Yards - 95 vs. Dallas (12/22/13) Kickoff Return Long - 29 vs. Dallas (12/22/13)







Captain: 2014, 2015, 2016, 2017



Community Man of the Year: 2010 (DEN), 2011 (DEN), 2013 (DEN), 2017 (TEN)

PRO: The Titans signed Wesley Woodyard during the 2014 unrestricted free agency period, adding veteran leadership to the linebacking corps. Following his career at the University of Kentucky, the 6-foot, 233-pounder went undrafted and signed a free agent contract with the Denver Broncos. Woodyard spent six seasons in Denver and appeared in 87 career regular season games, totaling 396 tackles, eight sacks, five interceptions, six forced fumbles and one fumble recovery. He was also a six-time team captain during his tenure with the Broncos.

CAREER HIGHLIGHTS:

- In 2017, Woodyard led the Titans with a career-best 172 tackles and 17 stops for loss. His 172 tackles ranked second by a defender in the franchise's "Titans era" (1999-present).
- In 2016, Woodyard saw action in all 16 games and ranked second on the team with 88 tackles, while leading the squad with seven tackles for loss.
- In 2015, Woodyard finished second on the team with 110 tackles and third on the squad with five sacks.
- In his first season with the Titans in 2014, Woodyard started all 16 games at linebacker and led the team with a career-high 134 tackles.
- Represented the only player in the NFL in 2012 and just the 12th player in the last 30 years to record at least 100 tackles, five sacks and three interceptions in a single season. Posted career highs in starts (14), tackles (114), sacks (5.5), interceptions (3), passes defensed (6) and fumble recoveries (1).
- In 2011, started seven games for the Broncos and finished second on the club with 87 tackles to go along with two passes defensed and two forced fumbles.
- In 2008, was the only Bronco to rank among the top eight on the team in both defensive tackles (54 - 8th) and special-teams stops (11 - T1st) while seeing time in all 16 games with six starts as a rookie.

TITANS TIDBITS:

- Woodyard was selected as the 2017 Titans recipient of the Walter Payton Man of the Year award. Woodyard was a three-time nominee for the Walter Payton NFL Man of the Year while with the Broncos in 2010-11 and 2013.
- Woodyard is the co-founder of The 16Ways Foundation which recognizes an emotional need for at-risk youth. The Foundation works on a national level to develop and implement workshops, seminars, camps, and other activities. These events are designed to build self-esteem, promote responsibility for one's own actions and overcoming obstacles, and demonstrate the importance of academics, knowledge of career options, professional development, community involvement, and mental and physical fitness among youth of all socio-economic backgrounds. The Foundation's primary focus is to work with at-risk youth between the ages of 8 and 18 and a secondary focus on adults in employment transition.
- During the last seven offseasons, Woodyard's 16Ways Foundation has hosted a youth football and cheer camp, as well as a charity golf outing in Lexington, Ky.
- In addition to his work with his own foundation, Woodyard has been a tireless advocate for the work of other non-profits, including the ALS Association and Second Harvest Food Bank. For the second year in a row, Woodyard used the NFL's My Cause My Cleats platform to raise awareness and funds for ALS. Woodyard's aunt suffered from ALS leading up to her death, and Woodyard is close to former Titans linebacker Tim Shaw, who was diagnosed with ALS in 2014. Woodyard also serves as the spokesperson for Second Harvest Food Bank of Middle Tennessee.
- · Woodyard has been a captain in his first four seasons with the Titans. He

joined Hall of Fame running back Floyd Little as the only players in Broncos franchise history to serve as a captain in each of their first six years with the club. In 2004, Woodyard also became the first-ever Kentucky freshman to serve as a team captain.

- Woodyard was inducted to the University of Kentucky Athletics Hall of Fame in 2016 and the Kentucky Pro Football Hall of Fame in 2018.
- Woodyard and teammate Jurrell Casey coach a women's flag football team that is comprised of wives and significant others of Titans players.

CAREER TRANSACTIONS:

- The LaGrange, Ga., native was originally signed by the Denver Broncos as a rookie free agent on April 28, 2008.
- Signed by the Titans as an unrestricted free agent on March 14, 2014.

SEASON RECAPS:

2017 (16/16, 2/2 - Tennessee): Started all 16 games at linebacker and led the team with a career-high 172 tackles and 17 stops for loss. His 172 tackles ranked second by a defender in the franchise's "Titans era" (1999-present). Ranked fourth on the squad with five sacks. Posted 15 quarterback pressures, five passes defensed, two fumble recoveries and three special teams tackles. Started at linebacker in both postseason contests and collected 10 tackles, a half sack, a quarterback pressure and a stop for loss. Led or tied for the team lead in tackles 11 times in 2017 (vs. OAK, at JAX, vs. SEA, at HOU, vs. IND, vs. BAL, vs. CIN, vs. HOU, at ARZ, at SF, at KC). Led or tied for the team lead in sacks three times in 2017 (vs. OAK, vs. IND, at SF). Led the team in passes defensed once in 2017 (at MIA). Led the team in quarterback pressures once in 2017 (vs. IND). Notched a career-high 20 tackles against Baltimore (11/5/17), which is the most by a defender in the Titans era. Played in his 150th career regular season game against the Los Angeles Rams (12/24/17).

- Against Oakland (9/10), started at linebacker and tied for the team lead with 10 tackles, including a sack, a stop for loss and a quarterback pressure. Dropped Derek Carr for a five-yard sack in the second quarter.
- At Jacksonville (9/17), started at linebacker. Led the team and tied a then career-best with 15 tackles, including a stop for loss.
- Against Seattle (9/24), started at linebacker and notched a team-best 13 tackles, including two tackles for loss and three quarterback pressures.
- At Houston (10/1), started at linebacker and led the team with 12 tackles, including a stop for loss and a quarterback pressure.
- Against Indianapolis (10/16), started at linebacker and led the team with 11 tackles, a sack, two quarterback pressures and a fumble recovery. Recovered a Jack Doyle fumble that was forced by Avery Williamson in the third quarter. Forced a critical intentional grounding penalty with a rush up the middle in the fourth quarter. Halted a potential Colts' scoring drive by forcing Jacoby Brissett out of bounds for a sack on fourth-and-one late in the fourth quarter.
- Against Baltimore (11/5), started at linebacker and led the team with a career-high 20 tackles, which is the most by a defender in the Titans era. Posted three stops for loss, a quarterback pressure and a pass defensed. Ended a Ravens' drive by stopping Bobby Rainey for a one-yard loss on a short third-and-three pass in the third quarter. Halted a potential Ravens' scoring drive by stonewalling Javorius Allen for no gain on a critical fourth-and-one rush up the middle in the fourth quarter.
- At Indianapolis (11/26), started at linebacker and registered 10 tackles, including a sack and three quarterback pressures. Dropped Jacoby Brissett for a sack in the second quarter.
- Against Houston (12/3), started at linebacker and led the team with 15 tackles, including a stop for loss and a quarterback pressure. Combined with Jurrell Casey to stuff Andre Ellington for a one-yard loss on a rush off

left tackle in the second stanza.

- At Arizona (12/10), started at linebacker and tied for the team lead with 10 tackles, including a sack, a quaterback pressure and four stops for loss.
 Stuffed Kerwynn Williams for a one-yard loss on a rush off right tackle in the second quarter. Dropped Blaine Gabbert for an eight-yard sack in the third starza.
- At San Francisco (12/17), started at linebacker and led the team with 12 tackles, including a sack, two stops for loss and a quarterback pressure. Stopped Jimmy Garoppolo for a six-yard loss after the signal caller hauled in his own batted ball in the fourth quarter. Sacked Jimmy Garoppolo for a 10-yard loss on a third-and-11 in the fourth quarter.
- Against Los Angeles Rams (12/24), started at linebacker in his 150th career regular season contest and notched four tackles and a fumble recovery for a touchdown. Recovered a Jared Goff fumble that was forced by Jurrell Casey and returned it four yards for a touchdown with 5:20 left to play in the second quarter.
- At Kansas City (1/6), started at linebacker and tied for the team lead with eight tackles, including a half sack, a stop for loss and a quarterback pressure. Teamed with Brian Orakpo to drop Alex Smith for an eight-yard sack in the second quarter.
- 2016 (16/10 Tennessee): Played in all 16 games with 10 starts at linebacker and ranked second on the team with 88 tackles. Led the squad with seven tackles for loss. Registered two sacks, an interception, eight quarterback pressures and six passes defensed. Collected six special teams tackles on coverage units. Led or tied for the team lead in tackles twice in 2016 (at SD, at KC). Led or tied for the team lead in sacks twice in 2016 (vs. CLE, at SD). Led or tied for the team lead in passes defensed twice in 2016 (at MIA, at CHI). Tied for the team lead in special teams tackles twice in 2016 (vs. MIN, at IND).
- Against Minnesota (9/11), started at linebacker and collected six tackles, two quarterback pressures and a pass defensed. Notched a special teams tackle on coverage units.
- At Detroit (9/18), saw significant action as a reserve at linebacker and posted eight tackles. Teamed with Angelo Blackson to stuff Theo Riddick for a one-yard loss on a rush off left tackle in the second quarter.
- At Houston (10/2), started at linebacker and recorded five tackles, including two stops for loss and two quarterback pressures. Shot through the line and stuffed Lamar Miller for a three-yard loss on a rush off right end in the second quarter. Stopped Miller for no gain on a rush up the middle in the fourth quarter.
- Against Cleveland (10/16), started at linebacker and notched five tackles, including a sack and two quarterback pressures. Dropped Cody Kessler for a sack early in the opening stanza.
- At San Diego (11/6), played as a reserve at linebacker and tied for the team lead with 10 tackles, including a sack, a tackle for loss and a quarterback pressure. Stuffed Melvin Gordon for a two-yard loss on a rush off left tackle in the first quarter. Halted a Chargers' drive by dropping Philip Rivers for a seven-yard sack on third-and-16 in the second quarter.
- At Indianapolis (11/20), started at linebacker and recorded eight tackles. Tied for the team lead with a special teams tackle. Teamed with Angelo Blackson to stuff Frank Gore for no gain on a rush off right tackle in the first quarter. Combined with Derrick Morgan to stuff Gore for no gain on a rush up the middle in the second stanza. Combined with Avery Williamson to stop Gore for no gain on a rush off right tackle late in the fourth quarter.
- At Chicago (11/27), saw significant action as a reserve at inside linebacker and registered eight tackles, including a stop for loss. Posted a team-best three passes defensed, including his first interception of the season. Intercepted a Matt Barkley pass intended for Ben Braunecker and returned it 21 yards midway through the second quarter. Tackled Eddie Royal for a six-yard loss on a short pass in the second quarter. Broke up a pass intended for Jordan Howard in the final stanza. Batted down a pass intended for Daniel Brown at the goalline late in the fourth quarter.
- At Kansas City (12/18), started at linebacker and led the team with eight tackles, including two stops for loss. Stuffed Charcandrick West for a one-yard loss on a rush off right end in the second quarter. Stonewalled Spencer Ware for no gain on a third-and-goal rush from the one-yard line in the second quarter.
- Against Houston (1/1), started at linebacker and registered six tackles, including a stop for loss. Collected a special teams tackle on coverage units. Stopped Jonathan Grimes for a one-yard loss on a rush off right tackle early in the second quarter.

2015 (16/12 - Tennessee): Played in all 16 games with 12 starts at inside linebacker. Ranked second on the team with 110 tackles and third on the

- squad with five sacks. Registered seven tackles for loss, nine quarterback pressures, three passes defensed, a forced fumble and a fumble recovery. Posted six special teams tackles on coverage units. Led or tied for the team lead in tackles five times in 2015 (vs. BUF, vs. ATL, at NO, at JAX, at NYJ). Tied for the team lead in sacks four times in 2015 (at CLE, vs. MIA, vs. CAR, at JAX). Tied for the team lead in quarterback pressures twice in 2015 (vs. MIA, vs. CAR). Led the team in passes defensed once in 2015 (at IND). Led the team in tackles for loss once in 2015 (vs. MIA). Tied for the team lead in special teams tackles twice in 2015 (at CLE, vs. HOU).
- At Cleveland (9/20), saw action as a reserve at inside linebacker and amassed a sack and a forced fumble. Collected a special teams tackle on coverage units. Ended a Cleveland drive by sacking Johnny Manziel and forcing a fumble that was recovered by the Browns on third-and-10 in the third quarter.
- Against Buffalo (10/11), started at linebacker and led the team with 10 tackles. Stuffed Boobie Dixon for no gain on a rush up the middle in the second quarter.
- Against Miami (10/18), started at inside linebacker and tallied 11 tackles, including a sack, two stops for loss and a quarterback pressure.
 Stonewalled Lamar Miller for a two-yard loss on a rush up the middle in the second quarter. Ended a Dolphins' drive by dropping Ryan Tannehill for a 10-yard sack on third-and-10 early in the fourth quarter.
- Against Atlanta (10/25), started at inside linebacker and led the team with 11 tackles. Teamed with Avery Williamson to stuff Devonta Freeman for no gain on a rush off left guard early in the fourth quarter. Met fullback Patrick DiMarco in the air and stoned him for no gain on a third down goalline rush in the fourth quarter.
- At New Orleans (11/8), started at inside linebacker and tied for the team lead with 10 tackles, including a sack, a tackle for loss and a quarterback pressure. Notched a solo special teams stop. Sacked Drew Brees for an 11-yard sack in the third stanza.
- Against Carolina (11/15), started at inside linebacker and tallied 10 tackles, including a sack, two quarterback pressures and a stop for loss.
 Stuffed Jonathan Stewart for no gain on a rush up the middle in the first quarter. Collected a one-yard sack of Cam Newton in the third quarter.
 Shot through the line and stuffed Stewart for no gain on a third-down goalline rush in the final stanza.
- At Jacksonville (11/19), started at inside linebacker and tied for the team lead with six tackles, a sack, two stops for loss and a quarterback pressure. Dropped Blake Bortles for a six-yard sack in the second quarter. Combined with Avery Williamson to stuff Denard Robinson for no gain on a rush up the middle in the third quarter. Forced the Jaguars to attempt a field goal by stuffing Robinson for no gain on a third-and-two rush off right end in the third stanza.
- Against Jacksonville (12/6), started at inside linebacker and posted five tackles, a quarterback pressure, a pass defensed and a fumble recovery for a touchdown. Combined with Brain Orakpo to stuff T.J. Yeldon for no gain on a rush off left tackle in the second quarter. Collected his first career touchdown by scooping up a botched shotgun snap and diving into the end zone for a three-yard fumble return for a score with 7:46 left to play in the fourth quarter.
- At N.Y. Jets (12/13), started at inside linebacker and tied for the team lead with eight tackles. Collected a special teams tackle on coverage units. Combined with Angelo Blackson to stop Chris Ivory for no gain on a rush up the middle in the third quarter.
- 2014 (16/16 Tennessee): Started all 16 games at linebacker and led the team with a career-high 134 tackles in his first season with the Titans. Tied for second on the team with two interceptions and tallied two and a half sacks, nine quarterback pressures, eight stops for loss and four passes defensed. Notched two special teams tackles on coverage units. Led or tied for the team lead in tackles six times in 2014 (at KC, at CIN, at IND, at WAS, vs. NYG, vs. IND). Tied for the team lead in sacks once in 2014 (at KC). Led or tied for the team lead in passes defensed twice in 2014 (at IND, at WAS). Was voted a team captain for the 2014 season by his teammates.
- At Kansas City (9/7), started at linebacker and led the team with seven tackles, including a sack and a tackle for loss. Halted a Chiefs' drive by sacking Alex Smith for a three-yard loss on third-and-three on the first possession of the game.
- Against Dallas (9/14), started at linebacker and finished second on the team with 10 tackles. Teamed with Derrick Morgan to stop DeMarco Murray for no gain on a rush off left guard in the third quarter. Stopped Lance Dunbar for no gain on a rush up the middle in the fourth quarter.
- At Cincinnati (9/21), started at linebacker and led the team with 11

tackles, including a stop for loss. Stuffed Ryan Hewitt for no gain on rush up the middle late in the fourth quarter.

- At Indianapolis (9/28), started at linebacker and led the team with 12 tackles, two quarterback pressures, two passes defensed, including an interception. Halted a Colts' drive by knocking down a pass intended for T.Y. Hilton on third-and-16 early in the first quarter. Set up the Titans first touchdown by intercepting an Andrew Luck pass intended for Hakeem Nicks late in the second quarter. Stopped Trent Richardson for no gain on a rush off right end early in the fourth quarter.
- At Washington (10/19), started at inside linebacker and led the team with 11 tackles, an interception and a quarterback pressure. Combined with Kamerion Wimbley to stuff Alfred Morris for a three-yard loss on a rush off left end in the second quarter. Set up a Titans' touchdown by intercepting a Kirk Cousins pass intended for Andre Roberts in the second quarter.
- Against Houston (10/26), started at linebacker and posted eight tackles, including two tackles for loss and a quarterback pressure. Stuffed Arian Foster for a two-yard loss on a rush off right tackle in the opening quarter. Combined with Al Woods to stuff Alfred Blue for a one-yard loss on a rush off right tackle late in the third quarter. Stonewalled Blue for a one-yard loss on a rush off right tackle in the fourth quarter.
- Against N.Y. Giants (12/7), played in his 100th career regular season game. Started at linebacker and tied for the team lead with 10 tackles, including a stop for loss and a quarterback pressure. Combined with Ropati Pitoitua to stop Andre Williams for no gain on a rush off right tackle in the fourth quarter.
- At Jacksonville (12/18), started at linebacker and registered five tackles, including a sack, a stop for loss and a quarterback pressure. Collected a special teams stop on coverage units. Dropped Blake Bortles for a fiveyard sack in the third quarter.

2013 (14/10, 3/0 – Denver): Was elected a defensive season captain, played 14 games with 10 starts. Earned his third career Broncos' Walter Payton NFL Man of the Year award. Ranked second on the team with 83 tackles and added 1.5 sacks, one interception, three tackles for a loss, eight quarterback hits, four pass breakups and one forced fumble. Played all three playoff contests, finishing with seven tackles.

- Against Baltimore (9/5), finished second on the club with 10 tackles, including half a sack, one tackle for a loss, two quarterback hits and one pass breakup.
- At N.Y. Giants (9/15), finished second with seven tackles and added a pass breakup and a quarterback hit.
- Against Oakland (9/23), tied for the team lead with eight tackles and added half a sack and a pair of quarterback hits.
- Against Philadelphia (9/29), recorded half a sack and finished third on the team with eight tackles.
- At New England (11/24), set a career high with 15 tackles and forced one fumble
- At Kansas City (12/1), intercepted Alex Smith's pass in the end zone.

2012 (15/14, 1/1 – Denver): Appeared in 15 regular season games, starting a career-high 14 contests, and led the club with 114 tackles (70 solo), to go along with 5.5 sacks (47.5 yds.), three interceptions (40 yds.), six passes defensed, one forced fumble and one fumble recovery. Added three special teams stops. Became the only player in the NFL in 2012—and just the 12th player in the last 30 years—to record at least 100 tackles, five sacks and three interceptions in a single season. Named to *USA Today's* All-Joe Team and earned the Darrent Williams Good Guy Award from the Denver chapter of the Pro Football Writers of America.

- Against New Orleans (10/28), earned the AFC Defensive Player of the Week Award honors after setting or matching career highs in nearly every defensive category and becoming the first Bronco to post one sack, one interception and one forced fumble in the same game.
- At Cincinnati (11/4), finished with a career-high 14 tackles to lead all players
- Against Cleveland (12/23), set a career high with 1.5 sacks.
- Against Baltimore (1/12), tied for second on the team with seven tackles in Denver's AFC Divisional Playoff Game.

2011 (15/7, 2/0 – Denver): Played in 15 games, starting a then career-high seven contests. Ranked second on the team with 87 tackles to go along with two passes defensed and two forced fumbles. Led the club with 10 special teams tackles for the second consecutive season and the third time in his four years with the team. Added one forced fumble on the kickoff coverage unit. Saw action in both of Denver's postseason games and

collected one special teams stop.

- Against Cincinnati (9/18), matched a career-high with 13 tackles (10 solo) and added a pass defensed.
- Against Chicago (12/11), forced a Marion Barber fumble in Denver territory in overtime to prevent a game-winning score and set up Denver's offense for the go-ahead field goal.

2010 (11/3 – Denver): Was named a team captain for the third consecutive year. Played 11 games with three starts and totaled 23 tackles, including one sack for 10 yards, in addition to a team-leading 15 special teams stops. Tied for fifth in the NFL with 1.36 special teams tackles per game.

• Against San Diego (1/2), recorded his first career sack for 10 yards in the regular-season finale.

2009 (16/0 – Denver): Was named a team captain. Played as a reserve in all 16 games and posted 35 tackles, one interception, two pass breakups and one forced fumble. Tied for fourth on the team with nine special teams tackles

- At Cincinnati (9/13), made his first career interception.
- Against Pittsburgh (11/9), placed second on the club with seven tackles.
- At Kansas City (12/6), had three special teams tackles.

2008 (16/6 – Denver): Entered the NFL with the Broncos as a college free agent on April 28. Played all 16 games with six starts as a rookie and ranked eighth on the team with 54 tackles while adding one pass breakup and one forced fumble. Tied for the team lead with 11 special-teams tackles, including eight stops on kickoff coverage that tied for the club best. Was the only Broncos player to rank among the top eight on the team in both defensive tackles and special-teams stops. Tied for fourth in the league in unassisted tackles (36) according to press box totals during a stretch from Weeks 10-14 when he logged the first five starts of his NFL career. Also saw time at safety late in the year.

• At N.Y. Jets (11/30), registered a season-best 13 stops.

COLLEGE

- Earned first-team All-Southeastern Conference honors during each of his final two seasons at the University of Kentucky, where he played 47 career games with 42 starts and led the Wildcats in tackles during each of his last three years.
- Concluded his collegiate career ranked eighth in Wildcats history with 395 tackles (259 solo) while adding 6.5 sacks (48 yds.), two interceptions, 12 pass breakups, seven forced fumbles and seven fumble recoveries.
- \bullet As a senior, led the SEC in tackles per game (10.6) and tied for 14th in the nation with 139 total stops.
- Posted 122 tackles as a junior that represented the second-highest total in the SEC and ranked 14th in the nation.
- Garnered honorable mention All-SEC accolades as a sophomore with 100 tackles (75 solo).
- Began his collegiate career as a strong safety before switching to linebacker midway through his freshman season. Earned freshman all-conference honors and became the first-ever Kentucky freshman to serve as a team captain.
- Earned a bachelor's degree in social work from Kentucky.

PERSONAL

- Married to Veronica and the couple has a son, Greyson, and two daughters, Noah Elle and Luca Cruz.
- Was named the Georgia Class AAA Defensive Player of the Year by the *Atlanta Journal-Constitution* after posting 125 tackles as a senior at LaGrange (Ga.) High School. Helped his team post a 51-3 combined record during his prep career and win two state championships.
- Earned the Darrent Williams Good Guy Award from the Denver chapter of the Pro Football Writers of America in 2012.
- Follow Woodyard on Twitter and Instagram at @WoodDro52.
- Born Wesley Woodyard, Jr. on July 21, 1986, in LaGrange, Ga.

Tennessee Titans 2018 Media Guide Veterans and Draft Picks

WESLEY WOODYAR	D'S GAME-BY-GAME
Date Opp W/L P/S Tot Solo Asst Sk - Yds QBP TFL Int - Yds - TD PD FF FR - Yds SpT	Nov 17 NYJ W p 7 5 2 0.0 0.0 NA NA 0 0 0 1 0 0 0 Nov 27 @ SD W p 7 3 4 0.0 0.0 NA NA 0
Nov 23 Oak L S 8 7 1 0.0 0.0 NA NA 0	2012 Denver Broncos Date Opp W/L P/S Tot Solo Asst Sk - Yds QBP TFL Int - Yds - TD PD FF FR - Yds SpT
Date Opp W/L P/S Tot Solo Asst Sk - Yds QBP TFL Int- Yds - TD PD FF FR - Yds SpT	Oct 28 NO W S 13 9 4 1.0 12.0 NA NA 1 8 0 2 1 0
Nov 15 @ Was L p 3 3 0 0.0 0.0 NA NA 0	Dec 30 KC W S 4 3 1 0.0 0.0 NA NA 0 0 0 0 0 0 0 0 0
2010 Derver Broncos Date Opp W/L P/S Tot Solo Asst Sk - Yds QBP TFL Int - Yds - TD PD FF FR - Yds SpT	Sept 1 @ NYG W S 7 4 3 0.0 0.0 NA NA 0 0 0 1 0
Oct 24 Oak L IA Oct 31 @ SF L IA Nov 14 KC W S 0 0 0.0 0.0 NA NA 0 <td< td=""><td>Nov 24</td></td<>	Nov 24
2011 Denver Broncos Date Opp W/L P/S Tot Solo Asst Sk - Yds QBP TFL Int - Yds - TD PD FF FR - Yds SpT	Totals 2-1 3/0 7 4 3 0.0 0.0 NA NA 0 0 0 0 0 0 0 0 0 0 0 0 0 0 0 0

Tennessee Titans 2018 Media Guide Veterans and Draft Picks

	WESLEY WOODYARD'S GAME-BY-GAME CONT.																																				
Oct 26	Hou	L	S	8	4	4	0.0	0.0	1	2	0	0	0	0	0	0	0	0	Oct 9	@ Mia	W	S	0	0	0	0.0	0.0	0	0	0	0	0	1	0	0	0	0
Nov 9	@ Bal	L	S	11	5	6	0.0	0.0	1	0	0	0	0	0	0	0	0	0	Oct 16	Cle	W	S	5	3	2	1.0	0.0	2	0	0	0	0	0	0	0	0	0
Nov 17	Pit	L	S	3	0	3	0.5	4.0	1	0	0	0	0	0	0	0	0	0	Oct 23	Ind	L	S	4	2	2	0.0	0.0	0	0	0	0	0	0	0	0	0	0
Nov 23	@ Phi	L	S	12	6	6	0.0	0.0	0	0	0	0	0	1	0	0	0	1	Oct 27	Jax	W	S	6	1	5	0.0	0.0	0	0	0	0	0	0	0	0	0	0
Nov 30	@ Hou	L	S	6	4	2	0.0	0.0	0	1	0	0	0	0	0	0	0	0	Nov 6	@ SD	L	D	10	6	4	1.0	7.0	1	1	0	0	0	0	0	0	0	0
Dec 7	NYG	L	S	10	5	5	0.0	0.0	1	1	0	0	0	0	0	0	0	0	Nov 13	GB	W	D	1	1	0	0.0	0.0	0	0	0	0	0	0	0	0	0	1
Dec 14	NYJ	L	S	6	3	3	0.0	0.0	0	0	0	0	0	0	0	0	0	0	Nov 20	@ Ind	L	Š	8	3	5	0.0	0.0	0	0	0	0	0	0	0	0	0	1
Dec 18	@ Jax	L	S	5	2	3	1.0	5.0	1	1	0	0	0	0	0	0	0	1	Nov 27	@ Chi	W	р	8	5	3	0.0	0.0	0	0	1	21	0	3	0	0	0	0
Dec 28	Ind	L	S	9	4	5	0.0	0.0	0	0	0	0	0	0	0	0	0	0	Dec 11	Den	W	S	6	4	2	0.0	0.0	0	0	0	0	0	1	0	0	0	0
Totals		2-14	16/16	134	66	68	2.5	12.0	9	8	2	20	0	4	0	0	0	2	Dec 18	@ KC	W	S	8	6	2	0.0	0.0	0	2	0	0	0	0	0	0	0	0
																			Dec 24	@ Jax	L	р	5	3	2	0.0	0.0	1	0	0	0	0	0	0	0	0	0
2015 Te	nnessee	Titans	6																Jan 1	Hou	W	S	6	5	1	0.0	0.0	0	1	0	0	0	0	0	0	0	1
Date	Opp	W/L	P/S	Tot S	olo A	Asst		- Yds	QBP	TFL	Int - \	Yds -	TD	PD	FF	FR - `	Yds S	SpT	Totals		9-7	16/10	88	52	36	2.0	7.0	8	7	1	21	0	6	0	0	0	6
Sept 13		W	p	3	2	1	0.0	0.0	0	0	0	0	0	0	0	0	0	1																			
Sept 20	@ Cle	L	p	1	1	0	1.0	10.0	0	0	0	0	0	0	1	0	0	1	2017 Te	nnessee 1	Titans	3															
Sept 27	Ind	L	p	1	0	1	0.0	0.0	0	0	0	0	0	0	0	0	0	0	Date	Орр	W/L	P/S	Tot S	Solo A	sst	Sk	- Yds	QBP	TFL	Int -	Yds -	TD	PD	FF F	R - Y	ds S	βрТ
Oct 11	Buf	L	S	10	7	3	0.0	0.0	0	0	0	0	0	0	0	0	0	0	Sept 10	Oak	L	S	10	5	5	1.0	5.0	1	1	0	0	0	0	0	0	0	0
Oct 18	Mia	L	S	11	9	2	1.0	10.0	1	2	0	0	0	0	0	0	0	0	Sept 17	@ Jax	W	S	15	9	6	0.0	0.0	0	1	0	0	0	0	0	0	0	0
Oct 25	Atl	L	S	11	8	3	0.0	0.0	0	0	0	0	0	0	0	0	0	0	Sept 24	Sea	W	S	13	9	4	0.0	0.0	3	2	0	0	0	0	0	0	0	0
Nov 1	@ Hou	L	S	8	7	1	0.0	0.0	1	1	0	0	0	0	0	0	0	1	Oct 1	@ Hou	L	S	12	4	8	0.0	0.0	1	1	0	0	0	0	0	0	0	0
Nov 8	@ NO	W	S	10	6	4	1.0	11.0	1	1	0	0	0	0	0	0	0	1	Oct 8	@ Mia	L	S	9	5	4	0.0	0.0	0	1	0	0	0	2	0	0	0	0
Nov 15	Car	L	S	10	6	4	1.0	1.0	2	1	0	0	0	0	0	0	0	0	Oct 16	Ind	W	S	11	7	4	1.0	0.0	2	1	0	0	0	0	0	1	0	0
Nov 19	@ Jax	L	S	6	4	2	1.0	6.0	1	2	0	0	0	0	0	0	0	0	Oct 22	@ Cle	W	S	12	10	2	0.0	0.0	0	0	0	0	0	0	0	0	0	0
Nov 29	Oak	L	S	7	6	1	0.0	0.0	0	0	0	0	0	0	0	0	0	0	Nov 5	Bal	W	S	20	13	7	0.0	0.0	1	3	0	0	0	1	0	0	0	0
Dec 6	Jax	W	S	5	1	4	0.0	0.0	1	0	0	0	0	1	0	1	3	0	Nov 12	Cin	W	S	9	5	4	0.0	0.0	0	0	0	0	0	1	0	0	0	2
Dec 13	@ NYJ	L	S	8	5	3	0.0	0.0	0	0	0	0	0	0	0	0	0	1	Nov 16	@ Pit	L	S	3	2	1	0.0	0.0	1	0	0	0	0	0	0	0	0	0
Dec 20	@ NE	L	S	12	5	7	0.0	0.0	0	0	0	0	0	0	0	0	0	0	Nov 26	@ Ind	W	S	10	7	3	1.0	0.0	3	0	0	0	0	0	0	0	0	0
Dec 27	Hou	L	S	3	1	2	0.0	0.0	1	0	0	0	0	0	0	0	0	1	Dec 3	Hou	W	S	15	8	7	0.0	0.0	1	1	0	0	0	0	0	0	0	0
Jan 3	@ Ind	L	р	4	2	2	0.0	0.0	1	0	0	0	0	2	0	0	0	0_	Dec 10	@ Ari	L	S	10	7	3	1.0	8.0	1	4	0	0	0	0	0	0	0	0
Totals		3-13	16/12	110	70	40	5.0	38.0	9	7	0	0	0	3	1	1	3	6	Dec 17	@ SF	L	S	12	7	5	1.0	10.0	1	2	0	0	0	0	0	0	0	0
																			Dec 24	LAR	L	S	4	3	1	0.0	0.0	0	0	0	0	0	0	0	1	4t	0
	nnessee																		Dec 31	Jax	W	S	7	3	4	0.0	0.0	0	0	0	0	0	1	0	0	0	1_
Date	Opp	W/L		Tot S						TFL	Int - \	Yds -	TD	PD	FF	FR - '	Yds S		Totals		9-7	16/16	172	104	68	5.0	23.0	15	17	0	0	0	5	0	2	4t	3
Sept 11	Min	L	S	6	3	3	0.0	0.0	2	0	0	0	0	1	0	0	0	1	Playoffs																		
Sept 18	@ Det	W	р	8	5	3	0.0	0.0	0	0	0	0	0	0	0	0	0	0	Jan 6	@ KC	W	S	8	4	4	0.5	4.0	1	1	0	0	0	0	0	0	0	0
Sept 25	Oak	L	p	2	1	1	0.0	0.0	0	1	0	0	0	0	0	0	0	2	Jan 13	@ NE	L	S	2	1	1	0.0	0.0	0	0	0	0	0	0	0	0	0	0_
Oct 2	@ Hou	L	S	5	4	1	0.0	0.0	2	2	0	0	0	0	0	0	0	0	Totals		1-1	2/2	10	5	5	0.5	4.0	1	1	0	0	0	0	0	0	0	0

				W	ESLE	Y W	00	DYAI	RD'S	NFI	L ST	ATIS	TIC	S					
2009 Denver 16 0 35 25 10 0.0 0.0 NA NA 1 0 0 0 2 1 0 0 0 2 2 0 0 10 2010 Denver 11 3 23 20 3 1.0 10.0 NA NA 0 0 0 - 0 0 0 0 0 0 0 15 2011 Denver 15 7 87 60 27 0.0 0.0 NA NA 0 0 0 - 0 2 2 0 0 10 2012 Denver 15 14 114 70 44 5.5 47.5 NA NA 3 40 25 0 6 1 1 1 12 3 2013 Denver 14 10 83 47 36 1.5 11 NA NA 1 0 0 0 4 1 0 0 0 4 1 0 0 0 1 2014 Tennessee 16 16 134 66 68 2.5 12.0 9 8 2 20 13 0 4 0 0 0 0 2 2015 Tennessee 16 10 88 52 36 2.0 7.0 8 7 1 21 21 0 6 0 0 0 6 2017 Tennessee 16 16 172 104 68 5.0 23.0 15 17 0 0 - 0 5 0 2 4t 3 3 20 1 1 1 1 1 1 1 1 1 1 1 1 1 1 1 1 1 1																			
Year	Team	GP	GS	Tot	Solo	Asst	Sk	Yds	QBP	TFL	No	Yds	Lg	TD	PD	FF	FR	Yds	SpT
2008	Denver	16	6	54	47	7	0.0	0.0	NA	NA	0	0	-	0	1	1	0	0	11
2009	Denver	16	0	35	25	10	0.0	0.0	NA	NA	1	0	0	0	2	1	0	0	9
2010	Denver	11	3	23	20	3	1.0	10.0	NA	NA	0	0	-	0	0	0	0	0	15
2011	Denver	15	7	87	60	27	0.0	0.0	NA	NA	0	0	-	0	2	2	0	0	10
2012	Denver	15	14	114	70	44	5.5	47.5	NA	NA	3	40	25	0	6	1	1	12	3
2013	Denver	14	10	83	47	36	1.5	11	NA	NA	1	0	0	0	4	1	0	0	1
2014	Tennessee	16	16	134	66	68	2.5	12.0	9	8	2	20	13	0	4	0	0	0	2
2015	Tennessee	16	12	110	70	40	5.0	38.0	9	7	0	0	-	0	3	1	1	3	6
2016	Tennessee	16	10	88	52	36	2.0	7.0	8	7	1	21	21	0	6	0	0	0	6
2017	Tennessee	16	16	172	104	68	5.0	23.0	15	17	0	0	-	0	5	0	2	4t	3_
NFL To	otals	151	94	900	561	339	22.5	148.5	41	39	8	81	25	0	33	7	4	19	66
PLAYO)EE6			TAC	KLES						INIT	ERCE	DTIO	vie.		Elik	/BLES		
		CD.	00				Cla	Vala	ODD	TEL					DD			_	CT
Year	Team	GP	GS		Solo	Asst	Sk		QBP	TFL	No	<u>Yds</u>	Lg	<u>TD</u>	PD_	FF	<u>FR</u>		SpT_
2011	Denver	2	0	0	0	0	0.0	0.0	NA	NA	0	0	-	0	0	0	0	0	1
2012	Denver	1	1	7	7	0	0.0	0.0	NA	NA	0	0	-	0	0	0	0	0	0
2013	Denver	3	0	7	4	3	0.0	0.0	NA	NA	0	0	-	0	0	0	0	0	0
2017	Tennessee	2	2	10	5	5	0.5	4.0	1	1	0	0	-	0	0	0	0	0	0_
NFL To	otals	8	3	24	16	8	0.5	4.0	1	1	0	0	-	0	0	0	0	0	1

Single-Game Highs

Tackles - 20 vs. Baltimore (11/5/17)

Sacks - 1.5 vs. Cleveland (12/23/12)

Interceptions - 1 (Eight times, last at Chicago 11/27/16)

Forced Fumble - 1 (Seven times, last at Cleveland 9/20/15)

Fumble Recovery - 1 (Four times, last vs. L.A. Rams

12/24/17)

Passes Defensed - 3 at Chicago (11/27/16)

Special Teams Tackles - 3 (Twice, last vs. St. Louis 11/28/10)

Playoff Single-Game Highs

Tackles - 8 at Kansas City (1/6/18)

Sacks - 0.5 at Kansas City (1/6/18)

Special Teams Tackles - 1 at New England (12/14/12)

Additional Statistics

Special Teams Forced Fumbles - 1 (2011), 1 (2013) Touchdowns - 2 (three-yard fumble return vs. Jacksonville,

12/6/15; four-yard fumble return vs. L.A. Rams 12/24/17)



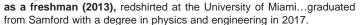
2018 ROOKIE FREE AGENT BIOS



Signed by the Titans as an undrafted free agent on May 11, 2018... appeared in 38 games over four seasons at Samford and handled punting and kickoff duties...named second-team All-SoCon and third-team All-American as a senior in 2017.

As a senior (2017), appeared in all 12 games and punted 54 times for 2,441 yards and a 45.2-yard average...tallied 67 kickoffs for 4,202 yards and a 62.7-yard average...had 18 punts of 50+ yards and placed 18 kicks inside the 20-yard line...named second-team All-SoCon and third-team All-American...as a junior (2016), saw action in all 12 games and punted 64 times for 2,666 yards and a 41.7-yard average...recorded 64 kickoffs for 3,953 yards and a 61.7-yard average...produced 11 punts of 50+ yards, 22 of which were placed inside the 20-yard line...as a sophomore (2015), appeared in 11 games and served as the team's main punter throughout the season ...punted 48 times for an average of 43.2 yards per kick...produced

12 punts of 50+ yards...also recorded one carry for 25 yards.....named second-team All-SoCon...as a redshirt freshman (2014), transferred to Samford and saw action in three games...punted twice for 82 yards...



High school/personal: attended Whitewater (Ga.) High School where he was named All-State and All-County...@Barnyard47 on Twitter and @Austinb47 on Instagram...born Austin Lee Barnard on June 22, 1995 in Fayetteville, Ga.

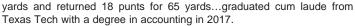




Signed by the Titans as an undrafted free agent on May 11, 2018... appeared in 50 games over four seasons at Texas Tech, totaling 157 receptions for 1,499 yards and 14 touchdowns...also returned 22 kicks for 417 yards and returned 65 punts for 394 yards.

As a senior (2017), saw action in all 13 games with nine starts...set a single-season career-high with 924 all-purpose yards...caught 59 passes for 487 yards and five touchdowns...returned 14 kicks for 308 yards and 17 punts for 91 yards...also rushed six times for 38 yards...named a semifinalist for the Campbell Award given to the best football scholarathlete in the nation and named first-team Academic All-Big 12...as a junior (2016), appeared in all 12 games with 10 starts for the Red Raiders...his 60 receptions ranked second on the team and his 644 receiving yards ranked fourth...scored eight touchdowns on the season...returned 13 kicks for 308 yards and 17 punts for 157 yards...averaged 74.8 all-purpose yards per game...named first-team Academic All-Big 12...as a sophomore (2015), saw action in all 13 games and finished the season with 29 receptions for

327 yards and one touchdown...returned 13 punts for 81 yards...named Academic All-Big 12 first-team honoree...as a freshman (2014), played in 12 games as a true freshman...tallied nine receptions for 41



High school/personal: attended Millwood (Okla.) High School where he was named the Oklahoma Gatorade State Player of the Year and The Oklahoman's first-team All-State selection...passed for over 2,000 yards, rushed for over 1,200 yards and returned four punts for touchdowns as a senior...helped guide his high school basketball team to a state championship as a junior...was also the valedictorian...son of Ericka Batson and Willie Batson III...has twin sisters, Caira and Carmen...@ KillaCam_3_ on Twitter and @Camb_13 on Instagram...born Cameron Malik Batson on Dec. 20, 1995 in Oklahoma City, Okla.





Signed by the Titans as an undrafted free agent on May 11, 2018... appeared in 39 games with 17 starts over three seasons at Southern California...caught 152 passes for 1,897 yards and 16 touchdowns...his 152 career catches ranks 14th on the USC all-time receptions list.

As a junior (2017), saw action in all 14 games and made 12 starts... led the Trojans in receptions with 86 catches for 1,114 yards and nine touchdowns...his 86 receptions ranked third in the Pac-12...had five 100+ yard receiving games...caught nine passes for 121 yards and two touchdowns against Stanford (9/9)...posted a Cotton Bowl-record 12 catches for 139 yards against Ohio State in the Cotton Bowl (12/29)... named Phil Steele All-American fourth team. All-Pac-12 second team. AP All-Pac-12 first team, Athlon All-Pac-12 first team, Phil Steele All-Pac-12 first team and Pro Football Focus All-Pac-12 first team... named a semifinalist for the 2017 Biletnikoff

Award...won USC's Bob Chandler Award... as a sophomore (2016), appeared in 13 games with five starts...caught 56 passes for 622 yards and seven touchdowns...his 56 receptions were



saw action in 12 games and caught 10 passes for 161 yards...earned a scholarship after walking on...majored in communications at Southern California.

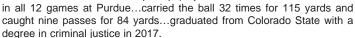
High school/personal: attended Serra (Calif.) High School and was named 2014 South Bay Daily Breeze All-South Bay second team and All-Mission League first team as a senior...had 27 receptions for 545 yards and five touchdowns his senior season...@Deontay_Burnett on Twitter... born Deontay Burnett on Oct. 4, 1997 in Compton, Calif.



Signed by the Titans as an undrafted free agent on May 11, 2018... appeared in 37 games with 33 starts over three seasons for Colorado State...carried the ball 557 times for 3,185 yards and 14 touchdowns as a Ram...posted a career 86.1-yards-per-game rushing average...added 70 receptions for 650 yards and three touchdowns...returned eight kicks for 185 yards for Colorado State...totaled 4,020 career all-purpose yards.

As a senior (2017), started all 13 games and rushed for 1,399 yards and eight touchdowns on 226 carries...hauled in 26 catches for 310 yards and one touchdown...his 1,399 rushing yards were fifth-most in a single season in Colorado State history and also ranked 19th in the country...recorded a career-high 32 carries for 161 yards and two touchdowns against Boise State (11/11)...as a junior (2016), played in 12 games with 11 starts... carried the ball 161 times for 919 yards and four touchdowns...added 20 receptions for 157 yards and one touchdown...returned seven kickoffs for 169 yards and a 24.1-yard average...posted five 110-yard rushing games on the season...as a redshirt sophomore (2015), appeared in 12 games with nine starts at running back...rushed for 867 yards and two touchdowns

on 170 carries...caught 24 passes for 178 yards and a score...recorded four 100-yard rushing games...as a sophomore (2014), redshirted after transferring to Colorado State...as a true freshman (2013), played



High school/personal: attended Trinity (Ky.) High School where he rushed for 1,479 yards and 18 touchdowns and caught 38 receptions for 367 yards and five touchdowns as a senior...rated as a four-star recruit by Scout and earned three stars from Rivals...earned 2012 Louisville Courier-Journal second-team All-Kentucky honors as a senior...son of Ralph and Michelle Dawkins...uncle, Brian Dawkins, is a Pro Football Hall of Fame safety and nine-time NFL Pro Bowl selection...has two brothers, Ryan and Kaiden...@DDawk1 on Twitter and @totedatrockuno on Instagram...born Dalyn Daeel Dawkins on Dec. 26, 1994 in Louisville, Ky.





Signed by the Titans as an undrafted free agent on May 11, 2018... appeared in 59 games over five seasons at North Dakota State...totaled 329 career tackles, 26 tackles for loss, 9.5 sacks, seven interceptions for 93 yards and one touchdown and 17 passes defensed as a Bison...two-time nominee for the Butkus Award and a finalist for the Buck Buchanan Award presented to the top defensive player in the Football Championship Subdivision.

As a fifth-year senior (2017), appeared in 15 games with 13 starts... tallied 74 tackles, 10.5 tackles for loss, 6.5 sacks and one interception... was part of a NDSU defense that finished No. 1 in total defense in the FCS with 237.4 yards per game, and finished No. 2 in scoring defense with 11.6 points per game...named Associated Press All-America first team, All-Missouri Valley Football Conference first team and finished 12th in voting for the Buck Buchanan Award...as a senior (2016), started three games before missing the remainder of the season due to shoulder surgery... totaled 26 tackles, two tackles for loss, two passes defensed and one interception for a 40-yard touchdown...was the only FCS player nominated for the Butkus Award...as a junior (2015), started all 15 games for the Bison...posted 135 total tackles, including a NDSU record-tying 59 solo stops...also notched 10.0 tackles for loss, three sacks, two interceptions, six passes defensed and two forced fumbles...named College Sporting

News FCS Playoff MVP after making nine stops and causing two turnovers in the NCAA championship win over Jacksonville State (1/9/16)...named All-Missouri Valley Football Conference first team linebacker

and finished second in voting for MVFC Defensive Player of the Year... as a sophomore (2014), saw action in 16 games with five starts...finished the season with 67 tackles, 2.5 tackles for loss and three interceptions for 48 yards...as a freshman (2013), appeared in 12 games for the Bison and tallied 27 tackles and a tackle for loss...posted a team-leading 15 special teams tackles...graduated from North Dakota State with a degree in university studies in 2017.

High school/personal: attended Millard North (Neb.) High School where he recorded 103 total tackles, 13 tackles for loss and 9.5 sacks in leading Millard North to the 2012 state championship and a 13-0 record...also was a member of the 11-2 state title team in 2010...also played fullback and tight end...two-time all-conference and all-metro first team pick...also played baseball and earned second-team all-state honors at catcher...son of Michael and Chery DeLuca...@N_DeLuca49 on Twitter and @N_Dukes on Instagram...born Nicholas Alexander DeLuca on Jan. 27, 1995 in Omaha, Neb.



Signed by the Titans as an undrafted free agent on May 11, 2018... appeared in 39 games with 38 starts over four seasons at Wagner...started all 11 contests in three different seasons for the Seahawks, including 22 consecutive games at left tackle from his junior to senior seasons.

As a senior (2017), earned his second consecutive First-Team All-NEC honor after starting all 11 games at left tackle for the second consecutive season...was part of an offensive line that allowed the Seahawks to rush for 1,727 yards including eight games of 150+ yards...as a junior (2016), started all 11 games at left tackle...anchored an offensive line that paved the way for the Seahawks to finish No. 1 in the NEC in first downs with

131...as a sophomore (2015), appeared in six games with five starts after being injured during preseason...named to the All-NEC Preseason Team...as a freshman (2014), started all 11 contests...graduated from

Wagner College in 2017 with a degree in sociology.

High school/personal: attended Edison (N.J.) High School and earned All-Greater Middlesex Conference honors...attended prep school at Milford Academy for one year...@D1diaz on Twitter and Instagram...born Matthew Alexander Diaz on Sept. 20, 1994 in Edison, N.J.





Signed by the Titans as an undrafted free agent on May 11, 2018... appeared in 44 games with 16 starts over four seasons at UCLA...totaled 97 tackles, seven tackles for loss, four passes defensed and 1.5 sacks as a Bruin.

As a senior (2017), started all seven games he saw action in before missing the remainder of the season due to injury...recorded 21 tackles and a tackle for loss on the season...posted a season-high five tackles three times as a senior, vs. Texas A&M (9/3), at Stanford (9/23) and at Arizona (10/14)...as a junior (2016), appeared in 12 contests with eight starts along the defensive line...totaled 37 tackles and 1.5 tackles for loss...notched a single-game career-high seven tackles at Washington State (10/15)...as a sophomore (2015), saw action in all 13 games with one start...tallied 38 tackles, four tackles for loss, four passes defensed and a sack...earned

second-team Academic All-Conference recognition...as a freshman (2014), played in 12 contests as a reserve on the defensive front and on special teams...credited with one tackle, a half tackle for loss and a half

sack...graduated from UCLA in 2017 with a degree in political science.



High school/personal: attended Juniperro Serra (Calif.) High School and played football for the first time as a freshman...son of Clarence and Pamela Dickerson...father played college football at Henderson State (Ark.)...has a twin sister, Megan...hobbies include fishing and golfing...@ doublemdicky on Twitter and @mattdicky on Instagram...born Matthew Miller Dickerson on Nov. 9, 1995 in San Francisco, Calif.



Signed by the Titans as an undrafted free agent on May 14, 2018...originally attended the Titans' rookie camp in May on a tryout basis...appeared in 23 games with 22 starts over two seasons at Tennessee-Martin.

As a senior (2017), started all 11 games at safety for the Skyhawks... totaled 62 tackles, five tackles for loss, eight passes defensed and one interception...notched a season-high 12 tackles at Tennessee Tech (11/18)...as a junior (2016), transferred to Tennessee-Martin and saw action in all 12 games with 11 starts at safety...totaled 67 tackles, 6.5 tackles for loss, 10 passes defensed, three interceptions, one forced fumble and one fumble recovery...recorded a season-high 13 tackles at Jacksonville State (11/19)...as a sophomore (2015), saw action in five contests at Copiah-Lincoln Community College...posted 16 tackles, a

sack, five passes defensed, one forced fumble and two interceptions...helped the Wolfpack finish No. 4 in the NJCAA poll...as a freshman (2014), recorded 29 tackles, a tackle for loss, 16 passes defensed and one

interception...graduated from Tennessee-Martin with a degree in health and human performance in 2017.

High school/personal: attended Bonnanel (La.) High School...son of Candrice Este and Vincent Troia Jr....has three siblings, Jardey Este, Vincent Troia III and Tonya Troia...@JoeEste_2 on Twitter and on Instagram...born Joseph Christopher Este on June 25, 1994, in Kenner, La.



Signed by the Titans as an undrafted free agent on May 11, 2018... appeared in 41 games with 27 starts over four seasons at Southern California...began his career at tackle and made the switch to center his sophomore season...played 26 consecutive games from his junior to senior seasons.

As a senior (2017), started all 14 games at center...won USC's Trojan Commitment Award and Co-Lifter of the Year Award...invited to play in the East-West Shrine Game...as a junior (2016), appeared in 13 games and made 12 starts at center...also contributed on special teams...as a sophomore (2015), saw action in 11 games with one start...played both offensive tackle and center...started at center in the Pac-12 Championship vs. Stanford (12/5)...as a redshirt freshman (2014), appeared in three games at offensive tackle...as a freshman (2013), redshirted...graduated from Southern California with a degree in non-governmental organizations in 2017.

High school/personal: attended St. John Bosco (Calif.) High School...earned Cal-Hi Sports All-State first team. All-CIF Pac-5. Los Angeles Times All-Area, Long Beach Press-Telegram All-Area, Max Preps All-



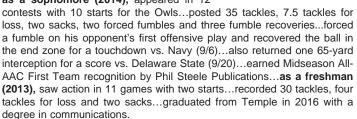
American first team, Orange County Register Fab 15 second team and Prep Star All-American Dream Team honors...also played basketball at St. John Bosco...son of Manzur and Cathy Falah...has one brother, Chesco...@NicoFalah on Twitter and Instagram...born Nico Falah on Jan. 6, 1995 in Hermosa Beach, Calif.



Signed by the Titans as an undrafted free agent on May 11, 2018... appeared in 53 games with 25 starts over five seasons at Temple...is the NCAA leader for career punt blocks with five...career numbers include 144 total tackles, 32.0 tackles for loss, 14.5 sacks, two interceptions for 91 yards and a score, five forced fumbles and four fumble recoveries with one touchdown...awarded a single-digit jersey number as a senior at Temple, which are awarded to the team's toughest players.

As a fifth-year senior (2017), played in 13 contests with 12 starts... tallied 55 tackles, 15.5 tackles for loss, 8.5 sacks, one pass defensed, one forced fumble and one fumble recovery...his team-leading 8.5 sacks were a single-season career high...recorded two sacks in three different contests, vs. Massachusetts (9/15), vs. Navy (11/2) and vs. Central Florida (11/18)...played in his 53rd career game in 2017 and tied for first place in career games played in program history...earned Second Team All-American Athletic Conference and ECAC First Team All-East recognition... as a senior (2016), was limited to four games due to a knee injury and was granted a medical redshirt...notched 11 tackles, two tackles for loss, a sack and two forced fumbles...blocked his fifth career punt vs. Army (9/2)...as a junior (2015), saw action in 13 games and made one start in the defensive end rotation...totaled 13 tackles, three tackles for loss, a sack, one interception and blocked three punts... blocked two punts at East Carolina (10/7)...

as a sophomore (2014), appeared in 12



High school/personal: attended Henrico (Va.) High School where he posted 123 tackles and seven sacks as a senior...son of Wendy and Gregory Finch...@S_Finch6 on Twitter and @Sfinch6 on Instagram...born Sharif Jarel Gregory Wayne Finch on Oct. 1, 1995 in Henrico, Va.



Signed by the Titans as an undrafted free agent on May 14, 2018...originally attended the Titans' rookie camp in May on a tryout basis...appeared in 35 games with 33 starts over three seasons at Central Missouri...totaled 111 tackles, 10.0 tackles for loss, 4.5 sacks, one pass defensed, one forced fumble and three fumble recoveries as a Mule.

As a senior (2017), started all 12 games for Central Missouri...recorded 44 tackles, three sacks, five tackles for loss and one fumble recovery... named an All-MIAA Honorable Mention selection as a senior...as a junior (2016), started all 12 games...finished the season with 34 tackles, four tackles for loss, a sack and two fumble recoveries...named an All-MIAA Honorable Mention selection as a junior...as a sophomore (2015), saw action in 11 games with nine starts in his first season at UCM...posted 33 tackles, a tackle for loss, a half sack and one forced fumble...as a freshman (2014), appeared in 10 games at William Jewell College...totaled 42 tackles, 3.5 tackles for loss, a sack and blocked one kick...majored in business management at Central Missouri.



High school/personal: attended St. Dominic (Mo.) High School and finished as the school's all-time leading tackler with 291 career tackles... helped lead the Crusaders to three AAA Conference Championships... named the 2012 Conference Defensive Player of the Year while also earning All-Conference, All-District and All-State accolades...also played baseball...son of Jeff and Bobette Flagel...@ConnorFlagel on Twitter and Instagram...born Connor Garrison Flagel on Jan. 8, 1995 in O'Fallon, Mo.

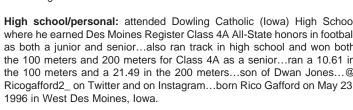


Signed by the Titans as an undrafted free agent on May 11, 2018... appeared in 27 games with 23 starts over two seasons at Wyoming... totaled 103 tackles, 1.5 tackles for loss, 11 passes defensed, three forced fumbles and six interceptions for 109 yards and a touchdown...also returned seven kicks for 140 yards for the Cowboys.

As a senior (2017), saw action in 13 games with nine starts...recorded 43 tackles, a tackle for loss, a team-leading six passes defensed, one forced fumble and four interceptions for 45 yards and a score...also returned two kicks for 44 yards...was part of a Wyoming defense that ranked No. 1 in the nation in turnovers forced with 38, No. 1 in the country in fumbles recovered with 18 and No. 2 in the nation in interceptions with 20... named Second Team All-Mountain West Conference...as a junior (2016), transferred to Wyoming and started all 14 games for the Cowboys...tallied 60 tackles, 0.5 tackle for loss, five passes defensed, two forced fumbles and two interceptions for 64 yards...as a sophomore (2015), posted 44 tackles, 1.5 tackles for loss, four passes defensed, two interceptions and two fumble recoveries for 70 yards at Iowa Western Community College... also returned four kickoffs for 96 yards and rushed 11 times for 45 yards...was part of a defense that ranked seventh in the nation in fewest points allowed per game with 16.8... as a freshman (2014), recorded 33 tackles,



High school/personal: attended Dowling Catholic (Iowa) High School where he earned Des Moines Register Class 4A All-State honors in football as both a junior and senior...also ran track in high school and won both the 100 meters and 200 meters for Class 4A as a senior...ran a 10.61 in the 100 meters and a 21.49 in the 200 meters...son of Dwan Jones...@ Ricogafford2_ on Twitter and on Instagram...born Rico Gafford on May 23,





Signed by the Titans as an undrafted free agent on May 11, 2018...played in 48 games with 37 starts at cornerback and safety over four seasons at Nebraska...totaled 215 tackles, two sacks, 27 passes defensed, seven interceptions for 78 yards and a score, three forced fumbles and one fumble recovery...his 27 passes defensed rank tied for seventh in Cornhusker history...his 215 career tackles rank fifth all-time among Nebraska defensive backs and among the top 30 overall tacklers in Cornhusker history...named to the Brook Berringer Citizenship Team and the Tom Osborne Citizenship Team as a sophomore, junior and senior.

As a senior (2017), started nine games at safety while missing three contests due to injury...finished with 47 tackles which was fifth-best on

the team...also recorded two interceptions for 32 yards, six passes defensed and one forced fumble...was on the Lott IMPACT Trophy Watch List as a senior...named to the Academic All-Big Ten list...as a junior



(2016), started all 13 games at cornerback...totaled 66 tackles, three tackles for loss, a sack, a team-leading 11 passes defensed and one interception...was a Lott IMPACT Trophy Quarterfinalist as a junior...as a sophomore (2015), started all 13 games at cornerback and nickel back... tallied 75 tackles, five tackles for loss, a sack, a team-leading seven passes defensed and added three interceptions for 41 yards and a touchdown... earned Honorable-Mention All-Big Ten accolades by the conference's

coaches...as a freshman (2014), appeared in all 13 games and made two starts...posted 27 tackles, three passes defensed, one interception and two forced fumbles...graduated from Nebraska with a degree in child, youth and family studies in 2017.

High school/personal: attended Alief Taylor (Texas) High School and earned Houston Chronicle All-Greater Houston first-team honors as a senior...helped Alief Taylor to the second round of the Class 5A Division 1 state playoffs in 2013...also played track and basketball...son of Elekwachi and Prisca Kalu...@BluesKalus on Twitter and Instagram...born Joshua Elekwachi Kalu on Aug. 28, 1995 in Houston, Texas.



Signed by the Titans as an undrafted free agent on May 11, 2018...played in 41 games with 34 starts at both left and right tackle over four seasons at Toledo.

As a senior (2017), started all 14 games at left tackle...was part of an offense that ranked first in the MAC in total offense with 483.9 yards per game, second in passing offense with 279.9 yards per game, second in scoring with 36.4 points per game and third in rushing offense with 204.0 yards per game...as a junior (2016), started eight games at right tackle... missed four games due to injury...was part of an offensive line that allowed just 14 sacks which ranked 11th in the country and third in the MAC...as a sophomore (2015), started all 12 games at right tackle...was part of an offensive line that allowed just five sacks on 411 passing attempts which was the second-lowest total in the country...the Rocket offense led the MAC in rushing with 207.9 yards per game...Toledo's offensive line was named a

semifinalist for the Joe Moore Award which honors the best offensive line in the nation... as a redshirt freshman (2014), played in six games as a reserve offensive lineman... as a true freshman (2013), redshirted...

graduated from Toledo in 2017 with a degree in criminal justice.

High school/personal: attended William Mason (Ohio) High School... earned first-team all-league and second-team all-district honors as a senior...named to the Cincinnati Enquirer's Top 50 watch list...mother, Amy Mason, played college volleyball...has two brothers, Isaiah and Roman...@ Elijah_Nkansah on Twitter and @thebookofeli76 on Instagram...born Elijah Osei Sefah Nkansah on Dec. 28, 1994 in Muncie, Ind.



Signed by the Titans as an undrafted free agent on May 14, 2018... originally attended the Titans' rookie camp in May on a tryout basis... appeared in 48 games with 26 starts over four seasons at Fresno State... totaled 117 tackles, 19.5 tackles for loss, 11.0 sacks and four forced fumbles as a Bulldog.

As a senior (2017), started all 14 games...recorded 38 tackles, 11.0 tackles for loss, a team-leading six sacks and a team-leading three forced fumbles...tallied six tackles, three sacks and two forced fumbles at Hawaii (11/11)...named All-Mountain West second-team...as a junior (2016), saw action in 12 games with seven starts...totaled 52 tackles, 2.5 sacks and one forced fumble...made a career-high nine tackles and also forced one fumble against Air Force (10/28)...as a sophomore (2015), played in nine games and made five starts for Fresno State...missed three games due to a knee injury...finished with 22 tackles, 3.5 tackles for loss and a

sack on the season...as a freshman (2014), appeared in 13 games and totaled five tackles, 2.5 tackles for loss and 1.5 sacks... graduated from Fresno State in 2017 with a degree in business administration-sports marketing.



High school/personal: attended Elkins (Texas) High School where he was a first-team All-District 23-5A selection as a junior and senior...led the district in sacks both seasons...son of Petronilla and Gabriel Okeke...is the second oldest of five siblings...has two brothers, Gabriel and Mitchell, and two sisters, Tracy and Cynthia...@t_okeke17 on Twitter and @thetobenna on Instagram...born Jude Tobenna Okeke on July 17, 1996, in Lagos, Nigeria.

Signed by the Titans as an undrafted free agent on May 11, 2018... appeared in 50 games with 29 starts over four seasons at Duke...totaled 107 tackles, 16.5 tackles for loss, seven sacks and 12 quarterback pressures...played 1,812 career snaps...one of just 13 Blue Devils in program history to play in two bowl victories in the 2015 New Era Pinstripe Bowl and 2017 Quick Lane Bowl.

As a senior (2017), started all 13 games and served as team captain... recorded 43 tackles, 9.5 tackles for loss, a team-leading 5.5 sacks and a team-leading nine quarterback pressures...had four tackles, two sacks and 2.5 tackles for loss in the victory at North Carolina (9/23)...played in 720 total snaps...third-team All-ACC selection...awarded Duke's Mike McGee Award given to the team's most outstanding defensive lineman...as a junior (2016), started all 12 games for the Blue Devils...totaled 30 tackles, 2.5 tackles for loss, 0.5 sack and two quarterback pressures...on the field for 492 snaps...as a sophomore (2015), saw action in all 13 games

with four starts...posted 29 tackles, 4.5 tackles for loss, a sack and one quarterback pressure...played in 372 total snaps...as a redshirt freshman (2014), played in all 13 games and totaled five tackles...as a

freshman (2013), redshirted...graduated from Duke in 2017 with a degree in psychology.

High school/personal: attended Walker (Ga.) High School where he posted 40 tackles and four sacks during a perfect 10-0 senior season... named first-team all-state selection by the Atlanta Journal-Constitution and was a four-year letterman...also lettered in basketball, soccer and track and field...son of Jean and Michael Ramsay Sr....@MikeRamsay72 on Twitter and @MikeRams99 on Instagram...born Norman Michael Ramsay on March 16, 1995 in Smyrna, Ga.

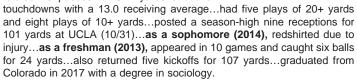




Signed by the Titans as an undrafted free agent on May 11, 2018... appeared in 49 games with 31 starts over four seasons at Colorado... totaled 140 catches for 1,621 yards and nine touchdowns...ranks eighth in program history in receptions, 12th in receiving yards and tied for 19th in touchdown receptions...added seven carries for 34 yards and returned five kickoffs for 107 yards...had four career 100-yard games...earned 67 first downs as a Buffalo.

As a senior (2017), played in all 12 games and made 11 starts...caught 43 passes for 508 yards and two touchdowns...averaged 11.8 yards per reception and made nine catches of 20+ yards...made eight catches for 143 yards and a score against Northern Colorado (9/16)...named to the preseason watch list for the Biletnikoff Award...as a junior (2016), started all 14 games at wide receiver...posted a team-leading 66 receptions for 765 yards and five touchdowns...his 66 catches ranked as the fourth-most in the Pac-12...caught two touchdown passes in the first quarter at Michigan (9/17) and became the first Buffalo to accomplish that since 1982...finished the game with seven receptions for 78 yards and two scores...caught seven balls for a season and career-high 153 yards at Oregon (9/24)...earned honorable mention All-Pac-12 honors by the league coaches...was a

second-team All-Colorado team pick by the NFF College Football Hall of Fame Colorado Chapter...as a redshirt sophomore (2015), saw action in 13 games with six starts... totaled 25 passes for 324 yards and two



High school/personal: attended Bishop Alemany (Calif). High School... earned PrepStar All-West Region honors at wide receiver, first-team All-Serra League accolades and named to the Los Angeles Daily News second-team All-Area as a senior...also ran track in high school...has three cousins who played football at Southern California...son of Doug Ross... SavageRoss_2 on Twitter and Instagram...born Devin Eugene Ross on Aug. 12, 1995 in Altadena, Calif.



Signed by the Titans as an undrafted free agent on May 14, 2018...originally attended the Titans' rookie camp in May on a tryout basis...appeared in 47 games with 40 starts over four seasons at Western Michigan...recorded 312 tackles, 32.5 tackles for loss, 10.0 sacks, nine passes defensed, four interceptions for 58 yards and a touchdown, three forced fumbles and two fumble recoveries as a Bronco...started 26 consecutive games as a junior and senior.

As a senior (2017), started all 12 games for the Broncos...posted 88 tackles, 11.0 tackles for loss, 1.5 sacks, two passes defensed, one interception for a score and one fumble recovery...recorded a season-high 12 tackles at Eastern Michigan (10/21)...was a second team All-MAC selection and earned Phil Steele second team All-MAC recognition...as a junior (2016), started all 14 games...finished the season with 111 tackles, 10.5 tackles for loss, three sacks, five passes defensed, three interceptions and two forced fumbles...tallied a career-high 14 tackles vs. Eastern Michigan (10/22)...intercepted a pass to preserve the win with under a minute to go in MAC Championship game vs. Ohio (12/2)...named second

team All-Mac...as a sophomore (2015), played in eight contests with six starts... recorded 46 tackles, 5.5 tackles for loss, 1.5 sacks, two passes defensed and one forced fumble...made six stops vs. both Michigan



High school/personal: attended Fenwick (III.) High School...was rated as a three-star recruit by ESPN/Scouts.com, Rivals.com and 247sports.com... ranked as the 29th best recruit in the state of Illinois...son of Michael and Gretchen Carepenter...grandfather, John Lattner, won the 1953 Heisman Trophy at Notre Dame...@14rspillane on Twitter and Instagram...born Robert Spillane on Dec. 14, 1995 in Oak Park, III.



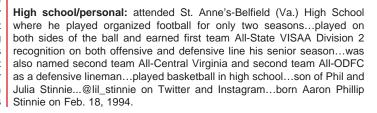


Signed by the Titans as an undrafted free agent on May 11, 2018... appeared in 54 games with 42 starts over four seasons at James Madison...started 42 consecutive games from 2015-17.

As a senior (2017), started all 15 games at left tackle and was named team captain...was part of an offensive line that helped JMU lead the CAA and rank 15th nationally in scoring with 34.3 points per game...helped the Dukes produce four games with 40+ points including a season-high 75 points vs. Norfolk State (9/16)...earned Associated Press first team All-America, STATS FCS first team All-American, first team All-CAA Offensive Lineman and JMU Offensive Lineman of the Year honors...as a junior (2016), started all 15 games at left tackle...part of an offensive line that set JMU and CAA single-season records in scoring with 700 points, rushing offense with 4,125 yards, total offense with 7,612 yards and first downs with 380...earned HERO Sports FCS second team All-American, first team All-CAA Offensive Lineman and JMU Offensive Lineman of the Year honors...as a sophomore (2015), started all 12 games...was part of an offensive line that ranked second nationally in FCS in scoring with 44.3

and in total offense with 528.8 yards per game...the Dukes offense led the nation on third-down conversion percentage with 54 percent...transitioned from defensive line to offensive line during spring practice...as a

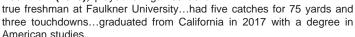
redshirt freshman (2014), saw action in 12 games...totaled 11 tackles, 1.5 sacks and one quarterback pressure...as a true freshman (2013), redshirted...graduated from James Madison University in 2017 with a degree in kinesiology.



Signed by the Titans as an undrafted free agent on May 11, 2018... appeared in 24 games with 13 starts over two seasons at California... caught 63 passes for 797 yards and nine touchdowns for the Golden Bears...added one 25-yard kick return for a career total 822 all-purpose yards.


As a senior (2017), played in all 12 contests and made 10 starts...posted 38 receptions for 491 yards and six touchdowns, all career-highs...made seven catches for 111 yards and a score at Colorado (10/28)...as a junior (2016), saw action in 12 games with three starts in his first season at Cal...caught 25 passes for 306 yards and three touchdowns...added one kick return for 25 yards and 331 all-purpose yards on the season... as a sophomore (2015), recorded 63 receptions for 1,036 yards and 11 touchdowns during his lone season at Golden West College...earned first-team All-Region III and All-National Division of the Southern League in

the Southern California Football Association honors...in 2014, attended Itawamba Community College during the 2014-15 school year but did not play football...as a freshman (2013), played six games as a



High school/personal: attended Gadsden City (Ala.) High School... registered 23 catches for 637 yards and nine touchdowns as a senior... primarily focused on baseball for much of his prep career before growing six inches between his junior and senior year...son of Kevin and Cassandra Veasy...@thejordanveasy on Twitter and @jveasy_ on Instagram...born Jordan Thomas Veasy on June 23, 1995 in Gadsden, Ala.





Signed by the Titans as a free agent on May 11, 2018...appeared in 43 games with 16 starts over four seasons at lowa...carried the ball 536 times for 2,872 yards and 28 touchdowns...his carries rank fourth, his rushing yards rank fifth, and his rushing touchdowns are fourth all-time in program history...posted 14 career 100-yard rushing games...added 71 receptions for 761 yards and seven touchdowns and returned nine kickoffs for 271 yards as a Hawkeye...his 35 total touchdowns rank second all-time in lowa history...totaled 3,904 all-purpose yards which ranks ninth in program history and scored 210 total points which is 10th all-time in Hawkeye history...one of four players in school history to rush for 1,000 yards in consecutive seasons.

As a senior (2017), played in all 13 games with 12 starts for lowa... carried the ball for a team-leading 252 attempts for 1,109 yards and 10 touchdowns...caught 28 passes for 353 yards and three touchdowns... averaged 30.1 yards on nine kickoff returns for 271 yards...carried the ball a career-high 28 times for 118 yards and one touchdown at lowa State (9/9)...totaled 283 all-purpose yards with one score and was named MVP in the Pinstripe Bowl vs. Boston College (12/27)...earned third team All-Big Ten, SI.com All-Bowl team and Roy J. Carver Most Valuable Player recognition...also named to the Maxwell Award preseason Watch List and Doak Walker Award preseason Watch List...as a junior (2016), saw action in all 13 games with one start...led the Hawkeyes in rushing with 168 attempts for 1,081 yards and 10 touchdowns...ranked second on the team

in receiving with 36 receptions for 315 yards and three touchdowns...led lowa in scoring with 78 points...carried the ball 15 times for 176 yards and a score at Purdue (10/15)... earned third team All-Big Ten recognition



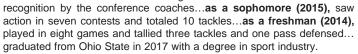
High school/personal: attended Weequahic (N.J.) High School where he played both running back and defensive back...named second team all-state, Essex County Player of the Year, first team all-conference, all-city and all-county as a senior...carried the ball 105 times for 1,548 yards and 25 touchdowns as a senior... also played basketball and ran track...son of Sheronda Phelps and John Wadley...@akrum_wadley on Twitter and @ topdogwadley on Instagram...born Akrum Wadley on March 13, 1995, in Newark, N.J.



Signed by the Titans as a free agent on May 11, 2018...appeared in 42 games with 27 starts over four seasons at Ohio State...totaled 131 tackles, six interceptions for 110 yards and a score, seven passes defensed and two fumble recoveries as a Buckeye...played cornerback as a freshman and sophomore before moving to safety and starting 27 consecutive games as a junior and senior.

As a senior (2017), started all 14 games for Ohio State...recorded 61 tackles, a team-leading five interceptions for 74 yards and one touchdown, three passes defensed and two fumble recoveries...made nine tackles in three different contests as a senior, vs. Oklahoma (9/9), vs. Army (9/16) and at lowa (11/4)...named the Cotton Bowl Defensive MVP after he posted one fumble recovery and scored a touchdown on a 23-yard interception vs. Southern California (12/29)...earned third-team All-Big Ten Conference honors as well as Associated Press, USA Today and ESPN All-

Bowl team recognition...as a junior (2016), started all 13 games after switching from corner to safety...totaled 57 tackles, one interception and three passes defensed... earned honorable mention All-Big Ten



High school/personal: attended Cass Tech (Mich.) High School...earned Associated Press Division I-II all-state recognition and named the state co-player of the year as a senior...ranked No. 40 overall by Rivals and No. 58 by ESPN...son of Stephanie and Damon Webb Sr....@DameWebb on Twitter...born Damon Webb on Nov. 12, 1995 in Detroit, Mich.

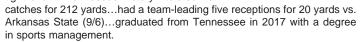


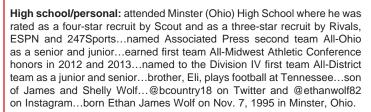


Signed by the Titans as an undrafted free agent on May 11, 2018... appeared in 50 games with 47 starts over four seasons at Tennessee... caught 91 passes for 998 yards and seven touchdowns as a Volunteer... his 91 receptions rank second all-time in program history for a tight end and his 998 yards rank third for a tight end.

As a senior (2017), started all 12 games...recorded a career-high 24 catches for 246 yards and three touchdowns...averaged 10.3 yards per reception as a senior...caught two passes for seven yards vs. LSU (9/18) to pass Luke Stocker for third on UT's all-time receiving yards list by a tight end...named to the John Mackey Award Preseason Watch List...as a junior (2016), played in 13 games with 12 starts for Tennessee...caught 21 passes for 239 yards and two touchdowns...had four catches for 44 yards and a touchdown vs. Kentucky (11/12) while also helping block for a run game that gained 376 rushing yards, which was the most in a contest against a SEC opponent since 1994...as a sophomore (2015), appeared in 13 games with 12 starts...posted 23 receptions for 301 yards and two touchdowns...had three catches for 56 yards including a career-long

34-yard reception vs. Georgia (10/10)... as a freshman (2014), saw action in 12 contests with 11 starts and became the first true freshman to start the season opener at tight end in Tennessee history...totaled 23









2017 REVIEW

2017-2018 TITANS TRANSACTIONS

May 17

May 19

Signed third-round choice TE JONNU SMITH

Waived WR K.J. MAYE; signed free agents FB JOE BACCI

signed **OL CODY WICHMANN** to the practice squad

<u>2017</u>

		May 19	and WR DARIUS JENNINGS
January 2	Signed G KARIM BARTON, OLB KOURTNEI BROWN,	May 23	Signed first-round choice CB ADOREE' JACKSON
	TE JEROME CUNNINGHAM, RB DAVID FLUELLEN,	May 24	Signed fifth-round choice LB JAYON BROWN
	WR JONATHAN KRAUSE, T TYLER MARZ and WR K.J.	June 5	Waived G KARIM BARTON; signed free agent C MARK
January 4	MAYE to future contracts Signed LB RESHARD CLIETT and TE TIM SEMISCH to	ouno o	SPELMAN; signed third-round choice WR TAYWAN
January 4	future contracts; organization and wide receivers coach		TAYLOR
	BOB BRATKOWSKI and assistant wide receivers coach	June 6	Waived injured CB JOHN GREEN; signed free agent WR
	JASON TUCKER agree to part ways		MEKALE McKAY
January 5	Signed DB TYE SMITH to a future contract	June 13	Waived CB TREVON HARTFIELD and DE CAUSHAUD
January 16	Hired CRAIG AUKERMAN as assistant special teams		LYONS; signed free agents CB MANNY ABAD and OLB
•	coach and FRISMAN JACKSON as wide receivers coach		VICTOR OCHI
January 24	Signed DE CAUSHAUD LYONS to a future contract	June 19	Waived WR Bra'LON CHERRY; signed free agent WR
February 15	Elevated LUKE STECKEL to assistant wide receivers		ERIC DECKER
	coach	July 28	Waived LB JOHNNY RAGIN III; waived G SEBASTIAN
March 8	Terminated vested veteran NT AL WOODS		TRETOLA with a non-football injury; waived CB JOHN GREEN from injured reserve; signed free agents G JAKE
March 10	Signed unrestricted free agents QB MATT CASSEL, S		SIMONICH and OLB ERIK WALDEN
	JOHNATHAN CYPRIEN and DE KARL KLUG	July 29	Placed WR TAJAÉ SHARPE on reserve/physically unable
March 11	Signed unrestricted free agents LB DAREN BATES, CB	ouly 25	to perform
Manak 40	LOGAN RYAN and S BRYNDEN TRAWICK	July 30	Signed first-round choice WR COREY DAVIS
March 13	Signed unrestricted free agents TE PHILLIP SUPERNAW and WR ERIC WEEMS	August 6	Waived injured OLB VICTOR OCHI; signed free agent RB
March 14	Signed unrestricted free agent NT SYLVESTER WILLIAMS	Ü	BRANDON RADCLIFF
March 16	Signed unrestricted free agent LB NATE PALMER	August 14	Waived K/P JORDAN GAY
March 23	Signed unrestricted free agent CC TIM LELITO	August 15	Signed free agent LS RYAN DISALVO
March 31	Waived S JOSH AUBREY from reserve/retired list	August 17	Waived injured OLB KOURTNEI BROWN; signed free
April 3	Signed unrestricted free agent CB DEMONTRE HURST		agent CB DARRIUS SIMS
April 17	Terminated vested veteran CB JASON McCOURTY;	August 21	Moved WR TAJAÉ SHARPE from Physically Unable to
	terminated vested veteran WR ANDRE JOHNSON from the		Perform list to active roster; waived DE MEHDI ABDESMAD
	reserve/retired list	August 24	Waived OLB KOURTNEI BROWN from reserve/injured with
April 25	Placed CB BENNETT OKOTCHA on the reserve/retired list	A	an injury settlement
April 27	Drafted WR COREY DAVIS (first round, fifth overall) and CB	August 30	Waived injured CB JEREMY BOYKINS and WR MEKALE McKAY
	ADOREE' JACKSON (first round, 18th overall)	September 1	Traded a conditional seventh round pick in the 2018 NFL
April 28	Traded a 2017 third-round selection (83rd overall) and	Coptombo. 1	Draft to the Kansas City Chiefs for DE DAVID KING
	a 2017 fourth-round selection (124th overall) to the New England Patriots for a Patriots' 2017 third-round selection	September 2	Placed WR TAJAÉ SHARPE and QB ALEX TANNEY
	(72nd overall) and a Patriots' 2017 sixth-round selection	·	on injured reserve; terminated vested veterans CB
	(200th overall); drafted WR TAYWAN TAYLOR (third round,		DEMONTRE HURST, LB JUSTIN STAPLES and WR ERIC
	72nd overall) and TE JONNU SMITH (third round, 100th		WEEMS; waived CB MANNY ABAD, TE JACE AMARO,
	overall)		DE ANGELO BLACKSON, NT DEANGELO BROWN,
April 29	Traded a 2017 fifth-round selection (164th overall)		TE JEROME CUNNINGHAM, QB TYLER FERGUSON,
	and a 2017 sixth-round selection (214th overall) to the		WR DARIUS JENNINGS, S DENZEL JOHNSON, WR JONATHAN KRAUSE, WR KEVONN MABON, T TYLER
	Philadelphia Eagles for a Eagles' 2017 fifth-round selection		MARZ, G JOSUE MATIAS, WR TRE McBRIDE, T
	(155th overall); drafted LB JAYON BROWN (fifth round,		STEVEN MOORE, RB KHALFANI MUHAMMAD, WR
	155th overall); traded a 2017 sixth-round selection (200th overall) to the New York Giants for a Giants' 2017 sixth-		GIO PASCASCIO, T JONAH PIRSIG, RB BRANDON
	round selection (207th overall) and a Giants' 2017 seventh-		RADCLIFF, DE CAMERON ROBBINS, T BRAD SEATON,
	round selection (241st overall); traded a 2017 sixth-round		TE TIM SEMISCH, G JAKE SIMONICH, CB DARRIUS
	selection (207th overall) to the Cincinnati Bengals for a		SIMS, CB D'JOUN SMITH, C MARK SPELMAN and NT
	Bengals' 2017 sixth-round selection (217th overall) and a		ANTWAUN WOODS; waived injured FB JOE BACCI, LS
	Bengals' 2017 seventh-round selection (227th overall);	Camtamban 2	RYAN DISALVO and RB AKEEM JUDD
	drafted G/C COREY LEVIN (sixth round, 217th overall),	September 3	Placed WR HARRY DOUGLAS on injured reserve; signed
	OLB JOSH CARRAWAY (seventh round, 227th overall),		free agent WR ERIC WEEMS; signed TE JEROME CUNNINGHAM OR TYLER FERGUSON WR DARIUS
	T BRAD SEATON (seventh round, 236th overall) and RB		CUNNINGHAM, QB TYLER FERGUSON, WR DARIUS
May 12	T BRAD SEATON (seventh round, 236th overall) and RB KHALFANI MUHAMMAD (seventh round, 241st overall)		
May 12	T BRAD SEATON (seventh round, 236th overall) and RB KHALFANI MUHAMMAD (seventh round, 241st overall) Signed the following undrafted free agents: CB JEREMY		CUNNINGHAM, QB TYLER FERGUSON, WR DARIUS JENNINGS, S DENZEL JOHNSON, T TYLER MARZ, T
May 12	T BRAD SEATON (seventh round, 236th overall) and RB KHALFANI MUHAMMAD (seventh round, 241st overall) Signed the following undrafted free agents: CB JEREMY BOYKINS, NT DEANGELO BROWN, WR Bra'LON	September 4	CUNNINGHAM, QB TYLER FERGUSON, WR DARIUS JENNINGS, S DENZEL JOHNSON, T TYLER MARZ, T STEVEN MOORE, RB KHALFANI MUHAMMAD and NT ANTWAUN WOODS to the practice squad Terminated vested veteran G/C TIM LELITO; signed
May 12	T BRAD SEATON (seventh round, 236th overall) and RB KHALFANI MUHAMMAD (seventh round, 241st overall) Signed the following undrafted free agents: CB JEREMY	September 4	CUNNINGHAM, QB TYLER FERGUSON, WR DARIUS JENNINGS, S DENZEL JOHNSON, T TYLER MARZ, T STEVEN MOORE, RB KHALFANI MUHAMMAD and NT ANTWAUN WOODS to the practice squad Terminated vested veteran G/C TIM LELITO; signed free agent C/G BRIAN SCHWENKE; signed WR ZACH
May 12	T BRAD SEATON (seventh round, 236th overall) and RB KHALFANI MUHAMMAD (seventh round, 241st overall) Signed the following undrafted free agents: CB JEREMY BOYKINS, NT DEANGELO BROWN, WR Bra'LON CHERRY, QB TYLER FERGUSON, CB JOHN GREEN,	September 4	CUNNINGHAM, QB TYLER FERGUSON, WR DARIUS JENNINGS, S DENZEL JOHNSON, T TYLER MARZ, T STEVEN MOORE, RB KHALFANI MUHAMMAD and NT ANTWAUN WOODS to the practice squad Terminated vested veteran G/C TIM LELITO; signed free agent C/G BRIAN SCHWENKE; signed WR ZACH PASCAL to the practice squad; waived WR MEKALE
May 12	T BRAD SEATON (seventh round, 236th overall) and RB KHALFANI MUHAMMAD (seventh round, 241st overall) Signed the following undrafted free agents: CB JEREMY BOYKINS, NT DEANGELO BROWN, WR Bra'LON CHERRY, QB TYLER FERGUSON, CB JOHN GREEN, NT RODERICK HENDERSON, LB DENZEL JOHNSON,	·	CUNNINGHAM, QB TYLER FERGUSON, WR DARIUS JENNINGS, S DENZEL JOHNSON, T TYLER MARZ, T STEVEN MOORE, RB KHALFANI MUHAMMAD and NT ANTWAUN WOODS to the practice squad Terminated vested veteran G/C TIM LELITO; signed free agent C/G BRIAN SCHWENKE; signed WR ZACH PASCAL to the practice squad; waived WR MEKALE McKAY from reserve/injured with an injury settlement
May 12	T BRAD SEATON (seventh round, 236th overall) and RB KHALFANI MUHAMMAD (seventh round, 241st overall) Signed the following undrafted free agents: CB JEREMY BOYKINS, NT DEANGELO BROWN, WR Bra'LON CHERRY, QB TYLER FERGUSON, CB JOHN GREEN, NT RODERICK HENDERSON, LB DENZEL JOHNSON, RB AKEEM JUDD, WR KEVONN MABON, T STEVEN MOORE, WR GIOVANNI PASCASCIO and T JONAH PIRSIG; signed sixth-round choice G/C COREY LEVIN,	·	CUNNINGHAM, QB TYLER FERGUSON, WR DARIUS JENNINGS, S DENZEL JOHNSON, T TYLER MARZ, T STEVEN MOORE, RB KHALFANI MUHAMMAD and NT ANTWAUN WOODS to the practice squad Terminated vested veteran G/C TIM LELITO; signed free agent C/G BRIAN SCHWENKE; signed WR ZACH PASCAL to the practice squad; waived WR MEKALE McKAY from reserve/injured with an injury settlement Signed CB KENNETH DURDEN to the practice squad;
May 12	T BRAD SEATON (seventh round, 236th overall) and RB KHALFANI MUHAMMAD (seventh round, 241st overall) Signed the following undrafted free agents: CB JEREMY BOYKINS, NT DEANGELO BROWN, WR Bra'LON CHERRY, QB TYLER FERGUSON, CB JOHN GREEN, NT RODERICK HENDERSON, LB DENZEL JOHNSON, RB AKEEM JUDD, WR KEVONN MABON, T STEVEN MOORE, WR GIOVANNI PASCASCIO and T JONAH PIRSIG; signed sixth-round choice G/C COREY LEVIN, seventh-round choice OLB JOSH CARRAWAY, seventh-	·	CUNNINGHAM, QB TYLER FERGUSON, WR DARIUS JENNINGS, S DENZEL JOHNSON, T TYLER MARZ, T STEVEN MOORE, RB KHALFANI MUHAMMAD and NT ANTWAUN WOODS to the practice squad Terminated vested veteran G/C TIM LELITO; signed free agent C/G BRIAN SCHWENKE; signed WR ZACH PASCAL to the practice squad; waived WR MEKALE McKAY from reserve/injured with an injury settlement Signed CB KENNETH DURDEN to the practice squad; waived CB JEREMY BOYKINS from reserve/injured with
May 12	T BRAD SEATON (seventh round, 236th overall) and RB KHALFANI MUHAMMAD (seventh round, 241st overall) Signed the following undrafted free agents: CB JEREMY BOYKINS, NT DEANGELO BROWN, WR Bra'LON CHERRY, QB TYLER FERGUSON, CB JOHN GREEN, NT RODERICK HENDERSON, LB DENZEL JOHNSON, RB AKEEM JUDD, WR KEVONN MABON, T STEVEN MOORE, WR GIOVANNI PASCASCIO and T JONAH PIRSIG; signed sixth-round choice G/C COREY LEVIN, seventh-round choice OLB JOSH CARRAWAY, seventh-round choice T BRAD SEATON and RB KHALFANI	September 5	CUNNINGHAM, QB TYLER FERGUSON, WR DARIUS JENNINGS, S DENZEL JOHNSON, T TYLER MARZ, T STEVEN MOORE, RB KHALFANI MUHAMMAD and NT ANTWAUN WOODS to the practice squad Terminated vested veteran G/C TIM LELITO; signed free agent C/G BRIAN SCHWENKE; signed WR ZACH PASCAL to the practice squad; waived WR MEKALE McKAY from reserve/injured with an injury settlement Signed CB KENNETH DURDEN to the practice squad; waived CB JEREMY BOYKINS from reserve/injured with an injury settlement
·	T BRAD SEATON (seventh round, 236th overall) and RB KHALFANI MUHAMMAD (seventh round, 241st overall) Signed the following undrafted free agents: CB JEREMY BOYKINS, NT DEANGELO BROWN, WR Bra'LON CHERRY, QB TYLER FERGUSON, CB JOHN GREEN, NT RODERICK HENDERSON, LB DENZEL JOHNSON, RB AKEEM JUDD, WR KEVONN MABON, T STEVEN MOORE, WR GIOVANNI PASCASCIO and T JONAH PIRSIG; signed sixth-round choice G/C COREY LEVIN, seventh-round choice OLB JOSH CARRAWAY, seventh-round choice T BRAD SEATON and RB KHALFANI MUHAMMAD	September 5	CUNNINGHAM, QB TYLER FERGUSON, WR DARIUS JENNINGS, S DENZEL JOHNSON, T TYLER MARZ, T STEVEN MOORE, RB KHALFANI MUHAMMAD and NT ANTWAUN WOODS to the practice squad Terminated vested veteran G/C TIM LELITO; signed free agent C/G BRIAN SCHWENKE; signed WR ZACH PASCAL to the practice squad; waived WR MEKALE McKAY from reserve/injured with an injury settlement Signed CB KENNETH DURDEN to the practice squad; waived CB JEREMY BOYKINS from reserve/injured with an injury settlement Released TE JEROME CUNNINGHAM from the practice
May 12 May 15	T BRAD SEATON (seventh round, 236th overall) and RB KHALFANI MUHAMMAD (seventh round, 241st overall) Signed the following undrafted free agents: CB JEREMY BOYKINS, NT DEANGELO BROWN, WR Bra'LON CHERRY, QB TYLER FERGUSON, CB JOHN GREEN, NT RODERICK HENDERSON, LB DENZEL JOHNSON, RB AKEEM JUDD, WR KEVONN MABON, T STEVEN MOORE, WR GIOVANNI PASCASCIO and T JONAH PIRSIG; signed sixth-round choice G/C COREY LEVIN, seventh-round choice OLB JOSH CARRAWAY, seventh-round choice T BRAD SEATON and RB KHALFANI MUHAMMAD	September 5	CUNNINGHAM, QB TYLER FERGUSON, WR DARIUS JENNINGS, S DENZEL JOHNSON, T TYLER MARZ, T STEVEN MOORE, RB KHALFANI MUHAMMAD and NT ANTWAUN WOODS to the practice squad Terminated vested veteran G/C TIM LELITO; signed free agent C/G BRIAN SCHWENKE; signed WR ZACH PASCAL to the practice squad; waived WR MEKALE McKAY from reserve/injured with an injury settlement Signed CB KENNETH DURDEN to the practice squad; waived CB JEREMY BOYKINS from reserve/injured with an injury settlement
·	T BRAD SEATON (seventh round, 236th overall) and RB KHALFANI MUHAMMAD (seventh round, 241st overall) Signed the following undrafted free agents: CB JEREMY BOYKINS, NT DEANGELO BROWN, WR Bra'LON CHERRY, QB TYLER FERGUSON, CB JOHN GREEN, NT RODERICK HENDERSON, LB DENZEL JOHNSON, RB AKEEM JUDD, WR KEVONN MABON, T STEVEN MOORE, WR GIOVANNI PASCASCIO and T JONAH PIRSIG; signed sixth-round choice G/C COREY LEVIN, seventh-round choice OLB JOSH CARRAWAY, seventh-round choice T BRAD SEATON and RB KHALFANI MUHAMMAD Waived LB RESHARD CLIETT and NT RODERICK HENDERSON; signed free agents K/P JORDAN GAY,	September 5	CUNNINGHAM, QB TYLER FERGUSON, WR DARIUS JENNINGS, S DENZEL JOHNSON, T TYLER MARZ, T STEVEN MOORE, RB KHALFANI MUHAMMAD and NT ANTWAUN WOODS to the practice squad Terminated vested veteran G/C TIM LELITO; signed free agent C/G BRIAN SCHWENKE; signed WR ZACH PASCAL to the practice squad; waived WR MEKALE McKAY from reserve/injured with an injury settlement Signed CB KENNETH DURDEN to the practice squad; waived CB JEREMY BOYKINS from reserve/injured with an injury settlement Released TE JEROME CUNNINGHAM from the practice squad; signed TE TIM SEMISCH to the practice squad;
·	T BRAD SEATON (seventh round, 236th overall) and RB KHALFANI MUHAMMAD (seventh round, 241st overall) Signed the following undrafted free agents: CB JEREMY BOYKINS, NT DEANGELO BROWN, WR Bra'LON CHERRY, QB TYLER FERGUSON, CB JOHN GREEN, NT RODERICK HENDERSON, LB DENZEL JOHNSON, RB AKEEM JUDD, WR KEVONN MABON, T STEVEN MOORE, WR GIOVANNI PASCASCIO and T JONAH PIRSIG; signed sixth-round choice G/C COREY LEVIN, seventh-round choice OLB JOSH CARRAWAY, seventh-round choice T BRAD SEATON and RB KHALFANI MUHAMMAD	September 5 September 11	CUNNINGHAM, QB TYLER FERGUSON, WR DARIUS JENNINGS, S DENZEL JOHNSON, T TYLER MARZ, T STEVEN MOORE, RB KHALFANI MUHAMMAD and NT ANTWAUN WOODS to the practice squad Terminated vested veteran G/C TIM LELITO; signed free agent C/G BRIAN SCHWENKE; signed WR ZACH PASCAL to the practice squad; waived WR MEKALE McKAY from reserve/injured with an injury settlement Signed CB KENNETH DURDEN to the practice squad; waived CB JEREMY BOYKINS from reserve/injured with an injury settlement Released TE JEROME CUNNINGHAM from the practice squad; signed TE TIM SEMISCH to the practice squad; waived FB JOE BACCI and DE JIMMY STATEN from

2017-2018 TITANS TRANSACTIONS

September 20 Placed OLB AARON WALLACE on injured reserve; signed March 16 Terminated vested veteran DT KARL KLUG; signed unrestricted free agents CB MALCOLM BUTLER, DE WR ZACH PASCAL to the active roster from the practice squad; practice squad T TYLER MARZ signed to the Los DaQUAN JONES and RB DION LEWIS Angeles Chargers active roster; signed T BRAD SEATON March 17 Terminated vested veteran NT SYLVESTER WILLIAMS and **OLB TONY WASHINGTON JR.** to the practice squad March 29 Signed unrestricted free agent G KEVIN PAMPHILE September 23 Waived WR ZACH PASCAL; signed WR DARIUS April 1 Hired CHANDLER HENLEY as quality control coach JENNINGS to the active roster from the practice squad April 3 Signed unrestricted free agents QB BLAINE GABBERT September 26 Signed WR ZACH PASCAL to the practice squad and G XAVIER SU'A-FILO; re-signed restricted free agent October 3 Waived OLB JOSH CARRAWAY; released CB KENNETH **G QUINTON SPAIN DURDEN** from the practice squad April 6 Signed unrestricted free agent LB WILL COMPTON; October 4 Signed free agent QB BRANDON WEEDEN; signed WR announced strength and conditioning coach STEVE C.J. BOARD to the practice squad WATTERSON has retired; elevated TOM KANAVY to Released OLB TONY WASHINGTON JR. from the practice strength and conditioning coach October 5 squad; signed OLB JOSH CARRAWAY to the practice April 9 Signed unrestricted free agent DL BENNIE LOGAN; waived sauad **OLB VICTOR OCHI** October 10 Waived RB AKEEM JUDD from reserve/injured April 11 Signed unrestricted free agent WR MICHAEL CAMPANARO October 23 Waived LS RYAN DISALVO from reserve/injured April 26 Traded a 2018 first-round selection (25th overall) and a Released QB TYLER FERGUSON from the practice squad; 2018 fourth-round selection (125th overall) to the Baltimore October 24 Ravens for a Ravens' 2018 first-round selection (22nd signed DE JULIUS WARMSLEY to the practice squad overall) and a Ravens' 2018 sixth-round selection (215th Released T BRAD SEATON from the practice squad; November 9 signed T TYLER MARZ to the practice squad overall); drafted LB RASHAAN EVANS (first round, 22nd overall) November 20 Designated WR HARRY DOUGLAS to return to practice April 27 Traded a 2018 second-round selection (57th overall) and November 25 Activated WR HARRY DOUGLAS from reserve/injured, a 2018 third-round selection (89th overall) to the Oakland designated for return; waived WR DARIUS JENNINGS Raiders for a Raiders' 2018 second-round selection (41st November 28 Released WR C.J. BOARD from the practice squad; signed overall); drafted OLB HAROLD LANDRY (second round, WR DARIUS JENNINGS to the practice squad Signed TE LUKE STOCKER; placed DE DaQUAN JONES December 4 April 28 Traded a 2018 fifth-round selection (162nd overall) and a on injured reserve 2018 sixth-round selection (215th overall) to the Baltimore Released FB JALSTON FOWLER; signed OLB JOSH December 9 Ravens for a Ravens' 2018 fifth-round selection (152nd CARRAWAY to the active roster from the practice squad overall); drafted DB DANE CRUIKSHANK (fifth round, December 13 Signed TE JEROME CUNNINGHAM to the practice squad 152nd overall) and QB LUKE FALK (sixth round, 199th December 19 Released TE JEROME CUNNINGHAM from the practice squad; signed **DE JOHNNY MAXEY** to the practice squad April 30 Terminated vested veteran QB ALEX TANNEY; waived DE December 22 Placed CB LeSHAUN SIMS on injured reserve; signed free JOHNNY MAXEY and RB KHALFANI MUHAMMAD agent CB DEMONTRE HURST Claimed OLB GIMEL PRESIDENT off waivers from the May 1 December 29 Released CB DEMONTRE HURST; signed RB KHALFANI Houston Texans MUHAMMAD to the active roster from the practice squad Waived S DENZEL JOHNSON; signed free agent S May 2 **KENDRICK LEWIS** 2018 May 7 Signed free agent S MICHAEL GRIFFIN Placed S MICHAEL GRIFFIN on the reserve/retired list May 8 Signed CB JEREMY BOYKINS to the practice squad January 1 May 11 Signed the following undrafted free agents: P AUSTIN Organization and head coach MIKE MULARKEY agree to BARNARD, WR CAMERON BATSON, WR DEONTAY January 15 part ways; signed CB JEREMY BOYKINS, WR DARIUS BURNETT, RB DALYN DAWKINS, LB NICK DeLUCA, JENNINGS, S DENZEL JOHNSON, T TYLER MARZ, DE T MATT DIAZ, DE MATT DICKERSON, C NICO FALAH, JOHNNY MAXEY, WR ZACH PASCAL, TE TIM SEMISCH, OLB SHARIF FINCH, CB RICO GAFFORD, CB ELIJAAH GOINS, CB JOSHUA KALU, CB RYAN McKINLEY, T DE JULIUS WARMSLEY, OL CODY WICHMANN and NT **ANTWAUN WOODS** to future contracts ELIJAH NKANSAH, DT MIKE RAMSAY, RB LARRY ROSE, WR DEVIN ROSS, G AARON STINNIE, WR January 19 Signed QB TYLER FERGUSON to a future contract JORDAN VEASY, RB AKRUM WADLEY, S DAMON January 20 Named MIKE VRABEL the 19th head coach in franchise WEBB and TE ETHAN WOLF; signed fifth-round choice DB history DANE CRUIKSHANK and sixth-round choice QB LUKE Hired MATT LaFLEUR as offensive coordinator and DEAN January 30 **FALK** PEES as defensive coordinator May 14 Waived QB TYLER FERGUSON, CB ELIJAAH GOINS, January 31 Elevated CRAIG AUKERMAN to special teams coach; hired CB RYAN McKINLEY and RB LARRY ROSE; signed free SHANE BOWEN as outside linebackers coach, KERRY agents CB JOSEPH ESTE, TE ANTHONY FIRKSER, DE COOMBS as secondary coach, TYRONE McKENZIE as CONNOR FLAGEL. OLB TOBENNA OKEKE and LB inside linebackers coach, ROB MOORE as wide receivers **ROBERT SPILLANE** coach and PAT O'HARA as quarterbacks coach May 16 Signed first-round choice LB RASHAAN EVANS; signed Signed free agent CB DEMONTRE HURST February 5 free agent WR NICK WILLIAMS Hired KEITH CARTER as offensive line coach, TONY February 6 **May 17** Waived injured NT ANTWAUN WOODS: claimed T JOHN **DEWS** as running backs coach and **TERRELL WILLIAMS** THEUS off waivers from the New Orleans Saints as defensive line coach May 22 Waived NT ANTWAUN WOODS from reserve/injured with Hired SCOTT BOOKER as defensive assistant, RYAN February 14 an injury settlement CROW as defensive assistant. MATT EDWARDS as Waived CB JEREMY BOYKINS and WR ZACH PASCAL; June 14 assistant special teams coach and MATT PEES as quality signed free agents CB JARELL CARTER and WR control coach; retained LUKE STECKEL and MIKE **BRANDON SHIPPEN SULLIVAN** as offensive assistants Terminated vested veterans QB MATT CASSEL, RB June 15 Signed second-round choice OLB HAROLD LANDRY March 9 DeMARCO MURRAY, S Da'NORRIS SEARCY and WR **ERIC WEEMS**

March 15

Signed unrestricted free agent G JOSH KLINE

Part		Т	ENN	:55	E T	TAN	S 20	117 R	EGU	LAR	SEA	SON	PAI	RTIC	IPA1	'ION	CHA	RT			
Sizes, Jacke.		9/10	9/17	9/24	10/1	10/8	10/16	10/22	11/5	11/12	11/16	11/26	12/3	12/10	12/17	12/24	12/31	Reg	ular Se	ason Tota	als
Sieses, Lamer, P.	Player		@Jax	Sea	@Hou	@Mia	Ind	@Cle	Bal	Cin	@Pit	@Ind	Hou	@Ari	@SF	LAR	Jax	_	GS		
Seard, C.J																					
Sentedy, Resch. P P P P P P P P P	•													1 '				1			
Second Largery P P P P P P P P P																		1 -	-		-
Ceremony, 1.00	**													1	P		P	1			
Casey_Left	Byard, Kevin	FS	FS	FS	FS	FS	FS	FS	FS	FS	FS	FS	FS	FS	FS	FS	FS	16	16	0	0
Cassist, Mart. DNP DNP DNP PNP PNP														1 '						-	
Combine Description Description Personal Program Personal Pr	•																				
Cumpingland, segme. PS X X X X X X X X X X X X X X X X X X														1							
Cyperin, Information																		_			
Decker Fire MR	-					IA	IA			SS				SS	SS	SS	SS	10	10	0	6
Displayer Ryan R																					
Dodd Krefn A A P B B B B B B B B B																		1 '			
Dougles, Haryw, IR																					
Duden, Kenneth	,																	1 '			
Frequent, Parelle, Pa														1				1			
From From P P P P P P P P P				PS	PS	PS								1				0	0	0	0
Henry, Demonts						-				-				<u> </u>				_			
Hurst, Demontre . X														1				1			
Jansson Andrower Cris Cr	•																	1			
	,													1							
Johnson, Dalsalin										-											
Jones, Bern. C																		_			
Joses, Discolary. Dec De														1				1			
Judd Akeem. R IR IR IR IR IR IR IR IR IX X X X X X						_				_											
Kelly Dennis. P P P P P P P P P P P P P P P P P P P														1				1			
Kern, Brett. P P P P P P P P P P P P P P P P P P																		-			
King, Joshid								•					•			•		1 '			
Number P			Р	Р	IA	Р	Р	IA	IA	IA	IA	IA	IA	P	Р	IA	Р	7	0	0	9
Levin, Corey				RG						-										0	0
Lewan Taylor						-				<u> </u>								_			
Mariota, Marcus. OB OB OB OB OB OB OB O														1							
Marz, Pyler														1				1			
Matthews, Rishard WR WR WR WR P WR																		1			
McGai, Broe P P P P P P P P P P P P P P P P P P										WR			IA				WR	14	11	0	2
Moore, Selvern PS																					
Morgan, Derriok OLB	•													1 '				1 '			
Muhammad, Khalfani PS																		1			
Murray, DeMarco RB										-				1							
Orakop, Brian OLB	Murray, DeMarco	RB	RB	RB	RB	RB	RB	RB	RB	RB	RB	RB	RB	RB	RB	RB	IA	15	15	0	1
Palmier, Nate																					
Pascal, Zach. PS PS PS PS PS PS PS P																					
Reed, Kalan P IA					-								-					1			
Riley, Curtis IA P P P P P P P P P P P IA																					
Ryan, Logan CB	,													1							
Seaton, Da'Norris P			CB	CB	CB	СВ			CB	СВ		CB	CB					15	15	0	1
Seaton, Brad. X																					
Sharpe, Tajaé																					
Semisch, Tim. X																					
Sims, LeShaun																					
Smith, Tye	Sims, LeShaun	IA			Р	СВ				СВ			Р			IR		13	5	0	1
Spain, Quinton LG LG LG LG LG LG LG L																					
Staten, Jimmy. IR																					
Stocker, Luke																					
Succop, Ryan P P P P P P P P P P P P P P P P P P	, ,													1							
Supernaw, Phillip																					
Taylor, Taywan	Supernaw, Phillip	P																			
Trawick, Brynden P	**																				
Walden, Erik. P 16 2 0 0 Walker, Delanie <td></td>																					
Walker, Delanie TE P TE P TE TE P P 16 11 0 0 Wallace, Aaron P P IR																					
Wallace, Aaron																					
Washington Jr., Tony X X PS PS X <														1							
Weeden, Brandon. X X X X DNP DNP DNP IA	•																				
Weems, Eric																		1 '			
Wichmann, Cody X PS PS <th< td=""><td></td><td></td><td></td><td></td><td></td><td></td><td></td><td></td><td></td><td></td><td></td><td></td><td></td><td></td><td></td><td></td><td></td><td></td><td></td><td></td><td></td></th<>																					
Williams, Sylvester NT NT P NT P IA NT NT P NT								-						1 '		•					
Williamson, Avery ILB ILB<														1							
	Williamson, Avery	ILB																			
Woodyard, Wesley ILB																		_			
	Woodyard, Wesley	ILB	ILB	ILB	ILB	ILB	ILB	ILB	ILB	ILB	ILB	ILB	ILB	ILB	ILB	ILB	ILB	 16	16	0	0

Starters indicated by position (QB, RB, ILB, etc.); P = played but did not start; DNP = active but did not play; IA = inactive for game; PS = practice squad; PS - I = practice squad injured reserve; X = not on roster; IR = injured reserve/suspended; NFI = non-football injury; PUP = physically unable to perform

TENNESSEE TITANS 2017 POSTSEASON PARTICIPATION CHART

		Hell	111-7	DISE	1116	1115
	1/6	1/13		Postseas		•
Player	@KC	@NE	GP	GS	DNP	IA
Bacci, Joe		X	0	0	0	0
Bates, Daren		P X	2	0	0	0
Board, C.J		PS	0	0	0	0
Brinkley, Beau		P	2	0	0	0
Brown, Jayon		<u>.</u> Р	2	0	0	0
Byard, Kevin		FS	2	2	0	0
Carraway, Josh		IA	0	0	0	2
Casey, Jurrell		DT	2	2	0	0
Cassel, Matt	.DNP	DNP	0	0	2	0
Conklin, Jack	RT	RT	2	2	0	0
Cunningham, Jerome.		X	0	0	0	0
Cyprien, Johnathan		SS	2	2	0	0
Davis, Corey		WR	2	2	0	0
Decker, Eric		WR	2	0	0	0
DiSalvo, Ryan Dodd, Kevin		X P	0 2	0	0	0
Douglas, Harry		P	1	0	0	1
Durden, Kenneth		X	ľ	0	0	0
Ferguson, Tyler		X	0	0	0	0
Fluellen, David		P	2	0	0	0
Fowler, Jalston		X	0	0	0	0
Henry, Derrick		RB	2	2	0	0
Hurst, Demontre	X	X	0	0	0	0
Jackson, Adoree'	. CB	CB	2	2	0	0
Jennings, Darius	. PS	PS	0	0	0	0
Johnson, Austin		Р	2	1	0	0
Johnson, Denzel		PS	0	0	0	0
Jones, Ben		С	2	2	0	0
Jones, DaQuan		IR X	0	0	0	0
Judd, Akeem Kelly, Dennis		P	0 2	0	0	0
Kern, Brett		P	2	0	0	0
King, David		IA	1	0	0	1
Kline, Josh		RG	2	2	0	0
Klug, Karl		P	2	0	0	0
Levin, Corey		IA	0	0	0	2
Lewan, Taylor		LT	2	2	0	0
Mariota, Marcus		QB	2	2	0	0
Marz, Tyler	. PS	PS	0	0	0	0
Matthews, Rishard		WR	2	2	0	0
Maxey, Johnny	. PS	PS	0	0	0	0
McCain, Brice		Р	2	0	0	0
Moore, Steven		Х	0	0	0	0
Morgan, Derrick		OLB	2	2	0	0
Muhammad, Khalfani .		IA	0	0	1	1
Murray, DeMarco Ochi, Victor		IA IR	0	0	0	2
Orakpo, Brian		OLB	2	2	0	0
Palmer, Nate		P	1	0	0	1
Pascal, Zach		PS	0	0	0	0
Reed, Kalan		Р	2	0	0	0
Riley, Curtis		IA	0	0	0	2
Ryan, Logan		CB	2	2	0	0
Schwenke, Brian		Р	2	0	0	0
Searcy, Da'Norris		Р	2	0	0	0
Seaton, Brad		Х	0	0	0	0
Sharpe, Tajaé		IR	0	0	0	0
Semisch, Tim		PS	0	0	0	0
Sims, LeShaun Smith, Jonnu		IR P	2	1	0	0
Smith, Tye		CB	2	2	0	0
Spain, Quinton		LG	2	2	0	0
Staten, Jimmy		X	0	0	0	0
Stocker, Luke		P	2	0	0	0
Succop, Ryan		P	2	0	0	0
Supernaw, Phillip		Р	2	0	0	0
Tanney, Alex	IR	IR	0	0	0	0
Taylor, Taywan		Р	2	0	0	0
Trawick, Brynden		Р	2	0	0	0
Walden, Erik		Р	2	0	0	0
Walker, Delanie		TE	2	2	0	0
Wallace, Aaron		IR	0	0	0	0
Warmsley, Julius		PS	0	0	0	0
Washington Jr., Tony .		X	0	0	0	0
Weeden, Brandon		IA D	0	0	0	2
Weems, Eric		P PS	2	0	0	0
Wichmann, Cody Williams, Sylvester		NT	0 2	0 1	0	0 0
Williamson, Avery		ILB	2	2	0	0
Woods, Antwaun		PS	0	0	0	0
Woodyard, Wesley		ILB	2	2	0	0
, ,,	-		-		-	-

2017 Review Tennessee Titans 2018 Media Guide

2017 TENNESSEE TITANS REGULAR SEASON STATISTICS

Won 9, Los	t 7				
Date	W-L	Score	ОТ	Opponent	Attendance
09/10	L	16-26		Oakland	69,089
09/17	W	37-16		at Jacksonville	61,709
09/24	W	33-27		Seattle	69,127
10/01	L	14-57		at Houston	71,804
10/08	L	10-16		at Miami	65,135
10/16	W	36-22		Indianapolis	63,888
10/22	W	12-9	OT	at Cleveland	59,061
11/05	W	23-20		Baltimore	67,322
11/12	W	24-20		Cincinnati	67,432
11/16	L	17-40		at Pittsburgh	60,703
11/26	W	20-16		at Indianapolis	62,207
12/03	W	24-13		Houston	62,758
12/10	L	7-12		at Arizona	64,153
12/17	L	23-25		at San Francisco	70,133
12/24	L	23-27		L.A. Rams	60,097
12/31	W	15-10		Jacksonville	65,501
Statistic			Te	nn. Opp.	

Statistic	Tenn.	Opp.
Total First Downs	290	323
Rushing	97	68
Passing	157	231
Penalty	36	24
3rd Down: Made/Att	71/202	78/214
3rd Down Pct.	35.1	36.4
4th Down: Made/Att	5/10	10/16
4th Down Pct.	50.0	62.5
Possession Avg.	29:51	30:09
Total Net Yards	5024	5248
Avg. Per Game	314.0	328.0
Total Plays	974	1046
Avg. Per Play	5.2	5.0
Net Yards Rushing	1833	1420
Avg. Per Game	114.6	88.8
Total Rushes	443	398
Net Yards Passing	3191	3828
Avg. Per Game	199.4	239.3
Sacked/Yards Lost	35/203	43/272
Gross Yards	3394	4100
Att./Completions	496/306	605/369
Completion Pct.	61.7	61.0
Had Intercepted	17	12
Punts/Average	75/49.7	75/48.2
Net Punting Avg.	75/44.6	75/42.8
Penalties/Yards	85/785	119/942
Fumbles/Ball Lost	10/8	23/9
Touchdowns	33	36
Rushing	18	5
Passing	14	27
Returns	1	4

Score By Periods

2-Pt Conv: TM 0-0, OPP 0-2

Q1

Q2

Q3

Q4

OT

PTS

Team Opponents		52 71	103 98	91 49	85 138	3		334 356
Opponents		′ '	30	73	130	Ü	•	,,,,
Scoring	TD	Rush	Rec	Ret	K-PAT	FG	S	PTS
Succop	0	0	0	0	31/33	35/42	0	136
Murray	7	6	1	0			0	42
Henry	6	5	1	0			0	36
Mariota	5	5	0	0			0	30
Matthews	4	0	4	0			0	24
Walker	4	1	3	0			0	24
J. Smith	2	0	2	0			0	12
Decker	1	0	1	0			0	6
Fowler	1	1	0	0			0	6
Supernaw	1	0	1	0			0	6
Taylor	1	0	1	0			0	6
Woodyard	1	0	0	1			0	6
Team	33	18	14	1	31/33	35/42	0	334
Opponents	36	5	27	4	29/34	37/41	0	356

Sacks: Morgan 7.5, Orakpo 7, Casey 6, Woodyard 5, Walden 4, D. Jones 3.5, Williamson 3, Brown 1.5, Klug 1.5, Cyprien 1, A. Johnson 1, King 1, (group) 1, TM 43, OPP 35 FUM/Lost: Cassel 2/2, Mariota 2/1, Walker 2/2, Davis 1/1, Henry 1/0, Jackson 1/1, Murray 1/1

Rushing	No.	Yds	Avg	Long	TD			
Henry	176	744	4.2	75t	5			
Murray	184	659	3.6	75t	6			
Mariota	60	312	5.2	34t	5			
Jackson	5	55	11.0	20	0			
Taylor	8	43	5.4	17	0			
Fluellen	4	21	5.3	10	0			
Fowler	2	4	2.0	3t	1			
Weems	1	0	0.0	0	0			
Walker	2	-2	-1.0	1t	1			
Matthews	1	-3	-3.0	-3	0			
Team	443	1833	4.1	75t	18			
Opponents	398	1420	3.6	34	5			
Receiving	No.	Yds	Avg	Long	TD			
Walker	74	807	10.9	42	3			
Decker	54	563	10.4	29	1			
Matthews	53	795	15.0	75t	4			
Murray	39	266	6.8	18	1			
Davis	34	375	11.0	37	0			
J. Smith	18	157	8.7	32t	2			
Taylor	16	231	14.4	53t	1			
Henry	11	136	12.4	66t	1			
Supernaw	4	39	9.8	20	1			
Stocker	1	12	12.0	12	0			
Douglas	1	8	8.0	8	0			
Weems	1	5	5.0	5	0			
Team	306	3394	11.1	75t	14			
Opponents	369	4100	11.1	80t	27			
Interceptions	No.	Yds	Avg	Long	TD			
Byard	8	130	16.3	33	0			
T. Smith	1	14	14.0	14	0			
Searcy	1	8	8.0	8	0			
Riley	1	2	2.0	2	0			
Sims	1	0	0.0	0	0			
Team	12	154	12.8	33	0			
Opponents	17	262	15.4	41	2			
Punting	No.	Yds	Avg	Net	ТВ	In	Lg	В
Kern	75	3728	49.7	44.6	5	28	74	0
Team	75	3728	49.7	44.6	5	28	74	0
Opponents	75	3617	48.2	42.8	5	21	64	0
Punt Returns	Ret	FC	Yds	Avg	Long	TD		
Jackson	34	9	290	8.5	46	0		
Weems	2	0	15	7.5	13	0		
Team	36	9	305	8.5	46	0		
Opponents	41	9	286	7.0	23	0		
Kickoff Returns	No.	Yds	Avg	Long	TD			
Jackson	25	578	23.1	57	0			
Weems	2	18	9.0	18	0			
Decker	1	22	22.0	22	0			
Team	28	618	22.0 22.1	57	0			
Opponents	32	750	23.4	60	0			
- Phonomo	-	. 50	20.7	-	•			
Field Goals	1-19	20-29	30-39	40-49	50+			
Succop Team	0/0	10/10	7/7	16/20	2/5			
ream								
Opponents	0/0 0/0	10/10 9/10	7/7 7/8	16/20 14/16	2/5 7/7			

Succop: (23G,26G,52G,52N) (40G,41G,26G) (24G,37G,47G,35G) () (45G) (48G,32G,40G,48G,23G) (43G,23G,46G,53N,47G) (48G) (48N,44G) (48B,44G) (29G,45G) (40N,43G) (58N) (40G,31G,50G) (25G,37G,45N,27G) (25G,39G,38G)

OPP: (20G,52G,52G,43G) (43G) () (50G,40G,33G) (41G) (36G,25G,52G) (31G,47G,54G) (30G,49G) () (41G,28G,50G,26G) (26G,28G,42G) (23G,48N,27N,42G) (47G,23G,40N,32G,35G) (38G,48G,28G,50G,48G,45G) (36N) (41G)

Passing	Att	Cmp	Yds	Cmp%	Yds/Att	TD	TD%	Int	Int%	Long	Sack/Lost	Rating
Mariota	453	281	3232	62.0	7.13	13	2.9	15	3.3	75t	27/173	79.3
Cassel	42	25	162	59.5	3.86	1	2.4	2	4.8	17	8/30	55.9
Decker	1	0	0	0.0	0.00	0	0.0	0	0.0		0/0	39.6
Team	496	306	3394	61.7	6.84	14	2.8	17	3.4	75t	35/203	77.1
Opponents	605	369	4100	61.0	6.78	27	4.5	12	2.0	80t	43/272	87.8

2017 TENNESSEE TITANS REGULAR SEASON DEFENSIVE STATISTICS

	1	ACKLE	S	SA	CKS			INTE	RCEPTIC	NS			FUME	BLES	
PLAYER	Tot	Solo	Asst	Sk	Yds	QBP	TFL	No	Yds	Lg	TD	PD	FF	FR	Yds
Woodyard, Wesley	172	104	68	5.0	23.0	15	17	0	0	0	0	5	0	2	4
Williamson, Avery	125	70	55	3.0	12.0	12	7	0	0	0	0	2	1	0	0
Byard, Kevin	87	64	23	0.0	0.0	3	4	8	130	33	0	18	0	2	6
Ryan, Logan	73	54	19	0.0	0.0	2	2	0	0	0	0	14	1	0	0
Casey, Jurrell	72	60	12	6.0	39.0	35	7	0	0	0	0	1	1	0	0
Jackson, Adoree'	67	58	9	0.0	0.0	1	4	0	0	0	0	23	3	0	0
Brown, Jayon	67	42	25	1.5	1.5	6	2	0	0	0	0	4	0	1	0
Cyprien, Johnathan	65	46	19	1.0	8.0	2	1	0	0	0	0	1	0	0	0
Orakpo, Brian	60	39	21	7.0	68.5	73	10	0	0	0	0	2	3	0	0
Walden, Erik	44	29	15	4.0	22.0	28	5	0	0	0	0	0	0	1	0
Morgan, Derrick	40	23	17	7.5	54.0	59	7	0	0	0	0	2	0	2	0
Jones, DaQuan	36	24	12	3.5	20.0	9	1	0	0	0	0	0	0	0	0
Sims, LeShaun	33	28	5	0.0	0.0	0	1	1	0	0	0	5	1	0	0
Johnson, Austin	32	20	12	1.0	0.0	0	2	0	0	0	0	2	0	0	0
Searcy, Da'Norris	27	22	5	0.0	0.0	1	1	1	8	8	0	2	0	0	0
Williams, Sylvester	26	16	10	0.0	0.0	3	4	0	0	0	0	0	0	0	0
Klug, Karl	26	15	11	1.5	8.0	6	1	0	0	0	0	0	0	0	0
Riley, Curtis	13	8	5	0.0	0.0	1	0	1	2	2	0	2	0	0	0
Smith, Tye	11	10	1	0.0	0.0	0	0	1	14	14	0	1	0	0	0
Dodd, Kevin	11	7	4	0.0	0.0	2	1	0	0	0	0	0	0	0	0
McCain, Brice	11	7	4	0.0	0.0	0	0	0	0	0	0	3	0	0	0
King, David	4	3	1	1.0	1.0	0	0	0	0	0	0	0	0	0	0
Palmer, Nate	3	1	2	0.0	0.0	0	0	0	0	0	0	0	0	0	0
Bates, Daren	0	0	0	0.0	0.0	0	0	0	0	0	0	0	0	0	0
Carraway, Josh	0	0	0	0.0	0.0	0	0	0	0	0	0	0	0	0	0
Reed, Kalan	0	0	0	0.0	0.0	0	0	0	0	0	0	1	0	0	0
Trawick, Brynden	0	0	0	0.0	0.0	0	0	0	0	0	0	0	0	0	0
Wallace, Aaron	0	0	0	0.0	0.0	1	0	0	0	0	0	0	0	0	0
Total	1,105	750	355	42.0	257.0	259	77	12	154	33	0	88	10	8	10

TITANS REGULAR SEASON SPECIAL TEAMS STATISTICS

	TACKLES			FUM	BLES	В		
PLAYER	Tot	Solo	Asst	FF	FR	PAT	FG	PUNT
Trawick, Brynden	17	11	6	0	0	0	0	0
Bates, Daren	16	8	8	0	0	0	0	0
Weems, Eric	12	8	4	0	0	0	0	0
Palmer, Nate	10	6	4	0	0	0	0	0
Supernaw, Phillip	10	4	6	0	1	0	0	0
Fluellen, David	9	3	6	0	0	0	0	0
Smith, Tye	8	7	1	0	0	0	0	0
Sims, LeShaun	7	6	1	0	0	0	0	0
Taylor, Taywan	7	5	2	0	0	0	0	0
Searcy, Da'Norris	6	3	3	0	0	0	0	0
Woodyard, Wesley	3	3	0	0	0	0	0	0
McCain, Brice	3	2	1	0	0	0	0	0
Wallace, Aaron	2	2	0	0	0	0	0	0
Brinkley, Beau	2	1	1	0	0	0	0	0
Riley, Curtis	2	1	1	0	0	0	0	0
Succop, Ryan	2	1	1	0	0	0	0	0
Brown, Jayon	1	0	1	0	0	0	0	0
Stocker, Luke	1	0	1	0	0	0	0	0
TEAM TOTALS:	118	71	47	0	1	0	0	0

MISCELLANEOUS STATISTICS

		TACKLI	ES	FUM	BLES
PLAYER	Tot	Solo	Asst	FF	FR
Taylor, Taywan	3	3	0	0	0
Walker, Delanie	3	3	0	0	0
Mariota, Marcus	2	2	0	0	0
Matthews, Rishard	2	2	0	0	0
Cassel, Matt	1	1	0	0	0
Conklin, Jack	1	1	0	0	0
Davis, Corey	1	1	0	0	0
Douglas, Harry	1	1	0	0	0
Murray, DeMarco	1	1	0	0	0
Smith, Jonnu	1	1	0	0	0
Spain, Quinton	1	1	0	0	0
TEAM TOTALS:	17	17	0	0	0

Legend:

Tot.... Total Tackles
Solo... Unassisted Tackles
Asst... Assisted Tackles
Sk... Quarterback Sacks
Yds... Yards Lost on Sack
QBP... Quarterback Pressure
TFL... Tackle for Loss

Int Interceptions
Yds Interception Return Yards

TD Interceptions Return Touchdowns

PD ... Passes Defensed
FF ... Forced Fumble
FR ... Fumble Recoveries
Yds ... Yards on Fumble Returns

2017 TENNESSEE TITANS POSTSEASON STATISTICS

Won 1, L	ost 1			
Date	W-L	Score OT	Opponent	<u>Attendance</u>
01/06	W	22-21	at Kansas City	73,319
01/13	L	14-35	at New England	65,878

Statistic	Tenn.	Opp.
Total First Downs	38	50
Rushing	12	11
Passing	23	34
Penalty	3	5
3rd Down: Made/Att	13/28	15/28
3rd Down Pct.	46.4	53.6
4th Down: Made/Att	2/3	0/1
4th Down Pct.	66.7	0.0
Possession Avg.	29:46	30:14
Total Net Yards	664	763
Avg. Per Game	332.0	381.5
Total Plays	125	133
Avg. Per Play	5.3	5.7
Net Yards Rushing	267	170
Avg. Per Game	133.5	85.0
Total Rushes	47	43
Net Yards Passing	397	593
Avg. Per Game	198.5	296.5
Sacked/Yards Lost	10/62	4/8
Gross Yards	459	601
Att./Completions	68/41	86/59
Completion Pct.	60.3	68.6
Had Intercepted	1	0
Punts/Average	10/44.7	9/46.6
Net Punting Avg.	10/41.2	9/40.1
Penalties/Yards	18/112	12/105
Fumbles/Ball Lost	2/1	0/0
Touchdowns	5	8
Rushing	1	3
Passing	4	5
Returns	0	0

Score By Periods	Q1	Q2	Q3	Q4	ОТ	PTS
Team	7	3	7	19	0	36
Opponents	14	28	7	7	0	56

Scoring	TD	Rush	Rec	Ret	K-PAT	FG	S	PTS
Davis	2	0	2	0			0	12
Decker	1	0	1	0			0	6
Henry	1	1	0	0			0	6
Mariota	1	0	1	0			0	6
Succop	0	0	0	0	3/3	1/1	0	6
Team	5	1	4	0	3/3	1/1	0	36
Opponents	8	3	5	0	8/8	0/2	0	56
2 Dt Camer T	1100		١					

2-Pt Conv: TM 0-2	, OPP 0-0		0.0	V								
Sacks: Orakpo 1.5 FUM/Lost: Henry 1			I, Woodya	ard 0.5, TM	4, OPP 1	0						
Passing	Att	Cmp	Yds	Cmp%	Yds/Att	TD	TD%	Int	Int%	Long	Sack/Lost	Rating
Mariota	68	41	459	60.3	6.75	4	5.9	1	1.5	36	10/62	93.9
Team	68	41	459	60.3	6.75	4	5.9	1	1.5	36	10/62	93.9
Opponents	86	59	601	68.6	6.99	5	5.8	0	0.0	45	4/8	107.8

Rushing	No.	Yds	Avq	Long	TD			
Henry	35	184	5.3	35t	1			
Mariota	12	83	6.9	17	0			
Team	47	267	5.7	35t	1			
Opponents	43	170	4.0	20	3			
• •								
Receiving	No.	Yds	Avg	Long	TD			
Walker	9	123	13.7	36	0			
Davis	9	98	10.9	17	2			
Decker	8	106	13.3	22t	1			
Henry	5	56	11.2	29	0			
Matthews	4	42	10.5	15	0			
J. Smith	3	19	6.3	10	0			
Taylor	2	9	4.5	5	0			
Mariota	1	6	6.0	6t	1			
Team	41	459	11.2	36	4			
Opponents	59	601	10.2	45	5			
• •								
Interceptions	No.	Yds	Avg	Long	TD			
Team	0	0			0			
Opponents	1	28	28.0	28	0			
Punting	No.	Yds	Avg	Net	TB	In	Lg	В
Kern	10	447	44.7	41.2	0	4	62	0
Team	10	447	44.7	41.2	0	4	62	0
Opponents	9	419	46.6	40.1	2	2	57	0
Punt Returns	Ret	FC	Yds	Avg	Long	TD		
Jackson	4	2	18	4.5	13	0		
Team	4	2	18	4.5	13	0		
Opponents	5	4	35	7.0	12	0		
Kickoff Returns	No.	Yds	Avg	Long	TD			
Jackson	6	126	21.0	25	0			
Fluellen	1	12	12.0	12	0			
Team	7	138	19.7	25	0			
Opponents	5	110	22.0	29	0			
Field Goals	1-19	20-29	30-39	40-49	50+			
Succop	0/0	0/0	0/0	1/1	0/0			
Team	0/0	0/0	0/0	1/1	0/0			
Opponents	0/0	0/0	0/0	0/1	0/1			
Succept (49G) ()								

Succop: (49G) () TM: (49G) () OPP: (48N) (53N)

2017 TENNESSEE TITANS POSTSEASON DEFENSIVE STATISTICS

		TACKLE	S	SA	CKS	l		INTE	RCEPTIC	NS			FUME	BLES	
PLAYER	Tot	Solo	Asst	Sk	Yds	QBP	TFL	No	Yds	Lg	TD	PD	FF	FR	Yds
Byard, Kevin	16	14	2	0.0	0.0	0	0	0	0	0	0	0	0	0	0
Ryan, Logan	12	10	2	0.0	0.0	0	1	0	0	0	0	1	0	0	0
Cyprien, Johnathan	10	8	2	0.0	0.0	0	1	0	0	0	0	4	0	0	0
Woodyard, Wesley	10	5	5	0.5	4.0	1	1	0	0	0	0	0	0	0	0
Morgan, Derrick	8	6	2	1.0	0.0	6	1	0	0	0	0	0	0	0	0
Smith, Tye	8	6	2	0.0	0.0	0	0	0	0	0	0	0	0	0	0
Casey, Jurrell	8	4	4	0.0	0.0	4	0	0	0	0	0	1	0	0	0
Jackson, Adoree'	7	6	1	0.0	0.0	0	0	0	0	0	0	3	0	0	0
Johnson, Austin	6	4	2	0.0	0.0	1	0	0	0	0	0	0	0	0	0
Williams, Sylvester	6	4	2	1.0	0.0	0	1	0	0	0	0	0	0	0	0
Brown, Jayon	5	4	1	0.0	0.0	0	0	0	0	0	0	1	0	0	0
Orakpo, Brian	5	3	2	1.5	4.0	6	1	0	0	0	0	0	0	0	0
Walden, Erik	4	3	1	0.0	0.0	1	0	0	0	0	0	0	0	0	0
King, David	2	2	0	0.0	0.0	0	0	0	0	0	0	0	0	0	0
Searcy, Da'Norris	2	2	0	0.0	0.0	0	0	0	0	0	0	1	0	0	0
Williamson, Avery	2	1	1	0.0	0.0	1	0	0	0	0	0	1	0	0	0
Bates, Daren	0	0	0	0.0	0.0	0	0	0	0	0	0	0	0	0	0
Carraway, Josh	0	0	0	0.0	0.0	0	0	0	0	0	0	0	0	0	0
Dodd, Kevin	0	0	0	0.0	0.0	0	0	0	0	0	0	0	0	0	0
Klug, Karl	0	0	0	0.0	0.0	3	0	0	0	0	0	0	0	0	0
McCain, Brice	0	0	0	0.0	0.0	0	0	0	0	0	0	0	0	0	0
Palmer, Nate	0	0	0	0.0	0.0	0	0	0	0	0	0	0	0	0	0
Reed, Kalan	0	0	0	0.0	0.0	0	0	0	0	0	0	0	0	0	0
Riley, Curtis	0	0	0	0.0	0.0	0	0	0	0	0	0	0	0	0	0
Trawick, Brynden	0	0	0	0.0	0.0	0	0	0	0	0	0	0	0	0	0
Total	111	82	29	4.0	8.0	23	6	0	0	0	0	12	0	0	0

TITANS POSTSEASON SPECIAL TEAMS STATISTICS

		TACKLE	S	FUMI	BLES	В	LOCKS	
PLAYER	Tot	Solo	Asst	FF	FR	PAT	FG	PUNT
Bates, Daren	2	2	0	0	0	0	0	0
Searcy, Da'Norris	2	2	0	0	0	0	0	0
Trawick, Brynden	2	2	0	0	0	0	0	0
Smith, Tye	2	1	1	0	0	0	0	0
Supernaw, Phillip	2	1	1	0	0	0	0	0
Fluellen, David	1	1	0	0	0	0	0	0
Searcy, Da'Norris	1	1	0	0	0	0	0	0
TEAM TOTALS:	12	10	2	0	0	0	0	0

MISCELLANEOUS STATISTICS

		FUM	BLES		
PLAYER	Tot	Solo	Asst	FF	FR
Matthews, Rishard	1	1	0	0	0
TEAM TOTALS:	1	1	0	0	0

Legend:

Tot.... Total Tackles
Solo... Unassisted Tackles
Asst... Assisted Tackles
Sk... Quarterback Sacks
Yds... Yards Lost on Sack
QBP... Quarterback Pressure
TFL... Tackle for Loss
Int... Interceptions

Yds Interception Return Yards TD Interceptions Return Touchdowns

PD Passes Defensed
FF Forced Fumble
FR Fumble Recoveries
Yds Yards on Fumble Returns

2017 Review Tennessee Titans 2018 Media Guide

2017 TENNESSEE TITANS PRESEASON STATISTICS

Won	1.	Lost	3
-----	----	------	---

Date	W-L	Score OT	Opponent	Attendance
08/12	L	3-7	at N.Y. Jets	77,562
08/19	W	34-27	Carolina	61,159
08/27	L	7-19	Chicago	61,868
08/31	L	6-30	at Kansas City	60,213

Statistic	Tenn.	Орр.
Total First Downs	68	73
Rushing	26	22
Passing	39	43
Penalty	3	8
3rd Down: Made/Att	17/59	21/52
3rd Down Pct.	28.8	40.4
4th Down: Made/Att	4/7	0/1
4th Down Pct.	57.1	0.0
Possession Avg.	30:24	29:36
Total Net Yards	1205	1380
Avg. Per Game	301.3	345.0
Total Plays	258	243
Avg. Per Play	4.7	5.7
Net Yards Rushing	455	387
Avg. Per Game	113.8	96.8
Total Rushes	109	108
Net Yards Passing	750	993
Avg. Per Game	187.5	248.3
Sacked/Yards Lost	15/116	7/51
Gross Yards	866	1044
Att./Completions	134/70	128/80
Completion Pct.	52.2	62.5
Had Intercepted	2	1
Punts/Average	27/45.4	23/45.0
Net Punting Avg.	27/38.5	23/41.0
Penalties/Yards	31/283	24/168
Fumbles/Ball Lost	3/2	7/5
Touchdowns	5	10
Rushing	3	2
Passing	2	7
Returns	0	1

Score By Periods	Q1	Q2	Q3	Q4	ОТ	PTS
Team	20	7	9	14	0	50
Opponents	14	28	24	17	0	83

Scoring	TD	Rush	Rec	Ret	K-PAT	FG	S	PTS
Succop	0	0	0	0	5/5	5/7	0	20
Henry	3	2	1	0			0	18
Fluellen	1	1	0	0			0	6
Walker	1	0	1	0			0	6
Team	5	3	2	0	5/5	5/7	0	50
Opponents	10	2	7	1	9/10	4/5	1	83
2-Pt Conv: T	M 0-0	OPP 0-0						

Sacks: Wallace 1.5, D. Brown 1, Robbins 1, Trawick 1, Woodyard 1, (group) 1, Abdesmad TM 0.5, TM 7, OPP 15

FUM/Lost: Cassel 2/1, Tanney 1/1

r wrothou		11511	(GD					
Rushing	No.	Yds	Ava	Long	TD			
Fluellen	33	161	4.9	53	1			
Henry	33	89	2.7	17t	2			
Judd	11	55	5.0	40	0			
Tanney	4	47	11.8	16	0			
Mariota	4	27	6.8	9	0			
Cassel	2	19	9.5	12	0			
Taylor	5	18	3.6	9	0			
Murray	6	16	2.7	5	0			
Muhammad	5	15	3.0	5	0			
Radcliff	2	5	2.5	4	0			
Fowler	2	4	2.0	2	0			
Ferguson	2	-1	5	0	0			
Team	109	455	4.2	53	3			
Opponents	108	387	3.6	43	2			
opponome.		•••	0.0		_			
Receiving	No.	Yds	Avq	Long	TD			
McBride	9	130	14.4	21	0			
Taylor	8	145	18.1	48	0			
J. Smith	7	72	10.3	20	0			
Henry	7	46	6.6	26	1			
Fluellen	6	60	10.0	26	0			
Jennings	5	72	14.4	23	0			
Matthews	4	69	17.3	26	0			
Douglas	4	55	13.8	19	0			
Krause	4	54	13.5	15	0			
Amaro	3	31	10.3	19	0			
Cunningham	2	39	19.5	25	0			
Walker	2	31	15.5	27	1			
Mabon	2	25	12.5	16	0			
Sharpe	2	22	11.0	12	0			
Muhammad	2	11	5.5	7	0			
Judd	1	4	4.0	4	0			
Bacci	1	3	3.0	3	0			
Murray	1	-3	-3.0	-3	0			
Team	70	866	12.4	48	2			
Opponents	80	1044	13.1	68t	7			
Interceptions	No.	Yds	Avg	Long	TD			
Interceptions Staples	1	Yds 19	Avg 19.0	Long 19	TD 0			
Staples Team	1 1	19 19	19.0 19.0	19 19	0 0			
Staples	1	19	19.0	19	0			
Staples Team Opponents	1 1 2	19 19 15	19.0 19.0 7.5	19 19 15	0 0 0	ln.	l a	В
Staples Team Opponents Punting	1 1 2 No.	19 19 15 Yds	19.0 19.0 7.5 Avg	19 19 15 Net	0 0 0 TB	<u>In</u>	<u>Lg</u>	<u>B</u>
Staples Team Opponents Punting Kern	1 1 2 No.	19 19 15 Yds 1157	19.0 19.0 7.5 Avg 48.2	19 19 15 Net 38.9	0 0 0 TB	11	61	1
Staples Team Opponents Punting Kern Gay	1 1 2 No. 24 2	19 19 15 Yds 1157 68	19.0 19.0 7.5 Avg 48.2 34.0	19 19 15 Net 38.9 34.0	0 0 0 TB	11 0	61 37	1 0
Staples Team Opponents Punting Kern Gay Team	1 1 2 No. 24 2 27	19 19 15 Yds 1157 68 1225	19.0 19.0 7.5 Avg 48.2 34.0 45.4	19 19 15 Net 38.9 34.0 38.5	0 0 0 TB 1 0	11 0 11	61 37 61	1 0 1
Staples Team Opponents Punting Kern Gay	1 1 2 No. 24 2	19 19 15 Yds 1157 68	19.0 19.0 7.5 Avg 48.2 34.0	19 19 15 Net 38.9 34.0	0 0 0 TB	11 0	61 37	1 0
Staples Team Opponents Punting Kern Gay Team	1 1 2 No. 24 2 27	19 19 15 Yds 1157 68 1225	19.0 19.0 7.5 Avg 48.2 34.0 45.4	19 19 15 Net 38.9 34.0 38.5	0 0 0 TB 1 0	11 0 11	61 37 61	1 0 1
Staples Team Opponents Punting Kern Gay Team Opponents	1 1 2 No. 24 2 27 23	19 19 15 Yds 1157 68 1225 1035	19.0 19.0 7.5 Avg 48.2 34.0 45.4 45.0	19 19 15 Net 38.9 34.0 38.5 41.0	0 0 0 TB 1 0 1 3	11 0 11 8	61 37 61	1 0 1
Staples Team Opponents Punting Kern Gay Team Opponents Punt Returns	1 1 2 No. 24 2 27 23	19 19 15 Yds 1157 68 1225 1035	19.0 19.0 7.5 Avg 48.2 34.0 45.4 45.0 Yds	19 19 15 Net 38.9 34.0 38.5 41.0	0 0 0 TB 1 0 1 3	11 0 11 8	61 37 61	1 0 1
Staples Team Opponents Punting Kern Gay Team Opponents Punt Returns Weems	1 1 2 No. 24 2 27 23 Ret	19 19 15 Yds 1157 68 1225 1035 FC	19.0 19.0 7.5 Avg 48.2 34.0 45.4 45.0 Yds	19 19 15 Net 38.9 34.0 38.5 41.0 Avg 2.5	0 0 0 1 1 3 Long	11 0 11 8 TD	61 37 61	1 0 1
Staples Team Opponents Punting Kern Gay Team Opponents Punt Returns Weems Jackson	1 1 2 No. 24 2 27 23 Ret 6 5	19 19 15 Yds 1157 68 1225 1035 FC 2	19.0 19.0 7.5 Avg 48.2 34.0 45.4 45.0 Yds 15 17	19 19 15 Net 38.9 34.0 38.5 41.0 Avg 2.5 3.4	0 0 0 1 1 3 Long 7	11 0 11 8 TD 0	61 37 61	1 0 1
Staples Team Opponents Punting Kern Gay Team Opponents Punt Returns Weems Jackson Team Opponents	1 1 2 No. 24 2 27 23 Ret 6 5 11 13	19 19 15 Yds 1157 68 1225 1035 FC 2 1 3 4	19.0 19.0 7.5 Avg 48.2 34.0 45.4 45.0 Yds 15 17 32 165	19 19 15 Net 38.9 34.0 38.5 41.0 Avg 2.5 3.4 2.9 12.7	0 0 0 1 1 3 Long 7 10 10 76t	11 0 11 8 TD 0 0	61 37 61	1 0 1
Staples Team Opponents Punting Kern Gay Team Opponents Punt Returns Weems Jackson Team Opponents Kickoff Returns	1 1 2 No. 24 2 27 23 Ret 6 5 11 13	19 19 15 Yds 1157 68 1225 1035 FC 2 1 3 4	19.0 19.0 7.5 Avg 48.2 34.0 45.4 45.0 Yds 15 17 32 165 Avg	19 19 15 Net 38.9 34.0 38.5 41.0 Avg 2.5 3.4 2.9 12.7 Long	0 0 0 1 1 3 Long 7 10 10 76t	11 0 11 8 TD 0 0	61 37 61	1 0 1
Staples Team Opponents Punting Kern Gay Team Opponents Punt Returns Weems Jackson Team Opponents Kickoff Returns Fluellen	1 1 2 No. 24 2 27 23 Ret 6 5 11 13	19 19 15 Yds 1157 68 1225 1035 FC 2 1 3 4 Yds 33	19.0 19.0 7.5 Avg 48.2 34.0 45.4 45.0 Yds 15 17 32 165 Avg 16.5	19 19 15 Net 38.9 34.0 38.5 41.0 Avg 2.5 3.4 2.9 12.7 Long 20	0 0 0 1 1 0 1 3 Long 7 10 10 76t	11 0 11 8 TD 0 0	61 37 61	1 0 1
Staples Team Opponents Punting Kern Gay Team Opponents Punt Returns Weems Jackson Team Opponents Kickoff Returns Fluellen Jackson	1 1 2 No. 24 2 27 23 Ret 6 5 11 13 No. 2	19 19 15 Yds 1157 68 1225 1035 FC 2 1 3 4 Yds 33 36	19.0 19.0 7.5 Avg 48.2 34.0 45.4 45.0 Yds 15 17 32 165 Avg 16.5 18.0	19 19 15 Net 38.9 34.0 38.5 41.0 Avg 2.5 3.4 2.9 12.7 Long 20 23	0 0 0 1 1 0 1 3 Long 7 10 10 76t TD 0	11 0 11 8 TD 0 0	61 37 61	1 0 1
Staples Team Opponents Punting Kern Gay Team Opponents Punt Returns Weems Jackson Team Opponents Kickoff Returns Fluellen Jackson Weems	1 1 2 No. 24 2 27 23 Ret 6 5 11 13 No. 2 2	19 19 15 Yds 1157 68 1225 1035 FC 2 1 3 4 Yds 33 36 28	19.0 19.0 7.5 Avg 48.2 34.0 45.4 45.0 Yds 15 17 32 165 Avg 16.5 18.0 28.0	19 19 15 Net 38.9 34.0 38.5 41.0 Avg 2.5 3.4 2.9 12.7 Long 20 23 28	0 0 0 1 1 0 1 3 Long 7 10 10 76t TD 0 0	11 0 11 8 TD 0 0	61 37 61	1 0 1
Staples Team Opponents Punting Kern Gay Team Opponents Punt Returns Weems Jackson Team Opponents Kickoff Returns Fluellen Jackson Weems Team Team	1 1 2 No. 24 2 27 23 Ret 6 5 11 13 No. 2 2	19 19 15 Yds 1157 68 1225 1035 FC 2 1 3 4 Yds 33 36 28 97	19.0 19.0 7.5 Avg 48.2 34.0 45.4 45.0 Yds 15 17 32 165 Avg 16.5 18.0 28.0 19.4	19 19 15 Net 38.9 34.0 38.5 41.0 Avg 2.5 3.4 2.9 12.7 Long 20 23 28 28	0 0 0 1 1 0 1 3 Long 7 10 10 76t TD 0 0 0	11 0 11 8 TD 0 0	61 37 61	1 0 1
Staples Team Opponents Punting Kern Gay Team Opponents Punt Returns Weems Jackson Team Opponents Kickoff Returns Fluellen Jackson Weems	1 1 2 No. 24 2 27 23 Ret 6 5 11 13 No. 2 2	19 19 15 Yds 1157 68 1225 1035 FC 2 1 3 4 Yds 33 36 28	19.0 19.0 7.5 Avg 48.2 34.0 45.4 45.0 Yds 15 17 32 165 Avg 16.5 18.0 28.0	19 19 15 Net 38.9 34.0 38.5 41.0 Avg 2.5 3.4 2.9 12.7 Long 20 23 28	0 0 0 1 1 0 1 3 Long 7 10 10 76t TD 0 0	11 0 11 8 TD 0 0	61 37 61	1 0 1
Staples Team Opponents Punting Kern Gay Team Opponents Punt Returns Weems Jackson Team Opponents Kickoff Returns Fluellen Jackson Weems Team Opponents	1 1 2 No. 24 2 27 23 Ret 6 5 11 13 No. 2 2 1 5	19 19 15 Yds 1157 68 1225 1035 FC 2 1 3 4 Yds 33 36 28 97 221	19.0 19.0 7.5 Avg 48.2 34.0 45.4 45.0 Yds 17 32 165 Avg 16.5 18.0 28.0 19.4 22.1	19 19 15 Net 38.9 34.0 38.5 41.0 Avg 2.5 3.4 2.9 12.7 Long 20 23 28 28 38	0 0 0 1 1 0 1 3 Long 7 10 10 76t TD 0 0 0	11 0 11 8 TD 0 0	61 37 61	1 0 1
Staples Team Opponents Punting Kern Gay Team Opponents Punt Returns Weems Jackson Team Opponents Kickoff Returns Fluellen Jackson Weems Team Team	1 1 2 No. 24 2 27 23 Ret 6 5 11 13 No. 2 2	19 19 15 Yds 1157 68 1225 1035 FC 2 1 3 4 Yds 33 36 28 97 221	19.0 19.0 7.5 Avg 48.2 34.0 45.4 45.0 Yds 17 32 165 Avg 16.5 18.0 28.0 19.4 22.1	19 19 15 Net 38.9 34.0 38.5 41.0 Avg 2.5 3.4 2.9 12.7 Long 20 23 28 28	0 0 0 1 1 0 1 3 Long 7 10 10 76t TD 0 0 0	11 0 11 8 TD 0 0	61 37 61	1 0 1
Staples Team Opponents Punting Kern Gay Team Opponents Punt Returns Weems Jackson Team Opponents Kickoff Returns Fluellen Jackson Weems Team Opponents Fluellen Jackson	1 1 2 No. 24 2 27 23 Ret 6 5 11 13 No. 2 2 1 5 10	19 19 15 Yds 1157 68 1225 1035 FC 2 1 3 4 Yds 33 36 28 97 221	19.0 19.0 7.5 Avg 48.2 34.0 45.4 45.0 Yds 15 17 32 165 Avg 16.5 18.0 28.0 29.0 19.4 22.1	19 19 15 Net 38.9 34.0 38.5 41.0 Avg 2.5 3.4 2.9 12.7 Long 20 23 28 28 38	0 0 0 1 1 0 1 3 Long 7 10 10 76t TD 0 0 0 0	11 0 11 8 TD 0 0	61 37 61	1 0 1
Staples Team Opponents Punting Kern Gay Team Opponents Punt Returns Weems Jackson Team Opponents Kickoff Returns Fluellen Jackson Weems Team Opponents Field Goals Succop	1 1 2 No. 24 2 27 23 Ret 6 5 11 13 No. 2 2 1 5 10	19 19 15 Yds 1157 68 1225 1035 FC 2 1 3 4 Yds 33 36 28 97 221 20-29	19.0 19.0 7.5 Avg 48.2 34.0 45.4 45.0 Yds 15 17 32 165 Avg 16.5 18.0 28.0 19.4 22.1 30-39	19 19 15 Net 38.9 34.0 38.5 41.0 Avg 2.5 3.4 2.9 12.7 Long 20 23 28 38 40-49	0 0 0 1 1 0 1 3 Long 7 10 10 76t TD 0 0 0 0 0 0	11 0 11 8 TD 0 0	61 37 61	1 0 1
Staples Team Opponents Punting Kern Gay Team Opponents Punt Returns Weems Jackson Team Opponents Kickoff Returns Fluellen Jackson Weems Team Opponents Field Goals Succop Team	1 1 2 No. 24 2 27 23 Ret 6 5 11 13 No. 2 2 1 5 10 0/0 0/0	19 19 15 Yds 1157 68 1225 1035 FC 2 1 3 4 Yds 33 36 28 97 221 20-29 0/0 0/0 0/0	19.0 19.0 7.5 Avg 48.2 34.0 45.4 45.0 Yds 15 17 32 165 Avg 16.5 18.0 28.0 19.4 22.1 30-39 2/3 1/1	19 19 15 Net 38.9 34.0 38.5 41.0 Avg 2.5 3.4 2.9 12.7 Long 20 23 28 28 28 38 40-49 2/3 2/3 3/3	0 0 0 1 1 0 1 3 Long 7 10 10 76t TD 0 0 0 0 0 5 11 10 10 10 10 10 10 10 10 10 10 10 10	11 0 11 8 TD 0 0	61 37 61	1 0 1

Succop: (36G) (34G,34N,50G) (40N) (40G,48G) **TM:** (36G) (34G,34N,50G) (40N) (40G,48G) **OPP:** (55N) (46G,37G) (41G) (48G)

Passing	Att	Cmp	Yds	Cmp%	Yds/Att	TD	TD%	Int	Int%	Long	Sack/Lost	Rating
Tanney	67	31	378	46.3	5.64	0	0.0	2	3.0	42	10/69	51.7
Mariota	32	20	269	62.5	8.41	2	6.3	0	0.0	48	3/28	110.0
Cassel	24	15	185	62.5	7.71	0	0.0	0	0.0	23	2/19	86.3
Ferguson	11	4	34	36.4	3.09	0	0.0	0	0.0	13	0/0	45.3
Team	134	70	866	52.2	6.46	2	1.5	2	1.5	48	15/116	71.3
Opponents	128	80	1044	62.5	8.16	7	5.5	1	0.8	68t	7/51	103.1

2017 Review Tennessee Titans 2018 Media Guide

2017 TENNESSEE TITANS PRESEASON DEFENSIVE STATISTICS

	TACKLES			SACKS			INTE	RCEPTIO	ONS		FUMBLES			
PLAYER	Tot	Solo	Asst	Sk	Yds	TFL	No	Yds	Lg	TD	PD	FF	FR	Yds
Brown, Jayon	13	10	3	0	0	2	0	0	0	0	1	0	0	0
Bates, Daren	10	8	2	0	0	0	0	0	0	0	0	0	1	0
Palmer, Nate	10	8	2	0	0	0	0	0	0	0	0	0	0	0
Byard, Kevin	9	8	1	0	0	2	0	0	0	0	0	0	1	8
Johnson, Denzel	9	8	1	0	0	0	0	0	0	0	0	0	0	0
Carraway, Josh	9	7	2	0	0	2	0	0	0	0	0	0	0	0
Reed, Kalan	9	6	3	0	0	0	0	0	0	0	3	0	0	0
Wallace, Aaron	8	7	1	1.5	13.5	2	0	0	0	0	0	1	0	0
Hurst, Demontre	7	5	2	0	0	0	0	0	0	0	0	0	0	0
Sims, LeShaun	7	4	3	0	0	0	0	0	0	0	1	0	0	0
Boykins, Jeremy	6	6	0	0	0	0	0	0	0	0	2	0	0	0
Robbins, Cameron	6	3	3	1	1	2	0	0	0	0	0	0	0	0
Staples, Justin	6	3	3	0	0	0	1	19	19	0	1	1	1	0
Staten, Jimmy	6	2	4	0	0	0	0	0	0	0	0	0	1	0
Jackson, Adoree'	5	5	0	0	0	0	0	0	0	0	0	0	0	0
Dodd, Kevin	5	4	1	0	0	1	0	0	0	0	0	0	1	0
Smith, D'Joun	5	4	1	0	0	0	0	0	0	0	0	0	0	0
Smith, Tye	5	4	1	0	0	0	0	0	0	0	1	0	0	0
Woodyard, Wesley	5	4	1	1	9	3	0	0	0	0	0	0	0	0
Searcy, Da'Norris	5	3	2	0	0	0	0	0	0	0	0	0	0	0
Ryan, Logan	4	4	0	0	0	0	0	0	0	0	0	1	0	0
Brown, DeAngelo	4	3	1	1	7	3	0	0	0	0	0	0	0	0
Williamson, Avery	4	3	1	0	0	1	0	0	0	0	0	0	0	0
Walden, Erik	4	1	3	0	0	0	0	0	0	0	0	0	0	0
McCain, Brice	3	3	0	0	0	0	0	0	0	0	0	0	0	0
Blackson, Angelo	3	2	1	0	0	0	0	0	0	0	0	0	0	0
Jones, DaQuan	3	2	1	0	0	0	0	0	0	0	0	0	0	0
Woods, Antwaun	3	2	1	0	0	0	0	0	0	0	0	0	0	0
Cyprien, Johnathan	3	1	2	0	0	0	0	0	0	0	0	0	0	0
Johnson, Austin	3	1	2	0	0	0	0	0	0	0	1	0	0	0
Casey, Jurrell	2	2	0	0	0	0	0	0	0	0	0	0	0	0
Williams, Sylvester	2	2	0	0	0	0	0	0	0	0	0	0	0	0
Abdesmad, Mehdi	2	0	2	0.5	4.5	0	0	0	0	0	0	0	0	0
Riley, Curtis	2	0	2	0	0	0	0	0	0	0	0	0	0	0
Trawick, Brynden	1	1	0	1	11	1	0	0	0	0	0	0	0	0
Brown, Kourtnei	1	0	1	0	0	0	0	0	0	0	0	0	0	0
Klug, Karl	0	0	0	0	0	0	0	0	0	0	1	0	0	0
Team	0	0	0	1	5	0	0	0	0	0	0	0	0	0
Total	189	136	53	7	51	19	1	19	19	0	11	3	5	8

TITANS PRESEASON SPECIAL TEAMS STATISTICS

		TACKLE	S	FUM	BLES	В	LOCKS	
PLAYER	Tot	Solo	Asst	FF	FR	PAT	FG	PUNT
Amaro, Jace	2	2	0	0	0	0	0	0
Bates, Daren	2	1	1	0	0	0	0	0
Brinkley, Beau	2	1	1	0	0	0	0	0
Cunningham, Jerome	2	1	1	0	0	0	0	0
Trawick, Brynden	2	1	1	0	0	0	0	0
Weems, Eric	2	1	1	0	0	0	0	0
Supernaw, Phillip	2	0	2	0	0	0	0	0
Bacci, Joe	1	1	0	0	0	0	0	0
Fluellen, David	1	1	0	0	0	0	0	0
Johnson, Denzel	1	1	0	0	0	0	0	0
Judd, Akeem	1	1	0	0	0	0	0	0
Searcy, Da'Norris	1	1	0	0	0	0	0	0
Sims, LeShaun	1	1	0	0	0	0	0	0
Brown, Jayon	1	0	1	0	0	0	0	0
McBride, Tre	1	0	1	0	0	0	0	0
McCain, Brice	1	0	1	0	0	0	0	0
Semisch, Tim	1	0	1	0	0	0	0	0
Staples, Justin	1	0	1	0	0	0	0	0
Taylor, Taywan	1	0	1	0	0	0	0	0
TEAM TOTALS:	26	13	13	0	0	0	0	0

MISCELLANEOUS STATISTICS

		IACKLI	ES	FUM	BLES
PLAYER	Tot	Solo	Asst	FF	FR
Kelly, Dennis	1	1	0	0	0
Marz, Tyler	1	1	0	0	0
Fluellen, David	1	1	0	0	0
Levin, Corey	1	0	1	0	0
Mabon, KeVonn	1	0	1	0	0
Cassel, Matt	0	0	0	0	1
TEAM TOTALS:	5	3	2	0	1

Legend:

Tot Total Tackles $\textbf{Solo}.\dots. \ \, \textbf{Unassisted Tackles}$ Asst. . . . Assisted Tackles Sk Quarterback Sacks Yds Yards Lost on Sack $\textbf{QBP}.\dots. \ \text{Quarterback Pressure}$ TFL Tackle for Loss Int Interceptions

Yds Interception Return Yards **TD** Interceptions Return Touchdowns

PD Passes Defensed **FF** Forced Fumble FR Fumble Recoveries Yds Yards on Fumble Returns

2017 TITANS REGULAR SEASON GAME-BY-GAME OFFENSIVE STATISTICS

	ĀĶ	JAX	SEA	at HOU	M A	<u>Q</u>	at CLE	BAL	<u>N</u>	at PIT	at IND	NOH	at ARI	at SF	LAR	JAX	otals
	9/10 OAK	9/17 at	9/24 SI	10/1 at	10/8 at	10/16	10/22 a	11/5 B/	11/12 (11/16 a	11/26 a	12/3 H(12/10 a	12/17 8	12/24 L	12/31	2017 Totals
Points	16	37	33	14	10	36	12	23	24	17	20	24	7	23	23	15	334
1st Qtr	7	3	0	0	0	6	3	10	7	7	6	0	0	0	3	0	52
2nd Qtr	3	3	9	14	3	3	3	6	10	0	0	10	7	10	10	12	103
3rd Qtr	3	17	21	0	7	6	0	0	0	10	7	7	0	3	7	3	91
4th Qtr	3	14	3	0	0	21	3	7	7	0	7	7	0	10	3	0	85
Overtime	0	0	0	0	0	0	3	0	0	0	0	0	0	0	0	0	3
TDs (Ru-P-Ret)	1-0-0	3-1-0	1-2-0	2-0-0	0-1-0	2-1-0	0-0-0	1-2-0	2-1-0	1-1-0	1-1-0	2-1-0	1-0-0	0-2-0	1-0-1	0-1-0	18-14-1
PATs (M/A)	1-1	4-4	3-3	2-2	1-1	3-3	0-0	2-3	3-3	2-2	2-2	3-3	1-1	2-2	2-2	0-1	31-33
2PT Convs (M/A)	0-0	0-0	0-0	0-0	0-0	0-0	0-0	0-0	0-0	0-0	0-0	0-0	0-0	0-0	0-0	0-0	0-0
FGs (M/A)	3-4	3-3	4-4	0-0	1-1	5-5	4-5	1-1	1-2	1-2	2-2	1-2	0-1	3-3	3-4	3-3	35-42
Safeties	0	0	0	0	0	0	0	0	0	0	0	0	0	0	0	0	0
First Downs	21	21	21	9	14	25	16	14	27	17	19	19	14	23	19	11	290
Rushing	5	12	5	3	3	7	5	3	11	5	7	9	3	7	5	7	97
Passing	15	9	10	6	9	15	8	10	10	9	9	8	9	14	12	4	157
Penalty	1	0	6	0	2	3	3	1	6	3	3	2	2	2	2	0	36
3rd Down Conv (M/A)	7-14	6-13	4-14	2-8	2-13	6-13	5-17	3-11	7-15	5-13	3-8	5-11	4-12	6-12	3-12	3-16	71-202
3rd Down Conv Pct	50.00%	46.15%	28.57%	25.00%	15.38%	46.15%	29.41%	27.27%	46.67%	38.46%	37.50%	45.45%	33.33%	50.00%	25.00%	18.75%	35.15%
4th Down Conv (M/A)	0-0	0-0	0-0	0-0	0-0	1-1	0-1	0-0	0-0	1-2	0-0	1-1	0-2	1-1	0-1	1-1	5-10
4th Down Conv Pct	0.00%	0.00%	0.00%	0.00%	0.00%	100.00%	0.00%	0.00%	0.00%	50.00%	0.00%	100.00%	0.00%	100.00%	0.00%	100.00%	50.00%
Red Zone Conv (M/A)	1-3	3-4	0-3	1-1	1-1	1-3	0-2	3-3	3-3	1-2	2-4	1-1	1-1	2-3	1-4	0-2	21-40
Red Zone Conv Pct	33.33%	75.00%	0.00%	100.00%	100.00%	33.33%	0.00%	100.00%	100.00%	50.00%	50.00%	100.00%	100.00%	66.67%	25.00%	0.00%	52.50%
Goal to Go Conv (M/A)	1-2	2-3	0-0	1-1	1-1	1-2	0-2	1-1	2-2	1-1	2-2	1-1	0-0	2-2	0-1	0-0	15-21
Goal to Go Conv Pct	50.00%	66.67%	0.00%	100.00%	100.00%	50.00%	0.00%	100.00%	100.00%		100.00%	100.00%	0.00%	100.00%	0.00%	0.00%	71.43%
Total Net Yards	350	390	420	195	188	473	269	257	416	316	276	344	204	328	366	232	5024
Total Off. Plays	63 5.6	64 6.1	67 6.3	41	58 3.2	67 7.1	68 4.0	52 4.9	84 5.0	60 5.3	53 5.2	50 6.9	56 3.6	62 5.3	66 5.5	63 3.7	974 5.2
Avg. Gain Per Play Net Yards Rushing	95	179	195	86	69	168	80	71	180	5.3	92	198	65	90	97	116	1833
Total Rushing Plays	21	36	35	19	20	34	32	21	36	21	28	25	22	28	26	39	443
Avg. Gain Per Rush	4.5	5.0	5.6	4.5	3.5	4.9	2.5	3.4	5.0	2.5	3.3	7.9	3.0	3.2	3.7	3.0	4.1
Net Yards Passing	255	211	225	109	119	305	189	186	236	264	184	146	139	238	269	116	3191
Times Sacked	1	1	0	2	6	1	2	3	4	5	0	2	3	1	1	3	35
Yards Lost on Sacks	1	4	0	8	22	1	14	32	28	42	0	4	20	3	6	18	203
Gross Yards Passing	256	215	225	117	141	306	203	218	264	306	184	150	159	241	275	134	3394
Pass Attempts	41	27	32	20	32	32	34	28	44	34	25	23	31	33	39	21	496
Pass Completions	25	15	20	10	21	23	21	19	25	22	17	15	16	23	22	12	306
Completion Pct	60.98%	55.56%	62.50%	50.00%	65.63%	71.88%	61.76%	67.86%	56.82%	64.71%	68.00%	65.22%	51.61%	69.70%	56.41%	57.14%	61.69%
Avg. Gain Per Pass	6.1	7.5	7	5.0	3.1	9.2	5.3	6.0	4.9	6.8	7.4	5.8	4.1	7.0	6.7	4.8	6.0
Interceptions	0	1	0	4	0	1	0	1	1	4	2	0	2	0	1	0	17
Fumbles / Fum. Lost	0-0	0-0	0-0	1-1	2-2	0-0	1-1	0-0	1-1	0-0	0-0	2-1	0-0	1-1	1-0	1-1	10-8
Penalties	5	7	5	6	11	4	5	3	5	9	2	7	6	3	5	2	85
PenaltyYards	49	70	45	88	77	45	35	39	55	65	15	63	48	22	54	15	785
Punts	4	3	6	5	10	1	4	5	6	3	3	4	6	2	4	9	75
Gross Punting Avg.	47	41.7	56.8	49.2	54.9	44.0	52.0	51.2	56.5	47.3	46.3	49.8	52.2	55.5	36.3	42.6	49.7
Touchbacks	1	0	1	0	0	0	1	0	2	0	0	0	0	0	0	0	5
Inside20	2	0	2	1	4	1	2	3	1	0	1	2	2	1	2	4	28
Punts Blocked	0	0	0	0	0	0	0	0	0	0	0	0	0	0	0	0	0
Net Punting Avg.	40.80	40.3	48.2	48.4	50.2	44.0	43.8	46.8	42.2	39.7	46.3	42.5	46.7	49.5	35.5	41.1	44.6
Punt Returns	1	2	5	1	2	2	3	2	3	1	2	2	3	1	2	4	36
Punt Return Yards	5	55 27.5	51	3 3.0	14	15 7.5	20 6.7	22 11.0	17 5.7	10 10.0	7	20.5	14	0	12	19	305
Punt Return Avg. Fair Catches	5.0	27.5 2	10.2	0	7.0 1	7.5 0	0.7	11.0	5.7 2	0	3.5 1	20.5	4.7 0	0.0	6.0	4.8	8.5 9
Kickoff Returns	1	2	2	3	2	2	0	1	3	5	1	0	2	1	3	0	28
Kickoff Return Yards	35	22	27	71	39	46	0	4	3 71	103	15	0	55	21	109	0	618
Kickoff Return Avg.	35.0	11.0	13.5	23.7	19.5	23.0	0.0	4.0	23.7	20.6	15.0	0.0	27.5	21.0	36.3	0.0	22.1
Time of Possession	28:21	30:46	32:41	20:19	30:15	35:53	35:23	27:38	40:09	28:20	28:38	26:11	26:11	27:25	29:56	33:27	29:51
Turnover Ratio	0	+2	0	-4	0	0	+2	+1	0	-4	-1	0	-2	-1	0	3	-4
						-						-					

2017 TITANS GAME-BY-GAME DEFENSIVE STATISTICS

	AK	JAX	SEA	HOU	MIA	Q	at CLE	BAL	N.	at PIT	at IND	ПОН	at ARI	at SF	LAR	JAX	Totals
	9/10 OAK	9/17 at	9/24 S	10/1 at	10/8 at	10/16 IND	10/22	11/5 B	11/12 CIN	11/16 8	11/26 8	12/3 H	12/10 (12/17	12/24	12/31 JAX	2017 T
Points	26	16	27	57	16	22	9	20	20	40	16	13	12	25	27	10	356
1st Qtr	7	3	0	14	10	3	0	3	6	10	0	3	0	6	6	0	71
2nd Qtr	6	0	7	16	0	10	3	3	7	6	13	7	0	10	7	3	98
3rd Qtr	3	0	7	7	0	6	3	0	0	7	3	0	6	0	7	0	49
4th Qtr	10	13	13	20	6	3	3	14	7	17	0	3	6	9	7	7	138
Overtime	0	0	0	0	0	0	0	0	0	0	0	0	0	0	0	0	0
TDs (Ru-P-Ret)	0-2-0	1-1-0	0-4-0	2-4-1	0-1-1	0-1-1	0-0-0	0-2-0	1-2-0	0-4-0	1-0-0	0-1-0	0-0-0	0-1-0	0-4-0	0-0-1	5-27-4
PATs (M/A)	2-2	1-1	3-3	6-7	1-2	1-2	0-0	2-2	2-3	4-4	1-1	1-1	0-0	1-1	3-4	1-1	29-34
2PT Convs (M/A)	0-0	0-1	0-1	0-0	0-0	0-0	0-0	0-0	0-0	0-0	0-0	0-0	0-0	0-0	0-0	0-0	0-2
FGs (M/A)	4-4	1-1	0-0	3-3	1-1	3-3	3-3	2-2	0-0	4-4	3-3	2-4	4-5	6-6	0-1	1-1	37-41
Safeties	0	0	0	0	0	0	0	0	0	0	0	0	0	0	0	0	0
First Downs	22	20	24	33	12	18	19	24	15	25	15	24	16	23	20	13	323
Rushing	5	6	4	10	5	3	2	4	4	3	4	3	5	2	5	3	68
Passing	16	13	20	19	7	13	15	19	10	19	10	17	9	20	14	10	231
Penalty	1	1	0	4	0	2	2	1	1	3	1	4	2	1	1	0	24
3rd Down Conv (M/A)	5-12	6-13	4-14	6-12	5-15	2-9	3-13	6-16	1-10	4-12	6-14	8-16	3-14	7-14	6-14	6-16	78-214
3rd Down Conv Pct	41.67%	46.15%	28.57%	50.00%	33.33%	22.22%	23.08%	37.50%	10.00%	33.33%	42.86%	50.00%	21.43%	50.00%	42.86%	37.50%	36.45%
4th Down Conv (M/A)	1-1	0-0	1-2	1-1	0-0	0-1	1-2	3-4	1-1	0-1	0-0	1-1	0-0	0-0	1-2	0-0	10-16
4th Down Conv Pct	100.00%	0.00%	50.00%	100.00%	0.00%	0.00%	50.00%	75.00%	100.00%	0.00%	0.00%	100.00%	0.00%	0.00%	50.00%	0.00%	62.50%
Red Zone Conv (M/A)	2-3	2-2	3-4	6-9	1-1	1-4	0-1	2-4	1-2	3-7	1-4	1-3	0-3	1-4	3-4	0-1	27-56
Red Zone Conv Pct	66.67%	100.00%	75.00%	66.67%	100.00%	25.00%	0.00%	50.00%	50.00%	42.86%	25.00%	33.33%	0.00%	25.00%	75.00%	0.00%	48.21%
Goal to Go Conv (M/A)	1-2	1-1	2-2	5-5	1-1	1-2	0-0	1-1	1-2	2-3	0-2	1-3	0-1	1-2	2-3	0-0	19-30
Goal to Go Conv Pct	50.00%	100.00%	100.00%	100.00%	100.00%	50.00%	0.00%	100.00%	50.00%	66.67%	0.00%	33.33%	0.00%	50.00%	66.67%	0.00%	63.33%
Total Net Yards	359	310	433	445	178	297	284	341	308	349	254	384	261	414	402	229	5248
Total Off. Plays	63	61	72 6.0	78 5.7	59	57	67 4.2	77	50 6.2	69	61 4.2	75 5 1	63	68	66	60	1046
Avg. Gain Per Play Net Yards Rushing	109	5.1 99	69	5.7 173	3.0	5.2 85	66	73	53	5.1 65	89	5.1	136	6.1 51	6.1	3.8	5.0 1420
Total Rushing Plays	29	25	22	42	31	19	26	22	14	21	24	22	29	22	26	24	398
Avg. Gain Per Rush	3.8	4.0	3.1	4.1	3.2	4.5	2.5	3.3	3.8	3.1	3.7	2.4	4.7	2.3	4.5	3.5	3.6
Net Yards Passing	250	211	364	272	78	212	218	268	255	284	165	331	125	363	286	146	3828
Times Sacked	2	2	1	2	1	1	2	2	1	3	8	4	8	3	1	2	43
Yards Lost on Sacks	12	12	9	11	14	0	17	9	10	15	31	34	53	18	15	12	272
Gross Yards Passing	262	223	373	283	92	212	235	277	265	299	196	365	178	381	301	158	4100
Pass Attempts	32	34	49	34	27	37	39	53	35	45	29	49	26	43	39	34	605
Pass Completions	22	20	29	25	12	21	22	35	20	30	17	31	17	31	22	15	369
Completion Pct	68.75%	58.82%	59.18%	73.53%	44.44%	56.76%	56.41%	66.04%	57.14%	66.67%	58.62%	63.27%	65.38%	72.09%	56.41%	44.12%	60.99%
Avg. Gain Per Pass	7.4	5.9	7.3	7.6	2.8	5.6	5.3	4.9	7.1	5.9	4.5	6.2	3.7	7.9	7.2	4.1	5.9
Interceptions	0	2	0	1	1	0	3	2	0	0	0	1	0	0	0	2	12
Fumbles / Fum. Lost	3-0	2-1	3-0	0-0	1-1	1-1	0-0	1-0	2-2	1-0	2-1	1-0	0-0	0-0	2-1	4-2	23-9
Penalties	5	10	11	3	5	5	12	6	12	7	9	11	5	7	5	6	119
PenaltyYards	49	99	98	20	23	51	81	39	84	61	67	85	30	70	44	41	942
Punts	3	5	8	2	9	3	4	4	7	3	5	3	6	1	4	8	75
Gross Punting Avg.	52.7	49.2	48.5	61.0	51.0	53.3	44.5	45.0	50.1	50.7	47.0	46.3	45.0	43.0	50.0	42.0	48.2
Touchbacks	1	0	1	0	0	0	0	0	0	0	0	0	0	0	1	2	5
Inside20	1	1	0	1	5	0	0	2	3	1	1	1	2	0	1	2	21
Punts Blocked	0	0	0	0	0	0	0	0	0	0	0	0	0	0	0	0	0
Net Punting Avg.	44.3	38.2	39.6	59.5	49.4	48.3	39.5	39.5	47.7	47.3	45.6	32.7	42.7	43.0	42.0	34.6	42.8
Punt Returns	2	1	3	2	7	0	3	2	4	2	1	3	4	1	1	5	41
Punt Return Yards	5	4	32	4	47	0	13	22	46	23	0	29	33	12	3	13	286
Punt Return Avg.	2.5	4.0	10.7	2.0	6.7	0.0	4.3	11.0	11.5	11.5	0.0	9.7	8.3	12.0	3.0	2.6	7.0
Fair Catches	1	0	0	1	1	1	0	1	0	0	1	1	0	0	1	1	9
Kickoff Returns	1	4	0	1	2	5	1	1	1	1	0	2	2	4	4	3	32
Kickoff Return Yards	41	88	0	42	44	157	30	22	26	21	0	42	27	65	87	58	750
Kickoff Return Avg.	41	22.0	0.0	42.0	22.0	31.4	30.0	22.0	26.0	21.0	0.0	21.0	13.5	16.3	21.8	19.3	23.4
Time of Possession	31:39	29:14	27:19	39:41	29:45	24:07	32:42	32:22	19:51	31:40	31:22	33:49	33:49	32:35	30:04	26:33	30:09

POSTSEASON OFFENSE

2017 Totals 빌 1/6 at KC 1/13 at **Points** 22 14 36 1st Qtr 0 7 2nd Otr 3 0 3 3rd Qtr 0 12 4th Qtr 19 Overtime 0 0 0 TDs (Ru-P-Ret) 1-2-0 0-2-0 1-4-0 PATs (M/A) 1-1 2-2 3-3 2PT Convs (M/A) 0-2 0-0 0-2 FGs (M/A) 1-1 0-0 1-1 Safeties 0 0 0 First Downs 23 15 38 Rushing 9 3 12 Passing 12 11 23 Penalty 2 3rd Down Conv (M/A) 5-15 13-28 8-13 3rd Down Conv Pct 61.54% 33.33% 46.43% 4th Down Conv (M/A) 0-0 2-3 2-3 4th Down Conv Pct 0.00% 66.67% 66.67% Red Zone Conv (M/A) 1-2 2-2 3-4 Red Zone Conv Pct 50.00% 100.00% 75.00% Goal to Go Conv (M/A) 1-1 0-0 1-1 Goal to Go Conv Pct 100.00% 0.00% 100.00% **Total Net Yards** 397 267 664 Total Off. Plays 64 125 Avg. Gain Per Play 6.2 4.4 5.3 **Net Yards Rushing** 202 65 267 31 47 **Total Rushing Plays** 16 Avg. Gain Per Rush 6.5 4.1 5.7 **Net Yards Passing** 195 202 397 Times Sacked 2 8 10 Yards Lost on Sacks 10 52 62 **Gross Yards Passing** 205 254 459 Pass Attempts 31 37 68 **Pass Completions** 19 22 41 Completion Pct 61.29% 59.46% 60.29% Avg. Gain Per Pass 5.9 4.5 5.1 Interceptions 0 1 Fumbles / Fum. Lost 2-1 0-0 2-1 **Penalties** 8 10 18 PenaltyYards 50 62 112 7 10 **Punts** 3 **Gross Punting Avg.** 43.7 45.1 44.7 Touchbacks 0 0 0 Inside20 2 2 4 **Punts Blocked** 0 0 0 Net Punting Avg. 41.00 41.3 41.2 **Punt Returns** 3 1 4 **Punt Return Yards** 18 0 18 Punt Return Avg. 6.0 0.0 4.5 Fair Catches 2 **Kickoff Returns** 4 7 3 Kickoff Return Yards 55 83 138 Kickoff Return Avg. 18.3 20.8 19.7 Time of Possession 32:28 27:04 29:46 **Turnover Ratio** 0 -2

POSTSEASON DEFENSE

			<u> </u>
	Ķ	at NE	Total
	1/6 at	1/13 a	. 410
Points	21	35	56
1st Qtr	14	0	14
2nd Qtr	7	21	28
3rd Qtr	0	7	7
4th Qtr	0	7	7
Overtime	0	0	0
TDs (Ru-P-Ret)	1-2-0	2-3-0	3-5-0
PATs (M/A)	3-3	5-5	8-8
2PT Convs (M/A)	0-0	0-0	0-0
FGs (M/A)	0-1	0-1	0-2
Safeties	0	0	0
First Downs	19	31	50
Rushing	3	8	11
Passing	14	20	34
Penalty	2	3	5
3rd Down Conv (M/A)	4-11	11-17	15-28
3rd Down Conv Pct	36.36%	64.71%	53.57%
4th Down Conv (M/A)	0-1	0-0	0-1
4th Down Conv Pct	0.00%	0.00%	0.00%
Red Zone Conv (M/A)	3-3	5-5	8-8
Red Zone Conv Pct	100.00%	100.00%	100.00%
Goal to Go Conv (M/A)	1-1	5-5	6-6
Goal to Go Conv Pct	100.00%	100.00%	100.00%
Total Net Yards	325	438	763
Total Off. Plays	53	80	133
Avg. Gain Per Play	6.1	5.5	5.7
Net Yards Rushing	69	101	170
Total Rushing Plays	16	27	43
Avg. Gain Per Rush	4.3	3.7	4.0
Net Yards Passing	256	337	593
Times Sacked	4	0	4
Yards Lost on Sacks	8	0	8
Gross Yards Passing	264	337	601
Pass Attempts	33	53	86
Pass Completions	24	35	59
Completion Pct	72.73%	66.04%	68.60%
Avg. Gain Per Pass	6.9	6.4	6.6
Interceptions	0	0	0
Fumbles / Fum. Lost	0-0	0-0	0-0
Penalties	8	4	12
PenaltyYards	68	37	105
Punts	5	4	9
Gross Punting Avg.	50	42.3	46.6
Touchbacks	1	1	2
Inside20	0	2	2
Punts Blocked	0	0	0
Net Punting Avg.	42.40	37.3	40.1
Punt Returns	2	3	5
Punt Return Yards	8	27	35
Punt Return Avg.	4.0	9.0	7.0
Fair Catches	0	4	4
Kickoff Return Yarda	4	1	5
Kickoff Return Ava	83	27	110
Kickoff Return Avg. Time of Possession	20.8	27.0	22.0
Time of Possession	27:32	32:56	30:14

2017 TITANS GAME-BY-GAME STARTERS

							OFFENSE						
Date		Орр	WR	LT	LG	С	RG	RT	TE	RB/WR/TE	QB	FB/WR/TE	RB
09/10/17		Oak	R. Matthews	T. Lewan	Q. Spain	B. Jones	J. Kline	J. Conklin	D. Walker	E. Decker (WR)	M. Mariota	J. Smith (TE)	D. Murray
09/17/17	@	Jax	R. Matthews	T. Lewan	Q. Spain	B. Jones	J. Kline	J. Conklin	P. Supernaw	C. Davis (WR)	M. Mariota	J. Smith (TE)	D. Murray
09/24/17		Sea	R. Matthews	T. Lewan	Q. Spain	B. Jones	J. Kline	J. Conklin	D. Walker	J. Smith (TE)	M. Mariota	J. Fowler (FB)	D. Murray
10/01/17	@	Hou	E. Decker	T. Lewan	Q. Spain	B. Jones	J. Kline	J. Conklin	D. Walker	D. Kelly (TE)	M. Mariota	J. Smith (TE)	D. Murray
10/08/17	@	Mia	R. Matthews	T. Lewan	Q. Spain	B. Jones	J. Kline	J. Conklin	D. Walker	T. Taylor (WR)	M. Cassel	J. Smith (TE)	D. Murray
10/16/17		Ind	R. Matthews	T. Lewan	Q. Spain	B. Jones	J. Kline	J. Conklin	D. Walker	T. Taylor (WR)	M. Mariota	E. Decker (WR)	D. Murray
10/22/17	@	Cle	R. Matthews	T. Lewan	Q. Spain	B. Jones	J. Kline	J. Conklin	D. Walker	E. Decker (WR)	M. Mariota	J. Smith (TE)	D. Murray
11/05/17		Bal	R. Matthews	T. Lewan	B. Schwenke	B. Jones	J. Kline	J. Conklin	P. Supernaw	C. Davis (WR)	M. Mariota	J. Smith (TE)	D. Murray
11/12/17		Cin	R. Matthews	T. Lewan	B. Schwenke	B. Jones	J. Kline	J. Conklin	D. Walker	C. Davis (WR)	M. Mariota	J. Smith (TE)	D. Murray
11/16/17	@	Pit	R. Matthews	T. Lewan	Q. Spain	B. Jones	J. Kline	J. Conklin	D. Walker	C. Davis (WR)	M. Mariota	T. Taylor (WR)	D. Murray
11/26/17	@	Ind	E. Decker	T. Lewan	Q. Spain	B. Jones	J. Kline	J. Conklin	P. Supernaw	C. Davis (WR)	M. Mariota	J. Smith (TE)	D. Murray
12/03/17		Hou	E. Decker	T. Lewan	Q. Spain	B. Jones	J. Kline	J. Conklin	D. Walker	C. Davis (WR)	M. Mariota	J. Smith (TE)	D. Murray
12/10/17	@	Ari	E. Decker	T. Lewan	Q. Spain	B. Jones	J. Kline	J. Conklin	D. Walker	D. Henry (RB)	M. Mariota	J. Smith (TE)	D. Murray
12/17/17	@	SF	E. Decker	T. Lewan	Q. Spain	B. Jones	J. Kline	J. Conklin	D. Walker	C. Davis (WR)	M. Mariota	T. Taylor (WR)	D. Murray
12/24/17		LAR	R. Matthews	T. Lewan	Q. Spain	B. Jones	J. Kline	J. Conklin	L. Stocker	C. Davis (WR)	M. Mariota	J. Smith (TE)	D. Murray
12/31/17		Jax	R. Matthews	T. Lewan	Q. Spain	B. Jones	J. Kline	J. Conklin	L. Stocker	C. Davis (WR)	M. Mariota	J. Smith (TE)	D. Henry
PLAYOFFS	s												
1/6/18	@	кс	R. Matthews	T. Lewan	Q. Spain	B. Jones	J. Kline	J. Conklin	D. Walker	C. Davis (WR)	M. Mariota	J. Smith (TE)	D. Henry
1/13/18	@	NE	R. Matthews	T. Lewan	Q. Spain	B. Jones	J. Kline	J. Conklin	D. Walker	C. Davis (WR)	M. Mariota	E. Decker (WR)	D. Henry
							DEFENSE						
Date		Орр	DE/CB	NT/CB	DT	OLB	DEFENSE ILB	ILB	OLB	СВ	СВ	ss	FS
Date 09/10/17		Opp Oak	DE/CB D. Jones (DE)		DT J. Casey	OLB D. Morgan		ILB A. Williamson	OLB B. Orakpo	CB A. Jackson	CB L. Ryan	SS J. Cyprien	FS K. Byard
	@			S. Williams (NT)			ILB						
09/10/17	@	Oak	D. Jones (DE)	S. Williams (NT) S. Williams (NT)	J. Casey	D. Morgan	ILB W. Woodyard	A. Williamson	B. Orakpo	A. Jackson	L. Ryan	J. Cyprien	K. Byard
09/10/17	@ @	Oak Jax	D. Jones (DE) D. Jones (DE)	S. Williams (NT) S. Williams (NT) L. Sims (CB)	J. Casey	D. Morgan D. Morgan	ILB W. Woodyard W. Woodyard	A. Williamson A. Williamson	B. Orakpo	A. Jackson A. Jackson	L. Ryan	J. Cyprien D. Searcy	K. Byard
09/10/17 09/17/17 09/24/17		Oak Jax Sea	D. Jones (DE) D. Jones (DE) D. Jones (DE)	S. Williams (NT) S. Williams (NT) L. Sims (CB) S. Williams (NT)	J. Casey J. Casey J. Casey	D. Morgan D. Morgan D. Morgan	ILB W. Woodyard W. Woodyard W. Woodyard	A. Williamson A. Williamson A. Williamson	B. Orakpo B. Orakpo B. Orakpo	A. Jackson A. Jackson A. Jackson	L. Ryan L. Ryan L. Ryan	J. Cyprien D. Searcy D. Searcy	K. Byard K. Byard K. Byard
09/10/17 09/17/17 09/24/17 10/01/17	@	Oak Jax Sea Hou	D. Jones (DE) D. Jones (DE) D. Jones (DE) D. Jones (DE)	S. Williams (NT) S. Williams (NT) L. Sims (CB) S. Williams (NT) L. Sims (CB)	J. Casey J. Casey J. Casey J. Casey	D. Morgan D. Morgan D. Morgan D. Morgan	ILB W. Woodyard W. Woodyard W. Woodyard W. Woodyard	A. Williamson A. Williamson A. Williamson A. Williamson	B. Orakpo B. Orakpo B. Orakpo B. Orakpo	A. Jackson A. Jackson A. Jackson A. Jackson	L. Ryan L. Ryan L. Ryan L. Ryan	J. Cyprien D. Searcy D. Searcy D. Searcy	K. Byard K. Byard K. Byard K. Byard
09/10/17 09/17/17 09/24/17 10/01/17 10/08/17	@	Oak Jax Sea Hou Mia	D. Jones (DE)	S. Williams (NT) S. Williams (NT) L. Sims (CB) S. Williams (NT) L. Sims (CB) L. Sims (CB)	J. Casey J. Casey J. Casey J. Casey J. Casey	D. Morgan D. Morgan D. Morgan D. Morgan D. Morgan	ILB W. Woodyard W. Woodyard W. Woodyard W. Woodyard W. Woodyard	A. Williamson A. Williamson A. Williamson A. Williamson A. Williamson	B. Orakpo B. Orakpo B. Orakpo B. Orakpo B. Orakpo	A. Jackson A. Jackson A. Jackson A. Jackson A. Jackson	L. Ryan L. Ryan L. Ryan L. Ryan L. Ryan	J. Cyprien D. Searcy D. Searcy D. Searcy D. Searcy	K. Byard K. Byard K. Byard K. Byard K. Byard
09/10/17 09/17/17 09/24/17 10/01/17 10/08/17	@	Oak Jax Sea Hou Mia	D. Jones (DE)	S. Williams (NT) S. Williams (NT) L. Sims (CB) S. Williams (NT) L. Sims (CB) L. Sims (CB) S. Williams (NT)	J. Casey	D. Morgan D. Morgan D. Morgan D. Morgan D. Morgan D. Morgan	ILB W. Woodyard W. Woodyard W. Woodyard W. Woodyard W. Woodyard W. Woodyard	A. Williamson A. Williamson A. Williamson A. Williamson A. Williamson A. Williamson	B. Orakpo B. Orakpo B. Orakpo B. Orakpo B. Orakpo B. Orakpo	A. Jackson A. Jackson A. Jackson A. Jackson A. Jackson A. Jackson	L. Ryan L. Ryan L. Ryan L. Ryan L. Ryan L. Ryan	J. Cyprien D. Searcy D. Searcy D. Searcy D. Searcy D. Searcy D. Searcy	K. Byard K. Byard K. Byard K. Byard K. Byard K. Byard
09/10/17 09/17/17 09/24/17 10/01/17 10/08/17 10/16/17 10/22/17	@	Oak Jax Sea Hou Mia Ind Cle	D. Jones (DE)	S. Williams (NT) S. Williams (NT) L. Sims (CB) S. Williams (NT) L. Sims (CB) L. Sims (CB) S. Williams (NT) S. Williams (NT)	J. Casey	D. Morgan	ILB W. Woodyard	A. Williamson	B. Orakpo	A. Jackson	L. Ryan	J. Cyprien D. Searcy	K. Byard
09/10/17 09/17/17 09/24/17 10/01/17 10/08/17 10/16/17 10/22/17	@	Oak Jax Sea Hou Mia Ind Cle Bal	D. Jones (DE)	S. Williams (NT) S. Williams (NT) L. Sims (CB) S. Williams (NT) L. Sims (CB) L. Sims (CB) S. Williams (NT) S. Williams (NT) L. Sims (CB)	J. Casey	D. Morgan	ILB W. Woodyard	A. Williamson	B. Orakpo	A. Jackson	L. Ryan	J. Cyprien D. Searcy D. Searcy D. Searcy D. Searcy D. Searcy J. Searcy J. Cyprien	K. Byard
09/10/17 09/17/17 09/24/17 10/01/17 10/08/17 10/16/17 10/22/17 11/05/17	@ @ @ @	Oak Jax Sea Hou Mia Ind Cle Bal Cin	D. Jones (DE)	S. Williams (NT) S. Williams (NT) L. Sims (CB) L. Sims (CB)	J. Casey	D. Morgan	ILB W. Woodyard	A. Williamson	B. Orakpo	A. Jackson	L. Ryan	J. Cyprien D. Searcy D. Searcy D. Searcy D. Searcy D. Searcy J. Searcy J. Cyprien J. Cyprien	K. Byard
09/10/17 09/17/17 09/24/17 10/01/17 10/08/17 10/16/17 11/05/17 11/12/17	@ @ @	Oak Jax Sea Hou Mia Ind Cle Bal Cin Pit	D. Jones (DE)	S. Williams (NT) S. Williams (NT) L. Sims (CB) S. Williams (NT) L. Sims (CB) L. Sims (CB) S. Williams (NT) S. Williams (NT) L. Sims (CB) L. Sims (CB) S. Williams (NT)	J. Casey	D. Morgan	ILB W. Woodyard	A. Williamson	B. Orakpo	A. Jackson	L. Ryan	J. Cyprien D. Searcy D. Searcy D. Searcy D. Searcy D. Searcy J. Searcy J. Cyprien J. Cyprien J. Cyprien	K. Byard
09/10/17 09/17/17 09/24/17 10/01/17 10/08/17 10/16/17 11/05/17 11/12/17 11/16/17	@ @ @	Oak Jax Sea Hou Mia Ind Cle Bal Cin Pit Ind	D. Jones (DE)	S. Williams (NT) S. Williams (NT) L. Sims (CB) S. Williams (NT) L. Sims (CB) S. Williams (NT) S. Williams (NT) L. Sims (CB) S. Williams (NT)	J. Casey	D. Morgan	ILB W. Woodyard	A. Williamson	B. Orakpo	A. Jackson	L. Ryan	J. Cyprien D. Searcy D. Searcy D. Searcy D. Searcy D. Searcy J. Searcy J. Cyprien J. Cyprien J. Cyprien J. Cyprien	K. Byard
09/10/17 09/17/17 09/24/17 10/01/17 10/08/17 10/16/17 11/05/17 11/12/17 11/16/17 11/26/17	@ @ @ @	Oak Jax Sea Hou Mia Ind Cle Bal Cin Pit Ind Hou	D. Jones (DE)	S. Williams (NT) S. Williams (NT) L. Sims (CB) S. Williams (NT) L. Sims (CB) S. Williams (NT) S. Williams (NT) L. Sims (CB) S. Williams (NT)	J. Casey	D. Morgan	ILB W. Woodyard	A. Williamson	B. Orakpo	A. Jackson	L. Ryan	J. Cyprien D. Searcy D. Searcy D. Searcy D. Searcy D. Searcy D. Searcy J. Cyprien J. Cyprien J. Cyprien J. Cyprien	K. Byard
09/10/17 09/17/17 09/24/17 10/01/17 10/08/17 10/16/17 11/05/17 11/12/17 11/26/17 12/03/17	@ @ @ @ @ @ @ @ @ @ @ @ @ @ @ @ @ @ @ @	Oak Jax Sea Hou Mia Ind Cle Bal Cin Pit Ind Hou Ari	D. Jones (DE) A. Jones (DE)	S. Williams (NT) S. Williams (NT) L. Sims (CB) S. Williams (NT) L. Sims (CB) L. Sims (CB) S. Williams (NT) L. Sims (CB) L. Sims (CB) S. Williams (NT) L. Sims (CB) S. Williams (NT) S. Williams (NT) S. Williams (NT) S. Williams (NT)	J. Casey	D. Morgan E. Walden	ILB W. Woodyard	A. Williamson	B. Orakpo	A. Jackson	L. Ryan	J. Cyprien D. Searcy D. Searcy D. Searcy D. Searcy D. Searcy D. Searcy J. Cyprien	K. Byard
09/10/17 09/17/17 09/24/17 10/01/17 10/08/17 10/16/17 11/05/17 11/12/17 11/16/17 11/26/17 12/10/17	@ @ @ @ @ @ @ @ @ @ @ @ @ @ @ @ @ @ @ @	Oak Jax Sea Hou Mia Ind Cle Bal Cin Pit Ind Hou Ari SF	D. Jones (DE) A. Johnson (DE)	S. Williams (NT) S. Williams (NT) L. Sims (CB) S. Williams (NT) L. Sims (CB) S. Williams (NT) S. Williams (NT) L. Sims (CB) S. Williams (NT)	J. Casey	D. Morgan E. Walden E. Walden	ILB W. Woodyard	A. Williamson	B. Orakpo	A. Jackson	L. Ryan	J. Cyprien D. Searcy D. Searcy D. Searcy D. Searcy D. Searcy D. Searcy J. Cyprien	K. Byard
09/10/17 09/17/17 09/24/17 10/01/17 10/08/17 10/16/17 11/05/17 11/12/17 11/26/17 12/03/17 12/10/17 12/17/17	@ @ @	Oak Jax Sea Hou Mia Ind Cle Bal Cin Pit Ind Hou Ari SF	D. Jones (DE) A. Johnson (DE) A. Johnson (DE) T. Smith (CB)	S. Williams (NT) S. Williams (NT) L. Sims (CB) S. Williams (NT) L. Sims (CB) S. Williams (NT) S. Williams (NT) L. Sims (CB) S. Williams (NT)	J. Casey	D. Morgan E. Walden D. Morgan	ILB W. Woodyard W. Woodyard	A. Williamson	B. Orakpo	A. Jackson	L. Ryan	J. Cyprien D. Searcy D. Searcy D. Searcy D. Searcy D. Searcy J. Searcy J. Cyprien	K. Byard
09/10/17 09/17/17 09/24/17 10/01/17 10/08/17 10/16/17 11/05/17 11/12/17 11/16/17 11/26/17 12/10/17 12/17/17 12/24/17	@ @ @	Oak Jax Sea Hou Mia Ind Cle Bal Cin Pit Ind Hou Ari SF	D. Jones (DE) A. Johnson (DE) A. Johnson (DE) T. Smith (CB)	S. Williams (NT) S. Williams (NT) L. Sims (CB) S. Williams (NT) L. Sims (CB) S. Williams (NT) S. Williams (NT) L. Sims (CB) S. Williams (NT)	J. Casey	D. Morgan E. Walden D. Morgan	ILB W. Woodyard W. Woodyard	A. Williamson	B. Orakpo	A. Jackson	L. Ryan	J. Cyprien D. Searcy D. Searcy D. Searcy D. Searcy D. Searcy J. Searcy J. Cyprien	K. Byard

2017 Review Tennessee Titans 2018 Media Guide

		2	017.	ГІТА	NS (AMI	-BY-	GAME	IND	IVIDU	AL P	ASSII	IG S'	TATIS	TICS			
MATT CASSEL																		
Date		Орр	W-L	GP /	GS	Att	Cmp	Pct	Yds	Yd/Att	TD	TD%	Int	Int%	Lg	Sk	Yds	Rat
09/10/17		Oak	L	DN	IP	0	0	-	0	-	0	-	0	-	0	0	0	-
09/17/17	@	Jax	W	DN	IP	0	0	-	0	-	0	-	0	-	0	0	0	-
09/24/17		Sea	W	DN	IP	0	0	-	0	-	0	-	0	-	0	0	0	-
10/01/17	@	Hou	L	р		10	4	40.0	21	2.1	0	0.0	2	20.0	10	2	8	8.3
10/08/17	@	Mia	L	S		32	21	65.6	141	4.4	1	3.1	0	0.0	17	6	22	85.5
10/16/17		Ind	W	DN	IP	0	0	-	0	-	0	-	0	-	0	0	0	-
10/22/17	@	Cle	W	DN	IP	0	0	-	0	-	0	-	0	-	0	0	0	-
11/05/17		Bal	W	DN	IP	0	0	-	0	-	0	-	0	-	0	0	0	-
11/12/17		Cin	W	DN	IP	0	0	-	0	-	0	-	0	-	0	0	0	-
11/16/17	@	Pit	L	DN	IP	0	0	-	0	-	0	-	0	-	0	0	0	-
11/26/17	@	Ind	W	DN	IP	0	0	-	0	-	0	-	0	-	0	0	0	-
12/03/17		Hou	W	DN	IP	0	0	-	0	-	0	-	0	-	0	0	0	-
12/10/17	@	Ari	L	DN	IP	0	0	-	0	-	0	-	0	-	0	0	0	-
12/17/17	@	SF	L	DN	IP	0	0	-	0	-	0	-	0	-	0	0	0	-
12/24/17		LAR	L	DN	IP	0	0	-	0	-	0	-	0	-	0	0	0	-
12/31/17		Jax	W	DN	IP	0	0	-	0	-	0	-	0	-	0	0	0	-
Totals			9-7	2 /	1	42	25	59.5	162	3.9	1	2.4	2	4.8	17	8	30	55.9
01/06/18	@	KC	W	DN	IP	0	0	-	0	-	0	-	0	-	0	0	0	-
01/13/18	@	NE	L	DN	IP	0	0	-	0	-	0	-	0	-	0	0	0	_
Playoff Totals:			1-1	0 /	0	0	0		0		0	-	0		0	0	0	_
MADOUG MAD																		
MARCUS MARI	IOTA		W-I	GP /	GS	Λ++	Cmn	Pct	Vde	V4/A++	TD	TD%	Int	Intº/	La	Sk.	Vde	Pat
Date	IOTA	Орр	W-L	GP /	GS	Att 41	Cmp	Pct 61.0	Yds	Yd/Att	TD	TD%	Int 0	Int%	Lg	Sk	Yds 1	Rat
Date 09/10/17		Opp Oak	L	S	;	41	25	61.0	256	6.2	0	0.0	0	0.0	24	1	1	78.9
Date 09/10/17 09/17/17	@	Opp Oak Jax	L W	S	;	41 27	25 15	61.0 55.6	256 215	6.2 8.0	0	0.0	0	0.0 3.7	24 42	1	1 4	78.9 78.5
Date 09/10/17 09/17/17 09/24/17	@	Opp Oak Jax Sea	L W W	S S	; ;	41 27 32	25 15 20	61.0 55.6 62.5	256 215 225	6.2 8.0 7.0	0 1 2	0.0 3.7 6.3	0 1 0	0.0 3.7 0.0	24 42 55t	1 1 0	1 4 0	78.9 78.5 104.3
Date 09/10/17 09/17/17 09/24/17 10/01/17	@	Opp Oak Jax Sea Hou	L W W L	S S S	i i	41 27 32 10	25 15 20 6	61.0 55.6 62.5 60.0	256 215 225 96	6.2 8.0 7.0 9.6	0 1 2 0	0.0 3.7 6.3 0.0	0 1 0 2	0.0 3.7 0.0 20.0	24 42 55t 28	1 1 0 0	1 4 0 0	78.9 78.5 104.3 52.5
Date 09/10/17 09/17/17 09/24/17 10/01/17 10/08/17	@	Opp Oak Jax Sea Hou Mia	L W W L	S S S	6 6 6	41 27 32 10 0	25 15 20 6 0	61.0 55.6 62.5 60.0	256 215 225 96 0	6.2 8.0 7.0 9.6	0 1 2 0	0.0 3.7 6.3 0.0	0 1 0 2 0	0.0 3.7 0.0 20.0	24 42 55t 28 0	1 1 0 0	1 4 0 0	78.9 78.5 104.3 52.5
Date 09/10/17 09/17/17 09/24/17 10/01/17 10/08/17 10/16/17	@ @ @	Opp Oak Jax Sea Hou Mia Ind	L W W L L	S S S I/	3 3 3 4	41 27 32 10 0 32	25 15 20 6 0 23	61.0 55.6 62.5 60.0 - 71.9	256 215 225 96 0 306	6.2 8.0 7.0 9.6	0 1 2 0 0	0.0 3.7 6.3 0.0 -	0 1 0 2 0	0.0 3.7 0.0 20.0 - 3.1	24 42 55t 28 0 53t	1 1 0 0 0	1 4 0 0 0	78.9 78.5 104.3 52.5 - 99.2
Date 09/10/17 09/17/17 09/24/17 10/01/17 10/08/17 10/16/17 10/22/17	@	Opp Oak Jax Sea Hou Mia Ind Cle	L W W L U	S S S I/A S	3 3 4 4	41 27 32 10 0 32 34	25 15 20 6 0 23 21	61.0 55.6 62.5 60.0 - 71.9 61.8	256 215 225 96 0 306 203	6.2 8.0 7.0 9.6 - 9.6 6.0	0 1 2 0 0 1	0.0 3.7 6.3 0.0 - 3.1 0.0	0 1 0 2 0 1	0.0 3.7 0.0 20.0 - 3.1 0.0	24 42 55t 28 0 53t 23	1 1 0 0 0 1 2	1 4 0 0 0 1 14	78.9 78.5 104.3 52.5 - 99.2 78.4
Date 09/10/17 09/17/17 09/24/17 10/01/17 10/08/17 10/16/17 10/22/17 11/05/17	@ @ @	Opp Oak Jax Sea Hou Mia Ind Cle Bal	L W W L L W	S S S I/A S S	3	41 27 32 10 0 32 34 28	25 15 20 6 0 23 21 19	61.0 55.6 62.5 60.0 - 71.9 61.8 67.9	256 215 225 96 0 306 203 218	6.2 8.0 7.0 9.6 - 9.6 6.0 7.8	0 1 2 0 0 1 0	0.0 3.7 6.3 0.0 - 3.1 0.0 7.1	0 1 0 2 0 1 0	0.0 3.7 0.0 20.0 - 3.1 0.0 3.6	24 42 55t 28 0 53t 23 29	1 0 0 0 1 2 3	1 4 0 0 0 1 1 14 32	78.9 78.5 104.3 52.5 - 99.2 78.4 100.0
Date 09/10/17 09/17/17 09/24/17 10/01/17 10/08/17 10/16/17 10/22/17 11/05/17 11/12/17	@ @ @ @	Opp Oak Jax Sea Hou Mia Ind Cle Bal Cin	L W W L L W W	S S S S S S S S S S S S S S S S S S S	A.	41 27 32 10 0 32 34 28 44	25 15 20 6 0 23 21 19 25	61.0 55.6 62.5 60.0 - 71.9 61.8 67.9 56.8	256 215 225 96 0 306 203 218 264	6.2 8.0 7.0 9.6 - 9.6 6.0 7.8 6.0	0 1 2 0 0 1 0 2	0.0 3.7 6.3 0.0 - 3.1 0.0 7.1 2.3	0 1 0 2 0 1 0 1	0.0 3.7 0.0 20.0 - 3.1 0.0 3.6 2.3	24 42 55t 28 0 53t 23 29 20	1 1 0 0 0 1 2 3 4	1 4 0 0 0 1 14 32 28	78.9 78.5 104.3 52.5 - 99.2 78.4 100.0 72.5
Date 09/10/17 09/17/17 09/24/17 10/01/17 10/08/17 10/16/17 10/22/17 11/05/17 11/12/17 11/16/17		Opp Oak Jax Sea Hou Mia Ind Cle Bal Cin Pit	L W W L L W W W L	S S S S S S S S S S S S S S S S S S S	A	41 27 32 10 0 32 34 28 44 33	25 15 20 6 0 23 21 19 25 22	61.0 55.6 62.5 60.0 - 71.9 61.8 67.9 56.8 66.7	256 215 225 96 0 306 203 218 264 306	6.2 8.0 7.0 9.6 - 9.6 6.0 7.8 6.0 9.3	0 1 2 0 0 1 0 2 1	0.0 3.7 6.3 0.0 - 3.1 0.0 7.1 2.3 3.0	0 1 0 2 0 1 0 1 1 4	0.0 3.7 0.0 20.0 - 3.1 0.0 3.6 2.3	24 42 55t 28 0 53t 23 29 20 75t	1 1 0 0 0 1 2 3 4 5	1 4 0 0 0 1 14 32 28 42	78.9 78.5 104.3 52.5 - 99.2 78.4 100.0 72.5 66.8
Date 09/10/17 09/17/17 09/24/17 10/01/17 10/08/17 10/16/17 11/05/17 11/12/17 11/16/17 11/16/17	@ @ @ @	Opp Oak Jax Sea Hou Mia Ind Cle Bal Cin Pit Ind	L W W L L W W W W W	S S S S S S S S S S S S S S S S S S S	3	41 27 32 10 0 32 34 28 44 33 25	25 15 20 6 0 23 21 19 25 22 17	61.0 55.6 62.5 60.0 - 71.9 61.8 67.9 56.8 66.7 68.0	256 215 225 96 0 306 203 218 264 306 184	6.2 8.0 7.0 9.6 - 9.6 6.0 7.8 6.0 9.3 7.4	0 1 2 0 0 1 0 2 1 1	0.0 3.7 6.3 0.0 - 3.1 0.0 7.1 2.3 3.0 4.0	0 1 0 2 0 1 0 1 1 1 4 2	0.0 3.7 0.0 20.0 - 3.1 0.0 3.6 2.3 12.1 8.0	24 42 55t 28 0 53t 23 29 20 75t 37	1 1 0 0 0 1 2 3 4 5	1 4 0 0 0 1 14 32 28 42 0	78.9 78.5 104.3 52.5 - 99.2 78.4 100.0 72.5 66.8 69.4
Date 09/10/17 09/17/17 09/24/17 10/01/17 10/08/17 10/16/17 10/16/17 11/15/17 11/16/17 11/126/17 11/26/17 11/203/17	0 0 0 0 0 0 0 0 0 0 0 0 0 0 0 0 0 0 0 0	Opp Oak Jax Sea Hou Mia Ind Cle Bal Cin Pit Ind Hou	L W W L L W W W W W W W W	S S S S S S S S S S S S S S S S S S S	3	41 27 32 10 0 32 34 28 44 33 25 23	25 15 20 6 0 23 21 19 25 22 17	61.0 55.6 62.5 60.0 - 71.9 61.8 67.9 56.8 66.7 68.0 65.2	256 215 225 96 0 306 203 218 264 306 184 150	6.2 8.0 7.0 9.6 - 9.6 6.0 7.8 6.0 9.3 7.4 6.5	0 1 2 0 0 1 0 2 1 1 1	0.0 3.7 6.3 0.0 - 3.1 0.0 7.1 2.3 3.0 4.0	0 1 0 2 0 1 0 1 1 1 4 2	0.0 3.7 0.0 20.0 - 3.1 0.0 3.6 2.3 12.1 8.0	24 42 55t 28 0 53t 23 29 20 75t 37 24t	1 1 0 0 0 1 2 3 4 5 0	1 4 0 0 0 1 14 32 28 42 0 4	78.9 78.5 104.3 52.5 - 99.2 78.4 100.0 72.5 66.8 69.4 98.1
Date 09/10/17 09/17/17 09/24/17 10/01/17 10/08/17 10/16/17 10/22/17 11/15/17 11/16/17 11/26/17 12/03/17 12/10/17	0 0 0 0 0 0 0 0 0 0 0 0 0 0 0 0 0 0 0 0	Opp Oak Jax Sea Hou Mia Ind Cle Bal Cin Pit Ind Hou Ari	L W W L L W W W W L L L	S S S S S S S S S S S S S S S S S S S	3	41 27 32 10 0 32 34 28 44 33 25 23 31	25 15 20 6 0 23 21 19 25 22 17 15	61.0 55.6 62.5 60.0 - 71.9 61.8 67.9 56.8 66.7 68.0 65.2 51.6	256 215 225 96 0 306 203 218 264 306 184 150	6.2 8.0 7.0 9.6 - 9.6 6.0 7.8 6.0 9.3 7.4 6.5 5.1	0 1 2 0 0 1 0 2 1 1 1 1	0.0 3.7 6.3 0.0 - 3.1 0.0 7.1 2.3 3.0 4.0 4.3	0 1 0 2 0 1 0 1 1 4 2	0.0 3.7 0.0 20.0 - 3.1 0.0 3.6 2.3 12.1 8.0 0.0 6.5	24 42 55t 28 0 53t 23 29 20 75t 37 24t 29	1 1 0 0 0 1 2 3 4 5 0 2 3	1 4 0 0 0 1 14 32 28 42 0 4 20	78.9 78.5 104.3 52.5 - 99.2 78.4 100.0 72.5 66.8 69.4 98.1 39.6
Date 09/10/17 09/17/17 09/24/17 10/01/17 10/08/17 10/16/17 10/22/17 11/15/17 11/16/17 11/26/17 12/03/17 12/10/17	0 0 0 0 0 0 0 0 0 0 0 0 0 0 0 0 0 0 0 0	Opp Oak Jax Sea Hou Mia Ind Cle Bal Cin Pit Ind Hou Ari SF	L W W L L W W W W L L L	S S S S S S S S S S S S S S S S S S S	5	41 27 32 10 0 32 34 28 44 33 25 23 31 33	25 15 20 6 0 23 21 19 25 22 17 15 16 23	61.0 55.6 62.5 60.0 - 71.9 61.8 67.9 56.8 66.7 68.0 65.2 51.6 69.7	256 215 225 96 0 306 203 218 264 306 184 150 159 241	6.2 8.0 7.0 9.6 - 9.6 6.0 7.8 6.0 9.3 7.4 6.5 5.1	0 1 2 0 0 1 0 2 1 1 1 1 0 2	0.0 3.7 6.3 0.0 - 3.1 0.0 7.1 2.3 3.0 4.0 4.3 0.0 6.1	0 1 0 2 0 1 0 1 1 4 2 0 2	0.0 3.7 0.0 20.0 - 3.1 0.0 3.6 2.3 12.1 8.0 0.0 6.5 0.0	24 42 55t 28 0 53t 23 29 20 75t 37 24t 29 25	1 1 0 0 0 1 2 3 4 5 0 2 3 1	1 4 0 0 0 1 14 32 28 42 0 4 20 3	78.9 78.5 104.3 52.5 - 99.2 78.4 100.0 72.5 66.8 69.4 98.1 39.6 110.8
Date 09/10/17 09/17/17 09/24/17 10/01/17 10/08/17 10/16/17 10/22/17 11/16/17 11/16/17 11/26/17 12/03/17 12/10/17 12/17/17	0 0 0 0 0 0 0 0 0 0 0 0 0 0 0 0 0 0 0 0	Opp Oak Jax Sea Hou Mia Ind Cle Bal Cin Pit Ind Hou Ari SF LAR	L W W L L W W W L L L L L L L L L L L L	S S S S S S S S S S S S S S S S S S S	6	41 27 32 10 0 32 34 28 44 33 25 23 31 33 39	25 15 20 6 0 23 21 19 25 22 17 15 16 23 22	61.0 55.6 62.5 60.0 - 71.9 61.8 67.9 56.8 66.7 68.0 65.2 51.6 69.7 56.4	256 215 225 96 0 306 203 218 264 306 184 150 159 241 275	6.2 8.0 7.0 9.6 - 9.6 6.0 7.8 6.0 9.3 7.4 6.5 5.1 7.3 7.1	0 1 2 0 0 1 0 2 1 1 1 1 0 2	0.0 3.7 6.3 0.0 - 3.1 0.0 7.1 2.3 3.0 4.0 4.3 0.0 6.1	0 1 0 2 0 1 0 1 1 4 2 0 2	0.0 3.7 0.0 20.0 - 3.1 0.0 3.6 2.3 12.1 8.0 0.0 6.5 0.0 2.6	24 42 55t 28 0 53t 23 29 20 75t 37 24t 29 25 37	1 1 0 0 0 1 2 3 4 5 0 2 3 1 1	1 4 0 0 0 1 14 32 28 42 0 4 20 3 6	78.9 78.5 104.3 52.5 - 99.2 78.4 100.0 72.5 66.8 69.4 98.1 39.6 110.8 67.8
Date 09/10/17 09/17/17 09/24/17 10/01/17 10/08/17 10/16/17 10/22/17 11/05/17 11/12/17 11/26/17 12/03/17 12/10/17 12/17/17 12/24/17 12/31/17	0 0 0 0 0 0 0 0 0 0 0 0 0 0 0 0 0 0 0 0	Opp Oak Jax Sea Hou Mia Ind Cle Bal Cin Pit Ind Hou Ari SF	L W W L L W W W L L W W W W W U L W W	S S S S S S S S S S S S S S S S S S S		41 27 32 10 0 32 34 28 44 33 25 23 31 33 39 21	25 15 20 6 0 23 21 19 25 22 17 15 16 23 22 12	61.0 55.6 62.5 60.0 - 71.9 61.8 67.9 56.8 66.7 68.0 65.2 51.6 69.7 56.4 57.1	256 215 225 96 0 306 203 218 264 306 184 150 159 241 275 134	6.2 8.0 7.0 9.6 - 9.6 6.0 7.8 6.0 9.3 7.4 6.5 5.1 7.3 7.1 6.4	0 1 2 0 0 1 0 2 1 1 1 1 0 2 0 1	0.0 3.7 6.3 0.0 - 3.1 0.0 7.1 2.3 3.0 4.0 4.3 0.0 6.1 0.0 4.8	0 1 0 2 0 1 0 1 1 4 2 0 2 0	0.0 3.7 0.0 20.0 - 3.1 0.0 3.6 2.3 12.1 8.0 0.0 6.5 0.0 2.6 0.0	24 42 55t 28 0 53t 23 29 20 75t 37 24t 29 25 37 66t	1 0 0 0 1 2 3 4 5 0 2 3 1 1 1 3	1 4 0 0 0 1 14 32 28 42 0 4 20 3 6 18	78.9 78.5 104.3 52.5 - 99.2 78.4 100.0 72.5 66.8 69.4 98.1 39.6 110.8 67.8 92.2
Date 09/10/17 09/24/17 10/01/17 10/08/17 10/16/17 10/16/17 11/15/17 11/16/17 11/26/17 12/03/17 12/17/17 12/17/17 12/24/17 12/31/17 Totals		Opp Oak Jax Sea Hou Mia Ind Cle Bal Cin Pit Ind Hou Ari SF LAR Jax	L W W L L W W W L L W W 9-7	\$ \$ \$ \$ \$ \$ \$ \$ \$ \$ \$ \$ \$ \$ \$ \$ \$ \$ \$	15	41 27 32 10 0 32 34 28 44 33 25 23 31 33 39 21	25 15 20 6 0 23 21 19 25 22 17 15 16 23 22 12	61.0 55.6 62.5 60.0 - 71.9 61.8 67.9 56.8 66.7 68.0 65.2 51.6 69.7 56.4 57.1 62.0	256 215 225 96 0 306 203 218 264 306 184 150 159 241 275 134	6.2 8.0 7.0 9.6 - 9.6 6.0 7.8 6.0 9.3 7.4 6.5 5.1 7.3 7.1 6.4	0 1 2 0 0 1 0 2 1 1 1 1 1 0 2 0 1 1 0 1 1 0 0 1 1 1 1	0.0 3.7 6.3 0.0 - 3.1 0.0 7.1 2.3 3.0 4.0 4.3 0.0 6.1 0.0 4.8	0 1 0 2 0 1 0 1 1 4 2 0 2 0 1 0 1 1 0 1 1 0 1 1 0 0 1 1 0 0 1 1 0 0 1 1 0 0 1 0 1 0 1 0 1 0 1 0 0 1 0 1 0 1 0 1 0 1 0 1 0 1 0 1 0 1 0 1 0 1 0 1 0 0 1 0 1 0 1 0 1 0 0 1 0 0 1 0 0 1 0 0 1 0 0 1 0 0 1 0 0 0 0 1 0 0 1 0 0 0 0 0 0 0 1 0	0.0 3.7 0.0 20.0 - 3.1 0.0 3.6 2.3 12.1 8.0 0.0 6.5 0.0 2.6 0.0	24 42 55t 28 0 53t 23 29 20 75t 37 24t 29 25 37 66t 75t	1 1 0 0 0 1 2 3 4 5 0 2 3 1 1 1 3	1 4 0 0 0 1 14 32 28 42 0 4 20 3 6 18	78.9 78.5 104.3 52.5 - 99.2 78.4 100.0 72.5 66.8 69.4 98.1 39.6 110.8 67.8 92.2 79.3
Date 09/10/17 09/17/17 09/24/17 10/01/17 10/08/17 10/16/17 10/22/17 11/05/17 11/12/17 11/16/17 12/10/17 12/10/17 12/17/17 12/17/17 12/24/17 12/31/17 Totals 01/06/18		Opp Oak Jax Sea Hou Mia Ind Cle Bal Cin Pit Ind Hou Ari SF LAR Jax	L W W L L W W W L W W L W W U L W W W W	\$ \$ \$ \$ \$ \$ \$ \$ \$ \$ \$ \$ \$ \$ \$ \$ \$ \$ \$	15	41 27 32 10 0 32 34 28 44 33 25 23 31 33 39 21 453	25 15 20 6 0 23 21 19 25 22 17 15 16 23 22 12 281	61.0 55.6 62.5 60.0 - 71.9 61.8 67.9 56.8 66.7 68.0 65.2 51.6 69.7 56.4 57.1 62.0 61.3	256 215 225 96 0 306 203 218 264 306 184 150 159 241 275 134 3232 205	6.2 8.0 7.0 9.6 - 9.6 6.0 7.8 6.0 9.3 7.4 6.5 5.1 7.3 7.1 6.4 7.1	0 1 2 0 0 1 0 2 1 1 1 1 0 2 0 1 1 0 2 1 1 1 1	0.0 3.7 6.3 0.0 - 3.1 0.0 7.1 2.3 3.0 4.0 4.3 0.0 6.1 0.0 4.8 2.9 6.5	0 1 0 2 0 1 0 1 1 4 2 0 2 0 1 0 1 1 1 1 1 1 1 1 1 1 1 1 1 1	0.0 3.7 0.0 20.0 - 3.1 0.0 3.6 2.3 12.1 8.0 0.0 6.5 0.0 2.6 0.0 3.3 3.2	24 42 55t 28 0 53t 23 29 20 75t 37 24t 29 25 37 66t 75t	1 1 0 0 0 1 2 3 4 5 0 2 3 1 1 1 3 2 2	1 4 0 0 0 1 14 32 28 42 0 4 20 3 6 18 173	78.9 78.5 104.3 52.5 - 99.2 78.4 100.0 72.5 66.8 69.4 98.1 39.6 110.8 67.8 92.2 79.3 88.8
Date 09/10/17 09/24/17 10/01/17 10/08/17 10/16/17 10/16/17 11/16/17 11/16/17 11/26/17 12/03/17 12/10/17 12/17/17 12/24/17 12/31/17		Opp Oak Jax Sea Hou Mia Ind Cle Bal Cin Pit Ind Hou Ari SF LAR Jax	L W W L L W W W L L W W 9-7	\$ \$ \$ \$ \$ \$ \$ \$ \$ \$ \$ \$ \$ \$ \$ \$ \$ \$ \$	15	41 27 32 10 0 32 34 28 44 33 25 23 31 33 39 21	25 15 20 6 0 23 21 19 25 22 17 15 16 23 22 12	61.0 55.6 62.5 60.0 - 71.9 61.8 67.9 56.8 66.7 68.0 65.2 51.6 69.7 56.4 57.1 62.0	256 215 225 96 0 306 203 218 264 306 184 150 159 241 275 134	6.2 8.0 7.0 9.6 - 9.6 6.0 7.8 6.0 9.3 7.4 6.5 5.1 7.3 7.1 6.4	0 1 2 0 0 1 0 2 1 1 1 1 1 0 2 0 1 1 0 1 1 0 0 1 1 1 1	0.0 3.7 6.3 0.0 - 3.1 0.0 7.1 2.3 3.0 4.0 4.3 0.0 6.1 0.0 4.8	0 1 0 2 0 1 0 1 1 4 2 0 2 0 1 0 1 1 0 1 1 0 1 1 0 0 1 1 0 0 1 1 0 0 1 1 0 0 1 0 1 0 1 0 1 0 1 0 0 1 0 1 0 1 0 1 0 1 0 1 0 1 0 1 0 1 0 1 0 1 0 1 0 0 1 0 1 0 1 0 1 0 0 1 0 0 1 0 0 1 0 0 1 0 0 1 0 0 1 0 0 0 0 1 0 0 1 0 0 0 0 0 0 0 1 0	0.0 3.7 0.0 20.0 - 3.1 0.0 3.6 2.3 12.1 8.0 0.0 6.5 0.0 2.6 0.0	24 42 55t 28 0 53t 23 29 20 75t 37 24t 29 25 37 66t 75t	1 1 0 0 0 1 2 3 4 5 0 2 3 1 1 1 3	1 4 0 0 0 1 14 32 28 42 0 4 20 3 6 18	78.9 78.5 104.3 52.5 - 99.2 78.4 100.0 72.5 66.8 69.4 98.1 39.6 110.8 67.8 92.2 79.3

Other passers: Eric Decker (1 for 0 yards at PIT, 11/16/2017)

2017 TITANS GAME-BY-GAME INDIVIDUAL RUSHING STATISTICS

DERRICK HENRY DAVID FLUELLEN Avg TD Avg Date Opp GP 1 GS Att Yds Date Opp GP 1 GS Att Yds Lg TD Lg 09/10/17 0 0 0 09/10/17 6 25 42 0 Oak p 0 Oak р 8 09/17/17 Jax р 3 18 6.0 10 0 09/17/17 @ Jax р 14 92 6.6 17t 1 09/24/17 Sea 0 0 0 0 09/24/17 Sea 13 54 4.2 25 0 p р @ 3 3.0 3 0 @ 6 7 1.2 0 10/01/17 Hou 1 10/01/17 Hou 3 р р 10/08/17 Mia 0 0 0 0 10/08/17 @ Mia 4 9 2.3 11 0 p р 0 19 10/16/17 Ind 0 0 0 10/16/17 Ind 131 6.9 72t 1 p р @ Cle 10/22/17 Cle p 0 0 _ 0 0 10/22/17 @ р 13 13 1.0 9 0 11/05/17 Bal р 0 0 0 0 11/05/17 Bal 8 26 3.3 10 1 р 11/12/17 Cin р 0 0 0 0 11/12/17 Cin 11 52 4.7 23 0 р

11/16/17

11/26/17

12/03/17

12/10/17

12/17/17

12/24/17

12/31/17

01/06/18

2017 Totals:

@ Pit

@ Ari

@

Ind

Hou

SF

LAR

Jax

KC

7

13

11

8

7

8

28

176

23

p

р

р

S

р

р

S

S

2

16 1 32

79

109

20

19

25

51

744

156

4.6

6.1

9.9

2.5

2.7

3 1

1.8

4.2

6.8

0

0

1

1

0

0

0

5

1

16

16

75t

9

10

10

13

75t

35t

@

@

@

11/16/17

11/26/17

12/03/17

12/10/17

12/17/17

12/24/17

12/31/17

01/06/18

2017 Totals:

Pit

Ind

Hou

Ari

SF

LAR

Jax

KC

0

0

0

0

0

0

0

4

0

p

р

р

p

р

p

р

16 1 0 0

0

0

0

0

0

0

21

0

_

5.3

0

0

0

0

0

0

0

10

0

0

0

0

0

0

0

0

0

0

01/13/18	@	NE		р		0	0	-	0	0	01/13/18	@	NE		S		12	28	2.3	4	0
Playoff Totals:			2	1	0	0	0	-	0	0	Playoff Totals:			2	/	2	35	184	5.3	35t	1
											1										
MARCUS MA	RIOT	4 (QB)									DEMARCO M	URR	AY								
Date		Орр	GP	1	GS	Att	Yds	Avg	Lg	TD	Date		Орр	GP	/	GS	Att	Yds	Avg	Lg	TD
09/10/17		Oak		S		3	26	8.7	15	1	09/10/17		Oak		S		12	44	3.7	21	0
09/17/17	@	Jax		S		6	24	4.0	8	0	09/17/17	@	Jax		S		9	25	2.8	7	0
09/24/17		Sea		S		7	27	3.9	10	0	09/24/17		Sea		S		14	115	8.2	75t	1
10/01/17	@	Hou		S		4	39	9.8	34t	2	10/01/17	@	Hou		S		7	31	4.4	9	0
10/08/17	@	Mia		IA		0	0	-	0	0	10/08/17	@	Mia		S		14	58	4.1	13	0
10/16/17		Ind		S		2	0	0.0	1	0	10/16/17		Ind		S		12	40	3.3	7	1
10/22/17	@	Cle		S		1	8	8.0	8	0	10/22/17	@	Cle		S		18	59	3.3	16	0
11/05/17		Bal		S		3	6	2.0	7	0	11/05/17		Bal		S		9	19	2.1	7	0
11/12/17		Cin		S		6	51	8.5	28	0	11/12/17		Cin		S		14	42	3.0	9	2
11/16/17	@	Pit		S		5	5	1.0	7t	1	11/16/17	@	Pit		S		8	10	1.3	5	0
11/26/17	@	Ind		S		3	4	1.3	6	0	11/26/17	@	Ind		S		12	9	8.0	12	1
12/03/17		Hou		S		3	23	7.7	12	1	12/03/17		Hou		S		11	66	6.0	22	0
12/10/17	@	Ari		S		2	11	5.5	7	0	12/10/17	@	Ari		S		11	34	3.1	9	0
12/17/17	@	SF		S		2	4	2.0	2	0	12/17/17	@	SF		S		18	59	3.3	11	0
12/24/17		LAR		S		3	24	8.0	14	0	12/24/17		LAR		S		15	48	3.2	9	1
12/31/17		Jax		S		10	60	6.0	15	0	12/31/17		Jax		IA		0	0	-	0	0
2017 Totals:			15	1	15	60	312	5.2	34t	5	2017 Totals:			15	/	15	184	659	3.6	75t	6
01/06/18	@	KC		S		8	46	5.8	17	0	01/06/18	@	KC		IA		0	0	-	0	0
01/13/18	@	NE		S		4	37	9.3	11	0	01/13/18	@	NE		IA		0	0	-	0	0
Playoff Totals:			2	1	2	12	83	6.9	17	0	Playoff Totals:			0	1	0	0	0	-	0	0

Other rushers: Jalston Fowler (1 for 3-yard TD at JAX, 9/17; 1 for 1 yard vs CIN, 11/12), Adoree' Jackson (1 for 20 yards vs BAL, 11/5; 3 for 30 yards vs CIN, 11/12; 1 for 5 yards at PIT, 11/16), Rishard Matthews (1 for -3 yards at MIA, 10/8), Taywan Taylor (2 for 16 yards at JAX, 9/17; 1 for -1 yard vs SEA, 9/24; 1 for 6 yards at HOU, 10/1; 1 for 5 yards at MIA, 10/8; 1 for 4 yards vs CIN, 11/12; 1 for 8 yards at SF, 12/17; 1 for 5 yards vs JAX 12/31), Delanie Walker (1 for 1-yard TD at JAX, 9/17; 1 for -3 yards vs. IND, 10/16), Eric Weems (1 for 0 yards at ARI, 12/10)

2017 Review Tennessee Titans 2018 Media Guide

		20	17 1	M	AN	S GA	ME-	BY-G	AME	INI	DIVIDUAL	RE	CEIV	ING	S	TA1	TZI	ICS			
COREY DAVIS	S (WF	₹)									ERIC DECKE	R (W	R)								
Date		Орр	GP	1	GS	No	Yds	Avg	Lg	TD	Date		Орр	GP	1	GS	No	Yds	Avg	Lg	TD
09/10/17		Oak		р		6	69	11.5	23	0	09/10/17		Oak		S		3	10	3.3	8	0
09/17/17	@	Jax		S		1	4	4.0	4	0	09/17/17	@	Jax		р		3	32	10.7	16	0
09/24/17		Sea		ΙA		0	0	-	0	0	09/24/17		Sea		р		4	49	12.3	17	0
10/01/17	@	Hou		IA		0	0	-	0	0	10/01/17	@	Hou		S		2	13	6.5	7	0
10/08/17	@	Mia		IA		0	0	-	0	0	10/08/17	@	Mia		р		4	34	8.5	14	0
10/16/17		Ind		IA		0	0	-	0	0	10/16/17		Ind		S		7	88	12.6	27	0
10/22/17	@	Cle		ΙA		0	0	-	0	0	10/22/17	@	Cle		S		0	0	-	0	0
11/05/17		Bal		S		2	28	14.0	23	0	11/05/17		Bal		р		3	21	7.0	11t	1
11/12/17		Cin		S		4	48	12.0	19	0	11/12/17		Cin		р		2	19	9.5	10	0
11/16/17	@	Pit		S		3	27	9.0	15	0	11/16/17	@	Pit		р		3	37	12.3	24	0
11/26/17	@	Ind		S		4	39	9.8	19	0	11/26/17	@	Ind		S		3	23	7.7	17	0
12/03/17		Hou		S		2	12	6.0	13	0	12/03/17		Hou		S		3	27	9.0	12	0
12/10/17	@	Ari		р		3	29	9.7	22	0	12/10/17	@	Ari		S		3	56	18.7	29	0
12/17/17	@	SF		S		3	28	9.3	13	0	12/17/17	@	SF		S		5	63	12.6	17	0
12/24/17		LAR		S		6	91	15.2	37	0	12/24/17		LAR		р		6	73	12.2	25	0
12/31/17		Jax		S		0	0	-	0	0	12/31/17		Jax		р		3	18	6.0	8	0
2017 Totals:			11	7	9	34	375	11.0	37	0	2017 Totals:			16	7	8	54	563	10.4	29	1
01/06/18	@	KC		S		4	35	8.8	13	0	01/06/18	@	KC		р		2	21	10.5	22t	1
01/13/18	@	NE		S		5	63	12.6	17	2	01/13/18	@	NE		S		6	85	14.2	22	0
Playoff Totals:			2	/	2	9	98	10.9	17	2	Playoff Totals:			2	1	1	8	106	13.3	22t	1
DERRICK HE	NRY ((RB)									RISHARD MA	TTH	EWS (W	,							
Date		Opp	GP	/	GS	No	Yds	Avg	Lg	TD	Date		Орр	GP	1	GS	No	Yds	Avg	Lg	TD
09/10/17		Oak		р		0	0	-	0	0	09/10/17		Oak		S		5	71	14.2	24	0
09/17/17	@	Jax		р		0	0	-	0	0	09/17/17	@	Jax		S		3	43	14.3	20	0
09/24/17		Sea		р		1	10	10.0	10	0	09/24/17		Sea		S		6	87	14.5	55t	1
10/01/17	@	Hou		р		0	0	-	0	0	10/01/17	@	Hou		р		3	49	16.3	28	0
10/08/17	@	Mia		р		0	0	-	0	0	10/08/17	@	Mia		S		3	34	11.3	17	0
10/16/17		Ind		р		1	14	14.0	14	0	10/16/17		Ind		S		4	69	17.3	27	0
10/22/17	@	Cle		р		2	11	5.5	8	0	10/22/17	@	Cle		S		3	40	13.3	18	0
11/05/17		Bal		р		2	10	5.0	6	0	11/05/17		Bal		S		4	70	17.5	29	1

11.2

Playoff Totals:

2017 Review Tennessee Titans 2018 Media Guide

2017 TITANS GAME-DV-GAME INDIVIDUAL DECEIVING STATISTICS

		20	11/	Ш	AINE) UF	101-10	D 1 G	7,101		DIVIDUA		CLIV	IIIC			IJJI	165			
DEMARCO N	IURR/	AY (RB)									JONNU SM	ITH (TE	≣)								
Date		Орр	GP	1	GS	No	Yds	Avg	Lg	TD	Date		Opp	GP	1	GS	No	Yds	Avg	Lg	TD
09/10/17		Oak		S		2	16	8.0	12	0	09/10/17		Oak		S		0	0	-	0	0
09/17/17	@	Jax		S		1	3	3.0	3	0	09/17/17	@	Jax		S		2	30	15.0	32t	1
09/24/17		Sea		S		1	5	5.0	5	0	09/24/17		Sea		S		1	24	24.0	24t	1
10/01/17	@	Hou		S		2	4	2.0	4	0	10/01/17	@	Hou		S		0	0	-	0	0
10/08/17	@	Mia		S		4	11	2.8	7	0	10/08/17	@	Mia		S		5	21	4.2	9	0
10/16/17		Ind		S		4	47	11.8	18	0	10/16/17		Ind		р		1	10	10.0	10	0
10/22/17	@	Cle		S		3	17	5.7	9	0	10/22/17	@	Cle		S		2	22	11.0	14	0
11/05/17		Bal		S		2	22	11.0	17	0	11/05/17		Bal		S		0	0	-	0	0
11/12/17		Cin		S		4	30	7.5	9	1	11/12/17		Cin		S		2	20	10.0	12	0
11/16/17	@	Pit		S		5	37	7.4	13	0	11/16/17	@	Pit		р		0	0	-	0	0
11/26/17	@	Ind		S		3	33	11.0	16	0	11/26/17	@	Ind		S		0	0	-	0	0
12/03/17		Hou		S		2	13	6.5	13	0	12/03/17		Hou		S		0	0	-	0	0
12/10/17	@	Ari		S		2	13	6.5	7	0	12/10/17	@	Ari		S		0	0	-	0	0
12/17/17	@	SF		S		1	4	4.0	4	0	12/17/17	@	SF		р		1	5	5.0	5	0
12/24/17		LAR		S		3	11	3.7	4	0	12/24/17		LAR		S		1	13	13.0	13	0
12/31/17		Jax		IA		0	0	-	0	0	12/31/17		Jax		S		3	12	4.0	5	0
2017 Totals:			15	1	15	39	266	6.8	18	1	2017 Totals		00,7	16	1	13	18	157	8.7	32t	2
01/06/18	@	KC		IA		0	0	-	0	0	01/06/18	. @	KC		S		2	15	7.5	10	0
01/13/18	@	NE		IA		0	0	_	0	0	01/13/18	@	NE		р		1	4	4.0	4	0
Playoff Totals:			0	1	0	0	0	-	0	0	Playoff Totals			2	1	1	3	19	6.3	10	0
							-		_		1					-	_				
PHILLIP SUP	FRNA	w (TE)									TAYWAN TA	VI OR	(WR)								
Date		Opp	GP	1	GS	No	Yds	Avg	Lg	TD	Date		Opp	GP	1	GS	No	Yds	Avg	Lg	TD
09/10/17		Oak		р		0	0		0	0	09/10/17		Oak		р		2	14	7.0	10	0
09/17/17	@	Jax		S		0	0	_	0	0	09/17/17	@	Jax		р		1	42	42.0	42	0
09/24/17		Sea		р		1	3	3.0	3	0	09/24/17		Sea		р		2	16	8.0	11	0
10/01/17	@	Hou		р		0	0	-	0	0	10/01/17	@	Hou		р		0	0	-	0	0
10/08/17	@	Mia		р		2	16	8.0	11t	1	10/08/17	@	Mia		S		0	0	_	0	0
10/16/17		Ind		р		0	0	-	0	0	10/16/17		Ind		S		2	61	30.5	53t	1
10/10/17	@	Cle		р		0	0	-	0	0	10/10/17	@	Cle		р		3	45	15.0	23	0
11/05/17	•	Bal		S		0	0	_	0	0	11/05/17	٠	Bal				1	-4	-4.0	-4	0
11/05/17		Cin		-		0	0	-	0	0	11/12/17		Cin		p		2	34	17.0	20	0
	@	Pit		p			0	-				@	Pit		p S		0	0			
11/16/17	a	Pit		р		0	U	-	0	0	11/16/17	_					1		-	0	0
	@	Ind		0		0	0		0	^									0 0	0	\sim
11/26/17	@	Ind		S		0	0	-	0	0	11/26/17	@	Ind		p			8	8.0	8	0
11/26/17 12/03/17		Hou		р		1	20	20.0	20	0	12/03/17		Hou		р		2	15	7.5	15	0
11/26/17 12/03/17 12/10/17	@	Hou Ari		p p		1 0	20	20.0	20	0	12/03/17 12/10/17	@	Hou Ari		p p		2	15 0	7.5 -	15 0	0
11/26/17 12/03/17 12/10/17 12/17/17		Hou Ari SF		p p		1 0 0	20 0 0	20.0	20 0	0 0 0	12/03/17 12/10/17 12/17/17		Hou Ari SF		p p S		2 0 0	15 0 0	7.5 - -	15 0 0	0 0 0
11/26/17 12/03/17 12/10/17 12/17/17 12/24/17	@	Hou Ari SF LAR		p p p		1 0 0 0	20 0 0 0	20.0	20 0 0 0	0 0 0 0	12/03/17 12/10/17 12/17/17 12/24/17	@	Hou Ari SF LAR		p p S		2 0 0 0	15 0 0 0	7.5 - -	15 0 0 0	0 0 0 0
11/26/17 12/03/17 12/10/17 12/17/17 12/24/17 12/31/17	@	Hou Ari SF		p p p p		1 0 0 0	20 0 0 0 0	20.0	20 0 0 0 0	0 0 0 0	12/03/17 12/10/17 12/17/17 12/24/17 12/31/17	@	Hou Ari SF		p p S p		2 0 0 0 0	15 0 0 0 0	7.5 - - - -	15 0 0 0 0	0 0 0 0 0
11/26/17 12/03/17 12/10/17 12/17/17 12/24/17 12/31/17 2017 Totals:	@	Hou Ari SF LAR Jax	16	p p p p	3	1 0 0 0 0	20 0 0 0 0 0 39	20.0	20 0 0 0 0 0	0 0 0 0 0 0	12/03/17 12/10/17 12/17/17 12/24/17 12/31/17 2017 Totals	@ @	Hou Ari SF LAR Jax	16	p p S p p	4	2 0 0 0 0	15 0 0 0 0 0	7.5 - - - - 14.4	15 0 0 0 0 0 53t	0 0 0 0 0
11/26/17 12/03/17 12/10/17 12/17/17 12/24/17 12/31/17	@	Hou Ari SF LAR	16	p p p p	3	1 0 0 0	20 0 0 0 0	20.0	20 0 0 0 0	0 0 0 0	12/03/17 12/10/17 12/17/17 12/24/17 12/31/17	@	Hou Ari SF LAR	16	p p S p	4	2 0 0 0 0	15 0 0 0 0	7.5 - - - -	15 0 0 0 0	0 0 0 0 0

Playoff Totals:

0

2 / 0

0

0

0

Playoff Totals:

2

2 / 0

9

4.5

5

0

2017 TITANS GAME-BY-GAME INDIVIDUAL RECEIVING STATISTICS

DELANIE WAI	LKER	(TE)								
Date		Орр	GP	1	GS	No	Yds	Avg	Lg	TD
09/10/17		Oak		S		7	76	10.9	23	0
09/17/17	@	Jax		р		4	61	15.3	19	0
09/24/17		Sea		S		4	31	7.8	11	0
10/01/17	@	Hou		S		3	51	17.0	21	0
10/08/17	@	Mia		S		3	25	8.3	12	0
10/16/17		Ind		S		4	17	4.3	10	0
10/22/17	@	Cle		S		7	63	9.0	16	0
11/05/17		Bal		р		5	71	14.2	25	0
11/12/17		Cin		S		6	63	10.5	20	0
11/16/17	@	Pit		S		6	92	15.3	42	0
11/26/17	@	Ind		р		4	63	15.8	37	1
12/03/17		Hou		S		5	63	12.6	24t	1
12/10/17	@	Ari		S		5	42	8.4	11	0
12/17/17	@	SF		S		5	37	7.4	13	1
12/24/17		LAR		р		3	33	11.0	15	0
12/31/17		Jax		р		3	19	6.3	9	0
2017 Totals:			16	7	11	74	807	10.9	42	3
01/06/18	@	KC		S		6	74	12.3	22	0
01/13/18	@	NE		S		3	49	16.3	36	0
Playoff Totals:			2	1	2	9	123	13.7	36	0

Other receivers: Harry Douglas (1 for 8 yards at IND, 11/26), Marcus Mariota (1 for 6-yard TD at KC, 1/6), Luke Stocker (1 for 12 yards vs. JAX, 12/31), Eric Weems (1 for 5 yards at CLE, 10/22)

		7	2017	TI	TAN	IS GA	ME-BY-	GAME	INDIV	IDUAI	L PUNT	ING ST	ratist	rics		
BRETT KER	N															
Date		Орр	GP	1	GS	No.	Yds	Avg	Ret	Yds	R Avg	ТВ	In	Lg	Blk	Net
09/10/17		Oak		р		4	188	47.0	2	5	2.5	1	2	53	0	40.8
09/17/17	@	Jax		р		3	125	41.7	1	4	4.0	0	0	42	0	40.3
09/24/17		Sea		р		6	341	56.8	3	32	10.7	1	2	66	0	48.2
10/01/17	@	Hou		р		5	246	49.2	2	4	2.0	0	1	54	0	48.4
10/08/17	@	Mia		p		10	549	54.9	7	47	6.7	0	4	71	0	50.2
10/16/17		Ind		р		1	44	44.0	0	0	-	0	1	44	0	44.0
10/22/17	@	Cle		р		4	208	52.0	3	13	4.3	1	2	58	0	43.8
11/05/17		Bal		р		5	256	51.2	2	22	11.0	0	3	56	0	46.8
11/12/17		Cin		р		6	339	56.5	4	46	11.5	2	1	74	0	42.2
11/16/17	@	Pit		р		3	142	47.3	2	23	11.5	0	0	54	0	39.7
11/26/17	@	Ind		р		3	139	46.3	1	0	0.0	0	1	58	0	46.3
12/03/17		Hou		р		4	199	49.8	3	29	9.7	0	2	59	0	42.5
12/10/17	@	Ari		р		6	313	52.2	4	33	8.3	0	2	58	0	46.7
12/17/17	@	SF		р		2	111	55.5	1	12	12.0	0	1	59	0	49.5
12/24/17		LAR		р		4	145	36.3	1	3	3.0	0	2	62	0	35.5
12/31/17		Jax		р		9	383	42.6	4	13	3.3	0	4	70	0	41.1
2017 Totals:			16	/	0	75	3,728	49.7	40	286	7.2	5	28	74	0	44.6
01/06/18	@	KC		р		3	131	43.7	2	8	4.0	0	2	57	0	41.0
01/13/18	@	NE		р		7	316	45.1	3	27	9.0	0	2	62	0	41.3
Playoff Totals:			2	1	0	10	447	44.7	5	35	7.0	0	4	62	0	41.2

Other punters: (none)

2017 TITANS GAME-BY-GAME INDIVIDUAL RETURN STATISTICS

ADOREE' JACK	SON	l						PUNT RI	ETURNS				кіск	OFF RETU	IRNS	
Date		Орр	GP	1	GS	No	FC	Yds	Avg	Lg	TD	No	Yds	Avg	Lg	TD
09/10/17		Oak		S		1	0	5	5.0	5	0	1	35	35.0	35	0
09/17/17	@	Jax		S		2	2	55	27.5	46	0	0	0	-	0	0
09/24/17		Sea		S		5	0	51	10.2	22	0	2	27	13.5	25	0
10/01/17	@	Hou		S		1	0	3	3.0	3	0	3	71	23.7	48	0
10/08/17	@	Mia		S		2	1	14	7.0	12	0	1	21	21.0	21	0
10/16/17		Ind		S		0	0	0	-	0	0	2	46	23.0	40	0
10/22/17	@	Cle		S		3	0	20	6.7	12	0	0	0	-	0	0
11/05/17		Bal		S		2	1	22	11.0	13	0	1	4	4.0	4	0
11/12/17		Cin		S		3	2	17	5.7	9	0	3	71	23.7	32	0
11/16/17	@	Pit		S		1	0	10	10.0	10	0	5	103	20.6	36	0
11/26/17	@	Ind		S		2	1	7	3.5	7	0	1	15	15.0	15	0
12/03/17		Hou		S		2	0	41	20.5	25	0	0	0	-	0	0
12/10/17	@	Ari		S		3	0	14	4.7	14	0	2	55	27.5	29	0
12/17/17	@	SF		S		1	0	0	0.0	0	0	1	21	21.0	21	0
12/24/17		LAR		S		2	0	12	6.0	11	0	3	109	36.3	57	0
12/31/17		Jax		S		4	2	19	4.8	16	0	0	0	-	0	0
2017 Totals:			16	7	16	34	9	290	8.5	46	0	25	578	23.1	57	0
01/06/18	@	KC		S		3	1	18	6.0	13	0	2	43	21.5	24	0
01/13/18	@	NE		S		1	1	0	0.0	0	0	4	83	20.8	25	0
Playoff Totals:			2	/	2	4	2	18	4.5	13	0	6	126	21.0	25	0

Other punt returners: Eric Weems (2 for 15 yards vs. IND, 10/16)

Other kickoff returners: Eric Weems (1 for 0 yards at JAX, 9/17; 1 for 18 yards at MIA, 10/8)

2017 TITANS GAME-BY-GAME INDIVIDUAL DEFENSIVE STATISTICS **DAREN BATES (LB)** TACKLES ... INTERCEPTIONS ... FUMBLES ... Date Opp GP GS Tot Solo Asst Sk Yds QBP **TFL** No Yds TD PD FF FR Yds SpT Lg 09/10/17 Oak р 0.0 0.0 09/17/17 Jax р 0.0 0.0 09/24/17 Sea n 0.0 0.0 O р 10/01/17 Hou 0.0 0.0 р 10/08/17 Mia 0.0 0.0 р 10/16/17 Ind р 0.0 0.0 10/22/17 @ Cle 0.0 р 0.0 11/05/17 Bal 0.0 0.0 р 11/12/17 Cin р 0.0 11/16/17 @ Pit р 0.0 0.0 Ind 11/26/17 @ р 0.0 0.0 12/03/17 Hou 0.0 0.0 р 12/10/17 0.0 Ari р 0.0 12/17/17 SF 0.0 0.0 12/24/17 LAR 0.0 0.0 n р O 12/31/17 0.0 0.0 Jax 2017 Totals: 0.0 0.0 KC 01/06/18 0.0 0.0 01/13/18 @ NE n 0.0 0.0 O O **Playoff Totals:** 0.0 0.0

2017 TITANS GAME-BY-GAME INDIVIDUAL DEFENSIVE STATISTICS

JAYON BROV	NN (LB)						TAC	KLES					INTERC	EPTIC	NS		FUI	/IBLES		
Date		Opp	GP	1	GS	Tot	Solo	Asst	Sk	Yds	QBP	TFL	No	Yds	Lg	TD	PD	FF	FR	Yds	SpT
09/10/17		Oak		р		4	3	1	0.0	0.0	0	0	0	0	0	0	0	0	0	0	0
09/17/17	@	Jax		р		3	1	2	0.0	0.0	0	0	0	0	0	0	1	0	0	0	0
09/24/17		Sea		р		5	3	2	0.0	0.0	0	0	0	0	0	0	0	0	0	0	1
10/01/17	@	Hou		р		5	3	2	0.0	0.0	1	0	0	0	0	0	0	0	0	0	0
10/08/17	@	Mia		р		1	1	0	0.0	0.0	0	0	0	0	0	0	0	0	0	0	0
10/16/17		Ind		р		4	2	2	0.0	0.0	1	0	0	0	0	0	2	0	0	0	0
10/22/17	@	Cle		р		5	3	2	0.0	0.0	0	0	0	0	0	0	0	0	0	0	0
11/05/17		Bal		р		6	5	1	0.0	0.0	0	0	0	0	0	0	0	0	0	0	0
11/12/17		Cin		р		6	4	2	0.0	0.0	0	0	0	0	0	0	0	0	0	0	0
11/16/17	@	Pit		р		5	3	2	0.0	0.0	0	1	0	0	0	0	0	0	0	0	1
11/26/17	@	Ind		р		3	1	2	0.5	1.5	2	0	0	0	0	0	0	0	0	0	0
12/03/17		Hou		р		1	0	1	0.0	0.0	0	0	0	0	0	0	1	0	0	0	0
12/10/17	@	Ari		р		7	3	4	0.0	0.0	0	0	0	0	0	0	0	0	0	0	0
12/17/17	@	SF		р		5	5	0	1.0	0.0	2	1	0	0	0	0	0	0	0	0	0
12/24/17		LAR		р		5	3	2	0.0	0.0	0	0	0	0	0	0	0	0	0	0	0
12/31/17		Jax		р		2	2	0	0.0	0.0	0	0	0	0	0	0	0	0	1	0	0
2017 Totals:			16	1	0	67	42	25	1.5	1.5	6	2	0	0	0	0	4	0	1	0	2
01/06/18	@	KC		р		3	2	1	0.0	0.0	0	0	0	0	0	0	0	0	0	0	0
01/13/18	@	NE		р		2	2	0	0.0	0.0	0	0	0	0	0	0	1	0	0	0	0
Playoff Totals:			2	1	0	5	4	1	0.0	0.0	0	0	0	0	0	0	1	0	0	0	0

KEVIN BYAR	D (S)						TAC	CKLES					INTERC	EPTIC	NS		FUI	MBLES	3	
Date		Орр	GP	1	GS	Tot	Solo	Asst	Sk	Yds	QBP	TFL	No	Yds	Lg	TD	PD	FF	FR	Yds	SpT
09/10/17		Oak		S		9	7	2	0.0	0.0	1	0	0	0	0	0	0	0	0	0	0
09/17/17	@	Jax		S		9	8	1	0.0	0.0	0	0	0	0	0	0	1	0	0	0	0
09/24/17		Sea		S		1	0	1	0.0	0.0	1	0	0	0	0	0	1	0	0	0	0
10/01/17	@	Hou		S		10	5	5	0.0	0.0	0	0	1	7	7	0	2	0	0	0	0
10/08/17	@	Mia		S		4	3	1	0.0	0.0	0	2	0	0	0	0	0	0	1	6	0
10/16/17		Ind		S		3	3	0	0.0	0.0	0	0	0	0	0	0	0	0	0	0	0
10/22/17	@	Cle		S		2	2	0	0.0	0.0	0	1	3	60	28	0	3	0	0	0	0
11/05/17		Bal		S		6	4	2	0.0	0.0	0	0	2	33	33	0	3	0	0	0	0
11/12/17		Cin		S		5	3	2	0.0	0.0	0	1	0	0	0	0	2	0	0	0	0
11/16/17	@	Pit		S		1	1	0	0.0	0.0	0	0	0	0	0	0	3	0	0	0	0
11/26/17	@	Ind		S		4	3	1	0.0	0.0	0	0	0	0	0	0	0	0	1	0	0
12/03/17		Hou		S		8	6	2	0.0	0.0	0	0	0	0	0	0	1	0	0	0	0
12/10/17	@	Ari		S		6	4	2	0.0	0.0	0	0	0	0	0	0	0	0	0	0	0
12/17/17	@	SF		S		5	4	1	0.0	0.0	0	0	0	0	0	0	0	0	0	0	0
12/24/17		LAR		S		6	4	2	0.0	0.0	1	0	0	0	0	0	0	0	0	0	0
12/31/17		Jax		S		8	7	1	0.0	0.0	0	0	2	30	29	0	2	0	0	0	0
2017 Totals:			16	1	16	87	64	23	0.0	0.0	3	4	8	130	33	0	18	0	2	6	0
01/06/18	@	KC		S		6	5	1	0.0	0.0	0	0	0	0	0	0	0	0	0	0	0
01/13/18	@	NE		S		10	9	1	0.0	0.0	0	0	0	0	0	0	0	0	0	0	0
Playoff Totals:			2	1	2	16	14	2	0.0	0.0	0	0	0	0	0	0	0	0	0	0	0

JOSH CARR	AWA	Y (OLB)						TAC	KLES					INTERC	EPTIC	NS		FUI	MBLES	·	1
Date		Opp	GP	1	GS	Tot	Solo	Asst	Sk	Yds	QBP	TFL	No	Yds	Lg	TD	PD	FF	FR	Yds	SpT
09/10/17		Oak		IΑ		0	0	0	0.0	0.0	0	0	0	0	0	0	0	0	0	0	0
09/17/17	@	Jax		IA		0	0	0	0.0	0.0	0	0	0	0	0	0	0	0	0	0	0
09/24/17		Sea		IA		0	0	0	0.0	0.0	0	0	0	0	0	0	0	0	0	0	0
10/01/17	@	Hou		IA		0	0	0	0.0	0.0	0	0	0	0	0	0	0	0	0	0	0
10/08/17	@	Mia						Prac	tice Sc	luad											
10/16/17		Ind						Prac	tice Sc	luad											
10/22/17	@	Cle						Prac	tice Sc	luad											
11/05/17		Bal						Prac	tice Sc	luad											
11/12/17		Cin						Prac	tice Sc	luad											
11/16/17	@	Pit						Prac	tice Sc	luad											
11/26/17	@	Ind						Prac	tice Sc	luad											
12/03/17		Hou						Prac	tice Sc	luad											
12/10/17	@	Ari		р		0	0	0	0.0	0.0	0	0	0	0	0	0	0	0	0	0	0
12/17/17	@	SF		IA		0	0	0	0.0	0.0	0	0	0	0	0	0	0	0	0	0	0
12/24/17		LAR		IA		0	0	0	0.0	0.0	0	0	0	0	0	0	0	0	0	0	0
12/31/17		Jax		ΙA		0	0	0	0.0	0.0	0	0	0	0	0	0	0	0	0	0	0
2017 Totals:			1	1	0	0	0	0	0.0	0.0	0	0	0	0	0	0	0	0	0	0	0
01/06/18	@	KC		IA		0	0	0	0.0	0.0	0	0	0	0	0	0	0	0	0	0	0
01/13/18	@	NE		IΑ		0	0	0	0.0	0.0	0	0	0	0	0	0	0	0	0	0	0
Playoff Totals:			0	1	0	0	0	0	0.0	0.0	0	0	0	0	0	0	0	0	0	0	0

2017 TITANS GAME-BY-GAME INDIVIDUAL DEFENSIVE STATISTICS

JURRELL CA	SEY	(DT)						TAC	KLES					INTERC	EPTIC	NS		FUI	MBLES		
Date		Орр	GP	1	GS	Tot	Solo	Asst	Sk	Yds	QBP	TFL	No	Yds	Lg	TD	PD	FF	FR	Yds	SpT
09/10/17		Oak		S		2	2	0	0.0	0.0	0	0	0	0	0	0	0	0	0	0	0
09/17/17	@	Jax		S		2	1	1	0.0	0.0	2	0	0	0	0	0	0	0	0	0	0
09/24/17		Sea		S		5	5	0	0.0	0.0	3	0	0	0	0	0	0	0	0	0	0
10/01/17	@	Hou		S		7	6	1	1.0	3.0	2	0	0	0	0	0	0	0	0	0	0
10/08/17	@	Mia		S		5	4	1	1.0	14.0	2	0	0	0	0	0	0	0	0	0	0
10/16/17		Ind		S		4	3	1	0.0	0.0	0	0	0	0	0	0	0	0	0	0	0
10/22/17	@	Cle		S		5	4	1	0.0	0.0	3	0	0	0	0	0	0	0	0	0	0
11/05/17		Bal		S		5	4	1	1.0	5.0	2	1	0	0	0	0	0	0	0	0	0
11/12/17		Cin		S		1	1	0	0.0	0.0	1	0	0	0	0	0	0	0	0	0	0
11/16/17	@	Pit		S		3	3	0	0.0	0.0	2	2	0	0	0	0	0	0	0	0	0
11/26/17	@	Ind		S		4	3	1	0.0	0.0	4	0	0	0	0	0	0	0	0	0	0
12/03/17		Hou		S		6	2	4	0.0	0.0	5	0	0	0	0	0	0	0	0	0	0
12/10/17	@	Ari		S		5	5	0	2.0	15.0	2	0	0	0	0	0	0	0	0	0	0
12/17/17	@	SF		S		6	6	0	0.0	0.0	0	3	0	0	0	0	1	0	0	0	0
12/24/17		LAR		S		7	7	0	0.0	0.0	3	1	0	0	0	0	0	1	0	0	0
12/31/17		Jax		S		5	4	1	1.0	2.0	4	0	0	0	0	0	0	0	0	0	0
2017 Totals:			16	/	16	72	60	12	6.0	39.0	35	7	0	0	0	0	1	1	0	0	0
01/06/18	@	KC		S		8	4	4	0.0	0.0	4	0	0	0	0	0	1	0	0	0	0
01/13/18	@	NE		S		6	5	1	0.0	0.0	5	0	0	0	0	0	0	0	0	0	0
Playoff Totals:			2	/	2	14	9	5	0.0	0.0	9	0	0	0	0	0	1	0	0	0	0

JOHNATHAN CYPRIEN (S)						TACKLES								INTERC	CEPTIC	NS	FUI				
Date		Opp	GP	/	GS	Tot	Solo	Asst	Sk	Yds	QBP	TFL	No	Yds	Lg	TD	PD	FF	FR	Yds	SpT
09/10/17		Oak		S		8	7	1	0.0	0.0	0	0	0	0	0	0	0	0	0	0	0
09/17/17	@	Jax		IA		0	0	0	0.0	0.0	0	0	0	0	0	0	0	0	0	0	0
09/24/17		Sea		IA		0	0	0	0.0	0.0	0	0	0	0	0	0	0	0	0	0	0
10/01/17	@	Hou		IA		0	0	0	0.0	0.0	0	0	0	0	0	0	0	0	0	0	0
10/08/17	@	Mia		IA		0	0	0	0.0	0.0	0	0	0	0	0	0	0	0	0	0	0
10/16/17		Ind		IA		0	0	0	0.0	0.0	0	0	0	0	0	0	0	0	0	0	0
10/22/17	@	Cle		IA		0	0	0	0.0	0.0	0	0	0	0	0	0	0	0	0	0	0
11/05/17		Bal		S		2	1	1	0.0	0.0	1	0	0	0	0	0	0	0	0	0	0
11/12/17		Cin		S		4	4	0	0.0	0.0	0	0	0	0	0	0	0	0	0	0	0
11/16/17	@	Pit		S		9	5	4	0.0	0.0	0	0	0	0	0	0	0	0	0	0	0
11/26/17	@	Ind		S		5	4	1	0.0	0.0	1	0	0	0	0	0	0	0	0	0	0
12/03/17		Hou		S		8	7	1	0.0	0.0	0	0	0	0	0	0	1	0	0	0	0
12/10/17	@	Ari		S		10	8	2	1.0	8.0	0	0	0	0	0	0	0	0	0	0	0
12/17/17	@	SF		S		5	3	2	0.0	0.0	0	0	0	0	0	0	0	0	0	0	0
12/24/17		LAR		S		6	3	3	0.0	0.0	0	1	0	0	0	0	0	0	0	0	0
12/31/17		Jax		S		8	4	4	0.0	0.0	0	0	0	0	0	0	0	0	0	0	0
2017 Totals:			10	1	10	65	46	19	1.0	8.0	2	1	0	0	0	0	1	0	0	0	0
01/06/18	@	KC		S		5	4	1	0.0	0.0	0	0	0	0	0	0	2	0	0	0	0
01/13/18	@	NE		S		5	4	1	0.0	0.0	0	1	0	0	0	0	2	0	0	0	0
Playoff Totals:			2	1	2	10	8	2	0.0	0.0	0	1	0	0	0	0	4	0	0	0	0

KEVIN DODD (OLB)						TACKLES								INTERC	EPTIC	NS	FUI				
Date		Opp	GP	1	GS	Tot	Solo	Asst	Sk	Yds	QBP	TFL	No	Yds	Lg	TD	PD	FF	FR	Yds	SpT
09/10/17		Oak		IΑ		0	0	0	0.0	0.0	0	0	0	0	0	0	0	0	0	0	0
09/17/17	@	Jax		IA		0	0	0	0.0	0.0	0	0	0	0	0	0	0	0	0	0	0
09/24/17		Sea		р		1	1	0	0.0	0.0	0	0	0	0	0	0	0	0	0	0	0
10/01/17	@	Hou		IA		0	0	0	0.0	0.0	0	0	0	0	0	0	0	0	0	0	0
10/08/17	@	Mia		IA		0	0	0	0.0	0.0	0	0	0	0	0	0	0	0	0	0	0
10/16/17		Ind		IA		0	0	0	0.0	0.0	0	0	0	0	0	0	0	0	0	0	0
10/22/17	@	Cle		IA		0	0	0	0.0	0.0	0	0	0	0	0	0	0	0	0	0	0
11/05/17		Bal		р		0	0	0	0.0	0.0	0	0	0	0	0	0	0	0	0	0	0
11/12/17		Cin		р		0	0	0	0.0	0.0	0	0	0	0	0	0	0	0	0	0	0
11/16/17	@	Pit		IA		0	0	0	0.0	0.0	0	0	0	0	0	0	0	0	0	0	0
11/26/17	@	Ind		р		1	1	0	0.0	0.0	1	0	0	0	0	0	0	0	0	0	0
12/03/17		Hou		р		1	1	0	0.0	0.0	0	0	0	0	0	0	0	0	0	0	0
12/10/17	@	Ari		р		3	1	2	0.0	0.0	0	0	0	0	0	0	0	0	0	0	0
12/17/17	@	SF		р		4	3	1	0.0	0.0	0	1	0	0	0	0	0	0	0	0	0
12/24/17		LAR		р		1	0	1	0.0	0.0	1	0	0	0	0	0	0	0	0	0	0
12/31/17		Jax		р		0	0	0	0.0	0.0	0	0	0	0	0	0	0	0	0	0	0
2017 Totals:			9	/	0	11	7	4	0.0	0.0	2	1	0	0	0	0	0	0	0	0	0
01/06/18	@	KC		р		0	0	0	0.0	0.0	0	0	0	0	0	0	0	0	0	0	0
01/13/18	@	NE		р		0	0	0	0.0	0.0	0	0	0	0	0	0	0	0	0	0	0
Playoff Totals:			2	1	0	0	0	0	0.0	0.0	0	0	0	0	0	0	0	0	0	0	0

ADOREE' JA	OREE' JACKSON (CB)							TAC	KLES					INTERC	EPTIC	NS		FUI	MBLES		
Date		Орр	GP	1	GS	Tot	Solo	Asst	Sk	Yds	QBP	TFL	No	Yds	Lg	TD	PD	FF	FR	Yds	SpT
09/10/17		Oak		S		5	5	0	0.0	0.0	0	0	0	0	0	0	2	0	0	0	0
09/17/17	@	Jax		S		6	5	1	0.0	0.0	0	1	0	0	0	0	1	0	0	0	0
09/24/17		Sea		S		5	5	0	0.0	0.0	0	0	0	0	0	0	2	0	0	0	0
10/01/17	@	Hou		S		3	3	0	0.0	0.0	0	0	0	0	0	0	1	0	0	0	0
10/08/17	@	Mia		S		2	1	1	0.0	0.0	0	0	0	0	0	0	1	1	0	0	0
10/16/17		Ind		S		2	2	0	0.0	0.0	0	0	0	0	0	0	1	0	0	0	0
10/22/17	@	Cle		S		5	4	1	0.0	0.0	0	0	0	0	0	0	0	0	0	0	0
11/05/17		Bal		S		5	5	0	0.0	0.0	0	1	0	0	0	0	4	0	0	0	0
11/12/17		Cin		S		5	3	2	0.0	0.0	0	2	0	0	0	0	2	0	0	0	0
11/16/17	@	Pit		S		9	8	1	0.0	0.0	0	0	0	0	0	0	2	1	0	0	0
11/26/17	@	Ind		S		1	1	0	0.0	0.0	0	0	0	0	0	0	0	0	0	0	0
12/03/17		Hou		S		4	3	1	0.0	0.0	0	0	0	0	0	0	1	0	0	0	0
12/10/17	@	Ari		S		4	3	1	0.0	0.0	0	0	0	0	0	0	0	0	0	0	0
12/17/17	@	SF		S		6	6	0	0.0	0.0	1	0	0	0	0	0	3	0	0	0	0
12/24/17		LAR		S		1	0	1	0.0	0.0	0	0	0	0	0	0	1	0	0	0	0
12/31/17		Jax		S		4	4	0	0.0	0.0	0	0	0	0	0	0	2	1	0	0	0
2017 Totals:			16	1	16	67	58	9	0.0	0.0	1	4	0	0	0	0	23	3	0	0	0
01/06/18	@	KC		S		4	4	0	0.0	0.0	0	0	0	0	0	0	1	0	0	0	0
01/13/18	@	NE		S		3	2	1	0.0	0.0	0	0	0	0	0	0	2	0	0	0	0
Playoff Totals:			2	1	2	7	6	1	0.0	0.0	0	0	0	0	0	0	3	0	0	0	0

AUSTIN JOH	NSO	N (DL)						TAC	KLES					INTERC	EPTIC	NS		FUI	MBLES	3	
Date		Орр	GP	1	GS	Tot	Solo	Asst	Sk	Yds	QBP	TFL	No	Yds	Lg	TD	PD	FF	FR	Yds	SpT
09/10/17		Oak		р		2	1	1	0.0	0.0	0	0	0	0	0	0	0	0	0	0	0
09/17/17	@	Jax		р		2	0	2	0.0	0.0	0	0	0	0	0	0	0	0	0	0	0
09/24/17		Sea		р		1	1	0	0.0	0.0	0	0	0	0	0	0	0	0	0	0	0
10/01/17	@	Hou		р		4	2	2	0.0	0.0	0	0	0	0	0	0	0	0	0	0	0
10/08/17	@	Mia		р		0	0	0	0.0	0.0	0	0	0	0	0	0	0	0	0	0	0
10/16/17		Ind		р		2	1	1	0.0	0.0	0	0	0	0	0	0	0	0	0	0	0
10/22/17	@	Cle		р		0	0	0	0.0	0.0	0	0	0	0	0	0	0	0	0	0	0
11/05/17		Bal		р		2	2	0	0.0	0.0	0	0	0	0	0	0	0	0	0	0	0
11/12/17		Cin		р		1	1	0	0.0	0.0	0	0	0	0	0	0	0	0	0	0	0
11/16/17	@	Pit		р		1	0	1	0.0	0.0	0	0	0	0	0	0	0	0	0	0	0
11/26/17	@	Ind		р		2	2	0	0.0	0.0	0	1	0	0	0	0	0	0	0	0	0
12/03/17		Hou		р		5	5	0	1.0	0.0	0	0	0	0	0	0	0	0	0	0	0
12/10/17	@	Ari		S		3	1	2	0.0	0.0	0	0	0	0	0	0	0	0	0	0	0
12/17/17	@	SF		S		3	1	2	0.0	0.0	0	0	0	0	0	0	1	0	0	0	0
12/24/17		LAR		р		2	2	0	0.0	0.0	0	1	0	0	0	0	0	0	0	0	0
12/31/17		Jax		S		2	1	1	0.0	0.0	0	0	0	0	0	0	1	0	0	0	0
2017 Totals:			16	1	3	32	20	12	1.0	0.0	0	2	0	0	0	0	2	0	0	0	0
01/06/18	@	KC		S		3	2	1	0.0	0.0	0	0	0	0	0	0	0	0	0	0	0
01/13/18	@	NE		р		3	2	1	0.0	0.0	1	0	0	0	0	0	0	0	0	0	0
Playoff Totals:			2	1	1	6	4	2	0.0	0.0	1	0	0	0	0	0	0	0	0	0	0

DaQUAN JOI	NES	(DL)						TAC	KLES					INTERC	EPTIC	NS		FUI	VIBLES		
Date		Орр	GP	1	GS	Tot	Solo	Asst	Sk	Yds	QBP	TFL	No	Yds	Lg	TD	PD	FF	FR	Yds	SpT
09/10/17		Oak		S		4	1	3	0.0	0.0	0	0	0	0	0	0	0	0	0	0	0
09/17/17	@	Jax		S		1	1	0	0.0	0.0	0	0	0	0	0	0	0	0	0	0	0
09/24/17		Sea		S		1	0	1	0.0	0.0	0	0	0	0	0	0	0	0	0	0	0
10/01/17	@	Hou		S		2	1	1	0.0	0.0	1	0	0	0	0	0	0	0	0	0	0
10/08/17	@	Mia		S		6	6	0	0.0	0.0	0	0	0	0	0	0	0	0	0	0	0
10/16/17		Ind		S		3	1	2	0.0	0.0	0	0	0	0	0	0	0	0	0	0	0
10/22/17	@	Cle		S		6	5	1	0.0	0.0	2	0	0	0	0	0	0	0	0	0	0
11/05/17		Bal		S		3	2	1	0.0	0.0	0	0	0	0	0	0	0	0	0	0	0
11/12/17		Cin		S		0	0	0	0.0	0.0	0	0	0	0	0	0	0	0	0	0	0
11/16/17	@	Pit		S		2	1	1	0.0	0.0	2	0	0	0	0	0	0	0	0	0	0
11/26/17	@	Ind		S		5	4	1	2.0	9.0	3	1	0	0	0	0	0	0	0	0	0
12/03/17		Hou		S		3	2	1	1.5	11.0	1	0	0	0	0	0	0	0	0	0	0
12/10/17	@	Ari						Injure	ed Res	serve											
12/17/17	@	SF						Injure	ed Res	serve											
12/24/17		LAR						Injure	ed Res	serve											
12/31/17		Jax						Injure	ed Res	serve											
2017 Totals:			12	1	12	36	24	12	3.5	20.0	9	1	0	0	0	0	0	0	0	0	0
01/06/18	@	KC						Injure	ed Res	serve											
01/13/18	@	NE						Injure	ed Res	serve											
Playoff Totals:			0	1	0	0	0	0	0.0	0.0	0	0	0	0	0	0	0	0	0	0	0

DAVID KING	(DE)							TAC	KLES					INTERC	EPTIC	NS		FU	MBLES	3	1
Date	` ′	Орр	GP	1	GS	Tot	Solo	Asst	Sk	Yds	QBP	TFL	No	Yds	Lg	TD	PD	FF	FR	Yds	SpT
09/10/17		Oak		IA		0	0	0	0.0	0.0	0	0	0	0	0	0	0	0	0	0	0
09/17/17	@	Jax		р		1	1	0	0.0	0.0	0	0	0	0	0	0	0	0	0	0	0
09/24/17		Sea		р		1	1	0	0.0	0.0	0	0	0	0	0	0	0	0	0	0	0
10/01/17	@	Hou		IA		0	0	0	0.0	0.0	0	0	0	0	0	0	0	0	0	0	0
10/08/17	@	Mia		р		0	0	0	0.0	0.0	0	0	0	0	0	0	0	0	0	0	0
10/16/17		Ind		р		0	0	0	0.0	0.0	0	0	0	0	0	0	0	0	0	0	0
10/22/17	@	Cle		IA		0	0	0	0.0	0.0	0	0	0	0	0	0	0	0	0	0	0
11/05/17		Bal		IA		0	0	0	0.0	0.0	0	0	0	0	0	0	0	0	0	0	0
11/12/17		Cin		IA		0	0	0	0.0	0.0	0	0	0	0	0	0	0	0	0	0	0
11/16/17	@	Pit		IA		0	0	0	0.0	0.0	0	0	0	0	0	0	0	0	0	0	0
11/26/17	@	Ind		IA		0	0	0	0.0	0.0	0	0	0	0	0	0	0	0	0	0	0
12/03/17		Hou		IA		0	0	0	0.0	0.0	0	0	0	0	0	0	0	0	0	0	0
12/10/17	@	Ari		р		1	1	0	1.0	1.0	0	0	0	0	0	0	0	0	0	0	0
12/17/17	@	SF		р		0	0	0	0.0	0.0	0	0	0	0	0	0	0	0	0	0	0
12/24/17		LAR		IA		0	0	0	0.0	0.0	0	0	0	0	0	0	0	0	0	0	0
12/31/17		Jax		р		1	0	1	0.0	0.0	0	0	0	0	0	0	0	0	0	0	0
2017 Totals:			7	1	0	4	3	1	1.0	1.0	0	0	0	0	0	0	0	0	0	0	0
01/06/18	@	KC		р		2	2	0	0.0	0.0	0	0	0	0	0	0	0	0	0	0	0
01/13/18	@	NE		IA		0	0	0	0.0	0.0	0	0	0	0	0	0	0	0	0	0	0
Playoff Totals:			1	1	0	2	2	0	0.0	0.0	0	0	0	0	0	0	0	0	0	0	0

KARL KLUG	(DL)							TAC	KLES					INTERC	EPTIC	NS		FUI	/IBLES		
Date		Opp	GP	1	GS	Tot	Solo	Asst	Sk	Yds	QBP	TFL	No	Yds	Lg	TD	PD	FF	FR	Yds	SpT
09/10/17		Oak		р		3	1	2	0.0	0.0	0	0	0	0	0	0	0	0	0	0	0
09/17/17	@	Jax		р		1	1	0	0.0	0.0	0	0	0	0	0	0	0	0	0	0	0
09/24/17		Sea		IA		0	0	0	0.0	0.0	0	0	0	0	0	0	0	0	0	0	0
10/01/17	@	Hou		р		4	2	2	0.0	0.0	1	0	0	0	0	0	0	0	0	0	0
10/08/17	@	Mia		р		0	0	0	0.0	0.0	0	0	0	0	0	0	0	0	0	0	0
10/16/17		Ind		р		3	2	1	0.0	0.0	0	0	0	0	0	0	0	0	0	0	0
10/22/17	@	Cle		р		3	2	1	0.0	0.0	0	0	0	0	0	0	0	0	0	0	0
11/05/17		Bal		р		2	1	1	0.5	2.0	1	0	0	0	0	0	0	0	0	0	0
11/12/17		Cin		р		0	0	0	0.0	0.0	0	0	0	0	0	0	0	0	0	0	0
11/16/17	@	Pit		р		1	1	0	1.0	6.0	0	0	0	0	0	0	0	0	0	0	0
11/26/17	@	Ind		р		1	1	0	0.0	0.0	0	0	0	0	0	0	0	0	0	0	0
12/03/17		Hou		р		2	0	2	0.0	0.0	2	0	0	0	0	0	0	0	0	0	0
12/10/17	@	Ari		р		3	3	0	0.0	0.0	1	1	0	0	0	0	0	0	0	0	0
12/17/17	@	SF		р		1	0	1	0.0	0.0	0	0	0	0	0	0	0	0	0	0	0
12/24/17		LAR		р		0	0	0	0.0	0.0	0	0	0	0	0	0	0	0	0	0	0
12/31/17		Jax		р		2	1	1	0.0	0.0	1	0	0	0	0	0	0	0	0	0	0
2017 Totals:			15	/	0	26	15	11	1.5	8.0	6	1	0	0	0	0	0	0	0	0	0
01/06/18	@	KC		р		0	0	0	0.0	0.0	1	0	0	0	0	0	0	0	0	0	0
01/13/18	@	NE		р		0	0	0	0.0	0.0	2	0	0	0	0	0	0	0	0	0	0
Playoff Totals:			2	/	0	0	0	0	0.0	0.0	3	0	0	0	0	0	0	0	0	0	0

BRICE McCA	RICE McCAIN (CB)							TAC	KLES					INTERC	EPTIC	NS		FU	MBLES		
Date		Opp	GP	1	GS	Tot	Solo	Asst	Sk	Yds	QBP	TFL	No	Yds	Lg	TD	PD	FF	FR	Yds	SpT
09/10/17		Oak		р		2	2	0	0.0	0.0	0	0	0	0	0	0	0	0	0	0	0
09/17/17	@	Jax		р		1	1	0	0.0	0.0	0	0	0	0	0	0	0	0	0	0	0
09/24/17		Sea		р		0	0	0	0.0	0.0	0	0	0	0	0	0	1	0	0	0	0
10/01/17	@	Hou		р		1	1	0	0.0	0.0	0	0	0	0	0	0	0	0	0	0	1
10/08/17	@	Mia		р		0	0	0	0.0	0.0	0	0	0	0	0	0	0	0	0	0	0
10/16/17		Ind		р		1	0	1	0.0	0.0	0	0	0	0	0	0	0	0	0	0	1
10/22/17	@	Cle		р		0	0	0	0.0	0.0	0	0	0	0	0	0	0	0	0	0	0
11/05/17		Bal		р		0	0	0	0.0	0.0	0	0	0	0	0	0	0	0	0	0	1
11/12/17		Cin		р		0	0	0	0.0	0.0	0	0	0	0	0	0	1	0	0	0	0
11/16/17	@	Pit		р		1	1	0	0.0	0.0	0	0	0	0	0	0	0	0	0	0	0
11/26/17	@	Ind		р		0	0	0	0.0	0.0	0	0	0	0	0	0	0	0	0	0	0
12/03/17		Hou		р		3	1	2	0.0	0.0	0	0	0	0	0	0	0	0	0	0	0
12/10/17	@	Ari		р		1	0	1	0.0	0.0	0	0	0	0	0	0	1	0	0	0	0
12/17/17	@	SF		р		1	1	0	0.0	0.0	0	0	0	0	0	0	0	0	0	0	0
12/24/17		LAR		S		0	0	0	0.0	0.0	0	0	0	0	0	0	0	0	0	0	0
12/31/17		Jax		р		0	0	0	0.0	0.0	0	0	0	0	0	0	0	0	0	0	0
2017 Totals:			16	1	1	11	7	4	0.0	0.0	0	0	0	0	0	0	3	0	0	0	3
01/06/18	@	KC		р		0	0	0	0.0	0.0	0	0	0	0	0	0	0	0	0	0	0
01/13/18	@	NE		р		0	0	0	0.0	0.0	0	0	0	0	0	0	0	0	0	0	0
Playoff Totals:			2	1	0	0	0	0	0.0	0.0	0	0	0	0	0	0	0	0	0	0	0

DERRICK MO	RG	AN (OLB))					TAC	KLES					INTERC	EPTIC	NS		FUI	MBLES	3	
Date		Орр	GP	1	GS	Tot	Solo	Asst	Sk	Yds	QBP	TFL	No	Yds	Lg	TD	PD	FF	FR	Yds	SpT
09/10/17		Oak		S		4	3	1	1.0	7.0	5	2	0	0	0	0	0	0	0	0	0
09/17/17	@	Jax		S		4	3	1	1.0	5.0	4	1	0	0	0	0	1	0	0	0	0
09/24/17		Sea		S		3	1	2	0.0	0.0	7	0	0	0	0	0	0	0	0	0	0
10/01/17	@	Hou		S		2	2	0	1.0	8.0	5	1	0	0	0	0	0	0	0	0	0
10/08/17	@	Mia		S		2	1	1	0.0	0.0	3	0	0	0	0	0	0	0	0	0	0
10/16/17		Ind		S		2	1	1	0.0	0.0	1	0	0	0	0	0	0	0	0	0	0
10/22/17	@	Cle		S		3	2	1	1.5	11.0	5	1	0	0	0	0	0	0	0	0	0
11/05/17		Bal		S		3	2	1	0.5	2.0	3	0	0	0	0	0	0	0	0	0	0
11/12/17		Cin		S		0	0	0	0.0	0.0	0	0	0	0	0	0	0	0	2	0	0
11/16/17	@	Pit		S		4	3	1	1.0	6.0	4	1	0	0	0	0	0	0	0	0	0
11/26/17	@	Ind		S		5	2	3	1.0	5.5	8	1	0	0	0	0	0	0	0	0	0
12/03/17		Hou		S		4	2	2	0.5	9.5	6	0	0	0	0	0	0	0	0	0	0
12/10/17	@	Ari		IA		0	0	0	0.0	0.0	0	0	0	0	0	0	0	0	0	0	0
12/17/17	@	SF		IA		0	0	0	0.0	0.0	0	0	0	0	0	0	0	0	0	0	0
12/24/17		LAR		S		1	0	1	0.0	0.0	5	0	0	0	0	0	1	0	0	0	0
12/31/17		Jax		S		3	1	2	0.0	0.0	3	0	0	0	0	0	0	0	0	0	0
2017 Totals:			14	1	14	40	23	17	7.5	54.0	59	7	0	0	0	0	2	0	2	0	0
01/06/18	@	KC		S		7	5	2	1.0	0.0	4	1	0	0	0	0	0	0	0	0	0
01/13/18	@	NE		S		1	1	0	0.0	0.0	2	0	0	0	0	0	0	0	0	0	0
Playoff Totals:			2	1	2	8	6	2	1.0	0.0	6	1	0	0	0	0	0	0	0	0	0

BRIAN ORAK	(PO	(OLB)						TAC	KLES					INTERC	EPTIC	NS		FUI	MBLES	3	
Date		Орр	GP	1	GS	Tot	Solo	Asst	Sk	Yds	QBP	TFL	No	Yds	Lg	TD	PD	FF	FR	Yds	SpT
09/10/17		Oak		S		5	1	4	0.0	0.0	1	0	0	0	0	0	1	1	0	0	0
09/17/17	@	Jax		S		5	4	1	1.0	7.0	4	1	0	0	0	0	0	1	0	0	0
09/24/17		Sea		S		2	2	0	0.0	0.0	10	1	0	0	0	0	1	0	0	0	0
10/01/17	@	Hou		S		5	4	1	0.0	0.0	4	0	0	0	0	0	0	0	0	0	0
10/08/17	@	Mia		S		3	3	0	0.0	0.0	4	1	0	0	0	0	0	0	0	0	0
10/16/17		Ind		S		2	1	1	0.0	0.0	1	0	0	0	0	0	0	0	0	0	0
10/22/17	@	Cle		S		6	3	3	0.5	6.0	7	1	0	0	0	0	0	0	0	0	0
11/05/17		Bal		S		5	2	3	0.0	0.0	2	1	0	0	0	0	0	0	0	0	0
11/12/17		Cin		S		2	2	0	1.0	10.0	6	1	0	0	0	0	0	1	0	0	0
11/16/17	@	Pit		S		3	3	0	0.0	0.0	5	1	0	0	0	0	0	0	0	0	0
11/26/17	@	Ind		S		5	2	3	1.5	13.0	4	0	0	0	0	0	0	0	0	0	0
12/03/17		Hou		S		5	2	3	1.0	13.5	8	0	0	0	0	0	0	0	0	0	0
12/10/17	@	Ari		S		2	2	0	1.0	9.0	3	1	0	0	0	0	0	0	0	0	0
12/17/17	@	SF		S		1	0	1	0.0	0.0	2	0	0	0	0	0	0	0	0	0	0
12/24/17		LAR		S		6	5	1	0.0	0.0	2	1	0	0	0	0	0	0	0	0	0
12/31/17		Jax		S		3	3	0	1.0	10.0	10	1	0	0	0	0	0	0	0	0	0
2017 Totals:			16	1	16	60	39	21	7.0	68.5	73	10	0	0	0	0	2	3	0	0	0
01/06/18	@	KC		S		3	2	1	1.5	4.0	3	1	0	0	0	0	0	0	0	0	0
01/13/18	@	NE		S		2	1	1	0.0	0.0	3	0	0	0	0	0	0	0	0	0	0
Playoff Totals:			2	1	2	5	3	2	1.5	4.0	6	1	0	0	0	0	0	0	0	0	0

NATE PALME	R (L	.B)						TAC	KLES					INTERC	EPTIC	NS		FUI	MBLES	3	
Date		Орр	GP	1	GS	Tot	Solo	Asst	Sk	Yds	QBP	TFL	No	Yds	Lg	TD	PD	FF	FR	Yds	SpT
09/10/17		Oak		IΑ		0	0	0	0.0	0.0	0	0	0	0	0	0	0	0	0	0	0
09/17/17	@	Jax		IA		0	0	0	0.0	0.0	0	0	0	0	0	0	0	0	0	0	0
09/24/17		Sea		IA		0	0	0	0.0	0.0	0	0	0	0	0	0	0	0	0	0	0
10/01/17	@	Hou		р		2	1	1	0.0	0.0	0	0	0	0	0	0	0	0	0	0	0
10/08/17	@	Mia		р		0	0	0	0.0	0.0	0	0	0	0	0	0	0	0	0	0	1
10/16/17		Ind		р		0	0	0	0.0	0.0	0	0	0	0	0	0	0	0	0	0	1
10/22/17	@	Cle		р		1	0	1	0.0	0.0	0	0	0	0	0	0	0	0	0	0	1
11/05/17		Bal		IA		0	0	0	0.0	0.0	0	0	0	0	0	0	0	0	0	0	0
11/12/17		Cin		IA		0	0	0	0.0	0.0	0	0	0	0	0	0	0	0	0	0	0
11/16/17	@	Pit		р		0	0	0	0.0	0.0	0	0	0	0	0	0	0	0	0	0	0
11/26/17	@	Ind		р		0	0	0	0.0	0.0	0	0	0	0	0	0	0	0	0	0	0
12/03/17		Hou		р		0	0	0	0.0	0.0	0	0	0	0	0	0	0	0	0	0	0
12/10/17	@	Ari		р		0	0	0	0.0	0.0	0	0	0	0	0	0	0	0	0	0	4
12/17/17	@	SF		р		0	0	0	0.0	0.0	0	0	0	0	0	0	0	0	0	0	0
12/24/17		LAR		р		0	0	0	0.0	0.0	0	0	0	0	0	0	0	0	0	0	3
12/31/17		Jax		IA		0	0	0	0.0	0.0	0	0	0	0	0	0	0	0	0	0	0
2017 Totals:			10	1	0	3	1	2	0.0	0.0	0	0	0	0	0	0	0	0	0	0	10
01/06/18	@	KC		IA		0	0	0	0.0	0.0	0	0	0	0	0	0	0	0	0	0	0
01/13/18	@	NE		р		0	0	0	0.0	0.0	0	0	0	0	0	0	0	0	0	0	0
Playoff Totals:			1	1	0	0	0	0	0.0	0.0	0	0	0	0	0	0	0	0	0	0	0

KALAN REE	O (CI	3)						TAC	KLES					INTERC	EPTIC	NS		FUI	MBLES		
Date		Орр	GP	1	GS	Tot	Solo	Asst	Sk	Yds	QBP	TFL	No	Yds	Lg	TD	PD	FF	FR	Yds	SpT
09/10/17		Oak		р		0	0	0	0.0	0.0	0	0	0	0	0	0	0	0	0	0	0
09/17/17	@	Jax		IA		0	0	0	0.0	0.0	0	0	0	0	0	0	0	0	0	0	0
09/24/17		Sea		IA		0	0	0	0.0	0.0	0	0	0	0	0	0	0	0	0	0	0
10/01/17	@	Hou		IA		0	0	0	0.0	0.0	0	0	0	0	0	0	0	0	0	0	0
10/08/17	@	Mia		IA		0	0	0	0.0	0.0	0	0	0	0	0	0	0	0	0	0	0
10/16/17		Ind		IA		0	0	0	0.0	0.0	0	0	0	0	0	0	0	0	0	0	0
10/22/17	@	Cle		IA		0	0	0	0.0	0.0	0	0	0	0	0	0	0	0	0	0	0
11/05/17		Bal		IA		0	0	0	0.0	0.0	0	0	0	0	0	0	0	0	0	0	0
11/12/17		Cin		IA		0	0	0	0.0	0.0	0	0	0	0	0	0	0	0	0	0	0
11/16/17	@	Pit		IA		0	0	0	0.0	0.0	0	0	0	0	0	0	0	0	0	0	0
11/26/17	@	Ind		IA		0	0	0	0.0	0.0	0	0	0	0	0	0	0	0	0	0	0
12/03/17		Hou		IA		0	0	0	0.0	0.0	0	0	0	0	0	0	0	0	0	0	0
12/10/17	@	Ari		IA		0	0	0	0.0	0.0	0	0	0	0	0	0	0	0	0	0	0
12/17/17	@	SF		IA		0	0	0	0.0	0.0	0	0	0	0	0	0	0	0	0	0	0
12/24/17		LAR		р		0	0	0	0.0	0.0	0	0	0	0	0	0	0	0	0	0	0
12/31/17		Jax		р		0	0	0	0.0	0.0	0	0	0	0	0	0	1	0	0	0	0
2017 Totals:			3	/	0	0	0	0	0.0	0.0	0	0	0	0	0	0	1	0	0	0	0
01/06/18	@	KC		р		0	0	0	0.0	0.0	0	0	0	0	0	0	0	0	0	0	0
01/13/18	@	NE		р		0	0	0	0.0	0.0	0	0	0	0	0	0	0	0	0	0	0
Playoff Totals:			2	1	0	0	0	0	0.0	0.0	0	0	0	0	0	0	0	0	0	0	0

CURTIS RILE	Y (D	В)						TAC	KLES					INTERC	EPTIC	NS		FUI	/IBLES		
Date		Орр	GP	/	GS	Tot	Solo	Asst	Sk	Yds	QBP	TFL	No	Yds	Lg	TD	PD	FF	FR	Yds	SpT
09/10/17		Oak		IA		0	0	0	0.0	0.0	0	0	0	0	0	0	0	0	0	0	0
09/17/17	@	Jax		р		3	0	3	0.0	0.0	0	0	1	2	2	0	1	0	0	0	0
09/24/17		Sea		р		1	0	1	0.0	0.0	0	0	0	0	0	0	0	0	0	0	0
10/01/17	@	Hou		р		5	5	0	0.0	0.0	1	0	0	0	0	0	0	0	0	0	0
10/08/17	@	Mia		р		1	0	1	0.0	0.0	0	0	0	0	0	0	0	0	0	0	1
10/16/17		Ind		р		2	2	0	0.0	0.0	0	0	0	0	0	0	0	0	0	0	1
10/22/17	@	Cle		р		1	1	0	0.0	0.0	0	0	0	0	0	0	0	0	0	0	0
11/05/17		Bal		IA		0	0	0	0.0	0.0	0	0	0	0	0	0	0	0	0	0	0
11/12/17		Cin		IA		0	0	0	0.0	0.0	0	0	0	0	0	0	0	0	0	0	0
11/16/17	@	Pit		IA		0	0	0	0.0	0.0	0	0	0	0	0	0	0	0	0	0	0
11/26/17	@	Ind		IA		0	0	0	0.0	0.0	0	0	0	0	0	0	0	0	0	0	0
12/03/17		Hou		IA		0	0	0	0.0	0.0	0	0	0	0	0	0	0	0	0	0	0
12/10/17	@	Ari		IA		0	0	0	0.0	0.0	0	0	0	0	0	0	0	0	0	0	0
12/17/17	@	SF		IA		0	0	0	0.0	0.0	0	0	0	0	0	0	0	0	0	0	0
12/24/17		LAR		р		0	0	0	0.0	0.0	0	0	0	0	0	0	1	0	0	0	0
12/31/17		Jax		IA		0	0	0	0.0	0.0	0	0	0	0	0	0	0	0	0	0	0
2017 Totals:			7	/	0	13	8	5	0.0	0.0	1	0	1	2	2	0	2	0	0	0	2
01/06/18	@	KC		IA		0	0	0	0.0	0.0	0	0	0	0	0	0	0	0	0	0	0
01/13/18	@	NE		IA		0	0	0	0.0	0.0	0	0	0	0	0	0	0	0	0	0	0
Playoff Totals:			0	1	0	0	0	0	0.0	0.0	0	0	0	0	0	0	0	0	0	0	0

LOGAN RYAN	GAN RYAN (CB)							TAC	KLES					INTERC	EPTIC	NS		FUI	MBLES	·	
Date		Opp	GP	1	GS	Tot	Solo	Asst	Sk	Yds	QBP	TFL	No	Yds	Lg	TD	PD	FF	FR	Yds	SpT
09/10/17		Oak		S		4	1	3	0.0	0.0	0	0	0	0	0	0	0	1	0	0	0
09/17/17	@	Jax		S		8	8	0	0.0	0.0	0	0	0	0	0	0	0	0	0	0	0
09/24/17		Sea		S		8	5	3	0.0	0.0	0	0	0	0	0	0	3	0	0	0	0
10/01/17	@	Hou		S		6	6	0	0.0	0.0	0	0	0	0	0	0	0	0	0	0	0
10/08/17	@	Mia		S		2	2	0	0.0	0.0	0	1	0	0	0	0	0	0	0	0	0
10/16/17		Ind		S		3	2	1	0.0	0.0	0	1	0	0	0	0	2	0	0	0	0
10/22/17	@	Cle		S		2	1	1	0.0	0.0	0	0	0	0	0	0	0	0	0	0	0
11/05/17		Bal		S		7	5	2	0.0	0.0	0	0	0	0	0	0	3	0	0	0	0
11/12/17		Cin		S		5	4	1	0.0	0.0	0	0	0	0	0	0	1	0	0	0	0
11/16/17	@	Pit		S		7	5	2	0.0	0.0	0	0	0	0	0	0	2	0	0	0	0
11/26/17	@	Ind		S		4	2	2	0.0	0.0	2	0	0	0	0	0	0	0	0	0	0
12/03/17		Hou		S		6	5	1	0.0	0.0	0	0	0	0	0	0	3	0	0	0	0
12/10/17	@	Ari		S		7	6	1	0.0	0.0	0	0	0	0	0	0	0	0	0	0	0
12/17/17	@	SF		S		4	2	2	0.0	0.0	0	0	0	0	0	0	0	0	0	0	0
12/24/17		LAR		IA		0	0	0	0.0	0.0	0	0	0	0	0	0	0	0	0	0	0
12/31/17		Jax		S		0	0	0	0.0	0.0	0	0	0	0	0	0	0	0	0	0	0
2017 Totals:			15	1	15	73	54	19	0.0	0.0	2	2	0	0	0	0	14	1	0	0	0
01/06/18	@	KC		S		1	1	0	0.0	0.0	0	1	0	0	0	0	0	0	0	0	0
01/13/18	@	NE		S		11	9	2	0.0	0.0	0	0	0	0	0	0	1	0	0	0	0
Playoff Totals:			2	1	2	12	10	2	0.0	0.0	0	1	0	0	0	0	1	0	0	0	0

Da'NORRIS S	SEAF	RCY (S)						TAC	KLES					INTERC	EPTIC	NS		FUI	MBLES	.	
Date		Орр	GP	1	GS	Tot	Solo	Asst	Sk	Yds	QBP	TFL	No	Yds	Lg	TD	PD	FF	FR	Yds	SpT
09/10/17		Oak		р		3	3	0	0.0	0.0	0	0	0	0	0	0	0	0	0	0	0
09/17/17	@	Jax		S		4	3	1	0.0	0.0	0	0	1	8	8	0	1	0	0	0	0
09/24/17		Sea		S		0	0	0	0.0	0.0	0	0	0	0	0	0	0	0	0	0	0
10/01/17	@	Hou		S		1	1	0	0.0	0.0	0	0	0	0	0	0	0	0	0	0	0
10/08/17	@	Mia		S		6	6	0	0.0	0.0	0	0	0	0	0	0	1	0	0	0	0
10/16/17		Ind		S		3	1	2	0.0	0.0	0	0	0	0	0	0	0	0	0	0	0
10/22/17	@	Cle		S		5	3	2	0.0	0.0	0	1	0	0	0	0	0	0	0	0	0
11/05/17		Bal		р		1	1	0	0.0	0.0	0	0	0	0	0	0	0	0	0	0	0
11/12/17		Cin		р		0	0	0	0.0	0.0	0	0	0	0	0	0	0	0	0	0	0
11/16/17	@	Pit		р		0	0	0	0.0	0.0	0	0	0	0	0	0	0	0	0	0	0
11/26/17	@	Ind		р		2	2	0	0.0	0.0	0	0	0	0	0	0	0	0	0	0	0
12/03/17		Hou		р		0	0	0	0.0	0.0	0	0	0	0	0	0	0	0	0	0	0
12/10/17	@	Ari		р		1	1	0	0.0	0.0	0	0	0	0	0	0	0	0	0	0	1
12/17/17	@	SF		р		1	1	0	0.0	0.0	1	0	0	0	0	0	0	0	0	0	1
12/24/17		LAR		р		0	0	0	0.0	0.0	0	0	0	0	0	0	0	0	0	0	3
12/31/17		Jax		р		0	0	0	0.0	0.0	0	0	0	0	0	0	0	0	0	0	1
2017 Totals:			16	1	6	27	22	5	0.0	0.0	1	1	1	8	8	0	2	0	0	0	6
01/06/18	@	KC		р		2	2	0	0.0	0.0	0	0	0	0	0	0	0	0	0	0	2
01/13/18	@	NE		р		0	0	0	0.0	0.0	0	0	0	0	0	0	1	0	0	0	1
Playoff Totals:			2	1	0	2	2	0	0.0	0.0	0	0	0	0	0	0	1	0	0	0	3

LeSHAUN SI	MS (CB)						TAC	KLES					INTER	CEPTIC	NS		FUI	MBLES		
Date		Орр	GP	1	GS	Tot	Solo	Asst	Sk	Yds	QBP	TFL	No	Yds	Lg	TD	PD	FF	FR	Yds	SpT
09/10/17		Oak		IA		0	0	0	0.0	0.0	0	0	0	0	0	0	0	0	0	0	0
09/17/17	@	Jax		р		2	2	0	0.0	0.0	0	0	0	0	0	0	0	1	0	0	0
09/24/17		Sea		S		2	2	0	0.0	0.0	0	0	0	0	0	0	2	0	0	0	0
10/01/17	@	Hou		р		4	4	0	0.0	0.0	0	0	0	0	0	0	0	0	0	0	1
10/08/17	@	Mia		S		2	1	1	0.0	0.0	0	0	0	0	0	0	0	0	0	0	1
10/16/17		Ind		S		1	1	0	0.0	0.0	0	1	0	0	0	0	0	0	0	0	2
10/22/17	@	Cle		р		3	3	0	0.0	0.0	0	0	0	0	0	0	0	0	0	0	1
11/05/17		Bal		р		1	1	0	0.0	0.0	0	0	0	0	0	0	0	0	0	0	2
11/12/17		Cin		S		2	1	1	0.0	0.0	0	0	0	0	0	0	0	0	0	0	0
11/16/17	@	Pit		S		2	2	0	0.0	0.0	0	0	0	0	0	0	1	0	0	0	0
11/26/17	@	Ind		р		1	1	0	0.0	0.0	0	0	0	0	0	0	0	0	0	0	0
12/03/17		Hou		р		2	1	1	0.0	0.0	0	0	1	0	0	0	1	0	0	0	0
12/10/17	@	Ari		р		6	4	2	0.0	0.0	0	0	0	0	0	0	0	0	0	0	0
12/17/17	@	SF		р		5	5	0	0.0	0.0	0	0	0	0	0	0	1	0	0	0	0
12/24/17		LAR						Injure	ed Res	serve											
12/31/17		Jax						Injure	ed Res	serve											
2017 Totals:			13	7	5	33	28	5	0.0	0.0	0	1	1	0	0	0	5	1	0	0	7
01/06/18	@	KC						Injure	ed Res	serve											
01/13/18	@	NE						Injure	ed Res	serve											
Playoff Totals:			0	1	0	0	0	o o	0.0	0.0	0	0	0	0	0	0	0	0	0	0	0

TYE SMITH (YE SMITH (CB)							TAC	KLES					INTERC	EPTIC	NS		FU	MBLES		
Date		Opp	GP	1	GS	Tot	Solo	Asst	Sk	Yds	QBP	TFL	No	Yds	Lg	TD	PD	FF	FR	Yds	SpT
09/10/17		Oak		р		1	1	0	0.0	0.0	0	0	0	0	0	0	0	0	0	0	0
09/17/17	@	Jax		IA		0	0	0	0.0	0.0	0	0	0	0	0	0	0	0	0	0	0
09/24/17		Sea		р		0	0	0	0.0	0.0	0	0	0	0	0	0	0	0	0	0	0
10/01/17	@	Hou		р		0	0	0	0.0	0.0	0	0	0	0	0	0	0	0	0	0	0
10/08/17	@	Mia		р		0	0	0	0.0	0.0	0	0	1	14	14	0	1	0	0	0	2
10/16/17		Ind		р		0	0	0	0.0	0.0	0	0	0	0	0	0	0	0	0	0	0
10/22/17	@	Cle		р		0	0	0	0.0	0.0	0	0	0	0	0	0	0	0	0	0	0
11/05/17		Bal		р		0	0	0	0.0	0.0	0	0	0	0	0	0	0	0	0	0	1
11/12/17		Cin		р		0	0	0	0.0	0.0	0	0	0	0	0	0	0	0	0	0	0
11/16/17	@	Pit		р		0	0	0	0.0	0.0	0	0	0	0	0	0	0	0	0	0	0
11/26/17	@	Ind		р		0	0	0	0.0	0.0	0	0	0	0	0	0	0	0	0	0	0
12/03/17		Hou		р		0	0	0	0.0	0.0	0	0	0	0	0	0	0	0	0	0	2
12/10/17	@	Ari		р		0	0	0	0.0	0.0	0	0	0	0	0	0	0	0	0	0	0
12/17/17	@	SF		р		0	0	0	0.0	0.0	0	0	0	0	0	0	0	0	0	0	2
12/24/17		LAR		S		6	6	0	0.0	0.0	0	0	0	0	0	0	0	0	0	0	1
12/31/17		Jax		р		4	3	1	0.0	0.0	0	0	0	0	0	0	0	0	0	0	0
2017 Totals:			15	1	1	11	10	1	0.0	0.0	0	0	1	14	14	0	1	0	0	0	8
01/06/18	@	KC		S		5	4	1	0.0	0.0	0	0	0	0	0	0	0	0	0	0	1
01/13/18	@	NE		S		3	2	1	0.0	0.0	0	0	0	0	0	0	0	0	0	0	1
Playoff Totals:			2	1	2	8	6	2	0.0	0.0	0	0	0	0	0	0	0	0	0	0	2

BRYNDEN TE	RAW	ICK (S)						TAC	KLES					INTERC	EPTIC	NS		FUI	/IBLES		
Date		Орр	GP	1	GS	Tot	Solo	Asst	Sk	Yds	QBP	TFL	No	Yds	Lg	TD	PD	FF	FR	Yds	SpT
09/10/17		Oak		р		0	0	0	0.0	0.0	0	0	0	0	0	0	0	0	0	0	1
09/17/17	@	Jax		р		0	0	0	0.0	0.0	0	0	0	0	0	0	0	0	0	0	2
09/24/17		Sea		р		0	0	0	0.0	0.0	0	0	0	0	0	0	0	0	0	0	1
10/01/17	@	Hou		р		0	0	0	0.0	0.0	0	0	0	0	0	0	0	0	0	0	1
10/08/17	@	Mia		р		0	0	0	0.0	0.0	0	0	0	0	0	0	0	0	0	0	1
10/16/17		Ind		р		0	0	0	0.0	0.0	0	0	0	0	0	0	0	0	0	0	0
10/22/17	@	Cle		р		0	0	0	0.0	0.0	0	0	0	0	0	0	0	0	0	0	1
11/05/17		Bal		р		0	0	0	0.0	0.0	0	0	0	0	0	0	0	0	0	0	1
11/12/17		Cin		р		0	0	0	0.0	0.0	0	0	0	0	0	0	0	0	0	0	1
11/16/17	@	Pit		р		0	0	0	0.0	0.0	0	0	0	0	0	0	0	0	0	0	0
11/26/17	@	Ind		р		0	0	0	0.0	0.0	0	0	0	0	0	0	0	0	0	0	0
12/03/17		Hou		р		0	0	0	0.0	0.0	0	0	0	0	0	0	0	0	0	0	2
12/10/17	@	Ari		р		0	0	0	0.0	0.0	0	0	0	0	0	0	0	0	0	0	5
12/17/17	@	SF		р		0	0	0	0.0	0.0	0	0	0	0	0	0	0	0	0	0	0
12/24/17		LAR		р		0	0	0	0.0	0.0	0	0	0	0	0	0	0	0	0	0	0
12/31/17		Jax		р		0	0	0	0.0	0.0	0	0	0	0	0	0	0	0	0	0	1
2017 Totals:			16	1	0	0	0	0	0.0	0.0	0	0	0	0	0	0	0	0	0	0	17
01/06/18	@	KC		р		0	0	0	0.0	0.0	0	0	0	0	0	0	0	0	0	0	2
01/13/18	@	NE		р		0	0	0	0.0	0.0	0	0	0	0	0	0	0	0	0	0	0
Playoff Totals:			2	1	0	0	0	0	0.0	0.0	0	0	0	0	0	0	0	0	0	0	2

ERIK WALDE	N (C	LB)						TAC	CKLES					INTER	EPTIC	NS		FUI	MBLES	3	
Date		Орр	GP	1	GS	Tot	Solo	Asst	Sk	Yds	QBP	TFL	No	Yds	Lg	TD	PD	FF	FR	Yds	SpT
09/10/17		Oak		р		3	2	1	0.0	0.0	2	0	0	0	0	0	0	0	0	0	0
09/17/17	@	Jax		р		1	1	0	0.0	0.0	0	0	0	0	0	0	0	0	1	0	0
09/24/17		Sea		р		4	2	2	1.0	9.0	2	0	0	0	0	0	0	0	0	0	0
10/01/17	@	Hou		р		3	2	1	0.0	0.0	0	0	0	0	0	0	0	0	0	0	0
10/08/17	@	Mia		р		3	0	3	0.0	0.0	4	0	0	0	0	0	0	0	0	0	0
10/16/17		Ind		р		2	2	0	0.0	0.0	2	0	0	0	0	0	0	0	0	0	0
10/22/17	@	Cle		р		0	0	0	0.0	0.0	1	0	0	0	0	0	0	0	0	0	0
11/05/17		Bal		р		2	1	1	0.0	0.0	0	0	0	0	0	0	0	0	0	0	0
11/12/17		Cin		р		3	2	1	0.0	0.0	3	0	0	0	0	0	0	0	0	0	0
11/16/17	@	Pit		р		3	3	0	1.0	3.0	1	1	0	0	0	0	0	0	0	0	0
11/26/17	@	Ind		р		3	2	1	1.0	2.0	1	1	0	0	0	0	0	0	0	0	0
12/03/17		Hou		р		2	2	0	0.0	0.0	3	1	0	0	0	0	0	0	0	0	0
12/10/17	@	Ari		S		5	5	0	1.0	8.0	4	1	0	0	0	0	0	0	0	0	0
12/17/17	@	SF		S		5	2	3	0.0	0.0	3	0	0	0	0	0	0	0	0	0	0
12/24/17		LAR		р		3	2	1	0.0	0.0	1	1	0	0	0	0	0	0	0	0	0
12/31/17		Jax		р		2	1	1	0.0	0.0	1	0	0	0	0	0	0	0	0	0	0
2017 Totals:			16	1	2	44	29	15	4.0	22.0	28	5	0	0	0	0	0	0	1	0	0
01/06/18	@	KC		р		2	1	1	0.0	0.0	0	0	0	0	0	0	0	0	0	0	0
01/13/18	@	NE		р		2	2	0	0.0	0.0	1	0	0	0	0	0	0	0	0	0	0
Playoff Totals:			2	1	0	4	3	1	0.0	0.0	1	0	0	0	0	0	0	0	0	0	0

AARON WAL	LAC	E (OLB)						TAC	KLES					INTERC	EPTIC	NS		FUI	MBLES		
Date		Орр	GP	1	GS	Tot	Solo	Asst	Sk	Yds	QBP	TFL	No	Yds	Lg	TD	PD	FF	FR	Yds	SpT
09/10/17		Oak		р		0	0	0	0.0	0.0	0	0	0	0	0	0	0	0	0	0	0
09/17/17	@	Jax		р		0	0	0	0.0	0.0	1	0	0	0	0	0	0	0	0	0	2
09/24/17		Sea						Injure	ed Res	serve											
10/01/17	@	Hou						Injure	ed Res	serve											
10/08/17	@	Mia						Injure	ed Res	serve											
10/16/17		Ind						Injure	ed Res	serve											
10/22/17	@	Cle						Injure	ed Res	serve											
11/05/17		Bal						Injure	ed Res	serve											
11/12/17		Cin						Injure	ed Res	serve											
11/16/17	@	Pit						Injure	ed Res	serve											
11/26/17	@	Ind						Injure	ed Res	serve											
12/03/17		Hou						Injure	ed Res	serve											
12/10/17	@	Ari						Injure	ed Res	serve											
12/17/17	@	SF						Injure	ed Res	serve											
12/24/17		LAR						Injure	ed Res	serve											
12/31/17		Jax						Injure	ed Res	serve											
2017 Totals:			2	1	0	0	0	0	0.0	0.0	1	0	0	0	0	0	0	0	0	0	2
01/06/18	@	KC						Injure	ed Res	serve											
01/13/18	@	NE				Injured Reserve															
Playoff Totals:			0	1	0	0	0	0	0.0	0.0	0	0	0	0	0	0	0	0	0	0	0

SYLVESTER	WIL	LIAMS (N	IT)					TAC	KLES					INTERC	EPTIC	NS		FUI	MBLES		
Date		Opp	GP	1	GS	Tot	Solo	Asst	Sk	Yds	QBP	TFL	No	Yds	Lg	TD	PD	FF	FR	Yds	SpT
09/10/17		Oak		S		2	1	1	0.0	0.0	0	0	0	0	0	0	0	0	0	0	0
09/17/17	@	Jax		S		1	0	1	0.0	0.0	0	0	0	0	0	0	0	0	0	0	0
09/24/17		Sea		р		0	0	0	0.0	0.0	0	0	0	0	0	0	0	0	0	0	0
10/01/17	@	Hou		S		3	2	1	0.0	0.0	0	0	0	0	0	0	0	0	0	0	0
10/08/17	@	Mia		р		0	0	0	0.0	0.0	0	0	0	0	0	0	0	0	0	0	0
10/16/17		Ind		IA		0	0	0	0.0	0.0	0	0	0	0	0	0	0	0	0	0	0
10/22/17	@	Cle		S		1	0	1	0.0	0.0	0	0	0	0	0	0	0	0	0	0	0
11/05/17		Bal		S		1	0	1	0.0	0.0	0	0	0	0	0	0	0	0	0	0	0
11/12/17		Cin		р		1	1	0	0.0	0.0	0	1	0	0	0	0	0	0	0	0	0
11/16/17	@	Pit		р		2	2	0	0.0	0.0	0	0	0	0	0	0	0	0	0	0	0
11/26/17	@	Ind		S		2	2	0	0.0	0.0	0	0	0	0	0	0	0	0	0	0	0
12/03/17		Hou		S		1	1	0	0.0	0.0	2	0	0	0	0	0	0	0	0	0	0
12/10/17	@	Ari		S		2	2	0	0.0	0.0	0	1	0	0	0	0	0	0	0	0	0
12/17/17	@	SF		S		2	2	0	0.0	0.0	0	1	0	0	0	0	0	0	0	0	0
12/24/17		LAR		S		2	0	2	0.0	0.0	0	0	0	0	0	0	0	0	0	0	0
12/31/17		Jax		S		6	3	3	0.0	0.0	1	1	0	0	0	0	0	0	0	0	0
2017 Totals:			15	1	11	26	16	10	0.0	0.0	3	4	0	0	0	0	0	0	0	0	0
01/06/18	@	KC		р		4	2	2	1.0	0.0	0	1	0	0	0	0	0	0	0	0	0
01/13/18	@	NE		S		2	2	0	0.0	0.0	0	0	0	0	0	0	0	0	0	0	0
Playoff Totals:			2	1	1	6	4	2	1.0	0.0	0	1	0	0	0	0	0	0	0	0	0

AVERY WILL	IAMS	SON (LB))					TAC	KLES					INTERC	EPTIC	NS		FUI	MBLES	3	
Date		Орр	GP	1	GS	Tot	Solo	Asst	Sk	Yds	QBP	TFL	No	Yds	Lg	TD	PD	FF	FR	Yds	SpT
09/10/17		Oak		S		10	5	5	0.0	0.0	0	0	0	0	0	0	0	0	0	0	0
09/17/17	@	Jax		S		9	4	5	0.0	0.0	0	0	0	0	0	0	1	0	0	0	0
09/24/17		Sea		S		8	6	2	0.0	0.0	0	0	0	0	0	0	0	0	0	0	0
10/01/17	@	Hou		S		8	4	4	0.0	0.0	1	0	0	0	0	0	0	0	0	0	0
10/08/17	@	Mia		S		10	7	3	0.0	0.0	0	0	0	0	0	0	0	0	0	0	0
10/16/17		Ind		S		6	4	2	0.0	0.0	0	0	0	0	0	0	0	1	0	0	0
10/22/17	@	Cle		S		15	9	6	0.0	0.0	0	1	0	0	0	0	0	0	0	0	0
11/05/17		Bal		S		7	1	6	0.0	0.0	1	0	0	0	0	0	0	0	0	0	0
11/12/17		Cin		S		1	0	1	0.0	0.0	0	0	0	0	0	0	0	0	0	0	0
11/16/17	@	Pit		S		4	2	2	0.0	0.0	0	0	0	0	0	0	0	0	0	0	0
11/26/17	@	Ind		S		12	5	7	1.0	0.0	1	1	0	0	0	0	0	0	0	0	0
12/03/17		Hou		S		7	4	3	0.0	0.0	1	0	0	0	0	0	0	0	0	0	0
12/10/17	@	Ari		S		4	2	2	1.0	4.0	1	1	0	0	0	0	0	0	0	0	0
12/17/17	@	SF		S		6	6	0	1.0	8.0	4	2	0	0	0	0	0	0	0	0	0
12/24/17		LAR		S		6	5	1	0.0	0.0	2	0	0	0	0	0	0	0	0	0	0
12/31/17		Jax		S		12	6	6	0.0	0.0	1	2	0	0	0	0	1	1	0	0	0
2017 Totals:			16	1	16	125	70	55	3.0	12.0	12	7	0	0	0	0	2	2	0	0	0
01/06/18	@	KC		S		1	0	1	0.0	0.0	1	0	0	0	0	0	0	0	0	0	0
01/13/18	@	NE		S		1	1	0	0.0	0.0	0	0	0	0	0	0	1	0	0	0	0
Playoff Totals:			2	1	2	2	1	1	0.0	0.0	1	0	0	0	0	0	1	0	0	0	0

WESLEY WO	ODY	ARD (LB)					TAC	KLES					INTERC	EPTIC	NS		FUI	MBLES		
Date		Орр	GP	/	GS	Tot	Solo	Asst	Sk	Yds	QBP	TFL	No	Yds	Lg	TD	PD	FF	FR	Yds	SpT
09/10/17		Oak		S		10	5	5	1.0	5.0	1	1	0	0	0	0	0	0	0	0	0
09/17/17	@	Jax		S		15	9	6	0.0	0.0	0	1	0	0	0	0	0	0	0	0	0
09/24/17		Sea		S		13	9	4	0.0	0.0	3	2	0	0	0	0	0	0	0	0	0
10/01/17	@	Hou		S		12	4	8	0.0	0.0	1	1	0	0	0	0	0	0	0	0	0
10/08/17	@	Mia		S		9	5	4	0.0	0.0	0	1	0	0	0	0	2	0	0	0	0
10/16/17		Ind		S		11	7	4	1.0	0.0	2	1	0	0	0	0	0	0	1	0	0
10/22/17	@	Cle		S		12	10	2	0.0	0.0	0	0	0	0	0	0	0	0	0	0	0
11/05/17		Bal		S		20	13	7	0.0	0.0	1	3	0	0	0	0	1	0	0	0	0
11/12/17		Cin		S		9	5	4	0.0	0.0	0	0	0	0	0	0	1	0	0	0	2
11/16/17	@	Pit		S		3	2	1	0.0	0.0	1	0	0	0	0	0	0	0	0	0	0
11/26/17	@	Ind		S		10	7	3	1.0	0.0	3	0	0	0	0	0	0	0	0	0	0
12/03/17		Hou		S		15	8	7	0.0	0.0	1	1	0	0	0	0	0	0	0	0	0
12/10/17	@	Ari		S		10	7	3	1.0	8.0	1	4	0	0	0	0	0	0	0	0	0
12/17/17	@	SF		S		12	7	5	1.0	10.0	1	2	0	0	0	0	0	0	0	0	0
12/24/17		LAR		S		4	3	1	0.0	0.0	0	0	0	0	0	0	0	0	1	4t	0
12/31/17		Jax		S		7	3	4	0.0	0.0	0	0	0	0	0	0	1	0	0	0	1
2017 Totals:			16	1	16	172	104	68	5.0	23.0	15	17	0	0	0	0	5	0	2	4t	3
01/06/18	@	KC		S		8	4	4	0.5	4.0	1	1	0	0	0	0	0	0	0	0	0
01/13/18	@	NE		S		2	1	1	0.0	0.0	0	0	0	0	0	0	0	0	0	0	0
Playoff Totals:	off Totals: 2 / 2						5	5	0.5	4.0	1	1	0	0	0	0	0	0	0	0	0

2017 TITANS GAME-BY-GAME FIELD GOALS & SCORING BY QUARTER

							TITAI	NS					C	PPO	NENTS	
Date		Орр	1ST	2ND	3RD	4TH	от	TOTAL	FIELD GOALS	1ST	2ND	3RD	4TH	от	TOTAL	FIELD GOALS
09/10/17		Oak	7	3	3	3	0	16	R. Succop (23) (26) (52) 52WR	7	6	3	10	0	26	G. Tavecchio (20) (52) (52) (43)
09/17/17	@	Jax	3	3	17	14	0	37	R. Succop (40) (41) (26)	3	0	0	13	0	16	J. Myers (43)
09/24/17		Sea	0	9	21	3	0	33	R. Succop (24) (37) (47) (35)	0	7	7	13	0	27	None
10/01/17	@	Hou	0	14	0	0	0	14	None	14	16	7	20	0	57	K. Fairbairn (50) (40) (33)
10/08/17	@	Mia	0	3	7	0	0	16	R. Succop (45)	10	0	0	6	0	16	C. Parkey (41)
10/16/17		Ind	6	3	6	21	0	36	R. Succop (48) (32) (40) (48) (23)	3	10	6	3	0	22	A. Vinatieri (36) (25) (52)
10/22/17	@	Cle	3	3	0	3	3	12	R. Succop (43) (23) (46) 53WL (47)	0	3	3	3	0	9	Z. Gonzalez (31) (47) (54)
11/05/17		Bal	10	6	0	7	0	23	R. Succop (48)	3	3	0	14	0	20	J. Tucker (30) (49)
11/12/17		Cin	7	10	0	7	0	24	R. Succop 48WR (44)	6	7	0	7	0	20	None
11/16/17	@	Pit	7	0	10	0	0	17	R. Succop 48B (44)	10	6	7	17	0	40	C. Boswell (41) (28) (50) (26)
11/26/17	@	Ind	6	0	7	7	0	20	R. Succop (29) (45)	0	13	3	0	0	16	A. Vinatieri (26) (28) (42)
12/03/17		Hou	0	10	7	7	0	24	R. Succop 40WR (43)	3	7	0	3	0	13	K. Fairbairn (23) 43LU 28WL (42)
12/10/17	@	Ari	0	7	0	0	0	7	R. Succop 58 CR	0	0	6	6	0	12	P. Dawson (47) (23) 40WR (32) (35)
12/17/17	@	SF	0	10	3	10	0	23	R. Succop (40) (31) (50)	6	10	0	9	0	25	R. Gould (38) (48) (28) (50) (48) (45)
12/24/17		LAR	3	10	7	3	0	23	R. Succop (25) (37) 45WR (27)	6	7	7	7	0	27	S. Ficken 36RU
12/31/17		Jax	0	12	3	0	0	15	R. Succop (25) (39) (38)	0	3	0	7	0	10	J. Lambo (41)
2017 Totals:			52	103	91	85	3	340		71	98	49	138	0	356	
01/06/18	@	KC	0	3	7	12	0	22	R. Succop (49)	14	7	0	0	0	21	H. Butker 48LU
01/13/18	@	NE	7	0	0	7	0	14	None	0	21	7	7	0	35	S. Gostkowski 53WL
Playoff Totals:			7	3	7	19	0	36		14	28	7	7	0	56	

2017 TITANS GAME-BY-GAME SUMMARIES



Titans 16, Raiders 26 Week 1 • Sunday, Sept. 10, 2017 • 12 p.m. CT • Nissan Stadium



GAME RECAP

The Titans kicked off the 2017 NFL season with a Week 1 matchup at home against the Oakland Raiders and fell by a score of 26-16. The highly anticipated contest featured the return of Titans quarterback **Marcus Mariota** and Raiders quarterback **Derek Carr**, who each suffered almost identical season-ending injuries in Week 16 of the 2016 season

The Raiders' offense came out strong as Carr connected with wide receiver **Amari Cooper** for an eight-yard touchdown on Oakland's opening drive. However, as Mariota and the Titans offense took the field for the first time, Tennessee responded right back with a 10-yard rushing touchdown by the third-year signalcaller to tie the game at seven

Three field goals were kicked in the second quarter, two by Oakland and one by Tennessee. Oakland began the second quarter in possession of the ball and converted a 20-yard field goal. At the two minute warning, the Titans offense failed to capitalize in the red zone and settled for a 23-yard field goal. With two seconds remaining in the first half, Oakland K **Giorgio Tavecchio** nailed a 52-yarder to put the Raiders up 13-10 at the break.

In the third quarter, safety **Brynden Trawick** committed a roughing the kicker penalty, repeating fourth down and putting the Raiders in field goal range. Oakland capitalized on the Titans' mistake as Tavecchio converted his second 52-yarder of the day.

Oakland tacked on another touchdown in the fourth quarter on a 19-yard pass from Carr to wide receiver **Seth Roberts**. Oakland and Tennessee also kicked one field goal apiece, making the final score 26-16.

SCORING					
	1	2	3	4	Final
Oakland	7	6	3	10	26
Tennessee	7	3	3	3	16

TEAM	SCORING PLAY	TIME	
Raiders	A.Cooper 8 yd. pass from D.Carr (G.Tavecchio kick)	1-12:49	
Titans	M.Mariota 10 yd. run (R.Succop kick)	1-6:58	
Raiders	G.Tavecchio 20 yd. Field Goal	2-14:55	
Titans	R.Succop 23 yd. Field Goal	2-0:43	
Raiders	G.Tavecchio 52 yd. Field Goal	2-0:00	
Raiders	G.Tavecchio 52 yd. Field Goal	3-4:31	
Titans	R.Succop 26 yd. Field Goal	3-0:00	
Raiders	S.Roberts 19 yd. pass from D.Carr (G.Tavecchio kick)	4-11:58	
Titans	R.Succop 52 yd. Field Goal	4-4:49	
Raiders	G.Tavecchio 43 yd. Field Goal	4-1:09	

Missed FGs: R. Succop 52WR

Attendance: 69,089 Time of Game: 2:59

Weather: Sunny, 72° F, wind 7mph

Referee: Jerome Boger



TEAM STATISTICS

	Raiders	Titans
TOTAL FIRST DOWNS	22	21
THIRD DOWN EFFICIENCY	5-12-42%	7-14-50%
FOURTH DOWN EFFICIENCY	1-1-100%	0-0-0%
TOTAL NET YARDS	359	350
Plays - Avg.	63-5.7	63-5.6
NET YARDS RUSHING	109	95
Rushes - Avg.	29-3.8	21-4.5
NET YARDS PASSING	250	255
Sacks - Yards Lost	2-12	1-1
PASS ATT-COMP-INT	32-22-0	41-25-0
PUNTS - Avg.	3-52.7	4-47.0
PUNT RETURNS - Yards	2-5	1-5
KICKOFFS RETURNS - Yards	1-41	1-35
INTERCEPTIONS - Yards	0-0	0-0
PENALTIES Number and Yards	5-49	5-49
FUMBLES - Lost	3-0	0-0
TOUCHDOWNS	2	1
EXTRA POINTS Made-Attempts	2-2	1-1
FIELD GOALS Made-Attempts	4-4	3-4
RED ZONE EFFICIENCY	2-3-67%	1-3-33%
GOAL TO GO EFFICIENCY	1-2-50%	1-2-50%
SAFETIES	0	0
GIVEAWAYS	0	0
TAKEAWAYS	0	0
TIME OF POSSESSION	31:39	28:21

RAIDERS STARTERS			TITANS	STARTERS			
OFFENSE	DEFEN	SE	OFFEN	SE	DEFE	ENSE	
WR 15 M.Crabtree	DE 9	7 M.Edwards	WR 18	R.Matthews	DE	90	D.Jones
LT 72 D.Penn	DT 9	4 E.Vanderdoes	TE 82	D.Walker	NT	96	S.Williams
LG 70 K.Osemele	NT 7	8 J.Ellis	LT 77	T.Lewan	DT	99	J.Casey
C 61 R.Hudson	DE 5	2 K.Mack	LG 67	Q.Spain	OLB	91	D.Morgan
RG 66 G.Jackson	SLB 5	1 B.Irvin	C 60	B.Jones	ILB	59	W.Woodyard
RT 73 M.Newhouse	MLB 5	5 M.Lee	RG 64	J.Kline	ILB	54	A.Williamson
TE 87 J.Cook	WLB 5	7 C.James	RT 78	J.Conklin	OLB	98	B.Orakpo
WR 89 A.Cooper	LCB 2	9 D.Amerson	WR 87	E.Decker	CB	25	A.Jackson
QB 4 D.Carr	RCB 2	1 S.Smith	QB 8	M.Mariota	SS	37	J.Cyprien
RB 24 M.Lynch	FS 2	7 R.Nelson	TE 81	J.Smith	FS	31	K.Byard
TE 86 L.Smith	SS 4	2 K.Joseph	RB 29	D.Murray	CB	26	L.Ryan

RAIDERS INDIVIDUAL STATISTICS

Rushing		Att	Yds	Avg		Lg	TD
M. Lynch		18	76	4.2		14	0
J. Richard		5	22	4.4		9	0
C. Patterson		1	5	5.0		5	0
D. Washington		3	4	1.3		4	0
D. Carr		2	2	1.0		3	0
Total		29	109	3.8		14	0
Passing	Att	Cmp	Yds	TD	Lg	IN	Rt
D. Carr	32	22	262	2	25	0	114.3
Total	32	22	262	2	25	0.	114.3
Receiving		No	Yds	Avg		Lg	_TD
M.Crabtree		6	83	13.8		25	0
A.Cooper		5	62	12.4		23	1
J.Cook		5	56	11.2		22	0
D.Washington		2	18	9.0		13	0
S.Roberts		1	19	19.0		19	1

Interceptions No Yds Avg Lg
Total 0 0 - -

M.Lynch

J.Richard

Total

C.Patterson

Leading Tacklers (Press Box Totals)
K. Joseph 9-6-3; R. Nelson 8-5-3; T. Adams 7-4-3.

16

6

2 2.0

262

16.0

6.0

11.9

16 0

6

2 0

0

2

TD

Sacks: M. Edwards 0.5; J. Ellis 0.5. FF: None FR: None

TITANS INDIVIDUAL STATISTICS

Rushing		Att	Yds	Avg		Lg	TD
D.Murray		12	44	3.7		21	0
M. Mariota		3	26	8.7		15	1
D. Henry		6	25	4.2		8	0
Total		21	95	4.5		21	1
Passing	Att	Cmp	Yds	TD	Lg	IN	Rt
M. Mariota	41	25	256	0	24	0	78.9
Total	41	25	256	0	24	0	78.9
Receiving		No	Yds	Avg		Lg	TD
D.Walker		7	76	10.9		23	0
C.Davis		6	69	11.5		23	0
R.Matthews		5	71	14.2		24	0
E.Decker		3	10	3.3		8	0
D.Murray		2	16	8.0		12	0
T.Taylor		2	14	7.0		10	0
Total		25	256	10.2		24	0
Interceptions		No	Yds	Avg		Lg	TD
Total		0	0	0.0		0	0

Leading Tacklers (Coaching Totals)

A. Williamson 10-5-5; W. Woodyard 10-5-5; K. Byard

Sacks: W. Woodyard 1; D. Morgan 1. FF: B. Orakpo 1; L. Ryan 1. FR: None

2017 Review Tennessee Titans 2018 Media Guide

2017 TITANS GAME-BY-GAME SUMMARIES



Titans 37, Jaguars 16 Week 2 • Sunday, Sept. 17, 2017 • 1 p.m. ET • EverBank Field



GAME RECAP

The Titans traveled to Jacksonville in Week 2 of the 2017 season to take on the Jacuars for the first contest of the year between the AFC South rivals. Tennessee scored a 31 points in the second half to secure a 37-16 road victory and even its record at 1-1.

Tennessee began the game with control of the ball but quickly went three-and-out on the opening drive. Jacksonville capitalized on its first possession, engineering a 51-yard scoring drive that culminated in a field goal to put the Jaguars up 3-0. The Titans offense returned to the field as QB Marcus Mariota completed back-to-back 10 and 16-yard passes to WR Eric Decker. An eight-yard third down conversion pass from Mariota to TE Delanie Walker helped edge the Titans closer to the end zone, but Tennessee was forced to settle for a 40-yard field goal by K Ryan Succop

On second-and-16 in the second quarter, Jaguars QB Blake Bortles was stripsacked by LB Brian Orakpo, and LB Erik Walden recovered the ball. However, less than two minutes later Mariota threw his lone interception of the day to Jaguars LB Telvin Smith. The Jacksonville offense took the field again only to see Bortles throw an interception to DB Curtis Riley. The Titans then battled back from a second-and-30 to convert a 41-yard field goal just before halftime.

On Jacksonville's second half opening drive, Bortles was picked off by safety Da'Norris Searcy, marking a turnover for Jacksonville on three straight possessions. In the third quarter, Succop converted a 26-yard field goal, running back Derrick Henry ran in a 17-yard touchdown and Walker recorded his first career rushing touchdown.

The fourth quarter saw rookie TE Jonnu Smith record his first career touchdown on a 32-yard screen pass from Mariota. RB **Leonard Fournette** added a one-yard touchdown for Jacksonville, and the Titans responded on the following possession with a three-yard touchdown by FB Jalston Fowler. Bortles connected with WR Allen Hurns for one final touchdown, but Tennessee ran out the clock and secured a 37-16 victory in Jacksonville.

SCORING						
	1	2	3	4	Final	
Tennessee	3	3	17	14	37	
Jacksonville	3	0	0	13	16	

TEAM	SCORING PLAY	TIME	
Jaguars	J.Myers 43 yd. Field Goal	1-7:24	
Titans	R.Succop 40 yd. Field Goal	1-2:16	
Titans	R.Succop 41 yd. Field Goal	2-0:00	
Titans	R.Succop 26 yd. Field Goal	3-9:24	
Titans	D.Henry 17 yd. run (R.Succop kick)	3-6:36	
Titans	D.Walker 1 yd. run (R.Succop kick)	3-2:49	
Titans	J.Smith 32 yd. pass from M.Mariota (R.Succop kick)	4-9:57	
Jaguars	L.Fournette 1 yd. run (pass failed)	4-7:12	
Titans	J.Fowler 3 yd. run (R.Succop kick)	4-4:14	
Jaguars	A.Hurns 7 yd. pass from B.Bortles (J.Myers kick)	4-2:11	

Missed FGs: None Attendance: 61.709 Time of Game: 3:02

Weather: Sunny, 84° F, wind 10 mph

Referee: Ed Hochuli



TEAM STATISTICS

	Titans	Jaguars
TOTAL FIRST DOWNS	21	20
THIRD DOWN EFFICIENCY	6-13-46%	6-13-46%
FOURTH DOWN EFFICIENCY	0-0-0%	0-0-0%
TOTAL NET YARDS	390	310
Plays - Avg.	64-6.1	61-5.1
NET YARDS RUSHING	179	99
Rushes - Avg.	36-5.0	25-4.0
NET YARDS PASSING	211	211
Sacks - Yards Lost	1-4	2-12
PASS ATT-COMP-INT	27-15-1	34-20-2
PUNTS - Avg.	3-41.7	5-49.2
PUNT RETURNS - Yards	2-55	1-4
KICKOFFS RETURNS - Yards	2-22	4-88
INTERCEPTIONS - Yards	2-10	1-2
PENALTIES Number and Yards	7-70	10-99
FUMBLES - Lost	0-0	2-1
TOUCHDOWNS	4	2
EXTRA POINTS Made-Attempts	4-4	1-2
FIELD GOALS Made-Attempts	3-3	1-1
RED ZONE EFFICIENCY	3-4-75%	2-2-100%
GOAL TO GO EFFICIENCY	2-3-67%	1-1-100%
SAFETIES	0	0
GIVEAWAYS	1	3
TAKEAWAYS	3	1
TIME OF POSSESSION	30:46	29:14

TITAN	S STARTERS				JAG	UAF	S STARTERS	3		
OFFEN	ISE	DEFE	ENSE		OFF	ENS	E	DEFE	NSE	
WR 18	R.Matthews	DE	90	D.Jones	WR	11	M.Lee	DE	91	Y.Ngakoue
TE 89	P.Supernaw	NT	96	S.Williams	LT	74	C.Robinson	NT	95	A.Jones
LT 7	7 T.Lewan	DT	99	J.Casey	LG	77	P.Omameh	DT	97	M.Jackson
LG 67	7 Q.Spain	OLB	91	D.Morgan	С	65	B.Linder	DE	93	C.Campbell
C 60) B.Jones	ILB	59	W.Woodyard	RG	60	A.Cann	WLB	50	T.Smith
RG 64	1 J.Kline	ILB	54	A.Williamson	RT	78	J.Parnell	MLB	51	P.Posluszny
RT 78	3 J.Conklin	OLB	98	B.Orakpo	TE	89	M.Lewis	SLB	44	M.Jack
WR 84	1 C.Davis	CB	25	A.Jackson	WR	88	A.Hurns	LCB	20	J.Ramsey
TE 8	1 J.Smith	SS	21	D.Searcy	QB	5	B.Bortles	FS	39	T.Gipson
QB 8	M.Mariota	FS	31	K.Byard	FB	40	T.Bohanon	SS	42	B.Church
RB 29	D.Murray	СВ	26	L.Ryan	RB	27	L.Fournette	RCB	21	A.Bouye

0

1

1

3

0

2 0

11171110		- O, L	,,,,,,,,,,,,,,,,,,,,,,,,,,,,,,,,,,,,,,,		
Rushing	Att	Yds	Ava	Lq	TD
D.Henry	14	92	66	17	
,	14	92	0.0	17	- 1
D.Murray	9	25	2.8	7	0
M.Mariota	6	24	4.0	8	0
D.Fluellen	3	18	6.0	10	0

TITANS INDIVIDUAL STATISTICS

D.Fluellen T.Taylor 16 8.0 17 3 3.0 3 J.Fowler D.Walker 1 0 Total 36 179 5.0 17

D. Searcy

C. Riley

Total

Passing Att Cmp Yds TD Lg IN 215 42 M. Mariota 1 1 15 15 215 42 1 78.5 Total 1

Receiving No TD Yds Lg 15.3 D.Walker 61 R.Matthews 3 43 14.3 20 0 E.Decker 3 32 10.7 16 0 J.Smith 2 30 15.0 32 T. Taylor 42 42.0 42 0 C.Davis 4 4.0 0 D.Murray 3 3.0 3 0 15 215 42 Total 14.3 1 TD Interceptions Yds Lg

Leading Tacklers (Coaching Totals)

W. Woodyard 15-9-6; K. Byard 9-8-1; A. Williamson

8

2

10

8.0

2.0

5.0

Sacks: D. Morgan 1; B. Orakpo 1. FF: B. Orakpo 1; L. Sims 1. FR: E, Walden 1.

JAGUARS INDIVIDUAL STATISTICS

Rushing	Att	Yds	Avg	Lg	TD
L.Fournette	14	40	2.9	7	1
B. Bortles	4	29	7.3	11	0
C. Ivory	6	17	2.8	6	0
C. Grant	1	13	13.0	13	0
Total	25	99	4.0	13	1

Passing Att Cmp Yds TD Lg IN B. Bortles 20 223 29 2 63.7 1 Total 20 223 29 2 63.7

Receiving	No	Yds	Avg	Lg	TD
M.Lee	7	76	10.9	19	0
A.Hurns	6	82	13.7	20	1
C.Ivory	3	31	10.3	29	0
L.Fournette	2	21	10.5	11	0
K.Cole	2	13	6.5	11	0
Total	20	223	11.2	29	1
Interceptions	No	Yds	Ava	La	TD

T. Smith 2 2.0 0 0

Leading Tacklers (Press Box Totals)

T. Smith 8-6-2; A. Bouye 6-6-0; B. Church 6-6-0.

Sacks: M. Jack 1. FF: None FR: None

2017 Review Tennessee Titans 2018 Media Guide

2017 TITANS GAME-BY-GAME SUMMARIES



Titans 33, Seahawks 27 Week 3 • Sunday, Sept. 24, 2017 • 12 p.m. CT • Nissan Stadium



GAME RECAP

The Titans returned home in Week 3 of the 2017 season to host the Seattle Seahawks for the first time since 2005. Tennessee improved to 2-1 on the season with a

The first quarter saw eight straight punts from both teams, four from Tennessee and four from Seattle. LBs Jayon Brown and Wesley Woodyard made crucial third down stops that halted the Seattle offense.

QB Marcus Mariota converted a third down on a 17-yard pass to WR Eric Decker to close out the first quarter. On the first play of the second quarter, Mariota ran the ball in for a touchdown but it was called back due to a holding penalty on Decker. Tennessee was forced to settle for a 24-yard field goal by K Ryan Succop to put the Titans on the board 3-0

The Tennessee defense took the field and forced Seattle's fifth consecutive threeand-out. After a late hit by Sherman on Mariota that caused an on-field scuffle, the Titans offense lengthened the lead to 6-0 on a 37-yard field goal by Succop.

In the second quarter, CB Adoree' Jackson returned a punt 80 yards for a score, but the touchdown was nullified due to a penalty. Seahawks QB Russell Wilson hit WR Doug Baldwin for a four-yard touchdown, but Tennessee responded with another field goal to put the Titans back on top 9-7 heading into halftime

In the third stanza, Mariota connected with both WR Rishard Matthews for a 55yard score and TE Jonnu Smith for a 24-yard touchdown, increasing the Titans lead to 23-14. RB DeMarco Murray also ran in a 75-yard score, which tied for his secondlongest career rush, to increase the margin to 30-14.

In the fourth quarter, Seattle added a pair of touchdowns by both TE Luke Willson and WR Paul Richardson, but failed to execute a two point conversion. Succop converted his fourth field goal of the day as Tennessee sealed a 33-27 home victory.

SCORING					
	1	2	3	4	Final
Seattle	0	7	7	13	27
Tennessee	0	9	21	3	33

TEAM	SCORING PLAY	TIME
Titans	R.Succop 24 yd. Field Goal	2-13:23
Titans	R.Succop 37 yd. Field Goal	2-5:51
Seahawks	D.Baldwin 4 yd. pass from R.Wilson (B.Walsh kick)	2-1:15
Titans	R.Succop 47 yd. Field Goal	2-0:00
Seahawks	C.Carson 10 yd. pass from R.Wilson (B.Walsh kick)	3-10:09
Titans	R.Matthews 55 yd. pass from M.Mariota (R.Succop kick)	3-7:34
Titans	J.Smith 24 yd. pass from M.Mariota (R.Succop kick)	3-3:50
Titans	D.Murray 75 yd. run (R.Succop kick)	3-1:34
Seahawks	L.Willson 27 yd. pass from R.Wilson (pass failed)	4-13:59
Titans	R.Succop 35 yd. Field Goal	4-10:00
Seahawks	P.Richardson 8 yd. pass from R.Wilson (B.Walsh kick)	4-1:50

Missed FGs: None Attendance: 69,127 Time of Game: 3:19

Weather: Sunny, 88° F, wind 4 mph

Referee: Ronald Torbert



TEAM STATISTICS

	Seahawks	Titans
TOTAL FIRST DOWNS	24	21
THIRD DOWN EFFICIENCY	4-14-29%	4-14-29%
FOURTH DOWN EFFICIENCY	1-2-50%	0-0-0%
TOTAL NET YARDS	433	420
Plays - Avg.	72-6.0	67-6.3
NET YARDS RUSHING	69	195
Rushes - Avg.	22-3.1	35-5.6
NET YARDS PASSING	364	225
Sacks - Yards Lost	1-9	0-0
PASS ATT-COMP-INT	49-29-0	32-20-0
PUNTS - Avg.	8-48.5	6-56.8
PUNT RETURNS - Yards	3-32	5-51
KICKOFFS RETURNS - Yards	0-0	2-27
INTERCEPTIONS - Yards	0-0	0-0
PENALTIES Number and Yards	11-98	5-45
FUMBLES - Lost	3-0	0-0
TOUCHDOWNS	4	3
EXTRA POINTS Made-Attempts	3-4	3-3
FIELD GOALS Made-Attempts	0-0	4-4
RED ZONE EFFICIENCY	3-4-75%	0-3-0%
GOAL TO GO EFFICIENCY	2-2-100%	0-0-0%
SAFETIES	0	0
GIVEAWAYS	0	0
TAKEAWAYS	0	0
TIME OF POSSESSION	27:19	32:41

SEAHAV	SEAHAWKS STARTERS					TITANS STARTERS				
OFFENS	E	DEFE	NSE		OFF	ENS	E	DEFE	NSE	
WR 89	D.Baldwin	LDE	72	M.Bennett	WR	18	R.Matthews	DE	90	D.Jones
LT 70	R.Odhiambo	LDT	90	J.Reed	TE	82	D.Walker	DT	99	J.Casey
LG 78	L.Joeckel	RDT	91	S.Richardson	LT	77	T.Lewan	OLB	91	D.Morgan
C 68	J.Britt	RDE	56	C.Avril	LG	67	Q.Spain	ILB	59	W.Woodyard
RG 75	O.Aboushi	OLB	57	M.Wilhoite	С	60	B.Jones	ILB	54	A.Williamson
RT 76	G.Ifedi	MLB	54	B.Wagner	RG	64	J.Kline	OLB	98	B.Orakpo
TE 88	J.Graham	OLB	50	K.Wright	RT	78	J.Conklin	CB	25	A.Jackson
WR 10	P.Richardson	LCB	25	R.Sherman	TE	81	J.Smith	SS	21	D.Searcy
QB 3	R.Wilson	RCB	20	J.Lane	QB	8	M.Mariota	FS	31	K.Byard
WR 16	T.Lockett	SS	31	K.Chancellor	FB	45	J.Fowler	CB	26	L.Ryan
RB 32	C.Carson	FS	29	E.Thomas	RB	29	D.Murray	CB	36	L.Sims

Rushing		Att	Yds	Ava		۱a	TD
C.Carson		11	34	3.1		<u>Lg</u> 7	0
			٠.			•	-
R.Wilson		7	26	3.7		11	0
C.Prosise		4	9	2.3		6	0
Total		22	69	3.1		11	0
Passing	Att	Cmp	Yds	TD	Lg	IN	Rt
R. Wilson	49	29	373	4	46	01	110.3
Total	49	29	373	4	46	01	10.3
Danah dana		NI-	Vala	A			TD
Receiving		No 10	Yds	Avg		Lg	TD
D.Baldwin		10	105	10.5		36	1
J.Graham		7	72	10.3		26	0
C.Prosise		3	65	21.7		46	0
L.Willson		3	53	17.7		27	1
P.Richardson		2	30	15.0		22	1
T.Lockett		2	30	15.0		16	0
C.Carson		2	18	9.0		10	1
Total		29	373	12.9		46	4
Interceptions		No	Yds	Avg		Lq	TD
None							
Total		0	0	-		-	0
Leading Tacklers (Press Box Totals)							

B. Wagner 11-8-3; K. Wright 8-5-3; K. Chancellor

Sacks: None FF: None FR: None

TITANS INDIVIDUAL STATISTICS

Rushing	Att	Yds	Avg	Lg	TD
D.Murray	14	115	8.2	75	1
D.Henry	13	54	4.2	25	0
M.Mariota	7	27	3.9	10	0
T.Taylor	1	-1	-1.0	-1	0
Total	35	195	5.6	75	1

Passing Att Cmp Yds TD Lg IN M. Mariota 20 225 2 55 Total 20 225 2 55 0104.3

Receiving	No	Yds	Avg	Lg	TD
R.Matthews	6	87	14.5	55	1
E.Decker	4	49	12.3	17	0
D.Walker	4	31	7.8	11	0
T.Taylor	2	16	8.0	11	0
J.Smith	1	24	24.0	24	1
D.Henry	1	10	10.0	10	0
D.Murray	1	5	5.0	5	0
P.Supernaw	1	3	3.0	3	0
Total	20	225	11.3	55	2

Interceptions Lg TD

Leading Tacklers (Coaching Totals)

W. Woodyard 13-9-4; A. Williamson 8-6-2; L. Ryan

Sacks: E. Walden 1 FF: None FR: None

2017 TITANS GAME-BY-GAME SUMMARIES



Titans 14, Texans 57 Week 4 • Sunday, Oct. 1, 2017 • 12 p.m. CT • NRG Stadium



GAME RECAP

In Week 4 of the 2017 season, the Titans traveled to Houston to face the defending AFC South champions and fell to the Texans by a score of 57-14.

QB Marcus Mariota threw an interception to S Andre Hal on the Titans opening drive and the Texans capitalized by scoring on a two-yard rush by rookie QB Deshaun Watson. On the following Houston possession, the Texans raised the lead to 14-0 on an eight-yard pass from Watson to wide receiver DeAndre Hopkins. The Texans added a third touchdown on the first play of the second quarter, a 16-yard score from Watson to WR Will Fuller V to increase the lead to 21-0. Mariota put the Titans on the board in the second stanza with a 34-yard rushing touchdown, cutting Houston's lead to 21-7.

DT Jurrell Casey manufactured a third-down sack on Watson but Houston K Ka'imi Fairburn was able to convert a 50-yard field goal to put Houston up 24-7. The Titans cut the lead to 10 points on a Mariota two-yard touchdown run. After rookie CB Adoree' Jackson was called for defensive pass interference, Houston took over at the Tennessee one-yard line as Watson ran in his second rushing touchdown of the day. Fairburn missed the extra point as Houston extended its lead to 30-14.

After Mariota threw his second pick to Hal, S Kevin Byard returned the favor by intercepting Watson in the red zone to halt Houston's drive and end the first half. Houston opened the second half with an eight-minute, 14-play scoring drive, which culminated in Fuller's second score as Houston went up 37-14. In the third quarter, QB Matt Cassel took over as Mariota exited the game with a hamstring injury.

Texans RB Lamar Miller added an eight-yard receiving touchdown in the fourth as Houston extended the lead to 44-14. Cassel turned the ball over on three straight possessions, first on an interception to Texans S Marcus Gilchrist, then on a pick six to LB Dylan Cole and finally he fumbled the ball while being sacked. Houston converted another field goal in the fourth and finished the game with a 57-14 victory.

SCORING					
	1	2	3	4	Final
Tennessee	0	14	0	0	14
Houston	14	16	7	20	57

TEAM	SCORING PLAY	TIME
Texans	L.Miller 2 yd. run (K.Fairbairn kick) 1-12:13	
Texans	D.Hopkins 8 yd. pass from D.Watson (K.Fairbairn kick)	1-5:09
Texans	W.Fuller V 16 yd. pass from D.Watson (K.Fairbairn kick)	2-14:54
Titans	M.Mariota 34 yd. run (R.Succop kick)	2-11:44
Texans	K.Fairbairn 50 yd. Field Goal	2-6:01
Titans	M.Mariota 2 yd. run (R.Succop kick)	2-1:50
Texans	D.Watson 1 yd. run (kick failed, wl)	2-1:19
Texans	W.Fuller V 10 yd. pass from D.Watson (K.Fairbairn kick)	3-6:51
Texans	L.Miller 8 yd. pass from D.Watson (K.Fairbairn kick)	4-11:19
Texans	K.Fairbairn 40 yd. Field Goal	4-8:39
Texans	D.Cole 25 yd. interception return (K.Fairbairn kick)	4-8:31
Texans	K.Fairbairn 33 yd. Field Goal	4-3:34

Missed FGs: None Attendance: 71,804 Time of Game: 2:56

Weather: Sunny, 87° F, wind 3 mph

Referee: Jeff Triplette



TEAM STATISTICS

	Titans	Texans
TOTAL FIRST DOWNS	9	33
THIRD DOWN EFFICIENCY	2-8-25%	6-12-50%
FOURTH DOWN EFFICIENCY	0-0-0%	1-1-100%
TOTAL NET YARDS	195	445
Plays - Avg.	41-4.8	78-5.7
NET YARDS RUSHING	86	173
Rushes - Avg.	19-4.5	42-4.1
NET YARDS PASSING	109	272
Sacks - Yards Lost	2-8	2-11
PASS ATT-COMP-INT	20-10-4	34-25-1
PUNTS - Avg.	5-49.2	2-61.0
PUNT RETURNS - Yards	1-3	3-4
KICKOFFS RETURNS - Yards	3-71	1-42
INTERCEPTIONS - Yards	1-7	4-45
PENALTIES Number and Yards	6-88	3-20
FUMBLES - Lost	1-1	0-0
TOUCHDOWNS	2	7
EXTRA POINTS Made-Attempts	2-2	6-7
FIELD GOALS Made-Attempts	0-0	3-3
RED ZONE EFFICIENCY	1-1-100%	6-9-67%
GOAL TO GO EFFICIENCY	1-1-100%	5-5-100%
SAFETIES	0	0
GIVEAWAYS	5	1
TAKEAWAYS	1	5
TIME OF POSSESSION	20:19	39:41

TITANS STARTERS			TEX	ANS	STARTERS			
OFFENSE	DEFENSI		OFF	ENS	E	DEFE	NSE	.
TE 81 J.Smith	DE 90	D.Jones	WR	10	D.Hopkins	RDE	93	J.Heath
TE 82 D.Walker	NT 96	S.Williams	LT	74	C.Clark	NT	98	D.Reader
LT 77 T.Lewan	DT 99	J.Casey	LG	71	X.Su'a-Filo	LDE	99	J.Watt
LG 67 Q.Spain	OLB 91	D.Morgan	С	66	N.Martin	SAM	59	W.Mercilus
C 60 B.Jones	ILB 59	W.Woodyard	RG	79	J.Allen	WILL	55	B.McKinney
RG 64 J.Kline	ILB 54	A.Williamson	RT	68	B.Giacomini	MIKE	41	Z.Cunningham
RT 78 J.Conklin	OLB 98	B.Orakpo	TE	84	R.Griffin	JACK	90	J.Clowney
WR 87 E.Decker	CB 25	A.Jackson	WR	15	W.Fuller V	LCB	24	J.Joseph
QB 8 M.Mariota	SS 21	D.Searcy	QB	4	D.Watson	RCB	25	K.Jackson
TE 71 D.Kelly	FS 31	K.Byard	WR	12	B.Ellington	FS	29	A.Hal
RB 29 D.Murray	CB 26	L.Ryan	RB	26	L.Miller	SS	21	M.Gilchrist

0

TITANS	INDIVIDUAL	STATISTICS

Rushing		Att `	Yds	Avg		Lg	TD
M.Mariota		4	39	9.8		34	2
D.Murray		7	31	4.4		9	0
D.Henry		6	7	1.2		3	0
T.Taylor		1	6	6.0		6	0
D.Fluellen		1	3	3.0		3	0
Total		19	86	4.5		34	2
Passing	Att	Cmp	Yds	TD	Lg	IN	Rt
M. Mariota	10	6	96	0	28	2	52.5
M Cassel	10	4	21	0	10	2	8.3

Receiving	No	Yds	Avg	Lg	TD
D.Walker	3	51	17.0	21	0
R.Matthews	3	49	16.3	28	0
E.Decker	2	13	6.5	7	0
D.Murray	2	4	2.0	4	0
Total	10	117	11.7	28	0
l	NI-	V-I-	A		TD

Total

10 117 0 28

Interceptions	No	Yds	Avg	Lg	T
K. Byard	1	7	7.0	7	
Total	1	7	7.0	7	

Leading Tacklers (Coaching Totals)
W. Woodyard 12-4-8; K. Byard 10-5-5; A. Williamson 8-4-4

Sacks: J. Casey 1; D. Morgan 1 FF: None FR: None

TEXANS INDIVIDUAL STATISTICS

Rushing	Att	Yds	Avg	Lg	TD
L.Miller	19	75	3.9	9	1
D.Foreman	13	45	3.5	16	0
D.Watson	4	24	6.0	10	1
B.Ellington	1	13	13.0	13	0
A.Blue	4	12	3.0	8	0
W.Fuller V	1	4	4.0	4	0
Total	42	173	4.1	16	2

Passing	Att	Cmp	Yds	TD	Lg	IN	Rt
D. Watson	34	25	283	4	35	11	25.0
T. Savage	0	0	0	0	0	0	0.0
Total	34	25	283	4	35	11	25.0

Receiving	ON	rus	Avg	Lg	עו
D.Hopkins	10	107	10.7	21	1
L.Miller	4	56	14.0	32	1
W.Fuller V	4	35	8.8	16	2
B.Ellington	3	44	14.7	35	0
S.Anderson	2	28	14.0	17	0
R.Griffin	2	13	6.5	7	0
Total	25	283	11.3	35	4

Interceptions	No	Yds	Avg	Lg	TD
A. Hal	2	3	1.5	3	0
D. Cole	1	25	25.0	25	1
M. Gilchrist	1	17	17.0	17	0
Total	4	45	11.3	25	1

Leading Tacklers (Press Box Totals)

D. Cole 5-3-2; A. Hal 4-1-3; M. Gilchrist 3-3-0

Sacks: D. Cole 1; J. Clowney 1 FF: J. Clowney 1 FR: B. Dunn 1

2017 Review Tennessee Titans 2018 Media Guide

2017 TITANS GAME-BY-GAME SUMMARIES



Titans 10, Dolphins 16 Week 5 • Sunday, Oct. 8, 2017 • 1 p.m. ET • Hard Rock Stadium



GAME RECAP

In Week 5 of the 2017 season the Titans went on the road to face the Miami Dolphins and were defeated by a score of 16-10.

With QB Marcus Mariota battling a hamstring injury, QB Matt Cassel made his first start of the season. Cassel was 21-of-32 passing for 141 yards and one touchdown.

In the first quarter, RB **DeMarco Murray** fumbled the ball on second-and-13 to give possession back to Miami at the Tennessee 42-yard line. After a third down pass break up by CB Adoree' Jackson on what would have been a Dolphins touchdown, Miami was forced to settle for a 41-yard field goal by K Cody Parkey to get on the board first, 3-0.

On the following drive Cassel completed a 59-yard touchdown pass to TE Delanie Walker, however the score was nullified due to an offensive pass interference call on TE Jonnu Smith. Two snaps later, Cassel was sacked by Dolphins LB Kiko Alonso and fumbled the ball. Dolphins S Reshad Jones scooped up the ball and returned it for a 38-yard touchdown and put Miami ahead 10-0 late in the first quarter.

In the second quarter, Jackson forced Dolphins RB Jay Ajayi to fumble the ball. It was recovered by S Kevin Byard to set up a 45-yard field goal by K Ryan Succop and put Tennessee on the board, 10-3.

The third stanza saw WR Rishard Matthews make a 17-yard, third down catch to keep the chains moving. WR Eric Decker caught two back-to-back seven-yard passes, followed by a nine-yard rush by Murray. TE Phillip Supernaw registered his first career touchdown, an 11-yard reception, and Succop converted the extra point attempt as the Titans tied the game 10-10.

In the fourth quarter, Dolphins WR Jarvis Landry tacked on a six-yard touchdown but the extra point attempt failed. Tennessee couldn't manufacture a comeback and eventually fell to the Dolphins by a final score of 16-10.

SCORING						
	1	2	3	4	Final	
Tennessee	0	3	7	0	10	
Miami	10	0	0	6	16	

ILAM	SCORING PLAY	IIME	
Dolphins	C.Parkey 41 yd. Field Goal	1-0:53	
Dolphins	R.Jones 38 yd. fumble return	1-0:06	
Titans	R.Succop 45 yd. Field Goal	2-9:37	
Titans	P.Supernaw 11 yd. pass from M.Cassel (R.Succop kick)	3-7:17	
Dolphins	J.Landry 6 yd. pass from J.Cutler (kick failed, wr)	4-10:33	

Missed FGs: None Attendance: 65.135 Time of Game: 3:13

Weather: Sunny, 89° F, wind ESE 9 mph

Referee: Bill Vinovich



TEAM STATISTICS

	Titans	Dolphins
TOTAL FIRST DOWNS	14	12
THIRD DOWN EFFICIENCY	2-13-15%	5-15-33%
FOURTH DOWN EFFICIENCY	0-0-0%	0-0-0%
TOTAL NET YARDS	188	178
Plays - Avg.	58-3.2	59-3.0
NET YARDS RUSHING	69	100
Rushes - Avg.	20-3.5	31-3.2
NET YARDS PASSING	119	78
Sacks - Yards Lost	6-22	1-14
PASS ATT-COMP-INT	32-21-0	27-12-1
PUNTS - Avg.	10-54.9	9-51.0
PUNT RETURNS - Yards	2-14	7-47
KICKOFF RETURNS - Yards	2-39	2-44
Interceptions - Yards	1-14	0-0
PENALTIES Number and Yards	11-77	5-23
FUMBLES - Lost	2-2	1-1
TOUCHDOWNS	1	2
EXTRA POINTS Made-Attempts	1-1	1-2
FIELD GOALS Made-Attempts	1-1	1-1
RED ZONE EFFICIENCY	1-1-100%	1-1-100%
GOAL TO GO EFFICIENCY	1-1-100%	1-1-100%
SAFETIES	0	0
GIVEAWAYS	2	2
TAKEAWAYS	2	2
TIME OF POSSESSION	30:15	29:45

TITANS STARTERS	DOLPHINS STARTERS							
OFFENSE	DEFENSE		OFF	ENS	E	DEF	ENSE	
WR 18 R.Matthews	DE 90	D.Jones	WR	10	K.Stills	DE	50	A.Branch
TE 82 D.Walker	DT 99	J.Casey	LT	67	L.Tunsil	DT	93	N.Suh
LT 77 T.Lewan	OLB 91	D.Morgan	LG	65	A.Steen	DT	56	D.Godchaux
LG 67 Q.Spain	ILB 59	W.Woodyard	С	51	M.Pouncey	DE	91	C.Wake
C 60 B.Jones	ILB 54	A.Williamson	RG	74	J.Bushrod	LB	47	K.Alonso
RG 64 J.Kline	OLB 98	B.Orakpo	RT	70	J.James	LB	58	R.Maualuga
RT 78 J.Conklin	CB 25	A.Jackson	TE	80	A.Fasano	LB	94	L.Timmons
WR 13 T.Taylor	CB 36	L.Sims	QB	6	J.Cutler	CB	30	C.Tankersley
QB 16 M.Cassel	SS 21	D.Searcy	RB	23	J.Ajayi	CB	25	X.Howard
TE 81 J.Smith	FS 31	K.Byard	WR	14	J.Landry	S	20	R.Jones
RB 29 D.Murray	CB 26	L.Ryan	WR	11	D.Parker	S	29	N.Allen

Rushing		Att	Yds	Avg		Lg	TD
D.Murray		14	58	4.1		13	0
D.Henry		4	9	2.3		11	0
T.Taylor		1	5	5.0		5	0
R. Matthews		1	-3	-3.0		-3	0
Total		20	69	3.5		13	0
Passing	Att	Cmp	Yds	TD	Lg	IN	Rt
M. Cassel	32	21	141	1	17	0	85.5
Total	32	21	141	1	17	0	85.5
Receiving		No	Yds	Avg		Lg	TD
J.Smith		5	21	4.2		9	0
E.Decker		4	34	8.5		14	0
D.Murray		4	11	2.8		7	0
R.Matthews		3	34	11.3		17	0
D.Walker		3	25	8.3		12	0
D.C. in armain		2	16	0 0		44	4

TITANS INDIVIDUAL STATISTICS

R.Matthews	3	34	11.3	17	(
D.Walker	3	25	8.3	12	(
P.Supernaw	2	16	8.0	11	1
Total	21	141	6.7	17	1
Interceptions	No	Yds	Avg	Lg	TE
Interceptions T. Smith	No	Yds 14	Avg 14.0	Lg 14	TE
	No 1 1				TE
T. Smith	1	14	14.0	14	()

Leading Tacklers (Coaching Totals)

A. Williamson 10-7-3; W. Woodyard 9-5-4; D. Jones 6-6-0; D. Searcy 6-6-0

Sacks: J. Casey 1 FF: A. Jackson 1 FR: K. Byard

DOLPHINS INDIVIDUAL STATISTICS

Rushing	Att	Yds	Avg	Lg	TD
J.Ajayi	25	77	3.1	11	C
D.Williams	3	15	5.0	9	C
J.Cutler	2	8	4.0	9	C
K.Drake	1	0	0.0	0	C
Total	31	100	3.2	11	0

Rt
52.1
39.6
50.2

Receiving	No	Yds	Avg	Lg	TD
J.Landry	5	44	8.8	17	1
J.Ajayi	2	2	1.0	2	0
J.Thomas	1	15	15.0	15	0
D.Williams	1	13	13.0	13	0
K.Stills	1	13	13.0	13	0
D.Parker	1	6	6.0	6	0
J.Grant	1	-1	-1.0	-1	0
Total	12	92	7.7	17	1
Intercentions	No	Yds	Δνα	lα	TD

0 Leading Tacklers (Press Box Totals)

Total

K. Alonso 7-6-1; R. Jones 7-6-1; L. Timmons 7-6-1

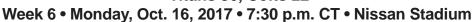
0

Sacks: A. Branch 2; K. Alonso 1; C. Harris 1; N. Suh 1; R. Jones 0.5; C. Wake 0.5 FF: K. Alonso 1; D. Godchaux 1 FR: R. Jones 2

2017 TITANS GAME-BY-GAME SUMMARIES



Titans 36, Colts 22





GAME RECAP

In Week 6 of the 2017 season, the Titans returned to Monday Night Football for the first time since 2014 as Tennessee hosted the AFC rival Indianapolis Colts. Tennessee snapped an 11-game losing streak against Indianapolis with a 36-22 victory. QB **Marcus Mariota** returned to game action after missing the previous contest with a hamstring injury.

The Titans got on the board 3:45 into the game as K Ryan Succop converted a 48-yard field goal on Tennessee's opening drive and in the process set an NFL record for most consecutive field goals made under 50 yards. Indianapolis responded as Colts K Adam Vinatieri kicked a 36-yard field goal on the following possession to tie the game, 3-3. Tennessee found its way into the red zone again in the first quarter, but was forced to settle for another field goal as Succop extended the Titans lead, 6-3.

On the first drive of the second quarter, Indianapolis took a 10-6 lead as Colts QB Jacoby Brissett tossed an eight-yard touchdown pass to Colts TE Jack Doyle. Succop converted his third field goal of the day as the Titans narrowed the score, 10-9. The Colts answered back with Vinatieri's second field goal of the day to increase Indianapolis' lead 13-9 to end the first half.

In the third quarter, Mariota threw an interception on the Titans first possession and Colts SLB **John Simon** returned it 26 yards for a touchdown. The extra point attempt failed as Indianapolis went up 19-9. Succop converted a pair of field goals from 48 yards and 23 yards as the Titans edged closer with a score of 19-15.

Tennessee scored its first touchdown of the day in the fourth quarter on a three-yard rushing score by RB **DeMarco Murray** to give the Titans a 22-19 lead. After a big third-down stop by LB **Jayon Brown**, Indianapolis was held to a 52-yard field goal to tie the game at 22-22.

After two back-to-back first down receptions by WR **Eric Decker**, Mariota hit WR **Taywan Taylor** for a 53-yard touchdown as Tennessee took the lead back, 29-22. RB **Derrick Henry** added a 72-yard insurance touchdown run as the Titans defeated the Colts by a score of 36-22.

SCORING					
	1	2	3	4	Final
Indianapolis	3	10	6	3	22
Tennessee	6	3	6	21	36

TEAM	SCORING PLAY	TIME
Titans	R.Succop 48 yd. Field Goal	1-11:15
Colts	A.Vinatieri 36 yd. Field Goal	1-6:45
Titans	R.Succop 32 yd. Field Goal	1-0:47
Colts	J.Doyle 8 yd. pass from J.Brissett (A.Vinatieri kick)	2-10:54
Titans	R.Succop 40 yd. Field Goal	2-4:10
Colts	A.Vinatieri 25 yd. Field Goal	2-0:14
Colts	J.Simon 26 yd. interception return (kick failed, hlu)	3-13:50
Titans	R.Succop 48 yd. Field Goal	3-9:43
Titans	R.Succop 23 yd. Field Goal	3-4:35
Titans	D.Murray 3 yd. run (R.Succop kick)	4-10:01
Colts	A.Vinatieri 52 yd. Field Goal	4-7:27
Titans	T.Taylor 53 yd. pass from M.Mariota (R.Succop kick)	4-5:29
Titans	D.Henry 72 yd. run (R.Succop kick)	4-0:47

Missed FGs: None Attendance: 63,888 Time of Game: 3:12

Weather: Clear, 57° F, wind NE 7 mph

Referee: Walt Anderson



TEAM STATISTICS

	Colts	Titans
TOTAL FIRST DOWNS	18	25
THIRD DOWN EFFICIENCY	2-9-22%	6-13-46%
FOURTH DOWN EFFICIENCY	0-1-0%	1-1-100%
TOTAL NET YARDS	297	473
Plays - Avg.	57-5.2	67-7.1
NET YARDS RUSHING	85	168
Rushes - Avg.	19-4.5	34-4.9
NET YARDS PASSING	212	305
Sacks - Yards Lost	1-0	1-1
PASS ATT-COMP-INT	37-21-0	32-23-1
PUNTS - Avg.	3-53.3	1-44.0
PUNT RETURNS - Yards	0-0	2-15
KICKOFF RETURNS - Yards	5-157	2-46
Interceptions - Yards	1-26	0-0
PENALTIES Number and Yards	5-51	4-45
FUMBLES - Lost	1-1	0-0
TOUCHDOWNS	2	3
EXTRA POINTS Made-Attempts	1-2	3-3
FIELD GOALS Made-Attempts	3-3	5-5
RED ZONE EFFICIENCY	1-4-25%	1-3-33%
GOAL TO GO EFFICIENCY	1-2-50%	1-2-50%
SAFETIES	0	0
GIVEAWAYS	1	1
TAKEAWAYS	1	1
TIME OF POSSESSION	24:07	35:53

COLTS STARTERS		TITANS STARTERS	
OFFENSE	DEFENSE	OFFENSE	DEFENSE
WR 13 T.Hilton	DE 96 H.Anderson	WR 18 R.Matthews	DE 90 D.Jones
LT 74 A.Castonzo	NT 99 A.Woods	TE 82 D.Walker	DT 99 J.Casey
LG 67 J.Vujnovich	DT 95 J.Hankins	LT 77 T.Lewan	OLB 91 D.Morgan
C 78 R.Kelly	SLB 51 J.Simon	LG 67 Q.Spain	ILB 59 W.Woodyard
RG 62 L.Clark	MIKE 44 A.Morrison	C 60 B.Jones	ILB 54 A.Williamson
RT 73 J.Haeg	WILL 57 J.Bostic	RG 64 J.Kline	OLB 98 B.Orakpo
TE 84 J.Doyle	RUSH93 J.Sheard	RT 78 J.Conklin	CB 25 A.Jackson
WR 10 D.Moncrief	LCB 30 R.Melvin	WR 87 E.Decker	SS 21 D.Searcy
QB 7 J.Brissett	SS 41 M.Farley	QB 8 M.Mariota	CB 36 L.Sims
RB 23 F.Gore	FS 29 M.Hooker	WR 13 T.Taylor	FS 31 K.Byard
WR 17 K.Aiken	RCB 21 V.Davis	RB 29 D.Murray	CB 26 L.Ryan

Rushing

D. Henry

Total

Total

Interceptions

COLTS INDIVIDUAL STATISTICS

Rushing

Total

10		49	4.9		12	U
2		18	9.0		22	0
4		15	3.0		7	0
3		3	1.0		5	0
19		85	4.3		22	0
Att	Cm	yds o	TD	Lg	IN	Rt
37	2	1 212	1	23	0	82.3
37	2	1 212	1	23	0	82.3
	No	Yds	Avg		Lg	TD
	No 7	Yds 50	Avg 7.1		Lg 11	<u>TD</u>
	7	50	7.1		11	1
	7 5	50 67	7.1 13.4		11 23	1 0
	7 5 4	50 67 37	7.1 13.4 9.3		11 23 16	1 0 0
	7 5 4 2	50 67 37 21	7.1 13.4 9.3 10.5		11 23 16 14	1 0 0 0
	7 5 4 2	50 67 37 21 18	7.1 13.4 9.3 10.5 9.0		11 23 16 14 11	1 0 0 0
	7 5 4 2 2	50 67 37 21 18 19	7.1 13.4 9.3 10.5 9.0 19.0		11 23 16 14 11 19	1 0 0 0 0
	37	2 4 3 19 Att Cmj 37 2	2 18 4 15 3 3 19 85 Att Cmp Yds 37 21 212	2 18 9.0 4 15 3.0 3 3 1.0 19 85 4.3 Att Cmp Yds TD 37 21 212 1	2 18 9.0 4 15 3.0 3 1.0 19 85 4.3 4 15	2 18 9.0 22 4 15 3.0 7 3 3 1.0 5 19 85 4.3 22 Att Cmp Yds TD Lg IN 37 21 212 1 23 0

Leading Tacklers (Press Box Totals)

J. Simon 11-6-5; M. Farley 7-4-3; A. Morrison 7-4-3

26

26.0

26

Sacks: J. Simon 1 FF: None FR: None

TITANS INDIVIDUAL STATISTICS

131

2	-	
D. Murray 12 40 3.3	7	1
M. Mariota 2 0 0.0	1	0
D. Walker 1 -3 -3.0	-3	0
Total 34 168 4.9	72	2
Passing Att Cmp Yds TD Lg	IN	Rt
M Mariota 32 23 306 1 53	1	99.2
M. Mariota 32 23 306 1 53		
Total 32 23 306 1 53	1	99.2
	1	99.2
Total 32 23 306 1 53	1 _g	99.2 TD
Total 32 23 306 1 53 Receiving No Yds Avg L		
Total 32 23 306 1 53 Receiving No Yds Avg I E.Decker 7 88 12.6 2	_g	TD
Receiving No Yds Avg L E.Decker 7 88 12.6 2 R.Matthews 4 69 17.3 2	_g 27	TD 0
Receiving No Yds Avg I E.Decker 7 88 12.6 2 R.Matthews 4 69 17.3 2 D.Murray 4 47 11.8 4	_g 27 27	TD 0 0
Receiving No Yds Avg I E.Decker 7 88 12.6 2 R.Matthews 4 69 17.3 2 D.Murray 4 47 11.8 2 D.Walker 4 17 4.3 4	_g 27 27 18	TD 0 0 0
Receiving No Yds Avg I E.Decker 7 88 12.6 2 R.Matthews 4 69 17.3 2 D.Wurray 4 47 11.8 2 D.Walker 4 17 4.3 3 T.Taylor 2 61 30.5 3	_g 27 27 18	TD 0 0 0 0

Leading Tacklers (Coaching Totals)

W. Woodyard 11-7-4; A. Williamson 6-4-2; K. Byard 6-3-3

0

13.3

TD

Sacks: W. Woodyard 1 FF: A. WIlliamson 1 FR: W. Woodyard 1

2017 TITANS GAME-BY-GAME SUMMARIES



Titans 12, Browns 9

Week 7 • Sunday, Oct. 22, 2017 • 1:00 p.m. ET • FirstEnergy Stadium



GAME RECAP

In Week 7 of the 2017 season, Tennessee traveled to Cleveland to take on the Browns and won in overtime by a score of 12-9.

On the Titans opening drive, the first snap was an 18-yard completion from QB Marcus Mariota to WR Rishard Matthews. Tennessee moved the ball efficiently, but was forced to settle for a 43-yard field goal by K Ryan Succop to take an early 3-0 lead. The Titan defense forced Cleveland to go three-and-out on its first two possessions.

In the second quarter, Mariota threw a 12-yard pass to TE Delanie Walker who caught the ball and was initially ruled down by contact. Cleveland challenged the call and the ruling on the field was reversed as Walker was charged with a fumble, recovered by Cleveland. The Browns took possession at the Tennessee 40-yard line but the Titans defense was able to hold the Browns to a 31-yard field goal to tie the game, 3-3.

On Tennessee's second scoring drive, Mariota scrambled for eight yards on a thirdand-seven and RB DeMarco Murray carried for 16 yards for back-to-back first downs. The Titans were held to another field goal as Tennessee took a 6-3 lead. With 30 seconds remaining in the first half and Cleveland driving the ball down the field, S Kevin Byard intercepted Browns QB DeShone Kizer to give Tennessee possession and preserve a lead heading into halftime.

During the Browns' third quarter opening drive, Byard picked off Kizer again for his second interception of the day. However, Tennessee was unable to capitalize on the turnover as an unsuccessful fourth-and-goal attempt left the score unchanged. Kizer was benched in the third quarter in favor of Browns QB Cody Kessler, who led Cleveland on a scoring drive that culminated in a 47-yard field goal to tie the game, 6-6.

Tennessee responded with a fourth-quarter, 46-yard field goal to retake a 9-6 lead. Byard recorded an interception hat trick as he picked off Kessler for 23 yards, marking the first time a Titan tallied three picks in one game since 2007. With 51 seconds left in regula-

tion, Kessler led the Browns on a field goal scoring drive to tie the game at 9-9 and send the contest into overtime. After three consecutive three-and-outs, two by Cleveland and one by Tennessee, Mariota was able to engineer a seven-play, 20-yard scoring drive as Succop nailed his fourth field goal of the day to seal a 12-9 Titans victory.

SCORING	3					
	1	2	3	4	OT	Final
Tennesse	ee 3	3	0	3	3	12
Cleveland	d 0	3	3	3	0	9
TEAM	SCORING PL	AY				TIME
Titans	R.Succop 43 y	d. Field (Goal			1-8:38
Browns	Z.Gonzalez 31	yd. Field	d Goal			2-8:31
Titans	R.Succop 23 y	d. Field (Goal			2-1:37
Browns	Z.Gonzalez 47	yd. Field	d Goal			3-4:25
Titans	,					
Browns	Z.Gonzalez 54	yd. Field	d Goal			4-0:47
Titans	R.Succop 47 y	d. Field	Goal			5-1:55

Missed FGs: R. Succop 53WL

Attendance: 59,061 Time of Game: 3:14

Weather: Sunny, 74° F, wind S 12 mph

Referee: Terry McAulay



TEAM STATISTICS

	Titans	Browns
TOTAL FIRST DOWNS	16	19
THIRD DOWN EFFICIENCY	5-17-29%	3-13-23%
FOURTH DOWN EFFICIENCY	0-1-0%	1-2-50%
TOTAL NET YARDS	269	284
Plays - Avg.	68-4.0	67-4.2
NET YARDS RUSHING	80	66
Rushes - Avg.	32-2.5	26-2.5
NET YARDS PASSING	189	218
Sacks - Yards Lost	2-14	2-17
PASS ATT-COMP-INT	34-21-0	39-22-3
PUNTS - Avg.	4-52.0	4-44.5
PUNT RETURNS - Yards	3-20	3-13
KICKOFF RETURNS - Yards	0-0	1-30
Interceptions - Yards	3-60	0-0
PENALTIES Number and Yards	5-35	12-81
FUMBLES - Lost	1-1	0-0
TOUCHDOWNS	0	0
EXTRA POINTS Made-Attempts	0-0	0-0
FIELD GOALS Made-Attempts	4-5	3-3
RED ZONE EFFICIENCY	0-2-0%	0-1-0%
GOAL TO GO EFFICIENCY	0-2-0%	0-0-0%
SAFETIES	0	0
GIVEAWAYS	1	3
TAKEAWAYS	3	1
TIME OF POSSESSION	35:23	32:42

TITANS STARTE	RS		BRO	<u>NWC</u>	S STARTERS	3		
OFFENSE	DEFENSE		OFF	ENS	Ε	DEFE	NSE	
WR 18 R.Matth	ews DE 90	D.Jones	WR	18	K.Britt	DE	95	M.Garrett
TE 82 D.Walke	er NT 96	S.Williams	LT	73	J.Thomas	DT	93	T.Coley
LT 77 T.Lewar	n DT 99	J.Casey	LG	75	J.Bitonio	DT	55	D.Shelton
LG 67 Q.Spair	OLB 91	D.Morgan	С	64	J.Tretter	DE	90	E.Ogbah
C 60 B.Jones	ILB 59	W.Woodyard	RG	70	K.Zeitler	WILL	58	C.Kirksey
RG 64 J.Kline	ILB 54	A.Williamson	RT	72	S.Coleman	MIKE	53	J.Schobert
RT 78 J.Conkl	n OLB 98	B.Orakpo	TE	86	R.Telfer	SAM	51	J.Collins
WR 87 E.Decke	er CB 25	A.Jackson	WR	80	R.Louis	CB	20	B.Boddy-Calhoun
QB 8 M.Mario	ta SS 21	D.Searcy	QB	7	D.Kizer	CB	21	J.Taylor
TE 81 J.Smith	FS 31	K.Byard	RB	34	I.Crowell	S	24	I.Campbell
RB 29 D.Murra	y CB 26	L.Ryan	FB	40	D.Vitale	S	26	D.Kindred

Rushing	Att	Yds	Avg	Lg	TD
D.Murray	18	59	3.3	16	0
D.Henry	13	13	1.0	9	0
M.Mariota	1	8	8.0	8	0

80

2.5

16 0

TITANS INDIVIDUAL STATISTICS

Passing	Att	Cmp	Yds	TD	Lg	IN	R
M. Mariota	34	21	203	0	23	0	78.
Total	34	21	203	0	23	0	78.
Receiving		No	Yds	Avg		Lg	TI
D.Walker		7	63	9.0		16	

Total

D. Wanter		00	0.0	10	U
T.Taylor	3	45	15.0	23	0
R.Matthews	3	40	13.3	18	0
D.Murray	3	17	5.7	9	0
J.Smith	2	22	11.0	14	0
D.Henry	2	11	5.5	8	0
E.Weems	1	5	5.0	5	0
Total	21	203	9.7	23	0
Interceptions	No	Yds	Avg	Lg	TD
K. Byard	3	60	20.0	28	0
Total	3	60	20.0	28	0

Leading Tacklers (Coaching Totals)

A. Williamson 15-9-6; W. Woodyard 12-10-2; D. Jones 6-5-1

Sacks: D. Morgan 1.5; B. Orakpo 0.5 FF: None FR: None

BROWNS INDIVIDUAL STATISTICS

Rushing	Att	Yds	Avg	Lg	TD
I. Crowell	17	35	2.1	7	0
D. Johnson	7	26	3.7	10	0
B. Treggs	1	6	6.0	6	0
C. Kessler	1	-1	-1.0	-1	0
Total	26	66	2.5	10	0

Passing	Att	Cmp	Yds	TD	Lg	IN	Rt
D. Kizer	20	12	114	0	19	2	36.2
C. Kessler	19	10	121	0	31	1	50.5
Total	39	22	235	0	31	3	42.1

Receiving	No	Yds	Avg	Lg	TD
D.Johnson	6	45	7.5	14	0
I.Crowell	4	36	9.0	15	0
R.Louis	3	21	7.0	12	0
D.Njoku	2	58	29.0	31	0
S.DeValve	2	27	13.5	17	0
K.Britt	2	7	3.5	5	0
B.Treggs	1	19	19.0	19	0
R.Higgins	1	11	11.0	11	0
D.Vitale	1	11	11.0	11	0
Total	22	235	10.7	31	0

Interceptions No Yds Avg Lg Total 0 0 - -

Leading Tacklers (Press Box Totals)
C. Kirksey 17-8-9; J. Schobert 9-5-4; D. Kindred 7-6-1

Sacks: J. Collins 1; M. Garrett 1 FF: C. Kirksey 1 FR: None

2017 TITANS GAME-BY-GAME SUMMARIES



Titans 23, Ravens 20 Week 9 • Sunday, Nov. 5, 2017 • 12:00 p.m. CT • Nissan Stadium



SAME RECAP

In Week 9 of the 2017 season, the Titans hosted the Baltimore Ravens and won against the AFC North opponent by a score of 23-20. Coming off of a Week 8 bye, Tennessee's aim going forward was to improve on scoring in the first half of contests. On the Titans' opening drive, the first offensive play was a 29-yard completion from QB Marcus Mariota to WR Rishard Matthews. Tennessee's third play of the game saw CB Adoree' Jackson enter on offense and take a carry for a 20-yard gain, but ultimately the Titans settled for a 48-yard field goal by K Ryan Succop to take an early 3-0 lead.

On Baltimore's opening drive, the Titans' defense forced the Ravens to go three-andout. However, on fourth down Baltimore dialed up a trick play as Ravens P **Sam Koch** faked a punt and threw a 16-yard pass to Ravens WR **Chris Moore** for a first down. The Tennessee defense, led by DT **Jurrell Casey**'s back-to-back tackles for loss, held Baltimore to a 30-yard field goal to tie the game, 3-3. Also in the first quarter, S **Kevin Byard** picked off Ravens QB **Joe Flacco** for his first interception of the day. Mariota hit Matthews for a 16-yard touchdown reception on the ensuing drive as the Titans took a 10-3 lead.

Ravens K **Justin Tucker** tacked on another field goal in the second quarter to cut Tennessee's lead to 10-6. On a Ravens punt in the second stanza, Baltimore was called for an illegal formation penalty. The Titans opted to replay the punt, and Koch botched the punt to give Tennessee possession at the Baltimore 26-yard line. The Titans capitalized as RB **Derrick Henry** rushed for a one-yard touchdown. However, Succop missed the extra point as Tennessee took a 16-6 lead to close out the first half.

Byard intercepted Flacco again in the third quarter to notch his second pick of the day and fifth in two games.

On the first play of the fourth quarter with Tennessee still up 16-6, Baltimore went for it on fourth down. LB **Wesley Woodyard** made the stop, halting Ravens RB **Javorius Allen** to give the Titans possession at their own 17-yard line. However, Tennessee turned the ball back over as Mariota was quickly intercepted by Ravens S **Eric Weddle**. Baltimore capitalized on the turnover as Flacco completed a three-yard touchdown pass to Allen,

cutting the Titans lead to 16-10. Tennessee responded on the following drive as Mariota led the Titans on a 75-yard touchdown drive culminating in an 11-yard touchdown reception by WR Eric Decker. Decker's score extended the fourth quarter lead to 23-13. Mirroring the Titans, Flacco led the Ravens on a 75-yard touchdown drive that was capped off by a one-yard touchdown pass to Ravens WR Mike Wallace. Ultimately, the Ravens couldn't engineer a comeback as Tennessee won the contest by a final score of 23-20.

SCORING						
	1	2	3	4	Final	
Baltimore	3	3	0	14	20	
Tennessee	10	6	0	7	23	

ı	ILAM	SCORING PLAY	IIME	
	Titans	R.Succop 48 yd. Field Goal	1-10:58	
	Ravens	J.Tucker 30 yd. Field Goal	1-5:59	
	Titans	R.Matthews 16 yd. pass from M.Mariota (R.Succop kick)	1-1:04	
	Ravens	J.Tucker 49 yd. Field Goal	2-9:56	
	Titans	D.Henry 1 yd. run (kick failed, wr)	2-2:24	
	Ravens	J.Allen 3 yd. pass from J.Flacco (J.Tucker kick)	4-8:56	
	Titans	E.Decker 11 yd. pass from M.Mariota (R.Succop kick)	4-3:58	
I	Ravens	M.Wallace 1 yd. pass from J.Flacco (J.Tucker kick)	4-0:46	

Missed FGs: None Attendance: 67,322 Time of Game: 3:07

Weather: Cloudy, 75° F, wind WSW 10 mph

Referee: John Hussey



TEAM STATISTICS

	Ravens	Titans
TOTAL FIRST DOWNS	24	14
THIRD DOWN EFFICIENCY	6-16-38%	3-11-27%
FOURTH DOWN EFFICIENCY	3-4-75%	0-0-0%
TOTAL NET YARDS	341	257
Plays - Avg.	77-4.4	52-4.9
NET YARDS RUSHING	73	71
Rushes - Avg.	22-3.3	21-3.4
NET YARDS PASSING	268	186
Sacks - Yards Lost	2-9	3-32
PASS ATT-COMP-INT	53-35-2	28-19-1
PUNTS - Avg.	4-45.0	5-51.2
PUNT RETURNS - Yards	2-22	2-22
KICKOFF RETURNS - Yards	1-22	1-4
Interceptions - Yards	1-22	2-33
PENALTIES Number and Yards	6-39	3-39
FUMBLES - Lost	1-0	0-0
TOUCHDOWNS	2	3
EXTRA POINTS Made-Attempts	2-2	2-3
FIELD GOALS Made-Attempts	2-2	1-1
RED ZONE EFFICIENCY	2-4-50%	3-3-100%
GOAL TO GO EFFICIENCY	1-1-100%	1-1-100%
SAFETIES	0	0
GIVEAWAYS	2	1
TAKEAWAYS	1	2
TIME OF POSSESSION	32:22	27:38

RAV	RAVENS STARTERS				TITANS STARTERS						
OFF	ENS	Ε	DEFE	NSE		OFF	ENS	E	DEFE	NSE	
TE	87	M.Williams	DT	98	B.Williams	WR	18	R.Matthews	DE	90	D.Jones
WR	17	M.Wallace	NT	97	M.Pierce	TE	89	P.Supernaw	NT	96	S.Williams
WR	18	J.Maclin	DE	94	C.Davis	LT	77	T.Lewan	DT	99	J.Casey
LT	79	R.Stanley	RUSH	155	T.Suggs	LG	62	B.Schwenke	OLB	91	D.Morgan
LG	74	J.Hurst	MLB	57	C.Mosley	С	60	B.Jones	ILB	59	W.Woodyard
C	66	R.Jensen	WLB	48	P.Onwuasor	RG	64	J.Kline	ILB	54	A.Williamson
RG	68	M.Skura	SLB	99	M.Judon	RT	78	J.Conklin	OLB	98	B.Orakpo
RT	77	A.Howard	LCB	24	B.Carr	WR	84	C.Davis	CB	25	A.Jackson
TE	82	B.Watson	SS	23	T.Jefferson	QB	8	M.Mariota	SS	37	J.Cyprien
QB	5	J.Flacco	FS	32	E.Weddle	TE	81	J.Smith	FS	31	K.Byard
RB	34	A.Collins	RCB	22	J.Smith	RB	29	D.Murray	СВ	26	L.Ryan

RAVENS	INDIVIDUAL	STATISTICS
--------	------------	------------

Rushing		Att	Yds	Avg		Lg	TD
A. Collins		13	43	3.3		14	0
J. Allen		7	21	3.0		7	0
J. Flacco		1	7	7.0		7	0
B. Rainey		1	2	2.0		2	0
Total		22	73	3.3		14	0
Passing	Att	Cmp	Yds	TD	Lg	IN	Rt
J. Flacco	52	34	261	2	19	2	74.3
S. Koch	1	1	16	0	16	0	118.8
Total	53	35	277	2	19	2	75.7
Receiving		No	Yds	Avg		Lg	<u>TD</u>
J.Maclin		8	98	12.3		19	0
J.Allen		7	44	6.3		10	1
B.Watson		7	41	5.9		16	0
M.Wallace		4	19	4.8		8	1
M.Williams		3	29	9.7		17	0
B.Perriman		3	28	9.3		14	0
C.Moore		1	16	16.0		16	0
A.Collins		1	3	3.0		3	0
B.Rainey		1	-1	-1.0		-1	0
Total		35	277	7.9		19	2

Leading Tackler	s (Press	Box	Totals)

Interceptions E. Weddle

Total

C. Mosley 8-6-2; P. Onwuasor 6-2-4; M. Judon 5-4-1

22

22.0

22.0

Sacks: M. Judon 1; T. Suggs 1; C. Mosley 0.5; C. Davis 0.5 FF: None FR: None

TITANS	ΙΝΟΙΥΙΟΠΑΙ	STATISTICS

Rushing	Att	Yds	Avg	Lg	TD
D. Henry	8	26	3.3	10	1
A. Jackson	1	20	20.0	20	0
D. Murray	9	19	2.1	7	0
M. Mariota	3	6	2.0	7	0
Total	21	71	3.4	20	1

Passing	Att	Cmp	Yds	TD	Lg	IN	Rt
M. Mariota	28	19	218	2	29	11	00.0
Total	28	19	218	2	29	11	00.0

Dagairing

Receiving	NO	Yas	Avg	Lg	טו
D.Walker	5	71	14.2	25	0
R.Matthews	4	70	17.5	29	1
E.Decker	3	21	7.0	11	1
C.Davis	2	28	14.0	23	0
D.Murray	2	22	11.0	17	0
D.Henry	2	10	5.0	6	0
T.Taylor	1	-4	-4.0	-4	0
Total	19	218	11.5	29	2

Interceptions	No	Yds	Avg	Lg	TD
K. Byard	2	33	16.5	33	0
Total	2	33	16.5	33	0

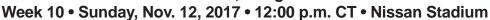
Leading Tacklers (Coaching Totals)
W. Woodyard 20-13-7; L. Ryan 7-5-2; A. William-

Sacks: J. Casey 1; K. Klug 0.5; D. Morgan 0.5 FF: None FR: None

2017 TITANS GAME-BY-GAME SUMMARIES



Titans 24, Bengals 20





GAME RECAP

In Week 10 of the 2017 season, the Titans had their second consecutive home game as they hosted the Cincinnati Bengals and won by a score of 24-20. After forcing the Bengals to go three-and-out on Cincinnati's opening drive, Tennessee took control of the scoreboard early with a 10-play, 84-yard scoring drive. RB **DeMarco Murray** rushed in his first touchdown of the day, a two-yarder to put the Titans up 7-0 early.

On the following drive, Cincinnati responded as Bengals QB **Andy Dalton** led his team on an eight-play, 75-yard scoring drive that resulted in Dalton passing a 37-yard touchdown to Bengals WR **Brandon LaFell**. However, Bengals K **Randy Bullock** missed the extra point attempt as Tennessee maintained a 7-6 lead.

In the second quarter, the Titans drove their way down the field into Bengals territory. Tennessee was forced to try for a field goal, but K Ryan Succop missed the 48-yard attempt as his NFL record consecutive field goals made inside the 50 came to an end at 56. On the Bengals following possession, OLB Brian Orakpo strip-sacked Dalton and OLB Derrick Morgan recovered the ball to give possession back to the Titans at the Cincinnati 27-yard line. The Titans capitalized by handing the ball off to Murray for his second rushing touchdown of the day, a one-yard score and a 14-6 lead.

With the Bengals driving in the second quarter, Dalton fumbled at the Tennessee 10yard line and Morgan recovered his second fumble of the day. However, on the next play QB **Marcus Mariota** threw a 20-yard interception to Bengals CB **Darqueze Dennard**. Cincinnati capitalized on the turnover, as Bengals RB **Joe Mixon** scored on a four-yard touchdown rush to even the score at 14-14.

With five seconds remaining on the clock in the first half, Mariota completed a nineyard pass to WR **Eric Decker** who immediately called a time out as the Titans entered field goal range. With two seconds remaining, the Titans were able to bring the field goal unit on and convert a 44-yard attempt to close out the first half on top, 17-13.

In the fourth quarter, Tennessee lost the lead it had maintained so far through the

second half, as Dalton completed a 70-yard touchdown pass to Bengals WR A.J. Green for a 20-17 lead. Needing to respond quickly, Mariota led the Titans on a 12 play, 73-yard drive that resulted in a seven-yard pass to Murray on third-and-seven. Tennessee converted the extra point attempt and sealed a 24-20 home victory.

S			

	1	2	3	4	Final
Cincinnati	6	7	0	7	20
Tennessee	7	10	0	7	24

TEAM	SCORING PLAY	TIME	
Titans	D.Murray 2 yd. run (R.Succop kick)	1-7:56	
Bengals	B.LaFell 37 yd. pass from A.Dalton (kick failed, wl)	1-4:44	
Titans	D.Murray 1 yd. run (R.Succop kick)	2-5:08	
Bengals	J.Mixon 3 yd. run (R.Bullock kick)	2-1:42	
Titans	R.Succop 44 yd. Field Goal	2-0:00	
Bengals	A.Green 70 yd. pass from A.Dalton (R.Bullock kick)	4-5:03	
Titans	D.Murray 7 yd. pass from M.Mariota (R.Succop kick)	4-0:36	

Missed FGs: Succop, 48WR Attendance: 67,432

Time of Game: 3:17

Weather: Cloudy, 53° F, wind SSW 4 mph

Referee: Jeff Triplette



TEAM STATISTICS

	Bengals	Titans
TOTAL FIRST DOWNS	15	27
THIRD DOWN EFFICIENCY	1-10-10%	7-15-47%
FOURTH DOWN EFFICIENCY	1-1-100%	0-0-0%
TOTAL NET YARDS	308	416
Plays - Avg.	50-6.2	84-5.0
NET YARDS RUSHING	53	180
Rushes - Avg.	14-3.8	36-5.0
NET YARDS PASSING	255	236
Sacks - Yards Lost	1-10	4-28
PASS ATT-COMP-INT	35-20-0	44-25-1
PUNTS - Avg.	7-50.1	6-56.5
PUNT RETURNS - Yards	4-46	3-17
KICKOFF RETURNS - Yards	1-26	3-71
INTERCEPTIONS - Yards	1-20	0-0
PENALTIES Number and Yards	12-84	5-55
FUMBLES - Lost	2-2	1-1
TOUCHDOWNS	3	3
EXTRA POINTS Made-Attempts	2-3	3-3
FIELD GOALS Made-Attempts	0-0	1-2
RED ZONE EFFICIENCY	1-2-50%	3-3-100%
GOAL TO GO EFFICIENCY	1-2-50%	2-2-100%
SAFETIES	0	0
GIVEAWAYS	2	2
TAKEAWAYS	2	2
TIME OF POSSESSION	19:51	40:09

BENGALS STARTERS TITANS STARTERS					
OFFENSE	DEFENSE	OFFENSE	DEFENSE		
WR 18 A.Green	LDE 96 C.Dunlap	WR 18 R.Matthews	DE 90 D.Jones		
LOT 70 C.Ogbuehi	NT 99 A.Billings	TE 82 D.Walker	DT 99 J.Casey		
LG 65 C.Boling	DT 97 G.Atkins	LT 77 T.Lewan	OLB 91 D.Morgan		
C 61 R.Bodine	RDE 90 M.Johnson	LG 62 B.Schwenke	ILB 59 W.Woodyard		
RG 66 T.Hopkins	SLB 59 N.Vigil	C 60 B.Jones	ILB 54 A.Williamson		
ROT 71 A.Smith	MLB 55 V.Burfict	RG 64 J.Kline	OLB 98 B.Orakpo		
TE 81 T.Kroft	WLB 57 V.Rey	RT 78 J.Conklin	CB 25 A.Jackson		
WR 80 J.Malone	LCB 27 D.Kirkpatrick	WR 84 C.Davis	SS 37 J.Cyprien		
WR 11 B.LaFell	RCB 24 A.Jones	QB 8 M.Mariota	FS 31 K.Byard		
QB 14 A.Dalton	SS 42 C.Fejedelem	TE 81 J.Smith	CB 26 L.Ryan		
HB 28 J.Mixon	FS 43 G.Iloka	RB 29 D.Murray	CB 36 L.Sims		

BENGALS INDIVIDUAL STATISTICS Rushing TD Yds J. Mixon 37 4 1 13 G. Bernard 2 10 5.0 0 A. Erickson 2 6 3.0 0 A. Dalton 0 0.0 0 Total 53 3.8 Att Cmp Yds TD Lg IN

A. Dalton	35	20	265	2	70	0	100.3
Total	35	20	265	2	70	0	100.3
Receiving	No)	Yds	Avg		Lg	TD
B.LaFell	6	6	95	15.8		37	1
A.Green	5	5	115	23.0		70	1
G.Bernard	5	5	38	7.6		15	0
J.Malone	1		6	6.0		6	0
T12 0				4.0			_

T.Kroft	1	4	4.0	4	0
A.Erickson	1	4	4.0	4	0
J.Mixon	1	3	3.0	3	0
Total	20	265	13.3	70	2
Interceptions	No	Yds	Avg	Lg	TD
Interceptions D. Dennard	No	Yds 20	Avg 20.0	Lg 20	TD

Leading Tacklers (Press Box Totals)

N. Vigil 8-3-5; J. Shaw 7-7-0; G. Iloka 7-3-4

Sacks: G. Atkins 1; C. Smith 1; W. Jackson 1; C. Lawson 1 FF: D. Kirkpatrick 1 FR: None

TITANS INDIVIDUAL STATISTICS

Rushing	Att	Yds	Avg	Lg	TD
D. Henry	11	52	4.7	23	0
M. Mariota	6	51	8.5	28	0
D. Murray	14	42	3.0	9	2
 A. Jackson 	3	30	10.0	20	0
T. Taylor	1	4	4.0	4	0
J. Fowler	1	1	1.0	1	0
Total	36	180	5.0	28	2

Passing	Att	Cmp	Yds	TD	Lg	IN	Rt
M. Mariota	44	25	264	1	20	1	72.5
Total	44	25	264	1	20	1	72.5

Receiving	No	Yds	Avg	Lg	TD
D.Walker	6	63	10.5	20	0
R.Matthews	5	50	10.0	20	0
C.Davis	4	48	12.0	19	0
D.Murray	4	30	7.5	9	1
T.Taylor	2	34	17.0	20	0
J.Smith	2	20	10.0	12	0
E.Decker	2	19	9.5	10	0
Total	25	264	10.6	20	1

Interceptions No Yds Avg Lg Tl Total 0 0 - -

Leading Tacklers (Coaching Totals)

W. Woodyard 9-5-4; J. Brown 6-4-2; L. Ryan 5-4-1; K. Byard 5-3-2

Sacks: B. Orakpo 1 FF: B. Orakpo 1 FR: D. Morgan 2

2017 TITANS GAME-BY-GAME SUMMARIES



Titans 17, Steelers 40 Week 11 • Thursday, Nov. 16, 2017 • 8:25 p.m. ET • Heinz Field



GAME RECAP

In Week 11 of the 2017 season, the Titans traveled to Pittsburgh to face the Steelers in a primetime Thursday Night Football showdown and lost by a score of 40-17.

The Pittsburgh offense took a quick 7-0 lead as Steelers QB Ben Roethlisberger led his team on a 75-yard scoring drive capped off by a 41-yard touchdown pass to Steelers WR Antonio Brown. Tennessee took the field for its first offensive possession, but on the third play of the drive QB Marcus Mariota threw a 26-yard interception to Steelers CB Mike Hilton. Pittsburgh capitalized on the Titans turnover and tacked on a 41-yard field goal to increase their lead, 10-0. The Tennessee offense took the field again, and with the help of third down conversion receptions by WRs Rishard Matthews and Corey Davis, Mariota was able to find the endzone as he rushed in a seven-yard touchdown to cut Pittsburgh's lead to 10-7.

In the second quarter, Tennessee drove down the field into Pittsburgh territory but was forced to settle for a field goal attempt. However, K Ryan Succop's kick was blocked by Steelers LB T.J. Watt. As Mariota threw his second interception, Pittsburgh was able to tack on two more field goals in the second quarter on back-to-back possessions to end the first half up, 16-7.

On the first play of the third quarter, Mariota hit Matthews for a 75-yard touchdown to cut Pittsburgh's lead to 16-14. The Steelers responded as Roethlisberger connected with Brown for the second time on a five-yard touchdown pass to get ahead, 23-14. On the Titans' following possession, TE **Delanie Walker** helped get Tennessee in Pittsburgh territory with a 42-yard reception on second-and five. Succop converted a 44-yard field goal as the Titans inched closer to Pittsburgh, 23-17.

On the first play of the fourth quarter, Roethlisberger capped a 12-play, 75-yard scoring drive with a one-yard touchdown pass to Steelers TE **Jesse James**. After a Titans punt, the Pittsburgh offense took the field again and Roethlisberger quickly connected with Brown for the third time in the contest, for a 10-yard touchdown reception as the Steelers increased the lead to 37-17. On the following Tennessee possession, Mariota

threw his third interception of the day as Steelers S **Robert Golden** picked the ball. The opportunistic Steelers capitalized on another Titans mistake and added another field goal to go up, 40-17. Tennessee was unable to engineer a comeback and fell to the Steelers in Pittsburgh by a final score of 40-17.

SCORING					
	1	2	3	4	Final
Tennessee	7	0	10	0	17
Pittsburgh	10	6	7	17	40

TEAM	SCORING PLAY	TIME
Steelers	A.Brown 41 yd. pass from B.Roethlisberger (C.Boswell kick)	1-12:25
Steelers	C.Boswell 41 yd. Field Goal	1-9:41
Titans	M.Mariota 7 yd. run (R.Succop kick)	1-3:05
Steelers	C.Boswell 28 yd. Field Goal	2-1:37
Steelers	C.Boswell 50 yd. Field Goal	2-0:18
Titans	R.Matthews 75 yd. pass from M.Mariota (R.Succop kick)	3-14:49
Steelers	A.Brown 5 yd. pass from B.Roethlisberger (C.Boswell kick)	3-10:01
Titans	R.Succop 44 yd. Field Goal	3-5:34
Steelers	J.James 1 yd. pass from B.Roethlisberger (C.Boswell kick)	4-14:56
Steelers	A.Brown 10 yd. pass from B.Roethlisberger (C.Boswell kick)	4-12:12
Steelers	C.Boswell 26 yd. Field Goal	4-5:21

Missed FGs: Succop, 48B Attendance: 60,703 Time of Game: 3:17

Weather: Cloudy, 40° F, wind W 11-17 mph

Referee: Ronald Torbert



TEAM STATISTICS

	Titans	Steelers
TOTAL FIRST DOWNS	17	25
THIRD DOWN EFFICIENCY	5-13-38%	4-12-33%
FOURTH DOWN EFFICIENCY	1-2-50%	0-1-0%
TOTAL NET YARDS	316	349
Plays - Avg.	60-5.3	69-5.1
NET YARDS RUSHING	52	65
Rushes - Avg.	21-2.5	21-3.1
NET YARDS PASSING	264	284
Sacks - Yards Lost	5-42	3-15
PASS ATT-COMP-INT	34-22-4	45-30-0
PUNTS - Avg.	3-47.3	3-50.7
PUNT RETURNS - Yards	1-10	2-23
KICKOFF RETURNS - Yards	5-103	1-21
INTERCEPTIONS - Yards	0-0	4-98
PENALTIES Number and Yards	9-65	7-61
FUMBLES - Lost	0-0	1-0
TOUCHDOWNS	2	4
EXTRA POINTS Made-Attempts	2-2	4-4
FIELD GOALS Made-Attempts	1-2	4-4
RED ZONE EFFICIENCY	1-2-50%	3-7-43%
GOAL TO GO EFFICIENCY	1-1-100%	2-3-67%
SAFETIES	0	0
GIVEAWAYS	4	0
TAKEAWAYS	0	4
TIME OF POSSESSION	28:20	31:40

TITANS STARTERS	_	STEELERS STARTERS							
OFFENSE	DEFENSE		OFF	OFFENSE			DEFENSE		
WR 18 R.Matthey	vs DE 90	D.Jones	WR	84	A.Brown	LDE	97	C.Heyward	
TE 82 D.Walker	DT 99	J.Casey	LT	78	A.Villanueva	DB	31	M.Hilton	
LT 77 T.Lewan	OLB 91	D.Morgan	LG	73	R.Foster	RDE	91	S.Tuitt	
LG 67 Q.Spain	ILB 59	W.Woodyard	С	53	M.Pouncey	LOLB	48	B.Dupree	
C 60 B.Jones	ILB 54	A.Williamson	RG	66	D.DeCastro	LILB	50	R.Shazier	
RG 64 J.Kline	OLB 98	B.Orakpo	RT	77	M.Gilbert	RILB	98	V.Williams	
RT 78 J.Conklin	CB 25	A.Jackson	TE	81	J.James	ROLE	390	T.Watt	
WR 84 C.Davis	SS 37	J.Cyprien	RB	26	L.Bell	LCB	24	C.Sensabaugh	
QB 8 M.Mariota	FS 31	K.Byard	WR	17	E.Rogers	FS	20	R.Golden	
WR 13 T.Taylor	CB 26	L.Ryan	QB	7	B.Roethlisberge	rSS	28	S.Davis	
RB 29 D.Murray	CB 36	L.Sims	WR	19	J.Smith-Schuste	rRCB	25	A.Burns	

TITANS INDIVIDUAL STATISTICS

Rushing

Interceptions Total

Rushing		All	TUS	Avg		Ly	טו
D.Henry		7	32	4.6		16	0
D.Murray		8	10	1.3		5	0
M.Mariota		5	5	1.0		7	1
A.Jackson		1	5	5.0		5	0
Total		21	52	2.5		16	1
Passing	Att	Cmp	Yds	TD	Lg	IN	Rt
M. Mariota	33	22	306	1	75	4	66.8
E. Decker	1	0	0	0	0	0	39.6
Total	34	22	306	1	75	4	63.7
Receiving		No	Yds	Avg		Lg	TD
D.Walker		6	92	15.3		42	0
R.Matthews		5	113	22.6		75	1
D.Murray		5	37	7.4		13	0
D.Murray E.Decker		5	37 37	7.4 12.3		13 24	0
,							
E.Decker		3	37	12.3		24	0

Leading Tacklers (Coaching Totals) A. Jackson 9-8-1; J. Cyprien 9-5-4; L. Ryan 7-5-2

Sacks: K. Klug 1; D. Morgan 1; E. Walden 1 FF: A. Jackson 1 FR: None

STEELERS INDIVIDUAL STATISTICS

Rushing		Att	Yds	Avg		Lg	TD
L.Bell		12	46	3.8		7	0
J.Conner		5	12	2.4		5	0
B.Roethlisberge	er	1	10	10.0		10	0
L.Jones		3	-3	-1.0		-1	0
Total		21	65	3.1		10	0
Passing	Att	Cmp	Yds	TD	Lg	IN	Rt
B. Roethlisberger	45	30	299	4	41	01	15.0
Total	45	30	299	4	41	01	15.0

Receiving	No	Yds	Avg	Lg	TD
A.Brown	10	144	14.4	41	3
L.Bell	9	57	6.3	14	0
J.James	5	21	4.2	11	1
J.Smith-Schuster	4	47	11.8	18	0
M.Bryant	2	30	15.0	20	0
Total	30	299	10.0	41	4

. • • • • • • • • • • • • • • • • • • •	-				
Interceptions	No	Yds	Avg	Lg	TD
S. Davis	1	41	41.0	41	0
C. Sensabaugh	1	32	32.0	32	0
M. Hilton	1	26	26.0	26	0
R. Golden	1	-1	-1.0	-1	0
Total	4	98	24.5	41	0

Leading Tacklers (Press Box Totals)

R. Shazier 10-5-5; A. Burns 8-8-0; V. Williams 7-6-1

Sacks: C. Heyward 2; S. Tuitt 1; L. Walton 1; V. Williams 1 FF: None FR: None

2017 TITANS GAME-BY-GAME SUMMARIES



Titans 20, Colts 16

Week 12 • Sunday, Nov. 27, 2017 • 1:00 p.m. ET • Lucas Oil Stadium



TIME

GAME RECAP

In Week 12 of the 2017 season, the Titans traveled to Indianapolis and won their first game ever at Lucas Oil Stadium by a score of 20-16. The second victory of the season over the Colts marked the first series sweep of Indianapolis since 2002, the first year of the AFC South's existence

In the first quarter, the Tennessee defense forced two three-and-out's on both of Indianapolis' possessions in this stanza. On the Titans' opening possession, QB Marcus Mariota marched the offense down the field with help from a 17-yard third-down conversion reception by WR Eric Decker that kept the chains moving. Tennessee got on the board early and went up 3-0 with a successful 29-yard field goal. On the Titans' second possession, Mariota hit TE Delanie Walker for a 37-yard gain to get into Colts territory. Tennessee was forced to settle for another field goal as K Ryan Succop converted a 43-yard attempt that gave the Titans an early 6-0 lead.

Indianapolis responded in the second quarter as Colts QB Jacoby Brissett led his team on a 14-play, 67-yard drive that culminated in a 26-yard field goal to cut the Titans' lead, 6-3. On the following possession, Mariota threw a pass deep right that was intercepted by Colts CB Rashaan Melvin. Indianapolis capitalized on the turnover as Colts K Adam Vinatieri nailed a 28-yard field goal to knot the score, 6-6. Again on the following possession, Mariota threw a pass deep left that was intercepted by Colts CB Nate Hairston and returned for 10 yards. Indianapolis capitalized on another Titans' turnover, as Colts RB Frank Gore ran in a 14-yard touchdown to give Indianapolis a 13-6 lead heading into the half.

On the Colts first possession of the second half, Indianapolis drove down into the red zone. However, on third-and-three at the Tennessee 15-yard line, OLB Brian Orakpo posted the seventh Tennessee sack of the day for a loss of nine yards to force Indianapolis to settle for a 42-yard field goal. The Colts increased their lead, 16-6. On the following Indianapolis possession, Brissett handed the ball off to Colts RB Marlon Mack who fumbled the ball. S Kevin Byard recovered it and gave Tennessee possession at the Indianapolis

four-yard line. Mariota promptly hit Walker for a two-yard touchdown as Tennessee cut the Colts' lead, 16-13.

In the fourth quarter, Mariota orchestrated a nine-play, 77-yard drive, which saw RB Derrick Henry make three first downs, and resulted in a one-yard touchdown rush by RB DeMarco Murray. Tennessee took a 20-16 lead and preserved the score to seal a victory.

SCORING						
	1	2	3	4	Final	
Tennessee	6	0	7	7	20	
Indianapolis	0	13	3	0	16	

I EAIVI	SCORING PLAT	I IIVI 🗀
Titans	R.Succop 29 yd. Field Goal	1-7:54
Titans	R.Succop 45 yd. Field Goal	1-1:52
Colts	A.Vinatieri 26 yd. Field Goal	2-10:05
Colts	A.Vinatieri 28 yd. Field Goal	2-2:07
Colts	F.Gore 14 yd. run (A.Vinatieri kick)	2-0:38
Colts	A.Vinatieri 42 yd. Field Goal	3-6:05
Titans	D.Walker 2 yd. pass from M.Mariota (R.Succop kick)	3-1:50
Titans	D.Murray 1 yd. run (R.Succop kick)	4-5:59

Missed FGs: None Attendance: 62,207 Time of Game: 2:55

Weather: Sunny, 47° F, wind WSW 10 mph

SCOPING BLAV

Referee: Craig Wrolstad



TEAM STATISTICS

	Titans	Colts
TOTAL FIRST DOWNS	19	15
THIRD DOWN EFFICIENCY	3-8-38%	6-14-43%
FOURTH DOWN EFFICIENCY	0-0-0%	0-0-0%
TOTAL NET YARDS	276	254
Plays - Avg.	53-5.2	61-4.2
NET YARDS RUSHING	92	89
Rushes - Avg.	28-3.3	24-3.7
NET YARDS PASSING	184	165
Sacks - Yards Lost	0-0	8-31
PASS ATT-COMP-INT	25-17-2	29-17-0
PUNTS - Avg.	3-46.3	5-47.0
PUNT RETURNS - Yards	2-7	1-0
KICKOFF RETURNS - Yards	1-15	0-0
INTERCEPTIONS - Yards	0-0	2-10
PENALTIES Number and Yards	2-15	9-67
FUMBLES - Lost	0-0	2-1
TOUCHDOWNS	2	1
EXTRA POINTS Made-Attempts	2-2	1-1
FIELD GOALS Made-Attempts	2-2	3-3
RED ZONE EFFICIENCY	2-4-50%	1-4-25%
GOAL TO GO EFFICIENCY	2-2-100%	0-2-0%
SAFETIES	0	0
GIVEAWAYS	2	1
TAKEAWAYS	1	2
TIME OF POSSESSION	28:38	31:22

TITANS S	TARTERS				COL	TS S	STARTERS			
OFFENSE	Ē	DEFE	NSE		OFF	ENS	E	DEFE	NSE	
WR 87	E.Decker	DE	90	D.Jones	WR	13	T.Hilton	DE	92	M.Hunt
TE 89	P.Supernaw	NT	96	S.Williams	LT	74	A.Castonzo	NT	99	A.Woods
LT 77	T.Lewan	DT	99	J.Casey	LG	67	J.Vujnovich	DT	95	J.Hankins
LG 67	Q.Spain	OLB	91	D.Morgan	С	78	R.Kelly	SLB	51	J.Simon
C 60	B.Jones	ILB	59	W.Woodyard	RG	71	D.Good	MIKE	44	A.Morrison
RG 64	J.Kline	ILB	54	A.Williamson	RT	73	J.Haeg	WILL	57	J.Bostic
RT 78	J.Conklin	OLB	98	B.Orakpo	TE	84	J.Doyle	RUSH	H93	J.Sheard
WR 84	C.Davis	CB	25	A.Jackson	WR	10	D.Moncrief	LCB	30	R.Melvin
QB 8	M.Mariota	SS	37	J.Cyprien	QB	7	J.Brissett	SS	41	M.Farley
TE 81	J.Smith	FS	31	K.Byard	TE	85	B.Williams	FS	32	T.Green
RB 29	D.Murray	CB	26	L.Ryan	RB	23	F.Gore	RCB	35	P.Desir

Total

TITANS INDIVIDUAL STATISTICS							
Rushing		Att `	Yds	Avg		Lg	TD
D.Henry		13	79	6.1		16	0
D.Murray		12	9	0.8		12	1
M.Mariota		3	4	1.3		6	0
Total		28	92	3.3		16	1
Passing	Att	Cmp	Yds	TD	Lg	IN	Rt
M Mariota	25	17	19/	1	37	2	60.4

w. wanota	25	1/ 10	4 1	31 2	09.4
Total	25	17 18	4 1	37 2	69.4
Receiving	No	Yds	Avg	Lg	TD
D.Walker	4	63	15.8	37	1
C.Davis	4	39	9.8	19	0
D.Murray	3	33	11.0	16	0
E.Decker	3	23	7.7	17	0
D.Henry	1	10	10.0	10	0
H.Douglas	1	8	8.0	8	0
T.Taylor	1	8	8.0	8	0
Total	17	184	10.8	37	1

Yds

Leading Tacklers (Coaching Totals) A. Williamson 12-5-7; W. Woodyard 10-7-3; J.

Cyprien 5-4-1; D. Jones 5-4-1

Interceptions

Sacks: D. Jones 2; B. Orakpo 1.5; D. Morgan 1; E. Walden 1; A. Williamson 1; W. Woodyard 1; J. Brown 0.5 FF: None FR: K. Byard 1

Rushing	Att	Yds	Avg	Lg	1
F.Gore	17	62	3.6	14	
J.Brissett	3	16	5.3	12	
M.Mack	4	11	2.8	5	

1

0 79.1

COLTS INDIVIDUAL STATISTICS

M.Mack 4 11 2.8 5 0
Total 24 89 3.7 14 1

Passing Att Cmp Yds TD Lg IN Rt
J. Brissett 29 17 196 0 26 0 79.1

17 196

0

Receiving Yds J.Doyle 0 C.Rogers 34 11.3 19 0 M.Mack 20 16 0 2 10.0 F Gore 17 8.5 11 0 T Hilton 15 7.5 9 0 D.Moncrief 16 16.0 16 0 Total 196 11.5 0

Interceptions	No	Yds	Avg	Lg	TD
N. Hairston	1	10	10.0	10	0
R. Melvin	1	0	0.0	0	0
Total	2	10	5.0	10	0

Leading Tacklers (Press Box Totals)

J. Bostic 11-5-6; P. Desir 7-5-2; A. Morrison 6-4-2

Sacks: None FF: None FR: None

2017 TITANS GAME-BY-GAME SUMMARIES



Titans 24, Texans 13 Week 13 • Sunday, Dec. 3, 2017 • 12:00 p.m. CT • Nissan Stadium

TEVANO CTARTERO



GAME RECAP

In Week 13 of the 2017 season, the Titans hosted the division rival Houston Texans and won by a score of 24-13. With the victory, Tennessee evened the season series at 1-1

The Titans defense took the field first and forced Houston to go three-and-out on their opening possession. On the ensuing punt, CB **Adoree' Jackson** returned the ball but lost control and fumbled it. Texans RB **Jordan Todman** recovered the fumble to give possession back to Houston at the Tennessee 41-yard line. The Texans capitalized on the turnover and kicked a 23-yard field goal to get on the board first, 3-0.

In the second quarter, Texans QB **Tom Savage** engineered a seven-play, 87-yard scoring drive which included a field-flipping 57-yard pass to Texans WR **Braxton Miller**. Savage connected with Texans TE **Stephen Anderson** for a four-yard touchdown as Houston extended their lead, 10-0. On the following Titans possession, with help from a 24-yard scramble by RB **Derrick Henry**, QB **Marcus Mariota** led the offense on a 10-play, 75-yard touchdown drive that culminated in a nine-yard rushing touchdown by Mariota to put Tennessee on the board, 10-7. The Titans drove down the field again in the second quarter, and kicked a game-tying 43-yard field goal to knot the score 10-10 heading into halftime.

Tennessee took the lead for the first time in the third quarter, as Mariota constructed a 10-play, 80-yard drive that saw both TE **Delanie Walker** receive for and RB **DeMarco Murray** rush for a first down. On the final play of the scoring drive, Mariota connected with Walker for a 24-yard touchdown as the Titans went ahead of Houston, 17-10.

In the fourth quarter, the Texans drove their way down the field with less than five minutes to play, and Houston K Ka'imi Fairbairn cut Tennessee's lead to 17-13 on a 42-yard field goal. On the following possession, the Tennessee offense went three-and-out to give the ball back to Houston. The Texans marched into Titans' territory, but Savage threw an interception to CB LeShaun Sims on a pass intended for Texans WR DeAndre Hopkins, which helped protect the Titans' lead. Mariota and the Titans offense took the field with

1:08 remaining and quickly fed the ball to Henry, who sealed a Tennessee victory with a 75-yard touchdown run. The Titans won their eighth game of the season by a score of 24-13.

SCORING						
	1	2	3	4	Final	
Houston	3	7	0	3	13	
Tennessee	0	10	7	7	24	

TEAM	SCORING PLAY	TIME
Texans	K.Fairbairn 23 yd. Field Goal	1-9:21
Texans	S.Anderson 4 yd. pass from T.Savage (K.Fairbairn kick)	2-10:40
Titans	M.Mariota 9 yd. run (R.Succop kick)	2-4:18
Titans	R.Succop 43 yd. Field Goal	2-0:03
Titans	D.Walker 24 yd. pass from M.Mariota (R.Succop kick)	3-0:03
Texans	K.Fairbairn 42 yd. Field Goal	4-4:37
Titans	D.Henry 75 yd. run (R.Succop kick)	4-0:46

Missed FGs: K. Fairbairn 48LU 27WL, R. Succop 40WR

Attendance: 62,758 Time of Game: 3:29

Weather: Sunny, 60° F, wind E 4 mph

Referee: Clete Blakeman



TEAM STATISTICS

	Texans	Titans
TOTAL FIRST DOWNS	24	19
THIRD DOWN EFFICIENCY	8-16-50%	5-11-45%
FOURTH DOWN EFFICIENCY	1-1-100%	1-1-100%
TOTAL NET YARDS	384	344
Plays - Avg.	75-5.1	50-6.9
NET YARDS RUSHING	53	198
Rushes - Avg.	22-2.4	25-7.9
NET YARDS PASSING	331	146
Sacks - Yards Lost	4-34	2-4
PASS ATT-COMP-INT	49-31-1	23-15-0
PUNTS - Avg.	3-46.3	4-49.8
PUNT RETURNS - Yards	3-29	2-41
KICKOFF RETURNS - Yards	2-42	0-0
INTERCEPTIONS - Yards	0-0	1-0
PENALTIES Number and Yards	11-85	7-63
FUMBLES - Lost	1-0	2-1
TOUCHDOWNS	1	3
FIELD GOALS Made-Attempts	2-4	1-2
RED ZONE EFFICIENCY	1-3-33%	1-1-100%
GOAL TO GO EFFICIENCY	1-3-33%	1-1-100%
SAFETIES	0	0
GIVEAWAYS	1	1
TAKEAWAYS	1	1
TIME OF POSSESSION	33:49	26:11

IEXAN	SSIAKIEKS				1117	INS	STARTERS			
OFFENS	SE	DEFE	NSE		OFF	ENS	E	DEFE	NSE	
WR 10	D.Hopkins	RDE	93	J.Heath	WR	87	E.Decker	DE	90	D.Jones
LT 79	J.Allen	LDE	98	D.Reader	TE	82	D.Walker	NT	96	S.Williams
LG 71	X.Su'a-Filo	SAM	94	U.Kamalu	LT	77	T.Lewan	DT	99	J.Casey
C 66	N.Martin	MIKE	55	B.McKinney	LG	67	Q.Spain	OLB	91	D.Morgan
RG 65	G.Mancz	WILL	41	Z.Cunningham	С	60	B.Jones	ILB	59	W.Woodyard
RT 68	B.Giacomini	JACK	90	J.Clowney	RG	64	J.Kline	ILB	54	A.Williamson
TE 87	C.Fiedorowic	zLCB	24	J.Joseph	RT	78	J.Conklin	OLB	98	B.Orakpo
WR 12	B.Ellington	RCB	25	K.Jackson	WR	84	C.Davis	CB	25	A.Jackson
QB 3	T.Savage	CB	30	K.Johnson	QB	8	M.Mariota	SS	37	J.Cyprien
TE 89	S.Anderson	FS	29	A.Hal	TE	81	J.Smith	FS	31	K.Byard
RB 38	A.Ellington	SS	21	M.Gilchrist	RB	29	D.Murray	CB	26	L.Ryan

RB 38 A.Elli	ngton	SS	21 M	.Gilchris	st						
TEXANS INDIVIDUAL STATISTICS											
B		V I.									
Rushing	Att	Yds	Avg	Lg	TD						
L.Miller	15	56	3.7	12	0						
A.Blue	4	2	0.5	3	0						
T.Savage	1	-1	-1.0	-1	0						
A.Ellington	2	-4	-2.0	-1	0						
Total	22	53	2.4	12	0						
Passing	Att Cn	np Yds	s TD	Lg IN	Rt						
T. Savage	49	31 365	5 1	57 1	84.1						
Total	49	31 365	5 1	57 1	84.1						
Receiving	No	Yds	Avg	Lg	TD						
D.Hopkins	8	80	10.0	17	0						
S.Anderson	5	79	15.8	25	1						
A.Ellington	5	56	11.2	29	0						
B.Miller	4	71	17.8	57	0						
L.Miller	4	38	9.5	11	0						
C.Fiedorowicz	2	16	8.0	9	0						
C.Thompson	1	11	11.0	11	0						
B.Ellington	1	7	7.0	7	0						
A.Blue	1	7	7.0	7	0						
Total	31	365	11.8	57	1						
Interceptions	No	Yds	Avg	Lg	TD						
Total	0	0	-	-	0						
	Leading Tacklers (Press Box Totals)										

B. McKinney 7-5-2; A. Hal 5-4-1; M. Gilchrist 4-4-0; J. Joseph 4-4-0

Sacks: B. McKinney 1; Z. Cunningham 1 FF: A. Hal 1 FR: None

TITANS INDIVIDUAL STATISTICS

Rushing		Att	Yds	Avg		Lg	TD
D.Henry		11	109	9.9		75	1
D.Murray		11	66	6.0		22	0
M.Mariota		3	23	7.7		12	1
Total		25	198	7.9		75	2
Passing	Att	Cmp	Yds	TD	Lg	IN	Rt
M. Mariota	23	15	150	1	24	0	98.1
Total	23	15	150	1	24	0	98.1

Receiving	No	Yds	Avg	Lg	TD
D.Walker	5	63	12.6	24	1
E.Decker	3	27	9.0	12	0
T.Taylor	2	15	7.5	15	0
D.Murray	2	13	6.5	13	0
C.Davis	2	12	6.0	13	0
P.Supernaw	1	20	20.0	20	0
Total	15	150	10.0	24	1
Intercentions	No	Yds	Δνα	Ια	TD

Interceptions	No	Yds	Avq	Lq	TD
L. Sims	1	0	0.0	0	0
Total	1	0	0.0	0	0

Leading Tacklers (Coaching Totals)
W. Woodyard 15-8-7; J. Cyprien 8-7-1; K. Byard

Sacks: D. Jones 1.5; A. Johnson 1; B. Orakpo 1; D. Morgan 0.5 FF: None FR: None

2017 TITANS GAME-BY-GAME SUMMARIES



Titans 7, Cardinals 12

Week 14 • Sunday, Dec. 10, 2017 • 2:00 p.m. MT • University of Phoenix Stadium



GAME RECAP

In Week 14 of the 2017 season, the Titans played the franchise's first ever contest at the University of Phoenix Stadium and fell to the Arizona Cardinals by a score of 12-7.

The first quarter had the teams go scoreless as both Tennessee and Arizona punted twice. In the second quarter, Tennessee struck first as quarterback **Marcus Mariota** engineered a nine-play, 50-yard touchdown drive. With help from first down receptions by tight end **Delanie Walker** and wide receiver **Eric Decker**, running back **Derrick Henry** rushed in a six-yard touchdown to put the Titans up, 7-0. At the end of the second quarter, the Tennessee defense had allowed the Cardinals just 32 rushing yards and forced punts on all of Arizona's possessions in the first half.

With Arizona driving into Titans territory in the third quarter, linebacker **Wesley Woodyard** sacked Cardinals quarterback **Blaine Gabbert** for a loss of eight and outside linebacker **Brian Orakpo** sacked Gabbert for a loss of nine to hold the Cardinals to a field goal attempt. Arizona successfully converted the kick and got on the board with a 47-yard field goal to cut Tennessee's lead, 7-3. The Titans offense regained possession, but quickly went three-and-out. However, on fourth-and-one Tennessee ran a fake punt and directly snapped the ball to wide receiver **Eric Weems** who rushed for one yard. The ruling on the field was that Tennessee had successfully converted the first down, but Arizona challenged the call and Weems was instead ruled short of the marker. Arizona took over at the Tennessee 35-yard line and added another field goal on the ensuing possession to cut the Titans lead, 7-6.

On the following Titans possession, the Tennessee offense drove smoothly down the field as Mariota connected first with Decker for a 29-yard reception and then with Walker for a 10-yard catch and a first down. However, on first-and-10 from the Arizona 27-yard line, Mariota threw an interception to Cardinals cornerback **Tramon Williams** who returned the ball for 12 yards. Arizona drove the ball down the field, but missed a 40-yard

field goal attempt as Tennessee preserved a 7-6 lead.

In the fourth quarter, the Cardinals took the lead for the first time all day as Arizona added two more field goals to go ahead, 12-7. Tennessee was unable to orchestrate and comeback and find the endzone in the fourth quarter, eventually falling to Arizona, 12-7.

SCORING						
	1	2	3	4	Final	
Tennessee	0	7	0	0	7	
Arizona	0	0	6	6	12	

TEAM	SCORING PLAY	TIME
Titans	D.Henry 6 yd. run (R.Succop kick)	2-7:16
Cardinals	P.Dawson 47 yd. Field Goal	3-9:36
Cardinals	P.Dawson 23 yd. Field Goal	3-4:44
Cardinals	P.Dawson 32 yd. Field Goal	4-5:59
Cardinals	P.Dawson 35 yd. Field Goal	4-3:45

Missed FGs: R. Succop 58CR, P. Dawson 40WR

Attendance: 64,153 Time of Game: 2:58

Weather: Partly Cloudy, 79° F, wind NE 10 mph

Referee: Jerome Boger



TEAM STATISTICS

	Titans	Cardinals
TOTAL FIRST DOWNS	14	16
THIRD DOWN EFFICIENCY	4-12-33%	3-14-21%
FOURTH DOWN EFFICIENCY	0-2-0%	0-0-0%
TOTAL NET YARDS	204	261
Plays - Avg.	56-3.6	63-4.1
NET YARDS RUSHING	65	136
Rushes - Avg.	22-3.0	29-4.7
NET YARDS PASSING	139	125
Sacks - Yards Lost	3-20	8-53
PASS ATT-COMP-INT	31-16-2	26-17-0
PUNTS - Avg.	6-52.2	6-45.0
PUNT RETURNS - Yards	3-14	4-33
KICKOFF RETURNS - Yards	2-55	2-27
INTERCEPTIONS - Yards	0-0	2-37
PENALTIES Number and Yards	6-48	5-30
FUMBLES - Lost	0-0	0-0
TOUCHDOWNS	1	0
FIELD GOALS Made-Attempts	0-1	4-5
RED ZONE EFFICIENCY	1-1-100%	0-3-0%
GOAL TO GO EFFICIENCY	0-0-0%	0-1-0%
SAFETIES	0	0
GIVEAWAYS	2	0
TAKEAWAYS	0	2
TIME OF POSSESSION	26:11	33:49

TITANS STARTERS					CAR	CARDINALS STARTERS					
OFF	ENS	Ε	DEFE	ENSE		OFF	ENS	E	DEFE	NSE	
WR	87	E.Decker	DE	94	A.Johnson	WR	11	L.Fitzgerald	DL	72	O.Pierre
TE	82	D.Walker	NT	96	S.Williams	LT	68	J.Veldheer	DL	92	F.Rucker
LT	77	T.Lewan	DT	99	J.Casey	LG	75	A.Boone	SAM	55	C.Jones
LG	67	Q.Spain	OLB	93	E.Walden	С	53	A.Shipley	\$LB	20	D.Bucannon
C	60	B.Jones	ILB	59	W.Woodyard	RG	71	E.Watford	ILB	56	K.Dansby
RG	64	J.Kline	ILB	54	A.Williamson	RT	73	J.Wetzel	WILL	96	K.Martin
RT	78	J.Conklin	OLB	98	B.Orakpo	TE	87	T.Niklas	LCB	21	P.Peterson
TE	81	J.Smith	CB	25	A.Jackson	WR	13	Ja.Brown	RCB	25	T.Williams
QB	8	M.Mariota	SS	37	J.Cyprien	QB	7	B.Gabbert	SS	36	B.Baker
RB	22	D.Henry	CB	26	L.Ryan	RB	33	K.Williams	FS	32	T.Mathieu
RB	29	D.Murray	FS	31	K.Byard	TE	84	J.Gresham	DB	41	A.Bethea

Rushing		Att	Yds	Avg		Lg	TD
D.Murray		11	34	3.1		9	0
D.Henry		8	20	2.5		9	1
M.Mariota		2	11	5.5		7	0
E.Weems		1	0	0.0		0	0
Total		22	65	3.0		9	1
Passing	Att	Cmp	Yds	TD	Lg	IN	Rt
M. Mariota	31	16	159	0	29	2	39.6
Total	31	16	159	0	29	2	39.6
Receiving		No	Yds	Avg		Lg	<u>TD</u>
D Walker		5	12	8.4		11	Λ

Total	0	0	-	-	0
Interceptions	No	Yds	Avg	Lg	TD
Total	16	159	9.9	29	0
D.Murray	2	13	6.5	7	0
R.Matthews	3	19	6.3	10	0
C.Davis	3	29	9.7	22	0
E.Decker	3	56	18.7	29	0

Leading Tacklers (Coaching Totals)

J. Cyprien 10-8-2; W. Woodyard 10-7-3; J. Brown 7-3-4

Sacks: J. Casey 2; J. Cyprien 1; D. King 1; B. Orakpo 1; E. Walden 1; A. Williamson 1; W. Woodyard 1 FF: None FR: None

CARDINALS INDIVIDUAL STATISTICS

Rushing	Att	Yds	Avg	Lg	TD
K.Williams	20	73	3.7	18	0
C.Williams	1	33	33.0	33	0
B.Gabbert	4	12	3.0	11	0
E.Penny	2	11	5.5	9	0
D.Foster	2	7	3.5	5	0
Total	29	136	4.7	33	0

Passing	Att	Cmp	Yds	TD	Lg	IN	Rt
B. Gabbert	26	17	178	0	23	0	85.1
Total	26	17	178	0	23	0	85.1

Receiving	No	Yds	Avg	Lg	TD
L.Fitzgerald	5	44	8.8	23	0
J.Gresham	2	27	13.5	21	0
J.Nelson	2	26	13.0	14	0
Ja.Brown	2	15	7.5	9	0
D.Foster	2	6	3.0	10	0
R.Seals-Jones	1	20	20.0	20	0
E.Penny	1	18	18.0	18	0
K.Williams	1	15	15.0	15	0
T.Niklas	1	7	7.0	7	0
Total	17	178	10.5	23	0

Interceptions	No	Yds	Avg	Lg	TD
J. Bynes	1	25	25.0	25	0
T. Williams	1	12	12.0	12	0
Total	2	37	18.5	25	0

Leading Tacklers (Press Box Totals)

K. Dansby 8-8-0; B. Baker 7-5-2; C. Jones 5-5-0

Sacks: C. Jones 1; H. Reddick 1; O. Pierre 1 FF: None FR: None

2017 Review Tennessee Titans 2018 Media Guide

2017 TITANS GAME-BY-GAME SUMMARIES



Titans 23, 49ers 25 Week 15 • Sunday, Dec. 17, 2017 • 1:25 p.m. PST • Levi's Stadium



In Week 15 of the 2017 season, the Titans concluded a two-week West Coast trip with the franchise's first visit to Levi's Stadium. Tennessee fell to the San Francisco 49ers by a score of 25-23.

San Francisco got on the board first with a field goal on its opening possession to take an early 3-0 lead, and Tennessee punted on its opening possession to give the ball back to the 49ers. On the following drive, DT Jurrell Casey deflected 49ers QB Jimmy Garoppolo's third down pass and caused an incompletion, which held the 49ers to another field goal as San Francisco went up 6-0. The Titans responded on the following possession, as QB Marcus Mariota drove the offense down the field into 49ers territory with help from first downs by RBs DeMarco Murray, Derrick Henry, and WR Rishard Matthews. Tennessee got on the board on a 40-yard field goal by K Ryan Succop to make the score 6-3.

In the second quarter, San Francisco constructed its third consecutive scoring drive as Garoppolo connected on a five-yard touchdown pass to 49ers TE Garrett Celek as San Francisco took a 13-3 lead. With Tennessee driving on the following possession, Mariota completed a six-yard pass to TE Delanie Walker, but Walker fumbled the ball and gave possession back to the 49ers at the Titans' 37-yard line. San Francisco capitalized on the turnover and tacked on another field goal to extend its lead to 16-3. Later in the second quarter, Mariota led the offense on a quick scoring drive as he connected with WRs Corey Davis, Eric Decker and Matthews for four first downs. Mariota finished the drive by hitting Walker for a four-yard score to cut San Francisco's lead to 16-10 heading into halftime.

Tennessee made it a three-point game as Succop tacked on another field goal in the third quarter to make it 16-13, San Francisco. On the next Titans possession, with first downs by Henry, Walker, Matthews and Decker, Mariota connected with Matthews for an eight-yard touchdown. Tennessee took its first lead of the day as the Titans went up 20-16.

In the fourth quarter, Tennessee lost the lead over as the defense surrendered a pair of 49ers field goals to make the score 22-20, San Francisco. The Titans regained possession, down by one point with 3:08 remaining in regulation. Mariota led the offense from the Tennessee 25-yard line down to the San Francisco 32-yard line in two minutes and

one second, but the Titans were forced to settle for a field goal. Succop nailed a 50-yard kick as Tennessee regained the lead, 23-22. With just over one minute remaining to play, Garoppolo and the 49ers offense took the field in search of a game-winning score. San Francisco drove 48 yards into Tennessee territory and converted a 45-yard field goal as time expired. Tennessee was unable to hang on and fell to San Francisco, 25-23,

SCORING					
	1	2	3	4	Final
Tennessee	0	10	3	10	23
San Erancisco	6	10	0	۵	25

TEAM	SCORING PLAY	TIME
49ers	R.Gould 38 yd. Field Goal	1-8:51
49ers	R.Gould 48 yd. Field Goal	1-4:35
Titans	R.Succop 40 yd. Field Goal	2-14:06
49ers	G.Celek 5 yd. pass from J.Garoppolo (R.Gould kick)	2-5:30
49ers	R.Gould 28 yd. Field Goal	2-1:37
Titans	D.Walker 4 yd. pass from M.Mariota (R.Succop kick)	2-0:29
Titans	R.Succop 31 yd. Field Goal	3-8:29
Titans	R.Matthews 8 yd. pass from M.Mariota (R.Succop kick)	4-13:31
49ers	R.Gould 50 yd. Field Goal	4-8:27
49ers	R.Gould 48 yd. Field Goal	4-3:08
Titans	R. Succop 50 yd. Field Goal	4-1:07
49ers	R. Gould 45 yd. Field Goal	4-0:00

Missed FGs: None Attendance: 70,133 Time of Game: 3:07

Weather: Sunny, 65° F, wind N 12-22 mph

Referee: John Parry



TEAM STATISTICS

	Titans	49ers
TOTAL FIRST DOWNS	23	23
THIRD DOWN EFFICIENCY	6-12-50%	7-14-50%
FOURTH DOWN EFFICIENCY	1-1-100%	0-0-0%
TOTAL NET YARDS	328	414
Plays - Avg.	62-5.3	68-6.1
NET YARDS RUSHING	90	51
Rushes - Avg.	28-3.2	22-2.3
NET YARDS PASSING	238	363
Sacks - Yards Lost	1-3	3-18
PASS ATT-COMP-INT	33-23-0	43-31-0
PUNTS - Avg.	2-55.5	1-43.0
PUNT RETURNS - Yards	1-0	1-12
KICKOFF RETURNS - Yards	1-21	4-65
INTERCEPTIONS - Yards	0-0	0-0
PENALTIES Number and Yards	3-22	7-70
FUMBLES - Lost	1-1	0-0
TOUCHDOWNS	2	1
FIELD GOALS Made-Attempts	3-3	6-6
RED ZONE EFFICIENCY	2-3-67%	1-4-25%
GOAL TO GO EFFICIENCY	2-2-100%	1-2-50%
SAFETIES	0	0
GIVEAWAYS	1	0
TAKEAWAYS	0	1
TIME OF POSSESSION	27:25	32:35

TITANS STARTERS 49ERS STARTERS									
OFFENSE	DEFENSE	•	OFF	OFFENSE			DEFENSE		
WR 13 T.Taylor	DE 94	A.Johnson	WR	18	L.Murphy	LDE	95	T.Carradine	
TE 82 D.Walker	NT 96	S.Williams	LT	74	J.Staley	LDT	90	E.Mitchell	
LT 77 T.Lewan	DT 99	J.Casey	LG	75	L.Tomlinson	RDT	99	D.Buckner	
LG 67 Q.Spain	OLB 93	E.Walden	С	67	D.Kilgore	RDE	94	S.Thomas	
C 60 B.Jones	ILB 59	W.Woodyard	RG	63	B.Fusco	MIKE	56	R.Foster	
RG 64 J.Kline	ILB 54	A.Williamson	RT	68	Z.Beadles	WILL	50	B.Coyle	
RT 78 J.Conklin	OLB 98	B.Orakpo	TE	88	G.Celek	CB	24	K.Williams	
WR 87 E.Decker	CB 25	A.Jackson	WR	11	M.Goodwin	LCB	23	A.Witherspoon	
WR 84 C.Davis	CB 26	L.Ryan	QB	10	J.Garoppolo	RCB	36	D.Johnson	
QB 8 M.Mariota	SS 37	J.Cyprien	FB	44	K.Juszczyk	SS	38	A.Colbert	
RB 29 D.Murray	FS 31	K.Byard	RB	28	C.Hyde	FS	35	E.Reid	

RB 29 D.M	urray	FS 3	11 K	.Byard				
TITANS INDIVIDUAL STATISTICS								
Rushing	Att	Yds	Avg	Lg	TD			
D.Murray	18	59	3.3	11	0			
D.Henry	7	19	2.7	10	0			
T.Taylor	1	8	8.0	8	0			
M.Mariota	2	4	2.0	2	0			
Total	28	90	3.2	11	Ō			
Passing	Att Cm	p Yds	TD	Lg IN	Rt			
M. Mariota		3 241	2		110.8			
Total	33 2	3 241	2	25 O	110.8			
Receiving	No	Yds	Avg	Lg	TD			
R.Matthews	6	95	15.8	25	1			
E.Decker	5	63	12.6	17	0			
D.Walker	5	37	7.4	13	1			
C.Davis	3	28	9.3	13	0			
D.Henry	2	9	4.5	8	0			
J.Smith	1	5	5.0	5	0			
D.Murray	1	4	4.0	4	0			
Total	23	241	10.5	25	2			
Iotai	23							
			Ava	La	TD			
Interceptions Total		Yds 0	Avg	Lg -	TD 0			
Interceptions	No 0	Yds 0	-	-				

Leading Tacklers (Coaching Totals)								
W. Woodyard 12-7-5; J. Casey 6-6-0; A. Jacks	36							
6-6-0; A. Williamson 6-6-0								

Sacks: J. Brown 1; A. Williamson 1; W. Woodyard 1 FF: None FR: None

11	M.Goodwin	LCB	23	A.Witherspoo
10	J.Garoppolo	RCB	36	D.Johnson
44	K.Juszczyk	SS	38	A.Colbert
28	C.Hyde	FS	35	E.Reid

49ERS INDIVIDUAL STATISTICS

Rushing		Att	Yds	Avg		Lg	TD
C.Hyde		16	25	1.6		8	0
M.Breida		5	16	3.2		6	0
M.Goodwin		1	10	10.0		10	0
Total		22	51	2.3		10	0
Passing	Att	Cmp	Yds	TD	Lg	IN	Rt
J. Garoppolo	43	31	381	1	54	01	06.8
Total	43	31	381	1	54	01	06.8

Receiving	No	Yds	Avg	Lg	TD
M.Goodwin	10	114	11.4	18	0
K.Bourne	4	85	21.3	54	0
G.Kittle	4	52	13.0	24	0
T.Taylor	4	40	10.0	17	0
G.Celek	3	63	21.0	41	1
K.Juszczyk	2	16	8.0	9	0
C.Hyde	2	14	7.0	8	0
A.Robinson	1	3	3.0	3	0
J.Garoppolo	1	-6	-6.0	-6	0
Total	31	381	12.3	54	1

Interceptions	No	Yds	Avg	Lg	TD
Total	0	0	-	-	0

Leading Tacklers (Press Box Totals)

D. Buckner 9-7-2; R. Foster 8-7-1; E. Reid 8-6-2

Sacks: D. Buckner 0.5; T. Carradine 0.5 FF: B. Coyle 1 FR: A. Colbert 1

2017 TITANS GAME-BY-GAME SUMMARIES



Titans 23, Rams 27 Week 16 • Sunday, Dec. 24, 2017 • 12:00 p.m. CT • Nissan Stadium



GAME RECAP

In Week 16 of the 2017 season, the Titans hosted the Los Angeles Rams for a Christmas Eve showdown in Nissan Stadium and fell to the eventual NFC West champions by a score of 27-23.

The Titans forced the Rams to punt on their opening possession. Los Angeles called a trick play on fourth down and snapped the ball to Rams P **Johnny Hekker**, who threw an incomplete pass and gave the Titans possession at their own 32-yard line. However, on the second play QB **Marcus Mariota** threw an interception to Rams OLB **Cory Littleton**. Los Angeles took the field and capitalized on the turnover as Rams QB **Jared Goff** connected with RB **Todd Gurley** for a three-yard touchdown pass. The extra point attempt failed as Los Angeles took an early 6-0 lead.

Tennessee took the field and responded with a 13-play, 62-yard scoring drive led by first downs from WR Corey Davis, TE Jonnu Smith, RB Derrick Henry and WR Eric Decker. K Ryan Succop converted a 25-yard kick to get the Titans on the board, 6-3.

Los Angeles opened the second quarter with a missed field goal attempt to keep it at a three-point game. On the next Rams possession, as Goff was stripped of the ball by DT **Jurrell Casey** at the Rams 11-yard line. LB **Wesley Woodyard** scooped up the fumble and ran it into the endzone for a four-yard touchdown, and the Titans took a 10-6 lead on the team's first defensive score of the season. However, Tennessee's lead was short lived as Goff connected with Gurley just two snaps later for an 80-yard touchdown on a screen pass and Los Angeles regained the lead, 13-10. The Titans offense took the field and responded with an 11-play, 56-yard game-tying scoring drive. With first down scrambles by Henry and Mariota, and first down receptions by Davis and TE **Delanie Walker**, Succop was able to hit a 37-yard field goal to even the score 13-13 heading into halftime.

In the third quarter, Goff engineered another scoring drive that culminated in a threeyard touchdown pass to Rams WR Sammy Watkins. Los Angeles took a 20-13 lead. Responding to the Rams score, CB Adoree' Jackson gave the Tennessee offense good field position with a 57-yard kick return and WR Rishard Matthews hauled in a 25-yard reception to put the Titans in the red zone. Tennessee answered back with their own touch-

down, as RB DeMarco Murray rushed in a six-yard score to even the game at 20-20.

The Titans opened the fourth quarter with a field goal as Tennessee took the lead back, 23-20. Los Angeles responded with another touchdown, as Goff led his offense on a quick six-play scoring drive that resulted in a 14-yard touchdown pass to Rams WR Cooper Kupp, and a 27-23 lead with 11:51 left in regulation. The Titans were not able to string together a scoring drive, and eventually fell to the Rams at home by a final score of 27-23.

			G	

	1		3	4	Finai	
Los Angeles	6	7	7	7	27	
Tennessee	3	10	7	3	23	

SCORING PLAY	TIME
T.Gurley 3 yd. pass from J.Goff (kick failed, wr)	1-8:54
R.Succop 25 yd. Field Goal	1-1:13
W.Woodyard 4 yd. fumble return (R.Succop kick)	2-5:20
T.Gurley 80 yd. pass from J.Goff (S.Ficken kick)	2-4:24
R.Succop 37 yd. Field Goal	2-0:19
S.Watkins 3 yd. pass from J.Goff (S.Ficken kick)	3-6:40
D.Murray 6 yd. run (R.Succop kick)	3-4:23
R.Succop 27 yd. Field Goal	4-14:46
C.Kupp 14 yd. pass from J.Goff (S.Ficken kick)	4-11:51
	T.Gurley 3 yd. pass from J.Goff (kick failed, wr) R.Succop 25 yd. Field Goal W.Woodyard 4 yd. fumble return (R.Succop kick) T.Gurley 80 yd. pass from J.Goff (S.Ficken kick) R.Succop 37 yd. Field Goal S.Watkins 3 yd. pass from J.Goff (S.Ficken kick) D.Murray 6 yd. run (R.Succop kick) R.Succop 27 yd. Field Goal

Missed FGs: S. Ficken 36RU; R. Succop 45WR

Attendance: 60,097 Time of Game: 3:20

Weather: Cloudy, 39° F, wind WSW 11 mph

Referee: Walt Anderson



TEAM STATISTICS

	Rams	Titono
TOTAL FIRST DOWNS	20	Titans 19
THIRD DOWN EFFICIENCY	6-14-43%	3-12-25%
FOURTH DOWN EFFICIENCY		
	1-2-50%	0-1-0%
TOTAL NET YARDS	402	366
Plays - Avg.	66-6.1	66-5.5
NET YARDS RUSHING	116	97
Rushes - Avg.	26-4.5	26-3.7
NET YARDS PASSING	286	269
Sacks - Yards Lost	1-15	1-6
PASS ATT-COMP-INT	39-22-0	39-22-1
PUNTS - Avg.	4-50.0	4-36.3
PUNT RETURNS - Yards	1-3	2-12
KICKOFF RETURNS - Yards	4-87	3-109
INTERCEPTIONS - Yards	1-2	0-0
PENALTIES Number and Yards	5-44	5-54
FUMBLES - Lost	2-1	1-0
TOUCHDOWNS	4	2
FIELD GOALS Made-Attempts	0-1	3-4
RED ZONE EFFICIENCY	3-4-75%	1-4-25%
GOAL TO GO EFFICIENCY	2-3-67%	0-1-0%
SAFETIES	0	0
GIVEAWAYS	1	1
TAKEAWAYS	1	1
TIME OF POSSESSION	30:04	29:56
TIME OF TOUGHSOLOGION	30.04	29.50

RAMS STARTERS	TITA	TITANS STARTERS							
OFFENSE	OFFENSE DEFENSE		OFF	OFFENSE			DEFENSE		
WR 18 C.Kupp	DE	90 M.Brockers	WR	18	R.Matthews	CB	33	T.Smith	
TE 89 T.Higbee	NT	93 E.Westbrooks	TE	88	L.Stocker	NT	96	S.Williams	
LT 77 A.Whitworth	DT	99 A.Donald	LT	77	T.Lewan	DT	99	J.Casey	
LG 76 R.Saffold	OLB	94 R.Quinn	LG	67	Q.Spain	OLB	91	D.Morgan	
C 65 J.Sullivan	OLB	98 C.Barwin	С	60	B.Jones	ILB	59	W.Woodyard	
RG 68 J.Brown	ILB	52 A.Ogletree	RG	64	J.Kline	ILB	54	A.Williamson	
RT 79 R.Havenstein	ILB	58 C.Littleton	RT	78	J.Conklin	OLB	98	B.Orakpo	
WR 12 S.Watkins	LCB	22 T.Johnson	WR	84	C.Davis	CB	25	A.Jackson	
WR 17 R.Woods	CB	32 T.Hill	QB	8	M.Mariota	CB	23	B.McCain	
QB 16 J.Goff	FS	20 L.Joyner	TE	81	J.Smith	SS	37	J.Cyprien	
HB 30 T.Gurley	SS	43 J.Johnson	RB	29	D.Murray	FS	31	K.Byard	

RAMS	ΙΝΟΙΥΙΟΙΙΔΙ	STATISTICS

Rushing		Att	Yds	Avg		Lg	TD
T.Gurley		22	118	5.4		34	0
M.Brown		1	4	4.0		4	0
J.Goff		3	-6	-2.0		2	0
Total		26	116	4.5		34	0
Passing	Att	Cmp	Yds	TD	Lg	IN	Rt
J. Goff	38	22	301	4	80	0	118.4
J. Hekker	1	0	0	0	0	0	39.6
Total	39	22	391	4	80	0	115.4
Receiving		No	Yds	Avg		Lg	TD
T.Gurley		10	158	15.8		80	2
1. Guiley		10					
C.Kupp		4	65	16.3		34	1
							1 0
C.Kupp		4	65	16.3		34	
C.Kupp R.Woods		4	65 33	16.3 11.0		34 13	0
C.Kupp R.Woods S.Watkins		4 3 3	65 33 30	16.3 11.0 10.0		34 13 16	0
C.Kupp R.Woods S.Watkins T.Higbee		4 3 3 2	65 33 30 15	16.3 11.0 10.0 7.5		34 13 16 10	0 1 0
C.Kupp R.Woods S.Watkins T.Higbee		4 3 3 2	65 33 30 15	16.3 11.0 10.0 7.5		34 13 16 10 80	0 1 0
C.Kupp R.Woods S.Watkins T.Higbee Total		4 3 3 2 22	65 33 30 15 301	16.3 11.0 10.0 7.5 13.7		34 13 16 10	0 1 0 4

Leading Tacklers (Press Box Totals)

T. Hill 9-9-0; J. Johnson 7-5-2; C. Littleton 7-3-4

Sacks: C. Littleton 1 FF: A. Donald 1 FR: None

TITANS INDIVIDUAL STATISTICS

Rushing		Att	Yds	Avg		Lg	TD
D. Murray		15	48	3.2		9	1
D. Henry		8	25	3.1		10	(
M. Mariota		3	24	8.0		14	C
Total		26	97	3.7		14	1
Passing	Att	Cmp	Yds	TD	Lg	IN	Rt
M. Mariota	39	22	275	0	37	1	67.8
Total	39	22	275	0	37	1	67.8

Receiving	No	Yds	Avg	Lg	TD
C.Davis	6	91	15.2	37	0
E.Decker	6	73	12.2	25	0
D.Walker	3	33	11.0	15	0
D.Murray	3	11	3.7	4	0
R.Matthews	2	48	24.0	25	0
J.Smith	1	13	13.0	13	0
D.Henry	1	6	6.0	6	0
Tetal	22	275	40 E	27	^

Interceptions	No	Yds	Avg	Lg	TD
Total	0	0		-	0

Leading Tacklers (Coaching Totals)

J. Casey 7-7-0; T. Smith 6-6-0; A. Williamson 6-5-1

Sacks: Team 1 FF: J. Casey 1 FR: W. Woodyard

2017 Review Tennessee Titans 2018 Media Guide

2017 TITANS GAME-BY-GAME SUMMARIES



Titans 15, Jaguars 10 Week 17 • Sunday, Dec. 31, 2017 • 3:25 p.m. CT • Nissan Stadium



In Week 17 of the 2017 season, the Titans hosted the division rival Jacksonville Jaguars and closed out the regular season with a 15-10 victory. With the win, Tennessee earned its first playoff berth since 2008.

The first quarter of play saw both teams punt on every possession. The Titans began the second quarter with possession of the ball, and on just the second play quarterback Marcus Mariota connected with running back Derrick Henry for a 66-yard touchdown reception. The extra point attempt was blocked as Tennessee got on the board first, 6-0. The Jaguars offense regained possession but on third-and-11, cornerback Kalan Reed broke up a pass intended for Jaguars wide receiver Allen Hurns. Jacksonville was forced to settle for a field goal as they cut the Titans' lead, 6-3.

Later in the second quarter, Tennessee punted the ball and Jaguars returner Jaydon Mickens was set to receive the punt. However, Mickens muffed the punt, touching the ball but losing possession. Tight end Phillip Supernaw recovered the ball at the Jacksonville 23-yard line, and an unnecessary roughness penalty on the Jaguars gave Tennessee a first-and-10 at the Jacksonville 12-yard line. Tennessee capitalized on the turnover, tacking on a 25-yard field goal to increase the lead, 9-3.

Immediately on Jacksonville's next offensive snap, Jaguars quarterback Blake Bortles completed a pass to Jaguars wide receiver Keelan Cole. However, cornerback Adoree' Jackson caused Cole to fumble the ball and linebacker Jayon Brown recovered it. Tennessee capitalized on another turnover, adding a K Ryan Succop 39-yard field goal to head into halftime ahead by a score of 12-3.

In the third quarter Tennessee was able to craft another scoring drive with first down help on a reception from wide receiver Eric Decker and a first down rush from Henry. Succop converted his third field goal of the contest as the Titans took a 15-3 lead.

On the first Jaquars drive of the fourth quarter, safety **Kevin Byard** snatched possession back for the Titans as he intercepted Bortles for 29 yards. However, on the ensuing Tennessee drive, Mariota collided with Henry as he attempted to hand the ball off. Mariota

fumbled the ball, which was recovered and returned for a 67-yard touchdown by Jaguars defensive end Yannick Ngakoue to make it a 15-10 game.

With 18 second remaining in regulation and Jacksonville at their own 18-yard line, Byard picked off Bortles again to help secure a 15-10 victory. Tennessee completed the season sweep of Jacksonville as the Titans earned a spot in the postseason.

SCORING						
	1	2	3	4	Final	
Jacksonville	0	3	0	7	10	
Tennessee	0	12	3	0	15	

TEAM	SCORING PLAY	TIME	
Titans	D.Henry 66 yd. pass from M.Mariota (kick blocked)	2-14:04	
Jaguars	J.Lambo 41 yd. Field Goal	2-10:14	
Titans	R.Succop 25 yd. Field Goal	2-1:21	
Titans	R.Succop 39 yd. Field Goal	2-0:00	
Titans	R.Succop 38 yd. Field Goal	3-7:42	
Jaguars	Y.Ngakoue 67 yd. fumble return (J.Lambo kick)	4-10:48	

Missed FGs: None Attendance: 65.501 Time of Game: 3:05

Weather: Clear, 23° F, wind NE 5 mph

Referee: Tony Corrente



TEAM STATISTICS

	Jaguars	Titans
TOTAL FIRST DOWNS	13	11
THIRD DOWN EFFICIENCY	6-16-38%	3-16-19%
FOURTH DOWN EFFICIENCY	0-0-0%	1-1-100%
TOTAL NET YARDS	229	232
Plays - Avg.	60-3.8	63-3.7
NET YARDS RUSHING	83	116
Rushes - Avg.	24-3.5	39-3.0
NET YARDS PASSING	146	116
Sacks - Yards Lost	2-12	3-18
PASS ATT-COMP-INT	34-15-2	21-12-0
PUNTS - Avg.	8-42.0	9-42.6
PUNT RETURNS - Yards	4-13	4-19
KICKOFF RETURNS - Yards	3-58	0-0
INTERCEPTIONS - Yards	0-0	2-30
PENALTIES Number and Yards	6-41	2-15
FUMBLES - Lost	4-2	1-1
TOUCHDOWNS	1	1
FIELD GOALS Made-Attempts	1-1	3-3
RED ZONE EFFICIENCY	0-1-0%	0-2-0%
GOAL TO GO EFFICIENCY	0-0-0%	0-0-0%
SAFETIES	0	0
GIVEAWAYS	4	1
TAKEAWAYS	1	4
TIME OF POSSESSION	26:33	33:27

JAG	JAGUARS STARTERS							TITANS STARTERS						
OFF	OFFENSE DEFENSE						ENS	E	DEFENSE					
WR	12	D.Westbrook	DE	91	Y.Ngakoue	WR	18	R.Matthews	DE	94	A.Johnson			
LT	72	J.Wells	NT	99	M.Dareus	TE	88	L.Stocker	NT	96	S.Williams			
LG	77	P.Omameh	DT	97	M.Jackson	LT	77	T.Lewan	DT	99	J.Casey			
С	65	B.Linder	DE	93	C.Campbell	LG	67	Q.Spain	OLB	91	D.Morgan			
RG	60	A.Cann	WLB	50	T.Smith	С	60	B.Jones	ILB	59	W.Woodyard			
RT	78	J.Parnell	MLB	51	P.Posluszny	RG	64	J.Kline	ILB	54	A.Williamson			
TE	89	M.Lewis	SLB	44	M.Jack	RT	78	J.Conklin	OLB	98	B.Orakpo			
WR	84	K.Cole	LCB	20	J.Ramsey	WR	84	C.Davis	CB	25	A.Jackson			
QB	5	B.Bortles	RCB	21	A.Bouye	QB	8	M.Mariota	CB	26	L.Ryan			
TE	80	J.O'Shaughnessy	SS	42	B.Church	TE	81	J.Smith	SS	37	J.Cyprien			
RB	27	L.Fournette	FS	39	T.Gipson	RB	22	D.Henry	FS	31	K.Byard			

RB 2/ L.Fo	urne	tte F	S 3	9 1.	Gip	son		RB 22	D.He	nry	F	S 3	1 K	.Bya	ard	
JAGUAI	JAGUARS INDIVIDUAL STATISTICS							TITANS INDIVIDUAL STATISTICS								
Rushing		Att	Yds	Avg		Lg	TD	Rushing			Att	Yds	Avg		Lg	TD
L.Fournette		19	69	3.6		9	0	M.Mariota	ı		10	60	6.0		15	0
B.Bortles		1	9	9.0		9	0	D.Henry			28	51	1.8		13	0
T.Yeldon		4	5	1.3		4	0	T.Taylor			1	5	5.0		5	0
Total		24	83	3.5		9	0	Total			39	116	3.0		15	0
Passing	Att	Cmp	Yds	TD	Lg	IN	Rt	Passing		Att	Cmp	Yds	TD	Lg	IN	Rt
B. Bortles	34	15	158	0	23	2	33.7	M. Mariota	1	21	12	134	1	66	0	92.2
Total	34	15	158	0	23	2	33.7	Total		21	12	134	1	66	0	92.2
Receiving		No	Yds	Avg		Lg	TD	Receiving	g		No	Yds	Avg		Lg	TD
L.Fournette		4	67	16.8		23	0	D.Walker			3	19	6.3		9	0
K.Cole		4	33	8.3		15	0	E.Decker			3	18	6.0		8	0
A.Hurns		3	38	12.7		18	0	J.Smith			3	12	4.0		5	0
M.Lewis		2	13	6.5		11	0	D.Henry			1	66	66.0		66	1
D.Westbrook		1	9	9.0		9	0	L.Stocker			1	12	12.0		12	0
T.Yeldon		1	-2	-2.0		-2	0	R.Matthey	NS		1	7	7.0		7	0
Total		15	158	10.5		23	0	Total			12	134	11.2		66	1
Interceptions		No	Yds	Avg		Lg	TD	Intercept	ions		No	Yds	Avg		Lg	TD
Total		0	0	-		-	0	K. Byard			2	30	15.0		29	0
								Total			2	30	15.0		29	0

T. Smith 9-7-2; C. Campbell 7-4-3; B. Church 6-5-1; **Leading Tacklers (Coaching Totals)**

A Williamson 12-6-6; K. Byard 8-7-1; J. Cyprien

Sacks: J. Casey 1; B. Orakpo 1 FF: A. Jackson 1; A. Williamson 1 FR: J. Brown 1

Leading Tacklers (Press Box Totals)

Sacks: E. Ankou 1; M. Dareus 1; B. Church 0.5; D. Fowler 0.5 FF: None FR: Y. Ngakoue 1

P. Posluszny 6-3-3

2017 TITANS GAME-BY-GAME SUMMARIES



Titans 22, Chiefs 21

Wild Card • Saturday, Jan. 6, 2018 • 3:35 p.m. CT • Arrowhead Stadium



GAME RECAP

In Week 1 of the 2017 playoffs, the Titans traveled to Kansas City to face the Chiefs on Wild Card weekend. Tennessee scored 19 unanswered points in the second half and did not allow the Chiefs to score in the third or fourth quarter, as the Titans won by a score of 22-21 and advanced to the Divisional Round.

Both the Chiefs and Titans punted on their opening possessions. On Kansas City's second possession, Chiefs QB Alex Smith drove his offense down the field with help by a 45-yard reception from Chiefs WR Tyreek Hill and a 27-yard reception from Chiefs TE Travis Kelce. On second-and-one from the Tennessee one-yard line, Chiefs RB Kareem Hunt ran up the middle for a one-yard touchdown and a 7-0 Chiefs lead. On the following Kansas City possession, the Chiefs doubled their lead as Smith hit Kelce for a 13-yard touchdown to put Kansas City up, 14-0.

With the Titans offense driving in the second quarter, QB Marcus Mariota had the ball on the Kansas City 21-yard line. On second-and-10, he threw an interception to Chiefs CB Marcus Peters who returned the pick for 28 yards. However, the Tennessee defense came up big as Kansas City couldn't capitalize and was forced to punt. As the Titans regained possession, Mariota connected with TE Delanie Walker for a 22-yard reception and WR Corey Davis for an 11-yard catch. The Titans entered field goal range and got on the board with a 49-yard kick, 14-3 Chiefs. Kansas City took the field and strung together a 79-yard scoring drive that culminated in a 14-yard touchdown pass from Smith to Chiefs WR Demarcus Robinson with three seconds left to play in the second quarter. Kansas City took a 21-3 lead into halftime.

On the Titans' first drive of the second half, Mariota led the offense into the red zone after he rushed for two first downs and RB **Derrick Henry** contributed both a 29-yard receiving and 12-yard rushing first down. On third-and-six from the Kansas City six-yard line, Mariota's pass was deflected by Chiefs CB **Darrelle Revis**, but it bounced back into Mariota's hands and he ran it in for a touchdown. Mariota became the first quarterback to catch a touchdown pass in a playoff game since the 1970 AFC-NFC merger, and he also became the first quarterback in league history to complete a touchdown pass to himself in the playoffs. Tennessee narrowed the Chiefs lead, 21-10.

The Titans had the ball at the Kansas City 35-yard line to start the fourth quarter, and on the second play Henry ran up the middle for a 35-yard touchdown. Tennessee attempted a two-point conversion but failed as they edged closer, 21-16 Kansas City. After forcing the Chiefs to punt, Tennessee regained possession and tacked on another score as Mariota hit WR Eric Decker for a 22-yard touchdown. The two-point conversion failed as Tennessee took the lead, 22-21.

Kansas City couldn't string together a comeback as the Titans came back from the second-largest deficit by a road team in NFL playoff history to win their first postseason contest in 14 years.

SCORING						
	1	2	3	4	Final	
Tennessee	0	3	7	12	22	
Kansas City	14	7	0	0	21	
-						

IEAM	SCORING PLAY	IIME	
Chiefs	K.Hunt 1 yd. run (H.Butker kick)	1-7:37	
Chiefs	T.Kelce 13 yd. pass from A.Smith (H.Butker kick)	1-2:15	
Titans	R.Succop 49 yd. Field Goal	2-1:55	
Chiefs	D.Robinson 14 yd. pass from A.Smith (H.Butker kick)	2-0:03	
Titans	M.Mariota 6 yd. pass from M.Mariota (R.Succop kick)	3-6:31	
Titans	D.Henry 35 yd. run (pass failed)	4-14:08	
Titans	E.Decker 22 yd. pass from M.Mariota (pass failed)	4-6:06	

Missed FGs: H. Butker 48LU Attendance: 73,319 Time of Game: 3:14

Weather: 33° F, wind SE 10 mph

Referee: Jeff Triplette



TEAM STATISTICS

	Titans	Chiefs
TOTAL FIRST DOWNS	23	19
THIRD DOWN EFFICIENCY	8-13-62%	4-11-36%
FOURTH DOWN EFFICIENCY	0-0-0%	0-1-0%
TOTAL NET YARDS	397	325
Plays - Avg.	64-6.2	53-6.1
NET YARDS RUSHING	202	69
Rushes - Avg.	31-6.5	16-4.3
NET YARDS PASSING	195	256
Sacks - Yards Lost	2-10	4-8
PASS ATT-COMP-INT	31-19-1	33-24-0
PUNTS - Avg.	3-43.7	5-50.0
PUNT RETURNS - Yards	3-18	2-8
KICKOFF RETURNS - Yards	3-55	4-83
INTERCEPTIONS - Yards	0-0	1-28
PENALTIES Number and Yards	8-50	8-68
FUMBLES - Lost	2-1	0-0
TOUCHDOWNS	3	3
FIELD GOALS Made-Attempts	1-1	0-1
RED ZONE EFFICIENCY	1-2-50%	3-3-100%
GOAL TO GO EFFICIENCY	1-1-100%	1-1-100%
SAFETIES	0	0
GIVEAWAYS	2	0
TAKEAWAYS	0	2
TIME OF POSSESSION	32:28	27:32

TITANS STARTERS			CHII	EFS	STARTERS			
OFFENSE	DEFENS	E	OFF	ENS	E	DEFE	NSE	
WR 18 R.Matthev	s DE 94	A.Johnson	WR	10	T.Hill	LDE	95	C.Jones
TE 82 D.Walker	DT 99	J.Casey	LT	72	E.Fisher	NT	96	B.Logan
LT 77 T.Lewan	OLB 91	D.Morgan	LG	70	B.Witzmann	RDE	97	A.Bailey
LG 67 Q.Spain	ILB 59	W.Woodyard	С	73	Z.Fulton	LOLB	50	J.Houston
C 60 B.Jones	ILB 54	A.Williamson	RG	76	L.Duvernay-Tard	fLILB	56	D.Johnson
RG 64 J.Kline	OLB 98	B.Orakpo	RT	71	M.Schwartz	RILB	59	R.Ragland
RT 78 J.Conklin	CB 25	A.Jackson	TE	87	T.Kelce	ROLE	51	F.Zombo
TE 81 J.Smith	SS 37	J.Cyprien	WR	14	D.Robinson	LCB	22	M.Peters
WR 84 C.Davis	FS 31	K.Byard	WR	12	A.Wilson	RCB	20	S.Nelson
QB 8 M.Mariota	CB 26	L.Ryan	QB	11	A.Smith	S	38	R.Parker
RB 22 D.Henry	CB 33	T.Smith	RB	27	K.Hunt	S	49	D.Sorensen

Rushing

TITANS INDIVIDUAL STATISTICS

Rushing		Att	,	Yds	Avg		Lg	TD
D.Henry		23		156	6.8		35	1
M.Mariota		8		46	5.8		17	0
Total		31		202	6.5		35	1
								_
Passing	Att	Cm	р	Yds	TD	Lg	IN	Rt
M. Mariota	31	1	9	205	2	29	1	88.88
Total	31	1	9	205	2	29	1	88.8
Receiving		No	•	Yds	Avg		Lg	TD
D.Walker		6		74	12.3		22	0
C.Davis		4		35	8.8		13	0
D.Henry		2		35	17.5		29	0
E.Decker		2		21	10.5		22	1
J.Smith		2		15	7.5		10	0
R.Matthews		1		15	15.0		15	0
M.Mariota		1		6	6.0		6	1
T.Taylor		1		4	4.0		4	0
Total		19		205	10.8		29	2
Interceptions		No	,	Yds	Avg		Lg	TD

Leading Tacklers (Coaching Totals)

0

J. Casey 8-4-4; W. Woodyard 8-4-4; D. Morgan 7-5-2

Sacks: B. Orakpo 1.5; D. Morgan 1; S. Williams 1; W. Woodyard 0.5 **FF:** None **FR:** None

CHIEFS INDIVIDUAL STATISTICS

Att Yds Avg Lg TD

K.Hunt		11	42	3.8		16	1
T.Hill		1	14	14.0		14	0
A.Smith		4	13	3.3		11	0
Total		16	69	4.3		16	1
Passing	Att	Cmp	Yds	TD	Lg	IN	Rt
A. Smith	33	24	264	2	45	01	16.2
Total	33	24	264	2	45	01	16.2
Receiving		No	Yds	Avg		Lg	TD
T.Hill		7	87	12.4		45	0
T.Kelce		4	66	16.5		27	1
D.Robinson		4	57	14.3		15	1
K.Hunt		3	5	1.7		7	0
A.Wilson		2	26	13.0		18	0
D.Harris		2	22	11.0		13	0
C.West		2	1	0.5		3	0
Total		24	264	11.0		45	2
Interceptions		No	Yds	Avg		Lg	TD
M. Peters		1	28	28.0		28	0
Total		1	28	28.0		28	0

Leading Tacklers (Press Box Totals)

R. Ragland 9-5-4; D. Johnson 8-6-2; F. Zombo 7-3-4

Sacks: J. Houston 1; D. Johnson 1 FF: K. Pierre-Louis 1 FR: None

2017 Review Tennessee Titans 2018 Media Guide

2017 TITANS GAME-BY-GAME SUMMARIES



Titans 14, Patriots 35

Divisional Round • Saturday, Jan. 13, 2018 • 8:15 p.m. ET • Gillette Stadium



In the AFC Divisional Playoff round of the 2017 season, the Titans traveled to New England to face the Patriots and were eliminated from postseason contention with a 35-14

The Titans defense forced New England to punt on both of the Patriots' first quarter possessions. On Tennessee's second possession of the game, the Titans drove efficiently down the field and constructed a 95-yard scoring drive. QB Marcus Mariota scrambled for two first downs, and connected with both TE Delanie Walker for a 36-yard pass and WR Rishard Matthews for an eight-yard third-down conversion pass. The drive resulted in Mariota hitting WR Corey Davis for a 15-yard touchdown as the Titans took an early 7-0 Titans lead.

In the second quarter, New England responded with three consecutive touchdown drives. Patriots RB James White scored on back-to-back possessions, first on a fiveyard touchdown pass from Patriots QB Tom Brady, and on the ensuing drive, White rushed into the endzone for a six-yard touchdown. The Patriots got ahead, 14-7. On New England's third possession of the second quarter, Brady led the Patriots on a 91-yard scoring drive that resulted in a four-yard touchdown pass to Patriots WR Chris Hogan. New England took a 21-7 lead heading into halftime.

In the third quarter, Patriots RB Brandon Bolden rushed in a two-yard touchdown as New England increased its lead, 28-7.

On the Patriots opening drive of the fourth quarter, Brady engineered a 90-yard drive that resulted in a four-yard touchdown pass to Patriots TE Rob Gronkowski. New England widened its lead, 35-7. Later in the fourth quarter, Tennessee put up its second score on a 16-play drive. Mariota connected with WR Eric Decker for two first downs and Matthews for one first down, before linking with Davis again for an 11-yard touchdown

pass. The Titans doubled their points with Davis' second score of the game, 35-14 New

The Titans ultimately couldn't construct a comeback and were knocked out of postseason contention with a final score of 35-14.

3	С	0	R	IN	G	
יכ	U	U	К	IIV	G	

	1	2	3	4	Final	
Tennessee	7	0	0	7	14	
New England	0	21	7	7	35	

TEAM	SCORING PLAY	TIME
Titans	C.Davis 15 yd. pass from M.Mariota (R.Succop kick)	1-1:14
Patriots	J.White 5 yd. pass from T.Brady (S.Gostkowski kick)	2-13:18
Patriots	J.White 6 yd. run (S.Gostkowski kick)	2-9:20
Patriots	C.Hogan 4 yd. pass from T.Brady (S.Gostkowski kick)	2-1:52
Patriots	B.Bolden 2 yd. run (S.Gostkowski kick)	3-4:02
Patriots	R.Gronkowski 4 yd. pass from T.Brady (S.Gostkowski kick)	4-10:22
Titans	C.Davis 11 yd. pass from M.Mariota (R.Succop kick)	4-1:55

Missed FGs: S. Gostkowski 53WL

Attendance: 65,878 Time of Game: 3:25

Weather: 24° F, wind NW 12 mph Referee: Ronald Torbert



TEAM STATISTICS

	Titans	Patriots
TOTAL FIRST DOWNS	15	31
THIRD DOWN EFFICIENCY	5-15-33%	11-17-65%
FOURTH DOWN EFFICIENCY	2-3-67%	0-0-0%
TOTAL NET YARDS	267	438
Plays - Avg.	61-4.4	80-5.5
NET YARDS RUSHING	65	101
Rushes - Avg.	16-4.1	27-3.7
NET YARDS PASSING	202	337
Sacks - Yards Lost	8-52	0-0
PASS ATT-COMP-INT	37-22-0	53-35-0
PUNTS - Avg.	7-45.1	4-42.3
PUNT RETURNS - Yards	1-0	3-27
KICKOFF RETURNS - Yards	4-83	1-27
INTERCEPTIONS - Yards	0-0	0-0
PENALTIES Number and Yards	10-62	4-37
FUMBLES - Lost	0-0	0-0
TOUCHDOWNS	2	5
FIELD GOALS Made-Attempts	0-0	0-1
RED ZONE EFFICIENCY	2-2-100%	5-5-100%
GOAL TO GO EFFICIENCY	0-0-0%	5-5-100%
SAFETIES	0	0
GIVEAWAYS	0	0
TAKEAWAYS	0	0
TIME OF POSSESSION	27:04	32:56

TITANS STARTERS			PATRIOTS STARTERS					
OFFENSE	DEFENS	E	OFFEN	OFFENSE			.	
WR 18 R.Matthews	DT 96	S.Williams	WR 14	B.Cooks	LE	55	E.Lee	
TE 82 D.Walker	DT 99	J.Casey	LT 77	N.Solder	DT	93	L.Guy	
LT 77 T.Lewan	OLB 91	D.Morgan	LG 62	J.Thuney	DT	90	M.Brown	
LG 67 Q.Spain	ILB 59	W.Woodyard	C 60	D.Andrews	RE	98	T.Flowers	
C 60 B.Jones	ILB 54	A.Williamson	RG 69	S.Mason	LB	53	K.Van Noy	
RG 64 J.Kline	OLB 98	B.Orakpo	RT 68	L.Waddle	LB	52	E.Roberts	
RT 78 J.Conklin	CB 25	A.Jackson	TE 87	R.Gronkows	kiRCB	24	S.Gilmore	
WR 84 C.Davis	SS 33	T.Smith	WR 15	C.Hogan	LCB	21	M.Butler	
WR 87 E.Decker	CB 26	L.Ryan	QB 12	T.Brady	DB	25	E.Rowe	
QB 8 M.Mariota	FS 31	K.Byard	RB 33	D.Lewis	S	32	D.McCourty	
RB 22 D.Henry	S 37	J.Cyprien	WR 80	D.Amendola	S	23	P.Chung	

THANS INDIVIDUAL STATISTICS								
Rushing		Att	Yds	Avg		Lg	TD	
M.Mariota		4	37	9.3		11	0	
D.Henry		12	28	2.3		4	0	
Total		16	65	4.1		11	0	
Passing	Att	Cmp	Yds	TD	Lg	IN	Rt	
M. Mariota	37	22	254	2	36	0	98.3	
Total	37	22	254	2	36	0	98.3	

TITANG INDIVIDUAL CTATICTICS

Receiving	No	Yds	Avg	Lg	TD
E.Decker	6	85	14.2	22	0
C.Davis	5	63	12.6	17	2
D.Walker	3	49	16.3	36	0
R.Matthews	3	27	9.0	12	0
D.Henry	3	21	7.0	14	0
T.Taylor	1	5	5.0	5	0
J.Smith	1	4	4.0	4	0
Total	22	254	11.5	36	2
Interceptions	No	Yds	Avg	Lg	TD
Total	0	0	-	-	0

Leading Tacklers (Coaching Totals) L. Ryan 11-9-2; K. Byard 10-9-1; J. Casey 6-5-1

Sacks: None FF: None FR: None

PATRIOTS INDIVIDUAL STATISTICS

Rushing	Att	Yds	Avg	Lg	טו
D.Lewis	15	62	4.1	10	0
B.Bolden	4	27	6.8	20	1
J.White	4	11	2.8	6	1
T.Brady	1	2	2.0	2	0
B.Hoyer	3	-1	-0.3	0	0
Total	27	101	3.7	20	2

Passing	Att	Cmp	Yds	TD	Lg	IN	Rt
T. Brady	53	35	337	3	31	01	02.5
Total	53	35	337	3	31	01	02.5

Receiving	No	Yds	Avg	Lg	TD
D.Amendola	11	112	10.2	25	0
D.Lewis	9	79	8.8	31	0
R.Gronkowski	6	81	13.5	27	1
J.White	4	29	7.3	14	1
B.Cooks	3	32	10.7	13	0
C.Hogan	1	4	4.0	4	1
J.Hollister	1	0	0.0	0	0
Total	35	337	9.6	31	3

Interceptions

Leading Tacklers (Press Box Totals) E. Rowe 5-4-1; M. Flowers 4-4-0; M. Butler 4-4-0

Sacks: G. Grissom 2; D. Wise 2; A. Butler 1; R. Jean Francois 1; M. Flowers 1; T. Flowers 1 FF: None FR: None



RECORDS

ALL-PRO AND PRO BOWL LEADERS

Most Associated Press All-Pro Seasons

Bruce Matthews, 7 Tony Banfield, 3 Charlie Hennigan, 3 Al Jamison, 3 Bob Talamini, 3 George Webster, 3 Robert Brazile, 2 Miller Farr, 2 Don Floyd, 2 Leon Gray, 2 Mike Munchak, 2

Most Pro Bowl Seasons

(AFL All-Star Game 1962-70; AFC-NFC Pro Bowl 1971-present)

Bruce Matthews, 14 Mike Munchak, 9 Elvin Bethea, 8 Robert Brazile, 7 Warren Moon, 6 Bob Talamini, 6 Earl Campbell, 5 Ray Childress, 5 Charlie Hennigan, 5 Ken Houston, 5 Blaine Bishop, 4 Curley Culp, 4 Eddie George, 4 Tony Banfield, 3 George Blanda, 3 Jurrell Casey, 3 Miller Farr, 3 Fred Glick, 3 Ed Husmann, 3 Haywood Jeffires, 3 Chris Johnson, 3 Jevon Kearse, 3 Steve McNair, 3 Jim Norton, 3 Bob Schmidt, 3

Most Consecutive Pro Bowl Seasons

(AFL All-Star Game 1962-70; AFC-NFC Pro Bowl 1971-present)

Robert Brazile, 7 Mike Munchak, 7 Warren Moon, 6 Bob Talamini, 6 Charlie Hennigan, 5 Earl Campbell, 4 Ray Childress, 4 Curley Culp, 4 Eddie George, 4 Tony Banfield, 3 Blaine Bishop, 3 George Blanda, 3 Jurrell Casey, 3 Miller Farr, 3 Fred Glick, 3 Ed Husmann, 3 Haywood Jeffires, 3 Chris Johnson, 3 Jevon Kearse, 3 Bob Schmidt, 3 Delanie Walker, 3 George Webster, 3 Frank Wycheck, 3

Bruce Matthews, 14

ALL-TIME LEAGUE SEASON LEADERS

Rushing Yards

2009: Chris Johnson, 358-2,006 1980: Earl Campbell, 373-1,934 1979: Earl Campbell, 368-1,697 1978: Earl Campbell*, 302-1,450 1961: Billy Cannon, 200-948

Passing Touchdowns

1990: Warren Moon, 33 1961: George Blanda, 36

Passer Rating

2003: Steve McNair, 100.4

Receptions

1991: Haywood Jeffires, 100 1964: Charlie Hennigan, 101

Receiving Yards

Delanie Walker, 3 George Webster, 3 Frank Wycheck, 3

1975: Ken Burrough, 1,063 1964: Charlie Hennigan, 1,546 1961: Charlie Hennigan, 1,746

Touchdowns

1979: Earl Campbell, 19 (19r) 1961: Bill Groman, 18 (1r, 17p)

Interceptions

2017: **Kevin Byard**, 8 1979: Mike Reinfeldt, 12 1967: Miller Farr, 10 1965: W.K. Hicks, 9 1963: Fred Glick, 12

Punting (Gross Avg.)

2017: **Brett Kern**, 49.7 1998: Craig Hentrich, 47.2 1993: Greg Montgomery, 45.6 1992: Greg Montgomery, 46.9

Punt Returns

2006: Pacman Jones, 12.9 1977: Billy Johnson, 15.4 1975: Billy Johnson, 15.3 1964: Bobby Jancik, 18.3

Kickoff Returns

1967: Zeke Moore*, 28.9 1963: Bobby Jancik, 29.3 1962: Bobby Jancik*, 30.3 1960: Ken Hall, 31.3

^{*} Rookie

ALL-TIME TEAM LEADERS BY CATEGORY

CAREER RUSHING YARDS							SEASON RUSHING YARDS					_		
Player	Years	Att	Yds	Avg	Lg	TD	Player	0 - <i>i</i>	Year	Att	Yds	Avg	Lg	TD
Eddie George	1996-03	2,733	10,009	3.7	76	64	1. Chris Joh	inson	2009	358	2,006	5.6	91t	14
Earl Campbell	1978-84	1,979	8,574	4.3	81t	73	2. Earl Cam	pbell	1980	373	1,934	5.2	55t	13
Chris Johnson	2008-13	1,742	7,965	4.6	94t	50	Earl Cam	pbell	1979	368	1,697	4.6	61t	19
Lorenzo White	1988-94	1,000	4,079	4.1	44	29	Eddie Ge	•	2000	403	1,509	3.7	35t	14
Hoyle Granger	1966-70,72	773	3,514	4.5	69t	18	5. Earl Cam		1978	302	1,450	4.8	81t	13
6. Steve McNair (QB)		614	3,439	5.6	71t	36	6. Eddie Ge	-	1997	357	1,399	3.9	30	6
7. Mike Rozier	1985-90	910	3,426	3.8	41	27	7. Earl Cam	•	1981	361	1,376	3.8	43	10
8. Charles Tolar	1960-66	907	3,277	3.6	40	21	8. Eddie Ge	0	1996	335	1,368	4.1	76	8
9. Ronnie Coleman	1974-81	700	2,769	4.0	46t	16	9. Chris Joh		2010	316	1,364	4.3	76t	11
10. Chris Brown	2003-07	643	2,757	4.3	52	16	10. Eddie Ge	•	1999	320	1,304	4.1	40	9
11. LenDale White	2006-09	628	2,349	3.7	80t 60	24	11. Earl Cam	•	1983	322	1,301	4.0	42 37t	12 5
12. Allen Pinkett	1986-91 1991-95	561	2,324	4.1 4.4	39t	21 12	12. Eddie Ge	U	1998 2016	348 293	1,294	3.7	37 t 75t	9
13. Gary Brown 14. Fred Willis	1972-76	477 603	2,115 2,114	3.5	39t 44	11	13. DeMarco 14. Chris Joh	•	2010	293 276	1,287 1,243	4.4 4.5	94t	6
15. Billy Cannon	1960-63	512	2,114	4.1	64	14	15. Chris Joh		2008	270 251	1,243	4.9	66t	9
16. DeMarco Murray	2016-17	477	1,946	4.1	75t	15	16. Lorenzo \		1992	265	1,226	4.6	44	7
17. Rodney Thomas	1995-00	495	1,847	3.7	74t	12	17. Travis He		2006	270	1,220	4.5	70t	7
18. Rob Carpenter	1977-81	433	1,788	4.1	77	12	18. Hoyle Gra	,	1967	236	1,194	5.1	67	6
19. Larry Moriarty	1983-86	415	1,700	3.9	80	13	19. Eddie Ge	•	2002	343	1,165	3.4	35	12
20. Travis Henry	2005-06	358	1,546	4.3	70t	7	20. LenDale	•	2007	303	1,110	3.7	28	7
	2005-00		1,040	4.0	700	, ,	20. ECHDaic	vviiito	2001		1,110	0.7		
	CAREER PASSING YARDS													
Player	Years	Att	Cmp		Pct	Yd		TD	Int		Sk	Lst	Rat	
Warren Moon	1984-93	4,546	2,632		7.9	33,68		196	166		315	2,403	80.	
Steve McNair	1995-05	3,871	2,305		9.5	27,14		156	103		229	1,398	83.	
George Blanda	1960-66	2,784	1,347		8.4	19,14		165	189		-	-	62.	
Dan Pastorini	1971-79	2,768	1,426		1.5	16,86		96	139		222	1,977	61.	
5. Marcus Mariota	2015-17	1,274	787		1.8	9,47		58	34		88	587	88.	
6. Vince Young	2006-10	1,190	689		7.9	8,09		42	42		75	415	75.	
7. Kerry Collins	2006-10	1,081	613		6.7	6,80		33	29		36	253	74.	
8. Ken Stabler	1980-81	742	458		1.7	5,19		27	46		56	518	69.	
9. Pete Beathard	1967-69	822	379		6.1	5,12		26	51		-	-	51.	
10. Jake Locker	2011-14	709	408		7.5	4,96		27	22		60	378	79. 82.	
11. Matt Hasselbeck	2011-12	739 676	457		1.8	4,93		25 33	19 21		33	256	83.	
12. Chris Chandler 13. Cody Carlson	1995-96 1988-94	659	409 370		0.5 6.1	4,55 4,46		21	28		46 54	326 374	70.	
14. Don Trull	1964-69	556	249		4.8	3,53		29	21		-	3/4	67.	
15. Billy Volek	2001-05	517	312		0.3	3,50		26	13		45	306	86.	
16. Jacky Lee	1960-67	409	210		1.3	3,29		25	30		-	-	68.	
17. Gifford Nielsen	1978-83	498	273		4.8	3,25		20	22		47	354	70.	
18. Neil O'Donnell	1999-03	367	215		8.6	2,66		16	11		18	144	83.	
19. Oliver Luck	1983-86	413	233		6.4	2,54		13	21		33	261	64.	
20. Ryan Fitzpatrick	2013	350	217		2.0	2,45		14	12		21	109	82.	
20. Ryan Fitzpatrion	2010	000	2	Ü	2.0	2, 10	7.01					100	02.	.0
Player	Year	Att	Cmp		SON Pct	PAS Yd	SING YA	RDS TD	Int	Lg	Sk	Lst	Rat	to
Warren Moon	1991	655	404		1.7	4,69		23	21		23	174	81.	
Warren Moon Warren Moon	1990	584	362		2.0	4,68		33	13		36	252	96.	
Warren Moon	1989	464	280		0.3	3,63		23	14		35	267	88.	
4. Matt Hasselbeck	2011	518	319		1.6	3,57		18	14		19	153	82.	
Warren Moon	1986	488	256		2.5	3,48		13	26		41	332	62.	
6. Warren Moon	1993	520	303		8.3	3,48		21	21	80t	34	218	75.	
7. Marcus Mariota	2016	451	276		1.2	3,42		26	9		23	156	95.	
8. Steve McNair	2002	492	301		1.2	3,38		22	15	55	21	121	84.	.0
9. Steve McNair	2001	431	264	6	1.3	3,35		21	12	71t	37	251	90.	.2
10. Warren Moon	1984	450	259	5	7.6	3,33		12	14	76	47	371	76.	.9
11. George Blanda	1961	362	187	5	1.7	3,33	0 9.20	36	22	-	-	-	91.	.3
12. George Blanda	1964	505	262		1.9	3,28	7 6.51	17	27	-	-	-	61.	
13. Marcus Mariota	2017	453	281	6	2.0	3,23		13	15	75t	27	173	79.	.3
14. Steve McNair	1998	492	289	5	8.7	3,22		15	10	47	33	176	80.	.1
15. Steve McNair	2003	400	250	6	2.5	3,21		24	7		19	108	100.	
16. Ken Stabler	1980	457	293		4.1	3,20	2 7.01	13	28	79t	27	264	68.	
17. Steve McNair	2005	476	292	6	1.3	3,16	1 6.64	16	11	57	20	134	82.	.4
18. George Blanda	1963	423	224		3.0	3,00		24	25	-	-	-	70.	
19. Steve McNair	2000	396	248		2.6	2,84		15	13		24	141	83.	
20. Marcus Mariota	2015	370	230	6	2.2	2,81	8 7.62	19	10	61t	38	258	91.	.5

ALL-TIME TEAM LEADERS BY CATEGORY

20. Derrick Mason

CAREER RECEPTIONS Lg TD Player Years No Yds Avg **Ernest Givins** 1986-94 542 7,935 14.6 83t 46 1987-95 2. Haywood Jeffires 515 6.119 11.9 87t 47 Frank Wycheck (TE) 1995-03 482 4,958 10.3 42 27 7,477 81t Drew Hill 1985-91 480 47 4. 15.6 5. Derrick Mason 1997-04 453 6,114 13.5 71t 37 6. Charlie Hennigan 1960-66 410 6,823 16.6 80t 51 7 Ken Burrough 1971-81 408 6 907 16.9 85t 47 8. Delanie Walker (TE) 2013-17 356 4.156 11.7 68 26 Curtis Duncan 1987-93 322 3,935 12.2 72 20 28 10. Nate Washington 2009-14 307 4,591 15.0 80t 11. Kendall Wright 2012-16 52t 18 280 3,244 11.6 25 12. Drew Bennett 2001-06 273 4,033 14.8 55 13. Chris Johnson (RB) 2008-13 2.003 7.4 69t 272 8 14. Eddie George (RB) 1996-03 259 2,144 8.3 54 10 2005-10 44 15. Bo Scaife (TE) 251 2,383 9.5 12 16. Tim Smith 1980-86 206 3,107 15.1 75t 12 17. Alvin Reed (TE) 1967-72 199 2,818 14.2 60 11 1992-94 57 18. Webster Slaughter 184 2 236 12.2 11 Lorenzo White (RB) 1988-94 184 1,674 9.1 69t 6 20. Charles Frazier 1962-68 179 3,060 17.1 80 22

SEASON RECEPTIONS Player Year No Yds Avg TD Lg 1. Charlie Hennigan 1964 101 1,546 15.3 53 8 7 2. Haywood Jeffires 1991 100 1.181 11.8 44 3. Derrick Mason 2004 96 1,168 12.2 37t 7 4. Derrick Mason 1,303 8 2003 95 50t 13.7 5. Delanie Walker 2015 94 1,088 11.6 61t 6 Kendall Wright 2013 94 1,079 11.5 45 2 90 7. Drew Hill 1991 1,109 123 61t 4 Havwood Jeffires 9 1992 90 913 10.1 47 9. Tim Smith 6 1983 83 1,176 14.2 47t 82 10. Curtis Duncan 1992 954 11.6 72 1 Charlie Hennigan 1,746 80 12 1961 82 21.3 12. Drew Bennett 2004 80 1,247 15.6 48t 11 **Butch Woolfolk** 1985 80 10.2 80t 814 4 14. Derrick Mason 2002 79 1,012 12.8 40 5 77 5 15. Webster Slaughter 1993 904 11.7 41 16. Delanie Walker 2017 74 807 10.9 42 3 Drew Hill 1990 74 1,019 13.8 57 5 Haywood Jeffires 74 8 1990 1,048 14.2 87t Nate Washington 2011 74 1,023 13.8 57 7

CAREER RECEIVING YARDS

OAKEEK KEGEIVING TAKEG										
Player	Years	No	Yds	Avg	Lg	TD				
 Ernest Givins 	1986-94	542	7,935	14.6	83t	46				
2. Drew Hill	1985-91	480	7,477	15.6	81t	47				
Ken Burrough	1971-81	408	6,906	16.9	85t	47				
 Charlie Hennigan 	1960-66	410	6,823	16.6	*83	51				
Haywood Jeffires	1987-95	515	6,119	11.9	87t	47				
Derrick Mason	1997-04	453	6,114	13.5	71t	37				
Frank Wycheck	1995-03	482	4,958	10.3	42	27				
8. Nate Washington	2009-14	307	4,591	15.0	80t	28				
9. Delanie Walker	2013-17	356	4,156	11.7	68	26				
10. Drew Bennett	2001-06	273	4,033	14.8	55t	25				
11. Curtis Duncan	1987-93	322	3,935	12.2	72	20				
12. Chris Sanders	1995-01	177	3,285	18.6	83t	17				
13. Kendall Wright	2012-16	280	3,244	11.6	52t	18				
14. Tim Smith	1980-86	206	3,107	15.1	75t	12				
15. Charley Frazier	1962-68	179	3,060	17.1	80	22				
16. Bill Groman	1960-62	143	2,976	20.8	*80	32				
17. Alvin Reed	1967-72	199	2,818	14.2	60	11				
18. Kenny Britt	2009-13	157	2,450	15.6	80t	19				
19. Bo Scaife	2005-10	251	2,383	9.5	44	12				

176

2,310

13.1

68t

1998-02

20. Kevin Dyson

SEASON RECEIVING YARDS

73

1,128

15.5

2001

9

71t

SEASON RECEIVING TARDS									
	Player	Year	No	Yds	Avg	Lg	TD		
	 Charlie Hennigan 	1961	82	1,746	21.3	80	12		
	Charlie Hennigan	1964	101	1,546	15.3	53	8		
	3. Bill Groman	1960	72	1,473	20.5	-	12		
	Derrick Mason	2003	95	1,303	13.7	50t	8		
	Drew Bennett	2004	80	1,247	15.6	48t	11		
	Haywood Jeffires	1991	100	1,181	11.8	44	7		
	Tim Smith	1983	83	1,176	14.2	47t	6		
	Bill Groman	1961	50	1,175	23.5	80	17		
	Drew Hill	1985	64	1,169	18.3	57t	9		
	10. Derrick Mason	2004	96	1,168	12.2	37t	7		
	11. Drew Hill	1988	72	1,141	15.8	57t	10		
	Tim Smith	1984	69	1,141	16.5	75t	4		
	13. Charley Frazier	1966	57	1,129	19.8	79	12		
	14. Derrick Mason	2001	73	1,128	15.5	71t	9		
	15. Drew Hill	1986	65	1,112	17.1	81t	5		
	16. Drew Hill	1991	90	1,109	12.3	61t	4		
	17. Delanie Walker	2015	94	1,088	11.6	61t	6		
	18. Kendall Wright	2013	94	1,079	11.5	45	2		
	19. Ken Burrough	1975	53	1,063	20.1	77t	8		
	20. Ernest Givins	1986	61	1,062	17.4	60	3		

CAREER SCORING

18

Player	Years	TD	Rush	Rec	Ret	XPM	FGM	2PT	Points
1. Al Del Greco	1991-00	0	0	0	0	322	246	0	1,060
Rob Bironas	2005-13	0	0	0	0	315	239	0	1,032
George Blanda	1960-66	4	4	0	0	301	91	0	598
Tony Zendejas	1985-90	0	0	0	0	197	117	0	548
Eddie George	1996-03	74	64	10	0	0	0	3	450
Earl Campbell	1978-84	73	73	0	0	0	0	0	438
7. Ryan Succop	2014-17	0	0	0	0	126	90	0	396
Toni Fritsch	1977-81	0	0	0	0	149	81	0	392
Chris Johnson	2008-13	58	50	8	0	0	0	1	350
10. Skip Butler	1972-77	0	0	0	0	122	70	0	332
11. Charlie Hennigan	1960-66	51	0	51	0	0	0	0	306
12. Ken Burrough	1971-81	48	1	47	0	0	0	0	288
Ernest Givins	1986-94	48	1	46	1	0	0	0	288
Haywood Jeffires	1987-95	47	0	47	0	0	0	3	288
15. Drew Hill	1985-91	47	0	47	0	0	0	0	282
16. Derrick Mason	1997-04	40	0	37	3	0	0	1	242
Steve McNair	1995-05	36	36	0	0	0	0	3	222
18. Lorenzo White	1988-94	36	29	6	1	0	0	0	216
19. Billy Cannon	1960-63	35	14	20	1	0	0	1	212
20. Gary Anderson	2003-04	0	0	0	0	79	44	0	211

ALL-TIME TEAM LEADERS BY CATEGORY

				SEA	SON S	SCORI	NG		
Player	Year	TD	Rush	Rec	Ret	XPM	FGM	2PT	Points
1. Ryan Succop	2017	0	0	0	0	31	35	0	136
Al Del Greco	1998	0	0	0	0	28	36	0	136
Rob Bironas	2007	0	0	0	0	28	35	0	133
Al Del Greco	1996	0	0	0	0	35	32	0	131
Rob Bironas	2008	0	0	0	0	40	29	0	127
Al Del Greco	1993	0	0	0	0	39	29	0	126
Gary Anderson	2003	0	0	0	0	42	27	0	123
Rob Bironas	2011	0	0	0	0	34	29	0	121
Rob Bironas	2009	0	0	0	0	37	27	0	118
Al Del Greco	2000	0	0	0	0	37	27	0	118
11. Rob Bironas	2013	0	0	0	0	41	25	0	116
12. George Blanda	1960	4	4	0	0	46	15	0	115
Tony Zendejas	1989	0	0	0	0	40	25	0	115
14. Earl Campbell	1979	19	19	0	0	0	0	0	114
Al Del Greco	1995	0	0	0	0	33	27	0	114
Tony Zendejas	1988	0	0	0	0	48	22	0	114
17. Al Del Greco	1997	0	0	0	0	32	27	0	113
18. George Blanda	1961	0	0	0	0	64	16	0	112
19. Joe Nedney	2002	0	0	0	0	36	25	0	111
20. Rob Bironas	2012	0	0	0	0	35	25	0	110
Rob Bironas	2010	0	0	0	0	38	24	0	110

CAREER I	KICKOFF	RE	TURNS	(YAR	RDS)	SEASON KICKOFF RETURNS (AVG.)						/G.)	
Player	Years	No	Yds	Avg	Lģ	TD	Player	Year	No	Yds	Avg	Ĺg	TD
 Bobby Jancik 	1962-67	158	4,185	26.5	61	0	Ken Hall	1960	19	594	31.3	104t	1
Derrick Mason	1997-04	156	3,496	22.4	101t	1	Bobby Jancik	1962	24	726	30.3	61	0
Carl Roaches	1980-84	150	3,276	21.8	97t	2	Bobby Jancik	1963	45	1,317	29.3	53	0
Billy Johnson	1974-80	121	2,902	24.0	81t	2	Chris Carr	2008	35	984	28.1	52	0
Marc Mariani	2010-13,16	118	2,838	24.1	98t	1	Carl Roaches	1981	28	769	27.5	96t	1
Mel Gray	1995-97	111	2,592	23.4	88	0	6. Billy Johnson	1974	29	785	27.1	67	0
Adam Jones	2005-06	63	1,648	26.2	85	0	Derrick Mason	2000	42	1,132	27.0	66	0
Zeke Moore	1967-77	64	1,618	25.3	92t	1	Bob Gresham	1973	27	723	26.8	103t	1
Darius Reynaud	2012-13	68	1,595	23.5	105t	1	9. Adam Jones	2005	43	1,127	26.2	85	0
Willie Drewrey	1985-93	75	1,581	21.1	50	0	10. Linzy Cole	1971	32	834	26.1	45	0
Allen Pinkett	1986-91	80	1,577	19.7	48	0	11. Adam Jones	2006	20	521	26.1	70	0
12. Jerry LeVias	1969-70	64	1,538	24.0	87	0	12. Bobby Jancik	1966	34	875	25.7	53	0
13. Bobby Wade	2005-06	50	1,194	23.9	48	0	13. Steve Brown	1983	31	795	25.6	93t	1
14. Billy Cannon	1960-63	46	1,186	25.8	88t	1	14. Marc Mariani	2010	60	1,530	25.5	98t	1
15. Leonard Harris	1987-93	53	1,130	21.3	63	0	15. Billy Johnson	1977	25	630	25.2	76t	1
16. Leon Washington	2013-14	47	1,219	25.9	95	0	16. Alvin Haymond	1973	28	703	25.1	47	0
17. Chris Carr	2008	35	984	28.1	52	0	17. Jerry LeVias	1969	38	940	24.7	87	0
18. Mike Archie	1996-98	46	961	20.9	50	0	18. Willie Drewrey	1985	26	642	24.7	50	0
19. Bob Gresham	1973-74	36	903	25.1	103t	1	19. Zeke Moore	1968	32	787	24.6	45	0
20. Willie Tullis	1981-84	38	886	23.3	95t	1	20. Billy Cannon	1962	18	442	24.6	38	0

CAREE	AREER PUNT RETURNS (YARDS)						SEASON PUNT RETURNS (AVG.)								
Player	Years	No	FC	Yds	Avg	Ĺg	TD	Player	Year	No	FC	Yds	Avg		TD
 Billy Johnson 	1974-80	155	21	2,040	13.2	87t	5	Billy Johnson	1977	35	8	539	15.4	87t	2
Derrick Mason	1997-04	182	94	1,590	8.7	69t	2	Billy Johnson	1975	40	1	612	15.3	83t	3
Carl Roaches	1980-84	151	31	1,095	7.3	68	0	3. Billy Johnson	1974	30	3	409	13.6	49	0
Marc Mariani	2010-13,16	102	57	1,054	10.3	87t	2	Darius Reynaud	2012	31	17	410	13.2	81t	2
Willie Drewrey	1985-93	104	45	771	7.4	25	0	Derrick Mason	2000	51	17	662	13.0	69t	1
Adam Jones	2005-06	63	11	712	11.3	90t	4	Adam Jones	2006	34	3	440	12.9	90t	3
Mel Gray	1995-97	69	45	652	9.4	40	0	7. Marc Mariani	2010	27	17	329	12.2	87t	1
Bobby Jancik	1962-67	67	-	647	9.7	82	1	8. Justin McCareins	2003	29	17	330	11.4	58t	1
Darius Reynaud	2012-13	49	25	545	11.1	81t	2	Marc Mariani	2011	46	18	490	10.7	79t	1
10. Jerry LeVias	1969-70	60	19	505	8.4	46	0	10. Billy Johnson	1976	38	9	403	10.6	46	0
Kenny Johnson	1986-89	73	32	488	6.7	26	0	11. Mel Gray	1995	30	20	303	10.1	20	0
12. Justin McCareins	2001-08	37	21	403	10.9	58t	1	12. Chris Carr	2008	32	20	323	10.1	44	0
13. Ernest Givins	1986-94	56	-	397	7.1	78t	1	13. Chris Davis	2007	31	12	293	9.5	39	0
14. Larry Carwell	1967-68	36	6	381	10.6	54	0	14. Adam Jones	2005	29	8	272	9.4	52t	1
15. Dexter McCluster	2014-15	46	29	372	8.1	48	0	15. Mel Gray	1996	22	15	205	9.3	40	0
16. Fred Glick	1961-66	44	-	326	7.4	-	0	16. Dexter McCluster	2015	24	15	217	9.0	37	0
17. Chris Carr	2008	32	20	323	10.1	44	0	17. Fred Glick	1963	19	-	171	9.0	22	0
18. Chris Davis	2007-08	33	13	299	9.1	39	0	18. Willie Drewrey	1985	24	10	215	9.0	23	0
19. Adoree' Jackson	2017	34	9	290	8.5	46	0	19. Derrick Mason	1999	26	15	225	8.7	65t	1
20. Ken Houston	1967-72	45	12	252	5.6	33	0	20. Adoree' Jackson	2017	34	9	290	8.5	46	0
								Jerry LeVias	1970	25	8	213	8.5	33	0

ALL-TIME TEAM LEADERS BY CATEGORY

	CAREER PUNTING (PUNTS)								
Player	Years	Punt	Blk	Yds	Avg	TÈ	In20 [*]	Lg	NetAvg
 Craig Hentrich 	1998-09	861	1	36,926	42.9	95	295	78	37.2
2. Brett Kern	2009-17	687	4	31,378	45.7	39	257	79	40.4
Jim Norton	1960-68	522	7	21,961	42.1	-	-	79	-
Cliff Parsley	1977-82	431	3	17,136	39.8	33	85	62	32.3
Dan Pastorini	1971-79	316	1	12,530	39.7	-	-	74	-
Greg Montgomery	1988-93	310	6	13,529	43.6	35	74	77	36.6
Lee Johnson	1985-87	212	0	8,739	41.2	20	53	66	35.1
8. John James	1982-84	198	1	7,878	39.8	15	36	56	32.4
Rich Camarillo	1994-95	173	1	7,280	42.1	17	61	60	35.7
10. Reggie Roby	1996-97	140	1	6,022	43.0	8	50	68	36.7

SEASON PUNTING (AVERAGE)
------------------	----------

Player	Year	Punt	Blk	Yds	Avg	TB	In20	Lg	NetAvg
1. Brett Kern	2017	75	0	3,728	49.7	74	5	28	44.6
2. Brett Kern	2012	81	2	3,855	47.6	71	5	30	40.4
3. Brett Kern	2015	88	0	4,175	47.4	61	1	34	40.3
 Craig Hentrich 	1998	69	0	3,258	47.2	11	18	71	39.2
Greg Montgomery	1992	53	2	2,487	46.9	9	14	66	37.3
6. Brett Kern	2014	88	1	4,118	46.8	7	28	79	40.8
Greg Montgomery	1993	54	0	2,462	45.6	5	13	77	39.1
Reggie Roby	1996	67	1	2,973	44.4	7	25	68	38.0
9. Brett Kern	2016	77	0	3,402	44.2	71	4	32	38.6
10. Craig Hentrich	2003	71	0	3,117	43.9	8	26	58	37.8
11. Greg Montgomery	1991	48	2	2,105	43.9	4	13	60	36.8
12. Jim Norton	1965	85	1	3,711	43.7	-	-	65	-

C	ARE	er in	NTEF	RCEP	TIONS

07 11 1			 :	0110		
Player	Years	No	Yds	Avg	Lg	TD
Jim Norton	1960-68	45	592	13.2	56	1
Cris Dishman	1988-96	31	348	11.2	43	1
Fred Glick	1961-66	30	390	13.0	45	1
Tony Banfield	1960-65	27	224	8.3	58	0
W.K. Hicks	1964-69	27	457	16.9	62	0
Darryll Lewis	1991-98	27	540	20.0	98t	5
Mike Reinfeldt	1976-83	26	375	14.4	39	0
Michael Griffin	2007-15	25	328	13.1	83t	1
Ken Houston	1967-72	25	650	26.0	78	9
10. Zeke Moore	1967-77	24	444	18.5	74	2
 Willie Alexander 	1971-79	23	379	16.5	95t	1
Samari Rolle	1998-04	23	349	15.2	81t	1
13. Marcus Robertson	1991-00	22	428	19.5	69	0
14. Gregg Bingham	1973-84	21	279	13.3	54	0
15. Keith Bulluck	2000-09	19	192	10.1	35	1
Miller Farr	1967-69	19	416	21.9	67	5
17. Steve Brown	1983-90	18	264	14.7	44t	1
18. Andre Dyson	2001-04	16	260	16.3	51t	3
Bubba McDowell	1989-94	16	190	11.9	26t	1
Chris Hope	2006-11	16	266	16.6	61t	1

SEASON INTERCEPTIONS

		—				
Player	Year	No	Yds	Avg	Lg	TD
Fred Glick	1963	12	180	15.0	45	1
Mike Reinfeldt	1979	12	205	17.1	39	0
Miller Farr	1967	10	264	26.4	67	3
4. W.K. Hicks	1965	9	156	17.3	31	0
Ken Houston	1971	9	220	24.4	48t	4
Jim Norton	1961	9	150	16.7	36	0
7. Kevin Byard	2017	8	130	16.3	33	0
Tony Banfield	1961	8	136	17.0	58	0
Pete Jaquess	1964	8	141	17.6	98t	1
Richard Johnson	1990	8	100	12.5	35	1
Jim Norton	1962	8	75	9.4	36	0
12. Tony Banfield	1963	7	21	3.0	14	0
Michael Griffin	2008	7	172	24.6	83t	1
Jim Norton	1965	7	52	7.4	18	0
Marcus Robertson	1993	7	137	19.6	69	0
Samari Rolle	2000	7	140	20.0	81t	1
Jack Tatum	1980	7	100	14.3	35	0
18.(15 tied with 6)						

CAREER SACKS

Pla	ayer	Years	No
1.	Elvin Bethea	1968-83	105.0
2.	Ray Childress	1985-95	75.5
3.	Jesse Baker	1979-87	66.0
4.	William Fuller	1986-93	59.0
5.	Sean Jones	1988-93	57.5
6.	Jevon Kearse	1999-03, 08-09	52.0
7.	Robert Brazile	1975-84	48.0
8.	Ted Washington	1973-82	45.0
9.	Derrick Morgan	2010-16	44.0
10	. Kyle Vanden Bosch	2005-09	38.5
11.	Jurrell Casey	2011-16	39.0
12	. Curley Culp	1974-80	31.0

SEASON SACKS

Player	Year	No
Elvin Bethea	1973	17.0
Jesse Baker	1979	15.5
William Fuller	1991	15.0
Elvin Bethea	1976	14.5
Jevon Kearse	1999	14.5
Elvin Bethea	1971	13.0
Ray Childress	1992	13.0
Sean Jones	1993	13.0
9. Jason Babin	2010	12.5
Sean Jones	1990	12.5
Kyle Vanden Bosch	2005	12.5

ALL-TIME TEAM LEADERS BY CATEGORY

CAREE	R TACKLES	S (SINCE 1974)		SEASON TACKLES (SINCE 1974)					
Player	Years	No Y	<u> </u>	Player	Year	No Y			
Gregg Bingham	1973-84	1,970	7	I. Gregg Bingham	1978	223			
Robert Brazile	1975-84	1,281	2	2. Gregg Bingham	1980	212			
Keith Bulluck	2000-09	1,265	3	Gregg Bingham	1974	206			
 Michael Griffin 	2007-15	912	4	I. Gregg Bingham	1979	203			
5. Ted Washington	1973-82	907		5. John Grimsley	1986	199			
6. Al Smith	1987-96	877	6	Robert Abraham	1984	198			
7. John Grimsley	1984-90	836	7	7. Gregg Bingham	1976	191			
8. Blaine Bishop	1993-01	788	8	Gregg Bingham	1977	190			
9. Ray Childress	1985-95	784	٤	Gregg Bingham	1975	185			
10. Steve Kiner	1974-78	738		Robert Brazile	1978	185			

	YEAR-BY-YEAR LEADERS														
		RUS	HING						PASSING						
Year	Player	Att	Yds	Avg	Lg	TD	Year	Player	Att	Cmp	Yds	Pct	TD	Int	Avg
1960	Billy Cannon	152	644	4.2	39	1	1960	George Blanda	363	169	2,413	46.6	24	22	6.7
1961 1962	Billy Cannon	200	948	4.7 4.1	61t 25	6 7	1961 1962	George Blanda	362	187	3,330	51.7	36 27	22 42	9.2 6.7
1962	Charles Tolar Charles Tolar	244 194	1,012 659	3.4	33	3	1962	George Blanda George Blanda	418 423	197 224	2,810 3,003	47.1 52.9	24	25	7.0
1964	Sid Blanks	145	756	5.4 5.2	91t	6	1964	George Blanda	505	262	3,003	51.9	17	27	6.4
1965	Ode Burrell	130	528	4.1	63	3	1965	George Blanda	442	186	2,542	42.1	20	30	5.8
1966	Ode Burrell	122	406	3.3	45	Ö	1966	George Blanda	271	122	1,764	45.0	17	21	6.4
1967	Hoyle Granger	236	1,194	5.1	67t	6	1967	Pete Beathard	231	94	1,114	40.7	9	14	4.8
1968	Hoyle Granger	202	848	4.2	47	7	1968	Pete Beathard	223	105	1,559	47.1	7	16	6.9
1969	Hoyle Granger	186	740	4.0	23	3	1969	Pete Beathard	370	180	2,455	48.6	10	21	6.4
1970	Joe Dawkins	124	517	4.2	49t	2	1970	Charley Johnson	281	144	1,652	51.2	7	12	5.9
1971	Robert Holmes	112	323	2.9	31	4	1971	Dan Pastorini	270	127	1,702	47.0	7	21	6.3
1972	Fred Willis	134	461	3.4	43	0	1972	Dan Pastorini	299	144	1,711	48.2	7	11	5.7
1973	Fred Willis	171	579	3.4	25	4	1973	Dan Pastorini	290	154	1,482	53.1	5	17	5.1
1974 1975	Willie Rodgers Ronnie Coleman	122 175	413 790	3.4 4.5	20 46t	5 5	1974 1975	Dan Pastorini Dan Pastorini	247 342	140 163	1,571 2,053	56.7 47.7	10 14	10 16	6.4 6.0
1975	Ronnie Coleman	173	684	4.0	39	2	1975	Dan Pastorini	309	167	1,785	53.5	10	10	5.7
1977	Ronnie Coleman	185	660	3.6	22	5	1977	Dan Pastorini	319	169	1,783	53.0	13	18	6.2
1978	Earl Campbell	302	1,450	4.8	81t	13	1978	Dan Pastorini	368	199	2,473	54.1	16	17	6.7
1979	Earl Campbell	368	1,697	4.6	61t	19	1979	Dan Pastorini	324	163	2,090	50.3	14	18	6.5
1980	Earl Campbell	373	1,934	5.2	55t	13	1980	Ken Stabler	454	293	3,202	64.5	13	28	7.0
1981	Earl Campbell	361	1,376	3.9	43	10	1981	Ken Stabler	285	165	1,988	57.9	14	18	6.9
1982	Earl Campbell	157	538	3.4	22	2	1982	Archie Manning	125	66	877	52.8	6	6	7.0
1983	Earl Campbell	322	1,301	4.0	42	12	1983	Oliver Luck	217	124	1,375	57.1	8	13	6.3
1984	Larry Moriarty	189	785	4.2	51	6	1984	Warren Moon	450	259	3,338	57.6	12	14	7.4
1985	Mike Rozier	133	462	3.5	30	8	1985	Warren Moon	377	200	2,709	53.1	15	19	7.2
1986 1987	Mike Rozier	199 229	662 957	3.3 4.2	19t 41	4 3	1986 1987	Warren Moon Warren Moon	488	256 184	3,489	52.5	13 21	26 18	7.2 7.6
1988	Mike Rozier Mike Rozier	251	1,002	4.2	28	3 10	1988	Warren Moon	368 294	160	2,806 2,327	50.0 54.4	17	8	7.6
1989	Alonzo Highsmith	128	531	4.1	25	4	1989	Warren Moon	464	280	3,631	60.3	23	14	7.8
1990	Lorenzo White	168	702	4.2	22	8	1990	Warren Moon	584	362	4,689	62.0	33	13	8.0
1991	Allen Pinkett	171	720	4.2	32	9	1991	Warren Moon	655	404	4,690	61.7	23	21	7.2
1992	Lorenzo White	265	1,226	4.6	44	7	1992	Warren Moon	346	224	2,521	64.7	18	12	7.3
1993	Gary Brown	195	1,002	5.1	26	6	1993	Warren Moon	520	303	3,485	58.3	21	21	6.7
1994	Lorenzo White	191	757	4.0	33	3	1994	Billy Joe Tolliver	240	121	1,287	50.4	6	7	5.4
1995	Rodney Thomas	251	947	3.8	74t	5	1995	Chris Chandler	356	225	2,460	63.2	17	10	6.9
1996	Eddie George	335	1,368	4.1	76	8	1996	Chris Chandler	320	184	2,099	57.5	16	11	6.6
1997 1998	Eddie George	357	1,399 1,294	3.9 3.7	30 37t	6 5	1997 1998	Steve McNair Steve McNair	415 492	216 289	2,665 3,228	52.0 58.7	14 15	13 10	6.4 6.5
1990	Eddie George Eddie George	348 320	1,294	3. <i>1</i> 4.1	40	9	1996	Steve McNair	331	187	2,179	56.5	12	8	6.6
2000	Eddie George	403	1,509	3.7	35t	14	2000	Steve McNair	396	248	2,847	62.6	15	13	7.2
2001	Eddie George	315	939	3.0	27	5	2001	Steve McNair	431	264	3,350	61.3	21	12	7.8
2002	Eddie George	343	1,165	3.4	35	12	2002	Steve McNair	492	301	3,387	61.2	22	15	6.9
2003	Eddie George	312	1,031	3.3	27	5	2003	Steve McNair	400	250	3,215	62.5	24	7	8.0
2004	Chris Brown	220	1,067	4.9	52	6	2004	Billy Volek	357	218	2,486	61.1	18	10	7.0
2005	Chris Brown	224	851	3.8	38t	5	2005	Steve McNair	476	292	3,161	61.3	16	11	6.6
2006	Travis Henry	270	1,211	4.5	70t	7	2006	Vince Young	357	184	2,199	51.5	12	13	6.2
2007	LenDale White	303	1,110	3.7	28	7	2007	Vince Young	382	238	2,546	62.3	9	17	6.7
2008	Chris Johnson	251	1,228	4.9	66t	9	2008	Kerry Collins	415	242	2,676	58.3	12	7	6.5
2009	Chris Johnson	358	2,006 1,364	5.6	91t 76t	14 11	2009	Vince Young Kerry Collins	259	152 160	1,879 1,823	58.7	10 14	7 8	7.3
2010 2011	Chris Johnson Chris Johnson	316 262	1,047	4.3 4.0	48t	4	2010 2011	Matt Hasselbeck	278 518	319	3,571	57.6 61.6	18	0 14	6.6 6.9
2012	Chris Johnson	276	1,047	4.5	94t	6	2011	Jake Locker	314	177	2,176	56.4	10	11	6.9
2012	Chris Johnson	279	1,243	3.9	30t	6	2012	Ryan Fitzpatrick	350	217	2,170	62.0	14	12	7.0
2014	Bishop Sankey	152	569	3.7	22	2	2014	Zach Mettenberger		107	1,412	59.8	8	7	7.9
2015	Antonio Andrews	143	520	3.6	38	3	2015	Marcus Mariota	370	230	2,818	62.2	19	10	7.6
2016	DeMarco Murray	293	1,287	4.4	75t	9	2016	Marcus Mariota	451	276	3,426	61.2	26	9	7.6
2017	Derrick Henry	176	744	4.2	75t	5	2017	Marcus Mariota	453	281	3,232	62.0	13	15	7.1

YEAR-BY-YEAR LEADERS

		EIVING	SCORING										
Year	Player	No	Yds	Avg	Lg	TD	Year	Player	TD	PAT	FG	Tot	
1960	Bill Groman	72	1,473	20.5	80t	12	1960	George Blanda	4	46	15	115	
1961	Charlie Hennigan	82	1,746	21.3	80t	12	1961	George Blanda	0	64	16	112	
1962	Charlie Hennigan	54	867	16.1	75t	8	1962	George Blanda	0	48	11	81	
1963	Charlie Hennigan	61	1,051	17.2	83t	10	1963	George Blanda	0	37	9	64	
1964	Charlie Hennigan	101	1,546	15.3	53t	8	1964	George Blanda	0	38	13	76	
1965	Ode Burrell (RB)	55	650	11.8	52t	4	1965	George Blanda	0	28	11	61	
1966	Charles Frazier	57	1,129	19.8	79t	12	1966	George Blanda	0	39	16	87	
1967	Hoyle Granger (RB)	31	300	9.6	43	3	1967	John Wittenborn	0	30	14	72	
1968	Alvin Reed (TE)	46	747	16.2	60	5	1968	Wayne Walker	0	26	8	50	
1969	Alvin Reed (TE)	51	664	13.0	43	2	1969	Roy Gerela	0	29	19	86	
1970	Alvin Reed (TE)	47	604	12.9	34	2	1970	Roy Gerela	0	23	18	77	
1971 1972	Jim Beirne	38 45	550 297	14.5 6.6	40 27	1 2	1971	Mark Moseley	0	25	16	73	
1972	Fred Willis (RB) Fred Willis (RB)	57	371	6.5	50	1	1972	Skip Butler	0	12	16	51	
1973	Ken Burrough	36	492	13.7	51	2	1973	Skip Butler	0	15	21	66	
1975	Ken Burrough	53	1,063	20.1	77t	8	1974	Skip Butler	0	29	9	56	
1976	Ken Burrough	51	932	18.2	69	7	1975	Skip Butler	0	31	18	85	
1977	Ken Burrough	43	816	19.0	85t	8	1976	Skip Butler	0	24	16	72	
1978	Ken Burrough	47	624	13.3	44	2	1977	Toni Fritsch	0	19	12	55	
1979	Ken Burrough	40	752	18.8	55t	6	1978	Earl Campbell (RB)	13	0	0	78	
1980	Mike Barber (TE)	59	712	12.1	79t	5	1979	Earl Campbell (RB)	19	0	0	114	
1981	Ken Burrough	40	668	16.7	71t	7	1980	Toni Fritsch	0	26	19	83	
1982	Dave Casper (TE)	36	573	15.9	38	6	1981	Toni Fritsch	0	32	15	77	
1983	Tim Smith	83	1,176	14.2	47t	6	1982	Dave Casper (TE)	6	0	0	36	
1984	Tim Smith	69	1,141	16.5	75t	4	1983	Florian Kempf	0	33	17	84	
1985	Butch Woolfolk (RB)	80	814	10.2	80t	4	1984	Joe Cooper	0	13	11	46	
1986	Drew Hill	65	1,112	17.1	81t	5	1985	Tony Zendejas	0	29	21	92	
1987	Ernest Givins	53 72	933	17.6	83t	6	1986	Tony Zendejas	0	28	22	94	
1988 1989	Drew Hill Drew Hill	66	1,141 938	15.8 14.2	57t 50	10 8	1987	Tony Zendejas	0	32	20	92	
1990	Haywood Jeffires	74	1,048	14.2	87t	8	1988	Tony Zendejas	0	48	22	114	
1990	Drew Hill	74	1,040	13.8	57	5	1989	Tony Zendejas	0	40	25	115	
1991	Haywood Jeffires	100	1,181	11.8	44	7	1990	Lorenzo White (RB)	12	0	0	72	
1992	Haywood Jeffires	90	913	10.1	47	9	1991	lan Howfield	0	25	13	64	
1993	Webster Slaughter	77	904	11.7	41	5	1992	Al Del Greco	0	41	21	104	
1994	Webster Slaughter	68	846	12.4	57	2	1993	Al Del Greco	0	39	29	126	
	Haywood Jeffires	68	783	11.5	50	6	1994	Al Del Greco	0	18	16	66	
1995	Haywood Jeffires	61	684	11.2	35t	8	1995	Al Del Greco	0	33	27	114	
1996	Frank Wycheck (TE)		511	9.6	29	6	1996	Al Del Greco	0	35	32	131	
1997	Frank Wycheck (TE)		748	11.9	42	4	1997	Al Del Greco	0	32	27	113	
1998	Frank Wycheck (TE)		768	11.0	38	2	1998	Al Del Greco	0	28	36	136	
1999	Frank Wycheck (TE)		641	9.3	35	2	1999	Al Del Greco	0	43	21	106	
2000	Frank Wycheck (TE)		636	9.1	26	4	2000	Al Del Greco	0	37	27	118	
2001 2002	Derrick Mason	73 79	1,128 1,012	15.5 12.8	71t 40	9 5	2000	Joe Nedney	0	34	20	94	
2002	Derrick Mason Derrick Mason	95	1,303	13.7	50t	8	2002	Joe Nedney	0	36	25	111	
2003	Derrick Mason	96	1,363	12.2	37t	7	2002	Gary Anderson	0	42	27	123	
2005	Drew Bennett	58	738	12.7	55t	4	2004	Gary Anderson	0	37	17	88	
2006	Drew Bennett	46	737	16.0	39	3	2005	Rob Bironas	0	30	23	99	
2007	Justin Gage	55	750	13.6	73	2	2006	Rob Bironas	0	32	22	98	
	Roydell Williams	55	719	13.1	48	4	2007	Rob Bironas	0	28	35	133	
2008	Bo Scaife (TE)	58	561	9.7	44	2	2007	Rob Bironas	0	40	29	127	
2009	Chris Johnson (RB)	50	503	10.1	69t	2	2009	Rob Bironas	0	37	27	118	
2010	Chris Johnson (RB)	44	245	5.6	25	1	2010	Rob Bironas	0	38	24	110	
2011	Nate Washington	74	1,023	13.8	57	7	2010	Rob Bironas	0	34	29	121	
2012	Kendall Wright	64	626	9.8	38	4	2011	Rob Bironas	0	35	25	110	
2013	Kendall Wright	94	1,079	11.5	45	2	2012	Rob Bironas	0	41	25	116	
2014	Delanie Walker	63	890	14.1	68	4	2014	Ryan Succop	0	27	19	84	
2015	Delanie Walker	94 65	1,088 945	11.6	61t	6 9	2015	Ryan Succop	0	29	14	71	
2016	Rishard Matthews Delanie Walker	65 65	945 800	14.5 12.3	60 47	9 7	2016	Ryan Succop	0	39	22	105	
2017	Delanie Walker	74	807	10.9	42	3	2017	Ryan Succop	0	31	35	136	

YEAR-BY-YEAR LEADERS

	KIC	KOFF	RETU	RNS			PUNT RETURNS						
Year	Player	No	Yds	Avg	Lg	TD	Year	Player	No	Yds	Avg	Lg	TD
1960	Ken Hall	19	594	31.3	104t	1	1960	Billy Cannon	4	96	24.0	51	0
1961	Billy Cannon	18	439	24.4	47	0	1961	Billy Cannon	9	70	7.8	20	0
1962	Bobby Jancik	24	726	30.3	61	0	1962	Bobby Jancik	14	164	11.7	21	0
1963	Bobby Jancik	45	1,315	29.3	53	0	1963	Bobby Jancik	13	145	11.2	56	0
1964	Ode Burrell	17	449	26.4	93t	1	1964	Bobby Jancik	14	220	15.7	82t	1
1965	Bobby Jancik	18	430	23.9	43	0	1965	Bobby Jancik	12	85	7.1	25	0
1966	Bobby Jancik	34	875	25.7	53	0	1966	Ode Burrell	8	76	9.5	29	0
1967	Zeke Moore	14	405	28.9	92	1	1967	Larry Carwell	9	154	17.1	54	0
1968	Zeke Moore	32	787	24.6	45	0	1968	Sid Blanks	22	179	8.1	39	0
1969	Jerry LeVias	38	940	24.7	87 27	0	1969	Jerry LeVias	35	292	8.3	46	0
1970	Jerry LeVias	26	598	23.0	37 45	0	1970	Jerry LeVias	25	213	8.5	33	0
1971 <i>197</i> 2	Linzy Cole	32 17	834 <i>335</i>	26.1 <i>19.7</i>	45 31	0 <i>0</i>	1971 1972	Linzy Cole Ken Houston	14 25	107 148	7.6 5.9	31 33	0
1972	Willie Rodgers Bob Gresham	27	723	26.8	103t	1	1972	Jeff Severson	16	126	7.9	74	0
1974	Billy Johnson	29	785	27.1	67	0	1973	Billy Johnson	30	409	13.6	49	0
1975	Billy Johnson	33	798	24.2	81t	1	1975	Billy Johnson	40	612	15.3	83t	3
1976	Billy Johnson	26	579	22.2	53	Ö	1976	Billy Johnson	39	397	10.2	46	0
1977	Billy Johnson	25	630	25.2	76t	1	1977	Billy Johnson	35	539	15.4	87t	2
1978	Johnnie Dirden	32	780	24.4	60	0	1978	Ronnie Coleman	16	142	8.9	32	0
1979	Richard Ellender	24	514	21.4	35	0	1979	Richard Ellender	31	203	6.5	36	Ö
1980	Carl Roaches	37	746	20.2	46	Ö	1980	Carl Roaches	47	384	8.2	68	Ö
1981	Carl Roaches	28	769	27.5	96t	1	1981	Carl Roaches	39	296	7.6	40	0
1982	Carl Roaches	21	441	21.0	45	0	1982	Carl Roaches	19	104	5.5	25	0
1983	Steve Brown	31	795	25.6	93t	1	1983	Carl Roaches	20	159	8.0	23	0
1984	Carl Roaches	30	679	22.6	49	0	1984	Carl Roaches	26	152	5.8	18	0
1985	Willie Drewrey	26	642	24.7	52	0	1985	Willie Drewrey	24	215	9.0	23	0
1986	Willie Drewrey	25	500	20.0	32	0	1986	Willie Drewrey	25	262	7.7	25	0
	Allen Pinkett	26	519	20.0	<i>4</i> 8	0	1987	Kenny Johnson	24	196	8.2	26	0
1987	Curtis Duncan	28	546	19.5	62	0	1988	Kenny Johnson	30	170	5.7	16	0
1988	Leonard Harris	34	678	19.9	56	0	1989	Kenny Johnson	19	122	6.4	19	0
1989	Kenny Johnson	21	372	17.7	39	0	1990	Gerald McNeil	30	172	5.7	26	0
1990	Gerald McNeil	27	551	20.4	64	0	1991	Pat Coleman	22	138	6.3	24	0
1991	Allen Pinkett	26	508	19.5	41	0	1992	Webster Slaughter	20	142	7.1	20	0
1992	Pat Coleman	14	290	20.7	28	0	1993	Willie Drewrey	41	275	6.7	18	0
1993	Willie Drewrey	15	293	19.5	34	0	1994	Ernest Givins	37	210	5.7	78t	1
1994	Todd McNair	23	481	20.9	44 54	0 0	1995	Mel Gray	30 22	303	10.1	20	0 0
1995 1996	Mel Gray	53 50	1,183 1,224	22.3 24.5	54 88	0	1996 1997	Mel Gray	22 17	205 144	9.3 8.5	40 30	0
1990	Mel Gray Derrick Mason	26	551	24.5 21.2	54	0	1997	Mel Gray Derrick Mason	31	228	7.4	25	0
1998	Mike Archie	42	913	21.7	50	0	1999	Derrick Mason	26	225	8.7	65t	1
1999	Derrick Mason	41	805	19.6	41	0	2000	Derrick Mason	51	662	13.0	69t	1
2000	Derrick Mason	42	1,132	27.0	66	0	2001	Derrick Mason	20	128	6.4	20	Ö
2001	Derrick Mason	34	748	22.0	101t	1	2002	John Simon	13	113	8.7	30	0
2002	John Simon	20	371	18.6	29	0	2003	Justin McCareins	29	330	11.4	58t	1
2003	Jake Schifino	35	703	20.1	39	Ö	2004	Derrick Mason	24	93	3.9	13	0
2004	Jason McAddley	38	849	22.3	45	Ö	2005	Pacman Jones	29	272	9.4	52t	1
2005	Pacman Jones	43	1,127	26.2	85	0	2006	Pacman Jones	34	440	12.9	90t	3
2006	Bobby Wade	50	1,194	23.9	48	0	2007	Chris Davis	31	293	9.5	39	0
2007	Michael Griffin	18	422	23.4	48	0	2008	Chris Carr	32	323	10.1	44	0
2008	Chris Carr	35	984	28.1	52	0	2009	Alvin Pearman	11	112	10.2	18	0
2009	Kenny Britt	24	523	21.8	56	0	2010	Marc Mariani	27	329	12.2	87t	1
2010	Marc Mariani	60	1,530	25.5	98t	1	2011	Marc Mariani	46	490	10.7	79t	1
2011	Marc Mariani	32	748	23.4	49	0	2012	Darius Reynaud	31	410	13.2	81t	2
2012	Darius Reynaud	53	1,240	23.4	105t	1	2013	Darius Reynaud	18	135	7.5	35	0
2013	Leon Washington	16	481	30.1	95	0	2014	Dexter McCluster	22	155	7.0	48	0
2014	Leon Washington	31	738	23.8	52	0	2015	Dexter McCluster	24	217	9.0	37	0
2015	Dexter McCluster	13	285	21.9	32	0	2016	Marc Mariani	29	235	8.1	18	0
2016	Marc Mariani	26	560	21.5	37	0	2017	Adoree' Jackson	34	290	8.5	46	0
2017	Adoree' Jackson	25	578	23.1	57	0							

YEAR-BY-YEAR LEADERS

	INTE	RCFI	PTION	S		SACKS				
Year	Player	No	Yds	Avg	Lg	TD	Year	Player	Total	
1960	Mark Johnston (CB)	4	42	10.5	33	0	1960	Don Floyd (DE)	4	
	Dennit Morris (LB)	4	32	8.0	26	0	1961	Doug Cline (LB)	6	
	Julian Spence (S)	4	5	1.3	5	0	1962	Ed Husmann (DT)	10	
1961	Jim Norton (S)	9	150	16.7	36	0	1963	Ed Husmann (DT)	5	
1962	Jim Norton (S)	8	75	9.4	36	0	1001	Gary Cutsinger (DE)	5	
1963	Fred Glick (S)	12	180	15.0	40	1	1964	Ed Husmann (DT)	4	
<i>1964</i> 1965	Pete Jaquess (CB)	8 9	<i>141</i> 156	<i>17.6</i> 17.3	<i>98t</i> 31	1 0	1965	Don Floyd (DE)	4 7	
1965	W.K. Hicks (CB) Jim Norton (S)	4	125	31.3	56	0	1965	Gary Cutsinger (DE) Gary Cutsinger (DE)	5	
1300	Fred Glick (S)	4	47	11.8	41	0	1967	George Rice (DT)	6	
1967	Miller Farr (CB)	10	264	26.4	67	3	1968	Pat Holmes (DE)	6	
1968	Ken Houston (S)	5	160	32.0	66t	2	1969	Elvin Bethea (DÉ)	14	
1969	Miller Farr (CB)	6	48	8.0	35	0	1970	Elvin Bethea (DE)	9.5	
1970	Zeke Moore (CB)	6	85	14.2	32	0	1971	Elvin Bethea (DE)	13	
1971	Ken Houston (S)	9	220	24.4	48t	4	1972	Mike Tilleman (DT)	12	
1972	Bob Atkins (S)	2	37	18.5	34	0	1973	Elvin Bethea (DE)	17	
4070	John Charles (S)	2	6	3.0	6	0	1974	Ted Washington (LB)	11	
1973	Guy Roberts (LB)	4 4	55 24	13.8	27	0	1975	Curly Culp (DT)	11.5	
1974	Jeff Severson (S) Bob Atkins (S)	6	24 85	6.0 14.2	19 36	0	1976 1977	Elvin Bethea (DE) James Young (DE)	14.5 7.5	
1975	Zeke Moore (CB)	5	137	27.4	74	0	1978	Elvin Bethea (DE)	8	
1976	C.L. Whittington (S)	5	103	20.6	50	0	1979	Jesse Baker (DE)	15.5	
1977	Mike Reinfeldt (S)	5	78	15.6	30	Ő	1980	Mike Stensrud (DE)	7	
1978	Willie Alexander (CB)	5	51	10.2	29	Ō	1981	Jesse Baker (DE)	10	
1979	Mike Reinfeldt (S)	12	205	17.1	39	0	1982	Jesse Baker (DE)	7.5	
1980	Jack Tatum (S)	7	100	14.3	35	0	1983	Jesse Baker (DE)	5.5	
1981	Greg Stemrick (CB)	3	94	31.3	38	0	1984	Jesse Baker (DE)	11	
	Carter Hartwig (DB)	3	78	26.0	36	0	1985	Jesse Baker (DE)	5.5	
1982	Robert Brazile (LB)	1	31	31.0	31	0	1986	Ray Childress (DE)	5	
	Gregg Bingham (LB)	1	8	8.0	8	0	1987	Ray Childress (DE)	6	
1983	Vernon Perry (S) Willie Tullis (DB)	1 5	8 65	8.0 13.0	8 44	0	1988	Ray Childress (DE) William Fuller (DE)	8.5 8.5	
1984	Willie Tullis (DB)	4	48	12.0	22	0	1989	Ray Childress (DE)	8.5	
1985	Steve Brown (CB)	5	41	8.2	22	0	1990	Sean Jones (DE)	12.5	
1986	Allen Lyday (S)	3	24	8.0	24	Ö	1991	William Fuller (DE)	15	
	Patrick Allen (CB)	3	20	6.7	18	0	1992	Ray Childress (DE)	13	
1987	Keith Bostic (S)	6	-14	-2.3	7	0	1993	Sean Jones (DE)	13	
1988	Jeff Donaldson (S)	4	29	7.3	23	0	1994	Lamar Lathon (DE)	8.5	
1989	Steve Brown (CB)	5	54	10.8	41	0	1995	Anthony Cook (DE)	4.5	
1990	Richard Johnson (CB)	8	100	12.5	35	1	4000	Henry Ford (DE)	4.5	
1991 1992	Cris Dishman (CB)	6 6	61 24	10.2 4.0	43 22	0	1996 1997	Anthony Cook (DE) Kenny Holmes (DE)	7.5 <i>7</i>	
1992	Jerry Gray (CB) Marcus Robertson (S)	7	137	19.6	69	0	1997	Gary Walker (DT)	7	
1994	Darryll Lewis (CB)	5	57	11.4	20	0	1998	Lonnie Marts (LB)	4	
1995	Darryll Lewis (CB)	6	145	24.2	98t	1	1999	Jevon Kearse (DE)	14.5	
1996	Darryll Lewis (CB)	5	103	20.6	53	1	2000	Jevon Kearse (DE)	11.5	
1997	Darryll Lewis (CB)	5	115	23.0	47t	1	2001	Jevon Kearse (DE)	10.0	
	Marcus Robertson (S)	5	127	25.4	48	0	2002	Kevin Carter (DE)	10.0	
1998	Darryll Lewis (CB)	4	40	10.0	33	0	2003	Jevon Kearse (DE)	9.5	
1999	Samari Rolle (CB)	4	65	16.3	30	0	2004	Kevin Carter (DE)	6.0	
2000	Samari Rolle (CB) Andre Dyson (CB)	7 3	140	20.0 12.0	81t	1 <i>0</i>	2005	Kyle Vanden Bosch (DE)	12.5 6.5	
2001	Samari Rolle (CB)	3	<i>36</i> 3	1.0	<i>36</i> 3	0	2006 2007	Kyle Vanden Bosch (DE) Kyle Vanden Bosch (DE)	12	
2002	Lance Schulters (S)	6	56	9.3	28	0	2007	Albert Haynesworth (DT)	8.5	
2003	Samari Rolle (CB)	6	141	23.5	52	Ö	2009	Jacob Ford (DE)	5.5	
2004	Andre Dyson (CB)	6	135	22.5	44	0	2010	Jason Babin (DÉ)	12.5	
2005	Reynaldo Hill (CB)	3	88	29.3	52t	1	2011	Karl Klug (DT)	7.0	
2006	Chris Hope (S)	5	105	21.0	61t	1	2012	Derrick Morgan (DE)	6.5	
2007	Keith Bulluck (LB)	5	63	12.6	35	0	2013	Jurrell Casey (DT)	10.5	
2008	Michael Griffin (S)	7	172	24.6	83t	1	2014	Derrick Morgan (OLB)	6.5	
2009	Cortland Finnegan (CB)	5 4	194	38.8	80	1	2015	Jurrell Casey (DT)	7.0	
2010 2011	Michael Griffin (S) Michael Griffin (S)	2	50 0	12.5 0.0	28 0	0	2016	Brian Orakpo (OLB) Brian Orakpo (OLB)	7.0 10.5	
2011	Jason McCourty (CB)	2	52	26.0	30	0	2016	Derrick Morgan (OLB)	7.5	
2012	Michael Griffin (S)	4	59	14.8	33	0	_0.7	_ J. Hor Morgan (OLD)	7.0	
_ • • •	Jason McCourty (CB)	4	29	7.3	28	0				
2013	Alterraun Verner (CB)	5	68	13.6	34	1				
2014	Jason McCourty (CB)	3	0	0.0	0	0				
2015	Zach Brown (LB)	2	45	22.5	45	0				
0045	Coty Sensabaugh (CB)	2	42	21.0	26t	1				
2016	Perrish Cox (CB)	3 8	3 120	1.0 16.3	3 33	0				
2017	Kevin Byard (S)	0	130	10.3	33	0				
							I			

YEAR-BY-YEAR LEADERS

TACKLES (SINCE 1974)						
Year	Player	Solo	Assist	Total		
1974	Gregg Bingham (LB)	128	78	206		
1975	Gregg Bingham (LB)	110	75	185		
1976	Gregg Bingham (LB)	100	91	191		
1977	Gregg Bingham (LB)	95	95	190		
1978	Gregg Bingham (LB)	109	114	223		
1979	Gregg Bingham (LB)	100	103	203		
1980	Gregg Bingham (LB)	112	100	212		
1981	Gregg Bingham (LB)	112	60	172		
1982	Daryl Hunt (LB)	61	24	85		
1983	Gregg Bingham (LB)	87	48	135		
1984	Robert Abraham (LB)	106	92	198		
1985	Avon Riley (LB)	80	67	147		
1986	John Grimsley (LB)	112	87	199		
1987	Al Smith (LB)	46	56	102		
1988	John Grimsley (LB)	70	45	115		
1989	John Grimsley (LB)	73	30	103		
1990	Al Smith (LB)	78	26	104		

101

70

67

97

75

73

61

88

83

64

97

79

116

110

108

106

107

45

52

28

45

22

36

36

57

30

49

72

32

64

61

63

44

54

146

122

142

97

100

97

145

113

113

169

111

180

171

171

150

161

95

Year	Player	Solo	Assist	Total	
2007	David Thornton (LB)	97	43	140	
2008	Keith Bulluck (LB)	83	37	120	
2009	Stephen Tulloch (LB)	95	37	132	
2010	Stephen Tulloch (LB)	121	48	169	
2011	Jordan Babineaux (S)	81	36	117	
2012	Akeem Ayers (LB)	79	31	110	
2013	Bernard Pollard (S)	93	49	142	
2014	Wesley Woodyard (LB)	66	68	134	
2015	Avery Williamson (LB)	79	58	137	
2016	Avery Williamson (LB)	76	73	149	
2017	Wesley Woodyard (LB)	104	68	172	

INDIVIDUAL RECORDS: SERVICE

Number of Games Played in Regular Season

1960-77: 14 games

1978-81,1983-86, 1988-present: 16 games

1982: 9 games 1987: 15 games

1991

1992

1993

1994

1995

1996

1997

1998

1999

2000

2001

2002

2003

2004

2005

2006

Al Smith (LB)

Al Smith (LB)

Al Smith (LB)

Al Smith (LB)

Blaine Bishop (S)

Blaine Bishop (S)

Joe Bowden (LB)

Blaine Bishop (S)

Barron Wortham (LB)

Eddie Robinson (LB)

Randall Godfrey (LB)

Randall Godfrey (LB)

Keith Bulluck (LB)

Most Seasons

Bruce Matthews, 1983-2001
Elvin Bethea, 1968-83
Brad Hopkins, 1993-2005
Gregg Bingham, 1973-84
Mike Munchak, 1982-93
Craig Hentrich, 1998-09

Most Seasons, Active

9 Brett Kern, 2009-178 Derrick Morgan, 2010-17

Most Games Played

Bruce Matthews, 1983-2001 296 Elvin Bethea, 1968-83 210 194 Brad Hopkins, 1993-2005 177 Craig Hentrich, 1998-2009 173 Gregg Bingham, 1973-84 160 Ray Childress, 1985-95 Mike Munchak, 1982-93 159 Keith Bulluck, 2000-09 157 152 Benji Olson, 1998-2007

Al Del Greco, 1991-2000 151 Michael Roos, 2005-14 148 147 Robert Brazile, 1975-84 146 Ted Thompson, 1975-84 145 Zeke Moore, 1967-77 144 Rob Bironas, 2005-13 144 Ken Burrough, 1971-81 141 Michael Griffin, 2007-15 Warren Moon, 1984-93 141

Most Games Played, Active

138 Brett Kern, 2009-17
 110 Jurrell Casey, 2011-17
 109 Karl Klug, 2011-17
 106 Derrick Morgan, 2010-17

Most Consecutive Games Played

Bruce Matthews, 1987-2001 232 147 Robert Brazile, 1975-84 146 Craig Hentrich, 1998-2007 144 Rob Bironas, 2005-13 138 Brett Kern, 2009-17 135 Elvin Bethea, 1968-77 135 Keith Bulluck, 2000-09 134 Gregg Bingham, 1973-81 128 Eddie George, 1996-2003

Most Consecutive Games Played, Active

138 Brett Kern, 2009-17
 96 Beau Brinkley, 2012-17
 64 Ryan Succop, 2014-17
 64 Wesley Woodyard, 2014-17

Most Consecutive Games Started

 229
 Bruce Matthews, 1987-2001

 147
 Robert Brazile, 1975-84

 135
 Elvin Bethea, 1968-77

 134
 Gregg Bingham, 1973-81

 128
 Eddie George, 1996-2003

 127
 Keith Bulluck, 2001-09

Most Consecutive Games Started, Active

Brian Orakpo, 2015-17 43 Avery Williamson, 2015-17 **Jack Conklin**, 2016-17 **Ben Jones**, 2016-17 **Taylor Lewan**, 2016-17

INDIVIDUAL RECORDS: SCORING

Most Seasons Leading Team 7 Lawrence Tynes, vs. Kansas City, **TOUCHDOWNS** 9 Rob Bironas, 2005-13 9 Al Del Greco, 1992-2000 Career 7 George Blanda, 1960-66 **Most Consecutive PATs** Eddie George, 1996-2003 74 Tony Zendejas, 1985-90 5 285 Rob Bironas, 2006-13 73 Earl Campbell, 1978-84 229 Al Del Greco, 1993-2000 58 Chris Johnson, 2008-13 Most Consecutive Seasons Leading Team 79 Gary Anderson, 2003-04 51 Charlie Hennigan, 1960-66 Rob Bironas, 2005-13 76 Al Del Greco, 1991-93 Kenny Burrough, 1971-81 49 9 Al Del Greco, 1992-2000 75 Skip Butler, 1972-76 Ernest Givins, 1986-94 George Blanda, 1960-66 7 5 Tony Zendejas, 1985-89 Most Two-Point Conversions, Career Season Eddie George, 1996-2003 3 Earl Campbell, 1979 19 3 Haywood Jeffires, 1987-95 **POINTS** 18 Bill Groman, 1961 Steve McNair, 1995-2005 3 Game Career Most Two-Point Conversions, Season Billy Cannon. @ N.Y. Titans. 1,060 Al Del Greco, 1991-2000 (322 PAT, 5 Haywood Jeffires, 1994 12/10/61 246 FG) Rob Bironas, 2005-13 (315 PAT, 1,032 Most Two-Point Conversions, Game Game, Opponent 239 FG) 29 times, last by Dexter McCluster 4 Art Powell, @ Oakland, 12/22/63 598 George Blanda, 1960-66 (4 TD, 301 from Marcus Mariota at N.Y. Jets, 4 Bob Hayes, @ Dallas, 12/20/70 PAT, 91 FG) 12/13/15 (pass) 4 Corey Dillon, @ Cincinnati, 12/4/97 Tony Zendejas, 1985-90 (197 PAT, 548 3 21 times, last by Antonio Brown, @ 117 FG) Most Two-Point Conversions, Opponent, Pittsburgh, 11/16/17 Eddie George, 1996-2003 (74 TD, 3 450 Game two-point) 2 Charles Johnson @ Pittsburgh, Most Consecutive Games Scoring TD 438 Earl Campbell, 1978-84 (73 TD) 11/1/98 (pass, pass) 8 Bill Groman, 1961 6 DeMarco Murray, 2016 Season 5 Hoyle Granger, 1967 **FIELD GOALS** 136 Ryan Succop, 2017 (31 PAT, 35 5 Earl Campbell, 1979 FG) Al Del Greco, 1998 (28 PAT, 36 FG) 5 Chris Sanders, 1995 136 Most Attempted, Career 5 Kenny Britt, 2010 133 Rob Bironas, 2007 (28 PAT, 35 FG) 295 Al Del Greco, 1991-2000 Al Del Greco, 1996 (35 PAT, 32 FG) 279 Rob Bironas, 2005-13 131 127 Rob Bironas, 2008 (40 PAT, 29 FG) 187 George Blanda, 1960-66 POINTS AFTER TOUCHDOWNS 126 Al Del Greco, 1993 (39 PAT, 29 FG) 163 Tony Zendejas, 1985-90 123 Gary Anderson, 2003 (42 PAT, 27 121 Skip Butler, 1972-77 Career FG) Al Del Greco, 1991-2000 322 Most Attempted, Season 315 Rob Bironas, 2005-13 Most Seasons, 100 or More Points Ryan Succop, 2017 42 301 George Blanda, 1960-66 8 Al Del Greco, 1992-93, 1995-2000 40 Roy Gerela, 1969 197 Tony Zendejas, 1985-90 7 Rob Bironas, 2007-13 39 Al Del Greco, 1998 Toni Fritsch, 1977-81 149 Rob Bironas, 2007 2 Ryan Succop, 2016-17 39 2 George Blanda, 1960-61 38 Al Del Greco, 1996 Season Tony Zendejas, 1989 2 Tony Zendejas, 1988-89 37 George Blanda, 1961 64 35 Al Del Greco, 1997 48 George Blanda, 1962 Season, Rookie Tony Zendejas, 1988 Tony Zendejas, 1985 (29 PAT, 21 Most Attempted, Game 92 8 Rob Bironas. @ Houston, 10/21/07 Game 86 Roy Gerela, 1969 (29 PAT, 19 FG) 6 George Blanda, vs. N.Y. Titans, 8 George Blanda, vs. N.Y. Titans, Bill Groman, 1960 (12 TD) 10/9/60 72 10/14/62 6 George Blanda, vs. Denver, 9/14/63 George Blanda, @ Denver, 11/5/61 Game 6 Skip Butler, @ Cleveland, 10/12/75 7 George Blanda, vs. N.Y. Titans, Billy Cannon, @ N.Y. Titans, Al Del Greco, vs. Atlanta, 12/5/93 6 30 11/19/61 12/10/61 (5 TD) 7 George Blanda, @ Oakland, 26 Rob Bironas, @ Hou., 10/21/07 (8 Most Attempted, Opponent, Game 12/22/63 Tom Dempsey, Philadelphia, FG, 2 PAT) 7 Teddy Garcia, vs. Cleveland, 7 George Blanda, vs. L.A. Chargers, 26 12/9/90 6 Roy Gerela, Pittsburgh, 12/9/73 9/18/60 (3 TD, 5 PAT, 1 FG) 6 Jim Breech. @ Cincinnati, 11/1/87 Most Made, Opponent, Game Game, Opponent 6 John Carney, @ San Diego, 9/19/93 8 Stephen Gostkowski, @ New Eng-Art Powell, @ Oakland, 12/22/63 6 Sebastian Janikowski, @ Oakland, 24 land, 10/18/09 24 Corey Dillon, @ Cincinnati, 12/4/97 11/24/13 7 Mason Crosby, @ Green Bay, 6 19 Robbie Gould, @ San Francisco, Robbie Gould, @ San Francisco, 12/23/12 12/17/17 12/17/17 7 Cotton Davidson, @ Oakland, 19 Cody Parkey, @ Philadelphia, 6 Cody Parkey, @ Philadelphia, 12/22/63 11/23/14 11/23/14 7 Horst Muhlmann, vs. Cincinnati, 6 19 Horst Muhlmann, vs. Cincinnati, Blair Walsh, Minnesota, 9/11/16 12/17/72 12/17/72 7 Jim Breech, @ Cincinnati, 12/17/89 Most Made, Career 7 Sebastian Janikowski, @ Oakland, **Most Consecutive Games Scoring** 246 Al Del Greco, 1991-2000 9/29/02 67 Al Del Greco, 1994-00 239 Rob Bironas, 2005-13 Rob Bironas, 2006-08 46 117 Tony Zendejas, 1985-90

INDIVIDUAL RECORDS: SCORING

91	George Blanda, 1960-66
90	Ryan Succop , 2014-17
81	Toni Fritsch, 1977-81
ost Ma	ade, Season

Mc

36	Al Del Greco, 1998
35	Ryan Succop, 2017
35	Rob Bironas, 2007
32	Al Del Greco, 1996
29	Al Del Greco, 1993
29	Rob Bironas, 2008
29	Rob Bironas, 2011

Most Made, Game

* 8	Rob Bironas, @ Houston, 10/21/07
5	Ryan Succop, vs. Indianapolis,
	10/16/17

- Al Del Greco, @ Philadelphia, 5 12/3/2000
- 5 Roy Gerela, vs. Miami, 9/28/69
- * Denotes NFL Record

Most Made, Opponent, Game

- Robbie Gould, @ San Francisco, 6 12/17/17
- 6 Tom Dempsey, vs. Philadelphia, 11/12/72
- 6 John Carney, @ San Diego, 9/19/93
- 5 Josh Brown, vs. N.Y. Giants, 12/7/14
- Cody Parkey, @ Philadelphia, 5 11/23/14
- 5 Adam Vinatieri, @ Indianapolis, 12/1/13
- 5 Rian Lindell, @ Buffalo, 12/24/06
- 5 Mike Vanderjagt, vs. Indianapolis,
- 5 Steve Christie, vs. Buffalo, 9/18/94
- Jim Breech, @ Cincinnati, 11/1/87 5

Most Consecutive Field Goals Made

20	Al Del Greco, 1998-99
20	Rob Bironas, 2007-08
20	Rob Bironas, 2010

20 Rob Bironas, 2011-12

- 19 Ryan Succop, 2016-17
- 19 Rob Bironas, 2007
- 18 Al Del Greco, 1995-96
- 16 Ryan Succop, 2017
- 15 Ryan Succop, 2014-15
- Al Del Greco, 1999-2000 14
- 14 Rob Bironas, 2011
- 13 Ryan Succop, 2017
- 13 Al Del Greco, 1994-95

Most Consecutive Games With Field Goal Made

- 20 Rob Bironas, 2009-10
- Rob Bironas, 2006-07 19
- 13 Rob Bironas, 2011-12
- 12 Al Del Greco, 1998
- 12 Gary Anderson, 2003
- 12 Rob Bironas, 2008
- 10 George Blanda, 1964-65
- 10 George Blanda, 1966
- 10 Ryan Succop, 2016-17

Longest Field Goal

- Rob Bironas, vs. Indianapolis, 60 12/3/06
- 56 Al Del Greco, vs. San Francisco, 10/27/96
- 56 Rob Bironas, @ Denver, 11/19/07
- 55 Rob Bironas, vs. Denver, 10/3/10
- 55 Rob Bironas, vs. Houston, 12/29/13
- 55 George Blanda, vs. San Diego, 12/3/61
- 54 George Blanda, @ Oakland, 11/11/62
- 54 Skip Butler, @ Buffalo, 9/19/76
- 54 Al Del Greco, vs. Kansas City, 9/20/92

Longest Field Goal, Opponent

64 Matt Prater, @ Denver, 12/8/13 56 Jason Myers, @ Jacksonville, 12/24/16

56 Jason Elam, Denver, 11/26/95 55 Chris Bahr, @ Cincinnati, 9/23/79 55 Matt Stover, Cleveland, 11/17/91 54 Jan Stenerud, Kansas City, 9/9/67 54 Gary Anderson, Pittsburgh, 12/8/91 54 Matt Bahr, @ N.Y. Giants, 12/21/91

54 Ryan Longwell, Green Bay, 12/16/01 Zane Gonzalez, @ Cleveland, 54

10/22/17

Highest Field Goal Percentage, Career (100 made)

85.7 Rob Bironas, 2005-13, (239 of 279) 83.4 Al Del Greco, 1991-2000, (246 of 295)

Season

- Al Del Greco, 1998 (36 of 39) 92.3
- 92.3 Rob Bironas, 2010 (24 of 26)
- 91.7 Ryan Succop, 2016 (22 of 24)
- 90.6 Rob Bironas, 2011 (29 of 32)
- 89.7 Rob Bironas, 2007 (35 of 39)
- 87.9 Rob Bironas, 2008 (29 of 33)
- 87.5
- Ryan Succop, 2015 (14 of 16) 87.1 Gary Anderson, 2003 (27 of 31)
- Al Del Greco, 1995 (27 of 31) 87.1
- 86.4 Ryan Succop, 2014 (19 of 22)
- 86.2 Rob Bironas, 2013 (25 of 29)
- 85.3 Al Del Greco, 1993 (29 of 34)
- 85.0 Florian Kempf, 1983 (17 of 20)

SAFETIES

Most Safeties, Career

- Elvin Bethea (1968-83) 2
- 2 James Young (1977-79)

Most Safeties, Game

40 times, last by team vs. N.Y. Jets (12/14/14), intentional grounding penalty on Jets in end zone

INDIVIDUAL RECORDS: RUSHING

Most Seasons Leading Team

8 Eddie George, 1996-2003 6 Earl Campbell, 1978-84 6 Chris Johnson, 2008-13 4 Mike Rozier, 1985-90

Most Consecutive Seasons Leading Team

- Eddie George, 1996-2003 8 6 Earl Campbell, 1978-83 Chris Johnson, 2008-13
- 6 Mike Rozier, 1985-88 4
 - **ATTEMPTS**

Career

1,979 Earl Campbell, 1978-84	
1,742 Chris Johnson, 2008-13	
1,000 Lorenzo White, 1988-94	
910 Mike Rozier, 1985-90	
908 Charles Tolar, 1960-66	
773 Hoyle Granger, 1966-70, 7	2

Season

403	Eddie George, 2000
373	Earl Campbell, 1980
368	Earl Campbell, 1979
361	Earl Campbell, 1981

Game

- Earl Campbell, vs. Seattle, 10/11/81 39 Earl Campbell, @ Kansas City, 38 10/12/80
- 37 Earl Campbell, vs. Cincinnati, 10/4/81

Game, Opponent

- Corey Dillon, @ Cincinnati, 12/4/97 39
- 34 Rodney Hampton, N.Y. Giants, 11/21/94
- 33 Le'Veon Bell, Pittsburgh, 11/17/14
- 32 Greg Pruitt, Cleveland, 12/3/81
- 32 Tony Collins, @ New England, 11/28/82
- 32 Melvin Gordon, @ San Diego, 11/6/16

YARDS GAINED

Career

10,009	Eddie George, 1996-2003
8,574	Earl Campbell, 1978-84
7,965	Chris Johnson, 2008-13
4,079	Lorenzo White, 1988-94
3,514	Hoyle Granger, 1966-70, 72
3,439	Steve McNair, 1995-05
3.426	Mike Rozier, 1985-90

Season

2,006	Chris Johnson, 2009
1,934	Earl Campbell, 1980
1,697	Earl Campbell, 1979
1,509	Eddie George, 2000
1.450	Earl Campbell, 1978

Season, Rookie

1,450 Earl Campbell, 1978 1,368 Eddie George, 1996 Chris Johnson, 2008 1,228 947 Rodney Thomas, 1995 756 Sid Blanks 1964 Rob Carpenter, 1977 652

INDIVIDUAL RECORDS: RUSHING

		6	Chris Johnson, 2008-13	Season	
Game		5	Earl Campbell, 1978-81, 1983	5.60	Chris Johnson, 2009
228	Chris Johnson vs. Jacksonville,	1	Nine players, last by DeMarco	5.21	Sid Blanks, 1964
	11/1/09		Murray in 2016	5.18	Earl Campbell, 1980
216	Billy Cannon, @ N.Y. Titans,			5.14	Gary Brown, 1993
0.10	12/10/61		nsecutive Seasons, 1,000 or More	5.05	Hoyle Granger, 1967
216	Eddie George, vs. Oakland, 8/31/97	Yards	Obelo Johnson 2000 40		
206	Earl Campbell, @ Chicago, 11/16/80	6	Chris Johnson, 2008-13		TOUCHDOWNS
0		5 4	Eddie George, 1996-2000		
Game, Op		2	Earl Campbell, 1978-81	Career	
246 215	Corey Dillon, @ Cincinnati, 12/4/97 Eric Dickerson, @ L.A. Rams,		Eddie George, 2002-03	73	Earl Campbell, 1978-84
213	12/9/84	Most Ga	mes, 200 or More Yards, Season	64	Eddie George, 1996-2003
204	Le'Veon Bell, Pittsburgh, 11/17/14	4	Earl Campbell, 1980	50	Chris Johnson, 2008-13
204	James Brooks, @ Cincinnati,	1	Three times, last by Chris Johnson,	36	Steve McNair, 1995-2005
201	12/23/90	'	2009	29	Lorenzo White, 1988-94
	12/23/30		2000	27	Mike Rozier, 1985-90
Longest I	Run	Most Ga	mes, 100 or More Yards, Career	Cassan	
94	Chris Johnson, vs. N.Y. Jets,	39	Earl Campbell, 1978-84	Season 19	Forl Comphell 1070
	12/17/12 (TD)	36	Eddie George, 1996-03	15	Earl Campbell, 1979 LenDale White, 2008
91	Chris Johnson, vs. Houston, 9/20/09	35	Chris Johnson, 2008-13	14	Eddie George, 2000
	(TD)	11	Hoyle Granger, 1966-70, 1972	14	Chris Johnson, 2009
91	Sid Blanks, vs. N.Y. Jets, 12/13/64	8	Mike Rozier, 1985-90	'-	CHII3 30HII30H, 2009
	(TD)			Season, I	Rookie
89	Chris Johnson vs. Jacksonville,		mes, 100 or More Yards, Season	13	Earl Campbell, 1978
	11/1/09 (TD)	12	Chris Johnson, 2009		_a cap.c, .c. c
87	Marcus Mariota vs. Jacksonville,	11	Earl Campbell, 1979	Game	
	12/6/15 (TD)	10	Earl Campbell, 1980	4	Earl Campbell, vs. Miami, 11/20/78
85	Chris Johnson vs. Arizona, 11/29/09	8	Chris Johnson, 2010	4	Lorenzo White, vs. Cleveland,
00	(TD)	8	Eddie George, 1997		12/9/90
83	Chris Johnson @ Buffalo, 10/21/12	7 7	Hoyle Granger, 1967 Earl Campbell, 1978, 1983		
81	(TD) Earl Campbell, vs. Miami, 11/20/78	′	Earl Campbell, 1976, 1963	Game, O	pponent
01	(TD)	Most Co	nsecutive Games, 100 or More Yards	4	Corey Dillon, @ Cincinnati, 12/4/97
	(ID)	12	Chris Johnson, 2009-10	3	12 times, last by Marshall Faulk, @
I ongest l	Run, Opponent	7	Earl Campbell, 1979		Ind., 9/4/94
91	Wilbert Montgomery, @ Philadel-	6	Earl Campbell, 1980		
01	phia, 12/19/82 (TD)	5	Eddie George, 1998		secutive Games, Rushing Touch-
80	Donald Brown, @ Indianapolis,	,		down	E
	12/18/11 (TD)		AVERAGE GAIN	5	Earl Campbell, 1979
80	Corey Dillon at Cincinnati, 10/8/2000		AVERAGE GAIN	5	DeMarco Murray, 2016
	(TD)	C	'Asimination 750 attamenta'	4	Earl Campbell, 1981
80	Wray Carlton, vs. Buffalo, 12/5/65	4.57	Minimum 750 attempts) Chris Johnson (2008-13)	4 4	Alonzo Highsmith, 1989 Gary Brown, 1993
	(TD)	4.56	Hoyle Granger (1966-70, 1972)	4	Eddie George, 2000
79	Bill Mathis, @ N.Y. Jets, 11/21/65	4.33	Earl Campbell (1978-84)	4	LenDale White, 2008
		4.08	Lorenzo White (1988-94)	3	11 times, last by Chris Johnson,
	sons, 1,000 or More Yards	7.00	25.51120 Willia (1000-04)		2009-10
7	Eddie George, 1996-2000, 2002-03				
				I	

INDIVIDUAL RECORDS: PASSING

INDIVIDUAL ALCORDS. PASSING						
Most Sea	asons Leading Team	2,767	Dan Pastorini, 1971-79	60	George Blanda, vs. Oakland,	
10	Warren Moon, 1984-93	1,274	Marcus Mariota, 2015-17		11/7/65	
9	Dan Pastorini, 1971-79	1,190	Vince Young, 2006-10	60	Billy Volek, @ Oakland, 12/19/04	
8	Steve McNair, 1997-2003, 2005	1,081	Kerry Collins, 2006-10			
		824	Pete Beathard, 1967-69	Game, O	pponent	
Most Consecutive Seasons Leading Team		739	Ken Stabler, 1980-81	61	Colt McCoy, @ Cleveland, 10/2/11	
10	Warren Moon, 1984-93			59	Peyton Manning, @ Denver, 12/8/13	
9	Dan Pastorini, 1971-79	Season		54	Matt Barkley, @ Chicago, 11/27/16	
7	George Blanda, 1960-66	655	Warren Moon, 1991	54	Blake Bortles, Jacksonville, 10/27/16	
7	Steve McNair, 1997-2003	584	Warren Moon, 1990	54	Matt Schaub, Houston, 12/19/10	
		520	Warren Moon, 1993	54	Eric Zeier, @ Cleveland, 11/5/95	
ATTEMPTS		518	Matt Hasselbeck, 2011	53	Mickey Slaughter, Denver, 12/20/64	
	ATTEMIT 13	505	George Blanda, 1964	53	Tommy Kramer, Minnesota,	
Career		492	Steve McNair, 1998		12/21/80	
4,546	Warren Moon, 1984-93	492	Steve McNair, 2002	53	Brian Sipe, @ Cleveland, 9/13/81	
,	•					
3,871	,	Game				
2,784	George Blanda, 1960-66	68	George Blanda, @ Buffalo, 11/1/64			

INDIVIDUAL DECODOS: DASSING

INDIVIDUAL RECORDS: PASSING						
	COMPLETIONS	82.6	Warren Moon, vs. Miami, 10/1/89	2	George Blanda, 1961	
	COMIT EL TIONO		(19 of 23)	2	Warren Moon, 1991	
Career		82.1	Ken Stabler, @ Cleveland, 9/15/80			
2,632	Warren Moon, 1984-93	04.0	(23 of 28)		mes, 300 or More Passing Yards,	
2,305	Steve McNair, 1995-2005	81.8	Marcus Mariota, vs. Jacksonville,	Career 38	Warren Moon, 1984-93	
1,426	Dan Pastorini, 1971-79	80.0	10/27/16 (18 of 22) Chris Chandler, @ Cleveland,	15	George Blanda, 1960-66	
1,347 787	George Blanda, 1960-66 Marcus Mariota, 2015-17	00.0	11/5/95 (16 of 20)	10	George Blanda, 1900-00	
689	Vince Young, 2006-10		,	Most Gar	mes, 300 or More Passing Yards,	
613	Kerry Collins, 2006-10		YARDS GAINED	Season		
458	Ken Stabler, 1980-81		TARBO GAINEB	9	Warren Moon, 1990	
		Career		6	Warren Moon, 1991	
Season		33,685	Warren Moon, 1984-93	Most Cor	accoutive Campa 200 or Mare Base	
404	Warren Moon, 1991		Steve McNair, 1995-2005	ing Yards	nsecutive Games, 300 or More Pass-	
362	Warren Moon, 1990		George Blanda, 1960-66	4	Warren Moon, 1990	
319 303	Matt Hasselbeck, 2011 Warren Moon, 1993		Dan Pastorini, 1971-79	3	George Blanda, 1964	
303	Steve McNair, 2002	9,476	Marcus Mariota, 2015-17	3	Warren Moon, 1985	
293	Ken Stabler, 1980	8,098 6,804	Vince Young, 2006-10 Kerry Collins, 2006-10	3	Warren Moon, 1991	
•		5,190	Ken Stabler, 1980-81			
Game		5,128	Pete Beathard, 1967-69		Pass Completion (All TDs)	
41	Warren Moon, vs. Dallas, 11/10/91	-,	-, -	98	Jacky Lee (to Willard Dewveall), vs.	
40	Billy Volek, @ Oakland, 12/19/04	Season		95	S.D., 11/25/62 George Blanda (to Dick Compton),	
39	Billy Volek, @ San Diego, 10/3/04	4,690	Warren Moon, 1991	95	vs. Buffalo, 12/5/65	
37 36	George Blanda, @ Buffalo, 11/1/64	4,689	Warren Moon, 1990	92	Jacky Lee (to Bill Groman), vs.	
36	Ryan Fitzpatrick, vs. Arizona, 12/15/13	3,631	Warren Moon, 1989		Denver, 11/20/60	
36	Warren Moon, vs. Seattle, 11/7/93	3,571 3,489	Matt Hasselbeck, 2011 Warren Moon, 1986			
00	Trainer Meen, ve. eeatte, 1777ee	3,485	Warren Moon, 1993	Longest	Pass Completion, Opponent (All	
Game, Op	pponent	3,403	Waltell Wooll, 1995	TDs)		
40	Colt McCoy, @ Cleveland, 10/2/11	Game		94	Jack Kemp (to Glenn Bass), Buffalo,	
39	Peyton Manning, @ Denver, 12/8/13	527	Warren Moon, @ Kansas City,	90	10/11/64 John McCormick (to Bob Scarpitto),	
37	Peyton Manning, @ Indianapolis,		12/16/90	90	@ Den 10/17/65	
26	11/3/02 Tim Couch, Cleveland, 9/22/02	492	Billy Volek, @ Oakland, 12/19/04		@ Bell 10/11/100	
36 36	Peyton Manning, Indianapolis,	464	George Blanda, @ Buffalo, 10/29/61	TC	OUCHDOWN PASSES	
30	10/11/09	457 432	Jacky Lee, @ Boston, 10/13/61 Warren Moon, vs. Dallas, 11/10/91	10	OCHDOWN PASSES	
36	Drew Brees, New Orleans, 12/11/11	452	Walter Moon, vs. Dallas, 11/10/91	Career		
35	Matt Schaub, Houston, 12/19/10	Game, Op	ponent	196	Warren Moon, 1984-93	
35	Kyle Orton, Denver, 10/3/10	425	Peyton Manning, @ Indianapolis,	165	George Blanda, 1960-66	
35	Trevor Siemian, Denver, 12/11/16		12/5/04	156	Steve McNair, 1995-2005	
34	Mickey Slaughter, Denver, 12/20/64	407	Tom Flores, @ Oakland, 12/22/63	96	Dan Pastorini, 1971-79	
34	Joe Flacco, Baltimore, 11/5/17	406	Tony Romo, @ Dallas, 10/10/10			
00111		397	Peyton Manning, @ Denver, 12/8/13	Season	O Di	
COMP	PLETION PERCENTAGE	393	Andrew Luck, @ Indianapolis, 9/28/14	36 33	George Blanda, 1961 Warren Moon, 1990	
Canar :: /**	linimum 4 500 attaunts	389	Drew Brees, @ New Orleans,	27	George Blanda, 1962	
	linimum 1,500 attempts) Steve McNair, 1995-2005 (2,305 of	000	11/8/15	26	Marcus Mariota, 2016	
59.5	3,871)	389	Jim McMahon, @ San Diego,	24	Steve McNair, 2003	
57.9	Warren Moon, 1984-93 (2,632 of		9/17/89	24	George Blanda, 1963	
57.0	4,546)	387	Boomer Esiason, @ Cincinnati,	24	George Blanda, 1960	
51.5	Dan Pastorini, 1971-79 (1,426 of		11/1/87			
	2,767)	386	Eli Manning, @ N.Y. Giants, 9/26/10	Game	Coorse Blands or N.V. Titore	
48.4	George Blanda, 1960-66 (1,347 of	Most Soas	sons, 3,000 or More Passing Yards	7*	George Blanda, vs. N.Y. Titans,	
	2,784)	6	Warren Moon, 1984-93	6	11/19/61 George Blanda, vs. N.Y. Titans,	
Saasan		5	Steve McNair, 1998, 2001-03, 2005		10/14/62	
Season 65.6	Cody Carlson, 1992 (149 of 227)	3	George Blanda, 1960-66	5	Steve McNair, vs. Jacksonville,	
65.6 64.7	Warren Moon, 1992 (224 of 346)		<u> </u>		12/26/99	
64.5	Ken Stabler, 1980 (293 of 454)	Most Gam	nes, 400 or More Passing Yards,	5	Warren Moon, at Cincinnati,	
63.2	Chris Chandler, 1995 (225 of 356)	Career			10/11/92	
62.6	Steve McNair, 2000 (248 of 396)	4	Warren Moon, 1984-93	5	Warren Moon, at Cleveland,	
62.5	Steve McNair, 2003 (250 of 400)	2	Billy Volek, 2000-06	_	11/18/90	
_		2	George Blanda, 1960-66	5	Warren Moon, vs. Cincinnati,	
Game (Mi	in. 20 attempts)	1	Ryan Fitzpatrick, 2013	* Tipd	10/14/90 for NEL record	

Game, Opponent

* Tied for NFL record

Tom Flores, @ Oakland, 12/22/63 6

6 Tom Brady, @ New England, 10/18/09

Jacky Lee, 1960-63; 1966-67

Steve McNair, 1995-2005

Most Games, 400 or More Passing Yards,

Billy Volek, 2004

1

Season

2

88.5

85.7

82.6

Chris Chandler, @ Cincinnati,

Steve McNair, vs. Indianapolis, 12/8/02 (19 of 23)

Ken Stabler, vs. Baltimore, 9/21/80

9/24/95 (23 of 26)

(18 of 21)

INDIVIDUAL RECORDS: PASSING

6 Ryan Fitzpatrick, @ Houston, 11/30/14 5 Joe Namath, @ N.Y. Jets, 9/18/66 Craig Morton, @ Dallas, 12/20/70 5 5 Jim Kelly, Buffalo, 9/24/89

5 Kerry Collins,@ Oakland, 12/19/04 5 Ben Roethlisberger, @ Pittsburgh, 10/9/11

5 Blake Bortles, Jacksonville, 12/6/15 4 14 times, last by Jared Goff, vs. L.A.

Rams, 12/24/17

Most Consecutive Games, Touchdown Pass

Steve McNair, 2001-2002 23 21 Warren Moon, 1990-91 17 Warren Moon, 1992-93 14 George Blanda, 1964-65

HAD INTERCEPTED

Career

George Blanda, 1960-66 189 Warren Moon, 1984-93 166 139 Dan Pastorini, 1971-79

Season

George Blanda, 1962 42 28 Ken Stabler, 1980

26 Warren Moon, 1986

Game

6

6 George Blanda, @ Buffalo, 9/9/62

6 George Blanda, vs. Denver, 11/14/65

Game, Opponent

Joe Namath, @ N.Y. Jets, 10/15/67 6 Bobby Hebert, Atlanta, 12/5/93 5 Rick Norton, @ Miami, 11/23/69 5 Keith Null, St. Louis, 12/13/09 4 8 times, last by Mark Sanchez, N.Y.

Jets, 12/17/12

Most Consecutive Passes Attempted, No INT's

> 161 Kerry Collins, 2008 154 Billy Joe Tolliver, 1994

Most Attempts, No Interceptions, Game

Warren Moon, vs. Dallas, 11/10/91 56

PASSER RATING

Career (minimum 1,500 attempts)

833 Steve McNair, 1995-05 80.4 Warren Moon, 1984-93

62.5 George Blanda, 1960-66 61.0 Dan Pastorini, 1971-79

Season (minimum 14 att. per team game)

100 4 Steve McNair, 2003 96.8 Warren Moon, 1990 95.6 Marcus Mariota, 2016 91.5 Marcus Mariota, 2015 91.3 George Blanda, 1961 90.2 Steve McNair, 2001

Game (minimum 20 attempts)

158.3 Chris Chandler, @ Cincinnati, 9/24/95

149.8 Marcus Mariota, vs. Green Bay, 11/13/16

Marcus Mariota, vs. Jacksonville, 148.1

146.8 Steve McNair, vs. Houston, 10/12/03

146.1 Warren Moon, @ Cleveland, 11/18/90

145.1 Warren Moon, vs. Buffalo, 11/26/90

143.1 Chris Chandler, vs. Denver, 11/26/95

INDIVIDUAL RECORDS: PASS RECEIVING

RECEPTIONS

Most Seasons Leading Team

7 Ken Burrough, 1971-81 5 Haywood Jeffires, 1987-95 5 Frank Wycheck, 1996-2000

Most Consecutive Seasons Leading Team

Ken Burrough, 1974-79 5

Frank Wycheck, 1996-2000 Delanie Walker, 2014-2017 4

4 Charlie Hennigan, 1961-64 4

Derrick Mason, 2001-04

3 Alvin Reed, 1968-70

Career

Ernest Givins, 1986-94 542 Haywood Jeffires, 1987-95 515 Frank Wycheck, 1995-2002 482

480 Drew Hill. 1985-91

453 Derrick Mason, 1997-2004 410 Charlie Hennigan, 1960-66

408 Ken Burrough, 1971-81

Season

101 Charlie Hennigan, 1964

Haywood Jeffires, 1991 100

96 Derrick Mason, 2004

95 Derrick Mason, 2003 94

Delanie Walker, 2015 94 Kendall Wright, 2013

90 Drew Hill, 1991

Haywood Jeffires, 1992 90

Game

13 Charlie Hennigan, @ Boston, 10/13/61

13 Haywood Jeffires, @ N.Y. Jets, 10/13/91

13 Drew Bennett, @ Oakland, 12/19/04

Sid Blanks, @ San Diego, 9/12/64 12

12 Charlie Hennigan, @ Buffalo, 11/1/64

12 Charlie Hennigan, vs. Boston, 11/29/64

12 Derrick Mason, vs. Baltimore, 11/12/01

12 Derrick Mason, @ NYG, 12/1/02

Derrick Mason, @ San Diego, 12 10/3/04

12 Drew Bennett, vs. KC, 12/13/04

12 Kendall Wright, vs. Arizona, 12/15/13

Game, Opponent

Cris Carter, @ Minnesota, 10/8/95 12

12 Brian Westbrook, @ Philadelphia, 11/19/06

12 Chad Johnson, @ Cincinnati,

12 Reggie Wayne, @ Indianapolis, 12/30/07

12 Jordy Nelson, @ Green Bay,

11/13/16 11 Don Maynard, N.Y. Titans, 10/9/60

11 Robert Scarpitto, Denver, 12/20/64

11 Carl Pickens, @ Cincinnati, 11/13/94

11 Marvin Harrison, @ Indianapolis, 11/3/02

11 Andre Johnson, @ Houston,

11 Brandon Lloyd, Denver, 10/3/10

11 Odell Beckham Jr., N.Y. Giants, 12/7/14

Emmanuel Sanders, Denver, 11 12/11/16

Most Consecutive Games, Pass Reception

Frank Wycheck, 1996-2002 99

82 Ernest Givins, 1988-93

82 Charlie Hennigan, 1960-66

76 Delanie Walker, 2013-17

76 Drew Hill, 1986-91

71 Nate Washington, 2009-13

63 Kendall Wright, 2012-16

Bob McLeod, 1961-66 58

55 Charley Frazier, 1962-68

53 Haywood Jeffires, 1990-93

52 Ken Burrough, 1973-77

Most Seasons, 50 or More Pass Receptions

Ernest Givins, 1986-93

Drew Hill, 1985-86, 1988-91 6

6 Haywood Jeffires, 1990-95

6 Frank Wycheck, 1996-2001 5 Delanie Walker, 2013-17

5 Derrick Mason, 2000-04

4 Charlie Hennigan, 1961-64 3

Curtis Duncan, 1990-92 3 Kendall Wright, 2012-14

YARDS

Career

Ernest Givins, 1986-94 7,935

7,477 Drew Hill, 1985-91

6.907 Ken Burrough, 1971-81

6.823 Charlie Hennigan, 1960-66 6,119 Haywood Jeffires, 1987-95

Season

1,746 Charlie Hennigan, 1961

INDIVIDUAL RECORDS: PASS RECEIVING

1,561	Charlie Hennigan, 1964	2	Tim Smith, 1983-84	4	Willie Davis, 1996
_				4	Kevin Dyson, 2001
Game	Charlie Hannings @ Booten		nes, 100 or More Yards Pass Re-	4	Justin McCareins, 2003
272	Charlie Hennigan, @ Boston, 10/13/61	ceiving, 0 26	Charlie Hennigan, 1960-66	4	Kenny Britt, 2010-11
245	Haywood Jeffires, @ Kansas	24	Drew Hill, 1985-91		OFIVING AVERAGE
0	City,12/16/90	18	Ernest Givins, 1986-94	K	ECEIVING AVERAGE
233	Drew Bennett, vs. Kansas City,		,	Caraar (m	ninimum 200 receptions)
	12/13/04		nes, 100 or More Yards Pass Re-	16.9	Ken Burrough, 1971-81
232	Charlie Hennigan, @ Buffa-	ceiving, S		16.6	Charlie Hennigan, 1960-66
005	lo,10/29/61	9	Charlie Hennigan, 1964	15.6	Drew Hill, 1985-91
225	Kenny Britt, vs. Philadelphia,			15.1	Tim Smith, 1980-86
210	10/24/10 Drew Hill, @ Indianapolis,12/22/85		TOUCHDOWNS	15.0	Nate Washington, 2009-14
210	Drew Hill, @ Hulanapolis, 12/22/65			14.8	Drew Bennett, 2001-06
Game, Op	pponent	Career		14.6	Ernest Givins, 1986-94
247	Art Powell, @ Oakland, 12/22/63	51	Charlie Hennigan, 1960-66	13.5	Derrick Mason, 1997-04
238	DeAndre Hopkins, @ Houston,	47	Ken Burrough, 1971-81	C /-	
	11/30/14	47 47	Drew Hill, 1985-91 Haywood Jeffires, 1987-95	,	minimum 32 receptions per 16
212	Don Maynard, @ N.Y. Jets, 10/20/69	46	Ernest Givins, 1986-94	games) 23.5	Chris Sanders, 1995
210	Bake Turner, N.Y. Jets, 11/10/63	70	Efficat Givilia, 1000-04	23.5	Bill Groman, 1961
		Season		22.0	Charlie Joiner, 1971
	Pass Reception (All TDs)	17	Bill Groman, 1961	21.3	Charlie Hennigan, 1961
98	Willard Dewveall, vs. San Diego, 11/25/62	12	Bill Groman, 1960	20.5	Bill Groman, 1960
95	Dick Compton, vs. Buffalo, 12/5/65	12	Charlie Hennigan, 1961	20.2	Drew Hill, 1987
92	Bill Groman, vs. Denver, 11/20/60	12	Charles Frazier, 1966	20.1	Ken Burrough, 1975
02	Biii Groman, vs. Benver, 17/20/00	_		19.8	Charley Frazier, 1966
Longest F	Pass Reception, Opponent (All	Game	47.11		
TDs)		3	17 times, last by Kenny Britt, vs. Philadelphia, 10/24/10	,	inimum 3 receptions) Bill Groman, vs. Den, 11/20/60 (3
94	Glenn Bass, Buffalo, 10/11/64		Filladelpfila, 10/24/10	60.7	rec.)
90	Bob Scarpitto, @ Denver 10/17/65	Game, O	ppopent	46.3	Willard Dewveall, at SD, 11/25/62 (3
86	Warrick Dunn, @ Atlanta, 11/23/03	4	Art Powell, @ Oakland,12/22/63	40.0	rec.)
W 0	4 000 M V-I- D	4	Bob Hayes, @ Dallas, 12/20/70	44.7	Bill Groman, vs. Den, 11/05/61 (3
	sons, 1,000 or More Yds. Pass	3	11 times, last by Antonio Brown, @		rec.)
Receiving 4	Derrick Mason, 2001-04		Pittsburgh, 11/16/17	42.0	Ernest Givins, at Cle, 11/22/87 (3
3	Charlie Hennigan, 1960-66				rec.)
3	Drew Hill, 1985-91		secutive Games Catching TD Pass	41.3	Drew Bennett, at Ind, 12/05/04 (3
-	,,	8	Bill Groman, 1961	40.7	rec.)
Most Con	s. Seasons, 1,000 or More Yds.	5	Chris Sanders, 1995	40.7	Derrick Mason, vs. Cle, 12/02/01 (3
Pass Rec		5 4	Kenny Britt, 2010 Bill Groman, 1960	40.0	rec.) Butch Woolfolk, vs. Mia, 09/08/85 (3
4	Derrick Mason, 2001-04	4	Charlie Hennigan, 1961	40.0	rec.)
2	Charlie Hennigan, 1963-64	4	Dave Casper, 1982		100.)
		INDIVII	DUAL RECORDS: PUNTING		
	PUNTS	10	10 times, last by Brett Kern, at	Longest	Punt, Opponent
	PUNIS	10	Miami, 10/8/17	78	Paul Maguire, @Buffalo, 9/21/69
Career			,	78	Mary Bateman,@Buffalo, 9/19/76
861	Craig Hentrich, 1998-09	Game, O	pponent	74	Chris Hanson, Jacksonville,
687	Brett Kern, 2009-17	11	Wayne Crow, @ Oakland, 9/11/60		11/20/05
522	Jim Norton, 1960-68	11	Bob Parsons, Chicago, 11/6/77		
431	Cliff Parsley, 1977-82	11	Mark Royals, Pittsburgh, 11/6/94	AVE	RAGE GROSS YARDS
316	Dan Pastorini, 1971-79	10	7 times, last by Donnie Jones,	/ \ \ -	
310	Greg Montgomery, 1988-93		Houston,12/2/12	Career (m	ninimum 250 attempts)
		Longest	Dunt	45.7 [`]	Brett Kern, 2009-17
Season		79	Brett Kern, vs. Indianapolis,	43.6	Greg Montgomery, 1988-93
96	Rich Camarillo, 1994	19	12/28/14	42.9	Craig Hentrich, 1998-2009
93	Cliff Parsley, 1979	79	Jim Norton, vs. Kansas City,	42.1	Jim Norton, 1960-68
91	Cliff Parsley, 1978		11/22/64	0	
Game		78	Craig Hentrich, @ Pittsburgh,	Season	Brott Korn 2017
11	Rich Camarillo, vs. Pittsburgh,		1/2/2000	49.7 47.6	Brett Kern, 2017 Brett Kern, 2012
	11/6/94	77	Greg Montgomery, @ San Diego,	47.6 47.4	Brett Kern, 2012
11	Rich Camarillo, @ Pittsburgh,		9/19/93	47.2	Craig Hentrich, 1998
	12/3/95			46.9	Greg Montgomery, 1992

INDIVIDUAL RECORDS: PUNTING

l		
	46.8	Brett Kern, 2014
	45.6	Greg Montgomery, 1993
	45.0	Greg Montgomery, 1990
•	Game (4 p	punts)
	59.2	Greg Montgomery vs. Buffalo, 12/27/92
	57.6	Greg Montgomery @ San Diego, 9/19/93
	57.5	Craig Hentrich vs. Jacksonville, 11/4/01
	56.8	Brett Kern vs. Seattle, 9/24/17
	56.5	Brett Kern vs. Cincinnati, 11/12/17
	55.3	Craig Hentrich vs. Pittsburgh,
		11/15/98
	54.9	Brett Kern @ Miami, 10/8/17
	54.7	Brett Kern vs. Indianapolis, 12/28/14
	54.4	Brett Kern @ New England, 12/20/15
	53.5	Brett Kern @ Seattle, 1/3/10
	55.5	Biett Rein & Ocatile, 175/10

Game, Opponent (4 punts)

Rohn Stark, @ Indianapolis, 9/13/92 58.3 55.4 Brad Maynard, vs. N.Y. Giants, 10/1/00 55.3 Dave Jennings, @ N.Y. Giants, 12/5/82 Paul Maguire, @ Buffalo, 9/21/69 55.1 55.0 Lee Johnson, vs. Cincinnati, 10/24/93 55.0 Chris Jones, vs. Dallas, 9/14/14

AVERAGE NET YARDS (SINCE 1976)

Career (minimum 250 attempts)

40.4	Brett Kern, 2009-17
37.2	Craig Hentrich, 1998-09
36.6	Greg Montgomery, 1988-93
32.3	Cliff Parsley, 1977-82

Se nes)

eason	(minimum 40 attempts per 16 gam
44.6	Brett Kern, 2017
40.8	Brett Kern, 2014
40.4	Brett Kern, 2012
40.3	Brett Kern, 2015
39.7	Brett Kern, 2013
39.4	Brett Kern, 2011
39.2	Craig Hentrich, 1998
39.1	Greg Montgomery, 1993
39.1	Brett Kern, 2010
38.6	Brett Kern, 2016
38.1	Craig Hentrich, 1999
38.0	Craig Hentrich, 2004
38.0	Reggie Roby, 1996
	minimum 4 muntal

Game (minimum 4 punts)

50.2	Brett Kern @ Miami, 10/8/17
49.8	Greg Montgomery vs. San Diego,
	9/19/93
49.4	Greg Montgomery vs. Buffalo,
	12/27/92
49.0	Brett Kern @ Jacksonville, 11/25/12
48.8	Brett Kern @ Baltimore, 11/9/14
48.7	Brett Kern vs. Houston, 10/26/14
48.6	Brett Kern @ San Diego, 9/16/12
	_

48.5	Craig Hentrich vs. Jacksonville
	11/4/01

48.2 Brett Kern vs. Seattle, 9/24/17

Brett Kern @ Miami, 11/11/12 48.0

47 2 Brett Kern @ New England, 12/20/15

47.0 Brett Kern @ Indianapolis, 1/3/16

Brett Kern vs. Baltimore, 11/5/17 46.8 46.7 Brett Kern @ Arizona, 12/10/17

46.6 Brett Kern @ Houston, 9/15/13

46.5 Brett Kern @ Seattle, 1/3/10

Game, Opponent (minimum 4 punts)

Rohn Stark, @ Indianapolis, 9/13/92 59 5 Pat McAfee, vs. Indianapolis, 50.0 9/27/15

49.8 Pat McAfee, @ Indianapolis, 12/9/12

49.5 Shane Lechler, vs. Oakland, 9/12/10

49.4 Matt Haack, @ Miami, 10/8/17

Josh Miller, vs. Pittsburgh, 11/21/99 49.3

49.0 Kevin Huber, @ Cincinnati, 9/21/14

48.0 Ben Graham, vs. Arizona, 11/29/09

48.0 Brian Hansen, vs. N.Y. Jets, 12/24/94

47.7 Kevin Huber, vs. Cincinnati, 11/12/17

<u>INDIVIDUAL RECORDS: PUNT RETURNS</u>

Most Seasons Leading Team

- Carl Roaches, 1980-84 5
- 5 Derrick Mason, 1998-2001, 2004
- 4 Billy Johnson, 1974-80
- 4 Bobby Jancik, 1962-67

Most Consecutive Seasons Leading Team

- Carl Roaches, 1980-84 5
- 4 Billy Johnson, 1974-80
- 4 Bobby Jancik, 1962-67
- 4 Derrick Mason, 1998-2001

PUNT RETURNS

Career

Derrick Mason, 1997-2004 182 155 Billy Johnson, 1974-80 151 Carl Roaches, 1980-84 104 Willie Drewrey, 1985-88, 1993 102 Marc Mariani, 2010-11, 2016

Season

38

51 Derrick Mason, 2000 47 Carl Roaches, 1980 Marc Mariani, 2011 46 Willie Drewrey, 1993 41 40 Billy Johnson, 1975 39 Carl Roaches, 1981

Billy Johnson, 1976

Game

- Pacman Jones, @ Miami, 12/24/05 8 7 Billy Johnson, vs. Tampa Bay,
- 9/12/76 7 Willie Drewrey, vs. Indianapolis, 11/23/86

Game, Opponent

- Mike Fuller, San Diego, 12/17/78 7 Ron Fellows, Dallas, 12/13/82
- 7 Eric Metcalf, Cleveland, 11/8/92
- 6 6 times, last by Travis Benjamin, @
 - Cleveland, 9/20/15

YARDS GAINED

Career

2,040 Billy Johnson, 1974-80 1,590 Derrick Mason, 1997-2004 Carl Roaches, 1980-84 1,095 Marc Mariani, 2010-11, 2016 1,054 771 Willie Drewrey, 1985-88, 1993

Season

662 Derrick Mason, 2000 612 Billy Johnson, 1975 539 Billy Johnson, 1977

Game

- 160 Darius Reynaud, vs. Jacksonville, 12/30/12
- 127 Billy Johnson, vs. Cincinnati, 10/5/75
- 117 Derrick Mason, vs. Cleveland, 11/19/2000
- Billy Johnson, @ San Francisco, 113 12/7/75
- 110 Billy Johnson, vs. Cleveland, 10/16/77
- 104 Billy Johnson, @ Cleveland, 9/22/74
- Carl Roaches, @ Cincinnati, 9/28/80 104 103 Billy Johnson, vs. N.Y. Jets, 9/18/77
- 103 Marc Mariani, @ Carolina, 11/13/11
- 101 Pacman Jones, vs. New England, 12/31/06

Game, Opponent

- 161 Pete Athas, New Orleans, 10/3/76
- 154 Travis Benjamin, @ Cleveland, 9/20/15
- 133 Bruce Taylor, San Francisco, 11/15/70
- 126 Billy Johnson, Boston, 11/5/67
- 105 Dennis Northcutt, Cleveland,
- R.W. McQuarters, Chicago, 11/14/04 102
- 100 Jon Staggers, Green Bay, 11/19/72

INDIVIDUAL RECORDS: PUNT RETURNS

Longest Punt Return (All TDs)

Pacman Jones, @ Philadelphia,

11/19/06

87 Billy Johnson, vs. Cleveland,

10/16/77

Marc Mariani, vs. Washington,

87

Billy Johnson, vs. Miami, 11/16/75 83

Longest Return, Opponent (All TDs)

Bill Baird, N.Y. Jets, 11/10/63

85 Jon Staggers, Green Bay, 11/19/72 83 Phillip Buchanan, @ Oakland,

9/29/02

82 Keith Moody, Buffalo, 10/15/78

82 Corey Sawyer, Cincinnati, 9/25/94

YARDAGE AVERAGE

Career

13.2 Billy Johnson, 1974-80

Season

Billy Johnson, 1977 15.4

TOUCHDOWNS

Career 5

Billy Johnson, 1974-80

4 Pacman Jones, 2005-06

Season

Billy Johnson, 1975 3 3 Pacman Jones, 2006

Game

2 Darius Reynaud, vs. Jacksonville (69 and 81 yards), 12/30/12 19 times, last by Tommie Campbell 1

(65 yds), vs. Detroit, 9/23/12

Game, Opponent

15 times, last by Jakeem Grant (74 yds), @ Miami, 10/9/16

INDIVIDUAL RECORDS: KICKOFF RETURNS

KICKOFF RETURNS

Most Seasons Leading Team

Billy Jancik, 1962-67 4

4 Billy Johnson, 1974-80

4 Carl Roaches, 1980-84

Most Consecutive Seasons Leading Team

Billy Johnson, 1974-77

Career

158 Bobby Jancik, 1962-67

Derrick Mason, 1997-2004 156 Carl Roaches, 1980-84 150

Billy Johnson, 1974-80 121

118 Marc Mariani, 2010-11, 2016

111 Mel Gray, 1995-97

Season

60 Marc Mariani, 2010

Darius Reynaud, 2012 53

53 Mel Gray, 1995

Mel Gray, 1996 50

50 Bobby Wade, 2006

45 Bobby Jancik, 1963

43 Pacman Jones, 2005

42 Mike Archie, 1998

42 Derrick Mason, 2000

Game

8 Bobby Jancik, vs. Boston, 12/8/63

8 Bobby Jancik, @ Oakland, 12/22/63 8

Jason McAddley, vs. Denver,

12/25/04

Game, Opponent

Brian Baschnagel, Chicago, 11/6/77 8

8 Antonio Chatman, @ Green Bay,

12/12/04

7 Bo Roberson, @ Oakland, 12/22/63

7 Glyn Milburn, Denver, 11/26/95

7 David Dunn, @ Cincinnati, 9/24/95

Aveion Cason, @ Detroit, 11/27/08 7

7 Deji Karim, @ Jacksonville, 10/18/10

YARDS GAINED

Career

Bobby Jancik, 1962-67 4,185

3,496 Derrick Mason, 1997-2004

3,276 Carl Roaches, 1980-84

2,902 Billy Johnson, 1974-80

2,838 Marc Mariani, 2010-11, 2016

Mel Gray, 1995-97 2,592

Season

1,530 Marc Mariani, 2010

1,317 Bobby Jancik, 1963

Darius Reynaud, 2012 1,240

1.224 Mel Gray, 1996

1,194 Bobby Wade, 2006

Mel Gray, 1995 1.183

1,132 Derrick Mason, 2000

1,127 Pacman Jones, 2005

Game

240 Bobby Jancik, @ Oakland, 12/22/63

221 Bobby Jancik, vs. Boston, 12/8/63

209 Leon Washington, @ Denver,

12/8/13

Game, Opponent

Brian Baschnagel, Chicago, 11/6/77 185

178 Glyn Milburn, Denver, 11/26/95

168 Deji Karim, @ Jacksonville,

10/18/10

LaRod Stephens-Howling, Arizona, 167 11/29/09

Longest Kickoff Return (All TDs)

105 Darius Reynaud, vs. Detroit, 9/23/12

104 Ken Hall, @ N.Y. Titans, 10/23/60

103 Bob Gresham, @ Cincinnati,

9/23/73

101 Derrick Mason, @ Cincinnati,

11/18/01

100 Marc Mariani (16 yards) & Tommie Campbell (84 yards), vs. Tampa

Bay, 11/27/11

98 Marc Mariani, vs. Denver, 10/3/10

Carl Roaches, vs. Pittsburgh, 97

9/18/83

Carl Roaches, vs. Cincinnati, 96

10/4/81

Longest Kickoff Return, Opponent (All TDs)

Josh Huff, @ Philadelphia, 11/23/14 107

101 Eric Metcalf, Cleveland, 12/9/90

100 Art Baker, @ Buffalo, 9/9/62 Goldie Sellers, @ Denver, 10/2/66 100

99 Tremain Mack, @ Cincinnati,

11/14/99

LaRod Stephens-Howling, Arizona, 99

11/29/09

98 Alvis Whitted, Jacksonville, 12/26/99

97 Marc Logan, Miami, 10/1/89

AVERAGE YARDAGE

Career (75 returns)

26.5 Bobby Jancik, 1962-67

24 1 Marc Mariani, 2010-11, 2016

24.0 Billy Johnson, 1974-80

23.4 Mel Gray, 1995-97

22.4 Derrick Mason, 1997-2004

21.8 Carl Roaches, 1980-84

Season

31.3 Ken Hall, 1960

30.3 Bobby Jancik, 1962

TOUCHDOWNS

Career

2 Billy Johnson, 1974-80

2 Carl Roaches, 1980-84

INDIVIDUAL RECORDS: KICKOFF RETURNS

Season 1

16 times, last by Darius Reynaud,

Game

16 times, last by Darius Reynaud, vs. Detroit, 9/23/12

Game, Opponent

1

12 times, last by Josh Huff, @ Philadelphia, 11/23/14

INDIVIDUAL RECORDS: COMBINED YARDS

Combined Yards = Rushing + Receiving + Interception Returns + Kickoff Returns + Punt Returns + Fumble Returns

Career

12,153 Eddie George, 1996-03 (10,009 rushing, 2,144 receiving)

11,202 Derrick Mason, 1997-2004 (6,114 rec., 3,496 KO returns, 1,590 PR, 2 rushing)

9,985 Chris Johnson, 2008-2013 (7,966 rushing, 2,003 receiving, 17 KO returns)

9,292 Earl Campbell, 1978-84 (8,574 rushing, 718 receiving)

8,704 Ernest Givins, 1986-94 (7,935 receiving, 397 PR, 345 rushing, 27 KO returns) 7,500 Drew Hill, 1985-91 (1 rushing, 7,477 receiving, 22 KO returns)

7,421 Ken Burrough, 1971-81 (6,907 receiving, 455 KO returns, 59 rushing)

Season

2,690 Derrick Mason, 2000 (1 rushing, 895 receiving, 1,132 kickoff returns, 662 punt returns)

2,509 Chris Johnson, 2009 (2,006 rushing, 503 receiving)

2,043 Billy Cannon, 1961, (948 rushing, 586 receiving, 70 punt returns, 439 kickoff returns)

2,004 Derrick Mason, 2001, (1,128 receiving, 748 kick returns, 128 punt returns)

1,981 Earl Campbell, 1980, (1,934 rushing, 47 rec.)

1,962 Eddie George, 2000 (1,509 rushing, 453 rec.)

Game

373 Billy Cannon, @ N.Y. Titans, 12/10/61

INDIVIDUAL RECORDS: YARDS FROM SCRIMMAGE

Scrimmage Yards = Rushing + Receiving

Career

12,153 Eddie George, 1996-2003 (10,009 rushing, 2,144 receiving)
9,968 Chris Johnson, 2008-2013 (7,966 rushing, 2,003 receiving)
9,292 Earl Campbell, 1978-1984 (8,574 rushing, 718 receiving)

rushing, 718 receiving) 8,280 Ernest Givins, 1986-1994 (345 rushing, 7,935 receiving)

7,478 Drew Hill, 1985-1991 (1 rushing, 7,477 receiving)

Season

*2,509 Chris Johnson, 2009 (2,006 rushing, 503 receiving)
1,981 Earl Campbell, 1980 (1,934 rushing,

1,981 Earl Campbell, 1980 (1,934 rushing 47 receiving)

1,962 Eddie George, 2000 (1,509 rushing, 453 receiving)

* Denotes NFL Record

Game

330 Billy Cannon, @ N.Y. Titans,

12/10/61

284 Chris Johnson, vs. Houston, 9/20/09

249 Eddie George, vs. Oakland, 12/9/99

INDIVIDUAL RECORDS: INTERCEPTIONS

Most Seasons Leading Team

5 Darryll Lewis, 1991-98
 4 Samari Rolle, 1998-04
 4 Michael Griffin, 2008, 2010-12

3 Jason McCourty. 2011-12. 2014

3 Jason McCourty, 2011-12, 3 3 Jim Norton, 1960-68

Most Consecutive Seasons Leading Team

5 Darryll Lewis, 1994-98

Career

45 Jim Norton, 1960-68
31 Cris Dishman, 1988-96
30 Freddy Glick, 1961-66
27 Tony Banfield, 1960-65

27 W.K. Hicks, 1964-69

27 Darryll Lewis, 1991-98
 26 Mike Reinfeldt, 1976-83

25 Ken Houston, 1967-72

25 Michael Griffin. 2007-15

24 Zeke Moore, 1967-77

23 Willie Alexander, 1971-79

23 Samari Rolle, 1998-2004

Season

12 Freddy Glick, 196312 Mike Reinfeldt, 1979

10 Miller Farr. 1967

Game

Nine players, last by **Kevin Byard**, @ Cleveland, 10/22/17

Game, Opponent

4 Bobby Hunt, @ Kansas City, 10/4/64

3 8 times, last by Glover Quin, @ Houston, 11/28/10

Consecutive Games Intercepted By

5 Pete Jaquess, 1964

4 Freddy Glick, 19634 Jim Norton, 1967

4 Jim Norton, 19674 Miller Farr, 1967

4 Cris Dishman, 1991, 1993

INDIVIDUAL RECORDS: INTERCEPTIONS

4 Bo Orlando, 1991 4 Michael Griffin, 2010

YARDS GAINED

Career

650 Ken Houston, 1967-72
592 Jim Norton, 1960-68
540 Darryll Lewis, 1991-98
457 W.K. Hicks, 1964-69

Season

264 Miller Farr, 1967
 220 Ken Houston, 1971
 205 Mike Reinfeldt, 1979

Game

Miller Farr, @ N.Y. Jets, 10/15/67
Michael Griffin, vs. Pittsburgh, 12/21/08
Zach Brown, vs. Jacksonville, 12/30/12

Game, Opponent

177 Charlie McNeil, @ San Diego, 9/24/61

Bobby Hunt, @ Kansas City, 10/4/64Rod Woodson, @ Oakland, 9/29/02

Longest Interception Returns (All TDs)

99 Cortland Finnegan, vs. Houston, 9/21/08

98 Pete Jaquess, @ Oakland, 9/19/64

98 Darryll Lewis, @ Chicago, 10/22/9597 Jordan Babineaux, @ Cleveland,

95 Willie Alexander, @ Green Bay, 9/25/77

Longest Interception Returns, Opponent (All TDs)

98 Bob Suci, @ Boston, 11/1/63 95 Marlon McCree, @ Houston, 12/21/03

91 Booker Edgerson, @ Buffalo, 11/1/64

86 Glen Edwards, Pittsburgh, 9/30/73

Adam Archuleta, @ St. Louis, 9/25/05

82 Rod Woodson, @ Oakland, 9/29/02

TOUCHDOWNS

Career

9 Ken Houston, 1967-72
5 Miller Farr, 1967-69
5 Darryll Lewis, 1991-98

Season

4 Ken Houston, 1971

Game

Zach Brown, vs. Jacksonville, 12/30/12

Miller Farr, vs. Buffalo, 12/7/68Ken Houston, vs. San Diego,

12/19/71

Game, Opponent

2 Lemar Parrish, Cincinnati, 12/17/72

1 many times, last by John Simon, vs.

Indianapolis, 10/16/17

INDIVIDUAL RECORDS: SACKS

Career

105 Elvin Bethea, 1968-83
74.5 Ray Childress, 1985-95
66 Jesse Baker, 1979-87

Season

17 Elvin Bethea, 1973 15.5 Jesse Baker, 1979 15 William Fuller, 1991 14.5 Jevon Kearse, 1999

Game

4 Ed Hussmann, vs. Dallas, 11/4/62 4 Ed Hussmann, vs. N.Y. Jets,

11/14/62

4 Elvin Bethea, @ San Diego, 10/17/76

4 Jesse Baker, vs. Kansas City, 9/16/79

William Fuller, vs. Pittsburgh, 11/28/93

3.5 Jason Jones, vs. Pittsburgh, 12/21/08

3 34 times, last by Kyle Vanden Bosch, vs. NY Jets, 12/23/07

Consecutive Games, One or More Sacks

8 Curley Culp, 1974-75

8 Jevon Kearse, 1999

7 Sean Jones, 1990

6 Jesse Baker, 1979

Jesse Baker, 1981-82

6 Jevon Kearse, 2003

6

5 Brian Orakpo, 2016

5 William Fuller, 1991

Most Games with Two or More Sacks, Career

26 Elvin Bethea, 1968-83

13 Jesse Baker, 1979-8713 Ray Childress, 1985-95

12 Sean Jones, 1988-93

10 Jevon Kearse, 1999-2003

INDIVIDUAL RECORDS: FUMBLE RETURNS

Opponents' Fumble Returned for TD's, Career

- 4 Keith Bulluck, 2000-09
- 3 Doug Cline, 1960-66
- 3 Marcus Robertson, 1991-2000
- Johnny Peacock, 1969-70
- 2 Robert Lyles, 1984-902 Ray Childress, 1985-9
- 2 Ray Childress, 1985-952 Cris Dishman, 1988-96
- 2 Antwan Odom, 2004-07
- 2 Jason McCourty, 2009-16
- Wesley Woodyard, 2014-17
 Opponents' Fumble Returned for TD's, Season
 - 2 Doug Cline, 1961
 - 2 Marcus Robertson, 1997

2 Antwan Odom, 2005

Opponents' Fumble Returned for TD's, Game

56 times, last by **Wesley Woodyard** vs. L.A. Rams, 12/24/17

Longest Fumble Return (All TDs)

96 C.L. Whittington, @ New Orleans, 10/3/76

93 Robert Lyles, @ Cincinnati, 10/19/86

92 Cortland Finnegan, vs. Jacksonville, 12/17/06

INDIVIDUAL RECORDS: BLOCKED KICKS

Blocked Punts Returned for Touchdowns, Career

2 Cris Dishman, 1988-96

Blocked Punts Returned for Touchdowns,

13 times, last by Jason McCourty, 1 vs. Indianapolis, 10/30/11

Blocked Field Goals Returned for Touchdowns, Game

Mark Johnston, 62 yards (11/26/61 1 vs. Denver)

- 1 Tony Banfield, 50 yards (12/9/62 vs. Oak)
- 1 Ken Houston, 71 yards (10/15/67 @ N.Y. Jets)
- 1 Donald Mitchell, 69 yards (10/21/01 @ Detroit)

Blocked Field Goal. Last Time

Brian Orakpo at New Orleans, 11/8/15

Blocked Punt, Last time

Tim Shaw vs. Pittsburgh, 10/11/12

TEAM RECORDS: GAMES WON & LOST

GAMES WON

Most Consecutive Games Won

(Dec. 16, 2007-Nov. 16, 2008) 13 11 (Oct. 17, 1993-Jan. 2, 1994)

Most Consecutive Games Without Defeat

(Dec. 16, 2007-Nov. 16, 2008) 13 11 (Oct. 13, 1961-Sept. 9, 1962) (Oct. 17, 1993-Jan. 2, 1994) 11

Most Games Won, Season

(1999, 2000, 2008) 13 12 (1993, 2003)

11 (1962, 1979, 1980, 1991, 2002)

Most Consecutive Games Won, Season

(Oct. 17, 1993-Jan. 2, 1994)

Most Consecutive Games Won, Start of Season

10 (Sept. 7-Nov. 16, 2008) 3 (Sept. 12-Sept. 26, 1999) 3 (Sept. 1-Sept. 16, 1991)

Most Consecutive Games Won, End of Season

(Oct. 17, 1993-Jan. 2, 1994) 11

Most Consecutive Games Without Defeat, Season

(Oct. 17, 1993-Jan. 2, 1994) 11

Most Consecutive Games w/out Defeat, Start of Season

10 (Sept. 7-Nov. 16, 2008) 3 (Sept. 12-Sept. 26, 1999) 3 (Sept. 1-Sept. 16, 1991)

Most Consecutive Games w/out Defeat, End of Season

11 (Oct. 17, 1993-Jan. 2, 1994)

Most Home Games Won, Season

8 (1999)

7 (1988, 1991, 1993, 2000, 2003, 2008)

Most Consecutive Home Games Won

12 (Sept. 12, 1999-Nov. 5, 2000) 10 (Oct. 6, 2002-Nov. 16, 2003) 9 (Dec. 6, 1987-Nov. 20, 1988) 9 (Nov. 26, 1990-Nov. 17, 1991)

Most Consecutive Home Games Without Defeat

12 (Sept. 12, 1999-Nov. 5, 2000) 10 (Oct. 6, 2002-Nov. 16, 2003) q (Dec. 6, 1987-Nov. 20, 1988) (Nov. 26, 1990-Nov. 17, 1991)

Most Road Games Won, Season

(1996, 2000, 2008)

Most Consecutive Road Games Won

(Dec. 16, 2007-Nov. 27, 2008) 5 (Oct. 29, 1961-Sept. 9, 1962) 5 (Oct. 17-Dec. 25, 1993) 5 (Nov. 19, 2006-Sept. 24, 2007)

Most Consecutive Road Games Without Defeat

(Dec. 16, 2007-Nov. 27, 2008) 8 6 (Oct. 13, 1961-Sept. 9, 1962)

Most Shutout Games Won or Tied, Season

(1966, 1977, 1993)

Overtime Wins, Regular Season

(@ Cincinnati, 9/23/79) 30-27 (vs. N.Y. Jets, 10/28/79) 27-24 23-20 (vs. Pittsburgh, 12/2/84) 17-14 (@ Indianapolis, 9/4/88) (vs. Dallas, 11/10/91) 26-23 23-20 (vs. Kansas City, 9/20/92) (@ Cincinnati, 10/6/96) 30-27 (vs. Oakland, 8/31/97) 24-21 17-14 (vs. Kansas City, 9/10/00) (vs. Tampa Bay, 10/14/01) 31-28 (@ N.Y. Giants, 12/1/02) 32-29

(@ Houston, 12/10/06) 26-20 19-16 (vs. Green Bay, 11/2/08) 27-24 (vs. Miami, 12/20/09)

44-41 (vs. Detroit, 9/23/12) 34-28 (@ New Orleans, 11/8/15) 12-9 (@ Cleveland, 10/22/17)

GAMES LOST

Most Consecutive Games Lost

(Oct. 9, 1972-Oct. 28, 1973) 18

Most Consecutive Games Without a Victory

(Oct. 9, 1972-Oct. 28, 1973)

Most Games Lost, Season

(1983, 1994, 2014)

Most Consecutive Games Lost, Season

(Oct. 9-Dec. 17, 1972)

Most Consecutive Games Lost, Start of Season

10 (Sept. 4-Nov. 6, 1983)

Most Consecutive Games Lost, End of Season

(Oct. 9-Dec. 17, 1972)

Most Consecutive Games Without Victory, Season

11 (Oct. 9-Dec. 17, 1972)

Most Consecutive Games Without Victory, Start of Season

(Sept. 4-Nov. 6, 1983)

Most Consecutive Games Without Victory, End of Season

11 (Oct. 9-Dec. 17, 1972)

Most Consecutive Home Games Lost

(Oct. 9, 1972-Dec. 16, 1973)

Most Consecutive Home Games Without Victory

13 (Oct. 9, 1972-Dec. 16, 1973)

Most Consecutive Road Games Lost

(Sept. 27, 1981-Nov. 4, 1984)

TEAM RECORDS: GAMES WON & LOST

Most Consecutive Road Games Without Victory

23 (Sept. 27, 1981-Nov. 4, 1984)

Most Shutout Games Lost or Tied, Season

(1972, 1985)

TIE GAMES

Ties

31-31 (@ Boston, 10/13/61)

28-28 (@ N.Y. Jets, 10/15/67)

31-31 (vs. Cincinnati, 11/9/69)

(@ Denver, 11/16/69) 20-20

31-31 (@ San Diego, 10/25/70)

(vs. New Orleans, 10/3/71) 13-13

Most Tie Games, Season

2 (1969)

TEAM RECORDS: SCORING

Most Points, Season

513 (1961)435 (2003)(1988)424

Fewest Points, Season

136 (1982, nine games) 199 (1967)

Most Points, Game

(vs. Cleveland, 12/9/90) 58 56 (vs. N.Y. Titans, 10/14/62) 55 (vs. Oakland, 9/9/61) 55 (at Denver, 11/5/61 49 (vs. San Diego, 12/19/71) 49 (at Oakland, 12/22/63) 49 (vs. N.Y. Titans, 11/19/61) (vs. Cincinnati, 10/14/90) 48 48 (at N.Y. Titans, 12/10/61) (at Green Bay, 10/11/04) 48

Most Points, Both Teams, Game

(Oakland 52, Oilers 49, @ Oakland, 101 88 (Buffalo 47, Oilers 41, @ Houston, 9/24/89)

Fewest Points, Game

(19 times, last @ Houston, 11/28/10)

Fewest Points, Both Teams, Game

(Oilers 6, Pittsburgh 0, @ Houston, 12/4/80)

Most Points, Shutout Victory, Game

(Oilers vs. Oakland, 9/9/61)

Fewest Points, Shutout Victory, Game

(Oilers vs. Pittsburgh, 12/4/80)

Largest Margin of Victory, Game

(Oilers 55, Oakland 0, @ Houston, 9/9/61)

Largest Margin of Defeat, Game

59 (Titans 0 at New England 59, 10/18/09)

54 (Oilers 7 at Cincinnati 61, 12/17/89)

Smallest Margin of Victory, Game

(11 times, last Titans 16, Lions 15, @ Det., 9/18/16)

Smallest Margin of Defeat, Game

(20 times, last Bills 14 @ Titans 13, 10/11/15)

Most Points Overcome to Win Game

(Oilers @ New England, 11/12/78)

Most Points, One Half

1

(vs. Cleveland, 12/9/90)

Most Points, First Quarter

(@ Indianapolis, 12/5/04) 24 21 (vs. Green Bay, 11/13/16) (@ Tampa Bay, 9/13/15) 21 21 (vs. Houston, 12/19/10) 21 (@ Detroit, 11/27/08) 21 (vs. St. Louis, 10/31/99)

Most Points, Second Quarter

(vs. Cleveland, 12/9/90) 31

Most Points, Third Quarter

(twice, last vs. San Diego, 12/19/71)

Most Points, Fourth Quarter

27 (vs. Philadelphia, 10/24/10) 24 (vs. Denver, 11/26/61) 24 (vs. N.Y. Giants, 11/26/06) (vs. Buffalo, 11/15/09) 24

Most Consecutive Games Scoring

(Nov. 14, 1999 - Dec. 21, 2008) 160 155 (Dec. 3, 1989 - Oct. 31, 1999) 121 (1977-85)

TOUCHDOWNS

Most Touchdowns, Season

66 (1961)

Fewest Touchdowns, Season

18 (1967)

Most Touchdowns, Game

(Oilers vs. N.Y. Titans, 10/14/62; Oilers vs. Clev., 12/9/90)

Most Touchdowns, Both Teams, Game

14 (Oilers 7, Oakland 7, @ Oakland, 12/22/63)

POINTS AFTER TOUCHDOWN

Most PATs, Season

65 (1961)

Most PATs. Game

(Oilers vs. N.Y. Titans, 10/14/62) 8 (four times, last vs. Cleveland, 12/9/90)

Most PATs, Both Teams, Game

(Oilers 7, Oakland 7, @ Oakland, 12/22/63)

TWO-POINT CONVERSIONS

Most Two-Point Conversions, Season

(1994)

Most Two-Point Conversions, Opponent, Season

(1999)4 4 (1998)

Most Two-Point Conversions. Game

(vs. N.Y. Jets, 9/10/06) (27 times, last at N.Y. Jets, 12/13/15)

Most Two-Point Conversions, Opponent, Game

3 (@ Pittsburgh, 11/1/98)

Most Two-Point Conversion Attempts, Season

(1994)

Most Two-Point Conversion Attempts, Opp., Season

6 (1999)

TEAM RECORDS: SCORING

FIELD GOALS

Most Field Goals Attempted, Season

42 (2017)40 (1969)39 (2007)38 (1996)37 (1989)

Most Field Goals Attempted, Game

(at Houston, 10/21/07) 8

6 (four times, last vs. Atlanta, 12/5/93)

Most Field Goals Attempted, Both Teams, Game

10 (Buffalo 7, @ Oilers 3, 12/5/65) 9 (Tennessee 6, @ New England 3, 10/5/03)

9 (Washington 6, @ Tennessee 3, 11/21/10)

9 (Detroit 4, @ Tennessee 5, 9/23/12) 9 (Tennessee 3, @ Oakland 6, 11/24/13)

9 (Tennessee 3, @ San Francisco 6, 12/17/17)

Most Field Goals, Season

36 (1998)35 (2017)35 (2007)32 (1996)29 (1993, 2008, 2011)

Fewest Field Goals, Season

8 (1968)

Most Field Goals, Game

(@ Houston, 10/21/07)

5 (vs. Miami, 9/28/69; @Philadelphia,

Most Field Goals, Both Teams, Game

(Tennessee 3, @ San Francisco 6, 12/17/17)

8 (Tennessee 3, @ Buffalo 5,

12/24/06) 8 (Tennessee 8, @ Houston 0, 10/21/07)

8 (Indianapolis 3, @ Tennessee 5, 10/16/17

7 (17 times, last Tennessee 4, @ Cleveland 3, 10/22/17)

TEAM RECORDS: FIRST DOWNS

Most First Downs, Season

(1990)376

Fewest First Downs, Season

138 (1982, nine games)

199 (1976)

Most First Downs, Game

(vs. Cleveland, 12/9/90)

Fewest First Downs, Game

(at Cleveland, 10/21/73) 4 5 (vs. Jacksonville, 12/17/06)

Most First Downs. Both Teams. Game

(Tennessee 21, Detroit 36, @ Ten-57 nessee, 9/23/12, OT)

56 (Tennessee 32, Arizona 24, @ Tennessee, 12/15/13, OT)

56 (Houston 33, Buffalo 23, @ Houston, 9/24/89, OT)

55 (Tennessee 24, San Diego 31, @ San Diego, 11/6/16)

(Tennessee 31, NYG 24, @ New 55 York, 12/1/02, OT)

Most First Downs Rushing, Season

(1980)155

Fewest First Downs Rushing, Season

52 (1982, nine games)

62 (1971)

Most First Downs Rushing, Game

(twice, last @ Green Bay, 12/14/80)

Fewest First Downs Rushing, Game

(five times, last @ N.Y. Jets, 12/13/15)

Most First Downs Passing, Season

(1990)

Fewest First Downs Passing, Season

81 (1982, nine games)

86 (1967)

Most First Downs Passing, Game

(@ Oakland, 12/19/04)

Fewest First Downs Passing, Game

(twice, last @ Buffalo, 11/10/85)

Most First Downs By Penalty, Season

37 (2015)36 (2017)

36 (2013)

32 (2016)

30 (1989)

Fewest First Downs By Penalty, Season

(1982, nine games) 5

10 (1967)

Most First Downs By Penalty, Game

(@ Atlanta, 9/9/90)

TEAM RECORDS: NET YARDS GAINED

Most Yards Gained, Season

6,288 (1961)

6,222 (1990)

Fewest Yards Gained, Season

(1982, nine games) 2,373

3,191 (1972)

Most Yards Gained, Game

(vs. Dallas, 11/10/91, overtime) 583

Fewest Yards Gained, Game

81 (vs. Dallas, 11/24/74)

TEAM RECORDS: RUSHING

Most Rushing Attempts, Season

616 (1979)605 (1978)

Fewest Rushing Attempts, Season

225 (1982, nine games)

324 (1965)

Most Rushing Attempts, Game

(vs. San Diego, 9/28/75) 56 55 (vs. Oakland, 9/9/61)

Fewest Rushing Attempts, Game

7 (vs. N.Y. Giants, 12/8/85) q (vs. Cincinnati, 10/24/76) (@ San Diego, 9/16/12) 10

Most Yards Gained Rushing, Season

2,635 (1980)2,592 (2009)2,571 (1979)

Fewest Yards Gained Rushing, Season

(1982, nine games)

(1971)1,106

Most Yards Gained Rushing, Game

332 (@ Kansas City, 10/19/08) 305 (vs. Jacksonville, 11/1/09) (vs. Kansas City, 11/27/77) 296 292 (@ Detroit, 11/27/08)

Fewest Yards Gained Rushing, Game

(twice, last vs. San Diego, 12/12/65)

Highest Average Gain Rushing, Season

5.2 (2009)4.7 (2006)

4.6 (three times, last in 2016)

Most Touchdowns Rushing, Season

26 (1988) Fewest Touchdowns Rushing, Season

(1982, nine games)

6 (2014)6 (1976)

5

Most Touchdowns Rushing, Game

(vs. L.A. Chargers, 9/18/60)

Fewest Touchdowns Rushing, Game

(many times, last vs. Jacksonville, 12/31/17)

TEAM RECORDS: PASSING

Most Passes Attempted, Season

667 (1991)

Fewest Passes Attempted, Season

(1982, nine games) 287 333 (1967)

Most Passes Attempted, Game

(@ Buffalo, 11/1/64 - 37 complet-

61 (vs. Oakland, 11/7/65 - 27 completed)

(@ Oakland, 12/19/04 - 40 com-61 pleted)

Fewest Passes Attempted, Game

(vs. Cincinnati, 10/4/81)

Most Passes Attempted, Both Teams

(Titans 61, Oakland 37, @ Oakland, 12/19/04)

97 (Oilers 44, Denver 53, @ Houston,

97 (Titans 42, Detroit 55, @ Tennessee, 9/23/12)

Most Passes Completed, Season

411 (1991)

Fewest Passes Completed, Season

144 (1967)

Most Passes Completed, Game

(vs. Dallas, 11/10/91 — overtime) 41

Fewest Passes Completed, Game

(vs. Cincinnati, 10/4/81)

Most Yards Gained Passing, Season

4,805 (1990)

Fewest Yards Gained Passing, Season

1,381 (1967)

Most Yards Gained Passing, Game

(@ Kansas City, 12/16/90) 527

Fewest Yards Gained Passing, Game

-7 (@ New England, 10/18/09)

Most Times Sacked, Season

65 (1994)58 (1985)

Fewest Times Sacked, Season

11 (1962)(2008)12

Most Times Sacked, Game

(vs. Dallas, 9/29/85) 12

Most Times Sacked, Both Teams, Game

(Oilers 12, Dallas 2, @ Houston, 9/29/85)

Most Touchdowns Passing, Season

48 (1961)

Fewest Touchdowns Passing, Season

(2007)

Most Touchdowns Passing, Game

(twice, last vs. N.Y. Titans, 10/14/62)

Most Touchdowns Passing, Both Teams,

11 (Oilers 5, Oakland 6, @ Oakland,

12/22/63)

Most Passes Had Intercepted, Season 48

(1962)*

Fewest Passes Had Intercepted, Season

(2003, 2008)10 (1998)

Most Passes Had Intercepted, Game

(six times, last @ Cleveland, 11/30/86)

* Denotes League Record

TEAM RECORDS: PUNTING

Most Punts, Season Highest Average Distance, Punting, Season 40.3 (2015)96 (1994)49.7 (2017)39.4 (2012)93 (1979)47 4 394 (2015)(2011)47.2 (1998)39.2 (1998)Fewest Punts, Season 46.8 (2014)39.2 (2013)45.3 34 (1990)(1993)(1992)45.2 Most Punts, Game Highest Average Distance, Punting, Game (three times, last @ Pittsburgh, 11 12/3/95) (vs. Buffalo, 12/27/92) Fewest Punts, Game Highest Net Average, Punting, Season 0 (five times, last vs. Cincinnati, 44.6 (2017)10/27/91) 40.8 (2014)

TEAM RECORDS: PUNT RETURNS & KICKOFF RETURNS

PUNT RETURNS

Most Punt Returns, Season

53 (2000) 52 (1968)

Fewest Punt Returns, Season

15 (1960)

Most Punt Returns, Game

10 (vs. Tampa Bay, 9/12/76)

Most Yards, Punt Returns, Season

671 (2000) 620 (1975)

Fewest Yards, Punt Returns, Season

104 (1982, 9 games) 118 (1961)

Highest Average, Punt Returns, Season

15.3 (2012) 15.0 (1977) Most Touchdowns, Punt Returns, Season

3 (1975, 2006 and 2012)

Most Touchdowns, Punt Returns, Game

(vs. Jacksonville, 12/30/12)(19 times, last vs. Detroit, 9/23/12)

KICKOFF RETURNS

Most Kickoff Returns, Season

83 (1983)

Fewest Kickoff Returns, Season

28 (2017) 31 (1993) 32 (2011) 33 (2016) 33 (2015) 43 (1961)

Most Kickoff Returns, Game

10 (twice, last at Cincinnati, 12/17/89)

Most Yards, Kickoff Returns, Season

1,835 (2006) 1,721 (1981)

Fewest Yards, Kickoff Returns, Season

589 (1993) 618 (2017) 629 (2016) 680 (2015) 832 (2011) 835 (1991)

Highest Average, Kickoff Returns, Season

26.1 (2000) 26.0 (2011) 25.9 (1962)

Most Touchdowns, Kickoff Returns, Season

2 (three times, last in 1983)

Most Touchdowns, Kickoff Returns, Game

1 (16 times, last vs. Detroit, 9/23/12)

TEAM RECORDS: FUMBLES

Most Fumbles, Season

42 (1994) 41 (1985)

Fewest Fumbles, Season

10 (2017) 14 (1982, nine games)

17 (1962, 1999, 2011 and 2016)

Most Fumbles, Game

8 (@ Pittsburgh, 12/9/73)

Most Fumbles Lost, Season

25 (1994)

Fewest Fumbles Lost, Season

7 (1967, 2006 and 2016) 8 (2008, 2011 and 2017)

Most Fumbles Lost, Game

5 (twice, last vs. Philadelphia, 12/2/91)

Most Opponents' Fumbles Recovered, Season

28 (1977)

Most Opponents' Fumbles Recovered, Game

(@ Kansas City, 10/12/69)

Fewest Opponents' Fumbles Recovered, Season

4 (2014) 5 (2012) 6 (2016) 7 (2009)

8 (four times, last in 2015)

TEAM RECORDS: PENALTIES

Fewest Penalties, Season (any)

(1982, nine games)

58 (1963)

Fewest Penalties, 16-Game Season

(1983)

Most Penalties, Season

148 (1989)

Fewest Penalties, Game

(vs. Jacksonville, 12/24/11)

0 (@ Cincinnati, 10/29/72) 0 (@ Buffalo, 11/1/64)

0 (vs. Kansas City, 10/27/63)

n (vs. Oakland, 12/9/62)

Most Penalties, Game

18 (@ Jacksonville, 1/1/06)

Fewest Yards Penalized, Season (any)

424 (1982, nine games)

Fewest Yards Penalized, 16-Game Season

Most Yards Penalized, Season

1,150 (twice, last in 1988)

Most Yards Penalized, Game

(vs. Baltimore, 10/10/99) 212

TEAM RECORDS: DEFENSE

SCORING

Fewest Points Allowed, Season

191 (2000)199 (1967)226 (1975)

Most Points Allowed, Season

471 (2012)460 (1983)447 (1973)

Fewest Points Allowed, Game

(15 times, last vs. Dallas, 12/25/00)

Most Points Allowed, Game

(twice, last @ Cincinnati, 12/17/89)

Fewest Touchdowns Allowed, Season

18 (1967)

Most Touchdowns Allowed, Season

55 (2012)53 (1983)

FIRST DOWNS

Fewest First Downs Allowed, Season

(1969)183

Most First Downs Allowed, Season

358 (2012)357 (2014)356 (1985)356 (2010)

Most First Downs Allowed, Game (since

1991) 39

(@ Denver. 12/8/13)

36 (vs. Detroit, 9/23/12) 34 (@ Cincinnati, 12/4/97)

(@ Houston, 10/1/17)

Fewest First Downs Allowed, Rushing, Season

62 (2000)

Most First Downs Allowed, Rushing, Season

147 (1972)

Fewest First Downs Allowed, Passing, Season

(1976)

Most First Downs Allowed, Passing, Season

231 (2017)227 (2016)214 (2010)211 (2014)210 (2012)210 (2009)(2002)197

Fewest First Downs Allowed, Penalty, Season

13 (twice, last in 1969)

Most First Downs Allowed, Penalty, Season

48 (1985)

NET YARDS

Fewest Yards Allowed, Season

3,375 (1968)

Most Yards Allowed, Season

6,155 (1985)

Fewest Yards Allowed, Game

(vs. Denver, 9/3/66)

Most Yards Allowed, Game

619 (@ New England, 10/18/09)

584 (@ Cincinnati, 12/17/89)

583 (vs. Detroit, OT, 9/23/12)

Fewest Total Plays Allowed, Season 610 (1982, nine games)

(1970)840

Most Total Plays Allowed, Season

1,139 (2010)1.099 (2014)1,091 (1985)

Fewest Total Plays Allowed, Game

(vs. Denver, 9/3/66)

Most Total Plays Allowed, Game

92 (vs. Detroit, OT, 9/23/12) 91 (@ Philadelphia, 11/19/06)

91 (@ Denver, 12/8/13)

87 (@ Cleveland, 10/2/11)

86 (vs. Washington, 11/21/10) 85

(three times, last @ Cleveland,

11/30/86, OT)

RUSHING

Fewest Yards Allowed, Rushing, Season

1,027 (1960)

Most Yards Allowed, Rushing, Season

2,814 (1985)

Fewest Yards Allowed, Rushing, Game

(@ Boston, 11/25/60) -14

4 (vs. Buffalo, 11/23/97)

Most Yards Allowed, Rushing, Game

398 (@ Dallas Texans, 10/1/61)

302 (vs. Kansas City, 10/24/65)

Fewest Touchdowns Allowed, Rushing, Season

(1996 and 2017) 5

Most Touchdowns Allowed, Rushing, Season

Fewest Attempts Allowed, Rushing, Season

298 (1982, nine games)

356 (2016)

362 (1962)

Most Attempts Allowed, Rushing, Season

(1984)

Fewest Attempts Allowed, Rushing, Game

(vs. Denver, 12/11/16) 10 (@ Indianapolis, 12/30/07) (vs. Miami, 10/1/89)

Most Attempts Allowed, Rushing, Game

(@ Dallas Texans, 10/1/61)

PASSING

Fewest Net Yards Allowed, Passing, Season 1,671 (1968)

TEAM RECORDS: DEFENSE

36 (vs. New Orleans, 12/11/11) Most Net Yards Allowed, Passing, Season 36 (vs. Denver, 12/11/16) Most Yards Allowed, Punt Returns, Season (vs. Denver, 12/20/64) 35 748 4.307 (2016)(1979)4,139 (2009)35 (vs. Denver, 10/3/10) 668 (1976)4,084 (2001)35 (vs. Houston, 12/19/10) 35 (vs. Baltimore, 11/5/17) Lowest Average Allowed, Punt Returns, Fewest Net Yards Allowed, Passing, Game Season (vs. Cincinnati, 10/31/71) -52 4.5 (2005)SACKS (vs. Chicago, 11/6/77) -16 5.3 (1969)Most Sacks, Season Most Net Yards Allowed, Passing, Game Highest Average Allowed, Punt Returns, 55 (2000)(vs. Detroit. OT. 9/23/12) Season 442 54 (1999)426 (@ New England, 10/18/09) 13.9 (2002)52 (1993)425 (@ Indianapolis, 12/5/04) (1961)13.6 51 (1979)407 (@ Oakland, 12/22/63) 405 (vs. Buffalo, 10/11/64) Fewest Sacks, Season Most Touchdowns Allowed, Punt Returns, (1966)21 Fewest Touchdowns Allowed, Passing, Season Season 3 (2002)Most Sacks, Game (1967, 2000) 2 (1962, 1965 and 2016) 10 vs. N.Y. Titans, 10/14/62 9 vs. Cincinnati, 10/31/71 Most Touchdowns Allowed, Passing, Season KICKOFF RETURNS at Arizona, 12/10/17 8 (1966)8 at Indianapolis, 11/26/17 8 at San Diego, 10/17/76 Fewest Opponent Kickoff Returns, Season Fewest Attempts Allowed, Passing, Season at Buffalo, 11/10/85 8 21 (2016)284 (1982, nine games) 8 at Cincinnati, 9/12/82 22 (2015)324 (1972)26 (1982, nine games) 30 (2011)INTERCEPTIONS Most Attempts Allowed, Passing, Season 31 (2014)635 (2016)(1970, 1986, 2017) 32 625 (2010)Most Interceptions, Season 605 (2017)(1963)Most Opponent Kickoff Returns, Season 604 (2009)(2003)81 591 (2011)**Fewest Interceptions, Season** (1995, 1996) 78 (1993)(1982, nine games)* 582 76 (1999, 2000)6 (1972)74 (2002)Fewest Attempts Allowed, Passing, Game (1990, 1997, 2009) 71 (@ Pittsburgh, 9/11/05) Most Interceptions, Game (six times, last vs. Atlanta, 12/5/93) Fewest Yards Allowed, Kickoff Returns, Most Attempts Allowed, Passing, Game Season Most Interceptions, Both Teams, Game 61 (@ Cleveland, 10/2/11) (2016)462 (@ Denver, 12/8/13) 59 (Oilers 5, Denver 8, @ Houston, 13 564 (1982, nine games) (@ Pittsburgh, 12/19/93) 57 599 (2015)680 (2011)**Fewest Completions Allowed, Season** Most Yards Returning Interceptions, Season 695 (1986)158 (1968)(1962)Most Yards Allowed, Kickoff Returns, Season Most Completions Allowed, Season Most Yards Returning Interceptions, Game 1.714 (2009)410 (2010)(@, N.Y. Jets, 10/15/67) 245 1,675 (1996)(2009)404 1,596 (1999)Most TDs, Returning Interceptions, Season 388 (2016)1,587 (2000)374 (2012)(1967)1,528 (1997)369 (2011)Most TDs, Returning Interceptions, Game 369 (2017)Lowest Average Allowed, Kickoff Returns, 349 (2012)3 (vs. San Diego, 12/19/71) Season 349 (2007)15.7 (1992)347 (2014)**PUNT RETURNS** (2013)344 Highest Average Allowed, Kickoff Returns, Fewest Opponent Punt Returns, Season Season Fewest Completions Allowed, Game 20 (1961)27.6 (2014)(vs. Denver, 9/3/66) 23 (1990)27.2 (2015)26.1 (2012)Most Completions Allowed, Game Most Opponent Punt Returns, Season 25.0 (2008)43 (vs. Detroit, OT, 9/23/12) 64 (1979)24.9 (1985, 2001) (@ Cleveland, 10/2/11) 40 60 (twice, last in 1976) 39 (@ Denver, 12/8/13) Most Touchdowns Allowed, Kickoff Returns, 38 (@ New England, 10/18/09) Fewest Yards Allowed, Punt Returns, Season Season 37 (@ Indianapolis, 11/3/02) 144 (2005)2 (1966, 1999)(vs. Cleveland, 9/22/02) 36 160 (2000)36 (vs. Indianapolis, 10/11/09) (1990)186

TEAM RECORDS: DEFENSE

PUNTING

Most Punts Forced, Season

105 (2000) 96 (1976)

Fewest Punts Forced, Season

38 (1982, 9 games) 56 (1964, 1989) Most Punts Forced, Game

11 (five times, last vs. Pittsburgh, 11/6/94)

Fewest Punts Forced, Game

0 4 times (11/12/78 at New England; 11/5/95 at Cleveland; 12/5/04 at Indianapolis; 9/26/10 at N.Y. Giants)

Lowest Punting Average Allowed (Gross), Season

37.1 (1960)

* Denotes League Record

ALL-TIME TWO-POINT CONVERSIONS

TITANS

1994 Oilers: 4-7		0-0, Pass 4-7	2003 Titans: 3-4		2, Run 2-2
9/4/94 vs. Ind	Bucky Richardson to Reggie Brown	Good	10/5/03 vs. NE	Steve McNair to Tyrone Calico	Good
	Bucky Richardson to Haywood Jeffries		12/7/03 vs. Ind	Steve McNair Run	Good
10/13/94 vs. Cle	Billy Joe Tolliver to Haywood Jeffries	Good		Steve McNair to Derrick Mason	NG
12/11/94 vs. Sea	Billy Joe Tolliver to Haywood Jeffries	Good	12/14/03 vs. Buf	Robert Holcombe run	Good
	Billy Joe Tolliver to Todd McNair	NG			
12/18/94 vs. KC	Billy Joe Tolliver to Webster Slaughter	NG	2004 Titans: 1-2		1, Run 1-1
12/24/94 vs. NYJ	Bucky Richardson to Haywood Jeffries	Good Good	9/26/04 vs. Jax	Steve McNair to Derrick Mason	NG
	_		11/21/04 vs. Jax	Steve McNair run	Good
1995 Oilers: 2-5		1 2-3, Pass 0-2	0005 Tiv 0 4	ъ	
10/8/95 vs. Min	Rodney Thomas run	Good	2005 Titans: 0-1		1, Run 0-0
10/22/95 vs. Chi	Chris Chandler run	Good	10/30/05 vs. Oak	Steve McNair to Chris Brown	NG
11/12/95 vs. Cin	Will Furrer to Haywood Jeffires	NG	2000 Titomo. 2.2	P 0 0	D 4.4
11/19/95 vs. KC	Rich Camarillo to Bruce Matthews	NG	2006 Titans: 3-3		2, Pass 1-1
12/24/95 vs. Buf	Rodney Thomas run	NG	9/10/06 vs. NYJ	Travis Henry run	Good Good
4006 Oilere, 0.0		No Attomato	40/4/06 vs. Del	Kerry Collins pass to Drew Bennett Vince Young run	
1996 Oilers: 0-0 None		No Attempts	10/1/06 vs. Dal	vince foung run	Good
None			2007 Titans: 0-0	No	Attempts
1997 Oilers: 2-4	Run	1-3, Pass 1-1	None		
8/31/97 vs. Oak	Eddie George Run	Good			
9/28/97 vs. Pitt	Steve McNair to Frank Wycheck	Good	2008 Titans: 1-1	Run 0-0	, Pass 1-1
11/16/97 vs. Jax	Rodney Thomas run	NG	10/27/08 vs. Ind	Kerry Collins pass to Ahmard Hall	Good
12/14/97 vs. Bal	Steve McNair run	NG			
			2009 Titans: 1-2		, Pass 0-1
1998 Oilers: 1-4		s 0-0, Run 1-4	10/4/09 at Jax	Kerry Collins pass to Nate Washington	NG
9/27/98 vs. Jax	Eddie George run	NG		Chris Johnson run	Good
10/11/98 vs. Bal	Eddie George run	NG			
11/29/98 vs. Sea	Eddie George run	NG	2010 Titans: 1-2		<u>, Pass 1-2</u>
12/20/98 vs. GB	Eddie George run	Good	9/19/10 vs. Pit	Kerry Collins pass to Kenny Britt	Good
4000 Ti	_	445	10/31/10 at SD	Vince Young pass incomplete to Chris John	nson NG
1999 Titans: 1-3		s 1-1, Run 0-2	2044 Titomo. 0.0	Al -	A44
10/3/99 vs. SF	Eddie George run	NG	2011 Titans: 0-0	NO	Attempts
11/28/99 vs. Cle 12/5/99 vs. Bal	Frank Wycheck run Steve McNair to Jackie Harris	NG	None		
12/5/99 VS. Bai	Steve Michair to Jackie Harris	Good			
2000 Titans: 0-0		No Attempts	2012 Titans: 1-1	Pup 0-0	, Pass 1-1
None		NO Attempts	11/4/12 vs. Chi	Matt Hasselbeck pass to Kenny Britt	Good
NOTIC			11/4/12 13. 0111	Watt Hasselbeek pass to Kellify Britt	Coou
2001 Titans: 3-4	Pass	3-4, Run 0-0	2013 Titans: 0-0	No	Attempts
10/14/01 vs. TB	Steve McNair to Kevin Dyson	Good	None	-	
10/21/01 vs. Det	Steve McNair to Drew Bennett	Good			
12/16/01 vs. GB	Steve McNair to Kevin Dyson	NG	2014 Titans: 0-1	Run 0-1	, Pass 0-0
	Steve McNair to Derrick Mason	Good	10/26/14 vs.Hou	Leon Washington run	NG
2002 Titans: 2-6	Pass	s 0-2, Run 2-4	2015 Titans: 3-5	Run 0-1	, Pass 3-4
9/8/02 vs. Phi	Steve McNair run	NG	9/27/15 vs. Ind	Jalston Fowler run	NG
J. 07 0 = 1 J. 1 111	Eddie George run	Good	11/8/15 at NO	Marcus Mariota pass to Delanie Walker	Good
9/29/02 vs. Oak	Steve McNair to Derrick Mason	NG	11/29/15 vs. Oak	Marcus Mariota pass to Dorial Green-Beck	
	Steve McNair to Frank Wycheck	NG		s Marcus Mariota pass to Dexter McCluster	Good
	Eddie George Run	NG	12/27/15 vs. Hou	Zach Mettenberger pass to Anthony Fasan	
12/1/02 vs. NYG	Steve McNair run	Good		The state of the s	
		2004			

ALL-TIME TWO-POINT CONVERSIONS

TITANS

2016 Titans: 0-5	Run 0-0, Pas	ss 0-5	2017 Titans: 0-0	Run 0-0, Pass 0-0
9/11/16 vs. Min	Marcus Mariota pass to DeMarco Murray	NG		
9/18/16 at Det	Marcus Mariota sacked	NG	Titans Overall Two-Point Statistics: 29-60 (48.3%)	
10/23/16 vs. Ind	Aborted play, Brett Kern pass to Ryan Succop	NG		
11/13/16 vs. GB	Marcus Mariota pass to Rishard Matthews	NG		
12/18/16 at KC	Marcus Mariota pass incomplete	NG		

OPPONENTS

1994 Opponents:	2-2	Run 2-2, Pa	nss 0-0	2005 Opponents:	2-2	Run 0-0, Pass 2-2
10/13/94 vs. Cle	Tom Tupa Run		Good	10/11/05 vs. Hou	David Carr to Corey Bradford	Good
12/4/94 vs. Ari	Ronald Moore Run		Good	11/27/05 vs. SF	Ken Dorsey to Terry Jackson	Good
1995 Opponents:		Run 0-0, Pa	iss 0-2	2006 Opponents:	1-2	Run 0-0, Pass 1-2
11/26/95 vs. Den	John Elway to Shannon Sharpe		NG	10/22/06 at Was	Mark Brunell to Santana Moss	Good
12/17/95 vs. NYJ	Boomer Esiason to Fred Baxter		NG	10/29/06 vs. Hou	Sage Rosenfels to Andre Johnso	n NG
1996 Opponents:		Run 1-1, Pa		2007 Opponents:		Run 0-0, Pass 1-1
9/15/96 vs. Bal	Vinny Testaverde pass		NG	10/21/07 at Hou	Sage Rosenfels to Andre Davis	Good
11/10/96 at NO	Michael Haynes run		Good			
10/13/96 at Atl	Bobby Hebert pass to Roell Pres	ton	NG	2008 Opponents:		Run 0-1, Pass 0-0
				9/21/08 vs. Hou	Aborted kick, Matt Turk run	NG
1997 Opponents:		Run 0-0, Pa				
10/5/97 vs. Sea	Rick Tuten (kicking form.) bad sn	ap, inc. pass	NG	2009 Opponents:		Run 1-1, Pass 0-0
4000 0	4.5	D 0 0 Da	4 5	9/20/09 vs. Mia	Ricky Williams run	Good
1998 Opponents: 11/1/98 vs. Pit	Kordell Stewart to Charles Johns	Run 0-0, Pa	Good	2010 Opponents:	0.3	Run 0-2, Pass 0-0
11/1/30 VS. FIL	Mike Tomczak to Charles Johnso		Good	10/31/10 at SD	Aborted kick. Kris Brown run	NG
	Mike Tomczak to Will Blackwell	'11	Good	11/14/10 at Mia	Ronnie Brown run	NG
11/8/98 vs. TB	Trent Dilfer to Bert Emanuel		NG	11/14/10 at Wila	Nonnie Brown run	110
12/26/98 vs. Min	Randall Cunningham to Randy M	loss	Good	2011 Opponents:	0-2	Run 0-2, Pass 0-0
12/20/00 10/ 11/11	randan canningnam to randy it	.000	Ooou	12/11/11 vs. NO	Pierre Thomas run	NG
1999 Opponents:	4-6	Run 0-1, Pa	ıss 4-5	1/1/12 at Hou	Snap over Jake Delhomme's hea	
9/12/99 vs. Cin	Jeff Blake to Willie Jackson	,	Good			-, , -
	Ki-Jana Carter run		NG	2012 Opponents:	1-2	Run 0-0, Pass 1-2
	Jeff Blake to Brian Milne		Good	9/23/12 vs. Det	Matthew Stafford pass to Nate Bu	urleson Good
9/19/99 vs. Cle	Tim Couch Pass incomplete		NG	12/30/12 vs. Jax	Chad Henne pass incomplete	NG
10/17/99 vs. NO	B.J. Tolliver to Brett Bech		Good			
1/2/00 vs. Pit	Mike Tomczak to Hines Ward		Good	2013 Opponents:		Run 1-1, Pass 0-0
				9/15/13 at Hou	Arian Foster run	Good
2000 Opponents:	0-0	No Att	empts	2011.0	• 4	
None				2014 Opponents:		Run 0-0, Pass 0-0
2004 Opponents	4.0	Run 1-1, Pa	0 1	12/14/14 vs. NYJ	Geno Smith pass incomplete	NG
2001 Opponents: 10/7/01 vs. Bal	Elvis Grbac to Brandon Stokley	Kuii I-I, Fa	NG	2015 Opponents:	0.4	Run 0-0, Pass 0-1
12/2/01 vs. Cle	Jamel White run		Good	12/6/15 vs. Jax	Blake Bortles pass incomplete	NG
12/2/01 V3. OIC	Same wille full		Cood	12/0/13 V3. 00X	Blake Borties pass incomplete	140
2002 Opponents:		Run 0-0, Pa	ss 3-4	2016 Opponents:		Run 1-2, Pass 0-1
11/3/02 vs. Ind	Peyton Manning to Marvin Harris	on	Good	10/16/16 vs. Cle	Cody Kessler pass incomplete	NG
11/17/02 vs. Pit	Kordell Stewart to Dan Kreider		Good	10/27/16 vs. Jax	Blake Bortles run	Good
	Antwaan Randle El to Hines War	d	Good	11/13/16 vs. GB	James Starks run	NG
12/1/02 vs. NYG	Kerry Collins to Jeremy Shockey		NG			
				2017 Opponents:		Run 0-0, Pass 0-2
2003 Opponents:		Run 0-0, Pa		9/17/17 at Jax	Blake Bortles pass incomplete	NG
12/14/03 vs. Buf	Drew Bledsoe to Bernard Shaw		NG	9/24/17 vs. Sea	Russell Wilson pass incomplete	NG
2004 Opponents:	1-2	Run 0-0, Pa	ıss 1-2	Opponents Overal	I Statistics: 24-49 (49.0%)	
9/26/04 vs. Jax	Byron Leftwich to Reggie William		Good	- ppo 0 10101	(40.070)	
1/2/05 vs. Det	Joey Harrington to Roy Williams	· -	NG			
	,					

ALL-TIME SHUTOUTS

ALL-TIME DEFENSIVE SHUTOUTS						
Date	Opponent	Score				
9/9/61	Oakland	55-0				
9/10/66	Oakland	31-0				
10/16/66	New York	24-0				
10/13/68	at Boston	16-0				
9/21/75	at New England	7-0				
9/12/76	Tampa Bay	20-0				
9/18/77	NY Jets	20-0				
11/6/77	Chicago	47-0				
12/4/80	Pittsburgh	6-0				
10/22/89	Pittsburgh	27-0				
9/27/92	San Diego	27-0				
9/12/93	Kansas City	30-0				
1/2/94	NY Jets	24-0				
12/17/00	at Cleveland	24-0				
12/25/00	Dallas	31-0				

ALL-TIME OPPONENT SHUTOUTS						
Date	Opponent	Score				
12/4/60	at Dallas	0-24				
12/1/63	at San Diego	0-27				
10/12/69	at Kansas City	0-24				
11/2/69	at Boston	0-24				
11/1/70	at St. Louis	0-44				
9/19/71	at Cleveland	0-31				
10/9/72	Oakland	0-34				
11/5/72	at Cleveland	0-20				
11/25/73	New England	0-32				
11/24/74	Dallas	0-10				
12/11/76	Pittsburgh	0-21				
9/22/85	at Pittsburgh	0-20				
11/10/85	at Buffalo	0-20				
12/7/86	at San Diego	0-27				
11/26/89	at Kansas City	0-34				
11/7/99	at Miami	0-17				
12/28/08	at Indianapolis	0-23				
10/18/09	at New England	0-59				
11/28/10	at Houston	0-20				

GAME-WINNING FIELD GOALS

The franchise has totaled 44 game-winning field goals since 1960, including three playoff game winners. **Rob Bironas** leads the franchise with 11 game-winning field goals, followed by former Oiler/Titan **AI Del Greco** (1991-00). Bironas' 60-yard field goal vs. Indianapolis (12/3/06) ranks as the longest game-winning field goal in franchise history. A game-winning field goal is defined as one that was the final score of the game and gave the kicker's team the lead at any time in the fourth quarter or overtime.

Date	Орр.	Kicker	Length	Final Score
10/24/65	Kansas City	Spikes	15	38-36
10/31/65	at Buffalo	Blanda	8	19-17
10/26/69	Denver	Gerela	22	24-21
12/1/74	at Pittsburgh	Butler	34	13-10
9/17/78	San Francisco	Fritsch	19	20-19
10/1/78	at Cleveland	Fritsch	19	16-13
9/23/79	at Cincinnati	Fritsch	29	30-27*
10/28/79	N.Y. Jets	Fritsch	35	27-24*
9/28/80	at Cincinnati	Fritsch	29	13-10
12/2/84	Pittsburgh	Cooper	30	23-20*
11/3/85	Kansas City	Zendejas	38	23-20
11/24/85	San Diego	Zendejas	51	37-35
1/3/88	Seattle	Zendejas	42	23-20*
9/4/88	at Indianapolis	Zendejas	35	17-14*
11/13/89	Cincinnati	Zendejas	28	26-24
11/10/91	Dallas	Del Greco	23	26-23*
9/20/92	Kansas City	Del Greco	39	23-20*
12/12/93	Cleveland	Del Greco	25	19-17
10/6/96	at Cincinnati	Del Greco	49	30-27*
8/31/97	Oakland	Del Greco	33	24-21*
12/13/98	at Jacksonville	Del Greco	41	16-13
9/12/99	Cincinnati	Del Greco	33	36-35
9/10/00	Kansas City	Del Greco	36	17-14*
11/5/00	Pittsburgh	Del Greco	29	9-7
12/3/00	at Philadelphia	Del Greco	50	15-13

Date	Орр.	Kicker	Length	Final Score
10/14/01	Tampa Bay	Nedney	49	31-28*
10/21/01	at Detroit	Nedney	46	27-24
12/22/01	at Oakland	Nedney	21	13-10
12/01/02	at N.Y. Giants	Nedney	38	32-29*
1/11/03	Pittsburgh	Nedney	26	34-31*
1/3/04	at Baltimore	Anderson	46	20-17
12/11/05	Houston	Bironas	21	13-10
10/15/06	at Washington	Bironas	30	25-22
11/26/06	N.Y. Giants	Bironas	49	24-21
12/3/06	Indianapolis	Bironas	60	20-17
12/24/06	at Buffalo	Bironas	30	30-29
10/21/07	at Houston	Bironas	29	38-36
11/2/08	Green Bay	Bironas	41	19-16*
11/23/09	at Houston	Bironas	53	20-17
12/20/09	Miami	Bironas	46	27-24*
9/23/12	Detroit	Bironas	26	44-41*
10/11/12	Pittsburgh	Bironas	40	26-23
1218/16	at Kansas City	Succop	53	19-17
10/22/17	at Cleveland	Succop	47	12-9*

*Overtime games Playoff games in **bold**

ALL-TIME RETURN TOUCHDOWNS

INTERCEPTION RETURN TOUCHDOWNS

Yards	Player	Date	Орр	Result
99	Cortland Finnegan	9/21/2008	Hou	W, 31-12
98	Darryll Lewis	10/22/1995	@ Chi	L, 32-35
97	Jordan Babineaux	10/2/2011	@ Cle	W, 31-13
95	Willie Alexander	9/25/1977	@ GB	W, 16-10
95	Pete Jaquess	9/19/1964	Oak	W, 42-28
90	Mark Johnston	10/27/1963	KC	W, 28-7
87	Perry Phenix	11/12/2000	Bal	L, 23-24
83	Michael Griffin	12/21/2008	Pit	W, 31-14
83	Adam Jones	12/17/2006	Jax	W, 24-17
81	Samari Rolle	10/30/2000	@ Was	W, 27-21
79 76	Zach Brown Vincent Fuller	12/30/2012 10/7/2007	Jax Atl	W, 38-20
76 75	Vernon Perry	1/6/1980	@ Pit *	W, 20-13 L, 13-27
73	Eugene Seale	10/4/1987	@ Den	W, 40-10
66	Ken Houston	9/14/1968	@ Mia	W, 24-10
62	Blaine Bishop	11/5/1995	@ Cle	W, 37-10
62	Miller Farr	11/26/1967	NE	W, 27-6
61	Chris Hope	12/17/2006	Jax	W, 24-17
61	Vincent Fuller	9/24/2007	@ NO	W, 31-14
60	Rocky Boiman	9/28/2003	@ Pit	W, 30-13
58	Bubba McDowell	1/3/1993	@ Buf *	L, 38-41
52	Lamar Lathon	9/8/1991	@ Cin	W, 30-7
52	Miller Farr	12/7/1968	Buf	W, 35-6
52	Reynaldo Hill	10/30/2005	Oak	L, 25-34
51	Andre Dyson	10/12/2003	Hou	W, 38-17
51 51	Ken Houston Miller Farr	10/5/1969 10/15/1967	Buf	W, 28-14
51	Zeke Moore	10/15/1967	@ NYJ @ NYJ	T, 28-28 L, 17-26
49	Eddie Robinson	11/12/1995	Cin	L, 17-20 L, 25-32
49	Colin McCarthy	11/11/2012	@ Mia	W, 37-3
48	Ken Houston	10/31/1971	Cin	W, 10-6
47	Darryll Lewis	9/19/1993	@ SD	L, 17-18
47	Darryll Lewis	11/2/1997	Jax	L, 24-30
45	Benny Nelson	9/19/1964	Oak	W, 42-28
45	Vincent Fuller	12/13/2009	STL	W, 47-7
44	Steve Brown	9/4/1988	@ Ind	W, 17-14
43	Ken Houston	10/15/1967	@ NYJ	T, 28-28
42	Donald Mitchell	10/17/1999	@ NO	W, 24-21
41	Cortland Finnegan	10/24/2010	Phi	W, 37-19
40 40	Will Witherspoon Larry Carwell	12/9/2012 11/17/1968	@ Ind Den	L, 23-27 W, 38-17
40	Miller Farr	12/7/1968	Buf	W, 35-6
39	Denard Walker	10/26/1997	@ Ari	W, 41-14
39	Cortland Finnegan	11/8/2009	@ SF	W, 34-27
39	Miller Farr	10/1/1967	Den	W, 10-6
38	Bo Orlando	12/19/1993	@ Pit	W, 26-17
37	Lamont Thompson	9/11/2004	@ Mia	W, 17-7
36	Cris Dishman	12/4/1994	Ari	L, 12-30
36	Darryll Lewis	9/29/1996	@ Pit	L, 16-30
36	Domingo Bryant	12/18/1988	@ Cle	L, 23-28
35	Ken Houston	12/19/1971	SD	W, 49-33
34	J.C. Wilson	9/30/1979	Cle	W, 31-10
33 32	Darryll Lewis Peter Sirmon	10/20/1991 12/22/2002	@ Mia @ Jax	W, 17-13 W, 28-10
31	Roderick Hood	11/15/2009	Buf	W, 41-17
31	Gene Babb	11/11/1962	@ Oak	W, 28-20
30	Zach Brown	12/30/2012	Jax	W, 38-20
30	Richard Johnson	10/14/1990	Cin	W, 48-17
30	Ken Houston	12/23/1967	@ Mia	W, 41-10
29	Ken Houston	12/19/1971	SD	W, 49-33
28	Don Floyd	12/2/1962	Den	W, 34-17
27	Lonnie Marts	11/1/1998	@ Pit	W, 41-31
26	Coty Sensabaugh	9/13/2015	@ TB	W, 42-14
26 26	Vincent Fuller	11/15/2009	Buf	W, 41-17
26 25	Bubba McDowell Bob Atkins	12/7/1992 12/19/1971	Chi SD	W, 24-7 W, 49-33
23	Randall Godfrey	10/22/2000	@ Bal	w, 49-33 W, 14-6
24	Rich Coady	12/16/2002	NE	W, 14-0 W, 24-7
23	Jim Norton	10/22/1967	@ KC	W, 24-19
			<u></u>	,

Yards	Player	Date	Орр	Result
23	Marqueston Huff	12/7/2014	NYG	L, 7-36
23	Alterraun Verner	9/15/2013	@ Hou	L, 24-30
22	Ken Houston	12/15/1968	NE	W, 45-17
22	Zeke Moore	11/3/1974	@ NYJ	W, 27-22
22	Steve Jackson	10/17/1993	@ NE	W, 28-14
21	Brad Kassell	9/18/2005	Bal	W, 25-10
20	Chuck Cecil	10/8/1995	@ Min	L, 17-23
17	Ken Houston	12/12/1971	@ Buf	W, 20-14
17	Johnny Baker	9/27/1964	@ Den	W, 38-17
16	Andre Dyson	9/22/2002	Cle	L, 28-31
15	Fred Glick	9/14/1963	Den	W, 20-14
15	Dave Ball	11/27/2008	@ Det	W, 47-10
11	Andre Dyson	11/9/2003	Mia	W, 31-7
8	Keith Bulluck	12/25/2000	Dal	W, 31-0
1	Joe Bowden	11/8/1998	@ TB	W, 31-22

^{*} Postseason

FUMBLE RETURN TOUCHDOWNS

			••••	
Yards	Player	Date	Орр	Result
96	C.L. Whittington	10/3/1976	@ NO	W, 31-26
93	Robert Lyles	10/19/1986	@ Cin	L, 28-31
92	Cortland Finnegan	12/17/2006	Jax	W, 24-17
83	Denard Walker	1/2/2000	@ Pit	W, 47-36
80	Marcus Robertson	9/5/1993	@ NO	L, 21-33
77	Jason McCourty	10/13/2013	@ Sea	L, 13-20
72	Alterraun Verner	9/23/2012	Det	W, 44-41
72	Terry Kinard	12/9/1990	Cle	W, 58-14
70	Al Smith	12/8/1991	Pit	W, 31-6
68	Ken Houston	9/26/1971	KC	L, 16-20
66	Zeke Moore	11/13/1977	@ Oak	L, 29-34
62	Jason McCourty	11/30/2014	@ Hou	L, 21-45
61	Keith Bulluck	11/3/2002	@ Ind	W, 23-15
61	Samari Rolle	12/21/2003	@ Hou	W, 27-24
58	Cris Dishman	9/12/1993	KC	W. 30-0
55	Robert Lyles	12/6/1987	SD	W, 33-18
48	Willie Germany	9/21/1975	@ NE	W. 7-0
43	John Corker	12/14/1980	@ GB	W, 22-3
42	Marcus Robertson	11/27/1997	@ Dal	W, 27-14
41	Johnny Peacock	12/20/1970	@ Dal	L, 10-52
40	Tony Brown	10/29/2006	Hou	W, 28-22
39	Keith Bulluck	1/2/2005	Det	W, 24-19
38	Curley Culp	9/28/1975	SD	W, 33-17
38	Elvin Bethea	10/27/1974	@ Cin	W, 34-21
38	Tom Domres	11/16/1969	@ Den	T, 20-20
34	Gregg Bingham	11/6/1977	Chi	W, 47-0
32	Keith Bulluck	10/19/2003	@ Car	W, 37-17
30	Henry Ford	12/25/2000	Dal	W, 31-0
27	Marcus Robertson	11/23/1997	Buf	W, 31-14
27	Antwan Odom	11/20/2005	Jax	L, 28-31
27	Johnny Peacock	12/6/1969	NYJ	L, 26-34
25	Antwan Odom	9/25/2005	@ STL	L, 27-31
25	Keith Bostic	11/25/1984	@ Cle	L, 10-27
20	Jesse Baker	10/14/1979	@ Bal	W, 28-16
19	Garland Boyette	11/28/1971	Cle	L, 24-37
19	Cris Dishman	10/6/1991	Den	W, 42-14
19	Mike Dumas	9/1/1991	Oak	W, 47-17
16	Keith Bulluck	11/19/2006	@ Phi	W, 31-13
15	Johnny Meads	9/6/1992	Pit	L, 24-29
14	Jevon Kearse	1/2/2000	@ Pit	W, 47-36
14	Bobby Myers	9/9/2001	Mia	L, 23-31
12	Doug Cline	11/12/1961	NE	W, 27-15
12	Joe Bowden	10/18/1998	Cin	W, 44-14
10	William Fuller	11/26/1992	@ Det	W, 24-21
8#	Mike Munchak	9/14/1986	Cle	VV, 24-21 L, 20-23
8	Ray Childress	11/1/1992	@ Pit	L, 20-23 L, 20-21
7	Doug Cline	9/10/1966	ω Fit Oak	L, 20-21 W, 31-0
, 5	Greg Stemrick	10/9/1977	Oak Pit	w, 31-0 W, 27-10
4	Wesley Woodyard	12/24/2017	LAR	vv, 27-10 L, 23-27
7	wesiey woodyalu	12/24/2017	LAIN	L, ZJ-Z1

ALL-TIME RETURN TOUCHDOWNS

Yards	Player	Date	Орр	Result
3	Wesley Woodyard	12/6/2015	Jax	W, 42-39
0	DaQuan Jones	1/1/2017	Hou	W, 24-17
0	Karl Klug	9/29/2013	NYJ	W, 38-13
0#	Erron Kinney	12/28/2003	TB	W, 33-13
0	Michael Roan	11/15/1998	Pit	W, 23-14
0	Ray Childress	12/5/1993	Atl	W, 33-17
0	Jeff Donaldson	9/21/1986	@ KC	L, 13-27
0	Mike Reinfeldt	9/19/1982	Sea	W, 23-21
0	Doug Cline	11/26/1961	Den	W, 45-14

[#] Own fumble recovery (all others opponent fumble recoveries)

PUNT RETURN TOUCHDOWNS

Yards	Player	Date	Орр	Result
90	Adam Jones	11/19/2006	@ Phi	W, 31-13
87	Billy Johnson	10/16/1977	Cle	L, 23-24
87	Marc Mariani	11/21/2010	Was	L, 16-19
83	Billy Johnson	11/16/1975	Mia	W, 20-19
82	Bobby Jancik	12/20/1964	Den	W, 34-15
81	Adam Jones	12/31/2006	NE	L, 23-40
81	Darius Reynaud	12/30/2012	Jax	W, 38-20
79	Marc Mariani	11/13/2011	@ Car	W, 30-3
78	Ernest Givins	12/11/1994	Sea	L, 14-16
72	Billy Johnson	12/11/1977	@ Cle	W, 19-15
69	Darius Reynaud	12/30/2012	Jax	W, 38-20
69	Ronnie Coleman	10/24/1976	Cin	L, 7-27
69	Derrick Mason	10/30/2000	@ Was	W, 27-21
65	Tommie Campbell	9/23/2012	Det	W, 44-41
65	Derrick Mason	11/28/1999	@ Cle	W, 33-21
63	Billy Johnson	10/5/1975	Cin	L, 19-21
58	Justin McCareins	11/23/2003	@ Atl	W, 38-31
53	Adam Jones	10/29/2006	Hou	W, 28-22
52	Billy Johnson	10/26/1975	Det	W, 24-8
52	Adam Jones	12/11/2005	Hou	W, 13-10
23	Don Floyd	12/13/1964	NYJ	W, 33-17

KICKOFF RETURN TOUCHDOWNS

Yards	Player	Date	Орр	Result
105	Darius Reynaud	9/23/2012	Det	W, 44-41
104	Ken Hall	10/23/1960	@ NYJ	W, 42-28
103	Bob Gresham	9/23/1973	@ Cin	L, 10-24
101	Derrick Mason	11/18/2001	@ Cin	W, 20-7
98	Marc Mariani	10/3/2010	Den	L, 20-26
97	Carl Roaches	9/18/1983	Pit	L, 28-40

Yards	Player	Date	Орр	Result
96	Carl Roaches	10/4/1981	Cin	W, 17-10
95	Willie Tullis	9/6/1981	@ LAR	W, 27-20
93	Steve Brown	12/11/1983	Cle	W, 34-27
93	Ode Burrell	11/29/1964	NE	L, 17-34
92	Zeke Moore	10/22/1967	@ KC	W, 24-19
90	Lorenzo White	12/4/1988	Pit	L, 34-37
88	Billy Cannon	12/18/1960	NE	W, 37-21
84	Tommie Campbell	11/27/2011	TB	W, 23-17
81	Billy Johnson	10/12/1975	@ Cle	W, 40-10
80	Derrick Mason	1/23/2000	@ Jax *	W, 33-14
75	Billy Johnson	11/6/1977	Chi	W, 47-0
75	Kevin Dyson	1/8/2000	Buf *	W, 22-16

^{*} Postseason

BLOCKED PUNTS RETURNED FOR TOUCHDOWNS

Yards	Player	Date	Орр	Result
26	Donald Mitchell	10/7/2001	@ Bal	L, 7-26
20	Mike Akiu	10/27/1985	@ STL	W, 20-10
14	Larry Eaglin	10/7/1973	LAR	L, 26-31
10	Cris Dishman	10/2/1988	@ Phi	L, 23-32
7	Cris Dishman	9/24/1989	Buf	L, 41-47
0	Norm Evans	11/28/1965	@ KC	L, 21-52
0	Larry Onesti	12/18/1965	@ NE	L, 14-42
0	Ward Walsh	10/15/1972	@ Pit	L, 7-24
0	Eugene Seale	11/13/1989	Cin	W, 26-24
0	Bubba McDowell	10/6/1991	Den	W, 42-14
0	Keith Bulluck	9/14/2008	@ Cin	W, 24-7
0	Patrick Bailey	10/30/2011	Ind	W, 27-10

BLOCKED/MISSED FIELD GOALS RETURNED FOR TOUCHDOWNS

Yards	Player	Date	Орр	Result
71	Ken Houston	10/15/1967	@ NYJ	T, 28-28
69	Donald Mitchell	10/21/2001	@ Det	W, 27-24
62	Mark Johnston	11/26/1961	Den	W, 45-14
58	Tony Banfield	12/9/1962	Oak	W, 32-17
	-			

TOP PERFORMANCES: 100-YARD RUSHING GAMES

Yards	Player	Date	Opp	Att	Avg	TD	Yards	Player	Date	Opp	Att	Avg	TD	
228	Chris Johnson	11/01/09	Jac	24	9.5	2	182	Earl Campbell	10/04/81	Cin	37	4.9	1	
216	Billy Cannon	12/10/61	NYT	25	8.6	3	181	Earl Campbell	12/14/80	GB	36	5.0	2	
216	Eddie George	08/31/97	Oak	35	6.2	1	181	Eddie George	10/08/00	Cin	36	5.0	1	
206	Earl Campbell	11/16/80	Chi	31	6.6	0	179	Sid Blanks	12/13/64	NYJ	21	8.5	3	
203	Earl Campbell	10/19/80	TB	33	6.2	0	178	Earl Campbell	10/12/80	KC	38	4.7	1	
203	Earl Campbell	12/21/80	Min	29	7.0	1	178	Travis Henry	10/15/06	Was	32	5.6	1	
202	Earl Campbell	10/26/80	Cin	27	7.5	2	176	Eddie George	12/17/00	Cle	34	5.2	3	
199	Earl Campbell	11/20/78	Mia	28	7.1	4	175	Chris Brown	09/09/07	Jac	19	9.2	0	
199	Eddie George	12/09/99	Oak	28	7.1	2	168	Chris Johnson	10/19/08	KC	18	9.3	1	
197	Chris Johnson	09/20/09	Hou	16	12.3	2	167	Eddie George	10/16/00	Jac	29	5.8	1	
195	Earl Campbell	11/22/79	Dal	33	5.9	2	166	Gary Brown	11/14/93	Cin	26	6.4	1	
195	Chris Johnson	10/21/12	Buf	18	10.8	2	166	Earl Campbell	09/02/79	Was	32	5.2	2	
194	Gary Brown	11/21/93	Cle	34	5.7	1	160	Hoyle Granger	12/23/67	Mia	21	7.6	1	
190	Chris Johnson	11/27/11	TB	23	8.3	0	158	Earl Campbell	09/23/79	Cin	34	4.6	1	
186	Earl Campbell	10/11/81	Sea	39	4.8	2	157	Earl Campbell	11/02/80	Den	36	4.4	2	
183	Hoyle Granger	12/04/66	SD	19	9.6	0	156	Lorenzo White	11/21/94	NYG	27	5.8	0	

TOP PERFORMANCES: 100-YARD RUSHING GAMES

Yards	Player	Date	Орр	Att	Avg	TD	Yards	Player	Date	Орр	Att	Avg	TD
155	Eddie George	10/17/99	NO	28	5.5	0	123	Earl Campbell	09/04/83	GB	27	4.6	3
154	Chris Johnson	11/29/09	Ari	18	8.6	1	123	Ronnie Coleman	09/15/74	SD	21	5.9	0
153	Eddie George	11/01/98	Pit	34	4.5	1	123	Eddie George	11/14/99	Cin	29	4.2	2
153	Chris Johnson	12/04/11	Buf	23	6.7	2	123	Travis Henry	10/08/06	Ind	19	6.5	0
152	Chris Brown	09/19/04	Ind	26	5.8	1	123	DeMarco Murray	10/27/16	Jax	21	5.9	1
152	Eddie George	10/06/96	Cin	26	5.8	1	123	DeMarco Murray	11/13/16	GB	17	7.2	1
151	Chris Johnson	11/23/09	Hou	29	5.2	0	122	Earl Campbell	09/06/81	LAN	27	4.5	0
150	Chris Johnson	11/03/13	StL	23	6.5	2	122	Earl Campbell	11/26/78	Cin	27	4.5	0
150	Mike Rozier	09/20/87	Buf	29	5.2	1	122	Eddie George	11/09/97	NYG	32	3.8	1
149	Earl Campbell	10/14/79	Bal	22	6.8	3	122	Mike Rozier	11/29/87	Ind	26	4.7	0
149	Rob Carpenter	11/27/77	KC	14	10.6	0	122	Chris Johnson	12/17/12	NYJ	21	5.8	1
149	LenDale White	10/19/08	KC	17	8.8	3	121	Eddie George	10/11/98	Bal	30	4.0	0
149	Lorenzo White	10/11/92	Cin	25	6.0	0	121	Herman Hunter	10/11/87	Cle	28	4.3	0
148	Chris Brown	10/11/04	GB	27	5.5	2	121	DeMarco Murray	10/09/16	Mia	27	4.5	0
147	Chris Brown	10/31/04	Cin	32	4.6	1	120	Earl Campbell	11/05/79	Mia	32	3.8	0
145	Billy Cannon	12/17/61	Oak	21	6.9	1	120	Rob Carpenter	11/13/77	Oak	19	6.3	0
144	Allen Pinkett	09/01/91	LAA	26	5.5	1	119	Fred Willis	11/12/72	Phi	21	5.7	0
144	Mike Rozier	10/25/87	Atl	29	5.0	1	118	Billy Cannon	11/05/61	Den	11	10.7	1
143	Joe Dawkins	11/22/70	Cle	22	6.5	2	117	Chris Johnson	11/14/10	Mia	17	6.9	1
143	Eddie George	09/08/96	Jac	17	8.4	1	117	Chris Johnson	12/13/09	StL	28	4.2	2
143	Travis Henry	11/19/06	Phi	18	7.9	1	117	Larry Moriarty	11/11/84	KC	29	4.0	0
142	Earl Campbell	09/19/82	Sea	30	4.7	1	116	Eddie George	10/05/97	Sea	26	4.5	0
142	Earl Campbell	09/25/83	Buf	30	4.7	1	116	Lorenzo White	12/09/90	Cle	18	6.4	4
142	Ronnie Coleman	09/12/76	TB	25	5.7	0	116	Lorenzo White	12/07/92	Chi	21	5.5	1
142	Hoyle Granger	11/12/67	Den	22	6.5	0	115	Eddie George	11/23/03	Atl	26	4.4	1
142	Skip Hicks	12/16/01	GB	17	8.4	1	115	DeMarco Murray	09/24/17	Sea	14	8.2	1
142	Chris Johnson	12/25/09	SD	21	6.8	1	115	Lorenzo White	12/03/89	Pit	23	5.0	1
142	Chris Johnson	09/12/10	Oak	27	5.3	2	114	Gary Brown	12/25/93	SF	19	6.0	0
142	Charley Tolar	09/23/62	SD	18	7.9	1	114	Rob Carpenter	09/21/80	Bal	24	4.8	1
141	Woody Campbell	12/03/67	Mia	18	7.8	1	114	Ronnie Coleman	10/23/77	Pit	26	4.4	0
141	Eddie George	12/01/96	NYJ	28	5.0	2	114	DeMarco Murray	09/25/16	Oak	16	7.1	1
141	Mike Rozier	10/09/88	KC	27	5.2	0	114	Dave Smith	10/14/62	NYT	20	5.7	1
141	Chris Johnson	09/30/12	Hou	25	5.6	0	113	Eddie George	11/28/99	Cle	26	4.3	2
141	Chris Johnson	11/04/12	Chi	16	8.8	1	113	Eddie George	10/13/02	Jac	31	3.6	1
139	Hoyle Granger	12/14/69	BPA	25	5.6	0	113	Chris Johnson	12/06/09	Ind	27	4.2	0
138	Earl Campbell	12/04/83	Mia	28	4.9	1	113	LenDale White	12/09/07	SD	30	3.8	1
138	Hoyle Granger	10/01/67	Den	20	6.9	0	112	Ode Burrell	11/28/65	KC	14	8.0	2
138	Larry Moriarty	11/18/84	NYJ	23	6.0	1	112	Earl Campbell	11/18/79	Cin	19	5.9	2
137	Earl Campbell	09/03/78	Atl	15	9.1	1	112	Ronnie Coleman	09/28/75	SD	16	7.0	1
137	Eddie George	10/25/98	Chi	21	6.5	0	112	Mike Rozier	11/15/87	Pit	29	3.9	0
136	Chris Johnson	12/07/08	Cle	19	7.2	1	112	Marcus Mariota	12/6/15	Jax	9	12.4	1
135	Travis Henry	12/24/06	Buf	25	5.4	0	111	Hoyle Granger	12/03/67	Mia	25	4.4	1
135	Chris Johnson	11/08/09	SF.	25	5.4	2	111	Chris Johnson	10/18/10	Jax	26	4.3	1
134	Earl Campbell	12/16/79	Phi	16	8.4	1	111	Chris Johnson	12/09/10	Hou	22	5.0	1
134	Eddie George	11/19/00	Cle	36	3.7	3	110	Ronnie Coleman	10/12/75	Cle	14	7.9	0
134	Eddie George	11/08/98	TB	27	5.0	1	110	Eddie George	11/27/97	Dal	34	3.2	0
134	Chris Johnson	01/03/10	Sea	36	3.7	2	110	Charley Tolar	11/04/62	DLT	24	4.6	0
133	LenDale White	10/28/07	Oak	25	5.3	0	109	Gary Brown	12/12/93	Cle	23	4.7	0
132	Chris Johnson	11/15/09	Buf	26	5.1	2	109	Earl Campbell	12/10/79	Pit	33	3.3	0
131	Derrick Henry	10/16/17	Ind	19	6.9	1	109	Earl Campbell	11/30/80	Cle	27	4.0	1
131	Chris Johnson	10/10/10	Dal	19	6.9	2	109	Eddie George	10/13/96	Atl	23	4.7	0
131	Earl Campbell	09/16/79 11/10/80	KC	32	4.1	1	109	Derrick Henry	12/03/17 09/14/08	Hou	11	9.9	1
130	Earl Campbell		NE Cla	30	4.3	2	109	Chris Johnson		Cin	19	5.7	0
130	Earl Campbell	12/11/83	Cle	32	4.1	1	109	Charley Tolar	09/09/62	Buf	17	6.4	1
130	Earl Campbell	10/16/83	Min	29	4.5	1	108	Earl Campbell	12/02/79	Cle	22	4.9	1
130	Eddie George	12/30/01	Cle	26	5.0	2	108	Rodney Thomas	11/05/95	Cle	17	6.4	0
130	Chris Johnson	11/13/11	Car	27	4.8	1	107	Earl Campbell	11/11/79	Oak	32	3.3	1
130	Chris Johnson	12/19/10	Hou	24	5.4 6.2	1	107	Earl Campbell	09/10/78	KC Dot	22	4.9	2
130	Chris Johnson	11/21/10	Was	21		0	107	Earl Campbell	11/13/83	Det	28	3.8	0
129	Eddie George	12/14/97	Bal	26	5.0	0	107	Eddie George	10/18/98	Cin	25	4.3	0
128	Chris Johnson	10/18/09	NE	17	7.5	0	107	Hoyle Granger	12/16/67	SD	27	4.0	1
127	Sid Blanks	09/19/64	Oak	6	21.2	0	107	Don Hardeman	09/28/75	SD	27	4.0	1
127	Chris Johnson	12/29/13	Hou	27	4.7	1	107	Travis Henry	11/12/06	Bal	27	4.0	1
126	Mike Rozier	12/11/88	Cin	22	5.7	3	107	Roy Hopkins	10/26/69	Den	14	7.6	2
126	Chris Johnson	11/11/12	Mia	23	5.5	1	107	DeMarco Murray	10/23/16	Ind	25	4.3	1
125	Chris Johnson	09/26/10	NYG	32	3.9	2	107	Dave Smith	10/30/60	Buf	12	8.9	0
125	Eddie George	10/01/00	NYG	35	3.6	1	107	Charley Tolar	12/15/62	NYT	29	3.7	1
125	Eddie George	10/19/97	Was	31	4.0	2	106	Earl Campbell	09/15/80	Cle	18	5.9	0
125	Chris Johnson	11/27/08	Det	16	7.8	2	106	Eddie George	10/27/02	Cin	21	5.0	0
125	Lorenzo White	11/26/90	Buf	18	6.9	1	106	Eddie George	09/07/97	Mia	23	4.6	1
124	Hoyle Granger	11/26/67	BPA	22	5.6	1	106	Eddie George	10/12/97	Cin	30	3.5	0

TOP PERFORMANCES: 100-YARD RUSHING GAMES

<u>Yards</u>	Player	Date	Орр	Att	Avg	TD
106	LenDale White	11/27/08	Det	23	4.6	2
105	Earl Campbell	10/15/78	Buf	19	5.5	0
105	Billy Cannon	11/06/60	Den	16	6.6	0
105	Charley Tolar	11/11/62	Oak	28	3.8	1
104	Chris Brown	12/05/04	Ind	19	5.5	0
104	Earl Campbell	10/08/78	Oak	25	4.2	0
104	Hoyle Granger	11/09/69	Cin	15	6.9	0
104	Hoyle Granger	12/15/68	BPA	18	5.8	2
104	Chris Johnson	12/20/09	Mia	29	3.6	0
104	Dave Smith	09/11/60	Oak	19	5.5	1
104	Rodney Thomas	11/26/95	Den	13	8.0	1
104	LenDale White	10/21/07	Hou	27	3.9	1
103	Billy Cannon	12/15/62	NYT	9	11.4	1
103	Mike Rozier	12/27/87	Cin	20	5.2	0
103	LenDale White	12/23/07	NYJ	23	4.5	0
102	Earl Campbell	10/29/78	Cin	18	5.7	0
102	Eddie George	12/26/99	Jac	26	3.9	0
102	Eddie George	12/29/02	Hou	25	4.1	1
102	Travis Henry	12/31/06	NE	21	4.9	0
102	Larry Moriarty	12/09/84	LAN	24	4.3	1
101	Chris Brown	09/26/04	Jac	23	4.4	1
101	Gary Brown	09/03/95	Jac	29	3.5	0
101	Earl Campbell	10/09/83	Den	19	5.3	1
101	Woody Campbell	11/12/67	Den	16	6.3	1

Yards	Player	Date	Орр	Att	Avg	TD
101	Ronnie Coleman	11/27/77	KC	15	6.7	0
101	Eddie George	12/03/00	Phi	32	3.2	0
101	Eddie George	12/16/02	NE	31	3.3	0
101	Hoyle Granger	09/09/67	KC	13	7.8	1
101	Chris Johnson	10/02/11	Cle	23	4.4	0
101	Allen Pinkett	09/08/91	Cin	21	4.8	1
101	Charley Tolar	09/09/61	Oak	18	5.6	1
101	Butch Woolfolk	11/03/85	KC	14	7.2	1
100	Chris Brown	09/11/04	Mia	16	6.3	0
100	Gary Brown	12/19/93	Pit	20	5.0	0
100	Eddie George	09/21/03	NO	29	3.4	1
100	Eddie George	09/20/98	NE	23	4.3	0
100	Paul Robinson	12/16/73	Cin	20	5.0	1
100	Mike Rozier	09/04/88	Ind	25	4.0	1
100	LenDale White	11/04/07	Car	31	3.2	1
100	Lorenzo White	09/06/92	Pit	13	7.7	0

TOP PERFORMANCES: 300-YARD PASSING GAMES

Yards	s Player	Date	Орр	Att	Cmp	Pct	TD	Int	Rate
527	Warren Moon	12/16/90	KC	45	27	60.0	3	0	123.1
492	Billy Volek	12/19/04	Oak	60	40	66.7	4	1	107.1
464	George Blanda	10/29/61	Buf	32	18	56.3	4	4	101.0
457	Jacky Lee	10/13/61	BPA	41	27	65.9	2	2	99.3
432	Warren Moon	11/10/91	Dal	56	41	73.2	0	0	95.2
426	Billy Volek	12/13/04	KC	43	29	67.4	4	0	130.6
423	Warren Moon	10/13/91	NYJ	50	35	70.0	2	2	92.3
421	Steve McNair	10/12/03	Hou	27	18	66.7	3	0	146.8
418	George Blanda	11/19/61	NYT	32	20	62.5	7	1	132.8
414	Warren Moon	12/23/89	Cle	51	32	62.7	2	i	93.1
413	Pete Beathard	09/09/68	KC	48	23	47.9	2	3	65.7
402	Ryan Fitzpatrick	12/15/13	Ari	58	36	62.1	4	2	91.3
399	Warren Moon	11/17/91	Cle	44	31	70.5	3	1	111.8
398	Steve McNair	09/29/02	Oak	46	32	69.6	2	4	74.4
398	Warren Moon	10/05/86	Det	38	21	55.3	1	3	67.7
397	Warren Moon	09/09/90	Atl	52	31	59.6	4	2	93.2
393			Buf		37		1	3	
388	George Blanda Ken Stabler	11/01/64	NYJ	68 51		54.4 64.7	4	3 4	58.0
		11/23/80			33			-	81.2
387	Vince Young	11/29/09	Ari	43	27	62.8	1	0	99.7
386	George Blanda	09/16/62	BPA	36	20	55.6	3	4	81.3
381	Warren Moon	10/28/90	NYJ	43	30	69.8	1	0	104.9
378	Jake Locker	09/23/12	Det	42	29	69.0	2	0	113.0
377	Gifford Nielsen	12/20/81	Pit	37	24	64.9	3	2	103.1
371	Marcus Mariota	11/08/15	NO	39	28	71.8	4	0	135.7
369	Warren Moon	10/14/90	Cin	33	21	63.6	5	1	128.7
369	Warren Moon	11/07/93	Sea	55	36	65.5	2	2	81.6
367	Marcus Mariota	09/27/15	Ind	44	27	61.4	2	2	84.2
366	George Blanda	11/13/60	LAC	55	31	56.4	3	4	64.7
365	Warren Moon	09/09/84	Ind	43	23	53.5	0	0	82.0
364	Warren Moon	12/22/85	Ind	40	22	55.0	2	2	81.7
361	Warren Moon	09/13/92	Ind	39	29	74.4	2	0	119.7
360	Steve McNair	10/05/03	NE	45	23	51.1	0	1	8.86
358	Matt Hasselbeck	09/18/11	Bal	42	30	71.4	1	1	95.1
356	Warren Moon	10/21/84	SF	33	25	75.8	2	2	105.1
355	Warren Moon	09/30/90	SD	46	27	58.7	2	1	88.6
355	Neil O'Donnell	10/03/99	SF	40	20	50.0	2	1	87.0
354	Dan Pastorini	10/20/74	StL	40	26	65.0	1	0	101.5
352	Chris Chandler	09/24/95	Cin	26	23	88.5	4	0	158.3
351	George Blanda	12/03/61	SD	33	20	60.6	4	1	123.9
350	George Blanda	12/17/61	Oak	31	18	58.1	4	2	110.2
350	Matt Hasselbeck	12/24/11	Jac	40	24	60.0	1	2	76.0
348	Archie Manning	09/04/83	GB	34	22	64.7	1	2	83.9
345	Zach Mettenberger	11/23/14	Phi	39	20	51.3	2	1	88.1
345	Warren Moon	11/05/89	Det	38	30	78.9	2	1	111.1
343	Steve McNair	11/27/05	SF	41	23	56.1	3	1	97.9
343	Warren Moon	11/04/90	LAN	43	26	60.5	1	2	74.1

Yards	s Player	Date	Орр	Att	Cmp	Pct	TD	Int	Rate
342	George Blanda	12/22/63	Oak	32	20	62.5	5	2	112.2
342	Warren Moon	10/25/92	Cin	40	27	67.5	2	1	100.2
342	Warren Moon	12/05/93	Atl	42	24	57.1	1	0	91.6
341	Steve McNair	09/12/99	Cin	32	21	65.6	3	1	119.4
340	Lynn Dickey	11/04/73	Bal	32	22	68.8	3	2	108.9
339	Warren Moon	12/15/85	Cle	48	22	45.8	2	2	66.2
338	Pete Beathard	11/16/69	Den	41	20	48.8	1	1	75.1
338	Cody Carlson	11/26/92	Det	33	24	72.7	1	2	90.2
338	Warren Moon	09/24/89	Buf	42	28	66.7	1	2	79.3
334	Steve McNair	11/25/01	Pit	37	23	62.2	2	2	87.0
334	Steve McNair	12/01/02	NYG	43	30	69.8	3	0	115.8
334	Warren Moon	10/06/91	Den	31	19	61.3	2	1	106.1
334	Billy Volek	11/14/04	Chi	44	27	61.4	2	i	90.5
331	Jacky Lee	11/25/60	BPA	38	21	55.3	1	0	93.2
330	Cody Carlson	12/13/92	GB	36	25	69.4	0	2	75.0
330	Warren Moon	12/08/85	NYG	47	26	55.3	2	2	73.9
330	Warren Moon	09/06/92	Pit	45	29	64.4	2	5	61.6
329	Dan Pastorini	10/17/76	SD	39	25	64.1	3	1	105.6
329	Don Trull	11/13/66	BPA	45	23	51.1	3	0	97.4
328	George Blanda	11/06/64	BPA	44	20	45.5	2	1	76.7
327	Warren Moon	11/29/87	Ind	44	24	54.5	3	2	82.3
326	Jake Locker	10/20/13	SF	41	25	61.0	2	1	92.1
324	Warren Moon	11/24/91	Pit	48	24	50.0	2	5	46.2
322	Warren Moon	11/18/90	Cle	32	24	75.0	5	0	146.1
321	Warren Moon	10/18/92	Den	39	23	59.0	2	1	91.9
320	Ryan Fitzpatrick	11/24/13	Oak	42	30	71.4	2	Ö	109.2
317	Warren Moon	10/15/89	Chi	26	16	61.5	2	2	97.8
315	Warren Moon	09/08/91	Cin	37	22	59.5	1	1	84.9
315	Jerry Rhome	12/13/70	Cin	54	27	50.0	2	2	65.0
314	Pete Beathard	10/20/69	NYJ	47	23	48.9	1	3	51.2
313	Marcus Mariota	11/06/16	SD	43	27	62.8	3	2	88.6
312	George Blanda	10/25/64	SD	37	22	59.5	1	2	73.3
311	Matt Hasselbeck	09/25/11	Den	36	27	75.0	2	0	119.1
310	Steve McNair	12/18/05	Sea	38	23	60.5	2	0	104.1
310	Warren Moon	11/09/86	Cin	44	25	56.8	1	0	86.4
310	Warren Moon	09/26/93	LAN	42	19	45.2	1	2	58.6
310	Warren Moon	09/13/87	LAN	43	21	48.8	2	2	68.9
310	Neil O'Donnell	09/19/99	Cle	40	31	77.5	1	0	107.3
309	Jake Locker	12/02/12	Hou	45	21	46.7	1	3	49.2
308	George Blanda	09/22/63	NYJ	37	25	67.6	1	2	79.6
308	George Blanda	11/07/65	Oak	60	27	45.0	2	3	51.3
308	Steve McNair	12/08/96	Jac	37	24	64.9	1	1	88.6
308	Warren Moon	09/23/90	Ind	39	29	74.4	3	i	111.9
306	Marcus Mariota	11/16/17	Pit	33	22	66.7	1	4	66.8
306	Marcus Mariota	10/16/17	Ind	32	23	71.9	1	1	99.2
306	Warren Moon	12/16/84	Cle	31	19	61.3	0	0	94.3
							-	-	

TOP PERFORMANCES: 300-YARD PASSING GAMES

Yard	s Player	Date	Орр	Att	Cmp	Pct	TD	Int	Rate
305	Vince Young	11/19/07	Den	41	26	63.4	1	2	73.7
304	George Blanda	10/24/65	KC	33	19	57.6	5	0	128.0
304	Warren Moon	10/26/86	LAA	46	18	39.1	0	4	26.0
303	George Blanda	09/25/66	Buf	54	23	42.6	2	5	34.7
303	Warren Moon	12/02/84	Pit	45	27	60.0	1	3	59.8
302	Steve McNair	12/09/01	Min	33	25	75.8	2	0	123.5
300	George Blanda	10/02/66	Den	37	15	40.5	5	2	86.7
300	Archie Manning	09/18/83	Pit	35	16	45.7	1	4	45.8
300	Warren Moon	11/26/90	Buf	22	16	72.7	2	0	145.1
300	Kerry Collins	01/02/11	Ind	39	28	71.8	2	0	111.1

TOP PERFORMANCES: 100-YARD RECEIVING GAMES

Yards	Player	Date	Орр	Rec	Avg	TD	Yards	Player	Date	Орр	Rec	Avg	TD
272	Charlie Hennigan	10/13/61	BPA	13	20.9	1	141	Drew Hill	12/23/89	Cle	10	14.1	2
245	Haywood Jeffires	12/16/90	KC	9	27.2	1	140	Bill Groman	10/16/60	DLT	10	14.0	1
233	Drew Bennett	12/13/04	KC	12	19.4	3	139	Dave Casper (TE)	12/20/81	Pit	6	23.2	3
232	Charlie Hennigan	10/29/61	Buf	9	25.8	2	139	Willard Dewveall (TE)	11/25/62	SD	3	46.3	2
225	Kenny Britt	10/24/10	Phi	7	32.1	3	139	Drew Hill	11/13/88	Sea	8	17.4	1
214	Charlie Hennigan	12/03/61	SD	10	21.4	3	139	Haywood Jeffires	11/28/93	Pit	7	19.9	1
210	Drew Hill	12/22/85	Ind	9	23.3	2	138	Charlie Hennigan	10/17/64	NYJ	8	17.3	1
202	Charlie Hennigan	09/16/62	BPA	8	25.3	2	138	Drew Hill	10/26/86	LAA	7	19.7	0
197	Tim Smith	09/04/83	GB	8	24.6	1	138	Billy Johnson	12/18/77	Cin	6	23.0	1
188	Charlie Hennigan	09/27/64	Den	11	17.1	0	137	Willard Dewveall (TE)	12/22/63	Oak	7	19.6	2
186	Charlie Hennigan	09/22/63	NYJ	9	20.7	1	137	Derrick Mason	12/14/03	Buf	9	15.2	0
186	Haywood Jeffires	10/13/91	NYJ	13	14.3	0	136	Kenny Britt	09/11/11	Jax	5	27.2	2
186	Derrick Mason	01/06/02	Cin	9	20.7	2	136	Ken Burrough	10/17/76	SD	5	27.2	2
185	Drew Hill	11/09/86	Cin	10	18.5	0	135	Kenny Britt	09/18/11	Bal	9	15.0	1
182	Charley Frazier	09/19/65	BPA	6	30.3	2	135	Webster Slaughter	11/07/93	Sea	9	15.0	1
182	Bill Groman	11/20/60	Den	3	60.7	2	134	Bill Groman	11/05/61	Den	3	44.7	2
181	Charlie Hennigan	11/29/64	BPA	12	15.1	0	134	Drew Hill	11/29/87	Ind	7	19.1	2
180	Ken Burrough	11/06/77	Chi	6	30.0	2	133	Curtis Duncan	10/18/92	Den	5	26.6	0
179	Mike Montgomery	10/20/74	StL	9	19.9	1	133	Charlie Hennigan	09/14/63	Den	4	33.3	0
177	Ken Burrough	11/02/75	KC	7	25.3	2	133	Derrick Mason	12/01/03	NYJ	11	12.1	1
177	Derrick Mason	10/12/03	Hou	6	29.5	3	132	Drew Hill	10/27/85	StL	6	22.0	1
171	Bill Groman	11/25/60	BPA	9	19.0	1	132	Alvin Reed (TE)	10/27/68	Buf	4	33.0	2
169	Jared Cook (TE)	12/24/11	Jac	8	21.1	1	132	Kendall Wright	11/30/14	Hou	7	18.9	1
167	Tim Smith	12/16/84	Cle	7	23.9	0	131	Sid Blanks (RB)	09/12/64	SD	13	10.1	0
162	Kevin Dyson	09/12/99	Cin	9	18.0	2	131	Nate Washington	09/22/13	SD	8	16.4	0
160	Drew Bennett	12/19/04	Oak	13	12.3	2	130	Curtis Duncan	11/18/90	Cle	7	18.6	1
160	Charlie Hennigan	11/01/64	Buf	12	13.3	0	130	Charlie Hennigan	10/17/65	Den	7	18.6	0
159	Tim Smith	09/16/84	SD	5	31.8	1	130	Butch Woolfolk (RB)	12/01/85	Cin	9	14.4	1
158	Charley Frazier	11/13/66	BPA	6	26.3	2 1	130	Nate Washington	12/11/11	NO	6 5	21.7	1
156 155	Ernest Givins	11/16/86	Pit	8 5	19.5	0	129 129	Ken Burrough	12/21/75	Cle		25.8	1 1
155	Delanie Walker	11/23/14	Phi	5 5	31.0		129	Mac Haik	12/07/68	Buf	6	21.5	0
155	Ernest Givins	10/05/86	Det	5 7	31.0 22.1	0 2	1	Drew Hill	12/01/85	Cin	7 6	18.4 21.5	
155 154	Bill Groman	11/06/60	Den	<i>7</i> 5	30.8	3	129 128	Drew Hill Kenny Britt	10/27/91 12/19/10	Cin Hou	6	21.3	1 0
152	Charley Frazier Bill Groman	10/02/66 11/19/61	Den NYT	5	30.6	3	128	Kenny Britt	11/29/09	Ari	7	18.3	1
151	Ernest Givins	10/06/91	Den	5	30.4	0	128	Charley Frazier	09/25/66	Buf	6	21.3	1
150	Dave Casper (TE)	11/30/80	Cle	7	21.4	1	128	Ernest Givins	10/08/89	NE	5	25.6	0
150	Bill Groman	12/18/60	BPA	7	21.4	0	128	Drew Hill	10/06/89	Chi	5	25.6	1
150	Jerry LeVias	11/16/69	Den	7	21.4	1	128	Mike Holston	12/20/81	Pit	5	25.6	0
150	Tim Smith	12/11/83	Cle	7	21.4	2	127	Billy Parks	11/04/73	Bal	5	25.4	1
150	Kendall Wright	12/11/03	Ari	12	12.5	0	127	Chris Sanders	12/08/96	Jac	7	18.1	0
148	Drew Bennett	11/14/04	Chi	6	24.7	1	126	Ernest Givins	11/22/87	Cle	3	42.0	1
148	Drew Hill	10/30/88	Was	9	16.4	3	125	Tim Smith	12/15/85	Cle	7	17.9	1
147	Justin Gage	11/16/08	Jac	4	36.8	2	124	Drew Bennett	12/05/04	Ind	3	41.3	3
147	Chris Sanders	11/26/95	Den	5	29.4	2	124	Delanie Walker	11/13/16	GB	9	13.8	1
147	Tim Smith	09/25/83	Buf	11	13.4	0	124	Oliver Williams	10/18/87	NE	9	13.8	1
145	Ken Burrough	11/03/74	NYJ	7	20.7	0	124	Roydell Williams	10/10/07	Hou	5	24.8	0
145	Charlie Hennigan	09/09/62	Buf	10	14.5	2	124	Butch Woolfolk (RB)	10/06/85	Den	8	15.5	1
145	Charlie Hennigan	10/25/64	SD	8	18.1	2	123	Ken Burrough	11/18/79	Cin	6	20.5	0
144	Drew Hill	11/17/91	Cle	11	13.1	2	123	Bill Groman	10/22/61	DLT	4	30.8	2
143	Kenny Britt	12/09/12	Ind	8	17.9	0	123	Charlie Hennigan	12/17/61	Oak	5	24.6	0
143	Charley Frazier	11/06/64	BPA	9	15.9	1	123	Charlie Hennigan	11/19/61	NYT	8	15.4	1
143	Charlie Joiner	12/13/70	Cin	6	23.8	2	123	Charlie Hennigan	09/28/63	Buf	8	15.4	3
143	Yancey Thigpen	10/03/99	SF	6	23.8	1	123	Drew Hill	09/23/90	Ind	10	12.3	0
142	Delanie Walker	09/14/14	Dal	10	14.2	1	123	Webster Slaughter	12/24/94	NYJ	8	15.4	0
_				-			1			-	-		-

TOP PERFORMANCES: 100-YARD RECEIVING GAMES

Yards	Player	Date	Opp	Rec	Avg	TD	Yards	Player	Date	Opp	Rec	Avq	TD
122	Ken Burrough	12/19/71	SD	4	30.5	1	108	Ronnie Harmon (RB)	11/10/96	NO	7	15.4	1
122	Billy Cannon (RB)	11/19/61	NYT	7	17.4	3	108	Charlie Hennigan /	10/22/61	DLT	4	27.0	1
122	Charlie Hennigan	12/08/63	BPA	9	13.6	2	108	Webster Slaughter	12/05/93	Atl	8	13.5	1
122	Haywood Jeffires	11/24/91	Pit	8	15.3	1	108	Tim Smith	12/02/84	Pit	7	15.4	0
122	Jerry LeVias	10/26/69	Den	4	30.5	1	107	Ken Burrough	10/10/76	Den	5	21.4	0
122	Derrick Mason	12/02/01	Cle	3	40.7	2	107	Billy Cannon (RB)	12/02/62	Den	5	21.4	2
122	Rishard Matthews	11/20/16	Ind	9	13.6	0	107	Ernest Givins	09/26/93	LAN	3	35.7	1
122	Alvin Reed (TE)	09/29/68	Oak	8	15.3	0	107	Drew Hill	11/15/87	Pit	4	26.8	1
121	Derrick Mason	12/19/04	Oak	9	13.4	1	107	Derrick Mason	12/16/01	GB	8	13.4	1
120	Dave Casper (TE)	12/21/80	Min	7	17.1	1	107	Alvin Reed (TE)	09/09/68	KC	4	26.8	0
120	Tim Smith	12/08/85	NYG	7	17.1	1	107	Tim Smith `	11/11/84	KC	8	13.4	0
120	Butch Woolfolk (RB)	09/08/85	Mia	3	40.0	1	107	Damian Williams	11/13/11	Car	5	21.4	1
119	Charley Frazier	11/20/66	Buf	4	29.8	1	106	Drew Bennett	09/10/06	NYJ	8	13.3	0
119	Ernest Givins	12/18/88	Cle	6	19.8	0	106	Ken Burrough	12/03/72	Atl	4	26.5	0
119	Dorial Green-Beckham	12/06/15	Jax	5	23.8	1	106	Charley Frazier	10/20/63	Buf	3	35.3	1
119	Charlie Hennigan	09/19/64	Oak	7	17.0	1	106	Bill Groman	10/09/60	NYT	6	17.7	0
119	Alvin Reed (TE)	10/20/69	NYJ	7	17.0	0	106	Gary Wellman	01/02/94	NYJ	8	13.3	0
118	Ernest Givins	11/20/88	Pho	5	23.6	2	106	Lorenzo White (RB)	09/13/92	Ind	4	26.5	1
118	Derrick Mason	09/15/02	Dal	7	16.9	0	105	Mike Barber (TE)	11/10/80	NE	3	35.0	1
117	Ken Burrough	11/04/73	Bal	7	16.7	0	105	Drew Bennett	09/21/03	NO	8	13.1	1
117	Ernest Givins	09/13/87	LAN	6	19.5	1	105	Kenny Britt	10/04/09	Jac	7	15.0	0
117	Bill Groman	11/12/61	BPA	6	19.5	1	105	Chris Brown (RB)	11/27/05	SF	3	35.0	1
117	Haywood Jeffires	09/06/92	Pit	7	16.7	0	105	Rishard Matthews	12/18/16	KC	4	26.3	0
117	Nate Washington	12/22/13	Jac	6	19.5	1	105	Carl Pickens	09/24/00	Pit	2	52.5	0
117	Nate Washington	11/21/10	Was	5	23.4	0	105	Bo Scaife (TE)	09/07/08	Jac	6	17.5	0
117	Nate Washington	10/31/10	SD	4	29.3	1	105	Nate Washington	09/29/13	NYJ	4	26.3	2
116	Derrick Mason	12/01/02	NYG	12	9.7	1	105	Lorenzo White (RB)	12/20/92	Cle	6	17.5	0
116	Ben Troupe (TE)	12/18/05	Sea	6	19.3	0	104	Kevin Dyson	09/10/00	KC	6	17.3	1
115	Drew Bennett	11/12/06	Bal	6	19.2	0	104	Justin Gage	12/30/07	Ind	7	14.9	0
115	Bill Groman	09/11/60	Oak	6	19.2	1	104	Justin Gage	12/21/08	Pit	5	20.8	1
115	Nate Washington	11/20/11	Atl	9	12.8	2	104	Ernest Givins	10/16/88	Pit	5	20.8	1
114	Jim Beirne	11/09/69	Cin	6	19.0	2	104	Leonard Harris	10/11/87	Cle	6	17.3	0
114	Billy Cannon (RB)	12/10/61	NYT	5	22.8	2	104	Charlie Hennigan	11/15/64	Oak	6	17.3	0
114	Drew Hill	12/21/86	Buf	5	22.8	0	104	Billy Johnson	11/28/76	Atl	5	20.8	1
114	Justin Hunter	12/08/13	Den	4	28.5	1	104	Derrick Mason	09/19/04	Ind	8	13.0	0
114	Derrick Mason	11/25/01	Pit	7	16.3	0	104	Chris Sanders	09/24/95	Cin	2	52.0	2
114	Rishard Matthews	01/01/17	Hou	9	12.7	1	103	Jim Beirne	11/28/68	KC	4	25.8	1
114	Bob McLeod (TE)	12/09/62	Oak	5	22.8	1	103	Drew Hill	12/08/85	NYG	6	17.2	0
113	Drew Bennett	12/10/06	Hou	6	18.8	0	103	Haywood Jeffires	09/11/94	Dal	6	17.2	0
113	Dorial Green-Beckham	12/20/15	NE	6	18.8	0	103	Derrick Mason	10/01/00	NYG	6	17.2	1
113	Charlie Hennigan	09/09/61	Oak	4	28.3	1	103	Jared Cook (TE)	12/18/11	Ind	9	11.4	0
113	Charlie Hennigan	11/25/60	BPA	7	16.1	0	103	Kendall Wright	11/24/13	Oak	6	17.2	1
113	Drew Hill	11/24/88	Dal	9	12.6	1	102	Dave Casper (TE)	12/19/82	Phi	5	20.4	1
114	Rishard Matthews	11/16/17	Pit	5	22.6	1	102	Willie Frazier (TE)	11/06/64	BPA	2	51.0	1
112	Ken Burrough	12/14/75	Oak	4	28.0	2	102	Ernest Givins	11/23/86	Ind	7	14.6	0
112	Pat Coleman	09/25/94	Cin	4	28.0	0	102	Bill Groman	10/23/60	NYT	5	20.4	3
112	Kevin Dyson	11/25/01	Pit	4	28.0	1	102	Drew Hill	11/26/90	Buf	6	17.0	0
112	John White (TE)	09/24/61	SD	6	18.7	1	102	Drew Hill	12/13/87	NO	4	25.5	0
112	Nate Washington	09/23/12	Det	3	37.3	1	102	Chris Sanders	12/01/96	NYJ	3	34.0	1
111	Ken Burrough	10/26/75	Det	3	37.0	1	102	Tim Smith	09/09/84	Ind	6	17.0	0
111	Charlie Hennigan	11/22/64	KC	8	13.9	2	102	Yancey Thigpen	09/27/98	Jac	6	17.0	2
110	Kevin Dyson	12/02/01	Cle	6	18.3	0	102	Nate Washington	12/14/14	NYJ	6	17.0	0
110	Charlie Hennigan	11/13/60	LAC	8	13.8	0	101	Ernest Givins	10/14/90	Cin	6	16.8	1
110	Jerry LeVias	12/06/69	NYJ	9	12.2	1	101	Bill Groman	12/10/61	NYT	5	20.2	0
110	Webster Slaughter	09/18/94	Buf	4	27.5	0	101	Bill Groman	12/11/60	Buf	3	33.7	1
109	Drew Bennett	10/03/04	SD	9	12.1	0	101	Charlie Hennigan	10/01/61	DLT	3	33.7	1
109	Ken Burrough	11/11/79	Oak	3	36.3	2	101	Charlie Hennigan	09/07/63	Oak	7	14.4	1
109	Eddie George (RB)	11/26/00	Jac	7	15.6	0	101	Drew Hill	11/05/89	Det	9	11.2	1
109	Ernest Givins	09/09/90	Atl	4	27.3	2	101	Drew Hill	11/08/87	SF	4	25.3	0
109	Bill Groman	10/13/61	BPA	5	21.8	1	101	Mike Holston	11/29/81	Atl	8	12.6	1
109	Charlie Hennigan	09/24/61	SD	6	18.2	0	101	Roy Hopkins (RB)	11/08/70	KC	6	16.8	0
109	Charlie Hennigan	10/08/61	Buf	4	27.3	0	101	Brandon Jones	12/24/06	Buf	5	20.2	1
109	Drew Hill	12/20/87	Pit	4	27.3	2	101	Jerry LeVias	11/29/70	Den	3	33.7	2
109	Drew Hill	12/27/87	Cin	6	18.2	0	101	Jerry LeVias	11/23/69	Mia	4	25.3	1
109	Justin Hunter	11/24/13	Oak	6	18.2	1	101	Chris Sanders	10/18/98	Cin	3	33.7	0
109	Derrick Mason	09/08/02	Phi	7	15.6	0	101	Tim Smith	10/21/84	SF	6	16.8	1
109	Delanie Walker	11/19/15	Jac	8	13.6	0	101	Kendall Wright	09/13/15	TB	4	25.3	1
108	Willard Dewveall (TE)	12/17/61	Oak	3	36.0	2	100	Dave Casper (TE)	11/28/82	NE	6	16.7	1
108	Ernest Givins	09/11/88	LAA	9	12.0	1	100	Curtis Duncan	12/13/92	GB	6	16.7	0
108	Ernest Givins	12/14/86	Min	6	18.0	1	100	Charley Frazier	09/03/66	Den	6	16.7	3

TOP PERFORMANCES: 100-YARD RECEIVING GAMES

Yards	Player	Date	Орр	Rec	Avg	TD
100	Ernest Givins	10/25/92	Cin	8	12.5	1
100	Ernest Givins	11/26/92	Det	4	25.0	0
100	Bill Groman	10/29/61	Buf	2	50.0	2
100	Drew Hill	11/20/88	Pho	5	20.0	1
100	Chris Johnson (RB)	11/15/09	Buf	9	11.1	0
100	Charlie Joiner	10/25/70	SD	5	20.0	1
100	Chris Sanders	12/19/99	Atl	5	20.0	1
100	Chris Sanders	12/14/97	Bal	7	14.3	0

Yards	Player	Date	Opp	Rec	Avg	TD
100	Chris Sanders	10/13/96	Atl	4	25.0	1
100	Frank Wycheck (TE)	10/21/01	Det	7	14.3	1

CAREER 100-YARD RECEIVING GAMES

	PAREEN 100 TAI	AD INCCEIVE
No.	Player	W-L-T
26	Charlie Hennigan	12-14-0
24	Drew Hill	15-9-0
18	Ernest Givins	7-11-0
14	Ken Burrough	12-2-0
13	Derrick Mason	7-6-0
10	Tim Smith	3-7-0
9	Drew Bennett	
		3-6-0
9	Nate Washington	4-5-0
8	Charles Frazier Bill Groman	3-5-0
8		8-0-0
8	Chris Sanders	6-2-0
7	Kenny Britt	4-3-0
6	Haywood Jeffires	3-3-0
5	Jerry LeVias	3-1-1
5	Kendall Wright	3-2-0
4	Kevin Dyson	3-1-0
4	Rishard Matthews	2-2-0
4	Alvin Reed	1-3-0
4	Webster Slaughter	2-2-0
4	Delanie Walker	1-3-0
3	Curtis Duncan	1-2-0
3	Justin Gage	3-0-0
2	Mike Barber	2-0-0
2	Jim Bierne	0-1-1
2	Jared Cook	1-1-0
2	Willard Dewveall	1-1-0
2	Dorial Green-Beckham	1-1-0
2	Justin Hunter	1-1-0
2	Billy Johnson	2-0-0
2	Charlie Joiner	0-1-1
2	Yancey Thigpen	0-2-0
2	Lorenzo White	2-0-0
2	Butch Woolfolk	1-1-0
1	Sid Blanks	0-1-0
1	Chris Brown	1-0-0
1	Pat Coleman	1-0-0
1	Willie Fraizer	1-0-0
1	Eddie George	0-1-0
1	Mac Haik	1-0-0
1	Ronnie Harmon	1-0-0
1	Leonard Harris	1-0-0
1	Mike Holston	0-1-0
1	Roy Hopkins	0-1-0
1	Chris Johnson	1-0-0
1	Brandon Jones	1-0-0
1	Mike Montgomery	0-1-0
1	Dave Parks	1-0-0
1	Carl Pickens	1-0-0
1	Bo Scaife	1-0-0
1	Ben Troupe	0-1-0
1	Gary Wellman	1-0-0
1	John White	0-1-0
1	Damian Williams	1-0-0
1	Oliver Williams	0-1-0
1	Roydell Williams	1-0-0
1	Frank Wycheck	1-0-0
-		

CAREER 100-YARD RUSHING GAMES

No.	Player	W-L-T
39	Earl Campbell	28-11-0
36	Eddie George	30-6-0
35	Chris Johnson	26-9-0
11	Hoyle Granger	8-2-1
8	Mike Rozier	6-2-0
7	Chris Brown	4-3-0
7	LenDale White	6-1-0
7	Lorenzo White	4-3-0
6	Gary Brown	6-0-0
6	Ronnie Coleman	5-1-0
6	DeMarco Murray	4-2-0
6	Charlie Tolar	6-0-0
6	Travis Henry	3-3-0
5	Billy Cannon	5-0-0
3	Rob Carpenter	2-1-0
3 2 2 2 2 2 2	Larry Moriarty	2-1-0
3	Dave Smith	3-0-0
2	Sid Blanks	2-0-0
2	Woody Campbell	2-0-0
2	Derrick Henry	2-0-0
2	Allen Pinkett	2-0-0
2	Rodney Thomas	2-0-0
	Ode Burrell	0-1-0
1	Joe Dawkins	0-1-0
1	Don Hardeman	1-0-0
1	Skip Hicks	1-0-0
1	Roy Hopkins	1-0-0
1	Marcus Mariota	1-0-0
1	Paul Robinson	0-1-0
1	Fred Willis	0-1-0
1	Butch Woolfolk	1-0-0

CAREER 300-YARD PASSING GAMES

No.	Player	W-L-T	No.	Player	W-L-T
38	Warren Moon	20-18-0	1	Pete Beathard	0-0-1
15	George Blanda	5-10-0	1	Chris Chandler	1-0-0
10	Steve McNair	4-6-0	1	Kerry Collins	0-1-0
5	Marcus Mariota	2-3-0	1	Lynn Dickey	1-0-0
3	Matt Hasselbeck	3-0-0	1	Zach Mettenberger	0-1-0
3	Jake Locker	1-2-0	1	Gifford Nielsen	1-0-0
3	Billy Volek	0-3-0	1	Jerry Rhome	0-1-0
3	Dan Pastorini	0-3-0	1	Ken Stabler	0-1-0
2	Cody Carlson	1-1-0	1	Don Trull	0-1-0
2	Ryan Fitzpatrick	1-1-0			
2	Jacky Lee	1-0-1			
2	Archie Manning	0-2-0			
2	Neil O'Donnell	1-1-0			
2	Vince Young	1-1-0			

TOP PERFORMANCES BY TEAMMATES

GAMES WITH MORE THAN ONE 100-YARD RUSHER

Dec. 15, 1962	@ New York, Billy Cannon (9-103) and Charlie Tolar (29-107)
Nov. 12, 1967	@ Denver, Woody Campbell (16-101) and Hoyle Granger (22-142)
Dec. 3, 1967	vs. Miami, Woody Campbell (18-141) and Hoyle Granger (25-111)
Sep. 28, 1975	vs. San Diego, Ronnie Coleman (16-112) and Don Hardeman (27-107)
Nov. 27, 1977	vs. Kansas City, Rob Carpenter (14-149) and Ronnie Coleman (15-101)
Oct. 19, 2008	@ Kansas City, Chris Johnson (18-168) and LenDale White (17-149)
Nov. 27, 2008	@ Detroit, Chris Johnson (16-125) and LenDale White (23-106)

GAMES WITH MORE THAN ONE 100-YARD RECEIVER

Nov. 25, 1960	@ Boston, Bill Groman (9-171) and Charlie Hennigan (7-113)
Sep. 24, 1961	@ San Diego, Charlie Hennigan (6-109) and John White (6-112)
Oct. 13, 1961	@ Boston, Bill Groman (8-148) and Charlie Hennigan (13-272)
Oct. 22, 1961	vs. Dallas, Bill Groman (4-123) and Charlie Hennigan (4-108)
Sep. 12, 1964	@ San Diego, Sid Banks (12-131) and Charlie Hennigan (7-104)
Nov. 6, 1964	@ Boston, Charles Frazier (9-143) and Willie Frazier (2-102)
Nov. 4, 1973	@ Baltimore, Ken Burrough (7-117) and Dave Parks (5-127)
Nov. 20, 1978	vs. Miami, Mike Barber (4-112) and Ken Burrough (6-103)
Nov. 20, 1988	vs. Phoenix, Ernest Givens (5-118) and Drew Hill (5-100)
Nov. 25, 2001	vs. Pittsburgh, Kevin Dyson (4-112) and Derrick Mason (7-114)
Dec. 2, 2001	@ Cleveland, Kevin Dyson (6-110) and Derrick Mason (3-122)
Dec. 19, 2004	@ Oakland, Derrick Mason (9-121) and Drew Bennett (13-160)
Nov. 24, 2013	@ Oakland, Justin Hunter (6-109) and Kendall Wright (6-103)

GAMES WITH 300-YARD PASSER, TWO 100-YARD RECEIVERS

Nov. 25, 1960	at Boston, Jackie Lee (331 yards passing), Bill Groman (171 receiving), Charlie Hennigan (113 receiving)
Oct. 13, 1961	at Boston, Jacky Lee (457 yards passing), Charlie Hennigan (272 receiving), Bill Groman (148 receiving)
Nov. 6, 1964	at Boston, George Blanda (328 yards passing), Charles Frazier (143 receiving), Willie Frazier (102 receiving)
Nov. 4, 1973	at Baltimore, Lynn Dickey (340 yards passing), Dave Parks (127 receiving), Ken Burrough (117 receiving)
Nov. 25, 2001	vs. Pittsburgh, Steve McNair (334 yards passing), Derrick Mason (114 receiving), Kevin Dyson (112 receiving)
Dec. 19, 2004	at Oakland, Billy Volek (492 yards passing), Drew Bennett (160 receiving), Derrick Mason (121 receiving)
Nov. 24, 2013	at Oakland, Ryan Fitzpatrick (320 yards passing), Justin Hunter (109 receiving), Kendall Wright (103 receiving)

TOP PERFORMANCES BY TEAMMATES

GAMES WITH 100-YARD RUSHER, 100-YARD RECEIVER & 300-YARD PASSER

Dec. 17, 1961 at Oakland, George Blanda (350 yards passing), Billy Cannon (145 rushing), Charlie Hennigan (123 receiving), Willard Dewveall (108 receiving)

Sep. 4, 1983 vs. Green Bay, Archie Manning (348 yards passing), Earl Campbell (123 rushing), Tim Smith (197 receiving)

Nov. 29, 1987 at Indianapolis, Warren Moon (327 yards passing), Mike Rozier (122 rushing), Drew Hill (134 receiving)

vs. Buffalo, Warren Moon (300 yards passing), Lorenzo White (125 rushing), Drew Hill (102 receiving)

vs. Pittsburgh, Warren Moon (330 yards passing), Lorenzo White (100 rushing) and Haywood Jeffires (117 receiving)

Nov. 29, 2009 vs. Arizona, Vince Young (387 yards passing), Chris Johnson (154 rushing) and Kenny Britt (128 receiving)

Sep. 6, 1992

LARGEST WIN/LOSS MARGINS LARGEST MARGIN OF VICTORY LARGEST MARGIN OF DEFEAT **MARGIN** DATE **OPPONENT MARGIN** DATE **OPPONENT SCORE SCORE** 9/9/61 **OAKLAND** 10/18/09 55 points 55-0 59 points 59-0 at New England 2. 47 points 47-0 11/6/77 **CHICAGO** 54 points 61-7 12/17/89 at Cincinnati 2. 3. 44 points 58-14 12/9/90 **CLEVELAND** 3. 48 points 55-7 12/23/12 at Green Bay 4. 42 points 55-13 11/5/61 at Denver 44 points 44-0 11/1/70 at St. Louis 5. 40 points 47-7 12/13/09 ST. LOUIS 44 points 61-17 12/17/72 CINCINNATI 6. 39 points 56-17 10/14/62 N.Y. TITANS 6. 43 points 57-14 10/1/17 at Houston 7. 42 points 38 points 9/3/66 **DENVER** 11/1/63 at Boston 7. 45-7 45-3 8. 37 points 47-10 11/27/08 at Detroit 42 points 52-10 12/20/70 at Dallas 45-3 at N.Y. Jets 9. 36 points 49-13 11/19/61 N.Y. TITANS 42 points 9/18/88 10.35 points 41-6 12/11/88 **CINCINNATI** 10.41 points 55-14 11/6/83 **CINCINNATI** 35 points 38-3 11/14/93 at Cincinnati 41 points 51-10 10/13/74 at Minnesota 12.34 points 37-3 12.39 points 9/18/66 at N.Y. Jets 11/11/12 at Miami 52-13 at N.Y. Titans 34 points 44-10 12/15/62 13.34 points 34-0 10/9/72 **OAKLAND** 13.32 points 35-3 12/10/00 **CINCINNATI** 34 points 34-0 11/26/89 at Kansas City 35-3 10/23/11 **HOUSTON** 32 points 10/27/91 **CINCINNATI** 34 points 41-7 32 points 10/1/89 16.33 points **CLEVELAND** 39-7 MIAMI 40-7 11/22/87 33 points 40-7 9/17/06 at San Diego



HISTORY

2017 SEASON (9-7 REGULAR SEASON, 1-1 PLAYOFFS) · 2ND PLACE AFC SOUTH

DATE	OPPONENT	SCORE	W/L	ATT
Sep. 10	OAKLAND	16-26	L	69,089
Sep. 17	at Jacksonville	37-16	W	61,709
Sep. 24	SEATTLE	33-27	W	69,127
Oct. 1	at Houston	14-57	L	71,804
Oct. 8	at Miami	10-16	L	65,135
Oct. 16	INDIANAPOLIS	36-22	W	63,888
Oct. 22	at Cleveland	12-9*	W	59,061
Nov. 5	BALTIMORE	23-20	W	67,322
Nov. 12	CINCINNATI	24-20	W	67,432
Nov. 16	at Pittsburgh	17-40	L	60,703
Nov. 26	at Indianapolis	20-16	W	62,207
Dec. 3	HOUSTON	24-13	W	62,758
Dec. 10	at Arizona	7-12	L	64,153
Dec. 17	at San Francisco	23-25	L	70,133
Dec. 24	L.A. RAMS	23-27	L	60,097
Dec. 31	JACKSONVILLE	15-10	W	65,501
Jan. 6	at Kansas City	22-21	W	73,319
Jan. 13	at New England	14-35	L	65,878

* Overtime

BY PERIODS Team

	TITANS	OPP
Total First Downs	290	323
Rushing	97	68
Passing	157	231
Penalty	36	24
3rd Down: Made/Att	71/202	78/214
3rd Down Pct.	35.1	36.4
4th Down: Made/Att	5/10	10/16
4th Down Pct.	50.0	62.5
Possession Avg.	29:51	30:09
Total Net Yards	5024	5248
Avg. Per Game	314.0	328.0
Total Plays	974	1046
Avg. Per Play	5.2	5.0
Net Yards Rushing	1833	1420
Avg. Per Game	114.6	88.8
Total Rushes	443	398
Net Yards Passing	3191	3828
Avg. Per Game	199.4	239.3
Sacked/Yards Lost	35/203	43/272
Gross Yards	3394	4100
Att./Completions	496/306	605/369
Completion Pct.	61.7	61.0
Had Intercepted	17	12
Punts/Average	75/49.7	75/48.2
Net Punting Avg.	75/44.6	75/42.8
Penalties/Yards	85/785	119/942
Fumbles/Ball Lost	10/8	23/9
Touchdowns	33	36
Rushing	18	5
Passing	14	27
Returns	1	4

Opponents		71	98	4	9 13	8	0	356
SCORING	TD	RU	PA	RT	PAT	FG	s	TP
Succop	0	0	0	0	31/33	35/42	0	136
Murray	7	6	1	0			0	42
Henry	6	5	1	0			0	36
Mariota	5	5	0	0			0	30
Matthews	4	0	4	0			0	24
Walker	4	1	3	0			0	24
J. Smith	2	0	2	0			0	12
Decker	1	0	1	0			0	6
Fowler	1	1	0	0			0	6
Supernaw	1	0	1	0			0	6
Taylor	1	0	1	0			0	6
Woodyard	1	0	0	1			0	6
Team	33	18	14	1	31/33	35/42	0	334
Opponents	36	5	27	4	29/34	37/41	0	356

103

2-Pt Conversions: TM 0-0, OPP 0-2

FUM/Lost: Cassel 2/2, Walker 2/2, Mariota 2/1, Davis 1/1, Jackson 1/1, Murray 1/1, Henry 1/0

RUSHING	No	Yds	Avg	Lg	TD
Henry	176	744	4.2	75t	5
Murray	184	659	3.6	75t	6
Mariota	60	312	5.2	34t	5
Jackson	5	55	11.0	20	0
Taylor	8	43	5.4	17	0

(D / INDO	CLAIL	-)-		, 1 1 1	LHIC	,,,,,,,,,,,,,,,,,,,,,,,,,,,,,,,,,,,,,,,	-1111
Fluellen			4	21	5.3	10	0
Fowler			2	4	2.0	3t	1
Weems			1	0	0.0	0	0
Walker			2	-2	-1.0	1t	1
Matthews			1	-3	-3.0	-3	0
Team				1833	4.1	75t	18
Opponents				1420	3.6	34	5
оррононю					0.0	•	•
RECEIVING			No	Yds	Avg	Lg	TD
Walker			74	807	10.9	42	3
Decker			54	563	10.4	29	1
Matthews			53	795	15.0	75t	4
Murray			39	266	6.8	18	1
Davis			34	375	11.0	37	0
J. Smith			18	157	8.7	32t	2
Taylor			16	231	14.4	53t	
Henry			11	136	12.4	66t	1
Supernaw			4	39	9.8	20	1
Stocker			1	12	12.0	12	0
Douglas			1	8	8.0	8	0
Weems			1	5	5.0	5	0
Team				3394	11.1	75t	14
Opponents			369	4100	11.1	80t	27
INTERCEPTI	ONS		No	Yds	Avg	Lg	TD
Byard			8	130	16.3	33	0
T. Smith			1	14	14.0	14	0
Searcy			1	8	8.0	8	0
Riley			1	2	2.0	2	0
Sims			1	0	0.0	0	0
Team			12	154	12.8	33	0
Opponents			17	262	15.4	41	2
PUNTING	No	Yds	Avg	Net	тв	In I	_g B
Vorn	75	2720	40.7				74 0

Kern	75	3728	49.7	44.6	5	28	74	0_	
Team	75	3728	49.7	44.6	5	28	74	0	
Opponents	75	3617	48.2	42.8	5	21	64	0	
PUNT RETUR	INS	No	FC	Yds	Avg	Lg	1	TD	
Jackson		34	9	290	8.5	46	3	0	
Weems		2	0	15	7.5	13	3	0	
Team		36	9	305	8.5	46	3	0	
Opponents		41	9	286	7.0	23	3	0	
KICKOFF RETURNS No Yds Ava La TE									
	IUKI	NO			Avg	Lg		TD	
Jackson			25	578	23.1	57		0	
Weems			2	18	9.0	18	3	0	
Decker			1	22	22.0	22	2	0	
Team			28	618	22.1	57	7	0	

FIELD GOALS	1-19	20-29	30-39	40-49	50+
Succop	0/0	10/10	7/7	16/20	2/5
Team	0/0	10/10	7/7	16/20	2/5
Opponents	0/0	9/10	7/8	14/16	7/7

TEAM/Succop: (23G,26G,52G,52N) (40G,41G,26G) (24G,37G,47G,35G) () (45G)(48G,32G,40G,48G,23G) (43G,23G,46G,53N,47G) (48G) (48N,44G) (48B,44G)(29G,45G) (40N,43G) (58N) (40G,31G,50G) (25G,37G,45N,27G) (25G,39G,38G)

OPP: (20G,52G,52G,43G) (43G) () (50G,40G,33G) (41G) (36G,25G,52G)(31G,47G,54G) (30G,49G) () (41G,28G,50G,26G) (26G,28G,42G)(23G,48N,27N,42G) (47G,23G,40N,32G,35G) (38G,48G,28G,50G,48G,45G) (36N)

SACKS

Morgan 7.5, Orakpo 7, Casey 6, Woodyard 5, Walden 4, D. Jones 3.5, Williamson 3, Brown 1.5, Klug 1.5, Cyprien 1, A. Johnson 1, King 1, (group) 1 Titans 43, Opponents 35

TACKLES (Solo-Assists-Total)Woodyard (104-68-172), Williamson (70-55-125), Byard (64-23-87), Ryan (54-19-73), Casey (60-12-72), Jackson (58-9-23-07), Kyan (54-19-73), Casey (60-12-72), Jackson (58-9-67), Brown (42-25-67), Cyprien (46-19-65), Orakpo (39-21-60), Walden (29-15-44), Morgan (23-17-40), Jones (24-12-36), Sims (28-5-33), Johnson (20-12-32), Searcy (22-5-27), Williams (16-10-26), Klug (15-11-26), Riley (8-5-13), Smith (10-1-11), Dodd (7-4-11), McCain (7-4-11), King (3-1-4), Palmer (1-2-3)

320

PASSING	Att	Cmp	Pct	Yards	Yds/Att	TD	Int	Lg	Sk/Yds	Rating
Mariota	453	281	62.0	3232	7.13	13	15	75t	27/173	79.3
Cassel	42	25	59.5	162	3.86	1	2	17	8/30	55.9
Decker	1	0	0.0	0	0.00	0	0		0/0	39.6
Team	496	306	61.7	3394	6.84	14	17	75t	35/203	77.1
Opponents	605	369	61.0	4100	6.78	27	12	80t	43/272	87.8

USUAL STARTING LINEUP OFFENSE

O L.	<u>-</u>
WR	Rishard Matthews (18)
TE	Delanie Walker (82)
LT	Taylor Lewan (77)
LG	Quinton Spain (67)
С	Ben Jones (60)
RG	Josh Kline (64)
RT	Jack Conklin (78)
TE	Jonnu Smith (81)

WR Corey Davis (84)/Eric Decker (87)

QB Marcus Mariota (8) DeMarco Murray (29)

DEFENSE

DE DaQuan Jones (90) NT Sylvester Williams (96) Jurrell Casey (99) Derrick Morgan (91) DT OLB Wesley Woodyard (59) II B Avery Williamson (54) Brian Orakpo (98) OLB Logan Ryan (26) SS Johnathan Cyprien (37)/Da'Norris Searcy (21)

FS CB Kevin Byard (31) Adoree' Jackson (25)

SPECIALISTS

Ryan Succop (4) Brett Kern (6) KR/PR Adoree' Jackson (25) Brynden Trawick (41)

Pro Bowl All-Pro

GM: Jon Robinson; Head Coach: Mike Mularkey

Asst. Coaches: Dick LeBeau (asst. HC/def. coord.), Terry Robiskie (off. coord.), Craig Aukerman (asst. ST), Brandon Blaney (def. asst.), Sylvester Croom (RB), Nick Eason (DL), Russ Grimm (OL), Steve Hoffman (ST), Frisman Jackson (WR), Steve Jackson (asst. secondary), Tom Kanavy (asst. strength and cond.), Jason Michael (QB), Taylor Porter (strength and cond. asst.), Arthur Smith (TE), Lou Spanos (LB), Luke Steckel (asst. WR), Mike Sullivan (asst. OL), Deshea Townsend (secondary), Steve Watterson (asst. HC/ strength and cond.), Keith Willis (asst. DL)

AMERICAN FOOTBALL CONFERENCE STANDINGS

AFC EAST	W	L	T	Pct
New England	13	3	0	.813
* Buffalo	9	7	0	.563
Miami	6	10	0	.375
New York Jets	5	11	0	.313
AFC NORTH	W	L	Т	Pct
Pittsburgh	13	3	0	.813
Baltimore	9	7	0	.563
Cincinnati	7	9	0	.438
Cleveland	0	16	0	.000
AFC SOUTH	W	L	Т	Pct
Jacksonville	10	6	0	.625
* Tennessee	9	7	0	.563
Indianapolis	4	12	0	.250
Houston	4	12	0	.250
AFC WEST	W	L	Т	Pct
Kansas City	10	6	0	.625
Los Angeles Charge	rs 9	7	0	.563
Oakland	6	10	0	.375
Donvor	5	11	Λ	212

NATIONAL FOOTBALL CONFERENCE STANDINGS

NFC EAST Philadelphia	W 13	L 3	T	Pct .813
Dallas	9	7	0	.563
Washington	7	9	0	.438
New York Giants	3	13	0	.188
NFC NORTH	w	Ī	Ť	Pct
Minnesota	13	3	0	.813
Detroit	9	7	0	.563
Green Bay	7	9	0	.438
Chicago	5	11	0	.313
NFC SOUTH	W	L	Т	Pct
New Orleans	11	5	0	.688
* Carolina	11	5	0	.688
* Atlanta	10	6	0	.625
Tampa Bay	5	11	0	.313
NFC WEST	W	L	Т	Pct
Los Angeles Rams	11	5	0	.688
Seattle	9	7	0	.563
Arizona	8	8	0	.500
San Francisco	6	10	0	.375
* Wild Card for Playof	fs			

2016 SEASON (9-7 REGULAR SEASON, O-O PLAYOFFS) · 2ND PLACE AFC SOUTH

DATE	OPPONENT	SCORE	W/L	ATT
Sep. 11	MINNESOTA	16-25	L	63,816
Sep. 18	at Detroit	16-15	W	58,466
Sep. 25	OAKLAND	10-17	L	62,370
Oct. 2	at Houston	20-27	L	71,815
Oct. 9	at Miami	30-17	W	64,425
Oct. 16	CLEVELAND	28-26	W	60,897
Oct. 23	INDIANAPOLIS	26-34	L	65,470
Oct. 27	JACKSONVILLE	36-22	W	61,619
Nov. 6	at San Diego	35-43	L	52,281
Nov. 13	GREEN BAY	47-25	W	69,116
Nov. 20	at Indianapolis	17-24	L	65,048
Nov. 27	at Chicago	27-21	W	59,494
Dec. 11	DENVER	13-10	W	68,780
Dec. 18	at Kansas City	19-17	W	68,084
Dec. 24	at Jacksonville	17-38	L	59,621
Jan. 1	HOUSTON	24-17	W	65,205

		TITA	_		OPP
Total First Downs			322		324
Rushing			115		70
Passing			175		227
Penalty			32		27
3rd Down: Made/Att		100/			77/210
3rd Down Pct.			6.1		36.7
4th Down: Made/Att			1/11		12/22
4th Down Pct.			6.4		54.5
Possession Avg.			:32		29:28
Total Net Yards		-	728		5720
Avg. Per Game		35	8.0		357.5
Total Plays		10	800		1031
Avg. Per Play			5.7		5.5
Net Yards Rushing		2	187		1413
Avg. Per Game		13	6.7		88.3
Total Rushes			476		356
Net Yards Passing		3	541		4307
Avg. Per Game		22	1.3		269.2
Sacked/Yards Lost		28/	179		40/278
Gross Yards		3	720		4585
Att./Completions		504/	307	6	35/388
Completion Pct.		6	0.9		61.1
Had Intercepted			11		12
Punts/Average		77/4	4.2		72/46.7
Net Punting Avg.		77/3	8.6		72/40.9
Penalties/Yards		110/10	012	13	37/1191
Fumbles/Ball Lost		1	7/7		12/6
Touchdowns			46		43
Rushing			16		10
Passing			29		25
Returns			1		8
BY PERIODS 1	2	3	4	ОТ	PTS

Team		77	149	5	9 9	6	0	381
Opponents		97	95	7	5 11	1	0	378
SCORING	TD	RU	PA	RT	PAT	FG	S	TP
Succop	0	0	0	0	39/41	22/24	0	105
Murray	12	9	3	0			0	72
Matthews	9	0	9	0			0	54
Walker	7	0	7	0			0	42
Henry	5	5	0	0			0	30
Wright	3	0	3	0			0	18
Fasano	2	0	2	0			0	12
An. Johnson	2	0	2	0			0	12
Mariota	2	2	0	0			0	12
Sharpe	2	0	2	0			0	12
D. Jones	1	0	0	1			0	6
Lewan	1	0	1	0			0	6
Team	46	16	29	1	39/41	22/24	0	381
Opponents	43	10	25	8	35/40	27/32	1	378

2-Pt Conversions: TM 0-5, OPP 1-3

FUM/Lost: Mariota 9/5, Murray 3/1, Mariani 2/0, Cassel 1/0, Matthews 1/1, Walker 1/0

RUSHING	No	Yds	Avg	Lg	TD
Murray	293	1287	4.4	75t	9
Henry	110	490	4.5	22	5
Mariota	60	349	5.8	41	2
Andrews	2	15	7.5	9	0
Mariani	1	15	15.0	15	0
Wright	1	15	15.0	15	0
Walker	2	11	5.5	8	0
Cassel	4	3	0.8	3	0
Fowler	1	3	3.0	3	0
Sharpe	1	1	1.0	1	0
Blake	1	-2	-2.0	-2	0
Team	476	2187	4.6	75t	16
Opponents	356	1413	4.0	68t	10

RECEIVING	No	Yds	Avg	Lg	TD
Matthews	65	945	14.5	60	9
Walker	65	800	12.3	47	7
Murray	53	377	7.1	35	3
Sharpe	41	522	12.7	34t	2
Wright	29	416	14.3	48t	3
Douglas	15	210	14.0	35	0
Henry	13	137	10.5	29	0
An. Johnson	9	85	9.4	20	2
Fasano	8	83	10.4	17	2
Supernaw	4	62	15.5	30	0
Amaro	3	59	19.7	26	0
Fowler	1	14	14.0	14	0
Lewan	1	10	10.0	10t	1
Team	307	3720	12.1	60	29
Opponents	388	4585	11.8	58	25
INTERCEPTIONS	No	Yds	Avg	Lg	TD

INTERCEPTIONS	No	Yds	Avg	Lg	TD
Cox	3	3	1.0	3	0
McCain	2	33	16.5	33	0
McCourty	2	7	3.5	6	0
Woodyard	1	21	21.0	21	0
Stafford	1	4	4.0	4	0
Searcy	1	0	0.0	0	0
Sims	1	0	0.0	0	0
Williamson	1	0	0.0	0	0
Team	12	68	5.7	33	0
Opponents	11	203	18.5	77t	3

PUNTING	No	Yds	Avg	Net	TB	In	Lg	В
Kern	77	3402	44.2	38.6	4	32	71	0
Team	77	3402	44.2	38.6	4	32	71	0
Opponents	72	3360	46.7	40.9	9	22	72	0

PUNT RETURNS	S No	FC	Yds	Avg	Lg	TD
Mariani	29	22	235	8.1	18	0
Blake	1	0	1	1.0	1	0
Team	30	22	236	7.9	18	0
Opponents	36	27	347	9.6	74t	2
KICKOFF RETU	RNS	No	Yds	Avg	Lg	TD
Mariani		26	560	21.5	37	0
Andrews		4	37	9.3	17	0
Wright		3	32	10.7	15	0
Team		33	629	19.1	37	0

Opponents	21	462	22.0	61	0
FIELD GOALS	1-19	20-29	30-39	40-49	50+
Succop	1/1	4/4	6/6	8/8	3/5
Team	1/1	4/4	6/6	8/8	3/5
Onnononte	0/0	7/7	0/10	6/0	5/6

TEAM/Succop: (28G) (51N,46G) (34G) (48G,26G) (40G) (58N) (48G,44G) (32G,22G,33G) () (51G,23G) (47G) (19G,31G) (53G,41G) (39G,53G) (42G) (35G)

OPP: (37N,56N,50G,33G,45G,30G) (42G,27G) (52G) (53G,48N,45G) (24G) (45G,37G) (28G,33G) () (32G,23G, 36G) (29G,38G) (42N,49G) () (34G) (34G) (29G,48G,56G,50G) (45N,26G)

SACKS

Orakpo 10.5, Morgan 9, Casey 5, Spence 3, Williamson 2, Woodyard 2, D. Jones 1.5, Klug 1.5, Byard 1, Dodd 1, Stafford 1, Wallace 1, (team) 1, Au. Johnson 0.5

Titans 40, Opponents 28

TACKLES (Solo-Assists-Total)
Williamson (76-73-149), Woodyard (52-36-88), Spence (41-36-77), McCourty (56-8-64), Byard (42-21-63), Stafford (42-16-58), Orakpo (40-15-55), Searcy (39-12-51), Casey (38-13-51), Morgan (29-21-50), R. Johnson (33-15-48), McCain (37-7-44), Blake gan (29-21-50), K. Johnson (33-15-48), McCalli (37-7-44), Blake (32-5-37), Cox (33-3-36), Jones (18-11-29), Klug (14-11-25), Sims (17-1-18), Woods (11-6-17), Bass (8-8-16), Au. Johnson (13-2-15), Wallace (9-6-15), Blackson (7-7-14), Dodd (6-3-9), Palmer (2-0-2), An. Woods (2-0-2), Abdesmad (1-0-1), Reed (1-0-1), Team (1-0-1) Team Totals: 700-336-1.036

USUAL STARTING LINEUP

OFFER)L
WR	Rishard Matthews (18)
TE	Delanie Walker (82)
LT	Taylor Lewan (77)
LG	Quinton Spain (67)
С	Ben Jones (60)
RG	Josh Kline (64)
RT	Jack Conklin (78)
TE	Anthony Fasano (80)
WR	Tajaé Sharpe (19)
QB	Marcus Mariota (8)
RB	DeMarco Murray (29)

DaQuan Jones (90)

DEFENSE

DE

NT Al Woods (96) Jurrell Casey (99) DT Derrick Morgan (91)/David Bass (51) OLB Wesley Woodyard (59)/Sean Spence (55) II B Avery Williamson (54) Brian Orakpo (98)

OLB Jason McCourty (30) SS FS Da'Norris Searcy (21)

Rashad Johnson (25)/Kevin Byard (31)/Daimion Stafford (24)

СВ Brice McCain (23)/Perrish Cox (20)

SPECIALISTS

Ryan Succop (4) Brett Kern (6) KR/PR Marc Mariani (87)

Pro Bowl All-Pro

GM: Jon Robinson; Head Coach: Mike Mularkey

Asst. Coaches: Dick LeBeau (asst. HC/def. coord.), Terry Robiskie (off. coord.), Bobby April (ST coord.*), Brandon Blaney (def. asst.), Bob Bratkowski (WR), Sylvester Croom (RB), Nick Eason (DL), Russ Grimm (OL), Steve Hoffman (ST asst.*), Steve Jackson (asst. secondary), Jason Michael (QB), Arthur Smith (TE), Lou Spanos (LB), Luke Steckel (off. asst.), Mike Sullivan (asst. OL), Deshea Townsend (secondary), Jason Tucker (asst. WR), Steve Watterson (asst. HC/strength and cond.), Keith Willis (asst. DL)

* April - special teams coordinator first four games; Hoffman - special teams assistant first four games, special teams coordinator final 12 games

AMERICAN FOOTBALL CONFERENCE STANDINGS

AFC EAST	VV	L		PCt
New England	14	2	0	.875
* Miami	10	6	0	.625
Buffalo	7	9	0	.438
New York Jets	5	11	0	.313
AFC NORTH	W	L	Т	Pct
Pittsburgh	11	5	0	.688
Baltimore	8	8	0	.500
Cincinnati	6	9	1	.406
Cleveland	1	15	0	.063
AFC SOUTH	W	L	Т	Pct
Houston	9	7	0	.563
Tennessee	9	7	0	.563
Indianapolis	8	8	0	.500
Jacksonville	3	13	0	.188
AFC WEST	W	L	Т	Pct
Kansas City	12	4	0	.750
* Oakland	12	4	0	.750
Denver	9	7	0	.563
San Diego	5	11	0	.313

NATIONAL FOOTBALL CONFERENCE STANDINGS

NFC EAST Dallas New York Giants Washington Philadelphia NFC NORTH Green Bay Detroit Minnesota Chicago NFC SOUTH Atlanta Tampa Bay New Orleans Carolina NFC WEST Seattle Arizona Los Angeles	W 13 11 8 7 W 10 9 8 3 W 11 9 7 6 W 10 7 4	L 3 5 7 9 L 6 7 8 13 L 5 7 9 10 L 5 8 11 10 10 10 10 10 10 10 10 10 10 10 10	T 0 0 1 0 T 0 0 0 0 T 1 1 0 0 0 0	Pct .813 .688 .531 .438 Pct .625 .563 .500 .188 Pct .688 .563 .375 Pct .656 .438 .375 Pct
Los Angeles San Francisco	4 2	12 14	0	.250 .125

* Wild Card for Playoffs

PASSING	Att	Cmp	Pct	Yards	Yds/Att	TD	Int	Lg	Sk/Yds	Rating
Mariota	451	276	3426	61.2	7.60	26	9	60	23/156	95.6
Cassel	51	30	284	58.8	5.57	2	2	50	5/23	71.0
Murray	2	1	10	50.0	5.00	1	0	10t	0/0	104.2
Team	504	307	3720	60.9	7.38	29	11	60	28/179	93.7
Opponents	635	388	4585	61.1	7.22	25	12	58	40/278	88.3

2015 SEASON (3-13 REGULAR SEASON, O-O PLAYOFFS) · 4TH PLACE AFC SOUTH

DATE	OPPONENT	SCORE	W/L	ATT
Sep. 13	at Tampa Bay	W	42-14	63,945
Sep. 20	at Cleveland	L	14-28	67,431
Sep. 27	INDIANAPOLIS	L	33-35	65,920
Oct. 11	BUFFALO	L	13-14	65,670
Oct. 18	MIAMI	L	10-38	62,342
Oct. 25	ATLANTA	L	7-10	63,329
Nov. 1	at Houston	L	6-20	71,630
Nov. 8	at New Orleans	W	34-28*	73,075
Nov. 15	CAROLINA	L	10-27	63,591
Nov. 19	at Jacksonville	L	13-19	60,121
Nov. 29	OAKLAND	L	21-24	58,075
Dec. 6	JACKSONVILLE	W	42-39	57,355
Dec. 13	at New York Jets	L	8-30	78,160
Dec. 20	at New England	L	16-33	66,829
Dec. 27	HOUSTON	L	6-34	62,153
Jan. 3	at Indianapolis	L	24-30	65,733
* Overtime				
		TITAN	NS	OPP
Total First Downs		2	98	317

		TITANS	OPP
Total First Downs		298	317
Rushing		66	101
Passing		195	192
Penalty		37	7 24
3rd Down: Made/Att		64/201	92/216
3rd Down Pct.		31.8	42.6
4th Down: Made/Att		7/15	4/12
4th Down Pct.		46.7	33.3
Possession Avg.		29:25	30:35
Total Net Yards		4988	5475
Avg. Per Game		311.8	342.2
Total Plays		976	1003
Avg. Per Play		5.1	5.5
Net Yards Rushing		1485	1797
Avg. Per Game		92.8	112.3
Total Rushes		371	462
Net Yards Passing		3503	3678
Avg. Per Game		218.9	229.9
Sacked/Yards Lost		54/390	39/271
Gross Yards		3893	3949
Att./Completions		551/342	502/319
Completion Pct.		62.1	63.5
Had Intercepted		17	7 11
Punts/Average		88/47.4	74/48.2
Net Punting Avg.		88/40.3	74/43.0
Penalties/Yards		93/779	112/982
Fumbles/Ball Lost		25/16	16/8
Touchdowns		37	7 51
Rushing		10) 11
Passing		25	34
Returns		2	2 6
BY PERIODS 1	2	3	4 OT PTS

BY PERIODS		1	2		3	<u> 4 </u>	<u> </u>	PTS
Team		67	71	8	4 7	1	6	299
Opponents		96	127	7	5 12	5	0	423
SCORING	TD	RU	PA	RT	PAT	FG	S	TP
Succop	0	0	0	0	29/31	14/16	0	71
Walker	6	0	6	0			0	38
Green-Beckha	am 4	0	4	0			0	26
Andrews	3	3	0	0			0	18
Mariota	3	2	1	0			0	18
Wright	3	0	3	0			0	18
McCluster	2	1	1	0			0	14
Douglas	2	0	2	0			0	12
Fasano	2	0	2	0			0	12
Fowler	2	1	1	0			0	12
Sankey	2	1	1	0			0	12
Stevens	2	0	2	0			0	12
Cobb	1	1	0	0			0	6
Hunter	1	0	1	0			0	6
McBride	1	0	1	0			0	6
Mettenberger	1	1	0	0			0	6
Sensabaugh	1	0	0	1a			0	6
Woodyard	1	0	0	1b			0	6
Team	37	10	25	2	29/31	14/16	0	299
Opponents	51	11	34	6	48/50	23/27	0	423

2-Pt Conversions: Green-Beckham, McCluster, Walker, TM

FUM/Lost: Mariota 10/6, Mettenberger 4/2, Douglas 2/1, McCluster 2/2, Sankey 2/1, West(TM) 2/2, Andrews 1/1, Gallik 1/0, Supernaw 1/1

RUSHING	No	Yds	Avg	Lg	TD
Andrews	143	520	3.6	38	3
Mariota	34	252	7.4	87t	2
McCluster	55	247	4.5	44	1
Sankey	47	193	4.1	16	1
Cobb	52	146	2.8	12	1

viai iUla		34	232	7.4	071	~
AcCluster		55	247	4.5	44	1
Sankey		47	193	4.1	16	1
Cobb		52	146	2.8	12	1
PASSING	Att	С	mp	Pct	Yards	Yd
// Aariota	370		230	62.2	2818	
/lettenherger	166		101	60.8	935	

West			40	51		12	
Walker			16 1	36	3.2	36	0
Wright			5	17	3.4	13	0
Fowler			7	13	1.9	3	1
McBride			1	8	8.0	8	Ö
Mettenberger			9	8	0.9	5t	1
Douglas			1	-6	-6.0	-6	0
Team			371	1485	4.0	87t	10
Opponents			462	1797	3.9	32	11
RECEIVING			No	Yds	Avg	Lq	TD
Walker			94	1088	11.6	61t	6
Douglas			36	411	11.4	51	2
Wright			36	408	11.3	52t	3
Green-Beckha	am		32	549	17.2	47t	4
McCluster			31	260	8.4	35	1
Fasano			26	289	11.1	33	2
Hunter			22	264	12.0	29	1
Andrews			21	174	8.3	23	0
Sankey			14	139	9.9	30	1
Stevens			12	121	10.1	27	2
Fowler			5	44	8.8	19	1
Coffman			4	42	10.5	16	0
Supernaw			3	32	10.7	16	0
Turzilli			2	25	12.5	18	0
McBride			2 1	8 41	4.0	7 41t	1
Mariota Cobb			1	41 -2	41.0 -2.0	41t -2	0
Team			342	3893	11.4	61t	25
Opponents				3949	12.4	69t	34
INTERCEPTION	ONS		No	Yds	Avg	Lg	TD
Brown			2	45 42	22.5	45	0
Sensabaugh Griffin			1	29	21.0 29.0	26t 29	0
Cox			1	29 27	27.0	29 27	0
Bass			1	8	8.0	8	0
Mount			1	8	8.0	8	0
Searcy			1	5	5.0	5	0
Webb			1	0	0.0	0	0
Williamson			1	0	0.0	0	0
Team			11	164	14.9	45	1
Opponents			17	263	15.5	69t	3
PUNTING	No	Yds	Avg	Net	ТВ	In Lg	В
Kern	88	4175	47.4	40.3	1	34 61	0
Team	88	4175	47.4	40.3	1	34 61	0
Opponents	74	3568	48.2	43.0	4	24 65	0
PUNT RETUR	NS	No	FC	Yds	Avg	Lg	TD
McCluster		24	15	217	9.0	37	0
Douglas		11	2	73	6.6	18	0
Cox		3	0	17	5.7	9	Ō
Team		38	17	307	8.1	37	0
Opponents		47	23	605	12.9	78t	1
KICKOFF RE	TUDI	NS	No	Yds	Avg	Lg	TD
McCluster			13	285	21.9	32	0
McBride			10	190	19.0	31	0
Sankey			9	192	21.3	34	0
Andrews			1	13	13.0	13	0
Team			33	680	20.6	34	0
Opponents			22	599	27.2	75	0

TEAM/Succop: () () (38G,21G) (21G,41G) (37G) () (35G,44G) (51G,29G,55N) (45G) (47G,49G,53N) () () () (49G) () (49G) **OPP:** () () () () (30G) (27G,47N) (38G,24G) (46B) (48G, 19G) (31G,32G,20G,36G) (24G) ()(53N,47G,27G,42G) (43G, 48N, 38G, 42G, 32G) (22G, 36G) (49G, 52G, 35G)

0/0

1/1

20-29

6/6

9/9

6/9

1/3

1/2

SACKS

FIELD GOALS

Succop

Opponents

Team

Casey 7, Orakpo 7, Woodyard 5, Morgan 4.5, Klug 4, Williamson 3.5, Blackson 2.5, Bass 1.5, Griffin 1, Stafford 1, Tavai 1, Brown 0.5, Searcy 0.5 Titans 39, Opponents 54

TACKLES (Solo-Assists-Total)

Williamson (79-58-137), Woodyard (70-40-110), Griffin (67-34-Williamson (79-58-137), Woodyard (70-40-110), Griftin (67-34-101), Brown (65-33-98), Casey (48-38-86), Jones (45-22-67), Orakpo (44-20-64), Sensabaugh (42-16-58), Searcy (41-13-54), Bass (23-19-42), Morgan (20-14-34), Cox (26-5-31), Woods (14-17-31), Klug (13-13-26), Webb (20-2-22), Stafford (16-420), Blackson (10-9-19), Hill (7-12-19), Wreh-Wilson (16-1-17), McCourty (10-6-16), Riggs (6-0-6), Huff (5-1-6), Pitoitua (2-2-4), Tavai (2-1-3), Martin (1-2-3), Johnson (1-1-2), Mount (0-1-1)

Team Totals: 692-382-1.074

PASSING	Att	Cmp	Pct	Yards	Yds/Att	TD	Int	Lg	Sk/Yds	Rating
Mariota	370	230	62.2	2818	7.62	19	10	61t	38/258	91.5
Mettenberger	166	101	60.8	935	5.63	4	7	57t	13/98	66.7
Tanney	14	10	71.4	99	7.07	1	0	29	3/34	114.9
Andrews	1	1	100.0	41	41.00	1	0	41t	0/0	158.3
Team	551	342	62.1	3893	7.07	25	17	61t	54/390	85.5
Opponents	502	319	63.5	3949	7.87	34	11	69t	39/271	101.3

USUAL STARTING LINEUP

OFFENSE WR

Harry Douglas (83) Delanie Walker (82) ΤE Taylor Lewan (77) Byron Bell (76)/Quinton Spain (60) LG Brian Schwenke (62)/Andy Gallik (69) RG Chance Warmack (70) Jeremiah Poutasi (73)/Byron Bell (76) RT Craig Stevens (88)/Anthony Fasano (80) ΤE WR Kendall Wright (13) QB Marcus Mariota (8) RB Antonio Andrews (26)

DEFENSE

DE DaQuan Jones (90) Al Woods (96)/Sammie Hill (94) Jurrell Casey (99)
Derrick Morgan (91)/David Bass (51) DT OLB Wesley Woodyard (59) Avery Williamson (54) Brian Orakpo (98) ILB OLB Perrish Cox (29) SS FS Da'Norris Searcy (21) Michael Griffin (33)

Coty Sensabaugh (24)

SPECIALISTS

Ryan Succop (8) Brett Kern (6) KR/PR Dexter McCluster (22)

Pro Bowl All-Pro

GM: Ruston Webster: Head Coach: Ken Whisenhunt (first seven games), Mike Mularkey (final nine games)

Asst. Coaches: Dick LeBeau (asst. HC/def.), Ray Horton (def. coord.), Jason Michael (off. coord.), Steve Watterson (strength and cond.), Bob Bostad (OL), Steve Brown (asst. secondary), Louie Cioffi (secondary), Sylvester Croom (RB), Nick Eason (asst. DL), Steve Hoffman (ST asst.), Shawn Jefferson (WR), Nate Kaczor (ST), Cannon Matthews (qual. ctl. coord. - def.), John McNulty (QB), Mike Mularkey (TE*), Arthur Smith (asst. TE*), Giff Smith (DL), Lou Spanos (LB), Luke Steckel (off. asst.), Mike Sullivan (asst. OL), Jason Tucker (asst. WR)

* Mularkey - tight ends coach first seven games, head coach final nine games: Smith - assistant tight ends coach first seven games, tight ends coach final nine games

AMERICAN FOOTBALL CONFERENCE STANDINGS

AFC EAST	W	L	Т	Pct
New England	12	4	0	.750
New York Jets	10	6	0	.625
Buffalo	8	8	0	.500
Miami	6	10	0	.375
AFC NORTH	W	L	Т	Pct
Cincinnati	12	4	0	.750
* Pittsburgh	10	6	0	.625
Baltimore	5	11	0	.313
Cleveland	3	13	0	.188
AFC SOUTH	W	L	Т	Pct
Houston	9	7	0	.563
Indianapolis	8	8	0	.500
Jacksonville	5	11	0	.313
Tennessee	3	13	0	.188
AFC WEST	W	L	Т	Pct
Denver	12	4	0	.750
* Kansas City	11	5	0	.688
Oakland	7	9	0	.438
San Diego	1	12	Λ	2508

NATIONAL FOOTBALL CONFERENCE STANDINGS

Pct

IN O EACT	• • •	_		
Washington	9	7	0	.563
Philadelphia	7	9	0	.438
New York Giants	6	10	0	.375
Dallas	4	12	0	.250
NFC NORTH	W	L	Т	Pct
Minnesota	11	5	0	.688
* Green Bay	10	6	0	.625
Detroit	7	9	0	.438
Chicago	6	10	0	.375
NFC SOUTH	W	L	Т	Pct
Carolina	15	1	0	.938
Atlanta	8	8	0	.500
New Orleans	7	9	0	.438
Tampa Bay	6	10	0	.375
NFC WEST	W	L	Т	Pct
Arizona	13	3	0	.813
* Seattle	10	6	0	.625
St. Louis	7	9	0	.438
San Francisco	5	11	0	.3135
+ M/H-I OI (DI	"			

* Wild Card for Playoffs

NFC EAST

2014 SEASON (2-14 REGULAR SEASON, O-O PLAYOFFS) · 4TH PLACE AFC SOUTH

Sep. 7	at Kansas City	26-10	W	73,569
Sep. 14	DALLAS	10-26	L	69,143
Sep. 21	at Cincinnati	7-33	L	56,743
Sep. 28	at Indianapolis	17-41	L	64,757
Oct. 5	CLEVELAND	28-29	L	69,143
Oct. 12	JACKSONVILLE	16-14	W	69,143
Oct. 19	at Washington	17-19	L	75,227
Oct. 26	HOUSTON	16-30	L	69,143
Nov. 9	at Baltimore	7-21	L	70,914
Nov. 17	PITTSBURGH	24-27	L	69,143
Nov. 23	at Philadelphia	24-43	L	69,596
Nov. 30	at Houston	21-45	L	71,714
Dec. 7	NEW YORK GIANTS	7-36	L	69,143
Dec. 14	NEW YORK JETS	11-16	L	69,143
Dec. 18	at Jacksonville	13-21	L	61,202
Dec. 28	INDIANAPOLIS	10-27	L	69,143
		TITANS		OPP
Total First	Downs	258		357
Rushir	ng	75		119
Passin		159		211
Penalt		24		27
	wn: Made/Att	59/196		94/227
	wn Pct.	30.1	41.4	
	wn: Made/Att	6/17	5/11	
	wn Pct.	35.3		45.5
Possessio		27:31		32:29
Total Net Y		4859		5968
	er Game	303.7		373.0
Total P		919		1099
	er Play	5.3		5.4
Net Yards		1447		2195
	er Game	90.4		137.2
Total R		356		515
		0440		
	Passing	3412		3773
Avg. P	er Game	213.3		235.8
Avg. P Sacke	er Game d/Yards Lost	213.3 50/326		235.8 39/222
Avg. P Sacke Gross	er Game d/Yards Lost Yards	213.3 50/326 3738		235.8 39/222 3995
Avg. P Sacke Gross Att./Co	er Game d/Yards Lost Yards mpletions	213.3 50/326 3738 513/299		235.8 39/222 3995 545/347
Avg. P Sacker Gross Att./Co Compl	er Game d/Yards Lost Yards empletions etion Pct.	213.3 50/326 3738 513/299 58.3		235.8 39/222 3995 545/347 63.7
Avg. P Sacker Gross Att./Co Compl Had In	er Game d/Yards Lost Yards ompletions etion Pct. tercepted	213.3 50/326 3738 513/299 58.3 16		235.8 39/222 3995 545/347 63.7 12
Avg. P Sacker Gross Att./Co Compl	er Game d/Yards Lost Yards mpletions etion Pct. tercepted rage	213.3 50/326 3738 513/299 58.3		235.8 39/222 3995 545/347 63.7

OPPONENT

BY PERIODS		1	2		3	4 0	Т	PTS
Team		40	94	7	3 4	7	0	254
Opponents		105	110	9	7 12	6	0	438
SCORING	TD	RU	PA	RT	PAT	FG	S	TP
Succop	0	0	0	0	27/27	19/22	0	84
Wright	6	0	6	0			0	36
Walker	4	0	4	0			0	24
Hunter	3	0	3	0			0	18
Greene	2	2	0	0			0	12
Sankey	2	2	0	0			0	12
L. Washington	2	0	2	0			0	12
N. Washington	2	0	2	0			0	12
Battle	1	1	0	0			0	6
Coffman	1	0	1	0			0	6
Hagan	1	0	1	0			0	6
Huff	1	0	0	1b			0	6
Locker	1	1	0	0			0	6
McCluster	1	0	1	0			0	6
McCourty	1	0	0	1a			0	6
Team	28	6	20	2	27/27	19/22	1	254
Opponents	48	17	28	3	47/47	33/39	2	438

111/961

23/10

28

20

6

93/731

7/4

48

17

28

3

2-Pt Conversions: TM 0-1, OPP 0-1

Penalties/Yards

Rushing

Passing

Returns

Touchdowns

Fumbles/Ball Lost

FUM/Lost: Mettenberger 4/2, Locker 3/1, L. Washington 3/1, Whitehurst 3/0, Sankey 2/2, Spencer 2/0, Walker 2/0, Greene 1/1, McCluster 1/1, Schwenke 1/1, Wright 1/1

RUSHING	No	Yds	Avg	Lg	TD
Sankey	152	569	3.7	22	2
Greene	94	392	4.2	52	2
Locker	22	142	6.5	29	1
McCluster	40	131	3.3	16	0
Whitehurst	20	90	4.5	23	0
L. Washington	13	57	4.4	16	0
Wright	4	54	13.5	38	0
Battle	5	9	1.8	5	1
Mettenberger	5	4	8.0	8	0

ottoriborgo.			0.0	•	0 100		,			
PASSING	Att	Cmp	Pct	Yards	Yds/Att	TD	Int	Lg	Sk/Yds	Rating
Whitehurst	185	105	56.8	1,236	7.17	7	2	75t	18/103	87.4
Mettenberger	179	107	59.8	1,412	7.89	8	7	80t	18/138	83.4
Locker	146	86	58.9	993	6.80	5	7	61t	14/85	70.9
Palmer	3	1	33.3	7	2.33	0	0	7	0/0	42.4
Team	513	299	58.3	3,738	7.29	20	16	80t	50/326	81.0
Opponents	545	347	63.7	3,995	7.33	28	12	80	39/222	93.6

L 14 KLOO	7.11	JER	JUIL	, 0 0	FLA	IULIS	
Palmer			1	-1	-1.0	-1	0
Team			356	1447	4.1	52	6
Opponents			515	2195	4.3	62t	17
оррононю						0_0	• • •
RECEIVING			No	Yds	Avg	Lg	TD
Walker			63	890	14.1	68	4
Wright			57	715	12.5	48	6
N. Washingto	n		40	647	16.2	80t	2
Hunter			28	498	17.8	75t	3
McCluster			26	197	7.6	25	1
L. Washingtor	1		22	159	7.2	25	2
Hagan			19	254	13.4	38t	1
Sankey			18	133	7.4	18	0
Coffman			6	64	10.7	18	1
Durham			6	54	9.0	14	0
Battle			5	28	5.6	12	0
Stevens			2	26	13.0	20	0
Thompson			2	24	12.0	13	0
Andrews			2	11	5.5	6	0
Greene			1	13	13.0	13	0
Klug			1	9	9.0	9	0
Schwenke			1	6	6.0	6	0
Whitehurst			0	10	0.0	10	0
Team			299	3738	12.5	80t	20
Opponents			347	3995	11.5	80	28
Opponents			347	3993	11.5	00	20
INTERCEPTI	ONE		No	Yds	Ava	La	TD
INTERCEPTION McCourty	UNS		3	0	0.0	Lg 0	0
			2	20	10.0	13	0
Woodyard Griffin			2	12	6.0	12	0
			1				-
Wreh-Wilson			1	34	34.0	34	0
Stafford				33	33.0	33	0
Huff			1	23	23.0	23t	1
Ghee			1	0	0.0	0	0
Wilson			1	0	0.0	0	0
Team			12	122	10.2	34	1
Opponents			16	214	13.4	67	1
DUNTING	Ma	Vala	A	. Nas	TD	la La	
PUNTING Kern	No 88	Yds 4118	46.8			In Lg 28 79	
	89					28 79	
Team		4118	46.3				
Opponents	73	3356	46.0	41.2	,	26 69	9 0
DUNT DETU	ane.	N.	FC	Vda	A	1	TD
PUNT RETUR McCluster	KINO	No 22	14	Yds 155	Avg 7.0	Lg 48	0
			4	47		48 10	
L. Washington	1	7			6.7		0
Griffin		30	0 18	207	5.0	5	0
Team					6.9	48	0
Opponents		43	25	350	8.1	30	0
KIOKOEE DE	T		NI-	V-I-		1	TD
KICKOFF RE		15	No	Yds	Avg	Lg	<u>TD</u>
L. Washingtor	1		31	738	23.8	52	0
Sankey			7	198	28.3	42	0
Andrews			5	110	22.0	27	0
Battle			2	43	21.5	22	0
Klug			2	32	16.0	20	0
Martin			1	0	0.0	0	0
Team			48	1121	23.4	52	0
Opponents			31	855	27.6	107t	1
FIELD GOAL	S	1		20-29	30-39	40-49	50+
Succop			0/0	5/5	7/7	5/8	2/2
Team			0/0	5/5	7/7	5/8	2/2
Opponents			1/1	9/9	12/12	7/11	4/6

Titans/Succop: (36G,31G,46G,47G) (47G) (40N,44N) (36G) () (25G,21G,42G) (36G) (35G) () (20G) (20G) () (42N) (40G 33G.51G) (50G.23G) (31G)

OPP: (35G,48N) (48G,44G,51G,48G) (29G) (31G,30G) (38G,42G) (55B)(31G,31G,27G,22G) (30G,29G,49G) () (49G,23G) (36G,26G,49N,35G,30G,50G) (37G,43B) (20G,19G,36G,52G,42G) (53N,51G) () (23G,46N,26G)

Morgan 6.5, Casey 5, Griffin 3, Hill 3, Williamson 3, Woodyard 2.5, Klug 2, Phillips TM 2, Pitoitua 2, Wimbley 2, Groves 1, Huff 1, D. Jones 1, Pollard 1, Sensabaugh 1, Stafford 1, Wilson 1, Woods 1

Titans 39, Opponents 50

Moodyard (66-68-134), Griffin (83-32-115), Williamson (55-52-107), Casey (58-28-86), McCourty (77-8-85), Morgan (52-30-82), Wilson (49-16-65), Wreh-Wilson (47-10-57), Hill (30-17-47), Priotiua (21-24-45), Sensabaugh (37-7-44), Wimbley (18-23-41), Stafford (24-9-33), Klug (21-10-31), Woods (14-17-31), Phillips (14-14-28), Martin (10-18-28), Pollard (22-4-26), Gooden (15-9-24), Crowd (12-74), Hill (34-14), Incord, (3-14), Incord 24), Groves (12-7-19), Huff (8-6-14), Jones (7-6-13), Harris (8-1-9), Moch (3-1-4), Ghee (3-0-3), Brown (1-0-1) Team Totals: 755-417-1.172

USUAL STARTING LINEUP

OFFENSE Nate Washington (85) WR Delanie Walker (82) TE Taylor Lewan (77) Andy Levitre (67) Brian Schwenke (62) LG

RG Chance Warmack (70) RT Michael Oher (72) TE

Craig Stevens (88)/Brett Brackett (87) Kendall Wright (13) WR QB Zach Mettenberger (7) RB Bishop Sankey (20)

DEFENSE

C

Ropati Pitoitua (92) Sammie Hill (94) Jurrell Casey (99) NT DT OLB Derrick Morgan (91) ILB Wesley Woodyard (59) ILB Avery Williamson (54) Kamerion Wimbley (95) OLB СВ Blidi Wreh-Wilson (25) SS George Wilson (21) FS Michael Griffin (33) Jason McCourty (30) СВ

SPECIALISTS

Ryan Succop (8) Brett Kern (6) KR/PR Leon Washington (26)

Pro Bowl All-Pro

AEC EAST

NFC EAST

GM: Ruston Webster; Head Coach: Ken Whisenhunt Asst. Coaches: Ray Horton (def. coord.), Jason Michael (off. coord.), Bob Bostad (off. line), Steve Brown (asst. secondary), Louie Cioffi (secondary), Sylvester Croom (RB), Nick Eason (asst. DL), Steve Hoffman (ST asst.), Shawn Jefferson (WR), Nate Kaczor (ST), Cannon Matthews (qual. ctl. coord. - def.), John McNulty (QB), Mike Mularkey (TE), Kevin Patullo (asst. WR), Arthur Smith (asst. TE), Giff Smith (DL), Lou Spanos (LB), Luke Steckel (off. asst.), Mike Sullivan (asst. OL), Steve Watterson (strength and cond.)

AMERICAN FOOTBALL CONFERENCE STANDINGS

AFC EAST	VV	L		PCt
New England	12	4	0	.750
Buffalo	9	7	0	.563
Miami	8	8	0	.500
New York Jets	4	12	0	.250
AFC NORTH	W	L	Т	Pct
Pittsburgh	11	5	0	.688
 * Cincinnati 	10	5	1	.656
* Baltimore	10	6	0	.625
Cleveland	7	9	0	.438
AFC SOUTH	W	L	Т	Pct
Indianapolis	11	5	0	.688
Houston	9	7	0	.563
Jacksonville	3	13	0	.188
Tennessee	2	14	0	.125
AFC WEST	W	L	Т	Pct
Denver	12	4	0	.750
Kansas City	9	7	0	.563
San Diego	9	7	0	.563
Oakland	3	13	0	.188

NATIONAL FOOTBALL CONFERENCE STANDINGS

Pct

Dallas	12	4	0	.750
Philadelphia	10	6	0	.625
New York Giants	6	10	0	.375
Washington	4	12	0	.250
NFC NORTH	W	L	Т	Pct
Green Bay	12	4	0	.750
* Detroit	11	5	0	.688
Minnesota	7	9	0	.438
Chicago	5	11	0	.313
NFC SOUTH	W	L	Т	Pct
Carolina	7	8	1	.469
New Orleans	7	9	0	.438
Atlanta	6	10	0	.375
Tampa Bay	2	14	0	.125
NFC WEST	W	L	Т	Pct
Seattle	12	4	0	.750
* Arizona	11	5	0	.688
San Francisco	8	8	0	.500
St Louis	6	10	0	375

* Wild Card for Playoffs

2013 SEASON (7-9 REGULAR SEASON, 0-0 PLAYOFFS) · 2ND PLACE AFC SOUTH

DATE	OPPONENT	SCORE	W/L	ATT
Sep. 8	at Pittsburgh	16-9	W	61,585
Sep. 15	at Houston	24-30*	L	71,718
Sep. 22	SAN DIEGO	20-17	W	69,143
Sep. 29	NEW YORK JETS	38-13	W	69,143
Oct. 6	KANSAS CITY	17-26	L	69,143
Oct. 13	at Seattle	13-20	L	68,127
Oct. 20	SAN FRANCISCO	17-31	L	69,143
Nov. 3	at St. Louis	28-21	W	54,617
Nov. 10	JACKSONVILLE	27-29	L	69,143
Nov. 14	INDIANAPOLIS	27-30	L	69,143
Nov. 24	at Oakland	23-19	W	46,001
Dec. 1	at Indianapolis	14-22	L	65,502
Dec. 8	at Denver	28-51	L	76,554
Dec. 15	ARIZONA	34-37*	L	69,143
Dec. 22	at Jacksonville	20-16	W	60,559
Dec. 29 * Overtime	HOUSTON	16-10	W	69,143

	TITANS	OPP
Total First Downs	311	329
Rushing	103	108
Passing	172	191
Penalty	36	30
3rd Down: Made/Att	94/227	69/201
3rd Down Pct.	41.4	34.3
4th Down: Made/Att	11/17	7/11
4th Down Pct.	64.7	63.6
Possession Avg.	30:00	30:00
Total Net Yards	5390	5407
Avg. Per Game	336.9	337.9
Total Plays	1032	1027
Avg. Per Play	5.2	5.3
Net Yards Rushing	1894	1795
Avg. Per Game	118.4	112.2
Total Rushes	462	446
Net Yards Passing	3496	3612
Avg. Per Game	218.5	225.8
Sacked/Yards Lost	37/214	36/227
Gross Yards	3710	3839
Att./Completions	533/328	545/344
Completion Pct.	61.5	63.1
Had Intercepted	16	13
Punts/Average	79/42.9	76/45.0
Net Punting Avg.	79/39.7	76/40.0
Penalties/Yards	101/900	95/779
Fumbles/Ball Lost	27/9	24/12
Touchdowns	41	40
Rushing	16	21
Passing	22	15
Returns	3	4
BY PERIODS 1 2	3 4	OT PTS

BY PERIODS		1	2		3	4 O	Т	PTS
Team		71	77	6	5 14	9	0	362
Opponents		76	83	8	8 12	5	9	381
SCORING	TD	RU	PA	RT	PAT	FG	S	TP
Bironas	0	0	0	0	41/41	25/29	0	116
C. Johnson	10	6	4	0			0	60
Walker	6	0	6	0			0	36
Greene	4	4	0	0			0	24
Hunter	4	0	4	0			0	24
Fitzpatrick	3	3	0	0			0	18
N. Washington	3	0	3	0			0	18
Locker	2	2	0	0			0	12
Preston	2	0	2	0			0	12
Wright	2	0	2	0			0	12
Battle	1	1	0	0			0	6
Klug	1	0	0	1b			0	6
McCourty	1	0	0	1c			0	6
Thompson	1	0	1	0			0	6
Verner	1	0	0	1a			0	6
Team	41	16	22	3	41/41	25/29	0	362
Opponents	40	21	15	4	37/38	32/39	3	381

2-Pt Conversions: TM 0-0, OPP 1-1

FUM/Lost: Fitzpatrick 9/2, C. Johnson 3/2, Locker 3/1, Kern 2/0, Williams 2/1, Wright 2/0, Wylie(TM) 2/1, Bailey 1/1, Reynaud(TM) 1/1, Walker 1/0, L. Washington(LG) 1/0, L. Washington(TM) 1/0

RUSHING	No	Yds	Avg	Lg	TD
C. Johnson	279	1077	3.9	30t	6
Greene	77	295	3.8	29	4
Fitzpatrick	43	225	5.2	26	3
Locker	24	155	6.5	39	2
Battle	36	142	3.9	37	1
Kern	2	0	0.0	0	0

PASSING	Att	Cmp	Pct	Yards	Yds/Att	TD	Int	Lg	Sk/Yds	Rating
Fitzpatrick	350	217	62.0	2454	7.01	14	12	77t	21/109	82.0
Locker	183	111	60.7	1256	6.86	8	4	66t	16/105	86.7
Team	533	328	61.5	3710	6.96	22	16	77t	37/214	83.6
Opponents	545	344	63.1	3839	7.04	15	13	55	36/227	83.3

7-3 KEUU	LAR	SEAR	oun,	ט-ט	PLAY	(UFF2	J • 21
Reynaud			1	0	0.0	0	0
Team			462	1894	4.1	39	16
Opponents			446	1795	4.0	60	21
RECEIVING			No	Yds	Avg	Lg	TD
Wright			94	1079	11.5	45	2
Walker			60	571	9.5	33	6
N. Washingto	n		58	919	15.8	77t	3
C. Johnson			42	345	8.2	66t	4
Hunter			18	354	19.7	57	4
Williams			15	178	11.9	32	0
Britt			11	96	8.7	15	0
Greene			6	39	6.5	28	0
Mooney			6	32	5.3	22	0
Preston			5	37	7.4	10t	2
Battle			4	36	9.0	24	0
Thompson			3	13	4.3	9t	1
Stevens			2	5	2.5	6	0
Shiancoe			2	2	1.0	3	0
Reynaud			1	4	4.0	4	0
Fitzpatrick			1	0	0.0	0	0
Team			328	3710	11.3	77t	22
Opponents			344	3839	11.2	55	15
INTERCEPTI	ONS		No	Yds	Avg	Lg	TD
Verner			5	68	13.6	34	1
Pollard			3	36	12.0	32	0
Ayers			1	5	5.0	5	0
Brown			1	3	3.0	3	0
McCarthy			1	1	1.0	1	0
Griffin			1	0	0.0	0	0
G. Wilson			1	0	0.0	0	0
Team			13	113	8.7	34	1
Opponents			16	132	8.3	35	1
PUNTING	No	Yds	Avg	Net	ТВ	In L	g B
Kern	78	3386	43.4	39.7			3 1
Team	79	3386	42.9				63 1
Opponents	76	3422	45.0	40.0	7	28 (61 0
PUNT RETU	RNS	No	FC	Yds	Ava	La	TD

Opponents 76	3422	45.0	40.0	7	28 61	0
PUNT RETURNS	No	FC	Yds	Avg	Lg	TD
Reynaud	18	8	135	7.5	35	0
L. Washington	6	9	78	13.0	33	0
Williams	4	3	12	3.0	8	0
Wylie	2	0	4	2.0	4	0
Verner	1	0	11	11.0	11	0
Team	31	20	240	7.7	35	0
Opponents	35	25	210	6.0	24	0
KICKOFF RETUR	NS	No	Yds	Avg	Lg	TD
L. Washington LG		17	500	29.4	95	0
L. Washington TM		16	481	30.1	95	0
Revnaud		15	355	23.7	40	0

FIELD GOALS	1-19	20-29	30-39	40-49	50+
Opponents	45	1099	24.4	46	0
Team	44	1096	24.9	95	0
Verner	1	17	17.0	17	0
Battle	1	26	26.0	26	0
Bailey	1	0	0.0	0	0
Wylie	5	94	18.8	23	0
Williams	5	123	24.6	37	0
Reynaud	15	355	23.7	40	0
L. Washington TM	16	481	30.1	95	0
L. Washington LG	17	500	29.4	95	0

FIELD GOALS	1-19	20-29	30-39	40-49	50+
Bironas	0/0	10/10	8/9	5/7	2/3
Team	0/0	10/10	8/9	5/7	2/3
Opponents	2/2	6/6	6/8	15/18	3/5

Bironas/Titans: (26G,44G,27G) (48N,47G) (20G,43N,37G) (26G) (22G,32N) (38G,25G) (31G) () (39G,37G) (25G,38G) (33G,22G,23G) () () (45G,50N,24G) (45G,52G) (42G,55G,37G) OPP: () (50N,50N,46N) (44G,38B) (45G,47G) (29G,24G, 33G,48G) (31G,29G) (44G) (44N) (32G,44G) (48G,30G, 50G) (52G,48G,24G,32N,48N,42G) (47G,48G,45G,37G, 49G) (25G,64G,19G) (25G,47G,41G) (36G) (19G)

SACKS

Casey 10.5, Morgan 6, Brown 4, Pitoitua 4, A. Johnson 3, Wimbley 3, Klug 2, Ayers 1, Fokou 1, Mi. Martin 1, Pollard 0.5

Titans 36, Opponents 37

TACKLES (Solo-Assists-Total)

Pollard (93-49-142), Brown (80-37-117), Griffin (71-35-106), Fokou (67-31-98), Pitoitua (42-49-91), Casey (49-41-90), McCourty (68-9-77), Verner (61-12-73), Ayers (44-12-56), Morgan (31-23-54), McCarthy (35-16-51), Hill (26-14-40), Sensabaugh (29-8-37), A. Johnson (19-16-35), Wilson (25-8-33), Klug (14-12-26), Wimbley (12-12-24), Martin (9-13-22), Edwards (6-4-10), Wreh-Wilson (6-3-9), Gooden (4-3-7), Campbell (3-1-4), Stafford (1-0-1) Team Totals: 795-408-1,203

USUAL STARTING LINEUP

OFFENSE							
WR	Nate Washington (85)						
TE	Craig Stevens (88)						
LT	Michael Roos (71)						

LG Andy Levitre (67) Brian Schwenke (62) RG Chance Warmack (70) RT David Stewart (76) TE Delanie Walker (82) Kendall Wright (13) WR

Jake Locker (10)/Ryan Fitzpatrick (4) RB

Chris Johnson (28)

DEFENSE

OF

C

Derrick Morgan (91) Sammie Hill (94) Jurrell Casey (99) DT DT RE Ropati Pitoitua (92) SLB Akeem Ayers (56) MLB Moise Fokou (53) Zach Brown (55) WLB Jason McCourty (30) Alterraun Verner (20) RCB Bernard Pollard (31) SS FS Michael Griffin (33)

SPECIALISTS

Rob Bironas (2) Brett Kern (6) KR/PR Leon Washington (26)

Pro Bowl All-Pro

GM: Ruston Webster; Head Coach: Mike Munchak

Asst. Coaches: Jerry Gray (def. coord.), Dowell Loggains (off. coord.), Steve Watterson (asst. head coach/strength & cond.), Gregg Williams (senior asst./defense), Steve Brown (asst. secondary), Sylvester Croom (RB), Jonathan Gannon (def. asst./qual. ctl.), George Henshaw (TE), Steve Hoffman (ST asst.), Shawn Jefferson (WR), Nate Kaczor (ST), Bruce Matthews (OL), Brett Maxie (secondary), Keith Millard (def. asst./pass rush specialist), Chet Parlavecchio (LB), Dave Ragone (QB), Tracy Rocker (DL), Arthur Smith (OL/TE asst.)

AMERICAN FOOTBALL CONFERENCE STANDINGS

AFC EAST	W	L	Т	Pct
New England	12	4	0	.750
New York Jets	8	8	0	.500
Miami	8	8	0	.500
Buffalo	6	10	0	.375
AFC NORTH	W	L	Т	Pct
Cincinnati	11	5	0	.688
Pittsburgh	8	8	0	.500
Baltimore	8	8	0	.500
Cleveland	4	12	0	.250
AFC SOUTH	W	L	Т	Pct
Indianapolis	11	5	0	.688
Tennessee	7	9	0	.438
Jacksonville	4	12	0	.250
Houston	2	14	0	.125
AFC WEST	W	L	Т	Pct
Denver	13	3	0	.813
* Kansas City	11	5	0	.688
* San Diego	9	7	0	.563
Oakland	4	12	0	.250

NATIONAL FOOTBALL CONFERENCE STANDINGS

NFC EAST	w	L	Т	Pct
Philadelphia	10	6	0	.625
Dallas	8	8	0	.500
New York Giants	7	9	0	.438
Washington	3	13	0	.188
NFC NORTH	W	L	Т	Pct
Green Bay	8	7	1	.531
Chicago	8	8	0	.500
Detroit	7	9	0	.438
Minnesota	5	10	1	.344
NFC SOUTH	W	L	Т	Pct
Carolina	12	4	0	.750
* New Orleans	11	5	0	.688
Atlanta	4	12	0	.250
Tampa Bay	4	12	0	.250
NFC WEST	W	L	Т	Pct
Seattle	13	3	0	.813
* San Francisco	12	4	0	.750
Arizona	10	6	0	.625
St Louis Pams	7	0	Λ	120

* Wild Card for Playoffs

2012 SEASON (6 RD PLACE AFC SOUTH

DATE	OPPONENT	SCORE	W/L	ATT
Sep. 9	NEW ENGLAND	13-34	L	69,143
Sep. 16	at San Diego	10-38	L	60,804
Sep. 23	DETROIT	44-41*	W	69,143
Sep. 30	at Houston	14-38	L	71,581
Oct. 7	at Minnesota	7-30	L	57,652
Oct. 11	PITTSBURGH	26-23	W	69,143
Oct. 21	at Buffalo	35-34	W	68,836
Oct. 28	INDIANAPOLIS	13-19*	L	69,143
Nov. 4	CHICAGO	20-51	L	69,143
Nov. 11	at Miami	37-3	W	60,165
Nov. 18	BYE			
Nov. 25	at Jacksonville	19-24	L	63,323
Dec. 2	HOUSTON	10-24	L	69,143
Dec. 9	at Indianapolis	23-27	L	64,688
Dec. 17	NEW YORK JETS	14-10	W	69,143
Dec. 23	at Green Bay	7-55	L	70,508
Dec. 30 * Overtime	JACKSONVILLE	38-20	W	69,143

	TITANS	OPP
Total First Downs	260	358
Rushing	70	122
Passing	166	210
Penalty	24	26
3rd Down: Made/Att	83/217	85/214
3rd Down Pct.	38.2	39.7
4th Down: Made/Att	5/15	6/14
4th Down Pct.	33.3	42.9
Possession Avg.	27:18	32:42
Total Net Yards	5,010	5,999
Avg. Per Game	313.1	374.9
Total Plays	957	1,086
Avg. Per Play	5.2	5.5
Net Yards Rushing	1,687	2,035
Avg. Per Game	105.4	127.2
Total Rushes	378	483
Net Yards Passing	3,323	3,964
Avg. Per Game	207.7	247.8
Sacked/Yards Lost	39/254	39/241
Gross Yards	3,577	4,205
Att./Completions	540/318	564/374
Completion Pct.	58.9	66.3
Had Intercepted	16	19
Punts/Average	83/46.4	70/44.1
Net Punting Avg.	83/40.4	70/36.1
Penalties/Yards	106/847	86/717
Fumbles/Ball Lost	21/12	15/5
Touchdowns	36	55
Rushing	10	16
Passing	17	31
Returns	9	8

BY PERIODS		1	2		3	4 0	Т	PTS
Team		72	94	6	6 9	5	3	330
Opponents		155	58	11	6 13	6	6	471
SCORING	TD	RU	PA	RT	PAT	FG	S	TP
Bironas	0	0	0	0	35/35	25/31	0	110
C. Johnson	6	6	0	0			0	36
Britt	4	0	4	0			0	26
Cook	4	0	4	0			0	24
Washington	4	0	4	0			0	24
Wright	4	0	4	0			0	24
Harper	3	3	0	0			0	18
Reynaud	3	0	0	3b			0	18
Brown	2	0	0	2f			0	12
Campbell	1	0	0	1a			0	6
Locker	1	1	0	0			0	6
McCarthy	1	0	0	1d			0	6
Stevens	1	0	1	0			0	6
Verner	1	0	0	1c			0	6
Witherspoon	1	0	0	1e			0	6
Team Defense	0	0	0	0			1	2
Team	36	10	17	9	35/35	25/31	1	330
Opponents	55	16	31	8	52/52	29/31	0	471

2-Pt Conversions: Britt. TM 1-1, OPP 1-2

FUM/Lost: C. Johnson 5/4, Locker 4/4, Hasselbeck 3/1, Britt 2/1, Stevens 2/0, Brown 1/0, Cook 1/1, Reynaud 1/0, Washington 1/0, Wright 1/1

RUSHING	No	Yds	Avg	Lg	TD
C. Johnson	276	1,243	4.5	94t	6
Locker	41	291	7.1	32	1
Hasselbeck	13	38	2.9	16	0
Reynaud	16	33	2.1	11	0
Harper	19	30	1.6	13	3
Mooney	5	19	3.8	8	0

•										
PASSING	Att	Cmp	Pct	Yards	Yds/Att	TD	Int	Lg	Sk/Yds	Rating
Locker	314	177	2,176	56.4	6.93	10	11	71t	25/151	74.0
Hasselbeck	221	138	1,367	62.4	6.19	7	5	37	14/103	81.0
Smith	5	3	34	60.0	6.80	0	0	17	0/0	80.4
Team	540	318	3,577	58.9	6.62	17	16	71t	39/254	76.9
Opponents	564	374	4,205	66.3	7.46	31	19	82t	39/241	92.7

6-10 REGU	LAF	SEA	SON	, 0-0	PLA	YOFFS)	• 31
Ringer			2	14	7.0	9	0
Babineaux			1	10	10.0	10	0
Q. Johnson			4	5	1.3	3	0
Wright			1	4	4.0	4	0
Team			378	1,687	4.5	94t	10
Opponents				2,035	4.2	46	16
RECEIVING			No	Yds	Avg	Lq	TD
Wright			64	626	9.8	38	4
Washington			46	746	16.2	71t	4
Britt			45	589	13.1	46	4
Cook			44	523	11.9	61t	4
C. Johnson			36	232	6.4	22	0
Williams			30	324	10.8	27	0
Stevens			23	275	12.0	46	1
Thompson			6	46	7.7	12	0
Hawkins			5	62	12.4	42	0
Preston			5	59	11.8	21	0
Q. Johnson			5	40	8.0	17	0
Reynaud			5	35	7.0	9	0
Ringer			3	12	4.0	6	0
Harper			1	8	8.0	8	0
Team			318	3,577	11.2	71t	17
Opponents			374	4,205	11.2	82t	31
INTERCEPTION	ONS		No	Yds	Avg	Lg	TD
Griffin			4	59	14.8	33	0
McCourty			4	29	7.3	28	0
Brown							
DIOWII			3	156	52.0	79t	2
Verner			3	156 11	52.0 5.5		
						79t	2
Verner			2	11	5.5	79t 11	2
Verner McCarthy			2 1 1 1	11 49	5.5 49.0	79t 11 49t	2 0 1
Verner McCarthy Witherspoon			2 1 1 1	11 49 40 10 2	5.5 49.0 40.0	79t 11 49t 40t 10 2	2 0 1 1
Verner McCarthy Witherspoon Babineaux			2 1 1 1	11 49 40 10	5.5 49.0 40.0 10.0	79t 11 49t 40t 10	2 0 1 1 0
Verner McCarthy Witherspoon Babineaux Ayers			2 1 1 1	11 49 40 10 2	5.5 49.0 40.0 10.0 2.0	79t 11 49t 40t 10 2	2 0 1 1 0 0
Verner McCarthy Witherspoon Babineaux Ayers R. Johnson			2 1 1 1 1	11 49 40 10 2	5.5 49.0 40.0 10.0 2.0 2.0	79t 11 49t 40t 10 2	2 0 1 1 0 0
Verner McCarthy Witherspoon Babineaux Ayers R. Johnson Afalava			2 1 1 1 1 1 1	11 49 40 10 2 2	5.5 49.0 40.0 10.0 2.0 2.0 0.0	79t 11 49t 40t 10 2 2	2 0 1 1 0 0 0
Verner McCarthy Witherspoon Babineaux Ayers R. Johnson Afalava Team	No	Yds	2 1 1 1 1 1 1 1 19 16	11 49 40 10 2 2 0 358 260	5.5 49.0 40.0 10.0 2.0 2.0 0.0 18.8 16.3	79t 11 49t 40t 10 2 2 0 79t 63t	2 0 1 1 0 0 0 0 0 4 4
Verner McCarthy Witherspoon Babineaux Ayers R. Johnson Afalava Team Opponents PUNTING Kern	81	3,855	2 1 1 1 1 1 1 1 19 16	11 49 40 10 2 2 0 358 260 Net	5.5 49.0 40.0 10.0 2.0 0.0 18.8 16.3 TB	79t 11 49t 40t 10 2 2 0 79t 63t In Lg	2 0 1 1 0 0 0 0 4 4
Verner McCarthy Witherspoon Babineaux Ayers R. Johnson Afalava Team Opponents PUNTING Kern Team	81 83	3,855 3,855	2 1 1 1 1 1 1 19 16 Avg 47.6	11 49 40 10 2 2 0 358 260 Net 3 40.4 40.4	5.5 49.0 40.0 10.0 2.0 0.0 18.8 16.3 TB	79t 11 49t 40t 10 2 2 0 79t 63t In Lg 30 71 30 71	2 0 1 1 0 0 0 0 4 4 4 B
Verner McCarthy Witherspoon Babineaux Ayers R. Johnson Afalava Team Opponents PUNTING Kern	81	3,855	2 1 1 1 1 1 1 1 19 16	11 49 40 10 2 2 0 358 260 Net 3 40.4 40.4	5.5 49.0 40.0 10.0 2.0 0.0 18.8 16.3 TB	79t 11 49t 40t 10 2 2 0 79t 63t In Lg	2 0 1 1 0 0 0 0 4 4
Verner McCarthy Witherspoon Babineaux Ayers R. Johnson Afalava Team Opponents PUNTING Kern Team Opponents PUNT RETUR	81 83 70	3,855 3,855 3,084 No	2 1 1 1 1 1 1 19 16 Avg 47.6 46.4 44.1	11 49 40 10 2 2 0 358 260 Net 40.4 40.4 36.1	5.5 49.0 40.0 10.0 2.0 2.0 0.0 18.8 16.3 TB 5 4 Avg	79t 111 49t 40t 10 2 2 0 79t 63t In Lg 30 71 30 71 29 67	2 0 1 1 0 0 0 0 4 4 4 B 2 1
Verner McCarthy McHerspoon Babineaux Ayers R. Johnson Afalava Team Opponents PUNTING Kern Team Opponents	81 83 70	3,855 3,855 3,084	2 1 1 1 1 1 1 19 16 Avg 47.6 46.4 44.1	11 49 40 10 2 2 0 358 260 Net 5 40.4 4 40.4 36.1	5.5 49.0 40.0 10.0 2.0 2.0 0.0 18.8 16.3 TB 5	79t 11 49t 40t 10 2 2 0 79t 63t In Lg 30 71 30 71 29 67	2 0 1 1 0 0 0 0 4 4 4 B

Opponents	70	3,084	44.1	36.1	4	29	67	1
PUNT RETUR	NS	No	FC	Yds	Avg	Lg		TD
Reynaud		31	17	410	13.2	81t		2
Campbell		0	0	65		65t		1_
Team		31	17	475	15.3	81t		3
Opponents		39	15	405	10.4	58		0
KICKOFF RET	TUR	NS	No	Yds	Avg	Lg		TD
Reynaud			53	1,240	23.4	105t		1
Hawkins			7	205	29.3	71		0
					440			_

McCourty	1	14	14.0	14	0
Stevens	1	18	18.0	18	0
Witherspoon	1	6	6.0	6	0
Williams	0	6		6	0
Team	63	1,489	23.6	105t	1
Opponents	33	860	26.1	89t	1
FIELD GOALS	1-19	20-29	30-39	40-49	50+
Bironas	0/0	6/6	13/13	5/10	1/2
Team	0/0	6/6	13/13	5/10	1/2

Bironas/Titans: (28G,24G) (23G) (31G,38G,41N,48N,26G) () () (22G,38G,47G,40G) ()(39Ġ,45N,30G) (39G) (37G,38G, 53G) (38G,42N,40G,39G,33G) (37G)

0/0 11/11

5/6

9/9

4/5

(57N,40G,31G,25G) (46B) () (48G) **OPP**: (25G,31G) (26G) (47G,53G,33G,26G) (33G) (42G, 36G,26G) (29G,28G,52G,54N) (31G,42G) (20G,37B,44G) (40G,25G,22G) (40G) (41G) (50G) (53G,40G) (22G) (26G,48G)

SACKS

Opponents

Morgan 6.5, Ayers 6, Wimbley 6, Brown 5.5, Klug 3.5, Casey 3, Mi. Martin 3, Wynn 2, Marks 1.5, Griffin 1, Witherspoon 1
Titans 39, Opponents 39

TACKLES (Solo-Assists-Total)

Ayers (79-31-110), Griffin (72-31-103), McCourty (79-14-93), Brown (70-23-93), Babineaux (66-26-92), Casey (38-42-80), Verner (66-12-78), Morgan (35-31-66), Marks (31-32-63), Witherspoon (32-16-48), McCarthy (32-13-45), Mouton (33-9-42), Mike Martin (23-17-40), Shaw (30-8-38), Wimbley (18-20-38), Sensabaugh (23-4-27), Afalava (13-10-23), Robert Johnson (10-3-13), Diles (8-5-13), Klug (8-4-12), Wynn (6-6-12), Solomon (3-6-9), Campbell (6-0-6), Dawson (3-2-5), DaJohn Harris (1-4-5), Egboh (2-0-2) Team Totals: 787-369-1,156

USUAL STARTING LINEUP OFFENSE

WR	Nate Washington (85)
TE	Jared Cook (89)
LT	Michael Roos (71)
LG	Steve Hutchinson (73)
С	Fernando Velasco (61)
RG	Leroy Harris (64)/Deuce Lutui (72)
RT	David Stewart (76)
TE	Craig Stevens (88)
W/R	Kenny Britt (18)

Jake Locker (10) QB RB Chris Johnson (28)

DEFENSE

Derrick Morgan (91) DT Sen'Derrick Marks (94) DT Jurrell Casey (99) RE Kamerion Wimbley (95) HB Akeem Ayers (56) Colin McCarthy (52)/Will Witherspoon (92) RLB Zach Brown (55) LCB

Jason McCourty (30) Alterraun Verner (20) Jordan Babineaux (26) Michael Griffin (33) SS FS

SPECIALISTS

Rob Bironas (2) Brett Kern (6) KR/PR Darius Reynaud (25)

Pro Bowl All-Pro

GM: Ruston Webster; Head Coach: Mike Munchak Asst. Coaches: Jerry Gray (def. coord.), Chris Palmer/ Dowell Loggains* (off. coord.), Steve Watterson (asst. head coach/strength & cond.), Steve Brown (asst. secondary), Frank Bush (LB), Jonathan Gannon (def. asst./qual. ctl.), Nate Kaczor (asst. off. line), Alan Lowry (ST), Bruce Matthews (OL), Brett Maxie (secondary), Keith Millard (def. asst./pass rush specialist), Chet Parlavecchio (ST asst.), Dave Ragone (WR), Tracy Rocker (DL), Jim Skipper (RB), Arthur Smith (off. asst./qual. ctl.), John Zernhelt (TE)

* Palmer was offensive coordinator for first 11 games; Loggains was quarterbacks coach/passing game for first 11 games and offensive coordinator for final five games.

AMERICAN FOOTBALL CONFERENCE STANDINGS AFC EAST

New England	12	4	0	.750
Miami	7	9	0	.438
New York Jets	6	10	0	.375
Buffalo	6	10	0	.375
AFC NORTH	W	L	Т	Pct
Baltimore	10	6	0	.625
 Cincinnati 	10	6	0	.625
Pittsburgh	8	8	0	.500
Cleveland	5	11	0	.313
AFC SOUTH	W	L	Т	Pct
Houston	12	4	0	.750
 * Indianapolis 	11	5	0	.688
Tennessee	6	10	0	.375
Jacksonville	2	14	0	.125
AFC WEST	W	L	Т	Pct
Denver	13	3	0	.813
San Diego	7	9	0	.438
Oakland	4	12	0	.250
Kansas City	2	14	0	.125

NATIONAL FOOTBALL CONFERENCE STANDINGS

NFC EAST	w	L	т	Pct
Washington	10	6	0	.625
New York Giants	9	7	0	.563
Dallas	8	8	0	.500
Philadelphia	4	12	0	.250
NFC NORTH	W	L	Т	Pct
Green Bay	11	5	0	.688
* Minnesota	10	6	0	.625
Chicago	10	6	0	.625
Detroit	4	12	0	.250
NFC SOUTH	W	L	Т	Pct
Atlanta	13	3	0	.813
Carolina	7	9	0	.438
New Orleans	7	9	0	.438
Tampa Bay	7	9	0	.438
NFC WEST	W	L	Т	Pct
San Francisco	11	4	1	.719
* Seattle	11	5	0	.688
St. Louis	7	8	1	.469
Arizona	5	11	0	.313

2011 SEASON (9-7 REGULAR SEASON, 0-0 PLAYOFFS) · 2ND PLACE AFC SOUTH

DATE	OPPONENT	SCORE	W/L	ATT
Sep. 11	at Jacksonville	14-16	L	61,619
Sep. 18	BALTIMORE	26-13	W	69,143
Sep. 25	DENVER	17-14	W	69,143
Oct. 2	at Cleveland	31-13	W	66,240
Oct. 9	at Pittsburgh	17-38	L	63,875
Oct. 16	BYE			
Oct. 23	HOUSTON	7-41	L	69,143
Oct. 30	INDIANAPOLIS	27-10	W	69,143
Nov. 6	CINCINNATI	17-24	L	69,143
Nov. 13	at Carolina	30-3	W	72,409
Nov. 20	at Atlanta	17-23	L	68,164
Nov. 27	TAMPA BAY	23-17	W	69,143
Dec. 4	at Buffalo	23-17	W	56,463
Dec. 11	NEW ORLEANS	17-22	L	69,143
Dec. 18	at Indianapolis	13-27	L	64,271
Dec. 24	JACKSONVILLE	23-17	W	69,143
Jan. 1	at Houston	23-22	W	71,512
* Overtime				
		TITAN	S	OPP

	TITANS	OPP
Total First Downs	281	324
Rushing	71	111
Passing	185	187
Penalty	25	26
3rd Down: Made/Att	80/218	96/236
3rd Down Pct.	36.7	40.7
4th Down: Made/Att	10/14	8/20
4th Down Pct.	71.4	40.0
Possession Avg.	27:52	32:08
Total Net Yards	5361	5682
Avg. Per Game	335.1	355.1
Total Plays	984	1080
Avg. Per Play	5.4	5.3
Net Yards Rushing	1438	2053
Avg. Per Game	89.9	128.3
Total Rushes	376	461
Net Yards Passing	3923	3629
Avg. Per Game	245.2	226.8
Sacked/Yards Lost	24/190	28/180
Gross Yards	4113	3809
Att./Completions	584/353	591/369
Completion Pct.	60.4	62.4
Had Intercepted	14	11
Punts/Average	86/43.6	83/43.7
Net Punting Avg.	86/39.4	83/36.4
Penalties/Yards	104/960	99/812
Fumbles/Ball Lost	17/8	20/12
Touchdowns	34	34
Rushing	8	10
Passing	22	21
Returns	4	3
DV DEDICOS		OT DTO

BY PERIODS		1	2		3	4 O	Т	PTS
Team		57	110	6	7 9	1	0	325
Opponents		64	79	7	4 10	0	0	317
SCORING	TD	DII	DA	рт	PAT	FG		TD
SCORING	TD	RU	PA	RT			S	TP
Bironas	0	0	0	0	34/34	29/32	0	121
Washington	8	1	7	0			0	48
Williams	5	0	5	0			0	30
C. Johnson	4	4	0	0			0	24
Britt	3	0	3	0			0	18
Cook	3	0	3	0			0	18
Avery	1	0	1	0			0	6
Babineaux	1	0	0	1a			0	6
Campbell	1	0	0	1d			0	6
D. Graham	1	0	1	0			0	6
Harper	1	1	0	0			0	6
L. Hawkins	1	0	1	0			0	6
Locker	1	1	0	0			0	6
Mariani	1	0	0	1c			0	6
McCourty	1	0	0	1b			0	6
Ringer	1	1	0	0			0	6
Stevens	1	0	1	0			0	6
Team	34	8	22	4	34/34	29/32	0	325
Opponents	34	10	21	3	32/32	27/28	0	317

2-Pt Conversions: Titans 0-0, Opponents 0-2

591

Opponents

FUM/Lost: Hasselbeck 4/1, C. Johnson 3/1, Cook 2/2, Amato 1/0, Britt 1/1, Campbell 1/0, Hall 1/1, Harper 1/1, L. Hawkins 1/0, Mariani 1/0, Ringer 1/1

RUSHING	No	Yds	Avg	Lg	TD
C. Johnson	262	1047	4.0	48t	4
Ringer	59	185	3.1	25	1
Locker	8	56	7.0	17	1
Hasselbeck	20	52	2.6	21	0
Harper	17	44	2.6	12	1

369

62.4

Team	584	353	60.4	4113	7.04	22	14	80t	24/190	
Locker	66	34	51.5	542	8.21	4	0	54	5/37	
Hasselbeck	518	319	61.6	3571	6.89	18	14	80t	19/153	
PASSING	Att	Cmp	Pct	Yards	Yds/Att	TD	Int	Lg	Sk/Yds	
Hasselbeck Harper		20 52 17 44		21 12	0					

6.45

21

3809

9-7 REGUL	.AK	SEAS	SUN,	ַ ט-ט	PLAY	<u>UFFSJ</u>	• ZN
Liell			6	24	4.0	12	
Hall Kern			6 1	24	4.0 21.0	21	0
			2	5	21.0	∠ i 3t	1
Washington			_	5 4		اد 4	
Mariani			1 376	1438	4.0		<u>0</u> 8
Team					3.8	48t	-
Opponents			461	2053	4.5	80t	10
RECEIVING			No	Yds	Avg	Lg	TD
Washington			74	1023	13.8	57	7
C. Johnson			57	418	7.3	34	0
Cook			49	759	15.5	80t	3
L. Hawkins			47	470	10.0	32	1
Williams			45	592	13.2	54	5
Ringer			28	187	6.7	18	0
Britt			17	289	17.0	80t	3
Stevens			9	166	18.4	58	1
Hall			9	46	5.1	10	0
Mariani			5	24	4.8	6	0
Harper			4	32	8.0	21	0
Avery			3	45	15.0	23	1
Q. Johnson			3	30	10.0	13	0
D. Graham			2	25	12.5	21	1
Amano			1	7	7.0	7	0
Team			353	4113	11.7	80t	22
Team Opponents			353 369	4113 3809	11.7 10.3	80t 78t	22 21
Opponents			369	3809	10.3	78t	21
Opponents INTERCEPTION	ONS		369 No	3809 Yds	10.3 Avg	78t Lg	21 TD
Opponents INTERCEPTION McCourty	ONS		369 No	3809 Yds 52	10.3 Avg 26.0	78t Lg 30	21 TD 0
Opponents INTERCEPTION McCourty Griffin	ONS		369 No 2 2	3809 Yds 52 0	10.3 Avg 26.0 0.0	78t Lg 30 0	21 TD 0 0
Opponents INTERCEPTION McCourty Griffin Babineaux	ONS		369 No 2 2 1	3809 Yds 52 0 97	10.3 Avg 26.0 0.0 97.0	78t Lg 30 0 97t	21 TD 0 0 1
Opponents INTERCEPTION McCourty Griffin Babineaux Finnegan	ONS		369 No 2 2 1 1	3809 Yds 52 0 97 8	Avg 26.0 0.0 97.0 8.0	78t Lg 30 0 97t 8	21 TD 0 0 1
Opponents INTERCEPTIC McCourty Griffin Babineaux Finnegan Hope	ONS		369 No 2 2 1 1 1	3809 Yds 52 0 97 8 7	Avg 26.0 0.0 97.0 8.0 7.0	78t Lg 30 0 97t 8 7	21 TD 0 0 1 0 0
INTERCEPTION McCourty Griffin Babineaux Finnegan Hope Witherspoon	ONS		369 No 2 2 1 1 1	3809 Yds 52 0 97 8 7 7	Avg 26.0 0.0 97.0 8.0 7.0 7.0	78t Lg 30 0 97t 8 7 7	21 TD 0 0 1 0 0 0
INTERCEPTION McCourty Griffin Babineaux Finnegan Hope Witherspoon Ruud	ONS		369 No 2 2 1 1 1 1 1	3809 Yds 52 0 97 8 7 7 4	Avg 26.0 0.0 97.0 8.0 7.0 7.0 4.0	78t Lg 30 0 97t 8 7 4	21 TD 0 0 1 0 0 0 0
INTERCEPTION McCourty Griffin Babineaux Finnegan Hope Witherspoon Ruud Verner	ONS		369 No 2 2 1 1 1 1 1	3809 Yds 52 0 97 8 7 7 4 4	Avg 26.0 0.0 97.0 8.0 7.0 7.0 4.0 4.0	78t Lg 30 0 97t 8 7 4 4	21 TD 0 0 1 0 0 0 0 0 0
INTERCEPTION McCourty Griffin Babineaux Finnegan Hope Witherspoon Ruud Verner McCarthy	ONS		No 2 2 1 1 1 1 1 1 1 1 1 1 1 1 1 1 1 1 1	3809 Yds 52 0 97 8 7 7 4 4 0	Avg 26.0 0.0 97.0 8.0 7.0 7.0 4.0 4.0	78t Lg 30 0 97t 8 7 7 4 4 0	21 TD 0 0 1 0 0 0 0 0 0
INTERCEPTION McCourty Griffin Babineaux Finnegan Hope Witherspoon Ruud Verner	ONS		No 2 2 1 1 1 1 1 1 1 1 1 1 1 1 1 1 1 1 1	3809 Yds 52 0 97 8 7 7 4 4 0 179	Avg 26.0 0.0 97.0 8.0 7.0 7.0 4.0 4.0 0.0	78t Lg 30 0 97t 8 7 7 4 4 0 97t	21 TD 0 0 1 0 0 0 0 0 0 1 1 1 1 1 1 1 1 1 1 1 1 1
INTERCEPTION McCourty Griffin Babineaux Finnegan Hope Witherspoon Ruud Verner McCarthy	ONS		No 2 2 1 1 1 1 1 1 1 1 1 1 1 1 1 1 1 1 1	3809 Yds 52 0 97 8 7 7 4 4 0	Avg 26.0 0.0 97.0 8.0 7.0 7.0 4.0 4.0	78t Lg 30 0 97t 8 7 7 4 4 0	21 TD 0 0 1 0 0 0 0 0 0
Opponents INTERCEPTIC McCourty Griffin Babineaux Finnegan Hope Witherspoon Ruud Verner McCarthy Team Opponents		Yds	No 2 2 1 1 1 1 1 1 1 1 1 1 1 1 1 1 1 1 1	3809 Yds 52 0 97 8 7 7 4 4 0 179 167	Avg 26.0 0.0 97.0 8.0 7.0 4.0 4.0 0.0 16.3 11.9	78t Lg 30 0 97t 8 7 7 4 4 0 97t 38t	21 TD 0 0 1 0 0 0 0 0 0 1 3
INTERCEPTIC McCourty Griffin Babineaux Finnegan Hope Witherspoon Ruud Verner McCarthy Team Opponents PUNTING	No	Yds 3747	No 2 2 1 1 1 1 1 1 1 1 1 1 1 1 1 1 1 1 1	3809 Yds 52 0 97 8 7 7 4 4 0 179 167	Avg 26.0 0.0 97.0 8.0 7.0 7.0 4.0 0.0 16.3 11.9	78t Lg 30 0 97t 8 7 7 4 4 0 97t 38t	21 TD 0 0 1 0 0 0 0 0 1 3 g B
INTERCEPTION MCCOURTY Griffin Babineaux Finnegan Hope Witherspoon Ruud Verner McCarthy Team Opponents PUNTING Kern	No 86	3747	369 No 2 2 1 1 1 1 1 1 1 1 1 1 1 4 Avg 43.6	3809 Yds 52 0 97 8 7 7 4 4 0 179 167 Net	Avg 26.0 0.0 97.0 8.0 7.0 4.0 4.0 0.0 16.3 11.9	78t Lg 30 0 97t 8 7 7 4 4 0 97t 38t In L 31 6	21 TD 0 0 1 0 0 0 0 0 1 3 g B 4 0
Opponents INTERCEPTIN McCourty Griffin Babineaux Finnegan Hope Witherspoon Ruud Verner McCarthy Team Opponents PUNTING Kern Team	No		No 2 2 1 1 1 1 1 1 1 1 1 1 1 1 1 1 1 1 1	3809 Yds 52 0 97 8 7 7 4 4 0 179 167 Net 39.4	Avg 26.0 0.0 97.0 8.0 7.0 4.0 4.0 0.0 16.3 11.9 TB	78t Lg 30 0 97t 8 7 7 4 4 0 97t 38t In L 31 6 31 6	21 TD 0 0 1 0 0 0 0 0 1 3 g B
INTERCEPTION MCCOURTY Griffin Babineaux Finnegan Hope Witherspoon Ruud Verner MCCarthy Team Opponents PUNTING Kern Team Opponents	No 86 86 83	3747 3747 3628	369 No 2 2 1 1 1 1 1 1 1 1 1 1 1 4 Avg 43.6 43.7	3809 Yds 52 0 97 8 7 7 4 0 179 167 Net 39.4 36.4	10.3 Avg 26.0 0.0 97.0 8.0 7.0 4.0 4.0 0.0 16.3 11.9 TB 7	78t Lg 30 0 97t 8 7 7 4 4 0 97t 38t In L 31 6 22 6	21 TD 0 0 0 1 0 0 0 0 0 1 3 g B 4 0 4 0 5 2
NTERCEPTIN McCourty Griffin Babineaux Finnegan Hope Witherspoon Ruud Verner McCarthy Team Opponents PUNTING Kem Team Opponents	No 86 86 83	3747 3747 3628 No	369 No 2 2 1 1 1 1 1 1 1 1 1 1 1 4 43.6 43.7	3809 Yds 52 0 97 8 7 7 4 4 0 179 167 Net 39.4 36.4 Yds	10.3 Avg 26.0 0.0 97.0 8.0 7.0 7.0 4.0 4.0 0.0 16.3 11.9 7 6 Avg	78t Lg 30 0 97t 8 7 7 4 4 0 97t 38t In L 31 6 22 6	21 TD 0 0 0 1 0 0 0 0 0 1 3 g B 4 0 4 0 5 2 TD
INTERCEPTIC MCOurty Griffin Babineaux Finnegan Hope Witherspoon Ruud Verner McCarthy Team Opponents PUNTING Kern Team Opponents PUNT RETUR Mariani	No 86 86 83	3747 3747 3628 No 46	369 No 2 2 1 1 1 1 1 1 1 1 1 1 1 4 43.6 43.7 FC	3809 Yds 52 0 97 8 7 7 4 4 0 179 167 Net 39.4 39.4 36.4 Yds 490	10.3 Avg 26.0 0.0 97.0 8.0 7.0 4.0 4.0 4.0 16.3 11.9 TB 7 6 Avg 10.7	78t Lg 30 0 97t 8 7 7 4 4 0 97t 38t In L 31 6 22 6	21 TD 0 0 1 0 0 0 0 0 1 3 3 9 8 4 0 4 0 5 2 1 1 1 1 1 1 1 1 1 1 1 1 1
NTERCEPTIN McCourty Griffin Babineaux Finnegan Hope Witherspoon Ruud Verner McCarthy Team Opponents PUNTING Kem Team Opponents	No 86 86 83	3747 3747 3628 No	369 No 2 2 1 1 1 1 1 1 1 1 1 1 1 4 43.6 43.7	3809 Yds 52 0 97 8 7 7 4 4 0 179 167 Net 39.4 36.4 Yds	10.3 Avg 26.0 0.0 97.0 8.0 7.0 7.0 4.0 4.0 0.0 16.3 11.9 7 6 Avg	78t Lg 30 0 97t 8 7 7 4 4 0 97t 38t In L 31 6 22 6	21 TD 0 0 0 1 0 0 0 0 0 1 3 g B 4 0 4 0 5 2 TD

Opponents 83	3628	43.7	36.4	6	22 6	5 2
PUNT RETURNS	No	FC	Yds	Avg	Lg	TD
Mariani	46	18	490	10.7	79t	1
Campbell	1	0	0	0.0	0	0
Team	47	18	490	10.4	79t	1
Opponents	36	23	221	6.1	30	0
KICKOFF RETUR	NS	No	Yds	Avg	Lg	TD
Mariani		32	748	23.4	49	0
Campbell		0	84		84t	1
Team		32	832	26.0	100t	1
Opponents		30	680	22.7	77	0

FIELD COAL C	4.40	00.00	00.00	40.40	50.
FIELD GOALS	1-19	20-29	30-39	40-49	50+
Bironas	0/0	5/5	9/10	9/10	6/7
Team	0/0	5/5	9/10	9/10	6/7
Opponents	2/2	11/11	5/5	7/7	2/3

Bironas/Titans: (66N) (34N,25G,43G,39G,33G) (46G) (39G) (29G) () (51G,50G) (43G) (38G,36G,49G) (46G) (42N,31G, 52G, 38G) (48G,27G,44G) (43G) (53G,21G) (51G,51G,35G) (21G,43G,33G)

OPP: (486,21G,45G) (41G,29G) () (48G,51G) (19G) (32G, 29G) (22G) (36G) (50N,29G) (19G,33G,24G) (43G) (27G) (25G,29G,22G) (47G,40G) (39G) (52G,37G,22G)

SACKS

Klug 7, Ball 4, Jones 3, Casey 2.5, Morgan 2.5, Ayers 2, Witherspoon 2, Hayes 1.5, Finnegan 1, McCourty 1, S. Smith 1. Marks 0.5

Titans 28, Opponents 24

TACKLES (Solo-Assists-Total)

Babineaux (81-36-117), McCourty (85-22-107), Griffin (70-26-96), Finnegan (71-24-95), Ayers (66-22-88), McCarthy (61-15-76), Casey (41-33-74), Ruud (51-17-68), Witherspoon (51-11-62), Ball (29-26-55), Verner (29-21-50), Jones (24-24-48), Morgan (23-24-47), S. Smith (20-24-44), Marks (18-26-44), Hope (25-8-33), Klug (18-14-32), Hayes (14-15-29), Sheppard (7-9-16), McRath (11-3-14), Hawkins (9-2-11), A. Smith (4-0-4), Clayton (1-2-3), Shaw (2-0-2), Amato (0-0-0), Bailey (0-0-0), Campbell (0-0-0)

USUAL STARTING LINEUP

OFFENSE Nate Washington (85) WR Michael Roos (71) LT Leroy Harris (64) C RG Eugene Amano (54) Jake Scott (73) RT David Stewart (76) ΤE Craig Stevens (88) WR Damian Williams (17) Ahmard Hall (45) FB Matt Hasselbeck (8)

Chris Johnson (28)

DEFENSE

RB

LE Derrick Morgan (90)/Dave Ball (98)
LT Jurrell Casey (99)
RT Sen'Derrick Marks (94)
RE Jason Jones (91)
LLB Akeem Ayers (56)
MLB Colin McCarthy (52)/Barrett Ruud (55)
RLB Will Witherspoon (92)

RLB Will Witherspoon (92)
LCB Jason McCourty (30)
RCB Cortland Finnegan (31)
SS Jordan Babineaux (26)
FS Michael Griffin (33)

SPECIALISTS

K Rob Bironas (2) P Brett Kern (6) KR/PR Marc Mariani (83)

Pro Bowl All-Pro

GM: Mike Reinfeldt; Head Coach: Mike Munchak Asst. Coaches: Jerry Gray (def. coord.), Chris Palmer (off. coord.), Steve Watterson (asst. head coach/strength & cond.), Frank Bush (LB), Curtis Fuller (asst. secondary) Dowell Loggains (QB/passing game), Charles London (off. asst./qual. ctl.), Alan Lowry (ST), Bruce Matthews (OL), Dave McGinnis (senior asst.), Chet Parlavecchio (ST asst.), Dave Ragone (WR), Marcus Robertson (secondary), Tracy Rocker (DL), Jim Skipper (RB), Arthur Smith (def. asst./qual. ctl.), Art Valero (asst. OL), John Zernhelt (TE)

AMERICAN FOOTBALL CONFERENCE STANDINGS

AFC EAST	W	L	Т	Pct
New England	13	3	0	.813
New York Jets	8	8	0	.500
Miami	6	10	0	.375
Buffalo	6	10	0	.375
AFC NORTH	W	L	Т	Pct
Baltimore	12	4	0	.750
* Pittsburgh	12	4	0	.750
* Cincinnati	9	7	0	.563
Cleveland	4	12	0	.250
AFC SOUTH	W	L	Т	Pct
Houston	10	6	0	.625
Tennessee	9	7	0	.563
Jacksonville	5	11	0	.313
Indianapolis	2	14	0	.125
AFC WEST	W	L	Т	Pct
Denver	8	8	0	.500
San Diego	8	8	0	.500
Oakland	8	8	0	.500
Kansas City	7	9	0	.438

NATIONAL FOOTBALL CONFERENCE STANDINGS

NFC EAST	W	L	Т	Pct
New York Giants	9	7	0	.563
Philadelphia	8	8	0	.500
Dallas	8	8	0	.500
Washington	5	11	0	.313
NFC NORTH	W	L	Т	Pct
Green Bay	15	1	0	.938
* Detroit	10	6	0	.625
Chicago	8	8	0	.500
Minnesota	3	13	0	.188
NFC SOUTH	W	L	Т	Pct
New Orleans	13	3	0	.813
* Atlanta	10	6	0	.625
Carolina	6	10	0	.375
Tampa Bay	4	12	0	.250
NFC WEST	W	L	Т	Pct
San Francisco	13	3	0	.813
Arizona	8	8	0	.500
Seattle	7	9	0	.438
St. Louis	2	14	0	.125

* Wild Card for Playoffs

82.4 99.4

84 4

85.1

78t

28/180

11

2010 SEASON (6-10 REGULAR SEASON, 0-0 PLAYOFFS) · 4TH PLACE AFC SOUTH

DATE	OPPONENT	SCORE	W/L	ATT
Sep. 12	OAKLAND	38-13	W	69,143
Sep. 19	PITTSBURGH	11-19	L	69,143
Sep. 26	at New York Giants	29-10	W	79,386
Oct. 3	DENVER	20-26	L	69,143
Oct. 10	at Dallas	34-27	W	90,616
Oct. 18	at Jacksonville	30-3	W	63,625
Oct. 24	PHILADELPHIA	37-19	W	69,143
Oct. 31	at San Diego	25-33	L	59,260
Nov. 7	BYE			
Nov. 14	at Miami	17-29	L	65,585
Nov. 21	WASHINGTON	16-19*	L	69,143
Nov. 28	at Houston	0-20	L	70,855
Dec. 5	JACKSONVILLE	6-17	L	69,143
Dec. 9	INDIANAPOLIS	28-30	L	69,143
Dec. 19	HOUSTON	31-17	W	69,143
Dec. 26	at Kansas City	14-34	L	65,606
Jan. 2	at Indianapolis	20-23	L	67,188
* Overtime				
		TITANI		ODD

	TITANS	OPP
Total First Downs	252	356
Rushing	73	107
Passing	155	214
Penalty	24	35
3rd Down: Made/Att	71/204	104/242
3rd Down Pct.	34.8	43.0
4th Down: Made/Att	8/14	9/22
4th Down Pct.	57.1	40.9
Possession Avg.	25:54	34:06
Total Net Yards	4834	5883
Avg. Per Game	302.1	367.7
Total Plays	907	1139
Avg. Per Play	5.3	5.2
Net Yards Rushing	1727	1851
Avg. Per Game	107.9	115.7
Total Rushes	406	474
Net Yards Passing	3107	4032
Avg. Per Game	194.2	252.0
Sacked/Yards Lost	27/171	40/272
Gross Yards	3278	4304
Att./Completions	474/273	625/410
Completion Pct.	57.6	65.6
Had Intercepted	15	17
Punts/Average	77/42.9	61/42.9
Net Punting Avg.	77/39.1	61/34.6
Penalties/Yards	128/1040	114/1039
Fumbles/Ball Lost	22/14	25/8
Touchdowns	40	32
Rushing	13	7
Passing	24	23
Returns	3	2
BY PERIODS 1 2	3 4	OT PTS

BY PERIODS		1			3	4 01		<u> </u>
Team		79	92	8	3 10	2 ()	356
Opponents		65	130	6	5 7	6 3	3	339
SCORING	TD	RU	PA	RT	PAT	FG	S	TP
Bironas	0	0	0	0	38/38	24/26	0	110
C. Johnson	12	11	1	0			0	72
Britt	9	0	9	0			0	56
Washington	6	0	6	0			0	36
Moss LG	5	0	5	0			0	30
Scaife	4	0	4	0			0	24
Mariani	2	0	0	2			0	12
Ringer	2	2	0	0			0	12
Stevens	2	0	2	0			0	12
Cook	1	0	1	0			0	6
Finnegan	1	0	0	1			0	6
Gage	1	0	1	0			0	6
Schommer	0	0	0	0			1	2
Team	40	13	24	3	38/38	24/26	2	356
Opponents	32	7	23	2	30/30	39/48	0	339

2-Pt Conversions: Britt, Titans 1-2, Opponents 0-2

FUM/Lost: Young 6/4, K. Collins 5/3, C. Johnson 3/2, Mariani 3/2, Scaife 2/1, Amano 1/0, Amato 1/1, Britt 1/1

RUSHING	No	Yds	Avg	Lg	TD
C. Johnson	316	1364	4.3	76t	11
Ringer	51	239	4.7	54	2
Young	25	125	5.0	20	0
Williams	1	5	5.0	5	0
K. Collins	10	1	0.1	4	0
Hall	1	1	1.0	1	0
Kern	1	0	0.0	0	0
Washington	1	-8	-8.0	-8	0
Team	406	1727	4.3	76t	13
Opponents	474	1851	3.9	37	7

RECEIVING	No	Yds	Avg	Lg	TD
C. Johnson	44	245	5.6	25	1
Britt	42	775	18.5	80t	9
Washington	42	687	16.4	71t	6
Scaife	36	318	8.8	30	4
Cook	29	361	12.4	36	1
Moss LG	28	393	14.0	37t	5
Moss TM	6	80	13.3	26	0
Gage	20	266	13.3	30	1
Williams	16	219	13.7	39	0
Hall	15	100	6.7	19	0
Stevens	11	122	11.1	28	2
Ringer	7	44	6.3	9	0
L. Hawkins	5	61	12.2	24	0
Team	273	3278	12.0	80t	24
Opponents	410	4304	10.5	75t	23
INTERCEPTIONS	No	Yds	Avg	Lg	TD
Griffin	4	50	12.5	28	0
Verner	3	41	13.7	19	0
Finness	2	4.4	20.5	444	4

Opponents	410	4304	10.5	75t	23
INTERCEPTIONS	No	Yds	Avg	Lg	TD
Griffin	4	50	12.5	28	0
Verner	3	41	13.7	19	0
Finnegan	2	41	20.5	41t	1
McCourty	2	11	5.5	11	0
Witherspoon	2	11	5.5	9	0
Hope	1	32	32.0	32	0
Tulloch	1	18	18.0	18	0
Fuller	1	0	0.0	0	0
Marks	1	-6	-6.0	-6	0
Team	17	198	11.6	41t	1
Opponents	15	120	8.0	54t	1

PUNTING	No	Yds	Avg	Net	TB	In	Lg	В
Kern	77	3302	42.9	39.1	4	24	68	0
Team	77	3302	42.9	39.1	4	24	68	0
Opponents	61	2618	42.9	34.6	9	15	68	1

Yds

Avg

FC

Mariani	27	17	329	12.2	8/t	1_
Team	27	17	329	12.2	87t	1
Opponents	35	16	214	6.1	29	0
KICKOFF RETU	JRNS	No	Yds	Avg	Lg	TD
Mariani		60	1530	25.5	98t	1
Hall		2	21	10.5	15	0
Cook		1	3	3.0	3	0
Gage		1	2	2.0	2	0
Team		64	1556	24.3	98t	1
Opponents		56	1389	24.8	97t	1

FIELD GOALS	1-19	20-29	30-39	40-49	50+
Bironas	0/0	6/6	8/9	8/8	2/3
Team	0/0	6/6	8/9	8/8	2/3
Opponents	1/1	10/10	15/15	11/17	2/5

Bironas/Titans: (43G) (21G) (48G,22G) (35N,55G,46G) (52G, 40G) (26G,33G,36G)(41G,38G,33G) (21G) (40G) (25G, 32G,40G) () (37G,30G) () (30G) () (26G,42G,61N) **OPP:** (34G,30G,53N) (36G,34G,25G,27G) (53N,50G,44N) (36G,36G,35G,36G)(51G,44N,26G) (33G) (25G,46G,46G,28G) (34G,36G) (23G,26G,42G)(19G,51N,40G,42G,47N,48G) (35G,33G) (26G,49B,48N) (21G,28G,47G) (37G) (35G,47N,42G) (48G,44G,43G)

SACKS
Babin 12.5, Ball 7, T. Brown 3.5, Jones 3.5, Ford 3, Witherspoon 3, Hayes 1.5, McRath 1.5, Morgan 1.5, Finnegan 1, Hope 1, Tulloch 1

Titans 40, Opponents 27

PUNT RETURNS No

TACKLES (Solo-Assists-Total)
Tulloch (121-48-169), Griffin (99-54-153), Hope (85-48-133), Verner (76-27-103), Finnegan (76-24-100), Witherspoon (65-34-99), Babin (56-37-93), Ford (38-29-67), Jones (36-25-61), McRath (45-15-60), Ball (32-27-59), Haye (30-22-52), Marks (27-23-50), Hayes (27-22-49), McCourty (36-9-45), Brown (18-17-35), Fuller (22-10-32), Douglas (14-16-30), Shaw (7-4-11), Morgan (6-4-10), Sheppard (4-5-9), Winborn (4-4-8), Gordon (2-2-4), Mouton (3-0-3), Allred (2-1-3) Team Totals: 931-507-1,438

USUAL STARTING LINEUP

OFFENSE Nate Washington (85) WR Michael Roos (71) LT Leroy Harris (64) C RG Eugene Amano (54) Jake Scott (73) RT David Stewart (76)

ΤE Craig Stevens (88)/Bo Scaife (80) WR Justin Gage (12)/Kenny Britt (18) Ahmard Hall (45) FΒ Vince Young (10)/Kerry Collins (5)

Chris Johnson (28)

DEFENSE

LE	Jason Babin (93)
LT	Jason Jones (91)
RT	Tony Brown (97)
RE	Dave Ball (98)
LLB	Gerald McRath (51)
MLB	Stephen Tulloch (55)
RLB	Will Witherspoon (92)
LCB	Alterraun Verner (20)
RCB	Cortland Finnegan (31)
SS	Chris Hope (24)
FS	Michael Griffin (33)

SPECIALISTS

Rob Bironas (2) Brett Kern (6) KR/PR Marc Mariani (83)

Pro Bowl All-Pro

TD

Lg

GM: Mike Reinfeldt; Head Coach: Jeff Fisher Asst. Coaches: Mike Heimerdinger (off. coord.), Chuck Cecil (def. coord.), Craig Johnson (asst. head coach/RB), Dave McGinnis (asst. head coach/LB), Steve Watterson (asst. head coach/strength & conditioning), Marty Galbraith (ST asst.), Fred Graves (WR), Tim Hauck (asst. second-(S1 asst.), Fred Graves (wrk), Tiff Fadick (asst. secondary), Dowell Loggains (QB/passing game), Alan Lowry (ST), Mike Munchak (OL), Marcus Robertson (secondary), Rayna Stewart (def. asst./qual ctl.), Jim Washburn (DL), Richie Wessman (qual. control/off.), John Zernhelt (TE)

AMERICAN FOOTBALL CONFERENCE STANDINGS

AFC EAST	W	L	Т	Pct
New England	14	2	0	.875
 New York Jets 	11	5	0	.688
Miami	7	9	0	.438
Buffalo	4	12	0	.250
AFC NORTH	W	L	Т	Pct
Pittsburgh	12	4	0	.750
 * Baltimore 	12	4	0	.750
Cleveland	5	11	0	.313
Cincinnati	4	12	0	.250
AFC SOUTH	W	L	Т	Pct
Indianapolis	10	6	0	.625
Jacksonville	8	8	0	.500
Houston	6	10	0	.375
Tennessee	6	10	0	.375
AFC WEST	W	L	Т	Pct
Kansas City	10	6	0	.625
San Diego	9	7	0	.563
Oakland	8	8	0	.500
Denver	4	12	0	.250

NATIONAL FOOTBALL CONFERENCE STANDINGS

NFC EAST	W	L	Т	Pct
Philadelphia	10	6	0	.625
New York Giants	10	6	0	.625
Dallas	6	10	0	.375
Washington	6	10	0	.375
NFC NORTH	W	L	Т	Pct
Chicago	11	5	0	.688
* Green Bay	10	6	0	.625
Detroit	6	10	0	.375
Minnesota	6	10	0	.375
NFC SOUTH	W	L	Т	Pct
Atlanta	13	3	0	.813
* New Orleans	11	5	0	.688
Tampa Bay	10	6	0	.625
Carolina	2	14	0	.125
NFC WEST	W	L	Т	Pct
Seattle	7	9	0	.438
St. Louis	7	9	0	.438
San Francisco	6	10	0	.375
Arizona	5	11	0	.313

PASSING	Att	Cmp	Pct	Yards	Yds/Att	TD	Int	Lg	Sk/Yds	Rating
K. Collins	278	160	57.6	1823	6.56	14	8	80t	13/91	82.2
Young	156	93	59.6	1255	8.04	10	3	71t	13/80	98.6
Smith	40	20	50.0	200	5.00	0	4	52	1/0	25.0
Team	474	273	57.6	3278	6.92	24	15	80t	27/171	82.6
Opponents	625	410	65.6	4304	6.89	23	17	75t	40/272	86.4

2009 SEASON (8-8 REGULAR SEASON, 0-0 PLAYOFFS) · 3RD PLACE AFC SOUTH

OPPONENT	SCORE	W/L	ATT
	10-13*	L	65,110
HOUSTON	31-34	L	69,143
at NY Jets	17-24	L	75,863
at Jacksonville	17-37	L	49,014
INDIANAPOLIS	9-31	L	69,143
at New England	0-59	L	68,756
BYE			
JACKSONVILLE	30-13	W	69,143
at San Francisco	34-27	W	69,732
BUFFALO	41-17	W	69,143
at Houston	20-17	W	71,153
ARIZONA	20-17	W	69,143
at Indianapolis	17-27	L	66,321
ST. LOUIS	47-7	W	69,143
MIAMI	27-24*	W	69,143
SAN DIEGO	17-42	L	69,143
at Seattle	17-13	W	67,002
	TITAN	S	OPP
	at NY Jets at Jacksonville INDIANAPOLIS at New England BYE JACKSONVILLE at San Francisco BUFFALO at Houston ARIZONA at Indianapolis ST. LOUIS MIAMI SAN DIEGO	at Pittsburgh 10-13* HOUSTON 31-34 at NY Jets 17-24 at Jacksonville 17-37 INDIANAPOLIS 9-31 at New England BYE JACKSONVILLE 30-13 at San Francisco 34-27 BUFFALO 41-17 at Houston 20-17 at Indianapolis 17-27 ST. LOUIS 47-7 MIAMI 27-24* SAN DIEGO 17-43	at Pittsburgh 10-13* L HOUSTON 31-34 L at NY Jets 17-24 L at Jacksonville 17-37 L INDIANAPOLIS 9-31 L at New England 0-59 L BYE JACKSONVILLE 30-13 W at San Francisco 34-27 W BUFFALO 41-17 W at Houston 20-17 W ARIZONA 20-17 W ARIZONA 20-17 W ARIZONA 20-17 W MIAMI 27-24* W SAN DIEGO 17-42 L at Seattle 17-13 W

	TITANS	OPP
Total First Downs	288	323
Rushing	115	89
Passing	154	210
Penalty	19	24
3rd Down: Made/Att	89/214	89/218
3rd Down Pct.	41.6	40.8
4th Down: Made/Att	12/22	12/17
4th Down Pct.	54.5	70.6
Possession Avg.	28:27	31:33
Total Net Yards	5623	5850
Avg. Per Game	351.4	365.6
Total Plays	990	1038
Avg. Per Play	5.7	5.6
Net Yards Rushing	2592	1711
Avg. Per Game	162.0	106.9
Total Rushes	499	402
Net Yards Passing	3031	4139
Avg. Per Game	189.4	258.7
Sacked/Yards Lost	15/73	32/224
Gross Yards	3104	4363
Att./Completions	476/271	604/404
Completion Pct.	56.9	66.9
Had Intercepted	15	20
Punts/Average	69/43.4	76/44.3
Net Punting Avg.	69/38.7	76/39.5
Penalties/Yards	98/821	94/724
Fumbles/Ball Lost	27/16	20/7
Touchdowns	39	48
Rushing	19	16
Passing	16	31
Returns	4	1

BY PERIODS		1	2		3	4 O	Γ	PTS
Titans		77	103	6	7 10	4 :	3	354
Opponents		82	169	7	7 7	1 :	3	402
SCORING	TD	RU	PA	RT	PAT	FG	S	TP
Bironas	0	0	0	0	37/37	27/32	0	118
Johnson	16	14	2	0			0	98
Washington	6	0	6	0			0	36
Britt	3	0	3	0			0	18
Gage	3	0	3	0			0	18
Fuller	2	0	0	2			0	12
White	2	2	0	0			0	12
Young	2	2	0	0			0	12
Collins	1	1	0	0			0	6
Crumpler	1	0	1	0			0	6
Finnegan	1	0	0	1			0	6
Hood	1	0	0	1			0	6
Scaife	1	0	1	0			0	6
Titans	39	19	16	4	37/37	27/32	0	354
Орр.	48	16	31	1	46/47	22/27	0	402

2-Pt Conversions: Johnson, Titans 1-2, Opponents 1-1

FUM/Lost: Young 8/2, Mouton 4/2, Collins 3/2, Johnson 3/3, Hall 2/2, Britt 1/1, Crumpler 1/1, Finnegan 1/0, Pearman 1/1, Scaife 1/1, Washington 1/0, White 1/1

RUSHING	No	Yds	Avg	Lg	TD
Johnson	358	2006	5.6	91t	14
Young	55	281	5.1	44	2
White	64	222	3.5	11	2
Ringer	8	48	6.0	32	0
Collins	11	15	1.4	10t	1
Washington	2	15	7.5	14	0
Hall	1	5	5.0	5	0
Team	499	2592	5.2	91t	19
Opponents	402	1711	4.3	80t	16

Ringer		8	48	6.0	32	0	
Collins		11	15	1.4	10t	1	
Vashington		2	15	7.5	14	0	
lall		1	5	5.0	5	0	
eam		499	2592	5.2	91t	19	
Opponents		402	1711	4.3	80t	16	
PASSING	Att	(Cmp	Pct	Yards	Yd	s/
/oung	250		150	59.7	1970		7

PASSING	Att	Cmp	Pct	Yards	Yds/Att	TD	Int	Lg	Sk/Yds	Rating
Young	259	152	58.7	1879	7.25	10	7	66t	9/36	82.8
Collins	216	119	55.1	1225	5.67	6	8	69t	6/37	65.5
Johnson	1	0	0.0	0	0.00	0	0		0/0	39.6
Team	476	271	56.9	3104	6.52	16	15	69t	15/73	74.8
Opponents	604	404	66.9	4363	7.22	31	20	72t	32/224	91.2

O-O VEDA	14:11	P) 4:	וועק	, ט־ט	FLA	IUFI	P)	9
RECEIVING			No	Yds	Avg	Lg		TD
Johnson			50	503	10.1	691		2
Washington			47	569	12.1	35	,	6
Scaife			45	440	9.8	27	,	1
Britt			42	701	16.7	57	,	3
Gage			28	383	13.7	49	j	3
Crumpler			27	222	8.2	27	,	1
Hall			12	79	6.6	15	ò	0
Cook			9	74	8.2	17	,	0
Hawkins			7	110	15.7	32	2	0
White			3	14	4.7	7	,	0
M. Jones			1	9	9.0	9	j	0
Team			271	3104	11.5	69t	i	16
Opponents			404	4363	10.8	721	ż	31
INTERCEPTI	ONS		No	Yds	Avg	Lg		TD
Finnegan			5	194	38.8	80		1
Hood			3	91	30.3	43		1
Fuller			3	71	23.7	451		2
Bulluck			3	45	15.0	23		0
Hope			3	24	8.0	24		0
Harper			1	4	4.0	4		0
Griffin			1	3	3.0	3		0
McRath			1	11	1.0	1		0
Team			20	433	21.7	80		4
Opponents			15	121	8.1	26	i	0
PUNTING	No	Yds	Avg	Net	ТВ	In	Lg	В
Kern LG	64	2910	45.5	38.5	10	27	67	0
Kern TM	37	1665	45.0	41.4	4	18	67	0
Hodges TM	22	868	39.5	31.8	2	1	50	0
Hentrich	9	422	46.9	44.1	0	3	60	0
Bironas	1	40	40.0	40.0	0	0	40	0

PUNT RETURNS	No	FC	Yds	Avg	Lg	TD
Pearman	11	8	112	10.2	18	0
Kaesviharn	9	8	34	3.8	10	0
Mouton	6	3	37	6.2	15	0
Finnegan	4	1	14	3.5	11	0
M. Jones	3	2	23	7.7	15	0
Team	33	22	220	6.7	18	0
Opponents	29	17	208	7.2	37	0
WOWEE DETUD						

43.4 38.7

44.3 39.5 22

0

KICKOFF RETURNS	No	Yds	Avg	Lg	TD
Britt	24	523	21.8	56	0
M. Jones	13	264	20.3	27	0
Ringer	9	181	20.1	25	0
Pearman	8	174	21.8	27	0
Griffin	6	143	23.8	31	0
Crumpler	3	20	6.7	15	0
McCourty	3	72	24.0	27	0
Hall	1	12	12.0	12	0
Mouton	1	14	14.0	14	0
Stevens	1	14	14.0	14	0
Team	69	1417	20.5	56	0
Opponents	71	1714	24.1	99t	1

FIELD GOALS	1-19	20-29	30-39	40-49	50+
Bironas	0/0	8/8	4/6	10/12	5/6
Team	0/0	8/8	4/6	10/12	5/6
Opponents	0/0	9/9	8/9	4/6	1/3

Bironas/Titans: (37N,31B,45G) (40G) (38G) (29G) (49G,43G, 46G) () (48G,25G,45G) (21G,28G) (38G,60N,51G) (50G, 49N,53G) (52G,24G) (20G) (27G,34G,36G,50G) (24G,46G) (46G) (47N,47G)

Oppponents: (32G,33G) (38G,23G) (30G) (22G,50G,55N,33G) (23G) (39N,33G) () (40G,25G) (25G) (49N,26G,49N) (41G) (43G,52N,36G) () (23G,28G,45G) () (35G,20G)

Team

Opponents

69 2995

76 3364

Ford 5.5, T. Brown 5, Hayes 4, J. Jones 4, Vanden Bosch 3, Hope 2, Tulloch 2, Fuller 1, Griffin 1, Kearse 1, Marks 1, Thornton 1, (group) 1, Haye 0.5

Titans 32, Opponents 15

TACKLES (Solo-Assists-Total)

Tulloch (95-37-132), Bulluck (83-35-118), Griffin (62-46-108), Hope (70-25-95), Vanden Bosch (41-45-86), W. Hayes (51-31-82), Harper (69-8-77), Finnegan (57-19-76), Brown (36-25-61), Thornton (46-14-60), J. Haye (29-26-55), Vickerson (24-25-49), Ball (19-19-38), Ford (22-16-38), McRath (25-13-38), Fuller (25-(0-0-0), Nickey (0-0-0)

Team Totals: 847-454-1,301

USUAL STARTING LINEU

OFFENS	SE
WR	Nate Washington (85)
LT	Michael Roos (71)
LG	Eugene Amano (54)
С	Kevin Mawae (68)
RG	Jake Scott (73)
	D :10: (70)

David Stewart (76) Bo Scaife (80)/Alge Crumpler (83) WR Justin Gage (12) Ahmard Hall (45) FB Vince Young (10)

Chris Johnson (28)

DEFENSE

RB

William Hayes (95) IT Jovan Haye (75) RT Tony Brown (97) RE Kyle Vanden Bosch (93) LLB David Thornton (50) MLB Stephen Tulloch (55) Keith Bulluck (53) RLB Nick Harper (20) LCB RCB Cortland Finnegan (31) Chris Hope (24) Michael Griffin (33) SS FS

SPECIALISTS

Rob Bironas (2) Brett Kern (6)

Pro Bowl All-Pro

GM: Mike Reinfeldt; Head Coach: Jeff Fisher

Asst. Coaches: Mike Heimerdinger (off. coord.), Chuck Cecil (def. coord.), Dave McGinnis (asst. head coach/LB), Steve Watterson (asst. head coach/strength & conditioning), Earnest Byner (RB), Marty Galbraith (ST asst.), Fred Graves (WR), Tim Hauck (asst. secondary), Craig Johnson (QB), Dowell Loggains (off. qual. ctl.), Alan Lowry (ST), Mike Munchak (OL), Marcus Robertson (secondary), Rayna Stewart (def. asst./qual ctl.), Jim Washburn (DL), Richie Wessman (off. asst.), John Zernhelt (TE)

AMERICAN FOOTBALL CONFERENCE STANDINGS

AFC EAST	w	L	Т	Pct
New England	10	6	0	.625
* N.Y. Jets	9	7	0	.563
Miami	7	9	0	.438
Buffalo	6	10	0	.375
AFC NORTH	W	L	Т	Pct
Cincinnati	10	6	0	.625
* Baltimore	9	7	0	.563
Pittsburgh	9	7	0	.563
Cleveland	5	11	0	.313
AFC SOUTH	W	L	Т	Pct
Indianapolis	14	2	0	.875
Houston	9	7	0	.563
Tennessee	8	8	0	.500
Jacksonville	7	9	0	.438
AFC WEST	W	L	Т	Pct
San Diego	13	3	0	.813
Denver	8	8	0	.500
Oakland	5	11	0	.313
Kansas City	4	12	0	.250

NATIONAL FOOTBALL CONFERENCE STANDINGS

NFC EAST	W	L	Т	Pct
Dallas	11	5	0	.688
* Philadelphia	11	5	0	.688
N.Y. Giants	8	8	0	.500
Washington	4	12	0	.250
NFC NORTH	W	L	Т	Pct
Minnesota	12	4	0	.813
* Green Bay	11	5	0	.688
Chicago	7	9	0	.438
Detroit	2	14	0	.125
NFC SOUTH	W	L	Т	Pct
NFC SOUTH New Orleans	W 13	L 3	T 0	.813
		_	-	
New Orleans	13	3	0	.813
New Orleans Atlanta	13 9	3 7	0	.813 .563
New Orleans Atlanta Carolina	13 9 8	3 7 8	0 0 0	.813 .563 .500
New Orleans Atlanta Carolina Tampa Bay	13 9 8 3	3 7 8 13	0 0 0 0	.813 .563 .500 .188
New Orleans Atlanta Carolina Tampa Bay NFC WEST	13 9 8 3 W	3 7 8 13 L	0 0 0 0 T	.813 .563 .500 .188 Pct
New Orleans Atlanta Carolina Tampa Bay NFC WEST Arizona	13 9 8 3 W	3 7 8 13 L 6	0 0 0 0 T	.813 .563 .500 .188 Pct .625

2008 SEASON (13-3 REGULAR SEASON, 0-1 PLAYOFFS) · IST PLACE AFC SOUTH

DATE	OPPONENT	SCORE	W/L	ATT
Sep. 7	JACKSONVILLE	17-10	W	69,143
Sep. 14	at Cincinnati	24-7	W	65,540
Sep. 21	HOUSTON	31-12	W	69,143
Sep. 28	MINNESOTA	30-17	W	69,143
Oct. 5	at Baltimore	13-10	W	71,131
Oct 12	BYE			
Oct. 19	at Kansas City	34-10	W	74,200
Oct. 27	INDIANAPOLIS	31-21	W	69,143
Nov. 2	GREEN BAY	19-16*	W	69,143
Nov. 9	at Chicago	21-14	W	62,124
Nov. 16	at Jacksonville	24-14	W	65,258
Nov. 23	NY JETS	13-34	L	69,143
Nov. 27	at Detroit	47-10	W	60,112
Dec. 7	CLEVELAND	28-9	W	69,143
Dec. 14	at Houston	12-13	L	70,831
Dec. 21	PITTSBURGH	31-14	W	69,143
Dec. 28	at Indianapolis	0-23	L	66,721
Jan. 10	BALTIMORE	10-13	L	69,143
* Overtime				

	TITANS	OPP
Total First Downs	268	276
Rushing	108	81
Passing	143	166
Penalty	17	29
3rd Down: Made/Att	78/216	79/226
3rd Down Pct.	36.1	35.0
4th Down: Made/Att	5/11	8/18
4th Down Pct.	45.5	44.4
Possession Avg.	29:09	30:51
Total Net Yards	5018	4698
Avg. Per Game	313.6	293.6
Total Plays	973	1022
Avg. Per Play	5.2	4.6
Net Yards Rushing	2199	1502
Avg. Per Game	137.4	93.9
Total Rushes	508	403
Avg. Per Play	4.3	3.7
Net Yards Passing	2819	3196
Avg. Per Game	176.2	199.8
Sacked/Yards Lost	12/83	44/262
Gross Yards	2902	3458
Att./Comp.	453/265	575/342
Completion Pct.	58.5	59.5
Had Intercepted	9	20
Punts/Average	87/42.8	87/42.3
Net Punting Avg.	36.5	36.2
Penalties/Yards	108/855	93/750
Fumbles/Ball Lost	18/8	28/11
Touchdowns	41	25
Rushing	24	12
Passing	13	12
Returns	4	1

BY PERIODS Titans		63	2 119	- 6	3 4 7 123		<u>Γ</u> 3	PTS 375
Opponents		49	87	3	4 64	1 (0	234
SCORING	TD	RU	PA	RT	PAT	FG	s	TP
Bironas	0	0	0	0	40/40	29/33	0	127
White	15	15	0	0	0/0	0/0	0	90
Johnson	10	9	1	0	0/0	0/0	0	60
Gage	6	0	6	0	0/0	0/0	0	36
Hall	2	0	2	0	0/0	0/0	0	14
Scaife	2	0	2	0	0/0	0/0	0	12
Griffin	1	0	2	1	0/0	0/0	0	6
Ball	1	0	0	1	0/0	0/0	0	6
Jones	1	0	1	0	0/0	0/0	0	6
Finnegan	1	0	0	1	0/0	0/0	0	6
Bulluck	1	0	0	1	0/0	0/0	0	6
Crumpler	1	0	1	0	0/0	0/0	0	6
Titans Opponents	41 25	24 12	13 12	4 1	40/40 24/24	29/33 20/30	0	375 234

2-point conversions: Hall, Titans 1-1, Opponents 0-1

FUM/Lost: Collins 5/1, Carr 2/0, McCareins 2/2, Young 2/0, Crumpler 1/0, Hall 1/1, Hentrich 1/1, C. Johnson 1/1, Mawae 1/1, Scaife 1/0, White 1/1

RUSHING	No	Yds	Avg	Lg	TD
Johnson	251	1228	4.9	66t	9
White	200	773	3.9	80t	15
Ganther	9	61	6.8	22	0
Collins	25	49	2.0	17	0
Jones	2	35	17.5	28	0
Young	8	27	3.4	8	0
Hall	8	21	2.6	6	0
McCareins	2	8	4.0	4	0

242

22

265

342

415

36

453

575

58.3

61.1

58.5

59.5

PASSING

K.Collins

V.Young

C.Simms Titans

Opponents

Titlans	Henry			1 2	3 -6	3.0 -3.0	3		0
No	Hentrich								
RECEIVING									
Scaife	Opponents			403	1302	3.1	011		12
Johnson									
Jones						9.7			
Gage 34 651 19.1 56t 6 McCareins 30 412 13.7 37 0 Crumpler 24 257 10.7 28 1 Hall 13 138 10.6 54 2 Hawkins 7 68 9.7 19 0 Ganther 6 43 7.2 15 0 White 5 16 3.2 7 0 Davis 2 31 15.5 21 0 Stevens 1 9 9.0 9 0 Williams 1 7 7.0 7 0 Titans 265 2902 11.0 56t 13 Opponents 342 3458 10.1 65 12 INTERCEPTIONS No Yds Avg Lg TD Griffin 7 172 24.6 83t 1	Johnson								
McCareins 30 412 13.7 37 0 Crumpler 24 257 10.7 28 1 Hall 13 138 10.6 54 2 Hawkins 7 68 9.7 19 0 Ganther 6 43 7.2 15 0 White 5 16 3.2 7 0 Davis 2 31 15.5 21 0 Stevens 1 9 9.0 9 0 Williams 1 7 7.0 7 0 Titans 265 2902 11.0 56 13 Opponents 342 3458 10.1 65 12 Intersectors 80 Vds Avg Lg TD Griffin 7 172 24.6 83† 1 Finnegan 5 100 20.0 99† 1	Jones			41	449	11.0	40		1
Crumpler 24 257 10.7 28 1 Hall 13 138 10.6 54 2 Hall 13 138 10.6 54 2 Hawkins 7 68 9.7 19 0 Ganther 6 43 7.2 15 0 White 5 16 3.2 7 0 Davis 2 31 15.5 21 0 Stevens 1 9 9.0 9 0 Williams 1 7 7.0 7 0 Titans 265 2902 11.0 56t 13 Opponents 342 3458 10.1 65 12 Intrass 265 2902 11.0 66t 12 Intrass 2 15 100 20.0 99t 1 1 Intrass 1 15 15.	Gage			34	651	19.1	56t		6
Hall	McCareins			30	412	13.7	37		0
Hall 13 138 10.6 54 2 Hawkins 7 68 9.7 19 0 Ganther 6 43 7.2 15 0 White 5 16 3.2 7 0 Davis 2 31 15.5 21 0 Stevens 1 9 9.0 9 0 Williams 1 7 7.0 7 0 Titans 265 2902 11.0 56t 13 Opponents 342 3458 10.1 65 12 INTERCEPTIONS No Yds Avg Lg TD Griffin 7 172 24.6 831 1 Hope 4 53 13.3 39 0 Harper 2 11 5.5 15.0 0 Ball 1 15 15.0 15t 1 Car	Crumpler			24	257	10.7	28		1
Hawkins 7 68 9.7 19 0 Ganther 6 43 7.2 15 0 White 5 16 3.2 7 0 Davis 2 31 15.5 21 0 Stevens 1 9 9.0 9 0 Williams 1 7 7.0 7 0 Titans 265 2902 11.0 56t 13 Opponents 342 3458 10.1 65 12 INTERCEPTIONS No Yds Avg Lg TD Griffin 7 172 24.6 83t 1 1 Finnegan 5 100 20.0 99t 1 1 Hope 4 53 13.3 39 0 0 0 Harper 2 11 5.5 15.0 0 0 15t 1 1 1				13	138	10.6	54		2
Ganther White 6 43 7.2 15 0 White 5 16 3.2 7 0 Davis 2 31 15.5 21 0 Stevens 1 9 9.0 9 0 Williams 1 7 7.0 7 0 Titans 265 2902 11.0 56t 13 Opponents 342 3458 10.1 65 12 Intrace 265 2902 11.0 56t 13 Opponents 7 172 24.6 83t 1 1 Finnegan 5 100 20.0 99t 1 1 Hope 4 53 13.3 39 0 0 0 Ball 1 15 15.0 15t 1 1 1 15 15.0 15t 1 1 Carr 1 0	Hawkins						19		
White Davis 5 16 3.2 7 0 Davis 2 31 15.5 21 0 Stevens 1 9 9.0 9 0 Williams 1 7 7.0 7 0 Titans 265 2902 11.0 56t 13 Opponents 342 3458 10.1 65 12 INTERCEPTIONS No Yds Avg Lg TD Griffin 7 172 24.6 83t 1 Finnegan 5 100 20.0 99t 1 Hope 4 53 13.3 39 0 Harper 2 11 5.5 15.0 0 Ball 1 15 15.0 15t 1 Carr 1 0 0.0 0 0 Titans 87 3725 42.8 36.5 13 <td< td=""><td></td><td></td><td></td><td></td><td></td><td></td><td></td><td></td><td></td></td<>									
Davis 2 31 15.5 21 0 Stevens 1 9 9 0 9 0 Williams 1 7 7.0 7 0 Titans 265 2902 11.0 56t 13 Opponents 342 3458 10.1 65 12 INTERCEPTIONS No Yds Avg Lg TD Griffin 7 172 24.6 83t 1 Finnegan 5 100 20.0 99t 1 Hope 4 453 13.3 39 0 Harper 2 11 5.5 15.0 0 Ball 1 15 15.0 15t 1 Carr 1 0 0.0 0 0 Titans 20 351 17.6 99t 3 Opponents 87 3725 42.8 36.5 13									
Stevens				-					-
Williams 1 7 7.0 7 0 Titans 265 2902 11.0 56t 13 Opponents 342 3458 10.1 65 12 INTERCEPTIONS No Yds Avg Lg TD Griffin 7 172 24.6 83t 1 Finnegan 5 100 20.0 99t 1 Hope 4 53 13.3 39 0 Harper 2 11 5.5 15.0 0 Ball 1 15 15.0 1 1 Carr 1 0 0.0 0 0 Titans 20 351 17.6 99t 3 Opponents 9 88 9.8 33 0 PUNTING No Yds Avg No No 1 Titans 87 3725 42.8 36.5				_					-
Titans									
NTERCEPTIONS						_			_
INTERCEPTIONS									
Griffin 7 172 24.6 83t 1 Finnegan 5 100 20.0 99t 1 Hope 4 53 13.3 39 0 Harper 2 11 5.5 15.0 0 Ball 1 15 15.0 15t 1 Carr 1 0 0.0 0 0 0 Titans 20 351 17.6 99t 3 3 0 PUNTING No Yds Avg Net TB In Lg B Hentrich 87 3725 42.8 36.5 13 27 75 0 Opponents 87 3725 42.8 36.5 13 27 75 0 Opponents 87 3676 42.3 36.2 10 28 66 1 PUNT RETURNS No FC Yds Avg Lg	Opponents			342	3458	10.1	65		12
Griffin 7 172 24.6 83t 1 Finnegan 5 100 20.0 99t 1 Hope 4 53 13.3 39 0 Harper 2 11 5.5 15.0 0 Ball 1 15 15.0 15t 1 Carr 1 0 0.0 0 0 0 Titans 20 351 17.6 99t 3 3 0 PUNTING No Yds Avg Net TB In Lg B Hentrich 87 3725 42.8 36.5 13 27 75 0 Opponents 87 3725 42.8 36.5 13 27 75 0 Opponents 87 3676 42.3 36.2 10 28 66 1 PUNT RETURNS No FC Yds Avg Lg	INTEROFFIC	0110		NI-	V-I-		1.0		TD
Finnegan 5 100 20.0 99! 1		UNS							
Hope									
Haper									
Ball Carr 1 15 15.0 15 to 0 10 1 1									
Carr 1 0 0.0 0 0 Titans 20 351 17.6 99t 3 Opponents 9 88 9.8 33 0 PUNTING No Yds Avg Net TB In Lg B Hentrich 87 3725 42.8 36.5 13 27 75 0 Opponents 87 3676 42.3 36.5 13 27 75 0 Opponents 87 3676 42.3 36.5 10 28 66 1 PUNT RETURNS No FC Yds Avg Lg TD Carr 32 20 323 10.1 44 0 Davis 2 1 6 3.0 9 0 Titans 34 21 329 9.7 44 0 Opponents 32 20 290 9.1									
Titans	Ball				15	15.0	15t		1
Opponents 9 88 9.8 33 0 PUNTING No Yds Avg Net TB In Lg B Hentrich 87 3725 42.8 36.5 13 27 75 0 Titans 87 3725 42.8 36.5 13 27 75 0 Opponents 87 3676 42.8 36.5 13 27 75 0 PUNT RETURNS No FC Yds Avg Lg TD Carr 32 20 323 10.1 44 0 Davis 2 1 6 3.0 9 0 Titans 34 21 329 9.7 44 0 Opponents 32 20 290 9.1 34 0 KICKOFF RETURNS No Yds Avg Lg TD Carr 35 984					0	0.0	0		
PUNTING No Yds Avg Net TB In Lg B Hentrich 87 3725 42.8 36.5 13 27 75 0 Titans 87 3725 42.8 36.5 13 27 75 0 Opponents 87 3676 42.3 36.2 10 28 66 1 PUNT RETURNS No FC Yds Avg Lg TD Carr 32 20 323 10.1 44 0 Davis 2 1 6 3.0 9 0 Titans 34 21 329 9.7 44 0 Opponents 32 20 290 9.1 34 0 KICKOFF RETURNS No Yds Avg Lg TD Carr 35 984 28.1 52 0 Hawkins 7 130 18	Titans			20	351	17.6	99t		3
Hentrich	Opponents			9	88	9.8	33		0
Hentrich									
Titans 87 3725 42.8 36.5 13 27 75 0 Opponents 87 3676 42.3 36.2 10 28 66 1 PUNT RETURNS No FC Yds Avg Lg TD Carr 32 20 323 10.1 44 0 Davis 2 1 6 3.0 9 0 Titans 34 21 329 9.7 44 0 Opponents 32 20 290 9.1 34 0 KICKOFF RETURNS No Yds Avg Lg TD Carr 35 984 28.1 52 0 Hawkins 7 130 18.6 23 0 Davis 4 119 29.8 33 0									
Opponents 87 3676 42.3 36.2 10 28 66 1 PUNT RETURNS No FC Yds Avg Lg TD Carr 32 20 323 10.1 44 0 Davis 2 1 6 3.0 9 0 Titans 34 21 329 9.7 44 0 Opponents 32 20 290 9.1 34 0 KICKOFF RETURNS No Yds Avg Lg TD Carr 35 984 28.1 52 0 Hawkins 7 130 18.6 23 0 Davis 4 119 29.8 33 0									
PUNT RETURNS No FC Yds Avg Lg TD Carr 32 20 323 10.1 44 0 Davis 2 1 6 3.0 9 0 Titans 34 21 329 9.7 44 0 Opponents 32 20 290 9.1 34 0 KICKOFF RETURNS No Yds Avg Lg TD Carr 35 984 28.1 52 0 Hawkins 7 130 18.6 23 0 Davis 4 119 29.8 33 0									-
Carr 32 20 323 10.1 44 0 Davis 2 1 6 3.0 9 0 Titans 34 21 329 9.7 44 0 Opponents 32 20 290 9.1 34 0 KICKOFF RETURNS No Yds Avg Lg TD Carr 35 984 28.1 52 0 Hawkins 7 130 18.6 23 0 Davis 4 119 29.8 33 0	Opponents	87	3676	42.3	36.2	10	28	66	1
Carr 32 20 323 10.1 44 0 Davis 2 1 6 3.0 9 0 Titans 34 21 329 9.7 44 0 Opponents 32 20 290 9.1 34 0 KICKOFF RETURNS No Yds Avg Lg TD Carr 35 984 28.1 52 0 Hawkins 7 130 18.6 23 0 Davis 4 119 29.8 33 0	PUNT RETUR	RNS	No	FC	Yds	Avg	Lg		TD
Titans 34 Opponents 21 329 39.7 34 44 0 34 Opponents 32 20 290 9.1 34 34 0 KICKOFF RETURNS No Yds Avg Lg TD Carr 35 984 28.1 52 0 52 0 Hawkins 7 130 18.6 23 0 0 Davis 4 119 29.8 33 0			32	20	323	10.1			0
Titans 34 Opponents 21 329 39.7 34 44 0 34 Opponents 32 20 290 9.1 34 34 0 KICKOFF RETURNS No Yds Avg Lg TD Carr 35 984 28.1 52 0 52 0 Hawkins 7 130 18.6 23 0 0 Davis 4 119 29.8 33 0	Davis		2	1	6	3.0	9		0
Opponents 32 20 290 9.1 34 0 KICKOFF RETURNS No Yds Avg Lg TD Carr 35 984 28.1 52 0 Hawkins 7 130 18.6 23 0 Davis 4 119 29.8 33 0				21	329				
KICKOFF RETURNS No Yds Avg Lg TD Carr 35 984 28.1 52 0 Hawkins 7 130 18.6 23 0 Davis 4 119 29.8 33 0			32	20			34		Ō
Carr 35 984 28.1 52 0 Hawkins 7 130 18.6 23 0 Davis 4 119 29.8 33 0									
Hawkins 7 130 18.6 23 0 Davis 4 119 29.8 33 0		TURN	IS						
Davis 4 119 29.8 33 0	Carr			35	984	28.1	52		0
	Hawkins			7	130	18.6	23		0
Griffin 2 32 16.0 28 0	Davis			4	119	29.8	33		0
	Griffin			2	32	16.0	28		0
Hall 2 21 10.5 13 0	Hall			2	21	10.5	13		0

Opponents	61	1524	25.0	59	ő
FIELD GOALS	1-19	20-29	30-39	40-49	50+
Bironas	0-0	6-6	7-7	15-19	1-1
Titans	0-0	6-6	7-7	15-19	1-1
Onnonento	0.0	0.40	6 10	40	1 2

26G) (49G, 46G) (34G, 44G, 43N, 48G) (31G, 25G, 22G, 47N, 41G) (49N) (32G) (43G, 49G) (49G, 41G, 45G, 43G) () (26G,

(53G) (47G, 41G, 44N, 39G) (32G, 26N, 24G) (33N) (28G, 21G,

SACKS

Yds/Att

6.4

6.1

6.4

6.0

2676

219

2902

3458

Finnegan (61-18-79), Haynesworth (45-30-75), Brown (41-32-73), Ball (22-29-51), Jones (28-21-49), Kearse (35-13-48), Vanden Bosch (16-30-46), Ford (27-18-45), Fuller (35-8-43), Carr (24-9-33), Fowler (14-13-27), Vickerson (10-13-23), Hayes (13-8-21), King (9-1-10), Allred (7-1-8), Nickey (3-3-6), Keglar (3-2-5), Stamer (1-1-2), Amato (0-0-0), Gordon (0-0-0), Hill (0-0-0),

12

13

12

17 17.0 0 Johnson Stevens Titans 1319 Bironas/Titans: (47G) (34G) (44G) (20G, 32G, 49G) (35G, 23G, 51G, 34G,) (42G) (48N) **Opponents:** (37N,27G) (37N) (44G, 24G) (42G, 48N) (38G, 45N) (39N, 50N, 26G) () (23G, 25G, 38G) (48B) () (20G, 30G) Haynesworth 8.5, Ford 7, J. Jones 5, Ball 4.5, Vanden Bosch 4.5, Brown 4, Kearse 3.5, Vickerson 1.5, Finnegan 1, Griffin 1, Hayes 1, Hope 1, Tulloch 1, Bulluck 0.5 Titans 44, Opponents 12 TACKLES (Solo-Assists-Total) Bulluck (83-37-120), Tulloch (62-36-98), Hope (71-22-93), Thornton (63-30-93), Griffin (49-32-81), Happer (70-10-80), Williams (0-0-0) Team Totals: 792-417-1209

USUAL STARTING LINEUP

OFFENS	SE .
WR	Justin McCareins (19)
LT	Michael Roos (71)
LG	Eugene Amano (54)
С	Kevin Mawae (68)
RG	Jake Scott (73)
RT	David Stewart (76)
TE	Alge Crumpler (83)
WR	Justin Gage (12)
FB	Ahmard Hall (45)
QB	Kerry Collins (5)
RB	Chris Johnson (28)

DEFENSE

Jevon Kearse (90) IT Tony Brown (97) Albert Haynesworth (92) RE Kyle Vanden Bosch (93) LLB David Thornton (50) MLB Stephen Tulloch (55) Keith Bulluck (53) RLB LCB Nick Harper (20) Cortland Finnegan (31) Chris Hope (24) Michael Griffin (33) SS FS

SPECIALISTS

Rob Bironas (2) Craig Hentrich (15)

Pro Bowl All-Pro

GM: Mike Reinfeldt; Head Coach: Jeff Fisher Asst. Coaches: Mike Heimerdinger (off. coord.), Jim Schwartz (def. coord.), Dave McGinnis (asst. head coach/ LB), Bart Andrus (off. asst.), Matt Burke (def. asst./qual. ctl.), Earnest Byner (RB), Chuck Cecil (DB), Marty Galbraith (ST asst.), Fred Graves (WR), Craig Johnson (QB), Dowell Loggains (off. qual. ctl.), Alan Lowry (ST), Mike Munchak (OL), Marcus Robertson (asst. secondary), Jim Washburn (DL), Steve Watterson (asst. head coach/strength & conditioning), John Zernhelt (TE)

AMERICAN FOOTBALL CONFERENCE STANDINGS

AFC EAST	VV	L	- 1	PCt
Miami	11	5	0	.688
New England	11	5	0	.688
N.Y. Jets	9	7	0	.563
Buffalo	7	9	0	.438
AFC NORTH	W	L	Т	Pct
Pittsburgh	12	4	0	.750
* Baltimore	11	5	0	.688
Cincinnati	4	11	0	.281
Cleveland	4	12	0	.250
AFC SOUTH	W	L	Т	Pct
AFC SOUTH Tennessee	W 13	L 3	T 0	Pct .813
		_		
Tennessee	13	3	0	.813
Tennessee * Indianapolis	13 12	3	0 0	.813 .750
Tennessee * Indianapolis Houston Jacksonville AFC WEST	13 12 8	3 4 8	0 0 0	. 813 .750 .500
Tennessee * Indianapolis Houston Jacksonville	13 12 8 5	3 4 8	0 0 0	. 813 .750 .500 .313
Tennessee * Indianapolis Houston Jacksonville AFC WEST San Diego Denver	13 12 8 5 W 8 8	3 4 8 11 L	0 0 0 T	.813 .750 .500 .313 Pct .500
Tennessee * Indianapolis Houston Jacksonville AFC WEST San Diego	13 12 8 5 W 8	3 4 8 11 L 8	0 0 0 T 0	.813 .750 .500 .313 Pct .500

NATIONAL FOOTBALL CONFERENCE STANDINGS

NFC EAST	W	L	Т	Pct
N.Y. Giants	12	4	0	.750
* Philadelphia	9	6	1	.594
Dallas	9	7	0	.563
Washington	8	8	0	.500
NFC NORTH	W	L	Т	Pct
Minnesota	10	6	0	.625
Chicago	9	7	0	.563
Green Bay	6	10	0	.375
Detroit	0	16	0	.000
NFC SOUTH	W	L	Т	Pct
NFC SOUTH Carolina	W 12	L 4	T 0	Pct .750
		_	-	
Carolina	12	4	0	.750
Carolina * Atlanta	12 11	4 5	0	.750 .688
Carolina * Atlanta Tampa Bay	12 11 9	4 5 7	0 0 0	.750 .688 .563
Carolina * Atlanta Tampa Bay New Orleans	12 11 9 8	4 5 7 8	0 0 0 0	.750 .688 .563 .500
Carolina * Atlanta Tampa Bay New Orleans NFC WEST	12 11 9 8 W	4 5 7 8 L	0 0 0 0 T	.750 .688 .563 .500 Pct
Carolina * Atlanta Tampa Bay New Orleans NFC WEST Arizona	12 11 9 8 W 9	4 5 7 8 L 7	0 0 0 0 T	.750 .688 .563 .500 Pct .563

* Wild Card for Playoffs

Rating 80.2

64.5

78.8

78.8

69.2

8/60

3/13

1/10

12/83

44/262

2

9

20

56t

54

56t

65

2007 SEASON (10-6 REGULAR SEASON, 0-1 PLAYOFFS) · 3RD PLACE AFC SOUTH

DATE	OPPONENT	SCORE	W/L	ATT
Sep. 9	at Jacksonville	13-10	W	65,437
Sep. 16	INDIANAPOLIS	20-22	L	69,143
Sep. 24	at New Orleans	31-14	W	70,002
Sep. 30	BYE			
Oct. 7	ATLANTA	20-13	W	69,143
Oct. 14	at Tampa Bay	10-13	L	65,347
Oct. 21	at Houston	38-36	W	70,734
Oct. 28	OAKLAND	13-9	W	69,143
Nov. 4	CAROLINA	20-7	W	69,143
Nov. 11	JACKSONVILLE	13-28	L	69,143
Nov. 19	at Denver	20-34	L	76,590
Nov. 25	at Cincinnati	6-35	L	65,489
Dec. 2	HOUSTON	28-20	W	69,143
Dec. 9	SAN DIEGO	17-23*	L	69,143
Dec. 16	at Kansas City	26-17	W	74,976
Dec. 23	N.Y. JETS	10-6	W	69,143
Dec. 30	at Indianapolis	16-10	W	57,202
Jan. 6	at San Diego	6-17	L	65,640
* Overtime	•			

	TITANS	OPP
Total First Downs	306	268
Rushing	118	80
Passing	171	165
Penalty	17	23
3rd Down: Made/Att	89/217	97/230
3rd Down Pct.	41.0	42.2
4th Down: Made/Att	2/11	8/16
4th Down Pct.	18.2	50.0
Possession Avg.	31:38	28:22
Total Net Yards	4987	4665
Avg. Per Game	311.7	291.6
Total Plays	1037	978
Avg. Per Play	4.8	4.8
Net Yards Rushing	2109	1478
Avg. Per Game	131.8	92.4
Total Rushes	543	369
Avg. Per Play	3.9	4.0
Net Yards Passing	2878	3187
Avg. Per Game	179.9	199.2
Sacked/Yards Lost	30/199	40/241
Gross Yards	3077	3428
Att./Comp.	464/288	569/349
Completion Pct.	62.1	61.3
Had Intercepted	17	22
Punts/Average	73/41.9	81/44.6
Net Punting Avg.	36.5	37.6
Penalties/Yards	101/773	90/745
Fumbles/Ball Lost	32/17	26/12
Touchdowns	28	35
Rushing	17	11
Passing	9	21
Returns	2	3

Titans Opponents		59 65	64 78		98 80 64 84		0 6	301 297
SCORING	TD	RU	PA	RT	PAT	FG	s	TP
Bironas	0	0	0	0	28/28	35/39	0	133
White	7	7	0	0	0/0	0/0	0	42
C.Brown	5	5	0	0	0/0	0/0	0	30
R.Williams	4	0	4	0	0/0	0/0	0	24
Young	3	3	0	0	0/0	0/0	0	18
Henry	2	2	0	0	0/0	0/0	0	12
Jones	2	0	2	0	0/0	0/0	0	12
Fuller	2	0	0	2	0/0	0/0	0	12
Gage	2	0	2	0	0/0	0/0	0	12
Scaife	1	0	1	0	0/0	0/0	0	6
Titans	28	17	9	2	28/28	35/39	0	301
Opponents	35	11	21	3	31/33	18/25	0	297

3

4 OT PTS

2-Pt Conversions: Titans 0-0, Opponents 1-1

BY PERIODS

FUM/Lost: Young 10/3, Davis 6/3, White 5/5, Mawae 2/1, Scaife 2/2, Bell 1/1, C. Brown 1/1, Bulluck 1/0, Collins 1/1, Gage 1/0, Griffin 1/0, B. Jones 1/0, M. Williams (LG) 1/1

RUSHING	No	Yds	Avg	Lg	TD
White	303	1110	3.7	28	7
C.Brown	102	462	4.5	42	5
Young	93	395	4.2	21	3
Henry	31	119	3.8	24t	2
Jones	2	37	18.5	19	0
Davis	2	19	9.5	14	0
Hall	1	8	8.0	8	0
Barclay	1	3	3.0	3	0
Troupe	1	-1	-1.0	-1	0
Collins	3	-3	-1.0	-1	0

O O MEO	999		. 10.01	,	LLA	TOTT	נים ני
Hentrich			1	-8	-8.0	-8	0
Bell			1	-15	-15.0	-15	0
R.Williams			2	-17	-8.5	-6	Ö
Titans			543	2109	3.9	42	17
Opponents			369	1478	4.0	62t	11
Орроненто			000	1470	4.0	021	
RECEIVING			No	Yds	Avg	Lg	TD
Gage			55	750	13.6	73	2
R.Williams			55	719	13.1	48	4
Scaife			46	421	9.2	26	1
Moulds			32	342	10.7	46	0
Jones			21	248	11.8	35t	2
White			20	114	5.7	15	0
C.Brown			19	128	6.7	16	0
Hartstock			12	138	11.5	27	0
Hall			9	60	6.7	11	0
Henry			6	53	8.8	18	0
Troupe			5	47	9.4	13	0
Davis			5	38	7.6	13	0
Barclay			2	13	6.5	7	0
Ealy			1	6	6.0	6	0
Titans			288	3077	10.7	73	9
Opponents			349	3428	9.8	69t	21
- -							
INTERCEPTI	ONS		No	Yds	Avg	Lg	TD
Bulluck			5	63	12.6	35	0
Harper			3	62	20.7	32	0
Griffin			3	3	1.0	3	0
Fuller			2	137	68.5	76t	2
Hope			2	45	22.5	45	0
Lowry			2	18	9.0	17	0
Thornton			2	16	8.0	11	0
Finnegan			1	14	14.0	14	0
Hill			1	0	0.0	0	0
LaBoy			1	0	0.0	0	0
Titans			22	358	16.3	76t	2
Opponents			17	116	6.8	23	0
PUNTING	No	Yds	Avg	Net	тв	In L	g B
Hentrich	70	2939	42.0		6		66 0
Miller	3	121	40.3		0		52 0
Titans	73	3060	41.9		6		6 0
Opponents	81	3615	44.6		10		70 0
PUNT RETU	RNS	No	FC	Yds	Ava	La	TD

PUNT RETURNS	No	FC	Yds	Avg	Lg	TD
Davis	31	12	293	9.5	39	0
Jones	6	0	29	4.8	13	0
Barclay	3	1	34	11.3	19	0
Finnegan	2	3	11	5.5	9	0
Titans	42	16	367	8.7	39	0
Opponents	31	16	274	8.8	80t	1
KICKOFF RETUR	F RETURNS		Yds	Avg	Lg	TD
Griffin		18	422	23.4	48	0
Barclay		14	304	21.7	37	0
Henry		13	272	20.9	46	0
Davis		2	37	18.5	19	0
Troupe		2	21	10.5	12	0
Lowry		1	15	15.0	15	0
Hartsock		1	14	14.0	14	0
Cramer		1	13	13.0	13	0
Titans		52	1098	21.1	48	0
Onnonente		EO	4404	242	70	•

Hartsock	1	14	14.0	14	0
Cramer	1	13	13.0	13	0
Titans	52	1098	21.1	48	0
Opponents	58	1404	24.2	76	0
FIELD GOALS	1-19	20-29	30-39	40-49	50+
Bironas	0-0	10-12	12-12	9-10	4-5
Titans	0-0	10-12	12-12	9-10	4-5
Onnonento			F 0	3-5	2.0
Opponents	0-0	7-8	5-6	ა-ა	3-6

Bironas/Titans: (20G, 31G), (30G, 36G), (33G, 27N), (30G, 40G, 47N), (48G), (52G, 25G, 21G, 30G, 28G, 43G, 29G, 29G), (35G, 23G), (47G, 53G), (36G, 49G), (56G, 37G), (28G, 23G), (53N), (44G, 29N), (37G, 37G, 40G, 25G), (46G) (40G, 54G, 33G) Opponents: (22G), (22G, 39G, 20G, 36N), (), (32G, 53N, 28G, 48N, 50N), (23G, 43G), (), (50G, 43G, 54G), (40N), (), (21G, 39G), (26N), (45G, 50G), (20G), (36G), (51N), (37G)

Vanden Bosch 12.0, Odom 8.0, Haynesworth 6.0, LaBoy 6.0, T.Brown 4.0, Finnegan 1.0, Fuller 1.0, Nickey 1.0, Thornton 1.0 Titans 40.0, Opponents 30.0

TACKLES (Solo-Assists-Total)

Thornton (97-43-140), Vanden Bosch (65-50-115), Bulluck (75-34-109), Finnegan (84-25-109), T.Brown (46-37-83), Harper (75-5-80), Fowler (42-31-73), Haynesworth (41-28-69), Hope (39-21-60), Lowry (41-20-61), Griffin (34-15-49), Odom (24-20-44), Starks (21-18-39), Tulloch (28-8-36), Fuller (27-8-35), LaBoy (15-5-20), Hill (13-1-14), Fisher (5-4-9), Veal (4-4-8), King (5-2-7), Conover (2-2-4), Herndon (3-0-3), Vickerson (2-1-3),

PASSING	Att	Cmp	Pct	Yards	Yds/Att	TD	Int	Lg	Sk/Yds	Rating
Young	382	238	62.3	2546	6.7	9	17	73	25/157	71.1
Collins	82	50	61.0	531	6.5	0	0	46	5/42	79.9
Titans	464	268	62.1	3077	6.6	9	17	73	30/199	72.6
Opponents	569	349	61.3	3428	6.0	21	22	69t	40/241	74.5

Gardner (1-0-1), Nickey (1-0-1), Simon (0-1-1), Amato (0-0-0), Mahelona (0-0-0), Woods (0-0-0) Team Totals: 790-383-1173

USUAL STARTING LINEUP

OFFENSE Roydell Williams (86) WR Michael Roos (71) LG Jacob Bell (60) Kevin Mawae (68) C RG Benji Olson (75) RT David Stewart (76) ΤE Bo Scaife (80) Justin Gage (12) Ben Hartsock (88) WR ΤE QB Vince Young (10)

LE Antwan Odom (98) Tony Brown (97)
Albert Haynesworth (92) IT RT Kyle Vanden Bosch (93) LLB David Thornton (50) Ryan Fowler (52) MLB RLB Keith Bulluck (53) Nick Harper (20) **RCB** Cortland Finnegan (31) SS Chris Hope (24) Michael Griffin (33)

LenDale White (25)

SPECIALISTS

Rob Bironas (2) Craig Hentrich (15)

Pro Bowl All-Pro

GM: Mike Reinfeldt: Head Coach: Jeff Fisher Asst. Coaches: Norm Chow (off. coord.), Jim Schwartz (def. coord.), Dave McGinnis (Asst. head coach/LB), Sherman Smith (Asst. head coach/RB), Matt Burke (def. asst.), Chuck Cecil (DB), Marty Galbraith (ST asst.), Fred Graves (WR), Craig Johnson (QB), Alan Lowry (ST), Mike Munchak (OL), Marcus Robertson (Asst. Secondary), Jim Washburn (DL), Steve Watterson (strength & rehab.), John Zernhelt (TE)

AMERICAN FOOTBALL CONFERENCE STANDINGS 147

AFC EAST	W	L	Т	Pct
New England	16	0	0	1.000
Buffalo	7	9	0	.438
N.Y. Jets	4	12	0	.259
Miami	1	15	0	.063
AFC NORTH	W	L	Т	Pct
Pittsburgh	10	6	0	.625
Cleveland	10	6	0	.625
Cincinnati	7	9	0	.438
Baltimore	5	11	0	.313
AFC SOUTH	W	L	Т	Pct
Indianapolis	13	3	0	.813
 Jacksonville 	11	5	0	.688
* Tennessee	10	6	0	.625
Houston	8	8	0	.500
AFC WEST	W	L	Т	Pct
San Diego	11	5	0	.688
Denver	7	9	0	.438
Kansas City	4	12	0	.250
Oakland	4	12	0	.250

NATIONAL FOOTBALL CONFERENCE STANDINGS

NFC EAST	W	L	Т	Pct
Dallas	13	3	0	.667
 N.Y. Giants 	10	6	0	.625
* Washington	9	7	0	.563
Philadelphia	8	8	0	.500
NFC NORTH	W	L	Т	Pct
Green Bay	13	3	0	.813
Minnesota	8	8	0	.500
Detroit	7	9	0	.438
Chicago	7	9	0	.438
NFC SOUTH	W	L	Т	Pct
Tampa Bay	9	7	0	.563
Carolina	7	9	0	.438
New Orleans	7	9	0	.438
Atlanta	4	12	0	.250
NFC WEST	W	L	Т	Pct
Seattle	10	6	0	.625
Arizona	8	8	0	.500
San Francisco	5	11	0	.313
St. Louis	3	13	0	.188

2006 SEASON (ID PLACE AFC SOUTH

DATE	OPPONENT	SCORE	W/L	ATT
Sep. 10	N.Y. JETS	16-23	L	69,143
Sep. 17	at San Diego	7-40	L	64,344
Sep. 24	at Miami	10-13	L	72,733
Oct. 1	DALLAS	14-45	L	69,143
Oct. 8	at Indianapolis	13-14	L	57,021
Oct. 15	at Washington	25-22	W	88,550
Oct. 22	BYE			
Oct. 29	HOUSTON	28-22	W	69,143
Nov. 5	at Jacksonville	7-37	L	66,524
Nov. 12	BALTIMORE	26-27	L	69,143
Nov. 19	at Philadelphia	31-13	W	69,232
Nov. 26	N.Y. GIANTS	24-21	W	69,143
Dec. 3	INDIANAPOLIS	20-17	W	69,143
Dec. 10	at Houston	26-20*	W	70,760
Dec. 17	JACKSONVILLE	24-17	W	69,143
Dec. 24	at Buffalo	30-29	W	54,765
Dec. 31	NEW ENGLAND	23-40	L	69,143
* Overtime				
		TITAN	S	OPP

		TITAI	NS		OPP
Total First Downs		2	61		329
Rushing		1	05		121
Passing		1	33		181
Penalty			23		27
3rd Down: Made/Att		67/2	05		90/221
3rd Down Pct.		32	2.7		40.7
4th Down: Made/Att		7/	17		10/17
4th Down Pct.		4	1.2		58.8
Possession Avg.		27:	17		32:43
Total Net Yards		48	10		5915
Avg. Per Game		300	0.6		369.7
Total Plays		9	45		1062
Avg. Per Play			5.1		5.6
Net Yards Rushing		22	14		2313
Avg. Per Game		138	3.4		144.6
Total Rushes		4	69		506
Avg. Per Play			1.7		4.6
Net Yards Passing		25	96		3602
Avg. Per Game		162	2.3		225.1
Sacked/Yards Lost		29/1	52		26/148
Gross Yards		27	48		3750
Att./Comp.		447/2	26		530/335
Completion Pct.		50	0.6		63.2
Had Intercepted			19		17
Punts/Average		88/42	2.7		68/42.5
Net Punting Avg.		37	7.3		34.4
Penalties/Yards		94/8	03		102/906
Fumbles/Ball Lost		29	9/7		19/11
Touchdowns			36		46
Rushing			15		20
Passing			13		24
Returns			8		2
BY PERIODS 1	2	3	4	ОТ	PTS

DI FERIODS						• 0		FIG
Titans		52	87	8	1 98	3	6	324
Opponents		84	116	8	5 115	5	0	400
SCORING	TD	RU	PA	RT	PAT	FG	S	TP
Bironas	0	0	0	0	32/32	22/28	0	98
Henry	7	7	0	0	0/0	0/0	0	44
Young	7	7	0	0	0/0	0/0	0	44
A.Jones	4	0	0	4	0/0	0/0	0	24
B.Jones	4	0	4	0	0/0	0/0	0	24
Bennett	3	0	3	0	0/0	0/0	0	20
Scaife	3	1	2	0	0/0	0/0	0	18
Troupe	2	0	2	0	0/0	0/0	0	12
Wade	2	0	2	0	0/0	0/0	0	12
T.Brown	1	0	0	1	0/0	0/0	0	6
Bulluck	1	0	0	1	0/0	0/0	0	6
Hope	1	0	0	1	0/0	0/0	0	6
Finnegan	1	0	0	1	0/0	0/0	0	6
Titans	36	15	13	8	32/32	22/28	2	324
Opponents	46	20	24	2	41/44	27/33	0	400

2-Pt Conversions: Bennett, Henry, Young, Titans 3-3, Opponents 1-2

RUSHING	No	Yds	Avg	Lg	TD
Henry	270	1211	4.5	70t	7
Young	83	552	6.7	39t	7
White	61	244	4.0	26	0
C.Brown	41	156	3.8	21	0
Hall	7	21	3.0	11	0
Scaife	1	13	13.0	13t	1
A.Jones	2	8	4.0	7	0
Roby	1	3	3.0	3	0

PASSING	Att	Cmp	Pct	Yards	Yds/Att	TD	Int	Lg	Sk/Yds	Rating
Young	357	184	51.5	2199	6.2	12	13	53	25/129	66.7
Collins	90	42	46.7	549	6.1	1	6	36	4/23	42.3
Titans	447	226	50.6	2748	6.1	13	19	53	29/152	61.8
Opponents	530	335	63.2	3750	7.1	24	17	68t	26/148	86.0

(8-8 REGULI	AR SEA	KON	, 0-0	PLA	YOFFS) • 2N
D. Innan				0.0		
B.Jones Givens		1 1	3	3.0	3	0
Nickey		1	0	0.0	0	0
Titans		469	2214	4.7	70t	15
Opponents		506	2313	4.6	73	20
RECEIVING		No	Yds	Avg	Lg	TD
Bennett		46	737	16.0	39	3
Wade		33	461	14.0	25	2
Scaife		29	370	12.8	34	2
B.Jones		27	384	14.2	53	4
Henry		18	78	4.3	12	0
Hall		15	138	9.2	28	0
White		14	60	4.3	13	0
Troupe		13	150	11.5	32	2
R.Williams		8	121	15.1	20	0
Givens		8	104	13.0	27	0
Hartsock		6	68	11.3	23	0
A.Jones		2	31	15.5	17	0
Roby		2	28	14.0	21	0
Cramer		2	8	4.0	6	0
C.Brown		2	4	2.0	4	0
Wallace		1	6	6.0	6	0
Titans		226	2748	12.2	53	13
Opponents		335	3750	11.2	68t	24
INTERCEPTION	S	No	Yds	Avg	Lg	TD
Hope		5	105	21.0	61t	1
A.Jones		4	130	32.5	83t	1
Thompson		3	14	4.7	11	0
Hill		2	20	10.0	11	0
Sirmon		1	13	13.0	13	0
Bulluck		1	0	0.0	0	0
Tulloch		1 17	0 282	0.0	0 83t	0
Titans Opponents		19	250	16.6 13.2	55t	2 2
PUNTING N					In L	
Hentrich 8		42.7			32 7	
Titans 8 Opponents 6					32 7: 18 6:	
			34.4	4	10 0	
PUNT RETURNS		FC	Yds	Avg	Lg	TD
A.Jones	34	3	440	12.9	90t	3
Wade	3	3	27	9.0	18	0
Titans Opponents	37 33	6 24	467 278	12.6 8.4	90t 39	3 0
KICKOFF RETU	RNS	No	Yds	Avg	Lg	TD
Wade		50	1194	23.9	48	0
A.Jones		20	521	26.1	70	0
Scaife		4	64	16.0	18	0
Cramer White		3	37	12.3	21	0
White		1 1	14 5	14.0	14 5	0
Hartsock Titans		79	1835	5.0 23.2	70	<u>0</u>
Opponents		79 58	1263	21.8	70 52	0
					-	•
FIELD GOALS			20-29	30-39	40-49	50+
Bironas		0-0	10-11	7-7	4-8	1-2

Bironas/Titans: () () (51N, 22G) (33G, 39G) (22G, 47G) (32G, 26G, 30G) () () (21G, 41N, 43B) (36G) (48N, 49G) (25G, 60G) (41G, 33G) (44N, 27G) (42G, 20G, 30G) (25G, 23N, 27G, 27G) Opponents: (18G, 34N, 30N) (28G, 31G, 35G, 44G) (40G, 30N, 39G) (26N, 43G) () () (27G) (47G, 21G, 39G) (27G, 40G) (42G, 38G) () (53N,20G) (49G, 46G) (43G) (21G, 36G, 45G, 21G, 24G) (28G, 26G, 33N)

0-0

10-11

1-1 10-11

7-7

6-10 10-10

4-8

1-2

SACKS

Titans

Opponents

Vanden Bosch 6.5, LaBoy 3.5, Starks 3.0, Bulluck 2.5, Haynesworth 2.0, Finnegan 2.0, T.Brown 1.5, Mahelona 1.0, A.Jones 1.0, Bockwoldt 1.0, Odom 0.5, Smith 0.5, Sirmon 0.5, Tulloch 0.5 Titans 26.0, Opponents 29.0

TACKLES (Solo-Assists-Total)
Bulluck (107-54-161), Hope (99-29-128), Thornton (93-29-122),
Vanden Bosch (67-51-118), Sirmon (67-38-105), Thompson (58-19-77), Smith (43-33-76), P.Jones (54-13-67), Hill (41-18-59), Haynesworth (34-25-59), Finnegan (47-10-57), LaBoy (31-26-57), Starks (36-20-56), T. Brown (33-18-51), Tulloch (23-14-37), Conover (12-9-21), Mahelona (12-9-21), Fuller (11-4-15), Odom (9-6-15), Bockwoldt (4-3-7), Scott (2-3-5), Woolfolk (4-0-4), Savage (2-2-4), Amato (2-1-3), Reynolds (2-0-2), Lowry (0-1-1) Team Totals: 893-435-1328

USUAL STARTING LINEUP

OFFENSE Brandon Jones (81)

Michael Roos (71) LT Jacob Bell (60) C RG Kevin Mawae (68) Benji Olson (75) RT David Stewart (76) ΤE Bo Scaife (80) Drew Bennett (83) Ahmard Hall (45) WR FB QB Vince Young (10)

DEFENSE

RB

WR

Kyle Vanden Bosch (93) Robaire Smith (98) Albert Haynesworth (92) IT RT RE Travis LaBoy (91) LLB David Thornton (50) MLB Peter Sirmon (59) Keith Bulluck (53) RLB Reynaldo Hill (21) LCB RCB Pacman Jones (32) Chris Hope (24) Lamont Thompson (28) SS FS

Travis Henry (20)

SPECIALISTS

Rob Bironas (2) Craig Hentrich (15)

Pro Bowl All-Pro

GM: Floyd Reese; Head Coach: Jeff Fisher Asst. Coaches: Norm Chow (off. coord.), Jim Schwartz (def. coord.), Dave McGinnis (Asst. head coach/LB), Sherman Smith (Asst. head coach/RB), Matt Burke (def. asst.), Chuck Cecil (S/nickel), Marty Galbraith (ST asst.), Craig Johnson (QB), Alan Lowry (ST), Mike Munchak (OL), Ray Sherman (WR), Jim Washburn (DL), Steve Watterson (strength & rehab.), Everett Withers (DB), John Zernhelt

AMERICAN FOOTBALL CONFERENCE STANDINGS

AFC EAST	w	- 1	т	Pct
New England	12	4	0	.750
* N.Y. Jets	10	6	0	.625
Buffalo	7	9	Ö	.438
Miami	6	10	0	.375
AFC NORTH	w	L	Ť	Pct
Baltimore	13	3	0	.812
Cincinnati	8	8	0	.500
Pittsburgh	8	8	0	.500
Cleveland	4	12	0	.250
AFC SOUTH	W	L	Т	Pct
Indianapolis	12	4	0	.750
Tennessee	8	8	0	.500
Jacksonville	8	8	0	.500
Houston	6	10	0	.375
AFC WEST	W	L	Т	Pct
San Diego	14	2	0	.875
 * Kansas City 	9	7	0	.562
Denver	9	7	0	.562
Oakland	2	14	0	.125

NATIONAL FOOTBALL CONFERENCE STANDINGS

NFC EAST	w	- 1	т	Pct
Philadelphia	10	6	0	.625
* Dallas	9	7	0	.562
* N.Y. Giants	8	8	0	.502
Washington	5	11	0	.312
NFC NORTH	w	i'	Ť	Pct
		-	'	
Chicago	13	3	0	.812
Green Bay	8	8	0	.500
Minnesota	6	10	0	.375
Detroit	3	13	0	.188
NFC SOUTH	W	L	Т	Pct
New Orleans	10	6	0	.625
Carolina	8	8	0	.500
Atlanta	7	9	0	.438
Tampa Bay	4	12	0	.250
NFC WEST	W	L	Т	Pct
Seattle	9	7	0	.562
St. Louis	8	8	0	.500
San Francisco	7	9	0	.438
Arizona	5	11	0	.312

2005 SEASON (4-12 REGULAR SEASON, 0-0 PLAYOFFS) · 3RD PLACE AFC SOUTH

DATE	OPPONENT	SCORE	W/L	ATT
Sep. 11	at Pittsburgh	7-34	L	62,931
Sep. 18	BALTIMORE	25-10	W	69,149
Sep. 25	at St. Louis	27-31	L	65,835
Oct. 2	INDIANAPOLIS	10-31	L	69,149
Oct. 9	at Houston	34-20	W	70,430
Oct. 16	CINCINNATI	23-31	L	69,149
Oct. 23	at Arizona	10-20	L	39,482
Oct. 30	OAKLAND	25-34	L	69,149
Nov. 6	at Cleveland	14-20	L	72,594
Nov. 13	BYE			
Nov. 20	JACKSONVILLE	28-31	L	69,149
Nov. 27	SAN FRANCISCO	33-22	W	69,149
Dec. 4	at Indianapolis	3-35	L	57,228
Dec. 11	HOUSTON	13-10	W	69,149
Dec. 18	SEATTLE	24-28	L	69,149
Dec. 24	at Miami	10-24	L	72,001
Jan. 1	at Jacksonville	13-40	L	65,485
* Overtime				
		TITAN	e	OPP

	TITANS	OPP
Total First Downs	279	294
Rushing	72	89
Passing	191	180
Penalty	16	25
3rd Down: Made/Att	75/218	71/200
3rd Down Pct.	34.4	35.5
4th Down: Made/Att	9/31	7/11
4th Down Pct.	29.0	63.6
Possession Avg.	31:13	28:47
Total Net Yards	5122	5110
Avg. Per Game	320.1	319.4
Total Plays	1022	960
Avg. Per Play	5.0	5.3
Net Yards Rushing	1525	1894
Avg. Per Game	95.3	118.4
Total Rushes	397	449
Avg. Per Play	3.8	4.2
Net Yards Passing	3597	3216
Avg. Per Game	224.8	201.0
Sacked/Yards Lost	31/200	41/246
Gross Yards	3797	3462
Att./Comp.	594/358	470/296
Completion Pct.	60.3	63.0
Had Intercepted	14	9
Punts/Average	78/43.2	85/44.1
Net Punting Avg.	78/37.8	85/37.5
Penalties/Yards	125/1002	95/718
Fumbles/Ball Lost	27/12	20/11
Touchdowns	33	51
Rushing	8	12
Passing	20	33
Returns	5	6

BY PERIODS		1	2			4 O	Т	PTS
Titans		50	88		3 7		0	299
Opponents		79	132	10	8 10	2	0	421
SCORING	TD	RU	PA	RT	PAT	FG	S	TP
Bironas	0	0	0	0	30/32	23/29	0	99
Brown	7	5	2	0			0	42
Bennett	4	0	4	0			0	24
Troupe	4	0	4	0			0	24
B. Jones	2	0	2	0			0	12
Kinney	2	0	2	0			0	12
Odom	2	0	0	2			0	12
Payton	2	2	0	0			0	12
Scaife	2	0	2	0			0	12
R. Williams	2	0	2	0			0	12
Fleming	1	0	1	0			0	6
Hill	1	0	0	1			0	6
P. Jones	1	0	0	1			0	6
Kassell	1	0	0	1			0	6
McNair	1	1	0	0			0	6
Roby	1	0	1	0			0	6
Wade LG	1	0	0	1			0	6
Reynolds	0	0	0	0			1	2
Titans	33	8	20	5	30/32	23/29	1	299
Opponents	51	12	33	6	48/49	21/27	0	421

2-Pt Conversions: Titans 0-1, Opponents 2-2

RUSHING	No	Yds	Avg	Lg	TD
Brown	224	851	3.8	38t	5
Henry	88	335	3.8	29	0
McNair	32	139	4.3	19	1
Payton	33	105	3.2	15	2
Mauck	7	39	5.6	12	0
Nash	6	32	5.3	8	0

PASSING	Att	Cmp	Pct	Yards	Yds/Att	TD	Int	La	Sk/Yds	Rating
McNair	476	292	61.3	3161	6.64	16	11	57	20/134	82.4
Volek	88	50	56.8	474	5.39	4	2	55t	9/45	77.6
Mauck	27	15	55.6	136	5.04	0	1	17	1/8	53.9
Hentrich	2	1	50.0	26	13.0	0	0	26	0/0	95.8
Bennett	1	0	0.0	0	0.0	0	0	0	0/0	39.6
P. Jones	0	0		0		0	0		1/13	
Titans	594	358	60.3	3797	6.39	20	14	57	31/200	80.3
Opponents	470	296	63.0	3462	7.37	33	9	63t	41/246	100.7

Roby	2	16	8.0	11	0
Bennett	1	3	3.0	3	0
Volek	1	3	3.0	3	0
B. Jones	1	1	1.0	1	0
Wade LG	1	1	1.0	1	0
Wade TM	1	1	1.0	1	0
Hentrich	1	0	0.0	0	0
Titans	397	1525	3.8	38t	8
Opponents	449	1894	4.2	52	12
DE050/01/0					
RECEIVING	No	Yds	Avg	Lg	TD
Bennett	58	738	12.7	55t	4
Kinney	55	543	9.9	27	2
Troupe	55	530	9.6	35	4
Scaife	37	273	7.4	19	2
Brown	25	327	13.1	57	2
B. Jones	23	299	13.0	38t	
Calico	22	191	8.7	18	0
R. Williams	21	299	14.2	50t	2
Roby	21	289	13.8	32	1
Wade LG	14	120	8.6	17	0
Wade TM	4	40	10.0	15	0
Henry	13	117	9.0	42	0
Fleming	10	69	6.9	18	1
Payton	6	30	5.0	9	0
Nash	3	14	4.7	7	0
Guenther	2	13	6.5	8	0
Nickey	1	26	26.0	26	0
Small	1	6	6.0	6	0
Roos	1	-7	-7.0	-7	0
Titans	358	3797	10.6	57	20

296	3462	11.7	63t	33
No	Yds	Avg	Lg	TD
3	88	29.3	52t	1
2	16	8.0	16	0
1	21	21.0	21t	1
1	3	3.0	3	0
1	1	1.0	1	0
1	0	0.0	0	0
9	129	14.3	52t	2
14	293	20.9	85t	4
	No 3 2 1 1 1 1 1	No Yds 3 88 2 16 1 21 1 3 1 1 1 0 9 129	No Yds Avg 3 88 29.3 2 16 8.0 1 21 21.0 1 3 3.0 1 1 1.0 1 0 0.0 9 129 14.3	No Yds Avg Lg 3 88 29.3 52t 2 16 8.0 16 1 21 21.0 21t 1 3 3.0 3 1 1 1.0 1 1 0 0.0 0 9 129 14.3 52t

PUNTING	No	Yds	Avg	Net	ТВ	In	Lg	В
Hentrich	78	3371	43.2	37.8	14	21	59	0
Titans Opponents	78 85	3371 3746	43.2 44.1	37.8 37.5	14 7	21 16	59 74	0 1

PUNT RETURNS	No	FC	Yds	Avg	Lg	TD
Wade LG	33	9	317	9.6	73t	1
P. Jones	29	8	272	9.4	52t	1
Thurman TM	9	5	31	3.4	11	0
B. Jones	5	0	75	15.0	32	0
Thompson	1	0	31	31.0	31	0
Ta. Williams	1	0	9	9.0	9	0
Titans	45	13	418	9.3	52t	1
Opponents	32	20	144	4.5	15	0
KICKOFF RETUR	NS	No	Yds	Avg	Lg	TD
P. Jones		43	1127	26.2	85	0
Roby		22	495	22.5	59	0
Payton		2	24	12.0	24	0
Thurman TM		2	42	21.0	25	0
Fleming		1	9	9.0	9	0
Titans		70	1697	24.2	85	0
Opponents		57	1290	22.6	50	0

оррононие	٠.			•	•
FIELD GOALS	1-19	20-29	30-39	40-49	50+
Bironas	0/0	10/10	6/7	5/7	2/5
Titans	0/0	10/10	6/7	5/7	2/5
Opponents	1/1	6/6	9/14	5/5	0/1

Bironas/Titans: (47N) (39G, 29G, 47G) (41G, 39G) (34G, 38N) (52G, 58N, 49G) (24G, 29G, 47G) (53G) (39G, 24G) (50N) () (35G, 41G, 21G, 22G) (51N, 24G) (46N, 23G, 21G) (38G) (24G) ()

Opponents: (44G, 27G) (30G) (46G) (20G) (32G, 38G, 43G, 47G) (52N, 21G) (33G, 24G) (22G, 32G) (37G, 19G, 39N) (31G) (34N) () (30G, 37B, 31N) (36B) (25G) (46G, 38G)

Vanden Bosch 12.5, LaBoy 6.5, Bulluck 5, Long 3.5, Haynesworth 3, Starks 3, Sirmon 2.5, Odom 2, Schobel 1, Thompson 1, Clauss 0.5, Waddell 0.5

Titans 41, Opponents 31

TACKLES (Solo-Assists-Total)
Bulluck (106-44-150), Vanden Bosch (55-45-100), Sirmon (56-33-89), Kassell (56-33-89), Haynesworth (52-33-85), T. Williams

(65-18-83), Thompson (63-15-78), Starks (40-38-78), LaBoy (36-28-64), P. Jones (43-10-53), Woolfolk (42-10-52), Odom (28-22-50), Long (30-19-49), Hill (40-6-46), Clauss (13-17-30), Boiman (13-15-28), Waddell (13-4-17), Reynolds (9-5-14), Schobel (7-4-11), Beckham (9-1-10), Sandy (1-1-2), Spencer (1-0-1), Nickey (1-0-1), Gardner (0-0-0), Fuller (0-0-0) Team Totals: 779-401-1180

USUAL STARTING LINEUP

OFFENSE

Drew Bennett (83) WR Brad Hopkins (72) LG Zach Piller (69) Justin Hartwig (77) Benji Olson (75) С RG Michael Roos (71) Erron Kinney (88) RT TE WR Brandon Jones (81) FB/TE

Troy Fleming (44)/Ben Troupe (84) Steve McNair (9) QB

Chris Brown (29)

DEFENSE

Kyle Vanden Bosch (93)

LE LT Randy Starks (90) RT Albert Haynesworth (92) RE Antwan Odom (98) LLB Peter Sirmon (59) MLB Brad Kassell (55) RLB Keith Bulluck (53) LCB Reynaldo Hill (21) RCB Pacman Jones (32) SS Tank Williams (25) FS Lamont Thompson (28)

SPECIALISTS

Rob Bironas (2) Craig Hentrich (15)

Pro Bowl

All-Pro

GM: Floyd Reese; Head Coach: Jeff Fisher Asst. Coaches: Norm Chow (off. coord.), Jim Schwartz (def. coord.), George Henshaw (asst. head coach/ off.), Dave McGinnis (LB), Chuck Cecil (S/nickel), Marty Galbraith (ST asst.), Ned James (off. asst.), Craig Johnson (QB), Alan Lowry (ST), Mike Munchak (OL), Ray Sherman (WR), Sherman Smith (RB), Jim Washburn (DL), Steve Watterson (strength and conditioning), Everett Withers (DB)

AMERICAN FOOT		ONFERE	NCE ST	
AFC EAST	W	L	Т	Pct
New England	10	6	0	.625
Miami	9	7	0	.562
Buffalo	5	11	0	.312
N.Y. Jets	4	12	0	.250
AFC NORTH	W	L	Т	Pct
Cincinnati	11	5	0	.688
* Pittsburgh	11	5	0	.688
Baltimore	6	10	0	.375
Cleveland	6	10	0	.375
AFC SOUTH	W	L	Т	Pct
Indianapolis	14	2	0	.875
 Jacksonville 	12	4	0	.750
Tennessee	4	12	0	.250
Houston	2	14	0	.125
AFC WEST	W	L	Т	Pct
Denver	13	3	0	.812
Kansas City	10	6	0	.625
San Diego	9	7	0	.562
Oakland	4	12	0	.250

NATIONAL FOOT	TBALL C	ONFERE	NCE ST	ANDINGS
NFC EAST	W	L	Т	Pct
N.Y. Giants	11	5	0	.688
 * Washington 	10	6	0	.625
Dallas	9	7	0	.562
Philadelphia	6	10	0	.375
NFC NORTH	W	L	Т	Pct
Chicago	11	5	0	.688
Minnesota	9	7	0	.562
Detroit	5	11	0	.312
Green Bay	4	12	0	.250
NFC SOUTH	W	L	Т	Pct
Tampa Bay	11	5	0	.688
 * Carolina 	11	5	0	.688
Atlanta	8	8	0	.500
New Orleans	3	13	0	.188
NFC WEST	W	L	Т	Pct
Seattle	13	3	0	.812
St. Louis	6	10	0	.375
Arizona	5	11	0	.312

12

0

.250

San Francisco * Wild Card for Playoffs

2004 SEASON (5-11 REGULAR SEASON, 0-0 PLAYOFFS) · 4TH PLACE AFC SOUTH

DATE	OPPONENT	SCORE	W/L	ATT
Sep. 11	at Miami	17-7	W	69,987
Sep.19	INDIANAPOLIS	17-31	L	68,932
Sep. 26	JACKSONVILLE	12-15	L	68,932
Oct. 3	at San Diego	17-38	L	54,006
Oct. 11	at Green Bay	48-27	W	70,420
Oct. 17	HOUSTON	10-20	L	68,932
Oct. 24	at Minnesota	3-20	L	64,108
Oct. 31	CINCINNATI	27-20	W	68,932
Nov. 7	BYE			
Nov. 14	CHICAGO	17-19*	L	68,932
Nov. 21	at Jacksonville	18-15	W	69,703
Nov. 28	at Houston	21-31	L	70,721
Dec. 5	at Indianapolis	24-51	L	57,278
Dec. 13	KANSAS CITY	38-49	L	68,932
Dec. 19	at Oakland	35-40	L	44,299
Dec. 25	DENVER	16-37	L	68,809
Jan. 2	DETROIT	24-19	W	68,809
* Overtime				

	TITANS	OPP
Total First Downs	308	318
Rushing	85	99
Passing	200	189
Penalty	23	30
3rd Down: Made/Att	74/217	62/186
3rd Down Pct.	34.1	33.3
4th Down: Made/Att	12/27	9/12
4th Down Pct.	44.4	75.0
Possession Avg.	31:40	28:20
Total Net Yards	5487	5724
Avg. Per Game	342.9	357.8
Total Plays	1053	977
Avg. Per Play	5.2	5.9
Net Yards Rushing	1871	1917
Avg. Per Game	116.9	119.8
Total Rushes	420	421
Avg. Per Play	4.5	4.6
Net Yards Passing	3616	3807
Avg. Per Game	226.0	237.9
Sacked/Yards Lost	44/317	32/220
Gross Yards	3933	4027
Att./Comp.	589/356	524/333
Completion Pct.	60.4	63.5
Had Intercepted	19	18
Punts/Average	79/42.9	74/43.6
Net Punting Avg.	79/38.2	74/38.8
Penalties/Yards	110/923	95/774
Fumbles/Ball Lost	33/12	22/12
Touchdowns	41	52
Rushing	12	18
Passing	27	29
Returns	2	5

BY PERIODS		1	2		3	4 01	Γ	PTS
Titans		106	111	4	9 7	8 ()	344
Opponents		76	117	9	9 14	5 2	2	439
SCORING	TD	RU	PA	RT	PAT	FG	S	TP
Anderson	0	0	0	0	37/37	17/22	0	88
Bennett	11	0	11	0			0	66
Mason	7	0	7	0			0	42
Brown	6	6	0	0			0	36
A. Smith	4	4	0	0			0	24
Kinney	3	0	3	0			0	18
Fleming	2	0	2	0			0	12
Meier	2	0	2	0			0	12
McNair	1	1	0	0			0	8
Berlin	1	0	1	0			0	6
Bulluck	1	0	0	1			0	6
Thompson	1	0	0	1			0	6
Troupe	1	0	1	0			0	6
Volek	1	1	0	0			0	6
Elling TM	0	0	0	0	2/2	1/2	0	5
Hentrich	0	0	0	0	0/0	1/3	0	3
Titans	41	12	27	2	39/39	19/27	0	344
Opponents	52	18	29	5	50/50	23/28	3	439

2-Pt Conversions: McNair, Titans 1-2, Opponents 1-2

RUSHING	No	Yds	Avg	Lg	TD
Brown	220	1067	4.9	52	6
A. Smith	137	509	3.7	43	4
McNair	23	128	5.6	23	1
Holcombe	17	62	3.6	20	0
Volek	11	50	4.5	14	1
Fleming	7	40	5.7	13	0
Bennett	1	12	12.0	12	0
Hentrich	1	8	8.0	8	0

Johnson			2			-1.0 -1		0
Mason			1	-3	-3.0	-(3	0
Titans			420	1871	4.5	52		12
Opponents			421	1917	4.6	5	5	18
RECEIVING			No	Yds	Avg	Lg	3	TD
Mason			96	1168	12.2	37		7
Bennett			80	1247	15.6	48	t	11
Troupe			33	329	10.0	33	3	1
Kinney			25	193	7.7	2	1	3
Meier			25	127	5.1	29	9	2
A. Smith			22	169	7.7	31	1	0
Berlin			20	278	13.9	31	1	1
Brown			20	147	7.4	2	1	0
Fleming			19	164	8.6	37	7	2
Holcombe			11	60	5.5	(9	0
McAddley			2	38	19.0	36	3	0
Calico			2	13	6.5	9	9	0
Volek			1	0	0.0	()	0
Titans			356	3933	11.0	48	t	27
Opponents			333	4027	12.1	62	2	29
INTERCEPTION	ONS		No	Yds	Avg	Lo	1	TD
Dyson			6	135	22.5	44		0
Thompson			4	77	19.3	37		1
Bulluck			2	25	12.5	25		0
Woolfolk			1	25	25.0	25		0
Tank Williams			1	13	13.0	13		0
McGarrahan			1	11	11.0	1		0
Rolle			1	0	0.0)	0
Waddell			1	0	0.0)	0
Gardner			1	-1	-1.0			0
Titans			18	285	15.8	44		1
Opponents			19	306	16.1	51		2
••								
PUNTING Hentrich	No 73	Yds 3117	Avg 42.7		TB 8	<u>In</u> 20	Lg 64	<u>B</u>
Elling TM	6	272	45.3		1	1	58	0
Titans	79	3389	42.9		9	21	64	0
Opponents	74	3223	43.6		9	24	66	0
PUNT RETUR	RNS	No	FC	Yds	Avg	Lç		TD
Mason		24	12	93	3.9	13		0
Waddell		9	3	54	6.0	18		0
Berlin		7	11	26	3.7	13	3	0
Titans		40	16	173	4.3	20		0
Opponents		31	26	195	6.3	75	t	1
KICKOFF RE	TURI	NS	No	Yds	Avg	Lg	1	TD
McAddley			38	849	22.3	45		0
Fleming			18	316	17.6	30		0
Waddell			17	342	20.1	33		0
Holcombe			3	26	8.7	14		0

FIELD GOALS	1-19	20-29	30-39	40-49	50+
Opponents	69	1389	20.1	35	0
Titans	79	1558	19.7	45	0
Schobel	1	12	12.0	12	0
Kinney	1	21	21.0	21	0
Bennett	1	-8	-8.0	-8	0
Holcombe	3	26	8.7	14	0
Waddell	17	342	20.1	33	0
Fleming	18	316	17.6	30	0
McAddley	38	849	22.3	45	0

FIELD GOALS	1-19	20-29	30-39	40-49	50+
Anderson	0/0	4/5	4/4	9/12	0/1
Hentrich	0/0	0/0	0/0	0/0	1/3
Elling TM	0/0	1/1	0/1	0/0	0/0
Titans	0/0	5/6	4/5	9/12	1/4
Opponents	0/0	12/12	5/7	3/6	3/3

Anderson: () (39G) (26G, 40G) (24G) (36G, 38G, 42B) (40G) (40G) (23G, 45G) (33G) (41G) () (45G, 43B) (50N, 27G) (41N) (44G, 43G) (40G, 27B)

Hentrich: ()()()()()()()(58N, 52B)()()()()(50G)() Team: (33N, 22G) (39G) (26G, 40G) (24G) (36G, 38G, 42B) (40G) (40G) (23G, 45G) (58N, 33G, 52B) (41G) () (45G, 43B) (50N, 27G) (41N) (44G, 43G, 50G) (40G, 27B)

Opponents: (46N) (28G) () (31G) (39G, 53G) (21G, 50G) (29G, 29G) (28G, 50G) (39N, 29G) (35G, 48G, 44N) (29G, 41B) (47G, 20G, 37G) () (42G) (22G, 34N, 22G, 30G) (26G, 26G)

Carter 6.0, Bulluck 5.0, Long 5.0, Starks 4.5, LaBoy 3.5, Hall 2.5, Odom 2.0, Haynesworth 1.0, Williams 1.0, Schulters 1.0,

Titans 32.0, Opponents 44.0

TACKLES (Solo-Assists-Total)
Bulluck (108-63-171), Kassell (83-45-128), Carter (40-42-82),
Hall (42-30-72), Thompson (56-7-63), Haynesworth (39-23-62), Starks (28-25-53), Williams (42-10-52), Long (31-17-48), Odom (21-22-43), Dyson (34-6-40), Woolfolk (35-5-40), LaBoy (18-16-34), Nickey (28-6-34), Waddell (29-2-31), McGarrahan

PASSING	Att	Cmp	Pct	Yards	Yds/Att	TD	Int	Lg	Sk/Yds	Rating
Volek	357	218	61.1	2486	6.96	18	10	48t	30/216	87.1
McNair	215	129	60.0	1343	6.25	8	9	37t	13/95	73.1
Johnson	12	6	50.0	68	5.67	0	0	33	1/6	67.4
Hentrich	4	2	50.0	10	2.50	0	0	6	0/0	56.3
Bennett	1	1	100.0	26	26.00	1	0	26t	0/0	158.3
Titans	589	356	60.4	3933	6.68	27	19	48t	44/317	82.1
Opponents	524	333	63.5	4027	7.69	29	18	62	32/220	91.2

(26-3-29), Rolle (24-2-26), Ena (15-10-25), Boiman (7-17-24), Clauss (9-8-17), Schobel (10-5-15), Calmus (11-4-15), Schulters (12-0-12), Gardner (9-1-10), Thomas (5-2-7), Reynolds (4-1-5), Beckham (5-0-5), Amato (3-1-4) Team Totals: 774-373-1,147

USUAL STARTING LINEUP

OFFENS	DE .
WR	Derrick Mason (85)
LT	Brad Hopkins (72)
LG	Jacob Bell (60)
С	Justin Hartwig (77)
RG	Benji Olson (75)
RT	Fred Miller (71)
TE	Erron Kinney (88)
WR	Drew Bennett (83)
FB	Robert Holcombe (35)
QB	Steve McNair (9)/Billy Volek (7)
RB	Chris Brown (29)

DEFENSE

LE	Antwan Odom (98)
LT	Kevin Carter (93)
RT	Albert Haynesworth (92)
RE	Carlos Hall (97)
LLB	Rocky Boiman (50)
MLB	Brad Kassell (55)
RLB	Keith Bulluck (53)
LCB	Andre Dyson (22)
RCB	Samari Rolle (21)
SS	Tank Williams (25)
FS	Lamont Thompson (28)

SPECIALISTS

Gary Anderson (1) Craig Hentrich (15)

Pro Bowl All-Pro

GM: Floyd Reese; Head Coach: Jeff Fisher Asst. Coaches: Mike Heimerdinger (off. coord.), Jim Schwartz (def. coord.), George Henshaw (asst. head coach/off.), Dave McGinnis (LB), Chuck Cecil (S/Nickel), Ned James (off. asst.), Craig Johnson (QB), Alan Lowry (ST), Mike Munchak (OL), Sherman Smith (RB), Steve Walters (WR), Jim Washburn (DL), Steve Watterson (strength & rehab.), Everett Withers (DB)

AMERICAN FOO				
AFC EAST	W	L	Т	Pct
New England	14	2	0	.875
* N.Y. Jets	10	6	0	.625
Buffalo	9	7	0	.562
Miami	4	12	0	.250
AFC NORTH	w	L	T	Pct
Pittsburgh	15	1	0	.938
Baltimore	9	7	0	.562
Cincinnati	8	8	0	.500
Cleveland	4	12	0	.250
AFC SOUTH	w	Ĺ	Ť	Pct
Indianapolis	12	4	0	.750
Jacksonville	9	7	0	.562
Houston	7	9	0	.438
Tennessee	5	11	0	.430
AFC WEST	W	L'	Ť	Pct
San Diego	13	3	0	.812
	10	3 6	0	.625
* Denver	7	9	0	.625
Kansas City Oakland	, 5	11	-	.436
Oakiand	5	11	0	.312
NATIONAL FOOT	BALL C	ONFERE	NCE ST	ANDINGS
NATIONAL FOOT	TBALL C	ONFERE L	NCE ST	ANDINGS Pct
NFC EAST	W	L	Т	Pct
NFC EAST Philadelphia	W 13	L 3	T 0	Pct .812
NFC EAST Philadelphia N.Y. Giants Dallas	W 13 6	L 3 10	T 0 0	Pct .812 .375
NFC EAST Philadelphia N.Y. Giants	W 13 6 6	L 3 10 10	T 0 0 0	Pct .812 .375 .375
NFC EAST Philadelphia N.Y. Giants Dallas Washington NFC NORTH	W 13 6 6	L 3 10 10	T 0 0 0	Pct .812 .375 .375 .375
NFC EAST Philadelphia N.Y. Giants Dallas Washington NFC NORTH Green Bay	W 13 6 6 6 W	L 3 10 10 10 L	T 0 0 0 0 T	Pct .812 .375 .375 .375 Pct
NFC EAST Philadelphia N.Y. Giants Dallas Washington NFC NORTH	W 13 6 6 6 W 10	L 3 10 10 10 L 6	T 0 0 0 0 0 T	Pct .812 .375 .375 .375 .375 Pct .625 .500
NFC EAST Philadelphia N.Y. Giants Dallas Washington NFC NORTH Green Bay * Minnesota Detroit	W 13 6 6 6 6 W 10 8	L 3 10 10 10 L 6 8	T 0 0 0 0 T 0	Pct .812 .375 .375 .375 .375 Pct
NFC EAST Philadelphia N.Y. Giants Dallas Washington NFC NORTH Green Bay * Minnesota Detroit Chicago	W 13 6 6 6 8 W 10 8 6	L 3 10 10 10 L 6 8	T 0 0 0 0 T 0 0	Pct .812 .375 .375 .375 Pct .625 .500 .375 .312
NFC EAST Philadelphia N.Y. Giants Dallas Washington NFC NORTH Green Bay * Minnesota Detroit Chicago NFC SOUTH	W 13 6 6 6 W 10 8 6 5	L 3 10 10 10 L 6 8 10 11 L	T 0 0 0 T 0 0 T	Pct .812 .375 .375 .375 Pct .625 .500 .375 .312 Pct
NFC EAST Philadelphia N.Y. Giants Dallas Washington NFC NORTH Green Bay Minnesota Detroit Chicago NFC SOUTH Atlanta	W 13 6 6 6 W 10 8 6 5 W	L 3 10 10 10 L 6 8 10 11 L	T 0 0 0 T 0 0 T 0	Pct .812 .375 .375 .375 Pct .625 .500 .375 .312 Pct
NFC EAST Philadelphia N.Y. Giants Dallas Washington NFC NORTH Green Bay * Minnesota Detroit Chicago NFC SOUTH Atlanta New Orleans	W 13 6 6 6 W 10 8 6 5 W	L 3 10 10 10 L 6 8 10 11 L 5	T 0 0 0 T 0 0 T 0 0 0	Pct .812 .375 .375 .375 Pct .625 .500 .375 .312 Pct .688 .500
NFC EAST Philadelphia N.Y. Giants Dallas Washington NFC NORTH Green Bay * Minnesota Detroit Chicago NFC SOUTH Atlanta New Orleans Carolina	13 6 6 6 8 10 8 6 5 W 11 8	L 3 10 10 10 L 6 8 10 11 L 5 8	T 0 0 0 T 0 0 0 T 0 0 0 0 0 0 0 0 0 0 0	Pct .812 .375 .375 .375 Pct .625 .500 .375 .312 Pct .688 .500 .438
NFC EAST Philadelphia N.Y. Giants Dallas Washington NFC NORTH Green Bay Minnesota Detroit Chicago NFC SOUTH Atlanta New Orleans Carolina Tampa Bay	13 6 6 6 W 10 8 6 5 W 11 8 7	L 3 10 10 10 L 6 8 10 11 L 5 8 9	T 0 0 0 0 T 0 0 0 0 0 0 0 0 0 0 0 0 0 0	Pct .812 .375 .375 .375 Pct .625 .500 .375 .312 Pct .688 .500 .438
NFC EAST Philadelphia N.Y. Giants Dallas Washington NFC NORTH Green Bay Minnesota Detroit Chicago NFC SOUTH Atlanta New Orleans Carolina Tampa Bay NFC WEST	W 13 6 6 6 W 10 8 6 5 W 11 8 7 5 W	L 3 10 10 10 L 6 8 10 L 5 8 9 11 L	T 0 0 0 0 T 0 0 0 0 T 0 0 T 0 0 T T	Pct .812 .375 .375 .375 .500 .375 .500 .375 .312 Pct .688 .500 .438 .312 Pct
NFC EAST Philadelphia N.Y. Giants Dallas Washington NFC NORTH Green Bay Minnesota Detroit Chicago NFC SOUTH Atlanta New Orleans Carolina Tampa Bay NFC WEST Seattle	W 13 6 6 6 W 10 8 6 5 W 11 8 7 5 W 9	L 3 10 10 10 L 6 8 10 11 L 5 8 9 11 L 7	T 0 0 0 0 T 0 0 0 T 0 0 T 0 0 0 T 0 0 0 T 0 0 0 T 0 0 0 T 0 0 T 0	Pct .812 .375 .375 .9ct .625 .500 .375 .312 Pct .688 .500 .438 .312 Pct .562
NFC EAST Philadelphia N.Y. Giants Dallas Washington NFC NORTH Green Bay * Minnesota Detroit Chicago NFC SOUTH Atlanta New Orleans Carolina Tampa Bay NFC WEST Seattle * St. Louis	W 13 6 6 W 10 8 6 5 W 11 8 7 5 W 9 8	L 3 10 10 10 L 6 8 10 11 L 5 8 9 11 L 7 8	T 0 0 0 0 T 0 0 0 0 T T 0 0 0 0 T T 0 0 0 0 0 T T 0 0 0 0 T T 0 0 0 0 T T 0 0 0 T T 0 0 0 T T 0 0 0 T T 0 0 0 T T 0 0 0 T T 0 0 0 T T 0 0 0 T T 0 0 0 T T 0 0 0 T T 0 0 0 T T 0 0 0 T T 0 0 0 T T 0 0 T T 0 0 T T 0 0 T T 0 0 T T 0 0 T T 0 0 T T 0 0 T T 0 T T 0 0 T T 0 T	Pct .812 .375 .375 .375 .500 .375 .500 .375 .312 Pct .688 .500 .438 .312 Pct .562 .500
NFC EAST Philadelphia N.Y. Giants Dallas Washington NFC NORTH Green Bay Minnesota Detroit Chicago NFC SOUTH Atlanta New Orleans Carolina Tampa Bay NFC WEST Seattle	W 13 6 6 6 W 10 8 6 5 W 11 8 7 5 W 9	L 3 10 10 10 L 6 8 10 11 L 5 8 9 11 L 7	T 0 0 0 0 T 0 0 0 T 0 0 T 0 0 0 T 0 0 0 T 0 0 0 T 0 0 0 T 0 0 T 0	Pct .812 .375 .375 .9ct .625 .500 .375 .312 Pct .688 .500 .438 .312 Pct .562

2003 SEASON (12-4 REGULAR SEASON, 1-1 PLAYOFFS) · 2ND PLACE AFC SOUTH

DATE	OPPONENT	SCORE	W/L	ATT
Sep. 7	OAKLAND	25-20	W	68,809
Sep.14	at Indianapolis	7-33	L	59,999
Sep. 21	NEW ORLEANS	27-12	W	68,809
Sep. 28	at Pittsburgh	30-13	W	63,244
Oct. 5	at New England	30-38	L	68,436
Oct. 12	HOUSTON	38-17	W	68,809
Oct. 19	at Carolina	37-17	W	72,851
Oct. 26	at Jacksonville	30-17	W	55,918
Nov. 2	BYE			
Nov. 9	MIAMI	31-7	W	68.809
Nov. 16	JACKSONVILLE	10-3	W	68,809
Nov. 23	at Atlanta	38-31	W	70,891
Dec.1	at NY Jets	17-24	L	77,710
Dec. 7	INDIANAPOLIS	27-29	L	68,809
Dec. 14	BUFFALO	28-26	W	68,809
Dec. 21	at Houston	27-24	W	70,758
Dec. 28	TAMPA BAY	33-13	W	68,809
Jan. 3	at Baltimore	20-17	W	69,452
Jan. 10 * Overtime	at New England	14-17	L	68,436

	TITANS	OPP
Total First Downs	310	275
Rushing	84	79
Passing	211	167
Penalty	15	29
3rd Down: Made/Att	86/211	51/184
3rd Down Pct.	40.8	27.7
4th Down: Made/Att	6/14	11/18
4th Down Pct.	42.9	61.1
Possession Avg.	32:52	27:08
Total Net Yards	5501	4901
Avg. Per Game	343.8	306.3
Total Plays	1013	926
Avg. Per Play	5.4	5.3
Net Yards Rushing	1623	1295
Avg. Per Game	101.4	80.9
Total Rushes	486	342
Avg. Per Play	3.3	3.8
Net Yards Passing	3878	3606
Avg. Per Game	242.4	225.4
Sacked/Yards Lost	25/153	38/223
Gross Yards	4031	3829
Att./Comp.	502/315	546/332
Completion Pct.	62.7	60.8
Had Intercepted	9	21
Punts/Average	71/43.9	78/42.2
Net Punting Avg.	71/37.8	78/35.9
Penalties/Yards	110/887	96/793
Fumbles/Ball Lost	24/12	21/13
Touchdowns	48	35
Rushing	11	10
Passing	30	20
Returns	7	5

BY PERIODS		1	2			4 OT		PTS
Titans		103	120		2 13			435
Opponents		52	75	7	5 12	2 ()	324
SCORING	TD	RU	PA	RT	PAT	FG	s	TP
Anderson	0	0	0	0	42/42	27/31	0	123
Mason	8	0	8	0			0	48
McCareins	8	0	7	1			0	48
George	5	5	0	0			0	30
Calico	4	0	4	0			0	26
McNair	4	4	0	0			0	26
Bennett	4	0	4	0			0	24
Kinney	4	0	3	1			0	24
Holcombe	2	1	1	0			0	14
Hentrich	0	0	0	0	1/1	4/5	0	13
Dyson	2	0	0	2			0	12
Wycheck	2	0	2	0			0	12
Boiman	1	0	0	1			1	8
Berlin	1	0	1	0			0	6
Bulluck	1	0	0	1			0	6
Rolle	1	0	0	1			0	6
Volek	1	1	0	0			0	6
Nedney	0	0	0	0	0/1	1/1	0	3
Titans Opponents	48 35	11 10	30 20	7 5	43/44 34/34	32/37 26/30	1 0	435 324

2-Pt Conversions: Calico, McNair, Holcombe, Titans 3-4, Opponents 0-1

RUSHING	No	Yds	Avg	Lg	TD
George	312	1031	3.3	27	5
Brown	56	221	3.9	28	0
Holcombe	63	201	3.2	21	1
McNair	38	138	3.6	23	4

McCareins			1	13	13.0	13	0
Mason			3	11	3.7	7	0
Calico			1	5	5.0	5	0
Volek			11	4	0.4	5	1
O'Donnell			1	-1	-1.0	-1	0
Titans			486	1623	3.3	28	11 10
Opponents			342	1295	3.8	42	10
RECEIVING			No	Yds	Avg	Lq	TD
Mason			95	1303	13.7	50t	8
McCareins			47	813	17.3	73	7
Kinney			41	381	9.3	28	3
Bennett			32	504	15.8	48	4
George			22	163	7.4	22	0
Holcombe			19	121	6.4	11	1
Calico			18	297	16.5	45	4
Wycheck			17	165	9.7	25	2
Meier			13	159	12.2	27	0
Brown			8	61	7.6	11	0
Berlin			1	50	50.0	50t	1
McGarrahan			1	10	10.0	10	0
McNair			1	4	4.0	4	0
Titans			315 332	4031 3829	12.8 11.5	73 86t	30 20
Opponents			332	3029	11.5	100	20
INTERCEPTION	SNC		No	Yds	Avg	Lg	TD
Rolle			6	141	23.5	52	0
Dyson			4	62	15.5	51t	2
Boiman			2	70	35.0	60t	1
Calmus			2	26	13.0	15	0
Bulluck			2	9	4.5	9	0
Tank Williams			2	0	0.0	0	0
Woolfolk			1	4	4.0	4	0
Beckham			1	0	0.0	0	0
Kearse			11	0	0.0	0	0
Titans			21	312	14.9	60t	3
Opponents			9	264	29.3	95t	3
PUNTING	No	Yds	Avg		TB	In Lg	В
Hentrich	71	3117	43.9	37.8	8	26 58	0
Titans Opponents	71 78	3117 3290	43.9 42.2		8	26 58 24 65	0
Opponents	10	3290	42.2	33.9	3	24 65	U
PUNT RETUR	RNS	No	FC	Yds	Avg	Lg	TD
McCareins		29	17	330	11.4	58t	1
Mason		8	5	99	12.4	21	0
Titans		37	22	429	11.6	58t	1
Opponents		30	13	276	9.2	59t	1
KICKOFF RE	TURI	NS	No	Yds	Avg	Lg	TD
Schifino			35	703	20.1	39	0
McCareins			13	256	19.7	25	0
Mason			5	106	21.2	34	0
Jackson			3	77	25.7	31	0
Berlin			4	73	18.3	25	0
Holcombe			4	38	9.5	20	0
Kinney			3	37	12.3	17	0
Meier			1	9	9.0	9	0
Titans			68 81	1299 1521	19.1 18.8	39 71	0
Opponents			01	1921	10.8	71	U

Anderson: () () (22G, 43G) () (43G, 46N, 33G, 37G, 41G) (33G) (40G, 32G, 34G) (43G, 43G, 33G) (35G) (33G, 48N) (44N, 22G) (35G) (40G, 40G) (29G, 39G, 41N) (41G, 26G) (37G, 33G, 43G, 23G)

1-19

0/0

n/n

0/0

0/0 11/11

20-29

5/5 12/12

0/0

0/0

40-49

10/14

12/16

2/2

0/0

8/9

2/2

0/0

6/9

14/14

50+

0/0

0/1

1/1

1/2

1/1

Arizona * Wild Card for Playoffs

Hentrich: (49G, 34G, 33G) () () () (48G) () () () () () (52N) () () () ()

(40G) (27G) (21G, 35G, 36G, 23G, 26G) (27G, 32G) (49G) (27G, 33G)

FIELD GOALS

Anderson

Opponents

Hentrich

Nednev

Kearse 9.5, Carter 5.5, Smith 4.5, Thomas 4.0, Bulluck 3.0, Hall 3.0, Haynesworth 2.5, Boiman 1.5, Calmus 1.0, Long 1.0, McGarrahan 1.0, Schulters 1.0, Tank Williams 0.5, Titans 38.0, Opponents 25.0

TACKLES (Solo-Assists-Total)
Bulluck (110-61-171), Sirmon (76-65-141), Schulters (68-21-89),
Tank Williams (58-23-81), Carter (49-30-79), Smith (36-37-73), Kearse (40-27-67), Hall (42-24-66), Dyson (54-10-64), Calmus (34-27-61), Boiman (26-29-55), Haynesworth (25-24-49), Kassell

PASSING	Att	Cmp	Pct	Yards	Yds/Att	TD	Int	Lg	Sk/Yds	Rating
McNair	400	250	62.5	3215	8.04	24	7	73	19/108	100.4
Volek	69	44	63.8	545	7.90	4	1	50t	6/45	101.4
O'Donnell	27	18	66.7	232	8.59	2	1	34t	0/0	102.7
Hentrich	5	2	40.0	25	5.00	0	0	15	0/0	56.3
Bennett	1	1	100.0	14	14.00	0	0	14	0/0	118.8
Titans	502	315	62.7	4031	8.03	30	9	73	25/153	100.3
Opponents	546	332	60.8	3829	7.01	20	21	86t	38/223	78.2

(23-18-41), Rolle (23-6-29), McGarrahan (20-7-27), Thomas (16-11-27), Atkins (11-9-20), Woolfolk (15-4-19), Beckham (16-1-17), Thompson (5-2-7), Echols (3-1-4), Long (2-0-2), Wells (1-0-1),

Kramer (0-0-0), Nickey (0-0-0) Team Totals: 753-437-1,190

USUAL STARTING LINEUP

OFFENSE			
WR	Derrick Mason (85)		
TE	Erron Kinney (88)		
LT	Brad Hopkins (72)		
LG	Zach Piller (69)		
С	Justin Hartwig (77)		
RG	Benji Olson (75)		
RT	Fred Miller (71)		
TE	Frank Wycheck (89)		
WR	Drew Bennett (83)		
WR	Justin McCareins (86)		
QB	Steve McNair (9)		

DEFENSE

LE	Kevin Carter (93)
LT	Robaire Smith (98)
RT	Albert Haynesworth (92)
RE	Jevon Kearse (90)
LLB	Peter Sirmon (59)
MLB	Rocky Calmus (54)
RLB	Keith Bulluck (53)
RLB LCB	Keith Bulluck (53) Andre Dyson (22)
LCB	Andre Dyson (22)

Eddie George (27)

SPECIALISTS

Gary Anderson (1) Craig Hentrich (15)

NFI Co-MVP: Steve McNair Pro Bowl All-Pro

GM: Floyd Reese; Head Coach: Jeff Fisher Asst. Coaches: Mike Heimerdinger (off. coord.), Jim Schwartz (def. coord.), George Henshaw (asst. head coach/ off.), Gunther Cunningham (asst. head coach defense/LB), Chuck Cecil (def. asst.), Ned James (off. asst.), Craig Johnson (QB), Alan Lowry (ST), Mike Munchak (OL), Sherman Smith (RB), Steve Walters (WR), Jim Washburn (DL), Steve Watterson (strength & rehab.), Everett Withers (DB)

AMERICAN FOOTBALL CONFERENCE STANDINGS AFC EAST W L T Pct New England .875 Miami 10 6 0 .625 Buffalo .375 6 10 N.Y. Jets 10 0 .375 AFC NORTH w т Pct 0 .625 Baltimore 10 6 Cincinnati 8 .500 Pittsburgh 6 5 10 0 .375 0 .312 Cleveland 11 AFC SOUTH W Pct Indianapolis 12 0 750 12 0 .750 Tennessee Jacksonville .312 Houston 11 0 **T** 312 AFC WEST w Pct Kansas City 13 .812 Denver 10 6 0 625 Oakland 12 0 .250 San Diego 12 0 .250 NDINGS NATIONAL FOOTBALL CONFERENCE ST NFC EAST Pct .750 Philadelphia 0 12 Dallas .625 10 Washington N.Y. Giants 11 0 .312 .250 12 0 NFC NORTH W Pct Green Bay 10 6 0 .625 Minnesota 9 0 .562 Chicago 0 .438 Detroit 11 0 **T** .312 NFC SOUTH w Pct Carolina 0 .688 New Orleans 8 8 0 .500 0 Tampa Bay .438 Atlanta 0 .312 NFC WEST W т Pct 0 .750 St. Louis 12 Seattle 10 0 .625 San Francisco 9 0 .438

.250

2002 SEASON (II-5 REGULAR SEASON, I-I PLAYOFFS) · IST PLACE AFC SOUTH

DATE	OPPONENT	SCORE	W/L	ATT
Sep. 8	PHILADELPHIA	27-24	W	68,804
Sep. 15	at Dallas	13-21	L	62,527
Sep. 22	CLEVELAND	28-31*	L	68,804
Sep. 29	at Oakland	25-52	L	58,719
Oct. 6	WASHINGTON	14-31	L	68,804
Oct. 13	JACKSONVILLE	23-14	W	68,804
Oct. 20	BYE			
Oct. 27	at Cincinnati	30-24	W	52,822
Nov. 3	at Indianapolis	23-15	W	56,752
Nov. 10	HOUSTON	17-10	W	68,804
Nov. 17	PITTSBURGH	31-23	W	68,804
Nov. 24	at Baltimore	12-13	L	69,365
Dec. 1	at N.Y. Giants	32-29*	W	78,640
Dec. 8	INDIANAPOLIS	27-17	W	68,804
Dec. 16	NEW ENGLAND	24-7	W	68,809
Dec. 22	at Jacksonville	28-10	W	51,033
Dec. 29	at Houston	13-3	W	70,694
Jan. 11	PITTSBURGH	34-31*	W	68,809
Jan. 19	at Oakland	24-41	L	62,544
* Overtime				

	TITANS	OPP
Total First Downs	312	297
Rushing	112	75
Passing	182	197
Penalty	18	25
3rd Down: Made/Att	94/216	76/202
3rd Down Pct.	43.5	37.6
4th Down: Made/Att	9/16	9/18
4th Down Pct.	56.3	50.0
Possession Avg.	32:47	27:13
Total Net Yards	5272	4964
Avg. Per Game	329.5	310.3
Total Plays	1032	974
Avg. Per Play	5.1	5.1
Net Yards Rushing	1952	1424
Avg. Per Game	122.0	89.0
Total Rushes	511	372
Avg. Per Play	3.8	3.8
Net Yards Passing	3320	3540
Avg. Per Game	207.5	221.3
Sacked/Yards Lost	21/121	40/213
Gross Yards	3441	3753
Att./Comp.	500/306	562/339
Completion Pct.	61.2	60.3
Had Intercepted	15	18
Punts/Average	66/41.3	77/41.6
Net Punting Avg.	66/33.9	77/36.2
Penalties/Yards	112/891	99/853
Fumbles/Ball Lost	20/10	22/11
Touchdowns	42	40
Rushing	16	7
Passing	22 4	27
Returns	4	6

Titans		76	127	6	7 9		3	367
Opponents		72	71	6	8 11	0 :	3	324
SCORING	TD	RU	PA	RT	PAT	FG	s	TP
	0	0	0	0	36/36	25/31	0	111
Nedney					30/30	25/31		
George	14	12	2	0			0	86
Mason	5	0	5	0			0	30
K. Dyson	4	0	4	0			0	24
Simon	4	1	3	0			0	24
McNair	3	3	0	0			0	20
Bennett	2	0	2	0			0	12
McCareins	2	0	2	0			0	12
Wycheck	2	0	2	0			0	12
Bulluck	1	0	0	1			0	6
Coady	1	0	0	1			0	6
A. Dyson	1	0	0	1			0	6
Green	1	0	1	0			0	6
Meier	1	0	1	0			0	6
Sirmon	1	0	0	1			0	6
Titans	42	16	22	4	36/36	25/31	0	367
Opponents	40	7	27	6	36/36	14/21	0	324

BY PERIODS

2-Pt Conversions: George, McNair, Titans 2-6, Opponents 3-4

RUSHING	No	Yds	Avg	Lg	TD
George	343	1165	3.4	35	12
McNair	82	440	5.4	26	3
Holcombe	47	242	5.1	39	0
Green	21	71	3.4	12	0
McCareins	2	18	9.0	16	0
Simon	9	18	2.0	13	1
Hentrich	1	5	5.0	5	0

Comella	1	0	0.0	0	0
O'Donnell	3	-3	-1.0	-1	0
K. Dyson	2	-4	-2.0	5	0
Titans	511	1952	3.8	39	16
Opponents	372	1424	3.8	42	7
RECEIVING	No	Yds	Avg	Lg	TD
Mason	79	1012	12.8	40	5
K. Dyson	41	460	11.2	40	4
Wycheck	40	346	8.7	19	2
George	36	255	7.1	14t	2
Bennett	33	478	14.5	53	2
McCareins	19	301	15.8	55	2
Simon	16	167	10.4	42t	3
Kinney	13	173	13.3	31	0
Holcombe	10	91	9.1	18	0
Comella	10	70	7.0	17	0
Green	7	57	8.1	21	1
Meier	1	17	17.0	17t	1
Berlin	1	14	14.0	14	0
Titans	306	3441	11.2	55	22
Opponents	339	3753	11.1	75	27
INTERCEPTIONS	No	Yds	Avg	Lg	TD
Schulters	6	56	9.3	28	0
Sirmon	3	88	29.3	32t	1
A. Dyson	3	27	9.0	16t	1
Rolle	2	0	0.0	0	0
Coady	1	24	24.0	24t	1
Bulluck	1	5	5.0	5	0
Williams	1	0	0.0	0	0

Titans Opponents			18 15	198 179	11.0 11.9	32 82		3 2
PUNTING	No	Yds	Avg	Net	ТВ	In	Lg	В
Hentrich	65	2725	41.9	33.9	5	28	56	1
Titans	66	2725	41.3	33.9	5	28	56	1
Opponents	77	3202	41.6	36.2	10	22	61	1

FC Yds

13	6	113	8.7	30	0
9	12	60	6.7	21	0
6	4	44	7.3	16	0
28	22	217	7.8	30	0
28	19	390	13.9	83t	3
RNS	No	Yds	Avg	Lg	TD
	20	371	18.6	29	0
	13	260	20.0	32	0
	13	300	23.1	48	0
	3	41	13.7	25	0
	1	10	10.0	10	0
	50	982	19.6	48	0
	74	1482	20.0	54	0
	9 6 28	9 12 6 4 28 22 28 19 RNS No 20 13 13 3 1 50	9 12 60 6 4 44 28 22 217 28 19 390 RNS No Yds 20 371 13 260 13 300 3 41 1 10 50 982	9 12 60 6.7 6 4 44 7.3 28 22 217 7.8 28 19 390 13.9 RNS No Yds Avg 20 371 18.6 13 260 20.0 13 300 23.1 3 41 13.7 1 10 10.0 50 982 19.6	9 12 60 6.7 21 6 4 44 7.3 16 28 22 217 7.8 30 28 19 390 13.9 83t RNS No Yds Avg Lg 20 371 18.6 29 13 260 20.0 32 13 300 23.1 48 3 41 13.7 25 1 10 10.0 10

FIELD GOALS	1-19	20-29	30-39	40-49	50+
Nedney	0/0	9/9	10/12	5/8	1/2
Titans	0/0	9/9	10/12	5/8	1/2
Opponents	1/2	3/3	5/7	4/6	1/3

Nedney: (33G, 47G) (37G, 53G) () () () (40G, 26G, 33G, 32N) (33G, 28G, 46G) (28G, 34G, 39G) (49N, 24G) (39N, 43G) (32G, 37G, 40G, 21G) (54N, 38G) (35G, 29G) (45N, 28G) (46N) (28G, 26G)

Opponents: (3OG) () (52N, 33G) (28G) (31G) () (44G) (46N) (51G) (31N, 37N) (26G, 43G) (38G, 36G, 19G) (44G, 44N) () (24G) (50N, 19N, 42G)

SACKS

OT PTS

Mitchell

PUNT RETURNS No

Carter 10.0, C. Hall 8.0, Ford 3.5, Smith 2.5, Kearse 2.0, Schulters 2.0, Sirmon 2.0, Thornton 2.0, Williams 2.0, Bulluck 1.0, A. Dyson 1.0, Godfrey 1.0, Haynesworth 1.0, J. Thomas 1.0

Titans 40.0, Opponents 21.0

TACKLES (Solo-Assists-Total)

Bulluck (116-64-180), Sirmon (83-47-130), Schulters (75-19-94), Smith (41-32-73), Carter (42-29-71), Hall (43-27-70), Williams (55-14-69), A. Dyson (54-7-61), Haynesworth (31-24-55), Mitchell (40-11-51), Ford (24-21-45), Rolle (37-7-44), Godfrey (27-17-44), Thornton (21-23-44), Chamberlin (14-13-27), Echols (13-6-19), Thomas (11-5-16), Calmus (9-4-13), Aldridge (8-5-13), Coady (10-2-12), Kearse (6-5-11), Morris (7-2-9), Boiman (1-5-6), Beckham (1-0-1), Kassell (0-1-1)

Team Totals: 769-390-1159

eam iotais. 709-390-1138

USUAL STARTING LINEUP

OFFENSE

WR Derrick Mason (85)
TE/FB Erron Kinney (88)/Greg Comella (33)

LT Brad Hopkins (72)
LG Zach Piller (69)
C Gennaro DiNapoli (64)
RG Benji Olson (75)
RT Fred Miller (71)
TE Frank Wycheck (89)
WR Kevin Dyson (87)
QB Steve McNair (9)

DEFENSE

RB

Kevin Carter (93) John Thornton (78) IT Henry Ford (92) RT RE Carlos Hall (97) LLB Peter Sirmon (59) MLB Randall Godfrey (56) Keith Bulluck (53) RLB Andre Dyson (22) LCB RCB Samari Rolle (21)

Tank Williams (25)

Lance Schulters (31)

Eddie George (27)

SPECIALISTS

SS

FS

0

K Joe Nedney (6) P Craig Hentrich (15)

Pro Bowl All-Pro

AFC EAST

GM: Floyd Reese; Head Coach: Jeff Fisher Asst. Coaches: Mike Heimerdinger (off. coord.), Jim Schwartz (def. coord.), George Henshaw (asst. head coach/off.), Gunther Cunningham (asst. head coach defense/LB), Chuck Cecil (def. asst.), Ned James (off. asst.), Craig Johnson (QB), Alan Lowry (ST), Mike Munchak (OL), Sherman Smith (RB), Steve Walters (WR), Jim Washburn (DL), Steve Watterson (strength & rehab.), Everett Withers (DB)

AMERICAN FOOTBALL CONFERENCE STANDINGS

Pct

, o =,		_		
N.Y. Jets	9	7	0	.562
New England	9	7	0	.562
Miami	9	7	0	.562
Buffalo	8	8	0	.500
AFC NORTH	W	L	Т	Pct
Pittsburgh	10	5	1	.656
 * Cleveland 	9	7	0	.562
Baltimore	7	9	0	.438
Cincinnati	2	14	0	.125
AFC SOUTH	W	L	Т	Pct
Tennessee	11	5	0	.688
 * Indianapolis 	10	6	0	.625
Jacksonville	6	10	0	.375
Houston	4	12	0	.250
AFC WEST	W	L	Т	Pct
Oakland	11	5	0	.688
Denver	9	7	0	.562
San Diego	8	8	0	.500
Kansas City	8	8	0	.500

NATIONAL FOOTBALL CONFERENCE STANDINGS

NFC EAST	w	L	т	Pct
Philadelphia	12	4	0	.750
* N.Y. Giants	10	6	0	.625
Washington	7	9	0	.438
Dallas	5	11	0	.312
NFC NORTH	W	L	Т	Pct
Green Bay	12	4	0	.750
Minnesota	6	10	0	.375
Chicago	4	12	0	.250
Detroit	3	13	0	.188
NFC SOUTH	W	L	Т	Pct
Tampa Bay	12	4	0	.750
* Atlanta	9	6	1	.594
New Orleans	9	7	0	.562
Carolina	7	9	0	.438
NFC WEST	W	L	Т	Pct
San Francisco	10	6	0	.625
St. Louis	7	9	0	.438
Seattle	7	9	0	.438
Arizona	5	11	0	.312

PASSING	Att	Cmp	Pct	Yards	Yds/Att	TD	Int	Lg	Sk/Yds	Rating
McNair	492	301	61.2	3387	6.88	22	15	55	21/121	84.0
O'Donnell	5	3	60.0	24	4.80	0	0	0	0/0	72.1
Wycheck	2	1	50.0	13	6.50	0	0	13	0/0	70.8
Hentrich	1	1	100.0	17	17.0	0	0	17	0/0	118.8
Titans	500	306	61.2	3441	6.88	22	15	55	21/121	83.9
Opponents	562	339	60.3	3753	6.68	27	18	75	40/213	82.8

2001 SEASON (7-9 REGULAR SEASON, 0-0 PLAYOFFS) · 3RD PLACE AFC CENTRAL (TIED)

DATE	OPPONENT	SCORE	W/L	ATT
Sep. 9	MIAMI	23-31	L	68,798
Sep. 23	at Jacksonville	6-13	L	65,994
Sep. 30	BYE			
Oct. 7	at Baltimore	7-26	L	69,494
Oct. 14	TAMPA BAY	31-28*	W	68,798
Oct. 21	at Detroit	27-24	W	76,940
Oct. 29	at Pittsburgh	7-34	L	63,763
Nov. 4	JACKSONVILLE	28-24	W	68,798
Nov. 12	BALTIMORE	10-16	L	68,798
Nov. 18	at Cincinnati	20-7	W	63,865
Nov. 25	PITTSBURGH	24-34	L	68,801
Dec. 2	at Cleveland	31-15	W	72,818
Dec. 9	at Minnesota	24-42	L	64,271
Dec.16	GREEN BAY	26-20	W	68,804
Dec. 22	at Oakland	13-10	W	61,934
Dec. 30	CLEVELAND	38-41	L	68,798
Jan. 6	CINCINNATI	21-23	L	68,798
* Overtime				
			_	

	TITANS	OPP
Total First Downs	288	300
Rushing	87	79
Passing	179	192
Penalty	22	29
3rd Down: Made/Att	98/233	74/212
3rd Down Pct.	42.1	34.9
4th Down: Made/Att	2/15	7/14
4th Down Pct.	13.3	50.0
Possession Avg.	31:29	28:31
Total Net Yards	5352	5515
Avg. Per Game	334.5	344.7
Total Plays	1026	996
Avg. Per Play	5.2	5.5
Net Yards Rushing	1794	1431
Avg. Per Game	112.1	89.4
Total Rushes	468	405
Avg. Per Play	3.8	3.5
Net Yards Passing	3558	4084
Avg. Per Game	222.4	255.3
Sacked/Yards Lost	43/309	32/175
Gross Yards	3867	4259
Att./Comp.	515/307	559/328
Completion Pct.	59.6	58.7
Had Intercepted	17	13
Punts/Average	85/42.0	82/41.3
Net Punting Avg.	85/37.0	82/35.7
Penalties/Yards	119/1025	88/832
Fumbles/Ball Lost	18/11	21/11
Touchdowns	39	46
Rushing	12	17
Passing	23	27
Returns	4	2

86 3 126 0	336 388
126 0	388
AT FG	S TP
/35 20/28	0 94
	0 62
	0 44
	0 30
	0 30
	0 24
	0 12
	0 12
	0 8
	0 6
	0 6
	0 6
	1 2
/35 20/28	1 336
	0 388
	/35 20/28 /44 22/29

2-Pt Conversions: Mason, K. Dyson, Bennett, Titans 3-4, Opponents 1-2

BY PERIODS

RUSHING	No	Yds	Avg	Lg	TD
George	315	939	3.0	27	5
McNair	75	414	5.5	24	5
Hicks	56	341	6.1	51	1
Green	15	71	4.7	21	1
O'Donnell	6	28	4.7	15	0
Wycheck	1	1	1.0	1	0
Titans	468	1794	3.8	51	12
Opponents	405	1431	3.5	48t	17

RECEIVING		No	Yds	Avg	Lg	1	TD
Mason		73	1128	15.5	71	t	9
Wycheck		60	672	11.2	30)	4
K.Dyson		54	825	15.3	68	t	7
George		37	279	7.5	25	5	0
Kinney		25	263	10.5	24	4	1
Bennett		24	329	13.7	50)	1
Green		12	64	5.3	10)	1
Sanders		5	74	14.8	22	2	0
Hicks		5	22	4.4	9	9	0
McCareins		3	88	29.3	36	3	0
Meier		3	31	10.3	18	3	0
Natkin		2	42	21.0	27	7	0
Berlin		2	28	14.0	19	9	0
Coleman		1	19	19.0	19	9	0
Ours		1	3	3.0	3	3	0
Titans		307	3867	12.6	71	t	23
Opponents		328	4259	13.0	78	3	27
INTERCEPTIONS	6	No	Yds	Avg	Lo	1	TD
A. Dyson		3	36	12.0	36		0
Rolle		3	3	1.0		3	0
Bulluck		2	21	10.5	2	1	0
Robinson		2	13	6.5	13	3	0
Godfrey		1	5	5.0		5	0
Booker		1	0	0.0	()	0
Favors		1	0	0.0	()	0
Titans		13	78	6.0	36	3	0
Opponents		17	163	9.6	45	t	2
PUNTING No	Yds	Avg	Net	тв	In	Lg	В
Hentrich 85		42.0	37.0	8	28	70	0
Titans 85		42.0	37.0	8	28	70	0
Opponents 82		41.3	35.7	9	25	58	1
PUNT RETURNS	No	FC	Yds	Avg	Lo		TD
Mason							
J.Walker	20	10	128	6.4	20	١ .	Λ
	20	19 4	128	6.4 8 0	20		0
McCareins	20 14 2	19 4 0	128 125 29	6.4 8.9 14.5	20 36 18	3	0 0

Mason	20	19	128	6.4	20	0
J.Walker	14	4	125	8.9	36	0
McCareins	2	0	29	14.5	18	0
Titans	36	23	282	7.8	36	0
Opponents	36	20	264	7.3	31	0
KICKOFF RETU	IRNS	No	Yds	Avg	Lg	TD
Mason		34	748	22.0	101t	1
Berlin		13	253	19.5	32	0
Coleman		11	251	22.8	34	0
McCareins		4	70	17.5	21	0
J. Walker		3	33	11.0	19	0
Green		2	20	10.0	12	0
Bennett		1	11	11.0	11	0
Kinney		1	13	13.0	13	0
Long		1	10	10.0	10	0
Rolle		1	3	3.0	3	0
Titans		71	1413	19.9	101t	1
Opponents		57	1418	24.9	81	0

• •					
FIELD GOALS	1-19	20-29	30-39	40-49	50+
Nedney	0/0	6/6	5/5	8/15	1/2
Titans	0/0	6/6	5/5	8/15	1/2
Opponents	0/0	4/4	15/17	2/7	1/1

Nedney: (51G) (47N, 22G,43G) (46N) (44G, 45G, 47N,49G) (38G, 4G, 30G, 46G) (48N) (51N, 46G) (48N, 27G) (41G, 37G) (49G) (29G) (37G) (44N, 24G) (22G, 21G) (31G) () **Opponents:** (37G) (35G,37N,39G) (26G,25G) () (40B, 23G) (48N,42G, 27G) (38G) (31G,33G30G) () (39G),47N37G) () () (33G,54G) (40N,35G,33N,42N) (30G,44G) (30G,33G, 34G)

SACKS

Kearse 10.0, Evans 5.5, Fisk 2.5, Carter 2.0, Rolle 2.0, Smith 2.0, Favors 1.5, Morris 1.5, Bulluck 1..0, Chamberlin 1.0, Ford 1.0, Godfrey 1.0, Robinson 1.0

Titans 32.0, Opponents 43.0

TACKLES (Solo-Assists-Total)
Godfrey (79-32-111), Robinson (58-43-101) Phenix (63-24-87), Evans (53-24-77), Fisk (38-30-68), Kearse (39-25-64), Bulluck (35-29-64), Carter (39-22-61), Favors (34-27-61), A. Dyson (52-6-58), Rolle (52-4-56), Morris (34-12-46), Ford (24-20-44), Jenkins (12-3-15), Porter (26-5-31), Bishop (22-5-27), Mitchell (22-3-25), Salave'a (6-12-18), J. Walker (8-9-17), Smith (8-8-16). Chamberlin (12-3-15), Booker (6-2-8), Myers (2-2-4), Thomas (2-1-3), Green (1-0-1)

Team Totals: 751-352-1103

PASSING	Att	Cmp	Pct	Yards	Yds/Att	TD	Int	Lg	Sk/Yds	Rating
McNair	431	264	61.3	3350	7.77	21	12	71t	37/251	90.2
O'Donnell	76	42	55.3	496	6.53	2	2	35t	6/58	73.1
Volek	3	0	0.0	0	0.00	0	0	0	0/0	39.6
Green	2	0	0.0	0	0.00	0	2	0	0/0	0.0
Hentrich	2	0	0.0	0	0.00	0	1	0	0/0	0
Wycheck	1	1	100.0	21	21.00	0	0	21	0/0	118.8
Titans	515	307	59.6	3867	7.51	23	17	71t	43/309	84.2
Opponents	559	328	58.7	4259	7.62	27	13	78	32/175	89.1

USUAL STARTING LINEUP

OFFENSE

Derrick Mason (85) WR Erron Kinney (88) TE/FB Brad Hopkins (72) Zach Piller (69)
Bruce Matthews (74) LG С RG Benji Olson (75) RT Fred Miller (71) TE Frank Wycheck (89) WR Kevin Dyson (87) Steve McNair (9) RB Eddie George (27)

DEFENSE

Kevin Carter (93) Josh Evans (91) Jason Fisk (97) IT RT Jevon Kearse (90) RE LLB Greg Favors (51) Randall Godfrey (56) Eddie Robinson (55) MLB RLB Andre Dyson (22) RCB Samari Rolle (21) SS Aric Morris (28) Perry Phenix (35) FS

SPECIALISTS

Joe Nedney (6) Craig Hentrich (15)

Pro Bowl All-Pro

GM: Floyd Reese; Head Coach: Jeff Fisher Asst. Coaches: Mike Heimerdinger (off. coord.), Jim Schwartz (def. coord.), George Henshaw (asst. head coach/off.), Gunther Cunningham (asst. head coach defense/LB), Chuck Cecil (def. asst.), Craig Johnson (off. asst.), Alan Lowry (ST), Mike Munchak (OL), Sherman Smith (RB), Steve Walters (WR), Jim Washburn (DL), Steve Watterson (strength & rehab.), Everett Withers (DB)

AMERICAN FOOTBALL CONFERENCE STANDINGS

AFC EAST	W	L	Т	Pct
New England	11	5	0	.688
* Miami	11	5	0	.688
* N.Y. Jets	10	6	0	.625
Indianapolis	6	10	0	.375
Buffalo	3	13	0	.188
AFC CENTRAL	W	L	Т	Pct
Pittsburgh	13	3	0	.812
* Baltimore	10	6	0	.625
Cleveland	7	9	0	.438
Tennessee	7	9	0	.438
Jacksonville	6	10	0	.375
Cincinnati	6	10	0	.375
AFC WEST	W	L	Т	Pct
Oakland	10	6	0	.625
Seattle	9	7	0	.562
Denver	8	8	0	.500
Kansas City	6	10	0	.375
San Diego	5	11	0	.312

NATIONAL FOOTBALL CONFERENCE STANDINGS

NFC EAST	W	L	Т	Pct
Philadelphia	11	5	0	.688
Washington	8	8	0	.500
N.Y. Giants	7	9	0	.438
Arizona	7	9	0	.438
Dallas	5	11	0	.312
NFC CENTRAL	W	L	Т	Pct
Chicago	13	3	0	.812
* Green Bay	12	4	0	.750
* Tampa Bay	9	7	0	.562
Minnesota	5	11	0	.312
Detroit	2	14	0	.125
NFC WEST	W	L	Т	Pct
St. Louis	14	2	0	.875
 * San Francisco 	12	4	0	.750
New Orleans	7	9	0	.438
Atlanta	7	9	0	.438

15

0

.062

Carolina * Wild Card for Playoffs

2000 SEASON (13-3 REGULAR SEASON, O-1 PLAYOFFS) · IST PLACE AFC CENTRAL

DATE	OPPONENT	SCORE	W/L	ATT
Sep. 3	at Buffalo	13-16	L	77,492
Sep. 10	KANSAS CITY	17-14*	W	68,203
Sep. 17	BYE			
Sep. 24	at Pittsburgh	23-20	W	51,769
Oct. 1	NY GIANTS	28-14	W	68,341
Oct. 8	at Cincinnati	23-14	W	63,406
Oct. 16	JACKSONVILLE	27-13	W	68,498
Oct. 22	at Baltimore	14-6	W	69,200
Oct. 30	at Washington	27-21	W	83,472
Nov. 5	PITTSBURGH	9-7	W	68,498
Nov. 12	BALTIMORE	23-24	L	68,490
Nov. 19	CLEVELAND	24-10	W	68,498
Nov. 26	at Jacksonville	13-16	L	65,454
Dec. 3	at Philadelphia	15-13	W	65,639
Dec. 10	CINCINNATI	35-3	W	68,498
Dec. 17	at Cleveland	24-0	W	72,318
Dec. 25	DALLAS	31-0	W	68,498
Jan. 7	BALTIMORE	10-24	L	68,527
* Overtime				

	TITANS	OPP
Total First Downs	299	215
Rushing	107	62
Passing	167	134
Penalty	25	19
3rd Down: Made/Att	97/228	68/221
3rd Down Pct	42.5	30.8
4th Down: Made/Att	4/11	1/12
4th Down Pct.	36.4	8.3
Possession Avg.	33:48	26:12
Total Net Yards	5350	3814
Avg. Per Game	334.4	238.4
Total Plays	1036	908
Avg. Per Play	5.2	4.2
Net Yards Rushing	2085	1390
Avg. Per Game	130.3	86.9
Total Rushes	546	387
Net Yards Passing	3265	2424
Avg. Per Game	204.1	151.5
Sacked/Yards Lost	28/165	55/337
Gross Yards	3430	2761
Att./Comp.	462/286	466/242
Completion Pct.	61.9	51.9
Had Intercepted	16	17
Punts/Average	76/40.8	105/42.7
Net Punting Avg.	76/36.3	105/35.0
Penalties/Yards	107/870	97/778
Fumbles/Ball Lost	24/14	39/13
Touchdowns	38	20
Rushing	14	7
Passing	18	10
Returns	6	3

Opponents		36	50	3	0 7	5	0	191
SCORING	TD	RU	PA	RT	PAT	FG	s	TP
Del Greco	0	0	0	0	37/38	27/33	0	118
George	16	14	2	0			0	96
Mason	6	0	5	1			0	36
Wycheck	4	0	4	0			0	24
Neal	2	0	2	0			0	12
Thigpen	2	0	2	0			0	12
Bulluck	1	0	0	1			0	6
K.Dyson	1	0	1	0			0	6
Ford	1	0	0	1			0	6
Godfrey	1	0	0	1			0	6
Kinney	1	0	1	0			0	6
Phenix	1	0	0	1			0	6
Rolle	1	0	0	1			0	6
Thomas	1	0	1	0			0	6
Hentrich	0	0	0	0	0/0	0/1	0	0
Titans	38	14	18	6	37/38	27/34	0	346
Opponents	20	7	10	3	20/20	17/22	0	191

111

2-Pt Conversions: Titans 0-0, Opponents 0-0

BY PERIODS

Titans

RUSHING	No	Yds	Avg	Lg	TD
George	403	1509	3.7	35t	14
McNair	71	404	5.7	25	0
Thomas	61	175	2.9	20	0
Mason	1	1	1.0	1	0
Neal	1	-2	-2.0	-2	0
O'Donnell	9	-2	2	4	0
Titans	546	2085	3.8	35t	14
Opponents	387	1390	3.6	80t	7

RECEIVING	No	Yds	Avg	Lg	TD
Wycheck	70	636	9.1	26	4
Mason	63	895	14.2	34	5
George	50	453	9.1	24	2
Sanders	33	536	16.2	54	0
Kinney	19	197	10.4	19	1
Thigpen	15	289	19.3	56t	2
Pickens	10	242	24.2	67	0
Neal	9	31	3.4	8	2
Thomas	8	35	4.4	9t	1
Dyson	6	104	17.3	30t	1
Roan	3	12	4.0	6	0
Titans	286	3430	12.0	67	18
Opponents	242	2761	11.4	48	10
INTERCEPTIONS	No	Yds	Avg	Lg	TD
Rolle	7	140	20.0	81t	1
Sidney	3	19	6.3	19	0
Godfrey	2	25	12.5	24t	1
D. Walker	2	4	2.0	4	0
Phenix	1	87	87.0	87t	1
Bulluck	1	8	8.0	8t	1
Booker	1	2	2.0	2	0
Titans	17	285	16.8	87t	4
•					
Opponents	16	236	14.8	42t	3

PUNTING	No	Yds	Avg	Net	TB	In	Lg	В
Hentrich	76	3101	40.8	36.3	9	33	67	0
Titans	76	3101	40.8	36.3	9	33	67	0
Opponents	105	4484	42.7	35.0	7	30	64	0
DUNIT DETU								
PUNT RETU	RNS	No	FC	Yds	Avg	Lg	3	TD
Mason	RNS	No 51	FC 17	Yds 662	13.0	Lg		<u>TD</u>
	RNS					69		

D.Walker	1	0	0	0.0	0	0
Titans	53	18	671	12.7	69t	1
Opponents	28	21	160	5.7	20	0
KICKOFF RETU	RNS	No	Yds	Avg	Lg	TD
Mason		42	1132	27.0	66	0
Coleman		2	54	27.0	27	0
Leach		1	10	10.0	10	0
Neal		1	15	15.0	15	0
Thornton		1	16	16.0	16	0
Titans		47	1227	26.1	66	0
Opponents		76	1587	20.9	38	0
FIFI D GOALS		1-19	20-29	30-39	40-49	50+

FIELD GOALS	1-19	20-29	30-39	40-49	50+
Del Greco	0/0	13/15	7/8	6/9	1/1
Hentrich	0/0	0/0	0/0	0/0	0/1
Titans	0/0	13/15	7/8	6/9	1/2
Opponents	0/0	5/5	6/8	6/7	0/2

Del Greco:(38G, 27G) (36G) (24G, 40G, 40G) (46N) (22G, 41G, 33N, 34G) (26G, 44N, 28G) () (46G, 21G) (21G, 24N, 31G, 29G) (23G, 43N) (22G) (30G, 38G, 28N) (26G, 42G, 22G, 44G, 50G) () (33G) (21G)

38G) (23G, 40G) (45G) () ()

ОТ

92

PTS

346

SACKS
Kearse 11.5, Holmes 8.0, Favors 5.5, Robinson 4.0, Salave'a 4.0, Thornton 4.0, Embray 3.5, Godfrey 3.0, Bishop 2.5, Smith 2.5, Fisk 2.0, Ford 2.0, Rolle 1.5, Killens 1.0

Titans 55.0, Opponents 28.0

TACKLES (Solo-Assists-Total)
Godfrey (97-72-169), Bishop (76-29-105), Robertson (62-30-92), Robinson (59-32-91), Kearse (53-31-84), Fisk (41-35-76), Holmes (44-29-73), Favors (37-24-61), Thornton (27-28-55), Ford (28-19-47), Salave'a (22-21-43), Walker (40-3-43), Rolle (27-15-42), Phenix (20-5-25), Sidney (15-6-21), Bulluck (13-8-21), Booker (11-9-20), Embray (7-9-16), Myers (8-3-11), McCullough (6-2-8), Smith (4-2-6), Chamberlin (0-2-2), Killens (2-0-2), Morris (0-1-1) Team Totals: 693-416-1109

OFFENSE					
WR	Derrick Mason (85)				
LT	Brad Hopkins (72)				
LG	Bruce Matthews (74)				
С	Kevin Long (60)				
RG	Benji Olson (75)				
RT	Fred Miller (71)				
TE	Frank Wycheck (89)				
WR	Chris Sanders (81)				
QB	Steve McNair (9)				
RB	Eddie George (27)				

Lorenzo Neal (41)

DEFENSE

Jevon Kearse (90)
John Thornton (78)
Jason Fisk (97)
Kenny Holmes (99)
Greg Favors (51)
Randall Godfrey (56)
Eddie Robinson (55)
Denard Walker (25)
Samari Rolle (21)
Blaine Bishop (23)
Marcus Robertson (31)

SPECIALISTS

Al Del Greco (3) Craig Hentrich (15)

Pro Bowl All-Pro

GM: Floyd Reese; Head Coach: Jeff Fisher Asst. Coaches: Mike Heimerdinger (off. coord.), Gregg Williams (def. coord.), George Henshaw (asst. head coach/off.), Jerry Gray (DB), Craig Johnson (off. asst.), Alan Lowry (ST), Mike Munchak (OL), Jim Schwartz (LB), Sherman Smith (RB), Ronnie Vinklarek (def. asst.), Steve Walters (WR), Jim Washburn (DL), Steve Watterson (strength &

AMERICAN FOOTBALL CONFERENCE STANDINGS AFC EAST

AFC EAST	w	L	Т	Pct
Miami	11	5	0	.688
* Indianapolis	10	6	0	.625
N.Y. Jets	9	7	0	.563
Buffalo	8	8	0	.500
New England	5	11	0	.313
AFC CENTRAL	W	L	Т	Pct
Tennessee	13	3	0	.813
* Baltimore	12	4	0	.750
Pittsburgh	9	7	0	.563
Jacksonville	7	9	0	.438
Cincinnati	4	12	0	.250
Cleveland	3	13	0	.188
AFC WEST	W	L	Т	Pct
Oakland	12	4	0	.750
* Denver	11	5	0	.688
Kansas City	7	9	0	.438
Seattle	6	10	0	.375
San Diego	1	15	0	.063

NATIONAL FOOTBALL CONFERENCE STANDINGS

NFC EAST	W	L	Т	Pct
N.Y. Giants	12	4	0	.750
 * Philadelphia 	11	5	0	.688
Washington	8	8	0	.500
Dallas	5	11	0	.313
Arizona	3	13	0	.188
NFC CENTRAL	W	L	Т	Pct
Minnesota	11	5	0	.688
 * Tampa Bay 	10	6	0	.625
Green Bay	9	7	0	.563
Detroit	9	7	0	.563
Chicago	5	11	0	.313
NFC WEST	W	L	Т	Pct
New Orleans	10	6	0	.625
* St. Louis	10	6	0	.625
Carolina	7	9	0	.438
San Francisco	6	10	0	.375
Atlanta	4	12	0	250

PASSING	Att	Cmp	Pct	Yards	Yds/Att	TD	Int	Lg	Sk/Yds	Rating
McNair	396	248	62.6	2847	7.19	15	13	56t	24/141	83.2
O'Donnell	64	36	56.3	530	8.28	2	3	67	3/23	74.3
Wycheck	2	2	100.0	53	26.50	1	0	30t	0/0	158.3
Titans	462	286	61.9	3430	7.42	18	16	67	28/165	83.2
Opponents	466	242	51.9	2761	5.92	10	17	48	55/337	62.0

1999 SEASON (13-3 REGULAR SEASON, 3-1 PLAYOFFS) · 2ND PLACE AFC CENTRAL

DATE	OPPONENT	SCORE	W/L	ATT
Sep. 12	CINCINNATI	36-35	W	65,272
Sep. 19	CLEVELAND	26-9	W	65,904
Sep. 26	at Jacksonville	20-19	W	61,502
Oct. 3	at San Francisco	22-24	L	67,447
Oct. 10	BALTIMORE	14-11	W	65,486
Oct. 17	at New Orleans	24-21	W	51,875
Oct. 24	BYE			
Oct. 31	ST. LOUIS	24-21	W	66,415
Nov. 7	at Miami	0-17	L	74,109
Nov. 14	at Cincinnati	24-14	W	46,017
Nov. 21	PITTSBURGH	16-10	W	66,619
Nov. 28	at Cleveland	33-21	W	72,008
Dec. 5	at Baltimore	14-41	L	67,854
Dec. 9	OAKLAND	21-14	W	66,357
Dec. 19	ATLANTA	30-17	W	66,196
Dec. 26	JACKSONVILLE	41-14	W	66,641
Jan. 2	at Pittsburgh	47-36	W	48,025
Jan. 8	BUFFALO	22-16	W	66,782
Jan. 16	at Indianapolis	19-16	W	57,097
Jan. 23	at Jacksonville	33-14	W	75,206
Jan. 30 * Overtime	ST. LOUIS	16-23	L	72,625

	TITANS	OPP
Total First Downs	294	300
Rushing	109	81
Passing	167	193
Penalty	18	26
3rd Down: Made/Att	83/217	70/200
3rd Down Pct.	38.2	35.0
4th Down: Made/Att	7/12	4/14
4th Down Pct.	58.3	28.6
Possession Avg.	31:30	28:30
Total Net Yards	5296	5245
Avg. Per Game	331.0	327.8
Total Plays	1011	994
Avg. Per Play	5.2	5.3
Net Yards Rushing	1811	1550
Avg. Per Game	113.2	96.9
Total Rushes	459	383
Net Yards Passing	3485	3695
Avg. Per Game	217.8	230.9
Sacked/Yards Lost	25/137	54/305
Gross Yards	3622	4000
Att./Comp.	527/304	557/312
Completion Pct.	57.7	56.0
Had Intercepted	13	16
Punts/Average	90/42.5	80/42.9
Net Punting Avg.	90/38.1	80/37.2
Penalties/Yards	114/1069	128/1010
Fumbles/Ball Lost	17/9	39/24
Touchdowns	46	39
Rushing	19	8
Passing	23	26
Returns	4	5

BY PERIODS		1	2			4 O	Γ	PTS
Titans		113	97		5 9)	392
Opponents		44	93	10	3 8	4 ()	324
SCORING	TD	RU	PA	RT	PAT	FG	S	TP
Del Greco	0	0	0	0	43/43	21/25	0	106
E. George	13	9	4	0			0	78
McNair	8	8	0	0			0	48
Dyson	4	0	4	0			0	24
Thigpen	4	0	4	0			0	24
Neal	3	1	2	0			0	18
Roan	3	0	3	0			0	18
Byrd	2	0	2	0			0	12
Wycheck	2	0	2	0			0	12
Harris	1	0	1	0			0	8
Kearse	1	0	0	1			0	6
Mason	1	0	0	1			0	6
Mitchell	1	0	0	1			0	6
Sanders	1	0	1	0			0	6
Thomas	1	1	0	0			0	6
Walker	1	0	0	1			0	6
Thornton	0	0	0	0			1	2
Titans	46	19	23	4	43/43	21/25	4	392
Opponents	39	8	26	5	33/33	15/22	2	324

2-Pt Conversions: Harris, Titans 1-3, Opponents 4-6

RUSHING	No	Yds	Avg	Lg	TD
E. George	320	1304	4.1	40	9
McNair	72	337	4.7	38	8
Thomas	43	164	3.8	22	1
Dyson	1	3	3.0	3	0
Hentrich	2	1	0.5	1	0

PASSING	Att	Cmp	Pct	Yards	Yds/Att	TD	Int	Lg	Sk/Yds	Rating
McNair	331	187	56.5	2179	6.58	12	8	65t	16/74	78.6
O'Donnell	195	116	59.5	1382	7.09	10	5	54t	9/63	87.6
Wycheck	1	1	100.0	61	61.00	1	0	61t	0/0	158.3
Titans	527	304	57.7	3622	6.87	23	13	65t	25/137	83.1
Opponents	557	312	56.0	4000	7.18	26	16	78t	54/305	82.3

2	1	0.5	1t	1
19	1	0.1	4	0
459	1811	3.9	40	19
383	1550	4.0	72	8
				TD
69	641	9.3	35	2
54	658	12.2	47t	4
47	458	9.7	54t	4
38	648	17.1	35	4
26	297	11.4	62t	1
20	336	16.8	48t	1
14	261	18.6	65t	2
9	93	10.3	24t	3
9	72	8.0	26	0
8	89	11.1	31	0
7	27	3.9	8	2
3	42	14.0	25	0
304	3622	11.9	65t	23
312	4000	12.8	78t	26
No	Yds	Ava	La	TD
				0
				0
				0
	19 459 383 No 69 54 47 38 26 20 14 9 9 8 7 3	19 1 459 1811 383 1550 No Yds 69 641 54 658 47 458 38 648 26 297 20 336 14 261 9 93 9 72 8 89 7 27 3 42 304 3622 312 4000 No Yds 4 65 3 12	19 1 0.1 459 1811 3.9 383 1550 4.0 No Yds Avg 69 641 9.3 54 658 12.2 47 458 9.7 38 648 17.1 26 297 11.4 20 336 16.8 14 261 18.6 9 93 10.3 9 72 8.0 8 89 11.1 7 27 3.9 3 42 14.0 304 3622 11.9 312 4000 12.8 No Yds Avg 4 65 16.3 3 12 4.0	19 1 0.1 4 459 1811 3.9 40 383 1550 4.0 72 No Yds Avg Lg 69 641 9.3 35 54 658 12.2 47t 47 458 9.7 54t 38 648 17.1 35 26 297 11.4 62t 20 336 16.8 48t 14 261 18.6 65t 9 93 10.3 24t 9 72 8.0 26 8 89 11.1 31 7 27 3.9 8 3 42 14.0 25 304 3622 11.9 65t 312 4000 12.8 78t No Yds Avg Lg 4 65 16.3 30 3 12 4.0 7

INTERCEPTIONS	No	Yds	Avg	Lg	TD
Rolle	4	65	16.3	30	0
Sidney	3	12	4.0	7	0
Holmes	2	17	8.5	19	0
Dorsett	1	43	43.0	43	0
Mitchell	1	42	42.0	42t	1
Bowden	1	29	29.0	29	0
Walker	1	27	27.0	27	0
Fisk	1	17	17.0	17	0
Robertson	1	3	3.0	3	0
Jackson	1	2	2.0	2	0
Titans	16	257	16.1	43	1
Opponents	13	227	17.5	47t	2

PUNTING	No	Yds	Avg	Net	TB	In	Lg	В
Hentrich	90	3824	42.5	38.1	3	35	78	0
Titans	90	3824	42.5	38.1	3	35	78	0
Opponents	80	3435	42.9	37.2	5	25	72	2

PUNT RETURNS	S No	FC	Yds	Avg	Lg	TD
Mason	26	15	225	8.7	65t	1
Preston TM	8	2	59	7.4	12	0
Byrd	2	0	8	4.0	8	0
S. George	1	0	18	18.0	18	0
Rolle	1	0	23	23.0	23	0
Sidney	1	0	4	4.0	4	0
Thigpen	1	0	21	21.0	21	0
Titans	40	17	358	9.0	65t	1
Opponents	45	22	335	7.4	32	0

KICKOFF RETURNS	No	Yds	Avg	Lg	TD
Mason	41	805	19.6	41	0
Preston TM	5	119	23.8	29	0
S. George	4	63	15.8	22	0
Byrd	2	16	8.0	9	0
Kent	2	24	12.0	13	0
Neal	2	15	7.5	14	0
Titans	56	1042	18.6	41	0
Opponents	76	1596	21.0	99t	2

FIELD GOALS	1-19	20-29	30-39	40-49	50+
Del Greco	1/1	8/8	7/9	4/6	1/1
Titans	1/1	8/8	7/9	4/6	1/1
Opponents	0/0	4/4	4/7	6/9	1/2

Del Greco: (50G, 33G) (35G,44N) (44G, 48G) (21G, 22G,28G) () (42N,19G) (27G) (33N) (26G) () (27G,31G, 37N) (39G,33G) () (38G,27G,43N) (30G,20G) (42G)

Opponents: (33G,38G) (41G) (42G) (39G) (44G,46G,50G) (24G,42G) (54N,38N) (43N,46G) (32N) (44N,24G) () (21G,27G) (32N,45N) (32G) () ()

Kearse 14.5, Robinson 6.0, Ford 5.5, Thornton 4.5, Fisk 4.0, Holmes 4.0, Bowden 3.5, Evans 3.5. Rolle 3.0, Bishop 2.5, Jones 1.0, Frederick 0.5, Jackson 0.5, Robertson 0.5, Wortham

0.5 Titans 54.0, Opponents 25.0

TACKLES (Solo-Assists-Total)

Bishop (80-33-113), Robinson (84-49-113), Robertson (64-28-92), Kearse (59-26-85), Bowden (54-27-81), Wortham (50-31-81), Fisk (41-39-80), Rolle (57-13-70), Walker (47-9-56), Evans (26-28-54), Ford (26-15-41), Phenix (32-7-39), Sidney (34-5-39), Holmes (20-18-38), Thornton (23-10-33), Killens (13-12-25), Jackson (18-4-22), Colman (12-9-21), Jones (12-7-19), Dorsett (10-1-11), Frederick (2-8-10), Salave'a (4-6-10), Mitchell (6-1-7), McCullough (3-0-3)
Team Totals: 760-383-1143

USUAL STARTING LINEUP

OFFENSE Kevin Dyson (87)

Brad Hopkins (72) Bruce Matthews (74) C RG Kevin Long (60) Benji Olson (75) RT Jon Runyan (69) ΤE Frank Wycheck (89) WR Yancey Thigpen (82) Steve McNair (9) QB Eddie George (27) FΒ Lorenzo Neal (41)

DEFENSE

WR

Jevon Kearse (90) <u>LE</u> Josh Evans (91) Jason Fisk (97) RT RE Kenny Holmes (99) LLB Eddie Robinson (55) MLB Barron Wortham (52) Joe Bowden (58) RLB LCB Denard Walker (25) RCB Samari Rolle (21) Blaine Bishop (23) Marcus Robertson (31) SS FS

SPECIALISTS

Al Del Greco (3) Craig Hentrich (15)

Pro Bowl All-Pro

GM: Floyd Reese; Head Coach: Jeff Fisher Asst. Coaches: George Henshaw (asst. head coach/ run game), Les Steckel (off. coord.), Gregg Williams (def. coord.), Bart Andrus (QB), O'Neill Gilbert (LB), Jerry Gray (DB), Alan Lowry (ST), Mike Munchak (OL), Jim Schwartz (def. asst.), Sherman Smith (RB), Steve Walters (WR), Jim Washburn (DL), Steve Watterson (strength & rehab.)

AMERICAN FOOTBALL CONFERENCE STANDINGS

AFC EAST	w	L	Т	Pct
Indianapolis	13	3	0	.813
* Buffalo	11	5	0	.688
* Miami	9	7	0	.563
N.Y. Jets	8	8	0	.500
New England	8	8	0	.500
AFC CENTRAL	W	L	Т	Pct
Jacksonville	14	2	0	.875
* Tennessee	13	3	0	.813
Baltimore	8	8	0	.500
Pittsburgh	6	10	0	.375
Cincinnati	4	12	0	.250
Cleveland	2	14	0	.125
AFC WEST	W	L	Т	Pct
Seattle	9	7	0	.563
Kansas City	9	7	0	.563
Oakland	8	8	0	.500
San Diego	8	8	0	.500
Denver	6	10	0	.375

NATIONAL FOOTBALL CONFERENCE STANDINGS

Washington	10	6	0	.625
* Dallas	8	8	0	.500
N.Y. Giants	7	9	0	.438
Arizona	6	10	0	.375
Philadelphia	5	11	0	.313
NFC CENTRAL	W	L	Т	Pct
Tampa Bay	11	5	0	.688
* Minnesota	10	6	0	.625
* Detroit	8	8	0	.500
Green Bay	8	8	0	.500
Chicago	6	10	0	.375
NFC WEST	W	L	Т	Pct
St. Louis	13	3	0	.813
Carolina	8	8	0	.500
Atlanta	5	11	0	.313
San Francisco	4	12	0	.250
New Orleans	3	13	0	.188

* Wild Card for Playoffs

NFC EAST

1998 SEASON (8-8 REGULAR SEASON, O-O PLAYOFFS) · 2ND PLACE AFC CENTRAL

DATE	OPPONENT	SCORE	W/L	ATT
Sep. 6	at Cincinnati	23-14	W	55,848
Sep.13	SAN DIEGO	7-13	L	41,089
Sep. 20	at New England	16-27	L	59,973
Sep. 27	JACKSONVILLE	22-27	L	34,656
Oct. 4	BYE			
Oct. 11	at Baltimore	12-8	W	68,561
Oct. 18	CINCINANATI	44-14	W	33,288
Oct. 25	CHICAGO	20-23	L	40,089
Nov. 1	at Pittsburgh	41-31	W	58,222
Nov. 8	at Tampa Bay	31-22	W	65,054
Nov. 15	PITTSBURGH	23-14	W	41,104
Nov. 22	NY JETS	3-24	L	37,084
Nov. 29	at Seattle	18-20	L	59,048
Dec. 6	BALTIMORE	16-14	W	31,124
Dec. 13	at Jacksonville	16-13	W	65,657
Dec. 20	at Green Bay	22-30	L	59,888
Dec. 26	MINNESOTA	16-26	L	41,121
* Overtime				

	TITANS	OPP
Total First Downs	308	279
Rushing	118	81
Passing	171	170
Penalty	19	28
3rd Down: Made/Att	84/210	76/201
3rd Down Pct.	40.0	37.8
4th Down: Made/Att	4/11	3/16
4th Down Pct.	36.4	18.8
Possession Avg.	31:41	28:20
Total Net Yards	5261	5121
Avg. Per Game	328.8	320.1
Total Plays	1016	955
Avg. Per Play	5.2	5.4
Net Yards Rushing	1970	1610
Avg. Per Game	123.1	100.6
Total Rushes	462	414
Net Yards Passing	3291	3511
Avg. Per Game	205.7	219.4
Sacked/Yards Lost	35/191	30/172
Gross Yards	3482	3683
Att./Comp.	519/305	511/319
Completion Pct.	58.8	62.4
Had Intercepted	10	12
Punts/Average	69/47.2	74/43.1
Net Punting Avg.	69/39.2	74/37.2
Penalties/Yards	126/1135	93/704
Fumbles/Ball Lost	25/9	11/7
Touchdowns	32	34
Rushing	12	9
Passing	16	24
Returns	4	1

BT PERIODS		1			3	4 0		PIS
Oilers		54	112	7	1 9	3	0	380
Opponents		58	69	8	7 10	6	0	320
SCORING	TD	RU	PA	RT	PAT	FG	S	TP
Del Greco	0	0	0	0	28/28	36/39	0	136
E. George	6	5	1	0			0	38
McNair	4	4	0	0			0	24
Davis	3	0	3	0			0	18
Mason	3	0	3	0			0	18
Thigpen	3	0	3	0			0	18
Bowden	2	0	0	2			0	12
Dyson	2	0	2	0			0	12
Harris	2	0	2	0			0	12
Thomas	2	2	0	0			0	12
Wycheck	2	0	2	0			0	12
Archie	1	1	0	0			0	6
Marts	1	0	0	1			0	6
Roan	1	0	0	1			0	6
Hentrich	0	0	0	0	0/0	0/1	0	0
Oilers	32	12	16	4	28/28	36/40	0	330
Opponents	34	9	24	1	29/29	25/30	2	320

BY DEDIONS

2-Pt Conversions: E. George, Oilers 1-4, Opponents 4-5

RUSHING	No	Yds	Avg	Lg	TD
E. George	348	1294	3.7	37t	5
McNair	77	559	7.3	71t	4
Thomas	24	100	4.2	21	2
Archie	6	24	4.0	20	1
Dyson	1	4	4.0	4	0
Stepnoski	1	0	0.0	0	0
Hentrich	1	-1	-1.0	-1	0
Krieg	3	-1	3	0	0

PASSING	Att	Cmp	Pct	Yards	Yds/Att	TD	Int	Lg	Sk/Yds	Rating
McNair	492	289	58.7	3228	6.56	15	10	47	33/176	80.1
Krieg	21	12	57.1	199	9.48	0	0	55	2/15	89.2
S. Matthews	3	2	66.7	24	8.00	0	0	13	0/0	91.0
Archie	2	1	50.0	18	9.00	1	0	18t	0/0	120.8
Hentrich	1	1	100.0	13	13.00	0	0	13	0/0	118.8
Oilers	519	305	58.8	3482	6.71	16	10	55	35/191	81.3
Opponents	511	319	62.4	3683	7.21	24	12	76t	30/172	90.0

Sanders			1	-9	-9.0	-9	0
Oilers			462	1970	4.3	71t	12
Opponents			414	1610	3.9	66	9
RECEIVING			No	Yds	Avg	Lg	TD
Wycheck			70	768	11.0	38	2
Harris			43	412	9.6	32	2
Thigpen			38	493	13.0	55	3
E. George			37	310	8.4	29	1
Davis			32	461	14.4	38	3
Mason			25	333	13.3	47	3
Dyson			21	263	12.5	45t	2
Roan			13	93	7.2	16	0
Byrd			6	71	11.8	18	0
Thomas			6	55	9.2	20	0
Sanders			5	136	27.2	46	0
Archie			5	25	5.0	7	0
Kent			4	62	15.5	23	0
Oilers			305	3482	11.4	55	16
Opponents			319	3683	11.5	76t	24
INTERCEPTI	ONS		No	Yds	Avg	Lg	TD
Lewis			4	40	10.0	33	0
D. Walker			2	6	3.0	6	0
Marts			1	27	27.0	27t	1
Bishop			1	13	13.0	13	0
Robinson			1	11	11.0	11	0
Bowden			1	1	1.0	1t	1
Jackson			1	0	0.0	0	0
Robertson			11	0	0.0	0	0
Oilers			12	98	8.2	33	2
Opponents			10	88	8.8	34	1
DUNTING	No	Vala	A	Not	ТВ	In I	а В
PUNTING Hentrich	69	3258	47.2			In L 18 7	
Oilers	69	3258	47.2			18 7	
Opponents	74	3190	43.1	37.2		25 6	
Opponents	/4	3130	43.1	31.2	. 0	25 0	, ,
PUNT RETUR	RNS	No	FC	Yds	Avg	Lg	TD
Mason		31	11	228	7.4	25	0
Archie		7	6	52	7.4	22	0
Oilers		38	17	280	7.4	25	0
Opponents		34	16	332	9.8	43	0
KICKOFF RE	TUR	NS	No	Yds	Avg	Lg	TD
Mason			42	913	21.7	50	0
Archie			8	154	19.3	26	0
Thomas			3	64	21.3	39	0
Harris			1	3	3.0	3	0
Roan			1	4	4.0	11	0
Wycheck			1	10	10.0	10	0
Oilers			56	1148	20.5	50	0
Opponents			55	1114	20.3	47	0
FIELD GOAL	•		1-19	20-29	30-39	40-49	50+
Del Greco			1/1	8/8	15/15	12/15	0/0
Hentrich			0/0	0/0	0/0	0/1	0/0
Oilers			1/1	8/8	15/15	12/16	0/0
Opponents			1/1	7/7	7/10	9/9	1/3
Opponents			., .	.,,	7710	3,3	1/3

Del Greco: (38G, 31G, 48G, 47G) () (34G, 26G, 45G) (34G, 32G, 32G) (26G, 42N, 29G) (35G, 38G, 42G) (29G, 19G) (43N, 32G) (45G, 41N) (46G, 24G, 22G) (34G) (26G, 30G, 43G, 42G) (48G, 48G, 34G) (28G, 30G, 41G) () (36G, 33G, 45G) Hentrich: () () () () () (49B) () () () () () () () ()

Opponents: () (48G, 23G, 51N) (43G, 41G) (18G, 36G) (21G, 45G) () (39G, 26G, 34N, 33G) (52N) (46G, 30G, 24G) (36B) (39N, 43G) (50G, 48G) () (21G, 29G) (38G, 40G, 40G) (39G, 23G, 39G)

Marts 4.0, Evans 3.5, Robinson 3.5, Bishop 3.0, Holmes 2.5, Cook 2.0, Lyons 2.0, Rolle 2.0, Bowden 1.5, Ford 1.5, Jackson 1.5, Lewis 1.0, Salave'a 1.0, G. Walker 1.0

Oilers 30.0, Opponents 35.0

TACKLES (Solo-Assists-Total)

Bowden (88-57-145), Robinson (80-58-139), Bishop (74-42-116), D. Walker (71-20-91), Marts (52-33-85), Lewis (62-19-81), G. Walker (47-31-78), Robertson (46-29-75), Jackson (48-24-72), Evans (31-23-54), Lyons (25-22-47), Holmes (21-25-46), Ford (22-17-39), Rolle (22-8-30), Phenix (17-11-28), Cook (16-10-26), Roberson (10-15-25), Sidney (17-2-19), Salave'a (11-3-14), Wortham (5-4-9), Dorsett (4-4-8), Killens (4-5-9), Jones (1-1-2), McCullough (1-0-1), Stallings (0-1-1), Sutton (1-0-1) Team Totals: 776-465-1241

USUAL STARTING LINEUP

OFFENSE Willie Davis (84) WR

Brad Hopkins (72)

Bruce Matthews (74) Mark Stepnoski (53) RG Jason Layman (66) RT Jon Runyan (75) ΤE Jackie Harris (88) WR Yancey Thigpen (82) Steve McNair (9) QB Eddie George (27)

DEFENSE

ΤE

LT

Pratt Lyons (98) IT Gary Walker (96) Henry Ford (92) RT RE James Roberson (90) LLB Lonnie Marts (51) MLB Joe Bowden (58) Eddie Robinson (55) RLB Denard Walker (25) LCB RCB Darryll Lewis (29) SS Blaine Bishop (23) FS Marcus Robertson (31)

Frank Wycheck (89)

SPECIALISTS

Al Del Greco (3) Craig Hentrich (15)

Pro Bowl

All-Pro

GM: Floyd Reese; Head Coach: Jeff Fisher Asst. Coaches: Les Steckel (off. coord.), Gregg Williams (def. coord.), Bart Andrus (off. asst./QB), Greg Brown (DB), O'Neill Gilbert (LB), Jerry Gray (def. asst./nickel), George Henshaw (off. line/TE), Alan Lowry (WR), Mike Munchak (OL), Rex Norris (DL), Russ Purnell (ST), Sherman Smith (RB), Steve Watterson (strength & rehab.)

AMERICAN FOOTBALL CONFERENCE STANDINGS

AFC EAST	w	L	Т	Pct
N.Y. Jets	12	4	0	.625
* Miami	10	6	0	.625
* Buffalo	10	6	0	.625
* New England	9	7	0	.563
Indianapolis	3	13	0	.188
AFC CENTRAL	W	L	Т	Pct
Jacksonville	11	5	0	.688
Tennessee	8	8	0	.500
Pittsburgh	7	9	0	.438
Baltimore	6	10	0	.375
Cincinnati	3	13	0	.188
AFC WEST	W	L	Т	Pct
Denver	14	2	0	.875
Oakland	8	8	0	.500
Seattle	8	8	0	.500
Kansas City	7	9	0	.438
San Diego	5	11	0	.313

NATIONAL FOOTBALL CONFERENCE STANDINGS

NFC EAST	W	L	Т	Pct
Dallas	10	6	0	.625
* Arizona	9	7	0	.563
N.Y. Giants	8	8	0	.500
Washington	6	10	0	.375
Philadelphia	3	13	0	.188
NFC CENTRAL	W	L	Т	Pct
Minnesota	15	1	0	.938
 * Green Bay 	11	5	0	.688
Tampa Bay	8	8	0	.500
Detroit	5	11	0	.313
Chicago	4	12	0	.250
NFC WEST	W	L	Т	Pct
Atlanta	14	2	0	.875
 * San Francisco 	12	4	0	.750
New Orleans	6	10	0	.375
Carolina	4	12	0	.250
St. Louis	4	12	0	.250

1997 SEASON (8-8 REGULAR SEASON, O-O PLAYOFFS) · 3RD PLACE AFC CENTRAL

DATE	OPPONENT	SCORE	W/L	ATT
Aug. 31	OAKLAND	24-21*	W	30,171
Sep. 7	at Miami	13-16*	L	64,439
Sep. 14	BYE			
Sep. 21	BALTIMORE	10-36	L	17,737
Sep. 28	at Pittsburgh	24-37	L	57,507
Oct. 5	at Seattle	13-16	L	49,897
Oct. 12	CINCINNATI	30-7	W	17,071
Oct. 19	WASHINGTON	28-14	W	31,042
Oct. 26	at Arizona	41-14	W	44,030
Nov. 2	JACKSONVILLE	24-30	L	27, 208
Nov. 9	NY GIANTS	10-6	W	26,744
Nov. 16	at Jacksonville	9-17	L	70,070
Nov. 23	BUFFALO	31-14	W	23,571
Nov. 27	at Dallas	27-14	W	63,421
Dec.4	at Cincinnati	14-41	L	49,086
Dec. 14	at Baltimore	19-21	L	60,558
Dec. 21	PITTSBURGH	16-6	W	50,677
* Overtime				
		TITANS	3	OPP

	TITANS	OPP
Total First Downs	288	292
Rushing	130	79
Passing	136	193
Penalty	22	20
3rd Down: Made/Att	92/219	80/205
3rd Down Pct.	42.0	39.0
4th Down: Made/Att	9/14	9/20
4th Down Pct.	64.3	45.0
Possession Avg.	31:27	28:33
Total Net Yards	4919	5231
Avg. Per Game	307.4	326.9
Total Plays	993	992
Avg. Per Play	5.0	5.3
Net Yards Rushing	2414	1573
Avg. Per Game	150.9	98.3
Total Rushes	541	414
Net Yards Passing	2505	3658
Avg. Per Game	156.6	228.6
Sacked/Yards Lost	32/199	35/240
Gross Yards	2704	3898
Att./Comp.	420/220	543/321
Completion Pct.	52.4	59.1
Had Intercepted	13	14
Punts/Average	74/41.6	69/43.6
Net Punting Avg.	74/35.3	69/38.0
Penalties/Yards	103/814	94/830
Fumbles/Ball Lost	31/13	32/18
Touchdowns	36	35
Rushing	17	12
Passing	15	21
Returns	4	2

BY PERIODS		1	2		3	4 O'	Т	PTS
Oilers		74	107	5	5 9	4	3	333
Opponents		54	93	7	7 8	3	3	310
SCORING	TD	RU	PA	RT	PAT	FG	S	TP
Del Greco	0	0	0	0	32/32	27/35	0	113
McNair	8	8	0	0			0	48
E. George	7	6	1	0			0	44
Wycheck	4	0	4	0			0	25
Davis	4	0	4	0			0	24
Sanders	3	0	3	0			0	18
Thomas	3	3	0	0			0	18
Robertson	2	0	0	2			0	12
Kent	1	0	1	0			0	6
D. Lewis	1	0	0	1			0	6
Norgard	1	0	1	0			0	6
Russell	1	0	1	0			0	6
D. Walker	1	0	0	1			0	6
Oilers	36	17	15	7	32/32	27/35	0	333
Opponents	35	12	21	2	34/34	22/30	0	310

2-Pt Conversions: E. George, Wycheck, Oilers 2-4, Opponents 0-1

PASSING
McNair
Krieg
Ritchey
Davis
Oilers
Opponents

RUSHING	No	Yds	Avg	Lg	TD
E. George	357	1399	3.9	30	6
McNair	101	674	6.7	47	8
Thomas	67	310	4.6	25t	3
Harmon	8	30	3.8	14	0
Roby	1	12	12.0	12	0
Ritchey	1	6	6.0	6	0
Krieg	4	-2	5	0	0
Mason	1	-7	-7.0	-7	0
Sanders	1	-8	-8.0	-8	-
Oilers	541	2414	4.5	47	17
Opponents	414	1573	3.8	77t	12

RECEIVING	No	Yds	Avg	Lg	TD
Wycheck	63	748	11.9	42	4
Davis	43	564	13.1	46	4
Sanders	31	498	16.1	55t	3
Harmon	16	189	11.8	27	0
Mason	14	186	13.3	38	0
Thomas	14	111	7.9	22	0
Roan	12	159	13.3	26	0
Russell	12	141	11.8	23	1
E. George	7	44	6.3	15	1
Kent	6	55	9.2	19	1
R. Lewis	1	7	7.0	7	0
Norgard	1	2	2.0	2t	1
Oilers	220	2704	12.3	55t	15
Opponents	321	3898	12.1	59t	21
INTERCEPTIONS	No	Yds	Avg	Lg	TD
Pohortson	5	127	25.4	/Ω	

INTERCEPTIONS	No	Yds	Avg	Lg	TD
Robertson	5	127	25.4	48	0
D. Lewis	5	115	23.0	47t	1
D. Walker	2	53	26.5	39t	1
R. Jones	1	24	24.0	24	0
Bowden	1	9	9.0	9	0
Bishop	0	0	0.0	0	0
Oilers	14	328	23.4	48	2
Opponents	13	48	3.7	24	0

PUNTING	No	Yds	Avg	Net	TB	In	Lg	В
Roby	73	3049	41.8	35.6	1	25	59	0
Del Greco	1	32	32.0	12.0	1	0	32	0
Oilers	74	3081	41.6	35.3	2	25	59	0
Opponents	69	3007	43.6	38.0	7	22	64	0

PUNT RETURNS	NO	FC	Yds	Avg	Lg	ID
Gray	17	10	144	8.5	30	0
Mason	13	3	95	7.3	29	0
Archie	1	0	5	5.0	5	0
Robertson	1	0	0	0.0	0	0
Oilers	32	13	244	7.6	30	0
Opponents	36	23	430	11.9	52	0
KICKOFF RETUR	NS	No	Yds	Avg	Lg	TD

Opponents	71	1528	21.5	51	0
Oilers	58	1150	19.8	54	0
Wycheck	1	3	3.0	3	0
Layman	1	5	5.0	5	0
Harmon	1	16	16.0	16	0
Roan	2	20	10.0	12	0
Archie	2	24	12.0	15	0
Gray	8	185	23.1	33	0
Thomas	17	346	20.4	33	0
Mason	26	551	21.2	54	0

Opponents		1320	21.5	31	U
FIELD GOALS	1-19	20-29	30-39	40-49	50 +
Del Greco	2/2	6/6	10/11	7/14	2/2
Oilers	2/2	6/6	10/11	7/14	2/2
Opponents	0/0	7/9	8/9	7/11	0/1

Del Greco: (30G, 37G, 33G) (24G, 37G, 43N) (45G, 41N) (43N, 37G, 47G, 26G) (37G, 43G) (40N, 47G, 45G, 19G) () (52G, 42G) (33N, 36G, 41N) (31G, 44N) (41N, 35G) (51G) (29G, 19G) () (25G, 40G) (34G, 29G, 26G)

Opponents: (46N) (25N, 23G, 22G, 29G) (38G, 46N, 42G, 49G, 34G, 36G) (48N, 48G, 25G, 44G) (38G) () (43N) () (30G, 30G, 37G) (42G, 40G) (23G) (36B) () (26G, 40G) (50B, 27B) (23G, 36G)

SACKS

Holmes 7.0, G. Walker 7.0, Ford 5.0, Bowden 2.5, Lyons 2.5, Evans 2.0, Hall 2.0, Roberson 2.0, Bishop 1.5, S. Jackson 1.0, L. Jones 1.0, Marts 1.0, Stewart 0.5

Oilers 35.0, Opponents 32.0

TACKLES (Solo-Assists-Total)

Wortham (61-36-97), Bowden (53-31-84), Bishop 68-14-82), D. Walker (56-12-68), Robertson (44-18-62), Lewis (48-11-59), Ford (38-12-50), Marts 39-11-50), G. Walker 31-13-44), Jackson (34-7-41), Cook (25-8-33), Holmes (28-5-33), Stewart (26-6-32), Evans (23-3-26), L. Jones (21-5-26), Roberson (16-9-25), Lyons (12-8-20), Barnes (9-2-11), Dorsett (5-3-8), Hall (6-2-8), Robinson (7-1-8), McCullough (40-04), Halapin (3-0-3), R. Jones (2-0-2), Killens (1-0-1), Thomas (1-0-1)

Team Totals: 661-217-878

USUAL S	STARTING	LINEUP

OFFENSE WR Chris Sanders (81) LT Brad Hopkins (72) LG Bruce Matthews (74) C Mark Stepnoski (53) RG Kevin Donnalley (77) RT Jon Runyan (75) TE Frank Wycheck (88) WR Willie Davis (84) QB Steve McNair (9)

Eddie George (27)

Michael Roan (80)

DEFENSE

HB

Anthony Cook (78) IT Gary Walker (96) Henry Ford (92) RT RE James Roberson (90) LLB Joe Bowden (58) MLB Barron Wortham (52) Lonnie Marts (56) RLB Denard Walker (25) RCB Darryll Lewis (29) Blaine Bishop (23) SS Marcus Robertson (31) FS

SPECIALISTS

K Al Del Greco (3) P Reggie Roby (7)

Pro Bowl All-Pro

AFC EAST

NEC EAST

GM: Floyd Reese; Head Coach: Jeff Fisher Asst. Coaches: Les Steckel (off. coord./QB), Gregg Williams (def. coord.), Bart Andrus (off. asst./qual. control), Greg Brown (DB), O'Neill Gilbert (LB), Jerry Gray (def. asst./qual. control), George Henshaw (off. line/TE), Alan Lowry (WR), Mike Munchak (OL), Rex Norris (DL), Russ Purnell (ST), Sherman Smith (RB), Steve Watterson (strength & rehab.)

AMERICAN FOOTBALL CONFERENCE STANDINGS

New England	10	6	0	.625
* Miami	9	7	0	.563
N.Y. Jets	9	7	0	.563
Buffalo	6	10	0	.375
Indianapolis	3	13	0	.188
AFC CENTRAL	W	L	Т	Pct
Pittsburgh	11	5	0	.688
 Jacksonville 	11	5	0	.688
Tennessee	8	8	0	.500
Cincinnati	7	9	0	.438
Baltimore	6	9	1	.406
AFC WEST	W	L	Т	Pct
Kansas City	13	3	0	.813
* Denver	12	4	0	.750
Seattle	8	8	0	.500
Oakland	4	12	0	.250
San Diego	4	12	0	250

NATIONAL FOOTBALL CONFERENCE STANDINGS

NFC EAST	VV	L		PCt
N.Y. Giants	10	5	1	.656
Washington	8	7	1	.531
Philadelphia	6	9	1	.406
Dallas	6	10	0	.375
Arizona	4	12	0	.250
NFC CENTRAL	W	L	Т	Pct
Green Bay	13	3	0	.813
 * Tampa Bay 	10	6	0	.625
* Detroit	9	7	0	.563
* Minnesota	9	7	0	.563
Chicago	4	12	0	.250
NFC WEST	W	L	Т	Pct
San Francisco	13	3	0	.813
Carolina	7	9	0	.438
Atlanta	7	9	0	.438
New Orleans	6	10	0	.375
St. Louis	5	11	0	.313

Att	Cmp	Pct	Yards	Yds/Att	TD	Int	Lg	Sk/Yds	Rating
415	216	52.0	2665	6.42	14	13	85t	31/190	70.4
2	1	50.0	2	1.0	0	0	2	0/0	56.3
2	2	100.0	15	7.5	0	0	11	1/9	97.9
1	1	100.0	22	22.0	1	0	22t	0/0	158.3
420	220	52.4	2704	6.44	15	13	55t	32/199	71.6
543	321	59.1	3898	7.18	21	14	59t	35/240	83.4

1996 SEASON (8-8 REGULAR SEASON, 0-0 PLAYOFFS) · 3RD PLACE AFC CENTRAL (TIED)

		115	ול חבנ	7,1-1-		REDULAR SEAS	on, o c	LLA	TOIL	אנב נכ
DATE	OPPONEN	т	SCORE	W/L	ATT	RECEIVING	No	Yds	Avg	Lg
Sep. 1	KANSAS C		19-20	L	27,725	Wycheck	53	511	9.6	29
Sep. 8	at Jackson		34-27	w	66,468	Sanders	48	882	18.4	83t
Sep. 15	BALTIMOR		29-13	W	20,082	Harmon	42	488	11.6	43
	BYE	_	29-13	v v	20,002	Davis	39	464	11.9	49
Sep. 22			40.00		=0.000					
Sep. 29	at Pittsburg		16-30	L	58,608	Russell	34	421	12.4	29
Oct. 6	at Cincinna	tı	30-27*	W	44,680	George	23	182	7.9	17
Oct. 13	at Atlanta		23-13	W	35,401	Thomas	13	128	9.8	33
Oct. 20	PITTSBUR	GH	23-13	W	50,337	Floyd	10	145	14.5	63t
Oct. 27	SAN FRAN	CISCO	9-10	L	53,664	R. Lewis	7	50	7.1	18
Nov. 3	at Seattle		16-23	L	36,320	Wilson	2	24	12.0	14
Nov. 10	at New Orle	ane	31-14	w	34,121	Norgard	1	1	1.0	1t
Nov. 17	MIAMI	alis	20-23	L		Oilers	272	3296	12.1	83t
					47,358					
Nov. 24	CAROLINA		6-31	L	20,107	Opponents	312	3467	11.1	86t
Dec. 1	at NY Jets		35-10	W	21,731					
Dec. 8	JACKSON\	/ILLE	17-23	L	20,196	INTERCEPTIONS	No	Yds	Avg	Lg
Dec. 15	CINCINNA	TΙ	13-21	L	15,131	D.Lewis	5	103	20.6	53
Dec. 22	at Baltimore	Э	24-21	W	52,704	Robertson	4	44	11.0	27
* Overtime					, -	Dishman	1	7	7.0	7
						Bishop	1	6	6.0	6
			TITAN	IC 21	OPP	Robinson	1	2	2.0	2
Tatal Circt C										
Total First D				87	271	Oilers	12	162	13.5	53
Rushing				10	78	Opponents	15	222	14.8	42t
Passing	1			57	169					
Penalty			:	20	24	PUNTING No	Yds Av	g Ne	t TB	In Lg
3rd Dow	vn: Made/Att		79/20	06	70/199	Roby 67	2973 44.4	4 38.0	7	25 68
3rd Dow			38		35.2	Oilers 68	2973 43.			25 6
	vn: Made/Att		7/		4/12	Opponents 75	3073 41.0			16 6
						Opponents 75	5075 41.0		. 0	10 0
4th Dow			63		33.3	DUNT DETUNE	la 50	V-I	A	
Possession	•		32:		27:58		lo FC	Yds	Avg	Lg
Total Net Ya	ırds		504	48	4610		22 15	205	9.3	40
Avg. Pe	r Game		315	.5	288.1	Floyd	7 3	74	10.6	32
Total Pla				72	956		29 18	279	9.6	40
Avg. Pe				.2	4.8		31 14	251	8.1	46
Net Yards R			19		1385					
Ava. Pe			121		86.6	KICKOFF RETURNS	S No	Yds	Avg	Lq
9					397			1224	24.5	
Total Ru				75 20		Gray	50			88
Net Yards P			309		3225	Thomas	5	80	16.0	35
Avg. Pe			193	3.6	201.6	Harmon	4	69	17.3	20
Sacked/	/Yards Lost		34/19	98	35/242	Archie	2	24	12.0	13
Gross Y	'ards		329	96	3467	McKeehan	2	6	3.0	6
Att./Con			463/2		524/312	Wycheck	2	5	2.5	5
Complet			58		59.5	Roan	1	13	13.0	13
	ercepted			15	12	Oilers	66	1421	21.5	88
			68/43		75/41.0		78	1675	21.5	47
Punts/Avera						Opponents	10	1010	41.0	41
Net Punting			68/38		75/35.1	FIEL D 4 5 1 1 5				40
Penalties/Ya			91/8		88/672	FIELD GOALS	1-19	20-29	30-39	40-49
Fumbles/Ba			26/		29/14	Del Greco	0/0	7/7	14/16	10/12
Touchdown				35	35	Oilers	0/0	7/7	14/16	10/12
Rushing	3			12	5	Opponents	0/0	6/7	13/16	6/9
Passing			:	22	24					
Returns				1	6	Del Greco: (34G, 44	G, 33G. 220	6, 55N) ((32G. 29	G) (41G
				•	3	(47N) (40G, 32G, 49				
BY PERIOD	S 1	2	3	4 0	T PTS	(38G, 56G, 39G) (35				
Oilers	105	79	67	91	3 345	45G) () (44N, 27G) (JG, JJG)
	64	79 78			0 319	Opponents: (35G, 4				360 0
Opponents	04	10	40 1	49	0 319					
econino	TD DU	DA	DT 54-	F0	e T	(42G, 31G, 40G) () (
SCORING Dal Crass	TD RU	PA	RT PAT	FG	S TP	44G, 23N) (29G, 490		, 440, 2	(49) (49	(JUG)
Del Greco	0 0	0	0 35/35	32/38	0 131	34G, 38G, 31G) (47I	N) ()			
George	8 8	0	0		0 48					
Davis	6 0	6	0		0 36	SACKS				
Wycheck	6 0	6	0		0 36	Cook 7.5, Barrow 6.0), Walker 5.5	, Young	4.0, Boy	wden 3.0,
Sanders	4 0	4	0		0 24	erson 3.0, Jackson 2				
Harmon	3 1	2	0		0 18	Oilers 35.0, Oppone			, 10	
McNair	2 2	0	0		0 10	2 20.0, oppoin	5 7.0			
						TA CK! FO (0-1- 1	alata Taran			
Russell	2 0	2	0		0 12	TACKLES (Solo-As		00.405	D. I	/== ^
Floyd	1 0	1	0		0 6	Bishop (73-36-109),				
D. Lewis	1 0	0	1		0 6	Wortham (49-29-78)				
Norgard	1 0	1	0		0 6	Dishman (42-15-57),	Jackson (36	6-9-45).	Walker (30-15-45
Thomas	1 1	0	0		0 6	Cook (25-19-44), Fo				
Jackson	0 0	0	0		1 2	(15-11-26), Roberson				
	0 0	0	0			(4-7-11), Mix (6-2-8),				
Team				20/00						
Oilers	35 12	22	1 35/35		2 345	Barnes (3-1-4), Hala		วนเเปท (1	ı-∪-1), A	. Smith (U
Opponents 2-Pt Conver	35 5	24 's 0-0, 0	6 32/32 Opponents		0 319	Team Totals: 596-2	o#-063			
RUSHING		No			g TD					
George		335			6 8					
McNair		31			4t 2					
Thomas		49			4t 1					
Harmon		29			25 1					
Chandler		28			6 0					
Davis		1			5 0					
Wycheck		2	3	1.5	3 0					
Oilers		475			6 12					
Opponents		397			6 5					
PASSING	Att					is/Att TD	Int	Lg	Sk/Yds	Ratir
AUUING	All		zinp		uiuo II	ID ID	1111	- 9	UN IUS	
Chandler	320		184 5	7.5	2099	6.56 16	11	63t	25/153	79

Opponents

Oilers

463

58.7

2099 1197

3296

3467

7.12

6.62

22

15

USUAL STARTING LINEUP OFFENSE WR Chris Sanders (81) LT Brad Hopkins (72) Bruce Matthews (74) **C** RG Mark Stepnoski (53) Kevin Donnalley (77) RT Irv Eatman (75) Roderick Lewis (88) WR Willie Davis (86) Chris Chandler (12) QB Steve McNair (9) RB Eddie George (27) FΒ Frank Wycheck (89) Anthony Cook (78) LE LT Gary Walker (96) RT Henry Ford (92) RE Robert Young (99) LLB Joe Bowden (58) Barron Wortham (52) MLB RLB Micheal Barrow (56) LCB Cris Dishman (28) **RCB** Darryll Lewis (29) Blaine Bishop (23) SS Marcus Robertson (31) **SPECIALISTS** Al Del Greco (3) Reggie Roby (7) ADDITIONAL PRO BOWL (SPECIAL TEAMS) John Henry Mills Pro Bowl All-Pro GM: Floyd Reese; Head Coach: Jeff Fisher Asst. Coaches: Jerry Rhome (off. coord.), Steve Sidwell (def. coord.), Dick Coury (off. asst./passing game), Alan

AMERICAN FOOTBALL CONFERENCE STANDINGS

rehab.), Gregg Williams (LB)

Lowry (def. asst./qual. control), Mike Munchak (off. asst./

qual. control), Rex Norris (DL), Rod Perry (DB), Russ Purnell (ST), Warren "Rennie" Simmons (OL), Sherman Smith (RB), Les Steckel (WR/TE), Steve Watterson (strength &

AFC EAST w New England 11 0 .688 Buffalo 10 0 .625 6 * Indianapolis 0 .563 Miami 0 .500 N.Y. Jets 0 **T** 15 .063 AFC CENTRAL W Pct Pittsburgh .625 10 Jacksonville 9 0 .563 Cincinnati 0 .500 8 8 .500 Houston 8 Baltimore 0 .250 AFC WEST w Pct Denver 13 0 .813 Kansas City 0 .563 San Diego 0 500 Oakland 9 0 .438

NATIONAL FOOTBALL CONFERENCE STANDINGS

.438

NFC EAST	W	L	Т	Pct
Dallas	10	6	0	.625
 * Philadelphia 	10	6	0	.625
Washington	9	7	0	.563
Arizona	7	9	0	.438
N.Y. Giants	6	10	0	.375
NFC CENTRAL	W	L	Т	Pct
Green Bay	13	3	0	.813
 Minnesota 	9	7	0	.563
Chicago	7	9	0	.438
Tampa Bay	6	10	0	.375
Detroit	5	11	0	.313
NFC WEST	W	L	Т	Pct
Carolina	12	4	0	.750
 * San Francisco 	12	4	0	.750
St. Louis	6	10	0	.375
Atlanta	3	13	0	.188
New Orleans	3	13	0	.188

* Wild Card for Playoffs

Seattle

83t

34/198

35/242

83.0

85.0

1995 SEASON (7-9 REGULAR SEASON, 0-0 PLAYOFFS) · 2ND PLACE AFC CENTRAL (TIED)

DATE	OPPONENT	SCORE	W/L	ATT
Sep. 3	at Jacksonville	10-3	W	72,363
Sep. 10	PITTSBURGH	17-34	L	44,122
Sep. 17	CLEVELAND	7-14	L	36,077
Sep. 24	at Cincinnati	38-28	W	46,332
Oct. 1	JACKSONVILLE	16-17	L	36,346
Oct. 8	at Minnesota	17-23*	L	56,430
Oct. 15	BYE			
Oct. 22	at Chicago	32-35	L	63,545
Oct. 29	TAMPA BAY	19-7	W	31,489
Nov. 5	at Cleveland	37-10	W	57,881
Nov. 12	CINCINNATI	25-32	L	32,998
Nov. 19	at Kansas City	13-20	L	77,576
Nov. 26	DENVER	42-33	W	36,113
Dec. 3	at Pittsburgh	7-21	L	56,013
Dec. 10	DETROIT	17-24	L	35,842
Dec. 17	NY JETS	23-6	W	35,873
Dec. 24	at Buffalo	28-17	W	45,253
* Overtime				
		TITAN	S	OPP

	TITANS	OPP
Total First Downs	295	267
Rushing	109	85
Passing	157	157
Penalty	29	25
3rd Down: Made/Att	99/228	71/212
3rd Down Pct.	43.4	33.5
4th Down: Made/Att	7/12	5/15
4th Down Pct.	58.3	33.3
Possession Avg.	32:12	27:48
Total Net Yards	4905	4651
Avg. Per Game	306.6	290.7
Total Plays	1046	983
Avg. Per Play	4.7	4.7
Net Yards Rushing	1664	1526
Avg. Per Game	104.0	95.4
Total Rushes	478	400
Net Yards Passing	3241	3125
Avg. Per Game	202.6	195.3
Sacked/Yards Lost	32/271	30/200
Gross Yards	3512	3325
Att./Comp.	536/314	553/289
Completion Pct.	58.6	52.3
Had Intercepted	18	21
Punts/Average	79/40.3	86/42.4
Net Punting Avg.	79/34.6	86/36.1
Penalties/Yards	98/791	118/962
Fumbles/Ball Lost	36/20	28/17
Touchdowns	38	38
Rushing	12	11
Passing	22	24
Returns	4	3

BY PERIODS		1	2		3	4 U	1	PIS
Oilers		70	103	8	5 9	0	0	348
Opponents		83	98	3	6 10	1	6	324
SCORING	TD	RU	PA	RT	PAT	FG	S	TP
Del Greco	0	0	0	0	33/33	27/31	0	114
Sanders	9	0	9	0			0	54
Jeffires	8	0	8	0			0	48
R. Thomas	7	5	2	0			0	44
Butts	4	4	0	0			0	24
Chandler	2	2	0	0			0	14
Wycheck	2	1	1	0			0	12
Bishop	1	0	0	1			0	6
Cecil	1	0	0	1			0	6
D. Lewis	1	0	0	1			0	6
T. McNair	1	0	1	0			0	6
Robinson	1	0	0	1			0	6
Seabron	1	0	1	0			0	6
Cook	0	0	0	0			1	2
Oilers	38	12	22	4	33/33	27/31	1	348
Opponents	38	11	24	3	35/35	19/24	2	324

2-Pt Conversions: Chandler, R. Thomas, Oilers 2-5, Opponents 0-2

RUSHING	No	Yds	Avg	Lq	TD
R. Thomas	251	947	3.8	74t	5
Brown	86	293	3.4	21	0
Butts	71	185	2.6	9	4
T. McNair	19	136	7.2	22	0
Chandler	28	58	2.1	9	2
S. McNair	11	38	3.5	13	0
Furrer	8	20	2.5	11	0
Hannah	1	5	5.0	5	0
Wycheck	1	1	1.0	1t	1

Sanders	2	-19	-9.5	-6
Oilers	478	1664	3.5	74t
Opponents	400	1526	3.8	60t
RECEIVING	No	Yds	Avg	Lg
Jeffires	61	684	11.2	35t
T. McNair	60	501	8.4	25
Wycheck	40	471	11.8	36t
R. Thomas	39	204	5.2	19
Sanders	35	823	23.5	76t
Russell	24	321	13.4	57
R. Lewis	16	116	7.3	16
Seabron	12	167	13.9	34
Hannah	10	142	14.2	42
Roan	8	46	5.8	11
Brown	6	16	2.7	7
Butts	2	10	5.0	10
Lundy	1	11	11.0	11
Oilers	314	3512	11.2	76t
Opponents	289	3325	11.5	76t
INTERCEPTIONS	No	Yds	Avg	Lq
D. Lewis	6	145	24.2	98t
Cecil	3	35	11.7	20t
Dishman	3	17	5.7	17
Barnes	2	6	3.0	6
Harris	2	0	0.0	0
Jackson	2	0	0.0	0
Bishop	1	62	62.0	62t
Robinson	1	49	49.0	49t
Davidson	1	3	3.0	3
Oilers	21	317	15.1	98t
Opponents	18	265	14.7	32t

PUNTING	No	Yds	Avg	Net	ТВ	In	Lg	В
Camarillo	77	3165	41.1	34.8	8	26	60	1
Del Greco	1	15	15.0	15.0	0	0	15	0
Oilers	79	3180	40.3	34.6	8	26	60	1
Opponents	86	3645	42.4	36.1	10	29	58	0

O FC Yds AV	g Lg ID	_
0 20 303 10.	1 20 0	
5 1 36 7.	2 11 0	
5 21 339 9.	7 20 0	
5 17 288 8.	2 72t 1	
5 21 339 9.	7 20	0

KICKOFF RETURNS	No	Yds	Avg	Lg	TD
Gray	53	1183	22.3	54	0
R. Thomas	3	48	16.0	23	0
Butts	2	14	7.0	14	0
Lundy	2	28	14.0	17	0
Barnes	1	-4	-4.0	-4	0
Bowden	1	6	6.0	6	0
R. Lewis	1	5	5.0	5	0
Wortham	1	3	-3.0	-3	0
Oilers	64	1277	20.0	54	0
Opponents	78	1467	18.8	47	0

FIELD GOALS	1-19	20-29	30-39	40-49	50+
Del Greco	3/3	3/3	8/8	10/12	3/5
Oilers Opponents	3/3 0/0	3/3 7/7	8/8 5/7	10/12 6/8	3/5 1/2

Del Greco: (19G) (43G) (41N) (29G, 53G, 32G, 52N) (19G, 50G, 44G) (46N, 39G) (19G, 45G, 41G, 50N, 39G) (44G, 45G, 37G) (40G, 34G, 34G, 23G) () () () (47G) (49G, 53G, 24G) (39G,

Opponents: (36N, 26G) (42G, 40G) () () (22G) (38G) (28G, 22G, 47G, 35G) (38N) (50N, 20G) (33G, 49G, 27G) (47G, 21G) (56G, 48N, 35G) () (36G, 49N) () (44G)

SACKS
Cook 4.5, Ford 4.5, Robinson 3.5, Barrow 3.0, Walker 2.5, Davidson 2.0, Montgomery 2.0, Bishop 1.5, McGhee 1.5, Bowden 1.0, Childress 1.0, Jackson 1.0, D. Lewis 1.0. Wortham 1.0 Oilers 30.0, Opponents 32.0

TACKLES (Solo-Assists-Total)
Bishop (75-22-97), Barrow (54-32-86), Robinson (48-24-72), Cecil (44-16-60), D. Lewis (50-8-58), Dishman (48-10-58), Bowden (38-13-51), Montgomery (26-20-46), Ford (27-16-43), Wortham (23-15-38), Walker (22-10-32), Davidson (16-16-32), Barnes (21-2-23), Cook (13-9-22), Jackson (17-4-21), O. Harris (10-9-19), Veasey (14-3-17), Childress (8-7-15), A. Smith (5-2-7), McGhee (4-3-7), T. Hunter (6-0-6), Evans (2-1-3), Robertson (2-0-2), Hall(1-1-2), Logan (1-0-1)
Team Totals: 575-243-818

PASSING	Att	Cmp	Pct	Yards	Yds/Att	TD	Int	Lg	Sk/Yds	Rating
Chandler	356	225	63.2	2460	6.91	17	10	76t	21/173	87.8
Furrer	99	48	48.5	483	4.88	2	7	48	5/35	40.1
McNair	80	41	51.3	569	7.11	3	1	53	6/63	81.7
Camarillo	1	0	0.0	0	0.00	0	0	0	0/0	39.6
Oilers	536	314	58.6	3512	6.55	22	18	76t	32/271	77.9
Opponents	553	289	52.3	3325	6.01	24	21	76t	30/200	69.3

USUAL STARTING LINEUP

OFFENS	iE .
WR	Haywood Jeffires (84)
LT	Brad Hopkins (72)
LG	Bruce Matthews (74)
С	Mark Stepnoski (53)
RG	Kevin Donnalley (77)
RT	David Williams (73)
	Irv Eatman (75)
TE	Frank Wycheck (89)
WR	Chris Sanders (81)
QB	Chris Chandler (12)

Rodney Thomas (20)

Todd McNair (48)

DEFENSE

RB

FΒ

> 2 0 0

> 0

0

0

SS	Blaine Bishop (23)
RCB	Darryll Lewis (29)
LCB	Cris Dishman (28)
RLB	Joe Bowden (58)
MLB	Micheal Barrow (56)
LLB	Eddie Robinson (50)
RE	Henry Ford (92)
RT	Glenn Montgomery (94)
	Ray Childress (79)
LT	Gary Walker (86)
	Anthony Cook (78)
LE	Kenny Davidson (90)

Chuck Cecil (26)

SPECIALISTS

Al Del Greco (3) Rich Camarillo (16)

Pro Bowl All-Pro

FS

GM: Floyd Reese; Head Coach: Jeff Fisher

Asst. Coaches: Jerry Rhome (off. coord.), Steve Sidwell (def. coord.), Larry Beightol (OL), Dick Coury (off. asst./passing game), Mike Munchak (off. asst./qual. control), Rex Norris (DL), Clancy Pendergast (def. asst./qual. control), Rod Perry (DB), Russ Purnell (ST), Sherman Smith (RB), Les Steckel (WR/TE), Trooper Taylor (minority intern), Steve Watterson (strength & rehab.), Gregg Williams (LB)

AMERICAN FOOTBALL CONFERENCE STANDINGS AFC FAST w Pct

Buffalo	10	6	0	.625	
* Indianapolis	9	7	0	.563	
* Miami	9	7	0	.563	
New England	6	10	0	.375	
N.Y. Jets	3	13	0	.188	
AFC CENTRAL	W	L	Т	Pct	
Pittsburgh	11	5	0	.688	
Cincinnati	7	9	0	.438	
Houston	7	9	0	.438	
Cleveland	5	11	0	.313	
Jacksonville	4	12	0	.250	
AFC WEST	W	L	Т	Pct	
Kansas City	13	3	0	.813	
* San Diego	9	7	0	.563	
Seattle	8	8	0	.500	
Denver	8	8	0	.500	
Oakland	8	8	0	.500	

NATIONAL FOOTBALL CONFERENCE STANDINGS

NFC EAST	W	L	Т	Pct
Dallas	12	4	0	.750
* Philadelphia	10	6	0	.625
Washington	6	10	0	.375
N.Y. Giants	5	11	0	.313
Arizona	4	12	0	.250
AFC CENTRAL	W	L	Т	Pct
Green Bay	11	5	0	.688
* Detroit	10	6	0	.625
Chicago	9	7	0	.563
Minnesota	8	8	0	.500
Tampa Bay	7	9	0	.438
AFC WEST	W	L	Т	Pct
San Francisco	11	5	0	.688
* Atlanta	9	7	0	.563
St. Louis	7	9	0	.438
Carolina	7	9	0	.438
New Orleans	7	9	0	.438

1994 SEASON (2-14 REGULAR SEASON, 0-0 PLAYOFFS) · 4TH PLACE AFC CENTRAL

DATE	OPPONENT	SCORE	W/L	ATT
Sep. 4	at Indianapolis	21-45	L	47,372
Sep. 11	at Dallas	17-20	L	64,402
Sep. 18	BUFFALO	7-15	L	55,424
Sep. 25	CINCINNATI	20-13	W	44,253
Oct. 3	at Pittsburgh	14-30	L	57,274
Oct. 9	BYE			
Oct. 13	CLEVELAND	8-11	L	50-364
Oct. 24	at Philadelphia	6-21	L	65,233
Oct. 30	at L.A. Raiders	14-17	L	40,473
Nov. 6	PITTSBURGH	9-12*	L	47,822
Nov. 13	at Cincinnati	31-34	L	54,908
Nov. 21	NY GIANTS	10-13	L	53,201
Nov. 27	at Cleveland	10-34	L	65,088
Dec. 4	ARIZONA	12-30	L	39,821
Dec. 11	SEATTLE	14-16	L	31,453
Dec. 18	at Kansas City	9-31	L	79,319
Dec. 24	NY JETS	24-10	W	31,176
* Overtime				
		TITANS	3	OPP

		TITA	NS		OPP
Total First Downs		2	278		275
Rushing			97		112
Passing		1	58		132
Penalty			23		31
3rd Down: Made/Att		78/2	224		80/219
3rd Down Pct.		3	4.8		36.5
4th Down: Made/Att		9.	/18		3/10
4th Down Pct.		5	0.0		30.0
Possession Avg.		29	:06		30:54
Total Net Yards		44	181		4915
Avg. Per Game		28	0.1		307.2
Total Plays		10	36		971
Avg. Per Play			4.3		5.1
Net Yards Rushing		16	82		2120
Avg. Per Game		10	5.1		132.5
Total Rushes		4	117		540
Net Yards Passing		27	799		2795
Avg. Per Game		17	4.9		174.7
Sacked/Yards Lost		65/4	17		31/168
Gross Yards		32	216		2963
Att./Comp.		554/2	274	4	00/221
Completion Pct.		4	9.5		55.3
Had Intercepted			17		14
Punts/Average		96/4	2.9	8	32/42.0
Net Punting Avg.		96/3	6.4	8	32/36.9
Penalties/Yards		115/9		1	02/807
Fumbles/Ball Lost		42	/25		20/12
Touchdowns			25		37
Rushing			10		17
Passing			13		18
Returns			2		2
BY PERIODS 1	2	3	4	ОТ	PTS

DI I EIGODO					•		•	
Oilers		45	56	2	5 10	0	0	226
Opponents		57	122	6	0 11	0	3	352
SCORING	TD	RU	PA	RT	PAT	FG	S	TP
Del Greco	0	0	0	0	18/18	16/20	0	66
Jeffires	6	0	6	0			0	42
G. Brown	5	4	1	0			0	30
White	4	3	1	0			0	24
Givins	2	0	1	1			0	12
Slaughter	2	0	2	0			0	12
Tolliver	2	2	0	0			0	12
Carter	1	0	1	0			0	6
Coleman	1	0	1	0			0	6
Dishman	1	0	0	1			0	6
Richardson	1	1	0	0			0	6
R. Brown	0	0	0	0			0	2
Lathon	0	0	0	0			1	2
Oilers	25	10	13	2	18/18	16/20	1	226
Opponents	37	17	18	2	34/35	30/31	1	352

2-Pt Conversions: Jeffires 3, R. Brown, Oilers 4-7, Opponents 2-2

400

Opponents

RUSHING	No	Yds	Avg	Lg	TD
White	191	757	4.0	33	3
G. Brown	169	648	3.8	18	4
Richardson	30	217	7.2	18	1
Tolliver	12	37	3.1	10	2
Carlson	10	17	1.7	6	0
Tillman	2	12	6.0	9	0
Coleman	1	2	2.0	2	0
Wellman	1	-3	-3.0	-3	0
Givins	1	-5	-5.0	-5	0
Oilers	417	1682	4.0	33	10
Opponents	540	2120	3.9	52	17

221

55.3

RECEIVING	No	Yds	Avg	Lg	TD
Slaughter	68	846	12.4	57	2
Jeffires	68	783	11.5	50	6
Givins	36	521	14.5	76t	1
White	21	188	9.0	41	1
Coleman	20	298	14.9	81	1
G. Brown	18	194	10.8	24	1
Carter	11	74	6.7	19	1
Wellman	10	112	11.2	25	0
McNair	8	78	9.8	21	0
R. Lewis	4	48	12.0	19	0
R. Brown	4	34	8.5	11	0
Hannah	3	24	8.0	11	0
Maston	2	12	6.0	10	0
Mills	1	4	4.0	4	0
Oilers	274	3216	11.7	81	13
Opponents	221	2963	13.4	55	18
INTERCEPTIONS	No	Yds	Avg	Lg	TD
D. Lewis	5	57	11.4	20	0

INTERCEPTIONS	No	Yds	Avg	Lg	TD
D. Lewis	5	57	11.4	20	0
Dishman	4	74	18.5	38	1
Robertson	3	90	30.0	41	0
Bishop	1	21	21.0	21	0
St. Jackson	1	0	0.0	0	0
Oilers	14	242	17.3	41	1
Opponents	17	188	11.1	41	0

PUNTING	No	Yds	Avg	Net	TB	In	Lg	В
Camarillo	96	4115	42.9	36.4	9	35	58	0
Oilers	96	4115	42.9	36.4	9	35	58	0
Opponents	82	3443	42.0	36.9	7	31	56	0

FUNT KETUKNA	140		ius	Avy	Ly	שו
Givins	37	9	210	5.7	78t	1
Hannah	9	0	58	6.4	13	0
Coleman	2	2	13	6.5	10	0
Dishman	1	0	0	0.0	0	0
Robertson	1	1	0	0.0	0	0
Oilers	50	12	281	5.6	78t	1
Opponents	50	16	438	8.8	82t	1
KICKOEE BETLIB	NS	No	Vde	Δνα	La	TD

KICKOFF RETURNS	No	Yds	Avg	Lg	TD
McNair	23	481	20.9	44	0
Mills	15	282	18.8	34	0
St. Jackson	14	285	20.4	40	0
White	8	167	20.9	28	0
Hannah	5	116	23.2	39	0
Tillman	4	51	12.8	19	0
Bishop	2	18	9.0	11	0
Teeter	2	9	4.5	9	0
Givins	1	27	27.0	27	0
Oilers	74	1436	19.4	44	0
Opponents	48	832	17.3	35	0

FIELD GOALS	1-19	20-29	30-39	40-49	50+
Del Greco	0/0	4/5	4/4	7/8	1/3
Oilers	0/0	4/5	4/4	7/8	1/3
Opponents	0/0	10/10	7/7	11/11	2/3

Del Greco: (55N) (41G) () (45G, 24G) (48N) (29N) (21G, 24G) (52N) (32G, 49G, 38G) (34G) (43G) (42G) (38G) () (48G) (28G, 50G, 42G)

Opponents: (42G) (45G, 29G) (37G, 42G, 48G, 29G, 48G) (21G, 49G) (42G, 25G, 22G) (50N, 35G) () (35G) (50G, 39G, 37G, 40G) (50G, 40G) (26G, 37G) (37G, 23G) (25G, 23G) (40G) (21G) (49G)

SACKS

Lathon 8.5, Childress 6.0, Davidson 6.0, Montgomery 3.0, Barrow 2.5, A. Smith 2.5, Bishop 1.5, St. Jackson 1.0 Oilers 31.0, Opponents 65.0

TACKLES (Solo-Assists-Total)

A. Smith (97-45-142), Bishop (75-37-112), Robertson (80-31-111), Barrow (57-37-94), Childress (49-19-68), Davidson (47-21-68), Dishman (53-13-66), Robinson (41-25-66), Montgomery (45-19-64), D. Lewis (43-12-55), Lathon (36-16-52), McDowell (18-6-24), Wortham (15-7-22), Roberts (15-4-19), Bowden (7-6-13), St. Jackson (10-2-12), Ford (10-1-11), Teeter (7-0-7), Orlando (5-1-6), McCants (3-2-5), Davis (2-0-2), Faryniarz (1-0-1) Team Totals: 716-304-1020

PASSING Sk/Yds Tolliver 240 121 50.4 1287 5.36 6 44 27/166 62.6 Richardson 181 94 51.9 1202 6.64 6 76t 23/136 70.3 6 59 44.7 5.51 15/115 52.2 Carlson 132 727 39.6 **62.5** Camarillo 0.00 0.00 0/0 554 3216 65/417 Oilers 274 49.5 5.81 13 17 81

7.41

2963

USUAL STARTING LINEUP

O L.	<u>-</u>
WR	Haywood Jeffires (80)
WR	Webster Slaughter (84)
LT	Brad Hopkins (72)
LG	John Flannery (55)
С	Bruce Matthews (74)
RG	Kevin Donnalley (77)
RT	David Williams (75)
TE	Pat Carter (85)
WR	Ernest Givins (81)
QB	Billy Joe Tolliver(11)
	Cody Carlson (14)
	Bucky Richardson (7)
RB	Lorenzo White (44)

DEFENSE

RB

OFFENSE

Kenny Davidson (90) LE LT Ray Childress (79) Glenn Montgomery (94) Lamar Lathon (57) RT RE Eddie Robinson (50) MLB Al Smith (54) Micheal Barrow (56) RI B Cris Dishman (28) LCB RCB Darryll Lewis (29) SS Blaine Bishop (23) FS Marcus Robertson (31)

Gary Brown (33)

SPECIALISTS

Al Del Greco (3) Rich Camarillo (16)

Pro Bowl

All-Pro

AFC FAST

GM: Floyd Reese; Head Coach: Jack Pardee (10 games), Jeff Fisher (six games)

Asst. Coaches: Kevin Gilbride (asst. head coach/off.). Dick Coury (off. coord.), Jeff Fisher (def. coord.*), Charlie Baggett (WR), Tom Bettis (DB), Frank Bush (qual. control), Frank Novak (ST/RB), Jim Stanley (DL), Steve Watterson (strength & rehab.), Gregg Williams (LB), Bob Young (OL)

AMERICAN FOOTBALL CONFERENCE STANDINGS

Pct

Miami	10	6	0	.625
* New England	10	6	0	.625
Indianapolis	8	8	0	.500
Buffalo	7	9	0	.438
N.Y. Jets	6	10	0	.375
AFC CENTRAL	W	L	Т	Pct
Pittsburgh	12	4	0	.750
* Cleveland	11	5	0	.688
Cincinnati	3	13	0	.188
Houston	2	14	0	.125
AFC WEST	W	L	Т	Pct
San Diego	11	5	0	.688
 * Kansas City 	9	7	0	.563
L.A. Raiders	9	7	0	.563
Denver	7	9	0	.438
Seattle	6	10	0	.375

NATIONAL FOOTBALL CONFERENCE STANDINGS

NFC EAST	W	L	Т	Pct
Dallas	12	4	0	.750
N.Y. Giants	9	7	0	.563
Arizona	8	8	0	.500
Philadelphia	7	9	0	.438
Washington	3	13	0	.188
NFC CENTRAL	W	L	Т	Pct
Minnesota	10	6	0	.625
 * Green Bay 	9	7	0	.563
* Detroit	9	7	0	.563
* Chicago	9	7	0	.563
Tampa Bay	6	10	0	.375
NFC WEST	W	L	Т	Pct
San Francisco	13	3	0	.813
New Orleans	7	9	0	.438
Atlanta	7	9	0	.438
L.A. Rams	4	12	0	.250

^{*} Wild Card for Playoffs

55

31/168

79.4

14

18

^{*} Coord. for first 10 games; head coach last six games

1993 SEASON (12-4 REGULAR SEASON, O-1 PLAYOFFS) · IST PLACE AFC CENTRAL

DATE	OPPONENT	SCORE	W/L	ATT
Sep. 5	at New Orleans	21-33	L	69,029
Sep.12	KANSAS CITY	30-0	W	59,780
Sep. 19	at San Diego	17-18	L	58,519
Sep. 26	L.A. RAMS	13-28	L	53,072
Oct. 3	BYE			
Oct. 11	at Buffalo	7-35	L	79,613
Oct. 17	at New England	28-14	W	51,037
Oct. 24	CINCINNATI	28-12	W	50,039
Oct. 31	BYE			
Nov. 7	SEATTLE	24-14	W	50,447
Nov. 14	at Cincinnati	38-3	W	42,347
Nov. 21	at Cleveland	27-20	W	71,668
Nov. 28	PITTSBURGH	23-3	W	61,238
Dec. 5	ATLANTA	33-17	W	58,186
Dec. 12	CLEVELAND	19-17	W	58,720
Dec. 19	at Pittsburgh	26-17	W	57,592
Dec. 25	at San Francisco	10-7	W	61,744
Jan. 2	NY JETS	24-0	W	61,040
Jan. 16	KANSAS CITY	20-28	L	64,011
* Overtime				

TITANS Total First Downs 330 Rushing 101 Passing 208	73 184 32 4/208 30.8
Passing 208	184 32 4/208 30.8
	32 4/208 30.8
	4/208 30.8
Penalty 21	30.8
3rd Down: Made/Att 94/211 64	
3rd Down Pct. 44.5	10/04
4th Down: Made/Att 3/12	12/24
4th Down Pct. 25.0	50.0
Possession Avg. 31:48 2	28:12
Total Net Yards 5658	4874
Avg. Per Game 353.6	304.6
Total Plays 1066	1003
Avg. Per Play 5.3	4.9
Net Yards Rushing 1792	1273
Avg. Per Game 112.0	79.6
Total Rushes 409	369
Net Yards Passing 3866	3601
Avg. Per Game 241.6 2	225.1
Sacked/Yards Lost 43./279 52	2/313
Gross Yards 4145	3914
Att./Comp. 614/357 582	2/302
Completion Pct. 58.1	51.9
Had Intercepted 25	296
	/43.7
	/36.9
Penalties/Yards 132/1005 103	3/791
Fumbles/Ball Lost 37/20 3	32/17
Touchdowns 40	26
Rushing 11	9
Passing 23	16
Returns 6	1
BY PERIODS 1 2 3 4 OT	PTS

Opponents		40	73	50	7	5	0	238
SCORING	TD	RU	PA	RT	PAT	FG	s	TP
Del Greco	0	0	0	0	39/40	29/34	0	126
G. Brown	8	6	2	0			0	48
Jeffires	6	0	6	0			0	36
Slaughter	5	0	5	0			0	30
Givins	4	0	4	0			0	24
Duncan	3	0	3	0			0	18
Carlson	2	2	0	0			0	12
White	2	2	0	0			0	12
Childress	1	0	0	1			0	6
Dishman	1	0	0	1			0	6
Harris	1	0	1	0			0	6
Jackson	1	0	0	1			0	6
Lewis	1	0	0	1			0	6
Moon	1	1	0	1			0	6
Orlando	1	0	0	1			0	6
Robertson	1	0	0	1			0	6
Tillman	1	0	1	0			0	6
Wellman	1	0	1	0			0	6
Oilers	40	11	26	6	39/40	29/34	1	368
Opponents	26	9	16	1	25/26	19/28	0	238
BUSHING			No	Vde	- Δν	a L	a	TD

131

75

94

0 368

Oilers

RUSHING	No	Yds	Avg	Lg	TD
G. Brown	195	1002	5.1	26	6
White	131	465	3.5	14	2
Moon	48	145	3.0	35	1
Tillman	9	94	10.4	34	C

PASSING	Att	Cmp	Pct	Yards	Yds/Att	TD	Int	Lg	Sk/Yds	Rating
Moon	520	303	58.3	3485	6.70	21	21	80t	34/218	75.2
Carlson	90	51	56.7	605	6.72	2	4	47	8/53	66.2
Richardson	4	3	75.0	55	13.75	0	0	34	1/8	116.7
Oilers	614	357	58.1	4145	6.75	23	25	80t	43/279	74.2
Opponents	582	302	51.9	3914	6.73	16	26	53t	52/313	63.9

2-4 REUULAK S	EASUN	, U-I	PLAY	01121	. 121
Carlson	14	41	2.9	10t	2
Givins	6	19	3.2	16	0
Maston	1	10	10.0	10	Ō
Richardson	2	9	4.5	11	Ō
Wellman	2	6	3.0	4	0
Coleman	1	1	1.0	1	0
Oilers	409	1792	4.4	35	11
Opponents	369	1273	3.4	29	9
RECEIVING	No	Yds	Avg	Lg	TD
Slaughter	77	904	11.7	41	5
Givins	68	887	13.0	80t	4
Jeffires	66	753	11.4	66t	6
Duncan	41	456	11.1	47	3
White	34	229	6.7	20	0
Wellman	31	430	13.9	44	1
G. Brown	21	240	11.4	38t	2
Coleman	9	129	14.3	25	0
Harris	4	53	13.3	17t	1
R. Brown	2	30	15.0	26	0
Maston	1	14	14.0	14	0
Norgard	1	13	13.0	13	0
Tillman	1	4	4.0	4t	1
Drewrey	1	3	3.0	3	0
Oilers	357	4145	11.6	80t	23
Opponents	302	3914	13.0	53t	16
INTERCEPTIONS	No	Yds	Avg	Lg	TD
Robertson	7	137	19.6	69	0
Dishman	6	74	12.3	30	0
Jackson	5	54	10.8	22t	1
0 1 1	_			001	

Opponents	302	3914	13.0	331	10
INTERCEPTIONS	No	Yds	Avg	Lg	TD
Robertson	7	137	19.6	69	0
Dishman	6	74	12.3	30	0
Jackson	5	54	10.8	22t	1
Orlando	3	68	22.7	38t	1
McDowell	3	31	10.3	13	0
Lewis	1	47	47.0	47t	1
Bishop	1	1	1.0	1	0
Oilers	26	412	15.8	69	3
Opponents	25	309	12.4	42	0

PUNTING	No	Yds	Avg	Net	тв	In	Lg	В
Montgomery	54	2462	45.6	39.1	5	13	77	0
Sullivan (TM)	2	73	36.5	26.5	1	1	37	0
Oilers	56	2535	45.3	38.7	6	14	77	0
Opponents	79	3454	43.7	36.9	13	15	71	1

Diewiey	41	19	2/5	0.7	10	
Oilers	41	19	275	6.7	18	0
Opponents	28	5	249	8.9	30	0
KICKOFF RETU	IRNS	No	Yds	Avg	Lg	TD
Drewrey		15	293	19.5	34	0
Mills		11	230	20.9	37	0
Coleman		3	37	12.3	16	0
G. Brown		2	29	14.5	16	0

Opponents	60	1062	17.7	36	U
FIELD GOALS	1-19	20-29	30-39	40-49	50 +
Del Greco	0/0	13/13	8/9	4/5	4/7
Oilers	0/0	13/13	8/9	4/5	4/7
Onnonente	1/1	6/7	5/6	4/9	3/5

589

19.0

37

Del Greco: (50N) (25G, 22G, 50G) (27G) (52G, 25G) () () () () (33G, 51G, 39G) (39G) (34N, 28G, 30G) (43G, 21G, 28G) (52G, 43G, 56N, 52N, 21G, 36G) (27G, 48G, 49G, 25G) (41N, 34G, 22G, 33G, 21G) (24G) (38G)

Opponents: (28G, 37G, 18G, 47G) (46N) (34G, 34G, 27G, 27G, 36G, 27G) (47N) (54N) (42B) (53G,50G) () (46G) (21G, 44G) (42G) (30G) (53G, 46N, 56N) (26G) (47N, 24B) (36N)

Oilers

Jones 13.0, Fuller 10.0, Childress 9.0, Gl. Montgomery 6.0, L. Williams 3.0, Lathon 2.0, Marshall 2.0, Barrow 1.0, Bishop 1.0, McDowell 1.0, Robinson 1.0, Teeter 1.0, Bowden 1.0

Oilers 52.0, Opponents 43.0

PUNT RETURNS No

TACKLES (Solo-Assists-Total)

Smith (67-28-95), Robertson (62-20-82), Dishman (68-10-78), McDowell (56-19-75), Childress (45-13-58), Robinson (42-15-57), Jackson (45-10-55), S. Jones (42-12-54), Gl. Montgomery (35-10-45), Lathon (29-10-39), Fuller (29-8-37), Marshall (28-9-37), Bowden (19-9-28), Bishop (24-3-27), Barrow (21-5-26), Orlando (16-2-18), L. Williams (8-8-16), Lewis (13-1-14), T. Brown (4-0-4), McCants (4-0-4), Teeter (3-2-5), Hoage (3-0-3) Team Totals: 663-194-857

USUAL STARTING LINEUP

OFFENSE

Haywood Jeffires (84) WR Webster Slaughter (89) WR Brad Hopkins (72) Mike Munchak (63) Bruce Matthews (74) LG С RG Doug Dawson (66) RT David Williams (73) WR Ernest Givins (81)
Curtis Duncan (80) WR Warren Moon (1) RB Gary Brown (33)

Lorenzo White (44)

William Fuller (95) Ray Childress (79) LE LT RT Glenn Montgomery (94) RE Sean Jones (96) LLB Eddie Robinson (50) Al Smith (54) MLB RLB Wilber Marshall (58) LCB Cris Dishman (28) Steve Jackson (24) Bubba McDowell (25) RCB SS Marcus Robertson (31)

SPECIALISTS

Al Del Greco (3) Greg Montgomery (9)

Pro Bowl All-Pro

TD

0

GM: Mike Holovak; **Head Coach:** Jack Pardee **Asst. Coaches:** Kevin Gilbride (off. coord.), Buddy Ryan (def. coord.), Charlie Baggett (WR), Tom Bettis (DB), Frank Bush (qual. control), Ronnie Jones (LB), Frank Novak (RB), Jim Stanley (DL), Steve Watterson (strength & rehab.), Gregg Williams (ST), Bob Young (OL)

AMERICAN FOOTBALL CONFERENCE STANDINGS AFC EAST W Pct

Buffalo	12	4	0	.750
Miami	9	7	0	.563
N.Y. Jets	8	8	0	.500
New England	5	11	0	.313
Indianapolis	4	12	0	.250
AFC CENTRAL	W	L	Т	Pct
Houston	12	4	0	.750
* Pittsburgh	9	7	0	.563
Cleveland	7	9	0	.438
Cincinnati	3	13	0	.188
AFC WEST	W	L	Т	Pct
Kansas City	11	5	0	.688
 * L.A. Raiders 	10	6	0	.625
* Denver	9	7	0	.563
San Diego	8	8	0	.500
Seattle	6	10	0	.375

NATIONAL FOOTBALL CONFERENCE STANDINGS

NFC EAST	W	L	Т	Pct
Dallas	12	4	0	.750
 N.Y. Giants 	11	5	0	.688
Philadelphia	8	8	0	.500
Phoenix	7	9	0	.438
Washington	4	12	0	.250
NFC CENTRAL	W	L	Т	Pct
Detroit	10	6	0	.625
* Minnesota	9	7	0	.563
 * Green Bay 	9	7	0	.563
Chicago	7	9	0	.438
Tampa Bay	5	11	0	.313
NFC WEST	W	L	Т	Pct
San Francisco	10	6	0	.625
New Orleans	8	8	0	.500
Atlanta	6	10	0	.375
L.A. Rams	5	11	0	.313

1992 SEASON (10-6 REGULAR SEASON, 0-1 PLAYOFFS) · 2ND PLACE AFC CENTRAL

DATE	OPPONENT	SCORE	W/L	ATT
Sep. 6	PITTSBURGH	24-29	L	63,713
Sep. 13	at Indianapolis	20-10	W	44,851
Sep. 20	KANSAS CITY	23-20*	W	60,955
Sep. 27	SAN DIEGO	27-0	W	57,491
Oct. 4	BYE			
Oct. 11	at Cincinnati	38-24	W	54,254
Oct. 18	at Denver	21-27	L	74,827
Oct. 25	CINCINNATI	26-10	W	58,701
Nov. 1	at Pittsburgh	20-21	L	58,074
Nov. 8	CLEVELAND	14-24	L	57,348
Nov. 15	at Minnesota	17-13	W	56,726
Nov. 22	at Miami	16-19	L	63,597
Nov. 26	at Detroit	24-21	W	73,711
Dec. 7	CHICAGO	24-7	W	62,193
Dec. 13	GREEN BAY	14-16	L	57,285
Dec. 20	at Cleveland	17-14	W	59,898
Dec. 27	BUFFALO	27-3	W	61,742
Jan. 3 * Overtime	at Buffalo	38-41*	L	75,141

	TITANS	OPP
Total First Downs	339	254
Rushing	101	93
Passing	217	139
Penalty	21	22
3rd Down: Made/Att	72/170	68/194
3rd Down Pct.	42.4	35.1
4th Down: Made/Att	3/9	7/14
4th Down Pct.	33.3	50.0
Possession Avg.	31:09	28:51
Total Net Yards	5655	4211
Avg. Per Game	353.4	263.2
Total Plays	958	907
Avg. Per Play	5.9	4.6
Net Yards Rushing	1626	1634
Avg. Per Game	101.6	102.1
Total Rushes	353	412
Net Yards Passing	4029	2577
Avg. Per Game	251.8	161.1
Sacked/Yards Lost	32/202	50/321
Gross Yards	4231	2898
Att./Comp.	573/373	445/248
Completion Pct.	65.1	55.7
Had Intercepted	23	20
Punts/Average	55/45.2	68/43.2
Net Punting Avg.	55/37.3	68/38.6
Penalties/Yards	111/824	114/886
Fumbles/Ball Lost	28/12	24/11
Touchdowns	41	28
Rushing	10	6
Passing	27	20
Returns	4	2

SCORING	TD	RU	PA	RT	PAT	FG	S	TP
Del Greco	0	0	0	0	41/41	21/27	0	104
Givins	10	0	10	0			0	60
Jeffires	9	0	9	0			0	54
White	8	7	1	0			0	48
Slaughter	4	0	4	0			0	24
L. Harris	2	0	2	0			0	12
G. Brown	1	1	0	0			0	6
Carlson	1	1	0	0			0	6
Childress	1	0	0	1			0	6
Duncan	1	0	1	0			0	6
Fuller	1	0	0	1			0	6
McDowell	1	0	0	1			0	6
Meads	1	0	0	1			0	6
Moon	1	1	0	0			0	6
Oilers	41	10	27	4	41/41	21/27	1	352
Opponents	28	6	20	2	27/28	21/26	0	258

96

80

50

113

89

BY PERIODS

Opponents

81

23

Oilers

RUSHING	No	Yds	Avg	Lg	TD
White	265	1226	4.6	44	7
Moon	27	147	5.4	23	1
G. Brown	19	87	4.6	26	1
Carlson	27	77	2.9	13	1
Givins	7	75	10.7	44	0
Slaughter	3	20	6.7	10	0
L. Harris	1	8	8.0	8	0
Tillman	1	1	1.0	1	0
Richardson	1	-1	-1.0	-1	0
Gr. Montgomery	2	-14	-7.0	0	0
Oilers	353	1626	4.6	44	10
Opponents	412	1634	4.0	67t	6

DE050000					
RECEIVING	No	Yds	Avg	Lg	TD
Jeffires	90	913	10.1	47	9
Duncan	82	954	11.6	72	1
Givins	67	787	11.7	41	10
White	57	641	11.2	69t	1
Slaughter	39	486	12.5	36t	4
L. Harris	35	435	12.4	47	2
Coleman	2	10	5.0	6	0
G. Brown	1	5	5.0	5	0
Oilers	373	4231	11.3	72	27
Opponents	248	2898	11.7	77t	20
INTERCEPTIONS	S No	Yds	Avg	Lg	TD
Gray	6	24	4.0	22	0
McDowell	3	52	17.3	26t	1
Dishman	3	34	11.3	17	0
Jackson	3	18	6.0	18	0
Robertson	1	27	27.0	27	0
A. Smith	1	26	26.0	26	0
Dumas	1	0	0.0	0	0
Graf	1	0	0.0	0	0
Jones	1	0	0.0	0	0
Oilers	20	181	9.1	27	1
Opponents	23	367	16.0	57	0
PUNTING No	Yds A	vg Ne	et TB	In	Lg B

PUNTING	No	Yds	Avg	Net	I IR	In	Lg	<u> </u>
Montgomery	53	2487	46.9	37.3	9	14	66	2_
Oilers	55	2487	45.2	37.3	9	14	66	2
Opponents	68	2939	43.2	38.6	6	23	65	1
PUNT RETUR	RNS	No	FC	Yds	Avg	Lg		TD
Slaughter		20	8	142	7.1	20)	0
Coleman		7	4	35	5.0	19)	0
C. Harris		6	0	17	2.8	13	3	0
Oilers		33	12	194	5.9	20)	0
Opponents		31	2	255	8.2	25	5	0
KICKOFF RE	TUR	NS	No	Yds	Avg	Lg	ı	TD
Coleman			14	290	20.7	28	3	0
C. Harris			10	206	20.6	42	2	0
Tillman			10	157	15.7	33	3	0
Lewis			8	171	21.4	26	6	0
Slaughter			1	21	21.0	21		0
G. Brown			1	15	15.0	15	5	0
Gl. Montgome	ery		1	13	13.0	13	3	0
Flannery			1	12	12.0	12	2	0
Oilers			46	885	19.2	42	2	0
Opponents			63	989	15.7	35	5	0
FIELD GOAL	s	1	1-19 2	20-29	30-39	40-49)	50+

FILLD GOALS	1-19	20-23	30-33	40-43	JUT
Del Greco	3/3	8/9	5/6	4/8	1/1
Oilers	3/3	8/9	5/6	4/8	1/1
Opponents	0/0	6/7	7/8	5/7	3/4
Dol Groco: (36G) (2	7G 20N 20	nG) (216	E4C 3	200) (400	16NI)

(39G) (43N) (27G, 47N) (29G, 19G, 39N) () (30G) (24G, 41G, 23G, 41N) (46N, 30G) (19G) () (47G) (28G, 18G) Opponents: (30G, 25G, 37G) (37G) (31G, 52G, 20N) () (29G, 43N) (45G, 28G) (24G) () (44G, 52N) (42G, 51G) (38G, 40G, 29G, 52G) () () (39G, 36G, 20G) (42N) (40G, 33N)

ОТ

0 258

PTS

352

SACKS
Childress 13.0, L. Williams 11.0, Jones 8.5, Fuller 8, Lathon 1.5, McDowell 1.5, Alm 1.0, Graf 1.0, Jackson 1.0, Lewis 1.0, Robinson 1.0, A. Smith 1.0, Gl. Montgomery 0.5

Oilers 50.0, Opponents 32.0

TACKLES (Solo-Assists-Total)

A. Smith (68-52-120), Childress (64-26-90), J. Gray (56-15-71), McDowell (56-15-71), Robertson (39-32-71), Lathon (40-14-54), Robinson (33-21-54), Jones (34-19-53), Fuller (42-10-52), Dishman (27-13-40), Alm (24-11-35), L. Williams (24-11-35), Jackson (22-11-33), Lewis (21-6-27), Graf (13-9-22), Dumas (13-6-19), D. Smith (11-4-15), Peguee (2-6-8), Meads (2-5-7), Gl. Montgomery (5-1-6), Seale (5-0-5), T. Brown (4-1-5), Orlando (2-3-5), R. Johnson (2-3-5), Roberts (1-0-1), Veasey (1-0-1)

Oilers: (611-294-905)

	USUAL STARTING LINEUP
OFFENSE	

WR	Haywood Jeffires (84)
WR	Webster Slaughter (89)
	Leonard Harris (83)
LT	Don Maggs (78)
LG	Mike Munchak (63)
С	Bruce Matthews (74)
RG	Doug Dawson (66)
RT	David Williams (73)
WR	Ernest Givins (81)
WR	Curtis Duncan (80)
QB	Warren Moon (1)
	Cody Carlson (6)

Lorenzo White (44)

DEFENSE

RB

LE	William Fuller (95)
LT	Ray Childress (79)
RT	Jeff Alm (76)
	Doug Smith (99)
RE	Sean Jones (96)
LLB	Lamar Lathon (57)
MLB	Al Smith (54)
MLB RLB	Al Smith (54) Eddie Robinson (50)
RLB	Eddie Robinson (50)
RLB LCB	Eddie Robinson (50) Cris Dishman (28)

SPECIALISTS

Al Del Greco (3) Greg Montgomery (9)

Pro Bowl All-Pro

GM: Mike Holovak; Head Coach: Jack Pardee Asst. Coaches: Kevin Gilbride (off. coord.), Jim Eddy (def. coord.), Frank Bush (LB), Frank Novak (RB), Chris Palmer (WR), Richard Smith (ST/asst. OL), Jim Stanley (DL), Steve Watterson (strength & rehab.), Gregg Williams (qual. control coord.), Bob Young (OL)

AMERICAN FOOTBALL CONFERENCE STANDINGS

AFC EAST	W	L	Т	Pct
Miami	11	5	0	.688
* Buffalo	11	5	0	.688
Indianapolis	9	7	0	.563
N.Y. Jets	4	12	0	.250
New England	2	14	0	.125
AFC CENTRAL	W	L	Т	Pct
Pittsburgh	11	5	0	.688
* Houston	10	6	0	.625
Cleveland	7	9	0	.438
Cincinnati	5	11	0	.313
AFC WEST	W	L	Т	Pct
San Diego	11	5	0	.688
* Kansas City	10	6	0	.625
Denver	8	8	0	.500
L.A. Raiders	7	9	0	.438
Seattle	2	14	0	.125

NATIONAL FOOTBALL CONFERENCE STANDINGS

NFC EAST	VV	L	- 1	PCt
Dallas	13	3	0	.813
 * Philadelphia 	11	5	0	.688
* Washington	9	7	0	.563
N.Y. Giants	6	10	0	.375
Phoenix	4	12	0	.250
NFC CENTRAL	W	L	Т	Pct
Minnesota	11	5	0	.688
Green Bay	9	7	0	.563
Tampa Bay	5	11	0	.313
Chicago	5	11	0	.313
Detroit	5	11	0	.313
NFC WEST	W	L	Т	Pct
San Francisco	14	2	0	.875
* New Orleans	12	4	0	.750
Atlanta	6	10	0	.375
I A Rame	6	10	Λ	375

* Wild Card for Playoffs

NEC EAST

PASSING	Att	Cmp	Pct	Yards	Yds/Att	TD	Int	Lg	Sk/Yds	Rating
Moon	346	224	64.7	2521	7.29	18	12	72	16/105	89.3
Carlson	227	149	65.6	1710	7.53	9	11	65	15/90	81.2
Richardson	0	0	0.0	0	0.0	0	0	0	1/7	0
Oilers	573	373	65.1	4231	7.38	27	23	72	32/202	86.1
Opponents	445	248	55.7	2898	6.51	20	20	77t	50/321	71.9

1991 SEASON (II-5 REGULAR SEASON, I-1 PLAYOFFS) · IST PLACE AFC CENTRAL

DATE	OPPONENT	SCORE	W/L	ATT
Sep. 1	L.A. RAIDERS	47-17	W	61,367
Sep. 8	at Cincinnati	30-7	W	56,463
Sep. 16	KANSAS CITY	17-7	W	61,058
Sep. 22	at New England	20-24	L	30,702
Sep. 29	BYE			
Oct. 6	DENVER	42-14	W	59,145
Oct. 13	at NY Jets	23-20	W	70,758
Oct. 20	at Miami	17-13	W	60,705
Oct. 27	CINCINNATI	25-3	W	58,634
Nov. 3	at Washington	13-16*	L	55,096
Nov. 10	DALLAS	26-23*	W	63,001
Nov. 17	CLEVELAND	28-24	W	58,155
Nov. 24	at Pittsburgh	14-26	L	45,795
Dec. 2	PHILADELHIA	6-13	L	62,141
Dec. 8	PITTSBURGH	31-6	W	59,225
Dec. 15	at Cleveland	17-14	W	55,680
Dec. 21	at NY Giants	20-24	L	63,421
Dec. 29	NY JETS	17-10	W	61,485
Jan. 4	at Denver	24-26	L	75,301
* Overtime				

	TITANS	OPP
Total First Downs	353	280
Rushing	99	94
Passing	236	163
Penalty	18	23
3rd Down: Made/Att	97/195	88/219
3rd Down Pct.	49.7	40.2
4th Down: Made/Att	3/9	9/19
4th Down Pct.	33.3	47.4
Possession Avg.	30:28	29:32
Total Net Yards	5987	4757
Avg. Per Game	374.2	297.3
Total Plays	1022	984
Avg. Per Play	5.9	4.8
Net Yards Rushing	1366	1540
Avg. Per Game	85.4	96.3
Total Rushes	331	407
Net Yards Passing	4621	3217
Avg. Per Game	288.8	201.1
Sacked/Yards Lost	24/183	45/305
Gross Yards	4804	3522
Att./Comp.	667/411	532/310
Completion Pct.	61.6	58.3
Had Intercepted	21	20
Punts/Average	53/41.7	74/42.1
Net Punting Avg.	53/36.6	74/36.6
Penalties/Yards	99/784	109/797
Fumbles/Ball Lost	33/19	27/18
Touchdowns	46	26
Rushing	16	8
Passing	24	17
Returns	6	1

Oilers		43	129	6			3	386
Opponents		53	81	5	9 5	5	3	251
SCORING	TD	RU	PA	RT	PAT	FG	s	TP
Howfield	0	0	0	0	25/29	13/18	0	64
Pinkett	10	9	1	0			0	60
Del Greco	0	0	0	0	16/16	10/13	0	46
Jeffires	7	0	7	0			0	42
Givins	5	0	5	0			0	30
Duncan	4	0	4	0			0	24
Hill	4	0	4	0			0	24
White	4	4	0	0			0	24
T. Jones	2	0	2	0			0	12
Moon	2	2	0	0			0	12
Brown	1	1	0	0			0	6
Coleman	1	0	1	0			0	6
Dishman	1	0	0	1			0	6
Dumas	1	0	0	1			0	6
Lathon	1	0	0	1			0	6
Lewis	1	0	0	1			0	6
McDowell	1	0	0	1			0	6
A. Smith	1	0	0	1			0	6
Oilers	46	16	24	6	41/46	23/31	0	386
Opponents	26	8	17	1	26/26	23/29	0	251
RUSHING			No	Υd	s Av	n L	a	TD

2

3 4

OT PTS

BY PERIODS

RUSHING	No	Yds	Avg	Lg	TD
Pinkett	171	720	4.2	32	9
White	110	465	4.2	20	4
Brown	8	85	10.6	39t	1
Moon	33	68	2.1	12	2
Givins	4	30	7.5	23	0

PASSING	Att	Cmp	Pct	Yards	Yds/Att	TD	Int	Lg	Sk/Yds	Rating
Moon	655	404	61.7	4690	7.16	23	21	61t	23/174	81.7
Carlson	12	7	58.3	114	9.50	1	0	68t	1/9	118.1
Oilers	667	411	61.6	4804	7.20	24	21	68t	24/183	82.3
Opponents	532	310	58.3	3522	6.62	17	20	80t	45/305	73.2

I-S REGUI	.AR	SEAS	UN,	1-1 P	LAYU	FFSI •	IST I
Hill			1	1	4.0	1	
			4	-3	1.0 -0.8	0	0
Carlson Oilers			331	1366	-0.8 4.1	39t	16
			մմ 1 407	1540	3.8	24	8
Opponents			407	1540	3.0	24	0
RECEIVING			No	Yds	Avg	Lg	TD
Jeffires			100	1181	11.8	44	7
Hill			90	1109	12.3	61t	4
Givins			70	996	14.2	49	5
Duncan			55	588	10.7	42	4
Pinkett			29	228	7.9	36t	1
White			27	211	7.8	20	0
T. Jones			19	251	13.2	68t	2
Coleman			11	138	12.5	26	1
Harris			8	101	12.6	29	0
Brown			2	1	0.5	4	0
Oilers			411	4804	11.7	68t	24
Opponents			310	3522	11.4	80t	17
Opponents			310	3322	11.4	001	.,
INTERCEPTION	ONS		No	Yds	Avg	Lg	TD
Dishman			6	61	10.2	43	0
McDowell			4	31	7.8	23	0
Orlando			4	18	4.5	18	0
Lathon			3	77	25.7	52t	1
Lewis			1	33	33.0	33t	1
Dumas			1	19	19.0	19	0
A. Smith			1	16	16.0	16	Ö
Oilers			20	255	12.8	52t	2
Opponents			21	296	14.1	47	0
				200			
PUNTING	No	Yds	Avg	ı Net	тв	In Lg	В
	No 48	Yds 2105		ı Net			В
PUNTING	48 3	2105 106	Avg	Net 9 36.8 3 32.3	TB 4 0	In Lg 13 60 1 37	B 2 0
PUNTING Montgomery	48 3 53	2105 106 2211	43.9 35.3 41.7	Net 9 36.8 3 32.3 7 36.6	TB 4 0 4	In Lg 13 60 1 37 14 60	2 0 2
PUNTING Montgomery Sullivan	48 3	2105 106	43.9 35.3	Net 9 36.8 3 32.3 7 36.6	TB 4 0	In Lg 13 60 1 37	2 0 2
PUNTING Montgomery Sullivan Oilers Opponents	48 3 53 74	2105 106 2211 3115	43.9 35.3 41.7 42.1	Net 9 36.8 3 32.3 7 36.6 3 36.6	TB 4 0 4 8	In Lg 13 60 1 37 14 60 22 64	B 2 0 2
PUNTING Montgomery Sullivan Oilers Opponents PUNT RETUR	48 3 53 74	2105 106 2211 3115	43.9 35.3 41.7 42.1	Net 9 36.8 3 32.3 7 36.6 1 36.6	TB 4 0 4 8 Avg	In Lg 13 60 1 37 14 60 22 64 Lg	B 2 0 2 1 TD
PUNTING Montgomery Sullivan Oilers Opponents PUNT RETUR Coleman	48 3 53 74	2105 106 2211 3115 No 22	43.9 35.3 41.7 42.1	Net 9 36.8 3 32.3 7 36.6 1 36.6 Yds 138	TB 4 0 4 8 Avg 6.3	In Lg 13 60 1 37 14 60 22 64 Lg	B 2 0 2 1 TD 0
PUNTING Montgomery Sullivan Oilers Opponents PUNT RETUR Coleman Givins	48 3 53 74	2105 106 2211 3115 No 22 11	43.9 35.3 41.7 42.1 FC 8 0	Net 9 36.8 3 32.3 7 36.6 1 36.6 Yds 138 107	TB 4 0 4 8 Avg 6.3 9.7	In Lg 13 60 1 37 14 60 22 64 Lg 24 29	B 2 0 2 1 TD 0 0
PUNTING Montgomery Sullivan Oilers Opponents PUNT RETUR Coleman Givins Duncan	48 3 53 74	2105 106 2211 3115 No 22 11 1	43.9 35.3 41.7 42.1 FC 8 0 3	Net 9 36.8 3 32.3 7 36.6 1 36.6 Yds 138 107 -1	TB 4 0 4 8 Avg 6.3 9.7 -1.0	In Lg 13 60 1 37 14 60 22 64 Lg 24 29 -1	B 2 0 2 1 1 TD 0 0 0 0
PUNTING Montgomery Sullivan Oilers Opponents PUNT RETUF Coleman Givins Duncan Jackson	48 3 53 74	2105 106 2211 3115 No 22 11 1	43.9 35.3 41.7 42.1 FC 8 0 3 0	Net 9 36.8 32.3 7 36.6 1 36.6 Yds 138 107 -1 0	TB 4 0 4 8 Avg 6.3 9.7 -1.0 0.0	In Lg 13 60 1 37 14 60 22 64 Lg 24 29 -1 0	B 2 0 2 1 1 TD 0 0 0 0 0 0
PUNTING Montgomery Sullivan Oilers Opponents PUNT RETUR Coleman Givins Duncan Jackson Robertson	48 3 53 74	2105 106 2211 3115 No 22 11 1 1	43.9 35.3 41.7 42.1 FC 8 0 3 0 0	Net 9 36.8 32.3 7 36.6 1 36.6 1 38 107 -1 0 0	TB 4 0 4 8 Avg 6.3 9.7 -1.0 0.0 0.0	In Lg 13 60 1 37 14 60 22 64 Lg 24 29 -1 0 0	B 2 0 2 1 1 TD 0 0 0 0 0 0 0 0 0
PUNTING Montgomery Sullivan Oilers Opponents PUNT RETUR Coleman Givins Duncan Jackson Robertson Oilers	48 3 53 74	2105 106 2211 3115 No 22 11 1 1 1 1 36	43.9 35.3 41.7 42.1 FC 8 0 3 0 0	Net 9 36.8 3 32.3 7 36.6 4 36.6 Yds 138 107 -1 0 0 244	TB 4 0 4 8 8 Avg 6.3 9.7 -1.0 0.0 0.0 6.8	In Lg 13 60 1 37 14 60 22 64 Lg 24 29 -1 0 0 29	B 2 0 2 1
PUNTING Montgomery Sullivan Oilers Opponents PUNT RETUR Coleman Givins Duncan Jackson Robertson	48 3 53 74	2105 106 2211 3115 No 22 11 1 1	43.9 35.3 41.7 42.1 FC 8 0 3 0 0	Net 9 36.8 32.3 7 36.6 1 36.6 1 38 107 -1 0 0	TB 4 0 4 8 Avg 6.3 9.7 -1.0 0.0 0.0	In Lg 13 60 1 37 14 60 22 64 Lg 24 29 -1 0 0	B 2 0 2 1 1 TD 0 0 0 0 0 0 0 0 0
PUNTING Montgomery Sullivan Oilers Opponents PUNT RETUR Coleman Givins Duncan Jackson Robertson Oilers Opponents	48 3 53 74 RNS	2105 106 2211 3115 No 22 11 1 1 1 1 36 29	43.9 35.3 41.7 42.1 FC 8 0 3 0 0	Net 9 36.8 3 32.3 7 36.6 6 36.6 1 36.6 1 37 -1 0 0 244 192	TB 4 0 4 8 8 Avg 6.3 9.7 -1.0 0.0 0.0 6.8 6.6	ln Lg 13 60 1 37 14 60 22 64 Lg 24 29 -1 0 0 29 17	B 2 0 0 2 1 1 TD 0 0 0 0 0 0 0 0 0 0 0 0 0 0 0 0 0 0
PUNTING Montgomery Sullivan Oilers Opponents PUNT RETUR Coleman Givins Duncan Jackson Robertson Oilers Opponents KICKOFF RE	48 3 53 74 RNS	2105 106 2211 3115 No 22 11 1 1 1 1 36 29	43.9 35.3 41.7 42.1 FC 8 0 3 0 0 11 5	Net 3 36.8 3 32.3 7 36.6 1 36.6 Yds 138 107 -1 0 244 192 Yds	TB 4 0 4 8 Avg 6.3 9.7 -1.0 0.0 0.0 6.8 6.6	In Lg 13 60 1 37 14 60 22 64 29 -1 0 0 29 17 Lg	B 2 0 2 1 TD 0 0 0 0 0 0 TD
PUNTING Montgomery Sullivan Oilers Opponents PUNT RETUF Coleman Givins Duncan Jackson Robertson Oilers Opponents KICKOFF RE Pinkett	48 3 53 74 RNS	2105 106 2211 3115 No 22 11 1 1 1 1 36 29	### Avg 43.9 35.3 41.7 42.1 FC 8 0 0 0 11 5 No 26	Net 9 36.8 3 32.3 7 36.6 1 36.6 1 36.6 1 36.6 1 30.0 0 0 0 0 0 0 0 0 0 0 0 0 0 0 0 0 0	TB 4 0 4 8 8 Avg 6.3 9.7 -1.0 0.0 6.8 6.6 Avg 19.5	In Lg 13 60 1 37 14 60 22 64 Lg 24 29 -1 0 0 29 17 Lg 41	B 2 2 0 2 1 TD 0 0 0 0 0 0 0 TD 0
PUNTING Montgomery Sullivan Oilers Opponents PUNT RETUR Coleman Givins Duncan Jackson Robertson Oilers Opponents KICKOFF RE Pinkett Coleman	48 3 53 74 RNS	2105 106 2211 3115 No 22 11 1 1 1 1 36 29	### Avg 43.9 ### 43.9 ### 42.1 ### 6 #	Net 9 36.8 3 32.3 7 36.6 1 36.6 1 36.6 1 37 1 1 1 1 1 1 1 1 1 1 1 1 1 1 1 1 1	TB 4 0 4 8 8 Avg 6.3 9.7 -1.0 0.0 0.0 6.8 6.6 Avg 19.5 19.7	In Lg 13 60 1 37 14 60 22 64 Lg 24 29 -1 0 0 17 Lg 41 31	B 2 0 2 1 TD 0 0 0 0 TD 0 0 0 0 0 0 0 0 0
PUNTING Montgomery Sullivan Oilers Opponents PUNT RETUR Coleman Givins Duncan Jackson Robertson Oilers Opponents KICKOFF RE Pinkett Coleman Brown	48 3 53 74 RNS	2105 106 2211 3115 No 22 11 1 1 1 1 36 29	43.9 43.9 35.3 41.7 42.1 FC 8 0 3 0 0 11 5 No 26 13 3	Net 9 36.8 3 32.3 7 36.6 1 36.6 1 138 107 -1 0 0 244 192 Yds 508 256 30	TB 4 0 4 8 8 Avg 6.3 9.7 -1.0 0.0 0.0 6.8 6.6 Avg 19.5 19.7 10.0	In Lg 13 60 1 37 14 60 22 64 Lg 29 -1 0 29 17 Lg 41 31 16	B 2 0 2 1
PUNTING Montgomery Sullivan Oilers Opponents PUNT RETUR Coleman Givins Duncan Jackson Robertson Oilers Opponents KICKOFF RE Pinkett Coleman Brown Harris	48 3 53 74 RNS	2105 106 2211 3115 No 22 11 1 1 1 1 36 29	Avg 43.5 35.3 41.7 42.1 8 0 0 0 11 5 No 26 13 3 2	Net 9 36.6 3 3.2.3 3.2.3 7 36.6 1 36.6 Yds 138 107 -1 0 0 244 192 Yds 508 256 30 34	TB 4 0 4 8 Avg 6.3 9.7 -1.0 0.0 0.0 6.8 6.6 Avg 19.5 19.7 10.0 17.0	In Lg 13 60 1 37 14 60 22 64 29 -1 0 0 29 17 Lg 41 31 166 19	B 2 0 2 1
PUNTING Montgomery Sullivan Oilers Opponents PUNT RETUF Coleman Givins Duncan Jackson Robertson Oilers Opponents KICKOFF RE Pinkett Coleman Brown Harriis V. Jones	48 3 53 74 RNS	2105 106 2211 3115 No 22 11 1 1 1 1 36 29	43.5 43.5 41.7 42.1 FC 8 0 0 0 11 5 No 26 13 3 2 1	Net 9 36.6 3 36.6 36.6 Yds 138 107 -1 0 0 244 192 Yds 508 256 30 34 7	TB 4 0 4 8 8 Avg 6.3 9.7 -1.0 0.0 0.0 6.8 6.6 Avg 19.5 19.7 10.0 7.0	In Lg 13 60 1 37 14 60 22 64 29 -1 0 0 29 17 Lg 41 31 16 19 7	B 2 0 2 1
PUNTING Montgomery Sullivan Oilers Opponents PUNT RETUR Coleman Givins Duncan Jackson Robertson Oilers Opponents KICKOFF RE Pinkett Coleman Brown Harris V. Jones Flannery	48 3 53 74 RNS	2105 106 2211 3115 No 22 11 1 1 1 1 36 29	Avg 43.9 43.9 41.7 42.1 FC 8 0 0 0 11 5 No 26 13 3 2 1	Net 9 36.8 3 32.3 7 36.6 36.6 Yds 138 107 -1 0 0 244 192 Yds 508 256 30 34 7 0	TB 4 0 4 8 8 Avg 6.3 9.7 -1.0 0.0 6.8 6.6 4vg 19.5 19.7 10.0 17.0 7.0 0.0	In Lg 13 60 1 37 14 60 22 64 29 -1 0 0 29 17 Lg 41 31 16 19 7 0	B 2 0 2 1
PUNTING Montgomery Sullivan Oilers Opponents PUNT RETUR Coleman Givins Duncan Jackson Robertson Oilers Opponents KICKOFF RE Pinkett Coleman Brown Harris V. Jones Flannery Oilers	48 3 53 74 RNS	2105 106 2211 3115 No 22 11 1 1 1 1 36 29	Avg 43.9 35.3 41.7 42.1 8 0 0 0 11 5 No 26 13 3 2 1 1 1	Net	TB 4 0 0 4 8 8 9.7 -1.0 0.0 0.0 17.0 7.0 0.0 18.2	In Lg 13 60 1 37 14 60 22 64 29 -1 0 0 29 17 Lg 41 31 16 19 7 0	B
PUNTING Montgomery Sullivan Oilers Opponents PUNT RETUR Coleman Givins Duncan Jackson Robertson Oilers Opponents KICKOFF RE Pinkett Coleman Brown Harris V. Jones Flannery	48 3 53 74 RNS	2105 106 2211 3115 No 22 11 1 1 1 1 36 29	Avg 43.9 43.9 41.7 42.1 FC 8 0 0 0 11 5 No 26 13 3 2 1	Net 9 36.8 3 32.3 7 36.6 36.6 Yds 138 107 -1 0 0 244 192 Yds 508 256 30 34 7 0	TB 4 0 4 8 8 Avg 6.3 9.7 -1.0 0.0 6.8 6.6 4vg 19.5 19.7 10.0 17.0 7.0 0.0	In Lg 13 60 1 37 14 60 22 64 29 -1 0 0 29 17 Lg 41 31 16 19 7 0	B 2 0 2 1
PUNTING Montgomery Sullivan Oilers Opponents PUNT RETUR Coleman Givins Duncan Jackson Robertson Oilers Opponents KICKOFF RE Pinkett Coleman Brown Harris V. Jones Flannery Oilers	48 3 53 74 TURI	2105 106 2211 3115 No 22 11 1 1 1 29 NS	Avg 43.9.35.3 41.7.7 42.1 8 0 3 0 0 0 11 5 No 26 13 3 2 1 1 1 46 63	Net	TB 4 0 0 4 8 8 9.7 -1.0 0.0 0.0 17.0 7.0 0.0 18.2	In Lg 13 60 1 37 14 60 22 64 29 -1 0 0 29 17 Lg 41 31 16 19 7 0	B
PUNTING Montgomery Sullivan Oilers Opponents PUNT RETUR Coleman Givins Duncan Jackson Robertson Oilers Opponents KICKOFF RE Pinkett Coleman Brown Harris V. Jones Flannery Oilers Opponents	48 3 53 74 TURI	2105 106 2211 3115 No 22 11 1 1 1 29 NS	Avg 43.9.35.3 41.7.7 42.1 8 0 3 0 0 0 11 5 No 26 13 3 2 1 1 1 46 63	Net	TB 4 0 0 4 8 8 Avg 6.3 9.7 -1.0 0.0 0.0 17.0 17.0 17.0 0.0 18.2 17.0	In Lg 13 60 1 37 14 60 22 64 29 -1 0 0 29 17 Lg 41 31 16 19 7 0 41 42	B
PUNTING Montgomery Sullivan Oilers Opponents PUNT RETUR Coleman Givins Duncan Jackson Robertson Oilers Opponents KICKOFF RE Pinkett Coleman Brown Harris V. Jones Filannery Oilers Opponents	48 3 53 74 TURI	2105 106 2211 3115 No 22 11 1 1 1 29 NS	Avg 43.5.3 55.3 55.3 41.7 42.1 FC 8 0 0 0 11 5 No 26 13 3 2 1 1 46 63	Net 9 36.8 3 32.3 7 36.6 1 36.	TB 4 0 0 4 8 8 Avg 6.3 9.7 7-1.0 0.0 0.0 6.8 6.6 6.9 19.5 10.0 17.0 7.0 0.0 18.2 17.0 30-39	In Lg 13 60 1 37 14 60 22 64 29 -1 0 0 29 17 Lg 41 31 16 19 7 0 41 42 40-49	B
PUNTING Montgomery Sullivan Oilers Opponents PUNT RETUR Coleman Givins Duncan Jackson Robertson Oilers Opponents KICKOFF RE Pinkett Coleman Brown Harris V. Jones Flannery Oilers Opponents Flannery Harris Under Harris V. Jones Flannery Oilers Opponents Flannery Harris Howfield	48 3 53 74 TURI	2105 106 2211 3115 No 22 11 1 1 1 29 NS	Avg 43.5.3 55.3 55.3 42.1 FC 8 0 0 11 5 No 26 13 3 2 1 1 1 46 63	Net	TB 4 0 0 4 8 8 9.7 -1.0 0.0 0.0 0.0 0.0 19.5 19.7 10.0 0.0 17.0 0.0 17.0 17.0 17.0 17.0	In Lg 13 60 1 37 14 60 22 64 29 -1 0 0 29 17 Lg 41 31 16 19 7 0 41 42 40-49 1/2	B 2 2 1 1 1 1 1 1 1 1 1

Howfield: (33G, 46G) (19G, 21G, 37G) (53N,23G) (28G, 38G) (32N) (23G) (56N, 26G) (33G, 45N) (24G, 23G, 33N) () () () ()

Del Greco: () () () () () () () () (52G, 19G, 22G, 41N, 23G) (25N) () (42G, 47G) (24G, 35N) (27G) (37G, 34G) **Opponents:** (39G) (33B) () (33G) (31B) (21G, 52N, 31G) (34G, 46G) (50N, 20G) (21G, 20G, 41G) (35G, 37G, 45G) (55G) (20G, 28G, 33G, 24G) (23G, 29G) (54G, 36G) (19N) (54G, 40B)

SACKS
Fuller 15.0, S. Jones 10.0, Childress 7.0, L. Williams 3.0, Lathon 2.0, McDowell 2.0, Alm 1.0, Jackson 1.0, Lewis 1.0, Robertson 1.0, A. Smith 1.0, Kozak 0.5, D. Smith 0.5

Oilers 45.0, Opponents 24.0

TACKLES (Solo-Assists-Total)
A. Smith (99-44-143), Lathon (85-30-115), McDowell (65-26-91), Childress (55-20-75), R. Johnson (52-15-67), Dishman (52-13-65), S. Jones (43-17-60), Orlando (35-21-56), Fuller (40-14-54), D. Smith (33-19-52), Meads (28-24-52), Robertson (25-5-30), Lewis (17-9-26), Jackson (19-5-24), L. Williams (11-6-17), Alm (6-3-9), Dumas (2-5-7), Fairs (3-3-6), Graf (3-2-5), Seale (3-1-4), Gl. Montgomery (1-1-2), Kozak (1-1-2)

Team Totals: 678-284-962

USUAL STARTING LINEUP

OFFENSE						
WR	Haywood Jeffires (84)					
WR	Drew Hill (85)					
LT	Don Maggs (78)					
LG	Mike Munchak (63)					
С	Bruce Matthews (74)					
RG	Doug Dawson (66)					
	John Flannery (55)					
RT	David Williams (73)					
TE	Ernest Givins (81)					
WR	Curtis Duncan (80)					
QB	Warren Moon (1)					
RB	Allen Pinkett (20)					

DEFENSE

LE	William Fuller (95)
LT	Ray Childress (79)
RT	Doug Smith (99)
RE	Sean Jones (96)
LLB	Lamar Lathon (57)
MLB	Al Smith (54)
RLB	Johnny Meads (91)
LCB	Cris Dishman (28)
RCB	Richard Johnson (23)
SS	Bubba McDowell (25)
FS	Bo Orlando (26)

SPECIALISTS

Al Del Greco (3) lan Howfield (6) Greg Montgomery (9)

Pro Bowl

GM: Mike Holovak; Head Coach: Jack Pardee Asst. Coaches: Kevin Gilbride (off. coord.), Jim Eddy (def. coord.), Frank Novak (RB), Chris Palmer (WR), Richard Smith (ST/LB), Jim Stanley (DL), Pat Thomas (DB), Steve Watterson (strength & rehab.), Gregg Williams (qual. control coord.), Bob Young (OL)

AMERICAN FOOTBALL CONFERENCE STANDINGS AFC FAST w

AFC EAST	W	L	Т	Pct
Buffalo	13	3	0	.813
* N.Y. Jets	8	8	0	.500
Miami	8	8	0	.500
New England	6	10	0	.375
Indianapolis	1	15	0	.063
AFC CENTRAL	W	L	Т	Pct
Houston	11	5	0	.688
Pittsburgh	7	9	0	.438
Cleveland	6	10	0	.375
Cincinnati	3	13	0	.188
AFC WEST	W	L	Т	Pct
Denver	12	4	0	.750
* Kansas City	10	6	0	.625
 * L.A. Raiders 	10	6	0	.625
Seattle	9	7	0	.563
San Diego	4	12	0	.250

NATIONAL FOOTBALL CONFERENCE STANDINGS

W	L	Т	Pct
14	2	0	.875
11	5	0	.688
10	6	0	.625
8	8	0	.500
4	12	0	.250
W	L	Т	Pct
12	4	0	.750
11	5	0	.688
8	8	0	.500
4	12	0	.250
3	13	0	.188
W	L	Т	Pct
11	5	0	.688
10	6	0	.625
10	6	0	.625
3	13	0	.188
	14 11 10 8 4 W 12 11 8 4 3 W 11 10	14 2 11 5 10 6 8 8 4 12 W L 12 4 11 5 8 8 4 12 3 13 W L 11 5 10 6	14 2 0 11 5 0 10 6 0 8 8 0 4 12 0 W L T 12 4 0 11 5 0 8 8 0 4 12 0 3 13 0 W L T 11 5 0 10 6 0 10 6 0

1990 SEASON (9-7 REGULAR SEASON, O-1 PLAYOFFS) · IST PLACE AFC CENTRAL (TIED)

•				
DATE	OPPONENT	SCORE	W/L	ATT
Sep. 9	at Atlanta	27-47	L	56,222
Sep. 16	at Pittsburgh	9-20	L	54,814
Sep. 23	INDIANAPOLIS	24-10	W	50,093
Sep. 30	at San Diego	17-7	W	48,762
Oct. 7	SAN FRANCISCO	21-24	L	59,931
Oct. 14	CINCINNATI	48-17	W	53,501
Oct. 21	NEW ORLEANS	23-10	W	57,908
Oct. 28	NY JETS	12-17	L	56,337
Nov. 4	at L.A. Rams	13-17	L	52,628
Nov. 11	BYE			
Nov. 18	at Cleveland	35-23	W	76,726
Nov. 26	BUFFALO	27-24	W	60,130
Dec. 2	at Seattle	10-13*	L	57,592
Dec. 9	CLEVELAND	58-14	W	54,469
Dec. 16	at Kansas City	27-10	W	61,756
Dec. 23	at Cincinnati	20-40	L	60,044
Dec. 30	PITTSBURGH	34-14	W	56,906
Jan. 6	at Cincinnati	14-41	L	60,012
* Overtime				
		TITAN	S	OPP
Total First I	Downs	37	6	279
Rushing	g	9	7	88

	TITANS	OPP
Total First Downs	376	279
Rushing	97	88
Passing	251	160
Penalty	28	31
3rd Down: Made/Att	94/180	69/177
3rd Down Pct.	52.2	39.0
4th Down: Made/Att	3/12	6/13
4th Down Pct.	25.0	46.2
Possession Avg.	31:35	28:25
Total Net Yards	6222	4635
Avg. Per Game	388.9	289.7
Total Plays	1006	890
Avg. Per Play	6.2	5.2
Net Yards Rushing	1417	1575
Avg. Per Game	88.6	98.4
Total Rushes	328	392
Net Yards Passing	4805	3060
Avg. Per Game	300.3	191.3
Sacked/Yards Lost	39/267	38/272
Gross Yards	5072	3332
Att./Comp.	639/399	460/267
Completion Pct.	62.4	58.0
Had Intercepted	15	21
Punts/Average	34/45.0	62/38.7
Net Punting Avg.	34/36.6	62/35.0
Penalties/Yards	135/1009	134/1015
Fumbles/Ball Lost	34/21	22/12
Touchdowns	49	37
Rushing	10	12
Passing	37	18
Returns	2	7

Opponents		54	95	-	1 8	4	3	307
SCORING	TD	RU	PA	RT	PAT	FG	s	TP
White	12	8	4	0			0	72
Garcia	0	0	0	0	26/28	14/20	0	68
Givins	9	0	9	0			0	54
Jeffires	8	0	8	0			0	48
Zendejas	0	0	0	0	20/21	7/12	0	41
T. Jones	6	0	6	0			0	36
Hill	5	0	5	0			0	30
Harris	3	0	3	0			0	18
Moon	2	2	0	0			0	12
Duncan	1	0	1	0			0	6
Ford	1	0	1	0			0	6
R. Johnson	1	0	0	1			0	6
Kinard	1	0	0	1			0	6
Childress	0	0	0	0			1	2
Oilers	49	10	37	2	46/49	21/32	1	405
Opponents	37	12	18	7	34/37	17/21	0	307

BY PERIODS

83

152

70

100

0 405

Oilers

RUSHING	No	Yds	Avg	Lg	TD
White	168	702	4.2	22	8
Pinkett	66	268	4.1	19	0
Moon	55	215	3.9	17	2
V. Jones	14	75	5.4	14	0
Givins	3	65	21.7	31	0
Carlson	11	52	4.7	16	0
Rozier	10	42	4.2	11	0
T. Jones	1	-2	-2.0	-2	0
Oilers	328	1417	4.3	31	10
Onnonente	302	1575	4.0	56t	12

PASSING	Att	Cmp	Pct	Yards	Yds/Att	TD	Int	Lg	Sk/Yds	Rating
Moon	584	362	62.0	4689	8.03	33	13	87t	36/252	96.8
Carlson	55	37	67.3	383	6.96	4	2	53t	3/15	96.3
Oilers	639	399	62.4	5072	7.94	37	15	87t	39/267	96.7
Opponents	460	267	58.0	3332	7.24	18	21	78t	38/272	74.7

RECEIVING	No	Yds	Avg	Lg	TD
Jeffires	74	1048	14.2	87t	8
Hill	74	1019	13.8	57	5
Givins	72	979	13.6	80t	9
Duncan	66	785	11.9	37t	1
White	39	368	9.4	29	4
T. Jones	30	409	13.6	47	6
Harris	13	172	13.2	42t	3
Pinkett	11	85	7.7	38	0
Ford	10	98	9.8	24	1
McNeil	5	63	12.6	16	0
Rozier	5	46	9.2	24	0
Oilers	399	5072	12.7	87t	37
Opponents	267	3332	12.5	78t	18
INTERCEPTIONS	No	Yds	Avg	Lg	TD
R. Johnson	8	100	12.5	35	1
Kinard	4	75	18.8	47	0

Opponents	201	3332	12.3	701	10
INTERCEPTIONS	No	Yds	Avg	Lg	TD
R. Johnson	8	100	12.5	35	1
Kinard	4	75	18.8	47	0
Dishman	4	50	12.5	42	0
McDowell	2	11	5.5	11	0
Meads	1	32	32.0	32	0
Allen	1	27	27.0	27	0
Knight	1	0	0	0	0
Oilers	21	295	14.0	47	1
Opponents	15	237	15.8	82t	2

PUNTING	No	Yds	Avg	Net	тв	In	Lg	В
Montgomery	34	1530	45.0	36.6	5	7	60	0
Oilers	34	1530	45.0	36.6	5	7	60	0
Opponents	62	2402	38.7	35.0	3	20	55	1

PUNT RETURNS	No	FC	Yds	Avg	Lg	TD
McNeil	30	20	172	5.7	26	0
Duncan	0	1	0		0	0
Oilers	30	21	172	5.7	26	0
Opponents	23	0	186	7.1	52t	1
KICKOFF RETUR	NS	No	Yds	Avg	Lg	TD
McNeil		27	551	20.4	64	0

FIELD COALC	4.40	00.00	00.00	40.40	
Opponents	71	1329	18.7	101t	1
Oilers	47	861	18.3	64	0
Norgard	2	0	0.0	0	0
Pinkett	4	91	22.8	28	0
Ford	14	219	15.6	23	0
IVICINEII	21	551	20.4	64	U

FIELD GOALS	1-19	20-29	30-39	40-49	50+
Garcia	0/0	5/5	4/5	5/7	0/3
Zendejas	0/0	2/3	3/5	2/4	0/0
Oilers	0/0	7/8	7/10	7/11	0/3
Opponents	1/1	5/6	8/8	2/4	1/2

Garcia: () () () () () () () (42G, 40N, 49G, 52N) (22G, 31G) (51N) (25G, 36G) (29G) (45G) (32G, 39N, 26G) (29G, 36G, 42N) (50N, 47G, 45G)

Zendejas: () (49N, 42N) (36N, 30G) (36N, 27N, 34G) () (22G,

(23G) (29G) (20G, 40B) (32G) (19G) (22G) (43G) (39G, 42G) () (35G, () (52N)

SACKS

S. Jones 12.5, Childress 8.0, Fuller 8.0, E. Johnson 2.5, Meads 2.5, D. Smith 2.0, A. Smith 1.0, Alm 0.5, McDowell 0.5, Gl.

Montgomery 0.5
Oilers 38.0, Opponents 39.0

TACKLES (Solo-Assists-Total)
A. Smith (75-26-101), Meads (65-30-95), Childress (65-20-85), McDowell (55-26-81), Kinard (52-22-74), R. Johnson (54-16-70), Grimsley (35-29-64), Dishman (42-16-58), S. Jones (34-22-56), Fuller (31-19-50), Knight (22-12-34), D. Smith (18-14-32), E. Johnson (16-16-32), Brown (23-6-29), Allen (15-2-17), Lathon (8-2-10), Alm (6-3-9), Gl. Montgomery (6-1-7), Fairs (5-2-7), Orlando (1-2-3), Thomas (2-0-2), Lyles (2-0-2) Team Totals: 632-286-918

USUAL STARTING LINEUP

OFFENSE

Haywood Jeffires (84) WR WR Drew Hill (85) Don Maggs (78) LG Mike Munchak (63) Jav Pennison (52) RG Bruce Matthews (74) David Williams (73) Dean Steinkuhler (70) WR Ernest Givins (81) Curtis Duncan (80) QB Warren Moon (1)

Lorenzo White (44)

RB

William Fuller (95) Ray Childress (79) LE LT RT Doug Smith (99) RE Sean Jones (96) LLB John Grimsley (59) Al Smith (54) MLB RLB Johnny Meads (91) LCB Cris Dishman (28) Richard Johnson (23) RCB Bubba McDowell (25) SS FS Terry Kinard (27)

SPECIALISTS

Teddy Garcia (8) Tony Zendejas (7) Greg Montgomery (9)

Pro Bowl

GM: Mike Holovak; Head Coach: Jack Pardee Asst. Coaches: Kevin Gilbride (off. coord.), Jim Eddy (def. coord.), Frank Novak (RB), Chris Palmer (WR), Richard Smith (ST/LB), Jim Stanley (DL), Pat Thomas (DB), Steve Watterson (strength & rehab.), Bob Young (OL)

AMERICAN FOOTBALL CONFERENCE STANDINGS

AFC EAST	w	L	т	Pct
Buffalo	13	3	0	.813
* Miami	12	4	0	.750
Indianapolis	7	9	0	.438
N.Y. Jets	6	10	0	.375
New England	1	15	0	.063
AFC CENTRAL	W	L	Т	Pct
Cincinnati	9	7	0	.563
* Houston	9	7	0	.563
Pittsburgh	9	7	0	.563
Cleveland	3	13	0	.188
AFC WEST	W	L	Т	Pct
L.A. Raiders	12	4	0	.750
 * Kansas City 	11	5	0	.688
Seattle	9	7	0	.563
San Diego	6	10	0	.375
Denver	5	11	0	.313

NATIONAL FOOTBALL CONFERENCE STANDINGS

NFC EAST	W	L	Т	Pct
N.Y. Giants	13	3	0	.813
 * Philadelphia 	10	6	0	.625
* Washington	10	6	0	.625
Dallas	7	9	0	.438
Phoenix	5	11	0	.313
NFC CENTRAL	W	L	Т	Pct
Chicago	11	5	0	.688
Tampa Bay	6	10	0	.375
Detroit	6	10	0	.375
Green Bay	6	10	0	.375
Minnesota	6	10	0	.375
NFC WEST	W	L	Т	Pct
San Francisco	14	2	0	.875
 New Orleans 	8	8	0	.500
L.A. Rams	5	11	0	.313
Atlanta	5	11	0	313

1989 SEASON (9-7 REGULAR SEASON, O-1 PLAYOFFS) · 2ND PLACE AFC CENTRAL (TIED)

				989	2E	<u> </u>	N (9-7	REGULAR SEASON, O-I PL	AYUFF	SJ • ZNI	שיו ע
DATE	OPP	ONEN.	г	SCO	?F	W/L	ATT				
Sep. 10		nnesot			38	L	54,015	RECEIVING No Yo	s Avg	Lg	TD
Sep. 17		n Dieg		34-		w	42,013	Hill 66 93		50	8
Sep. 24	BUFF		•	41-		Ľ	57,278	Givins 55 79		48	3
Oct. 1	MIAN				9-7	W	53,326	Jeffires 47 61		45t	2
Oct. 8	at Ne	w Eng	land	13-		L	59.828	Duncan 43 61	3 14.3	55	5
Oct. 15		icago		33-		W	64,383	Pinkett 31 23	9 7.7	23	1
Oct. 22	PITT	SBŬRO	ЭH	27	7-0	W	59,091	Highsmith 18 20	1 11.2	32	2
Oct. 29	at Cle	evelan	d	17-	28	L	78,765	Harris 13 20	2 15.5	36	2
Nov. 5	DET	ROIT		35-	31	W	48,056	White 6 3	7 6.2	11	0
Nov. 13	CINC	TANNI	1	26-	24	W	60,694	Verhulst 4 4	8 12.0	21	0
Nov. 19	L.A. I	RAIDE	RS	23	3-7	W	59,198	Jackson 4 3	1 7.8	18	0
Nov. 26	at Ka	nsas C	City	0-	34	L	51,342	Rozier 4 2	8 7.0	8	0
Dec. 3	at Pit	tsburgl	h	23-	16	W	40,541	Mrosko 3 2	8 9.3	14	0
Dec. 10	TAM	PA BAY	′	20-	17	W	54,532	T. Johnson 1	8.0	8	0
Dec. 17	at Cir	ncinnat	i	7-		L	47,510	Oilers 295 378		55	23
Dec. 23		/ELAN		20-		L	58,852	Opponents 269 381	9 14.2	80t	28
Dec. 31	PITT	SBUR	GH	23-	26*	L	58,306				
* Overtime								INTERCEPTIONS No Your Street S		Lg	TD
				-	TANS		OPP	Brown 5 5 5 Lyles 4 6		41 48	0
Total First	Downe				327		314	McDowell 4 6		21	0
Rushin					112		119	Dishman 4 3		31	0
Passin					185		165	Eaton 3 3		20	0
Penalt					30		30		0 0.0	0	0
	y wn: Ma	da/Δtt		9	33/203		87/191	Donaldson 0 1		14	0
	wn Pct.				40.9		45.5	Oilers 21 26		48	0
	wn: Ma				10/14		10/13	Opponents 16 17		43	0
	wn Pct.	20// III			71.4		76.9			5	•
Possessio					31:59		28:01	PUNTING No Yds Avg	Net TB	In Lg	д В
Total Net Y					5427		5211		6.1 7	15 63	_
	er Gam	е			339.2		325.7		6.1 7	15 63	
Total P	Plavs				1028		940		4.0 4	10 55	
	er Play				5.3		5.5				
Net Yards		q			1928		1669	PUNT RETURNS No FC Yd	s Avg	Lg	TD
	er Gam				120.5		104.3	K. Johnson 19 21 12		19	0
Total R					495		437	Oilers 19 21 12		19	0
Net Yards	Passing	g			3499		3542	Opponents 24 7 19	1 8.0	28	0
Avg. P	er Gam	е			218.7		221.4				
Sacked	d/Yards	Lost		3	37/287		36/277	KICKOFF RETURNS No Yo		Lg	TD
Gross					3786		3819	K. Johnson 21 37		39	0
Att./Co				49	96/295		467/269	White 17 30		29	0
	etion Po				59.5		57.6	Harris 14 33		63	0
	tercepte	ed		_	16		21	T. Johnson 13 22		27	0
Punts/Ave					8/41.8		56/37.6	Mrosko 3 4		19	0
Net Puntin					8/36.1		56/34.0		8 4.0	8	0
Penalties/				149	9/1153		109/903	Fairs 1	1 1.0	1	0
Fumbles/B		t			39/17		25/16	,	0.0	0	0
Touchdow					41		52		0.0	0	0
Rushin					16		20		0 0.0	0	0
Passin Return					23 2		28 4	Oilers 74 128 Opponents 59 102		63 97t	0 1
Netuiii	15						4	Opponents 39 102	4 17.4	3/1	'
BY PERIO	DS	1	2	3	4	ОТ	PTS	FIELD GOALS 1-19 20-2	9 30-39	40-49	50+
Oilers		50	128	85	102	. 0	365	Zendejas 1/1 8/	9 9/14	5/11	2/2
Opponents	s	95	106	97	108	6	412	Oilers 1/1 8/		5/11	2/2
								Opponents 2/2 3/	3 9/10	3/5	0/1
SCORING	<u>TD</u>	RU 0	PA 0		PAT -0/40	FG OF/OZ	S TP 0 115	7	N) (200	17D FOC :	2711
Zendejas	0				0/40	25/37		Zendejas: () (24G, 47N, 32G, 44N, 24			
Hill Utabaasida	8	0	8	0			0 48	(32G, 40G, 32G) (46G, 22G),(27G, 19			
Highsmith	6 5	4 0	2 5	0			0 36 0 30	41N) (23G) () (32G, 42G, 37G, 28G) ((37N) (30G, 37G) (32N) (30G, 48G, 3		46G) (39N	N)
Duncan White	5	5	0	0			0 30 0 30	Opponents: (35G, 51N) () (43G, 26G		IENI 34C .	43C)
Moon	4	4	0	0			0 30	() () () (47G) (38G) () (31G, 39B, 34G)			
Givins	3	0	3	0			0 18	() () () (476) (386) () (316, 396, 346) 48N) (27G, 30G) (32G)	(100, 370), 10G) (Z1	IG,
Harris	2	0	2	0			0 10	4014) (270, 300) (320)			
Jeffires	2	0	2	0			0 12	SACKS			
Pinkett	2	2	0	0			0 12	Childress 8.5, Fuller 6.5, Jones 6.0, M	eads 4 0 F	Brown 3 0	Fairs
Rozier	2	2	0	0			0 12	2.5, Lyles 2.0, Gl. Montgomery 1.5, M			
Dishman	1	0	0	1			0 6	Oilers 36.0, Opponents 37.0		<u>.,</u>	
			0	1			0 6	оположения от по			
	1			0			1 2	TACKLES (Solo-Assists-Total)			
Seale	1 0	0	0		0/40	25/37	2 365	Grimsley (72-30-102), McDowell (63-2	5-88), A. S	Smith (47-2	25-
Seale McDowell			0 23		0/40			72), Lyles (43-22-65), Brown (49-14-6	a\ D	aan /2F 27	
Seale McDowell Oilers	0 41	0		2 4	9/50	17/21	0 412				
Seale McDowell Oilers Opponents	0 41	0 16	23 28	2 4 4 4	9/50			Meads (35-26-61), Childress (38-19-5	7), Allen (4	7-6-53), Ea	aton
Seale McDowell Oilers Opponents RUSHING	0 41	0 16	23 28 No	2 4 4 4 Yds	9/50 Avg	Lg.	TD	Meads (35-26-61), Childress (38-19-5 (26-18-44), Fuller (31-11-42), Jones (38-19-50), Childress (38-19-50), Childres	7), Allen (4 11-14-35), I	7-6-53), Ea Fairs (22-1	aton 11-
Seale McDowell Oilers Opponents RUSHING Highsmith	0 41	0 16	23 28 No 128	2 4 4 4 Yds 531	9/50 Avg 4.1	Lg 25	TD 4	Meads (35-26-61), Childress (38-19-5 (26-18-44), Fuller (31-11-42), Jones (233), Dishman (27-3-30), Byrd (20-10-3	7), Allen (4 1-14-35), l 30), D. Smi	7-6-53), Ea Fairs (22-1 ith (17-6-23	aton 11- 3), R.
Seale McDowell Oilers Opponents RUSHING Highsmith Pinkett	0 41	0 16	23 28 No 128 94	2 4 4 4 Yds 531 449	9/50 Avg 4.1 4.8	Lg 25 60	TD 4 1	Meads (35-26-61), Childress (38-19-5 (26-18-44), Fuller (31-11-42), Jones (2 33), Dishman (27-3-30), Byrd (20-10-3 Johnson (17-5-22), Kozak (9-1-10), B	7), Allen (4 1-14-35), l 30), D. Smi	7-6-53), Ea Fairs (22-1 ith (17-6-23	aton 11- 3), R.
Seale McDowell Oilers Opponents RUSHING Highsmith Pinkett White	0 41	0 16	23 28 No 128 94 104	2 4 4 4 Yds 531 449 349	9/50 Avg 4.1 4.8 3.4	Lg 25 60 33	TD 4 1 5	Meads (35-26-61), Childress (38-19-5 (26-18-44), Fuller (31-11-42), Jones (233), Dishman (27-3-30), Byrd (20-10-3	7), Allen (4 1-14-35), l 30), D. Smi	7-6-53), Ea Fairs (22-1 ith (17-6-23	aton 11- 3), R.
Seale McDowell Oilers Opponents RUSHING Highsmith Pinkett White Rozier	0 41	0 16	23 28 No 128 94 104 88	2 4 4 4 Yds 531 449 349 301	9/50 Avg 4.1 4.8 3.4 3.4	25 60 33 17	TD 4 1 5 2	Meads (35-26-61), Childress (38-19-5 (26-18-44), Fuller (31-11-42), Jones (2 33), Dishman (27-3-30), Byrd (20-10-3 Johnson (17-5-22), Kozak (9-1-10), B	7), Allen (4 1-14-35), l 30), D. Smi	7-6-53), Ea Fairs (22-1 ith (17-6-23	aton 11- 3), R.
Seale McDowell Oilers Opponents RUSHING Highsmith Pinkett White Rozier Moon	0 41 s 52	0 16	23 28 No 128 94 104 88 70	2 4 4 4 Yds 531 449 349 301 268	9/50 Avg 4.1 4.8 3.4 3.4 3.8	25 60 33 17 19	TD 4 1 5 2 4	Meads (35-26-61), Childress (38-19-5 (26-18-44), Fuller (31-11-42), Jones (2 33), Dishman (27-3-30), Byrd (20-10-3 Johnson (17-5-22), Kozak (9-1-10), B	7), Allen (4 1-14-35), l 30), D. Smi	7-6-53), Ea Fairs (22-1 ith (17-6-23	aton 11- 3), R.
Seale McDowell Oilers Opponents RUSHING Highsmith Pinkett White Rozier Moon Montgomer	0 41 s 52	0 16	23 28 No 128 94 104 88 70 3	2 4 4 4 Yds 531 449 349 301 268 17	9/50 Avg 4.1 4.8 3.4 3.4 3.8 5.7	Lg 25 60 33 17 19	TD 4 1 5 2 4 0	Meads (35-26-61), Childress (38-19-5 (26-18-44), Fuller (31-11-42), Jones (2 33), Dishman (27-3-30), Byrd (20-10-3 Johnson (17-5-22), Kozak (9-1-10), B	7), Allen (4 1-14-35), l 30), D. Smi	7-6-53), Ea Fairs (22-1 ith (17-6-23	aton 11- 3), R.
Seale McDowell Oilers Opponents RUSHING Highsmith Pinkett White Rozier Moon Montgomer T. Johnson	0 41 s 52	0 16	23 28 No 128 94 104 88 70 3 4	2 4 4 4 Yds 531 449 349 301 268 17 16	9/50 Avg 4.1 4.8 3.4 3.4 3.8 5.7 4.0	Lg 25 6 60 33 17 19 11 8	TD 4 1 5 2 4 0 0	Meads (35-26-61), Childress (38-19-5 (26-18-44), Fuller (31-11-42), Jones (2 33), Dishman (27-3-30), Byrd (20-10-3 Johnson (17-5-22), Kozak (9-1-10), B	7), Allen (4 1-14-35), l 30), D. Smi	7-6-53), Ea Fairs (22-1 ith (17-6-23	aton 11- 3), R.
Seale McDowell Oilers Opponents RUSHING Highsmith Pinkett White Rozier Moon Montgomer T. Johnson Duncan	0 41 s 52	0 16	23 28 No 128 94 104 88 70 3 4	2 4 4 4 Yds 531 449 349 301 268 17 16 0	9/50 Avg 4.1 4.8 3.4 3.8 5.7 4.0 0.0	Lg 25 60 33 17 19 11 8	TD 4 1 5 2 4 0 0 0 0	Meads (35-26-61), Childress (38-19-5 (26-18-44), Fuller (31-11-42), Jones (2 33), Dishman (27-3-30), Byrd (20-10-3 Johnson (17-5-22), Kozak (9-1-10), B	7), Allen (4 1-14-35), l 30), D. Smi	7-6-53), Ea Fairs (22-1 ith (17-6-23	aton 11- 3), R.
Seale McDowell Oilers Opponents RUSHING Highsmith Pinkett White Rozier Moon Montgomer T. Johnson Duncan Carlson	0 41 s 52	0 16	23 28 No 128 94 104 88 70 3 4 1	2 4 4 4 Yds 531 449 301 268 17 16 0 -3	9/50 Avg 4.1 4.8 3.4 3.4 3.8 5.7 4.0 0.0 -1.0	Lg 25 60 33 17 19 11 8 0 0	TD 4 1 5 2 4 0 0 0	Meads (35-26-61), Childress (38-19-5 (26-18-44), Fuller (31-11-42), Jones (2 33), Dishman (27-3-30), Byrd (20-10-3 Johnson (17-5-22), Kozak (9-1-10), B	7), Allen (4 1-14-35), l 30), D. Smi	7-6-53), Ea Fairs (22-1 ith (17-6-23	aton 11- 3), R.
Seale McDowell Oilers Oilers Opponents RUSHING Highsmith Pinkett White Rozier Moon Montgomer T. Johnson Duncan Carlson Oilers	0 41 s 52	0 16	23 28 No 128 94 104 88 70 3 4	2 4 4 4 Yds 531 449 349 301 268 17 16 0	9/50 Avg 4.1 4.8 3.4 3.8 5.7 4.0 0.0	Lg 25 60 33 17 19 11 8 0 0 0 60	TD 4 1 5 2 4 0 0 0 0 16	Meads (35-26-61), Childress (38-19-5 (26-18-44), Fuller (31-11-42), Jones (2 33), Dishman (27-3-30), Byrd (20-10-3 Johnson (17-5-22), Kozak (9-1-10), B	7), Allen (4 1-14-35), l 30), D. Smi	7-6-53), Ea Fairs (22-1 ith (17-6-23	aton 11- 3), R.
Seale McDowell McDowell Oilers Opponents RUSHING Highsmith Pinkett White Rozier Moon Montgomer T. Johnson Duncan Carlson Oilers Opponents	0 41 s 52	0 16 20	23 28 No 128 94 104 88 70 3 4 1 3 495 437	2 4 4 4 Yds 531 449 301 268 17 16 0 -3 1928 1669	9/50 Avg 4.1 4.8 3.4 3.4 3.8 5.7 4.0 0.0 -1.0 3.9 3.8	Lg 25 60 60 33 17 19 11 18 8 0 0 0 60 60 58t	TD 4 1 5 2 4 0 0 0 0 16 20	Meads (35-26-61), Childress (38-19-5 (26-18-44), Fuller (31-11-42), Jones (3 33), Dishman (27-3-30), Byrd (20-10-3 Johnson (17-5-22), Kozak (9-1-10), Br Team Totals: 651-293-944	7), Allen (4 11-14-35), I 90), D. Smi ell (3-0-3),	.7-6-53), E: Fairs (22-1 ith (17-6-23 Brantley (2	aton 11- 3), R. 2-1-3)
Seale McDowell McDowell Oilers Opponents RUSHING Highsmith Pinkett White Rozier Moon Montgoment T. Johnson Duncan Carlson Oilers Opponents	0 41 s 52	0 16	23 28 No 128 94 104 88 70 3 4 1 3 495 437	2 4 4 4 Yds 531 449 301 268 17 16 0 -3	9/50 Avg 4.1 4.8 3.4 3.8 5.7 4.0 0.0 -1.0	Lg 25 6 60 33 17 19 11 18 8 0 0 0 60 58 58t	TD 4 1 5 2 4 0 0 0 0 1 16 20	Meads (35-26-61), Childress (38-19-5 (26-18-44), Fuller (31-11-42), Jones (3 33), Dishman (27-3-30), Byrd (20-10-3 Johnson (17-5-22), Kozak (9-1-10), Br Team Totals: 651-293-944	7), Allen (4 1-14-35), l 30), D. Smi	P-6-53), E-Fairs (22-1 Fairs (22-1 ith (17-6-23 Brantley (2	aton 11- 3), R. <u>2-1-3)</u>
Seale McDowell Oilers Opponents RUSHING Highsmith Pinkett	0 41 s 52	0 16 20	23 28 No 128 94 104 88 70 3 4 1 3 495 437	2 4 4 4 Yds 531 449 349 301 268 17 16 0 -3 1928 1669 Cmp	9/50 Avg 4.1 4.8 3.4 3.4 3.8 5.7 4.0 0.0 -1.0 3.9 3.8	Lg 25 60 60 33 34 17 11 11 11 11 11 11 11 11 11 11 11 11	TD 4 1 5 2 4 0 0 0 0 16 20 rds Yds 631	Meads (35-26-61), Childress (38-19-5 (26-18-44), Fuller (31-11-42), Jones (33), Dishman (27-3-30), Byrd (20-10-3 Johnson (17-5-22), Kozak (9-1-10), Bram Totals: 651-293-944	7), Allen (4 11-14-35), I 9), D. Smi ell (3-0-3),	i.7-6-53), E: Fairs (22-1 th (17-6-23 Brantley (2	aton 11- 3), R. 2-1-3)
Seale McDowell McDowell Oilers Opponents RUSHING Highsmith Pinkett White Rozier Moon Montgomer T. Johnson Duncan Carlson Oilers Opponents PASSING Moon Carlson	0 41 s 52	0 16 20 Att 464 31 1	23 28 No 128 94 104 88 70 3 4 1 3 495 437	2 4 4 4 Yds 531 449 349 301 16 0 0 -3 1928 1669 Cmp 280 15 0	9/50 Avg 4.1 4.8 3.4 3.4 3.8 5.7 4.0 0.0 -1.0 3.9 3.8 Pc 60.3	Lg 25 60 60 33 34 14 17 17 17 17 17 17 17 17 17 17 17 17 17	TD 4 1 1 5 2 2 4 4 0 0 0 0 0 0 16 20 16 631 155	Meads (35-26-61), Childress (38-19-5 (26-18-44), Fuller (31-11-42), Jones (33), Dishman (27-3-30), Byrd (20-10-30), Byrd (20-	7), Allen (4 11-14-35), i 10), D. Smi iil (3-0-3), Sk/Yds 35/267	7-6-53), E-Fairs (22-1) Fairs (22-1) th (17-6-23 Brantley (2	aton 11- 3), R. 2-1-3)
Seale McDowell Oilers Opponents RUSHING Highsmith Pinkett White Rozier Moon Montgomer T. Johnson Duncan Carlson Oilers Opponents PASSING Moon	0 41 s 52	0 16 20 Att 464 31	23 28 No 128 94 104 88 70 3 4 1 3 495 437	2 4 4 4 Yds 531 449 349 301 166 0 -3 1928 1669 Cmp 280 15	9/50 Avg 4.1 4.8 3.4 3.4 3.8 5.7 4.0 0.0 -1.0 3.9 3.8 Pc 60.3 48.4	Lg 25 25 3 33 3 4 4 5 5 3 3 3 4 4 5 5 3 3	TD 4 1 5 2 4 0 0 0 0 0 0 16 20 Yds 631 155 0 786	Meads (35-26-61), Childress (38-19-5 (26-18-44), Fuller (31-11-42), Jones (333), Dishman (27-3-30), Byrd (20-10-3 Johnson (17-5-22), Kozak (9-1-10), Bram Totals: 651-293-944 Ltt TD Int Lg	7), Allen (4 11-14-35), 100), D. Smi III (3-0-3), Sk/Yds 35/267 2/20	ir. 6-53), Ei Fairs (22-1 Fairs (22-1 Brantley (2 Brantley (2 Bran	11- 3), R. 2-1-3)

USUAL STARTING LINEUP OFFENSE Drew Hill (85) WR Bruce Davis (77) LT Mike Munchak (63) C **RG** Jay Pennison (52) Bruce Matthews (74) RT Dean Steinkuhler (70) ΤE Bob Mrosko (87) WR QB Ernest Givins (81) Warren Moon (1) Mike Rozier (30) FΒ Alonzo Highsmith (32) DEFENSE Ray Childress (79) Doug Smith (99) Richard Byrd (71) NT RE Sean Jones (96) OLB Robert Lyles (93)

SPECIALISTS

K Tony Zendejas (7) P Greg Montgomery (9)

John Grimsley (59) Al Smith (54)

Johnny Meads (91) Steve Brown (24) Patrick Allen (29) Bubba McDowell (25)

Jeff Donaldson (31)

Pro Bowl All-Pro

ILB ILB OLB

LCB RCB SS

GM: Mike Holovak; Head Coach: Jerry Glanville Asst. Coaches: Kevin Gilbride (QB), Kim Helton (OL), Frank Novak (RB), Floyd Reese (LB), Nick Saban (DB), Ray Sherman (WR), Doug Shively (DL), Richard Smith (ST/ TE), Steve Watterson (strength & rehab.)

AMERICAN FOO				
AFC EAST	w	L	Т	Pct
Buffalo	9	7	0	.563
Indianapolis	8	8	0	.500
Miami	8	8	0	.500
New England	5	11	0	.313
N.Y. Jets	4	12	0	.250
AFC CENTRAL	W	L	Т	Pct
Cleveland	9	6	1	.594
* Houston	9	7	0	.563
 Pittsburgh 	9	7	0	.563
Cincinnati	8	8	0	.500
AFC WEST	W	L	Т	Pct
Denver	11	5	0	.688
Kansas City	8	7	1	.531
L.A. Raiders	8	8	0	.500
Seattle	7	9	0	.438
San Diego NATIONAL FOOT	6	10 ONFERE	0 NCE ST	.375 ANDING
NATIONAL FOOT	6		-	
Ŭ	6	ONFERE	NCE ST	ANDING
NATIONAL FOOT NFC EAST N.Y. Giants	6 FBALL C	ONFERE L	NCE ST	ANDING Pct
NATIONAL FOOT NFC EAST N.Y. Giants * Philadelphia	6 FBALL Co W 12	ONFERE L 4	NCE ST	Pct .750
NATIONAL FOOT NFC EAST N.Y. Giants	6 W 12 11	ONFERE L 4 5	NCE ST	Pct .750 .688
NATIONAL FOOT NFC EAST N.Y. Giants * Philadelphia Washington	6 FBALL Co W 12 11 10	ONFERE L 4 5	T 0 0 0	Pct .750 .688 .625
NATIONAL FOOT NFC EAST N.Y. Giants * Philadelphia Washington Phoenix	6 W 12 11 10 5	ONFERE L 4 5 6 11	T 0 0 0 0 0	Pct .750 .688 .625 .313
NATIONAL FOOT NFC EAST N.Y. Giants * Philadelphia Washington Phoenix Dallas	6 W 12 11 10 5 1	ONFERE L 4 5 6 11 15	T 0 0 0 0 0 0 0 0	Pct .750 .688 .625 .313
NATIONAL FOOT NFC EAST N.Y. Giants * Philadelphia Washington Phoenix Dallas NFC CENTRAL	6 W 12 11 10 5 1 W	ONFERE L 4 5 6 11 15 L	T 0 0 0 0 0 0 T	Pct .750 .688 .625 .313 .063 Pct
NATIONAL FOOT NFC EAST N.Y. Giants Philadelphia Washington Phoenix Dallas NFC CENTRAL Minnesota	6 W 12 11 10 5 1 W 10	ONFERE L 4 5 6 11 15 L 6	T 0 0 0 0 0 0 T 0	Pct .750 .688 .625 .313 .063 Pct .625
NATIONAL FOOT NFC EAST N.Y. Giants Philadelphia Washington Phoenix Dallas NFC CENTRAL Minnesota Green Bay	6 W 12 11 10 5 1 W 10 10	ONFERE L 4 5 6 11 15 L 6 6	T 0 0 0 0 0 0 T 0 0 0 0	Pct .750 .688 .625 .313 .063 Pct .625 .625
NATIONAL FOOT NFC EAST N.Y. Giants * Philadelphia Washington Phoenix Dallas NFC CENTRAL Minnesota Green Bay Detroit	6 W 12 11 10 5 1 W 10 7	ONFERE L 4 5 6 11 15 L 6 6 9	T 0 0 0 0 0 T 0 0 0 0 0 0 0 0 0 0 0 0 0	Pct .750 .688 .625 .313 .063 Pct .625 .625 .438
NATIONAL FOOT NFC EAST N.Y. Giants * Philadelphia Washington Phoenix Dallas NFC CENTRAL Minnesota Green Bay Detroit Chicago	6 W 12 11 10 5 1 W 10 7 6	ONFERE L 4 5 6 11 15 L 6 6 9 10	T 0 0 0 0 0 T 0 0 0 0 0 0 0 0 0 0 0 0 0	Pct .750 .688 .625 .313 .063 Pct .625 .438 .375
NATIONAL FOOT NFC EAST N.Y. Giants Philadelphia Washington Phoenix Dallas NFC CENTRAL Minnesota Green Bay Detroit Chicago Tampa Bay	6 W 12 11 10 5 1 W 10 7 6 5	ONFERE L 4 5 6 11 15 L 6 6 9 10 11	T 0 0 0 0 0 0 0 0 0 0 0 0 0 0 0 0 0 0 0	Pct .750 .688 .625 .313 .063 Pct .625 .625 .438 .375 .313
NATIONAL FOOT NFC EAST N.Y. Giants Philadelphia Washington Phoenix Dallas NFC CENTRAL Minnesota Green Bay Detroit Chicago Tampa Bay NFC WEST	W 12 11 10 5 1 W 10 10 7 6 5 W	ONFERE L 4 5 6 11 15 L 6 6 9 10 11 L 2 5	T 0 0 0 0 0 T 0 0 0 0 T T	Pct .750 .688 .625 .313 .063 Pct .625 .625 .438 .375 .313 Pct
NATIONAL FOOT NFC EAST N.Y. Giants * Philadelphia Washington Phoenix Dallas NFC CENTRAL Minnesota Green Bay Detroit Chicago Tampa Bay NFC WEST San Francisco	6 W 12 11 10 5 1 W 10 7 6 5 W 14	ONFERE L 4 5 6 11 15 L 6 6 9 10 11 L 2	T 0 0 0 0 0 T 0 0 0 0 T 0 0 0 T 0 0 0 0	Pct .750 .688 .625 .313 .063 Pct .625 .625 .438 .375 .313 Pct

History

1-1 PLAYOFFS) · 2ND PLACE AFC CENTRAL (TIED)

Tennessee	Titans	2018	Media	Guide							
			1	988	SE	ASC	M	(10-	6 REGULAR	SE	ASON
DATE	OPPO	ONEN		sco		W/L		ATT	Pease		
Sep. 4		lianap			-14*	W	57	7,251	Oilers		
Sep. 11		RAIDE		38	-35	W		6,050	Opponents		4
Sep. 18	at NY				-45	L		1,683			
Sep. 25		ENGI			1-6	W		3,646	RECEIVING		
Oct. 2		iladelp			-32	L		1,692	Hill		
Oct. 9		SAS C tsburg			7-6 -14	W		9,134	Givins		
Oct. 16 Oct. 23		isburg icinna			-14 -44	L VV		2,229 1,659	Duncan Highsmith		
Oct. 30		HING			-17	w		3,781	Pinkett		
Nov. 7		/ELAN			-17	W		1,467	Drewrev		
Nov. 13	at Se				-27	Ĺ		,446	Rozier		
Nov. 20	PHO	ENIX		38	-20	W		3,843	Harris		
Nov. 24	at Da	llas		25	-17	W	50),845	Williams		
Dec. 4	PITTS	SBUR	GH	34	-37	L	47	7,791	Jeffires		
Dec. 11		INNA			1-6	W	50),269	Oilers		2
Dec. 18		velan			-28	L		1,610	Opponents		2
Dec. 24		evelar	nd		-23	w		1,977			
Jan. 1	at Bu	ttalo		10	-17	L	79	9,532	INTERCEPTI	ONS	
* Overtime									Donaldson		
					TANS			OPP	Bryant R. Johnson		
Total First I	lowne				308			304	Brown		
Rushing					141			94	Lyles		
Passing					148			170	K. Johnson		
Penalty					19			40	Seale		
3rd Dov		de/Att			84/202		82	2/207	Allen		
3rd Dov					41.6			39.6	D. Smith		
4th Dov	vn: Mad	de/Att			7/13			8/14	Fuller		
4th Dov	vn Pct.				53.8			57.1	Grimsley		
Possession					31:11		2	28:49	Bostic		
Total Net Ya					5205			4858	Byrd		
Avg. Pe		е			325.3		(303.6	Oilers		
Total Pla					1010			985	Opponents		
Avg. Pe					5.2			4.9	DUNTING		
Net Yards R					2249			1592	PUNTING	No	Yds
Avg. Pe Total Ru		В			140.6 558			99.5 431	Montgomery Oilers	65 65	2523 2523
Net Yards P		,			2956			3266	Opponents	80	2973
Avg. Pe					184.8			204.1	Орронента	00	2373
Sacked					24/210			2/353	PUNT RETU	RNS	No
Gross Y					3166			3619	K. Johnson		30
Att./Cor				4	28/218			2/281	Duncan		4
Comple		t.			50.9			54.9	Drewrey		2
Had Inte					18			22	Oilers		36
Punts/Avera	age			6	55/38.8		80	/37.2	Opponents		35
Net Punting					55/34.1			/31.9			
Penalties/Y				12	5/1150			3/947	KICKOFF RE	TUR	NS
Fumbles/Ba		t			33/17		;	33/20	Harris		
Touchdown					51			46	White		
Rushing	,				26			20	Pinkett		
Passing					21			22	K. Johnson		
Returns	;				4			4	Donaldson		
DV DEDICE							_	DTO	Drewrey		
BY PERIOD Oilers	3	1 84	137	100	100		3	PTS 424	Duncan R. Johnson		
			112	71			ა 0	365			
Opponents		85	112	/ 1	97	,	U	303	Tillman Oilers		
SCORING	TD	RU	PA	RT	PAT	FG	s	TP	Opponents		
Zendejas	0	0	0		48/50	22/34	0	114	- pp silonts		
Rozier	11	10	1	0	2. 30	, 0 1	0	66	FIELD GOAL	S	1
Hill	10	0	10	0			0	60	Zendejas		
Pinkett	9	7	2	Ö			0	54	Oilers		
Givins	5	0	5	0			0	30	Opponents		
Moon	5	5	0	0			0	30			
Highsmith	2	2	0	0			0	12	Zendejas: (4	7B, 26	6N, 35G)
Brown	1	0	0	1			0	6	49G) () (37N,	50N)	(50G, 27
Bryant	1	0	0	1			0	6	(52G) (46N, 3		
Carlson	1	1	0	0			0	6	48G) (39G, 42	2G, 3	5G)

SCORING	TD	RU	PA	RT	PAT	FG	S	TP
Zendejas	0	0	0	0	48/50	22/34	0	114
Rozier	11	10	1	0			0	66
Hill	10	0	10	0			0	60
Pinkett	9	7	2	0			0	54
Givins	5	0	5	0			0	30
Moon	5	5	0	0			0	30
Highsmith	2	2	0	0			0	12
Brown	1	0	0	1			0	6
Bryant	1	0	0	1			0	6
Carlson	1	1	0	0			0	6
Dishman	1	0	0	1			0	6
Drewrey	1	0	1	0			0	6
Duncan	1	0	1	0			0	6
Jeffires	1	0	1	0			0	6
Pease	1	1	0	0			0	6
White	1	0	0	1			0	6
Fairs	0	0	0	0			1	2
Seale	0	0	0	0			1	2
Oilers	51	26	21	4	48/50	22/34	2	424
Opponents	46	20	22	4	43/46	14/18	2	365
RUSHING			No	Vd	le Av	n Io		TD

RUSHING	No	Yds	Avg	Lg	TD
Rozier	251	1002	4.0	28	10
Pinkett	122	513	4.2	27	7
Highsmith	94	466	5.0	42	2
White	31	115	3.7	16	0
Moon	33	88	2.7	14	5
Carlson	12	36	3.0	10	1
Givins	4	26	6.5	10	0
Tillman	3	5	1.7	2	0

PASSING	Att	Cmp	Pct	Yards	Yds/Att	TD	Int	Lg	Sk/Yds	Rating
Moon	294	160	54.4	2327	7.91	17	8	57t	12/120	88.4
Carlson	112	52	46.4	775	6.92	4	6	51t	10/72	59.2
Pease	22	6	27.3	64	2.91	0	4	21	2/18	0.0
Oilers	428	218	50.9	3166	7.40	21	18	57t	24/210	74.2
Opponents	512	281	54.9	3619	7.07	22	22	80t	42/353	73.7

Pease			8	-2	-0.3	4t	1
Oilers			558	2249	4.0	42	26
Opponents			431	1592	3.7	44t	20
оррононю					٠		
RECEIVING			No	Yds	Avg	Lg	TD
Hill			72	1141	15.8	57t	10
Givins			60	976	16.3	46	5
Duncan			22	302	13.7	36	1
Highsmith			12	131	10.9	28	0
Pinkett			12	114	9.5	51t	2
Drewrey			11	172	15.6	55	1
Rozier			11	99	9.0	18	1
Harris			10	136	13.6	42	0
Williams			6	46	7.7	10	0
Jeffires			2	49	24.5	42	1
Oilers			218	3166	14.5	57t	21
Opponents			281	3619	12.9	80t	22
INTERCEPTION	ONS		No	Yds	Avg	Lg	TD
Donaldson			4	29	7.3	23	0
Bryant			3	56	18.7	36t	1
R. Johnson			3	0	0.0	0	0
Brown			2	48	24.0	44t	1
Lyles			2	3	1.5	3	0
K. Johnson			1	51	51.0	51	0
Seale			1	46	46.0	46	0
Allen			1	23	23.0	21	0
D. Smith			1	20	20.0	20	0
Fuller			1	9	90.	9	0
Grimsley			1	9	9.0	9	0
Bostic			1	7	7.0	7	0
Byrd			1	1	1.0	1	0
Oilers			22	302	13.7	51	2
Opponents			18	289	16.1	73	1
			18				
PUNTING	No	Yds	18 A vg	Net	ТВ	In Lg	В
PUNTING Montgomery	65	2523	18 Avg 38.8	Net 34.1	TB 5	In Lg	B 0
PUNTING Montgomery Oilers	65 65	2523 2523	18 Avg 38.8 38.8	Net 34.1 34.1	TB 5	In Lg 12 61 12 61	0 0
PUNTING Montgomery	65	2523	18 Avg 38.8	Net 34.1 34.1	TB 5	In Lg	0 0
PUNTING Montgomery Oilers Opponents	65 65 80	2523 2523 2973	38.8 38.8 37.2	Net 34.1 34.1 31.9	5 5 10	12 61 12 61 14 60	0 0 0 5
PUNTING Montgomery Oilers Opponents PUNT RETUR	65 65 80	2523 2523 2973 No	38.8 38.8 37.2 FC	Net 34.1 34.1 34.1 1 31.9	5 5 10 Avg	In Lg 12 61 12 61 14 60 Lg	0 0 5
PUNTING Montgomery Oilers Opponents PUNT RETUR K. Johnson	65 65 80	2523 2523 2973 No 30	38.8 38.8 37.2 FC	Net 3 34.1 3 34.1 3 31.9 Yds 170	5 5 10 Avg 5.7	In Lg 12 61 12 61 14 60 Lg 16	B 0 0 5 TD 0
PUNTING Montgomery Oilers Opponents PUNT RETUR K. Johnson Duncan	65 65 80	2523 2523 2973 No 30 4	38.8 38.8 37.2 FC 6 2	Net 3 34.1 3 34.1 2 31.9 Yds 170 47	5 5 10 Avg 5.7 11.8	In Lg 12 61 12 61 14 60 Lg 16 26	B
PUNTING Montgomery Oilers Opponents PUNT RETUR K. Johnson Duncan Drewrey	65 65 80	2523 2523 2973 No 30 4 2	38.8 38.8 37.2 FC 6 2 2	Net 3 34.1 3 34.1 2 31.9 Yds 170 47 8	5 5 10 Avg 5.7 11.8 4.0	12 61 12 61 14 60 Lg 16 26 8	B 0 0 5 TD 0 0 0 0
PUNTING Montgomery Oilers Opponents PUNT RETUR K. Johnson Duncan Drewrey Oilers	65 65 80	2523 2523 2973 No 30 4 2	38.8 38.8 37.2 FC 6 2 2	Net 3 34.1 3 34.1 2 31.9 Yds 170 47 8 225	TB 5 10 Avg 5.7 11.8 4.0 6.3	In Lg 12 61 14 60 Lg 16 26 8	B 0 0 5 TD 0 0 0 0 0
PUNTING Montgomery Oilers Opponents PUNT RETUR K. Johnson Duncan Drewrey	65 65 80	2523 2523 2973 No 30 4 2	38.8 38.8 37.2 FC 6 2 2	Net 3 34.1 3 34.1 2 31.9 Yds 170 47 8	5 5 10 Avg 5.7 11.8 4.0	12 61 12 61 14 60 Lg 16 26 8	B 0 0 5 TD 0 0 0 0
PUNTING Montgomery Oilers Opponents PUNT RETUR K. Johnson Duncan Drewrey Oilers Opponents	65 65 80	2523 2523 2973 No 30 4 2 36 35	38.8 38.8 37.2 FC 6 2 2 10 9	Net 3 34.1 3 34.1 3 31.9 Yds 170 47 8 225 206	5 5 10 Avg 5.7 11.8 4.0 6.3 5.9	In Lg 12 61 12 61 14 60 Lg 16 26 8 26 18	B 0 0 0 5 TD 0 0 0 0 0 0 0
PUNTING Montgomery Oilers Opponents PUNT RETUR K. Johnson Duncan Drewrey Oilers Opponents KICKOFF RE	65 65 80	2523 2523 2973 No 30 4 2 36 35	18 Avg 38.8 37.2 FC 6 2 2 10 9	Net 3 34.1 3 34.1 2 31.9 Yds 170 47 8 225 206 Yds	5 5 10 Avg 5.7 11.8 4.0 6.3 5.9	In Lg 12 61 12 61 14 60 Lg 16 26 8 26 18	B 0 0 0 5 TD 0 0 0 0 TD
PUNTING Montgomery Oilers Opponents PUNT RETUR K. Johnson Duncan Drewrey Oilers Opponents KICKOFF RE Harris	65 65 80	2523 2523 2973 No 30 4 2 36 35	18 Avg 38.8 37.2 FC 6 2 2 10 9 No 34	Net 3 34.1 3 34.1 3 31.9 Yds 170 47 8 225 206 Yds 678	TB 5 10 Avg 5.7 11.8 4.0 6.3 5.9 Avg 19.9	In Lg 12 61 12 61 14 60 Lg 16 26 8 26 18 Lg	B 0 0 5 TD 0 0 0 TD 0
PUNTING Montgomery Oilers Opponents PUNT RETUR K. Johnson Duncan Drewrey Oilers Opponents KICKOFF RE Harris White	65 65 80	2523 2523 2973 No 30 4 2 36 35	18 Avg 38.8 37.2 FC 6 2 2 10 9 No 34 8	Net 3 34.1 3 34.1 3 31.9 Yds 170 47 8 225 206 Yds 678 196	TB 5 10 Avg 5.7 11.8 4.0 6.3 5.9 Avg 19.9 24.5	In Lg 12 61 14 60 60 60 60 60 60 60 6	B 0 0 5 TD 0 0 0 TD 0 1
PUNTING Montgomery Oilers Opponents PUNT RETUR K. Johnson Duncan Drewrey Oilers Opponents KICKOFF RE Harris White Pinkett	65 65 80	2523 2523 2973 No 30 4 2 36 35	18 Avg 38.8 37.2 FC 6 2 2 10 9 No 34 8 7	Net 3 34.1 34.1 31.9 Yds 170 47 8 225 206 Yds 678 196 137	TB 5 10 Avg 5.7 11.8 4.0 6.3 5.9 Avg 19.9 24.5 19.6	In Lg 12 61 14 60 60 60 60 60 60 60 6	B 0 0 5 TD 0 0 0 TD 0 1 0
PUNTING Montgomery Oilers Opponents PUNT RETUR K. Johnson Duncan Drewrey Oilers Opponents KICKOFF RE Harris White Pinkett K. Johnson	65 65 80	2523 2523 2973 No 30 4 2 36 35	38.8 38.8 37.2 FC 6 2 2 10 9 No 34 8 7 6	Net 3 34.1 34.1 31.9 Yds 170 47 8 225 206 Yds 678 196 137 157	TB 5 5 10 Avg 5.7 11.8 4.0 6.3 5.9 Avg 19.9 24.5 19.6 26.2	In Lg 61 14 60 Lg 16 18 Lg 26 18 Lg 26 18 Lg 29 56	B
PUNTING Montgomery Oilers Opponents PUNT RETUR K. Johnson Duncan Drewrey Oilers Opponents KICKOFF RE Harris White Pinkett K. Johnson Donaldson	65 65 80	2523 2523 2973 No 30 4 2 36 35	38.8 38.8 37.2 FC 6 2 2 10 9 No 34 8 7 6	Net 3 34.1 34.1 31.9 Yds 170 47 8 225 206 Yds 137 157 5	TB 5 10 Avg 5.7 11.8 4.0 6.3 5.9 Avg 19.9 24.5 19.6 26.2 5.0	In Lg 12 61 14 60 Lg 16 26 8 26 18 Lg 56 90t 29 56 5	B
PUNTING Montgomery Oilers Opponents PUNT RETUR K. Johnson Duncan Diers Opponents KICKOFF RE Harris White Pinkett K. Johnson Donaldson Drewrey	65 65 80	2523 2523 2973 No 30 4 2 36 35	38.8 38.8 37.2 FC 6 2 2 10 9 No 34 8 7 6 1	Net 3 34.1 34.1 34.1 34.1 34.1 34.1 34.1 34	5 5 10 Avg 5.7 11.8 4.0 6.3 5.9 Avg 19.9 24.5 19.6 26.2 5.0 10.0	In Lg 12 61 14 60 Lg 16 26 8 26 8 26 18 Lg 56 90t 29 56 5 10	B
PUNTING Montgomery Oilers Opponents PUNT RETUR K. Johnson Duncan Drewrey Oilers Opponents KICKOFF RE Harris White K. Johnson Donaldson Donaldson Drewrey Duncan	65 65 80	2523 2523 2973 No 30 4 2 36 35	38.8 38.8 37.2 FC 6 2 2 10 9 No 34 8 7 6	Net 3 34.1 3 34.	TB 5 10 Avg 5.7 11.8 4.0 6.3 5.9 Avg 19.9 24.5 19.6 26.2 5.0 10.0 34.0	In Lg 12 61 14 60 Lg 16 26 8 26 18 Lg 56 900 29 56 5 10 34	B 0 0 5 TD 0 0 0 1 0 0 0 0 0 0
PUNTING Montgomery Oilers Opponents PUNT RETUR K. Johnson Duncan Drewrey Oilers Opponents KICKOFF RE Harris White Pinkett K. Johnson Donaldson Drewrey Duncan R. Johnson	65 65 80	2523 2523 2973 No 30 4 2 36 35	38.8 38.8 37.2 6 2 2 10 9 No 34 8 7 6 1 1 1 1	Net 3 34.1 5 34.1 1 9	TB 5 10	In Lg 12 61 14 60 Lg 16 26 8 26 18 Lg 56 90t 29 56 5 10 34 2	B 0 0 5 TD 0 0 0 1 0 0 0 0 0 0
PUNTING Montgomery Oilers Opponents PUNT RETUR K. Johnson Duncan Drewrey Oilers Opponents KICKOFF RE Harris White Pinkett K. Johnson Donaldson Drewrey Duncan R. Johnson Tillman	65 65 80	2523 2523 2973 No 30 4 2 36 35	38.8 38.8 38.6 2 2 10 9 No 34 8 7 6 1 1 1 1	Nets 3 34.1 3 34	TB 5 10 Avg 5.7 11.8 4.0 6.3 5.9 Avg 19.9 24.5 19.6 26.2 5.0 10.0 34.0 2.0 13.0	In Lg 112 61 114 66 Lg 16 26 8 26 18 Lg 56 90t 29 56 51 10 34 2 13	B
PUNTING Montgomery Oilers Opponents PUNT RETUR K. Johnson Duncan Drewrey Oilers Opponents KICKOFF RE Harris White Pinkett K. Johnson Donaldson Drewrey Duncan R. Johnson	65 65 80	2523 2523 2973 No 30 4 2 36 35	38.8 38.8 37.2 6 2 2 10 9 No 34 8 7 6 1 1 1 1	Net 3 34.1 5 34.1 1 9	TB 5 10	In Lg 12 61 14 60 Lg 16 26 8 26 18 Lg 56 90t 29 56 5 10 34 2	B 0 0 5 TD 0 0 0 1 0 0 0 0 0 0
PUNTING Montgomery Oilers Opponents PUNT RETUR K. Johnson Duncan Drewrey Oilers Opponents KICKOFF RE Harris White Harris White K. Johnson Donaldson Drewrey Duncan R. Johnson Tillman Oilers	65 65 80	2523 2523 2973 No 30 4 2 36 35	38.8 38.8 38.8 38.8 5 2 2 2 10 9 No 34 8 7 6 1 1 1 1 1 1	Net 3 34.1 3 34.9 31.9 Yds 170 47 8 225 206 Yds 678 196 137 157 5 10 34 2 13 1232	55 510 84.0 6.3 5.9 19.9 24.5 19.6 26.2 20.0 20.5	In Lg 12 61 14 66 Lg 16 26 8 26 18 Lg 56 90t 29 56 5 10 34 2 13	B
PUNTING Montgomery Oilers Opponents PUNT RETUR K. Johnson Duncan Drewrey Oilers Opponents KICKOFF RE Harris White Harris White K. Johnson Donaldson Drewrey Duncan R. Johnson Tillman Oilers	65 65 80 RNS	2523 2523 2973 No 30 4 2 36 35 NS	18 Avg 38.8 38.8 37.2 6 6 2 2 10 9 No 34 8 7 6 1 1 1 1 60 69	Net 3 34.1 3 34.9 31.9 Yds 170 47 8 225 206 Yds 678 196 137 157 5 10 34 2 13 1232	55 510 84.0 6.3 5.9 19.9 24.5 19.6 26.2 20.0 20.5	In Lg 12 61 14 66 Lg 16 26 8 26 18 Lg 56 90t 29 56 5 10 34 2 13	B
PUNTING Montgomery Oilers Opponents PUNT RETUR K. Johnson Duncan Drewrey Oilers Opponents KICKOFF RE Harris White Pinkett K. Johnson Donaldson Drewrey Duncan R. Johnson Tillman Oilers Opponents	65 65 80 RNS	2523 2523 2973 No 30 4 2 36 35 NS	18 Avg 38.8 38.8 37.2 6 6 2 2 10 9 No 34 8 7 6 1 1 1 1 60 69	Net 3 34.1 34.1 34.1 34.1 34.1 34.1 34.1 34	TB 5 5 10 Avg 5.7 11.8 4.0 5.9 Avg 19.9 24.5 5.0 10.0 34.0 32.0 13.0 20.5 19.7	In Lg 12 61 14 60 Lg 16 26 8 26 18 Lg 56 90t 29 56 5 10 34 2 13 90t 92t	B
PUNTING Montgomery Oilers Opponents PUNT RETUR K. Johnson Duncan Drewrey Oilers Opponents KICKOFF RE Harris White Pinkett K. Johnson Donaldson Drewrey Duncan R. Johnson Tillman Oilers Opponents FIELD GOALS	65 65 80 RNS	2523 2523 2973 No 30 4 2 36 35 NS	18 Avg 38.8 38.8 37.2 FC 6 2 2 10 9 No 34 8 7 6 1 1 1 1 60 69 1-19 1/1 1/1	Net 3 34.1 34.1 34.1 34.1 34.1 34.1 34.1 34	TB 5 5 10 Avg 5.7 11.8 4.0 5.9 Avg 19.9 24.5 19.6 10.0 13.0 20.5 19.7 7/8 7/8	In Lg 12 61 14 60 Lg 16 26 8 26 18 Lg 56 90t 29 56 5 10 34 2 13 90t 92t 40-49 9/16	B
PUNTING Montgomery Oilers Opponents PUNT RETUR K. Johnson Duncan Drewrey Oilers Opponents KICKOFF RE Harris White K. Johnson Donaldson Drewrey Duncan R. Johnson Tillman Oilers Opponents	65 65 80 RNS	2523 2523 2973 No 30 4 2 36 35 NS	18 Avg 38.8 38.8 37.2 6 6 2 2 10 9 No 34 8 7 6 1 1 1 1 60 69 1-19	Net 3 34.1 34.1 34.1 34.1 34.1 34.1 34.1 34	TB 5 5 10 Avg 5.7 11.8 4.0 6.3 5.9 Avg 19.9 24.5 5.0 10.0 26.2 5.0 12.0 2.0 13.0 2.0 13.0 7/8	In Lg 12 61 14 66 Lg 16 26 18 26 18 26 18 29 56 5 10 34 2 13 90t 92t 40-49 9/16	B 0 0 5 TD 0 0 0 0 0 0 0 0 0

6), (19G) (30G, 26N, 48N) (46N, 46N, 27G) (45N) (41G, 39G) (52N, 47G) 9G, 47G, 22G) (36G, 41G, 41N) (43G, 48G) (39G, 42G, 35G)

Opponents: (57N) (48N) (47G) () (22G, 39G, 41G) (28G, 51G) () () (46G) (40G) (40G, 46G) () (29G) (39N, 45G, 48B) (45G, 27G) ()

SACKS
Childress 8.5, Fuller 8.5, Meads 8.0, S. Jones 7.5, D. Smith 3.0, Bostic 2.0, Lyles 1.5, Grimsley 1.0, Mikolas 1.0, Seale 1.0 Oilers 42.0, Opponents 24.0

TACKLES (Solo-Assists-Total) Grimsley (66-45-111), A. Smith (57-39-96), Lyles (58-34-92), Donaldson (53-34-87), Bostic (47-23-70), Meads (43-21-64), Brown (46-17-63), Childress (45-15-60), Fuller (40-16-56), R. Johnson (31-13-44), Allen (33-6-39), S. Jones (22-15-37), Byrd (25-11-36), D. Smith (22-13-35), Seale (14-5-19), Bryant (7-8-15), Dishman (12-0-12), K. Johnson (7-2-9), Fairs (8-0-8), Banks (4-0-4), W. Johnson (2-1-3), Mikolas (1-0-1), Loveall (1-0-1), Caston (0-1-1)
Team Totals: 644-319-963

USUAL STARTING LINEUP OFFENSE

O L.	/ _
WR	Drew Hill (85)
LT	Bruce Davis (77)
LG	Mike Munchak (63)
С	Jay Pennison (52)
RG	Bruce Matthews (74)
RT	Dean Steinkuhler (70)
TE	Jamie Wiliams (87)
WR	Ernest Givins (81)
QB	Warren Moon (1)
RB	Mike Rozier (30)
FB	Alonzo Highsmith (32)

DEFENSE

FΒ

DEFEN	5E
LE	Ray Childress (79)
NT	Doug Smith (99)
	Richard Byrd (71)
RE	William Fuller (95)
OLB	Robert Lyles (93)
ILB	John Grimsley (59)
ILB	Al Smith (54)
OLB	Johnny Meads (91)
LCB	Steve Brown (24)
RCB	Patrick Allen (29)
SS	Keith Bostic (25)
FS	Jeff Donaldson (31)

SPECIALISTS

Tony Zendejas (7) Greg Montgomery (9)

Pro Bowl All-Pro

GM: Ladd Herzeg; Head Coach: Jerry Glanville Asst. Coaches: Kim Helton (OL), Milt Jackson (WR), June Jones (QB), Floyd Reese (LB), Nick Saban (DB), Ray Sherman (RB), Doug Shively (DL), Richard Smith (ST/TE), Steve Watterson (strength & rehab.)

AMERICAN FOOTBALL CONFERENCE STANDINGS

AFC EAST	w	L	Т	Pct
Buffalo	12	4	0	.750
Indianapolis	9	7	0	.563
New England	9	7	0	.563
N.Y. Jets	8	7	1	.531
Miami	6	10	0	.375
AFC CENTRAL	W	L	Т	Pct
Cincinnati	12	4	0	.750
 * Cleveland 	10	6	0	.625
* Houston	10	6	0	.625
Pittsburgh	5	11	0	.313
AFC WEST	W	L	Т	Pct
Seattle	9	7	0	.563
Denver	8	8	0	.500
L.A. Raiders	7	9	0	.438
San Diego	6	10	0	.375
Kansas City	4	11	1	.281

NATIONAL FOOTBALL CONFERENCE STANDINGS

NFC EAST	w	L	т	Pct
Philadelphia	10	6	0	.625
N.Y. Giants	10	6	0	.625
Washington	7	9	0	.438
Phoenix	7	9	0	.438
Dallas	3	13	0	.188
NFC CENTRAL	W	L	Т	Pct
Chicago	12	4	0	.750
* Minnesota	11	5	0	.688
Tampa Bay	5	11	0	.313
Detroit	4	12	0	.250
Green Bay	4	12	0	.250
NFC WEST	W	L	Т	Pct
San Francisco	10	6	0	.625
* L.A. Rams	10	6	0	.625
New Orleans	10	6	0	.625
Atlanta	5	11	0	.313

1987 SEASON (9 **PLACE AFC CENTRAL**

DATE	OPPONENT	SCORE	W/L	ATT
Sep. 13	L.A. RAMS	20-16	W	33,186
Sep. 20	at Buffalo	30-34	L	56,534
Sep. 27	L.A. RAIDERS	Canceled d	ue to play	ers' strike
+Oct. 4	at Denver	40-10	W	38,494
+Oct. 11	at Cleveland	15-10	W	38,927
+Oct. 18	NEW ENGLAND	7-21	L	26,294
Oct. 25	ATLANTA	37-33	W	29,062
Nov. 1	at Cincinnati	31-29	W	52,700
Nov. 8	at San Francisco	20-27	L	59,740
Nov. 15	at Pittsburgh	23-3	W	56,177
Nov. 22	CLEVELAND	7-40	L	51,161
Nov. 29	at Indianapolis	27-51	L	54,999
Dec. 6	SAN DIEGO	33-18	W	31,714
Dec. 13	at New Orleans	10-24	L	68,257
Dec. 20	PITTSBURGH	24-16	W	38,683
Dec. 27	CINCINNATI	21-17	W	49,775
Jan. 3	SEATTLE	23-20*	W	49,622
Jan. 10	at Denver	10-34	L	75,968
+ Replaceme	ent games	* Overtime		

	TITANS	OPP
Total First Downs	294	287
Rushing	118	98
Passing	150	153
Penalty	26	36
3rd Down: Made/Att	73/208	65/201
3rd Down Pct.	35.1	32.3
4th Down: Made/Att	9/16	5/11
4th Down Pct.	56.3	45.5
Possession Avg.	30:17	29:43
Total Net Yards	5223	4993
Avg. Per Game	348.2	332.9
Total Plays	998	976
Avg. Per Play	5.2	5.1
Net Yards Rushing	1923	1848
Avg. Per Game	128.2	123.2
Total Rushes	486	446
Net Yards Passing	3300	3145
Avg. Per Game	220.0	209.7
Sacked/Yards Lost	30/234	35/271
Gross Yards	3534	3416
Att./Comp.	482/240	495/266
Completion Pct.	49.8	53.7
Had Intercepted	23	23
Punts/Average	75/39.1	77/39.4
Net Punting Avg.	75/31.4	77/34.6
Penalties/Yards	114/1029	101/874
Fumbles/Ball Lost	32/14	37/14
Touchdowns	38	37
Rushing	12	10
Passing	24	25
Returns	2	2

Opponents		75	117	7	1 8	6	0	349
SCORING	TD	RU	PA	RT	PAT	FG	s	TP
Zendejas	0	0	0	0	32/33	20/26	0	92
Givins	6	0	6	0			0	36
D. Hill	6	0	6	0			0	36
Duncan	5	0	5	0			0	30
Diettrich	0	0	0	0	5/5	6/6	0	23
Moon	3	3	0	0			0	18
Rozier	3	3	0	0			0	18
J. Williams	3	0	3	0			0	18
Highsmith	2	1	1	0			0	12
Pinkett	2	2	0	0			0	12
Gehring	1	0	1	0			0	6
Jackson	1	1	0	0			0	6
Lyles	1	0	0	1			0	6
McDonald	1	0	1	0			0	6
Pease	1	1	0	0			0	6
Seale	1	0	0	1			0	6
Tillman	1	1	0	0			0	6
O. Williams	1	0	1	0			0	6
Baker	0	0	0	0			1	2
Oilers	38	12	24	2	37/38	26/32	1	345
Opponents	37	10	25	2	35/36	30/36	1	349
RUSHING			No	Yd	ls Av	n I	а	TD

112

BY PERIODS

Oilers

RUSHING	No	Yds	Avg	Lg	TD
Rozier	229	957	4.2	41	3
Jackson	60	232	3.9	16t	1
Pinkett	31	149	4.8	22	2
Hunter	34	144	4.2	21	0
Moon	34	112	3.3	20	3
Highsmith	29	106	3.7	25	1
Wallace	19	102	5.4	19	0
Pease	15	33	2.2	8	1

PASSING	Att	Cmp	Pct	Yards	Yds/Att	TD	Int	Lg	Sk/Yds	Rating
Moon	368	184	50.0	2806	7.63	21	18	83t	25/198	74.2
Pease	113	56	49.6	728	6.44	3	5	51	5/36	60.6
D. Hill	1	0	0.0	0	0.00	0	0	0	0/0	39.6
Oilers	482	240	49.8	3534	7.33	24	23	83t	30/234	70.8
Opponents	495	266	3416	53.7	6.90	25	23	72t	35/271	73.1

9-6 REGULAR SE	ASON,	I-I P	LAYO	FFS) •	2ND
Tillman	12	29	2.4	13	1
Cobble	9	23	2.6	12	0
Moore	7	22	3.1	11	0
Harris	1	17	17.0	17	0
Valentine	5	10	2.0	4	0
Givins	1	-13	-13.0	-13	0
Oilers	486	1923	4.0	41	12
Opponents	446	1848	4.1	57	10
RECEIVING	No	Yds	Avg	Lg	TD
Givins	53	933	17.6	83t	6
D. Hill	49	989	20.2	52t	6
Rozier	27	192	7.1	27	0
Duncan	13	237	18.2	48	5
J. Williams	13	158	12.2	25	3
O. Williams	11	165	15.0	36t	1
Drewrey	11	148	13.5	35	0
Harris	10	164	16.4	39	0
Jackson	10	44	4.4	16	0
Jeffires	7	89	12.7	23	0
Wallace	7	34	4.9	7	0
Walters	5	99	19.8	51	0
Gehring	5	64	12.8	31t	1
McDonald	4	56	14.0	24	1
Highsmith	4	55	13.8	33t	1
Moore	3	21	7.0	10	0
Hunter	3	17	5.7	11	0
Valentine	2	10	5.0	7	0
Darrington	1	38	38.0	38	0
James	1	14	14.0	14	0
Pinkett	1	7	7.0	7	0
Oilers	240	3534	14.7	83t	24
Opponents	266	3416	12.8	72t	25
INTERCEPTIONS	No	Yds	Avg	Lg	TD
Bostic	6	-14	-2.3	<u></u>	0
Bryant	4	75	18.8	29	0
Donaldson	4	16	4.0	9	0
St. Brown	2	45	22.5	35	0
Lyles	2	42	21.0	27	0
Seale	1	73	73.0	73t	1
P. Allen	1	37	37.0	24	0
Small	1	3	37.0	3	0
Ollidii D. Jahraan	1	0	0.0	0	0

PUNTING	No	Yds	Avg	Net	ТВ	In	Lg	В
Gossett LG	44	1777	40.4	31.6	6	4	55	1
Gossett TM	25	1008	40.3	30.1	2	0	53	1
L.Johnson TM	41	1652	40.3	32.9	3	5	59	0
Superick	8	269	33.6	28.0	1	2	45	0
Oilers	75	2929	39.1	31.4	6	7	59	1
Opponents	77	3033	39.4	34.6	6	22	62	0

23

0 0.0

274

225

-3.0

11.9

0

73t

0

0

R. Johnson

Opponents

Newsom

Oilers

PUNT RETURNS	NO	FU	tas	Avg	Lg	עו
K. Johnson	24	5	196	8.2	26	0
Duncan	8	2	23	2.9	9	0
Drewrey	3	1	11	3.7	5	0
Walters	2	6	19	9.5	12	0
Oilers	37	14	249	6.7	26	0
Opponents	43	10	454	10.6	45	0
KICKOFF RETUR	NS	No	Yds	Ava	La	TD

Duncan	28	546	19.5	02	U
Pinkettt	17	322	18.9	30	0
Drewrey	8	136	17.0	27	0
Hunter	4	79	19.8	28	0
Harris	3	87	29.0	43	0
K. Johnson	2	24	12.0	18	0
J. Davis	1	0	0.0	0	0
Fuller	1	0	0.0	0	0
Tillman	1	0	0.0	0	0
Valentine	1	13	13.0	13	0
Walters	1	18	18.0	18	0
Wallace*	0	0		0	0
Oilers	67	1225	18.3	62	0
Opponents	57	1177	20.6	74	0
*one fair catch					

FIELD GOALS	1-19	20-29	30-39	40-49	50+
Zendejas	2/2	5/5	4/6	8/12	1/1
Diettrich	0/0	2/2	1/1	3/3	0/0
Oilers	2/2	7/7	5/7	11/15	1/1
Opponents	1/1	11/11	11/12	7/11	0/1

Zendejas: (44G, 19G) (52G, 27G, 30G) () () (48N, 34N) (31G, 43G, 24G) (47G) (20G, 48G) (34G, 20G, 40G) (48N) (37B, 18G, 48N, 44G) (48G, 47G) (21G) (34G), (42N)

Diettrich: () () (43G, 39G, 44G, 27G) (45G, 23G) () () () () () ()

(39G, 37G, 45G, 18G) (32G, 33G, 26G, 43N, 39G, 32G) (44N, 28G, 38G) (22G) (21G, 32G, 31N) (36G, 45G, 49G) (27G) (48N, 46N, 28G) (25G, 35G, 20G) (43G)

SACKS
Childress 6.0, Martin (Hou) 3.0, Meads 4.0, D. Smith 3.5, Bostic 3.0, Baker 2.5, Cooks 2.0, Fuller 2.0, B. Johnson 2.0, Lyles 2.0, Byrd 1.0, Donaldson 1.0, Fox 1.0, Newsome 1.0, Seale 1.0 Oilers 35.0, Opponents 30.0

TACKLES (Solo-Assists-Total)
A. Smith (44-56-100), Grimsley (56-41-97), Donaldson (50-43-93), Lyles (55-25-80), Childress (44-25-69), Bostic (46-21-67), Meads (40-24-64), St. Brown (32-15-47), D. Smith (28-19-47), Neads (40-24-94, St. Edward), St. Edward (22-14-36), Bryant (24-11-35), Martin (21-14-35), K. Johnson (25-5-30), Seale (18-10-28), R. Johnson (19-7-26), Fuller (13-9-22), McMillian (13-7-20), Cooks (7-5-12), Baker (8-3-11), Fairs (5-4-9), Caston (1-7-8), Birdsong (4-1-5), W. Johnson (4-0-4), Lyday (2-0-2) Team Totals: 615-375-990

USUAL STARTING LINEUP

DEFENSE

OFF	OFFENSE						
WR	Drew Hill (85)						
LT	Bruce Davis (77)						
LG	Mike Munchak (63)						
С	Jay Pennison (52)						
RG	Bruce Matthews (74)						
RT	Dean Steinkuhler (70)						
TE	Jamie Wiliams (87)						
WR	Ernest Givins (81)						
QB	Warren Moon (1)						
RB	Mike Rozier (30)						
FB	Ray Wallace (35)						
	. ,						

LE	Ray Childress (79)
NT	Doug Smith (99)
RE	Richard Byrd (71)
OLB	Robert Lyles (93)
ILB	John Grimsley (59)
ILB	Al Smith (54)
OLB	Johnny Meads (91)
LCB	Steve Brown (24)
RCB	Patrick Allen (29)
SS	Keith Bostic (25)
FS	Jeff Donaldson (31)

SPECIALISTS

Tony Zendejas (7) Jeff Gossett (8)

Pro Bowl All-Pro

GM: Ladd Herzeg; **Head Coach:** Jerry Glanville **Asst. Coaches:** Tom Bettis (DB), Kim Helton (OL), Milt Jackson (WR), Dick Jamieson (RB), June Jones (QB), Miller McCalmon (ST/TE), Floyd Reese (LB), Doug Shively (DL), Steve Watterson (strength & rehab.)

AMERICAN FOOTBALL CONFERENCE STANDINGS

AFC EAST	w	L	T	Pct
Indianapolis	9	6	0	.600
New England	8	7	0	.533
Miami	8	7	0	.533
Buffalo	7	8	0	.467
N.Y. Jets	6	9	0	.400
AFC CENTRAL	W	L	Т	Pct
Cleveland	10	5	0	.667
* Houston	9	6	0	.600
Pittsburgh	8	7	0	.533
Cincinnati	4	11	0	.267
AFC WEST	W	L	Т	Pct
Denver	10	4	1	.700
* Seattle	9	6	0	.600
San Diego	8	7	0	.533
L.A. Raiders	5	10	0	.333
Kansas City	4	11	0	.267

NATIONAL FOOTBALL CONFERENCE STANDINGS

NFC EAST	W	L	Т	Pct
Washington	11	4	0	.733
Dallas	7	8	0	.467
St. Louis	7	8	0	.467
Philadelphia	7	8	0	.467
N.Y. Giants	6	9	0	.400
NFC CENTRAL	W	L	Т	Pct
Chicago	11	4	0	.733
 * Minnesota 	8	7	0	.533
Green Bay	5	9	1	.367
Tampa Bay	4	11	0	.267
Detroit	4	11	0	.267
NFC WEST	W	L	Т	Pct
San Francisco	13	2	0	.867
* New Orleans	12	3	0	.800
L.A. Rams	6	9	0	.400
Atlanta	3	12	Λ	200

1986 SEASON (5-11 REGULAR SEASON, O-O PLAYOFFS) · 4TH PLACE AFC CENTRAL

OPPONENT	SCORE	W/L	ATT	
at Green Bay	31-3	W	54,065	
CLEVELAND	20-23	L	46,049	
at Kansas City	13-27	L	43,699	
PITTSBURGH	16-22*	L	42,001	
at Detroit	13-24	L	41,960	
CHICAGO	7-20	L	46,026	
at Cincinnati	28-31	L	53,844	
L.A.RAIDERS	17-28	L	41,641	
at Miami	7-28	L	43,804	
CINCINNATI	32-28	W	32,130	
at Pittsburgh	10-21	L	49,724	
INDIANAPOLIS	31-17	W	31,792	
at Cleveland	10-13*	L	62,309	
at San Diego	0-27	L	40,103	
MINNESOTA	23-10	W	32,738	
BUFFALO	16-7	W	31,409	
	TITANS	TITANS		
owns	29	299		
	10	102		
	CLEVELANĎ at Kansas City PITTSBURGH at Detroit CHICAGO at Cincinnati L.A.RAIDERS at Miami CINCINNATI at Pittsburgh INDIANAPOLIS at Cleveland at San Diego MINNESOTA BUFFALO	at Green Bay 31-3 CLEVELAND 20-23 at Kansas City 13-27 PITTSBURGH 16-22* at Detroit 13-24 CHICAGO 7-20 at Cincinnati 28-31 L.A.RAIDERS 17-28 at Miami 7-28 CINCINNATI 32-28 CINCINNATI 32-28 INDIANAPOLIS 31-17 at Cleveland 10-13* at San Diego 0-27 MINNESOTA 23-10 BUFFALO 16-7	at Green Bay 31-3 W CLEVELAND 20-23 L at Kansas City 13-27 L PITTSBURGH 16-22* L at Detroit 13-24 L CHICAGO 7-20 L at Cincinnati 28-31 L L.A.RAIDERS 17-28 L at Miami 7-28 L CINCINNATI 32-28 W at Pittsburgh 10-21 L INDIANAPOLIS 31-17 W at Cleveland 10-13* L at San Diego 0-27 L MINNESOTA 23-10 W BUFFALO 16-7 W	

		TITA	NS		OPP
Total First Downs			299		285
Rushing			101		102
Passing			179		137
Penalty			19		46
3rd Down: Made/Att		88/	233		79/223
3rd Down Pct.		3	37.8		35.4
4th Down: Made/Att		4	1/13		6/12
4th Down Pct.		3	30.8		50.0
Possession Avg.		30):33		29:27
Total Net Yards		5	149		5034
Avg. Per Game		32	21.8		314.6
Total Plays		1	089		1054
Avg. Per Play			4.7		4.8
Net Yards Rushing		1	700		2035
Avg. Per Game		10	06.3		127.2
Total Rushes			490		532
Net Yards Passing		3	449		2999
Avg. Per Game		21	15.6		187.4
Sacked/Yards Lost		48/	394		32/201
Gross Yards		3	843		3200
Att./Comp.		551/	288	4	90/228
Completion Pct.		5	52.3		46.5
Had Intercepted			31		16
Punts/Average		89/4		_	4/39.5
Net Punting Avg.		89/3			4/33.3
Penalties/Yards		121/1	018		85/674
Fumbles/Ball Lost		28	3/12		31/16
Touchdowns			30		39
Rushing			13		13
Passing			14		25
Returns			3		1
BY PERIODS 1	2	3	4	ОТ	PTS

Oilers		57	70	7			0	274
Opponents		37	131	7	1 8	1 9	9	329
SCORING	TD	RU	PA	RT	PAT	FG	s	TP
Zendejas	0	0	0	0	28/29	22/27	0	94
D. Hill	5	0	5	0			0	30
Wallace	5	3	2	0			0	30
Givins	4	1	3	0			0	24
Rozier	4	4	0	0			0	24
Pinkett	3	2	1	0			0	18
Moon	2	2	0	0			0	12
Woolfolk	2	0	2	0			0	12
Donaldson	1	0	0	1			0	6
Lyles	1	0	0	1			0	6
Mariarty	1	1	0	0			0	6
Munchak	1	0	0	1			0	6
J. Williams	1	0	1	0			0	6
Oilers	30	13	14	3	28/29	22/27	0	274
Opponents	39	13	25	1	38/38	19/29	0	329
RUSHING			No	Yd	s Av	g L	9	TD

RUSHING	No	Yds	Avg	Lg	TD
Rozier	199	662	3.3	19t	4
Pinkett	77	225	2.9	14	2
Wallace	52	218	4.2	19	3
Moon	42	157	3.7	19	2
Givins	9	148	16.4	43t	1
Moriarty	55	137	2.5	9	1
Banks	29	80	2.8	9	0
Woolfolk	23	57	2.5	15	0
Luck	2	12	6.0	8	0
Edwards	1	3	3.0	3	0
Oliver LG	1	1	1.0	1	0
Oliver TM	1	1	1.0	1	0
Oilers	490	1700	3.5	43t	13
Opponents	532	2035	3.8	45	13

PASSING	Att	Cmp	Pct	Yards	Yds/Att	TD	Int	Lg	Sk/Yds	Rating
Moon	488	256	52.5	3489	7.15	13	26	81t	41/332	62.3
Luck	60	31	51.7	341	5.68	1	5	27	7/62	39.7
Givins	2	0	0.0	0	0.00	0	0	0	0/0	39.6
Rozier	1	1	100.0	13	13.00	0	0	13	0/0	118.8
Oilers	551	288	52.3	3843	6.97	14	31	81t	48/394	59.7
Opponents	490	228	46.5	3200	6.53	25	16	85t	32/201	71.5

RECEIVING	No	Yds	Avg	Lg	<u>TD</u>
D. Hill	65	1112	17.1	81t	5
Givins	61	1062	17.4	60	3
Pinkett	35	248	7.1	20	1
Woolfolk	28	314	11.2	30	2
Rozier	24	180	7.5	23	0
J. Williams	22	227	10.3	33	1
Drewrey	18	299	16.6	31	0
Wallace	17	177	10.4	35t	2
Banks	7	71	10.1	17	0
T. Smith	4	72	18.0	25	0
Akiu	4	67	16.8	27	0
Moriarty	2	16	8.0	17	0
Oliver LG	1	-2	-2.0	-2	0
Oliver TM	1	-2	-2.0	-2	0
Oilers	288	3843	13.3	81t	14
Opponents	228	3200	14.0	85t	25
INTERCEPTIONS	No	Yds	Avg	Lg	TD
Lyday	3	24	8.0	24	0
Allen	3	20	6.7	18	0

INTERCEPTIONS	No	Yds	Avg	Lg	TD
Lyday	3	24	8.0	24	0
Allen	3	20	6.7	18	0
Brown	2	34	17.0	38	0
Eason	2	16	8.0	11	0
R. Johnson	2	6	3.0	6	0
Lyles	2	0	0.0	0	0
Bostic	1	0	0.0	0	0
Donaldson	1	0	0.0	0	0
Oilers	16	100	6.3	38	0
Opponents	31	325	10.5	36	1

PUNTING	No	Yds	Avg	Net	TB	ln	Lg	В
L. Johnson	88	3623	41.2	35.7	9	26	66	0
Zendejas	1	36	36.0	36.0	0	1	36	0
Oilers	89	3659	41.1	35.7	9	27	66	0
Opponents	94	3713	39.5	33.3	12	16	61	1

PUNT RETURNS	No	FC	Yds	Avg	Lg	TD
Drewrey	34	13	262	7.7	25	0
Givins	8	0	80	10.0	17	0
Pinkett	1	2	-1	-1.0	-1	0
Oilers	43	15	341	7.9	25	0
Opponents	40	21	303	7.6	41	0
KICKOFF RETUR	NS	No	Yds	Ava	La	TD

KICKOFF RETURNS	NO	ras	Avg	Lg	טו
Drewrey	25	500	20.0	32	0
Pinkett	26	519	20.0	48	0
Tasker	3	65	21.7	24	0
Riley	2	17	8.5	10	0
Woolfolk	2	38	19.0	21	0
Madsen	1	0	0.0	0	0
Oilers	59	1139	19.3	48	0
Opponents	32	695	21.7	44	0

FIELD GOALS	1-19	20-29	30-39	40-49	50+
Zendejas	1/1	7/7	7/9	6/7	1/3
Oilers	1/1	7/7	7/9	6/7	1/3
Opponents	0/0	7/7	4/5	7/15	1/2

Zendejas: (20G) (35G, 37G) () (45G, 29G, 23G) (25G, 45N, 19G) (54N) () (48G) () (42G, 25G, 30G, 46G) (44G, 39N) (34G, 32N) (53N, 47G) () (31G, 33G, 36G) (26G, 51G, 22G)
Opponents: (26G, 40N) (34G, 29G, 45G) (47G, 45G) (36N, 42G, 45G, 28G) (48B) (31G, 27G) (49B, 51G, 41N) (47N) (49N, 47N) () (37G) (23G, 29G) (20G, 35G) (40G) (53N, 42B)

SACKS

Childress 5.0, Meads 3.5, Byrd 3.0, Lyles 3.0, Abraham 2.0, Baker (Hou) 2.0, Bostic 2.0, D. Smith 2.0, Donaldson 1.5, Brown 1.0, Bush 1.0, Fuller 1.0. Golic 1.0, Grimsley 1.0, R. Johnson 1.0, Madsen 1.0, Taylor 1.0

Oilers 32.0, Opponents 48.0.

TACKLES (Solo-Assists-Total)

Grimsley (112-87-199), Childress (67-105-172), Abraham (77-59-136), Lyles (78-57-135), Byrd (44-80-124), Meads (59-52-111), Donaldson (58-52-110), Bostic (55-24-79), Brown (64-13-77), Golic (24-42-66), Eason (37-25-62), D. Smith (22-29-51), Allen (36-9-45), R. Johnson (17-6-23), Riley (12-11-23), Fuller (9-13-22), Bush (13-7-20), Fairs (11-4-15), McMillian (8-3-11), Baker (3-6-9), Matthews (62-8), Dodge (6-17-7), Banks (5-1-6), Madsen (3-3-6), Parks (3-2-5), Pinkett (4-0-4), Akiu (3-0-3), Oliver (2-0-2), D. Williams (1-0-1), Dressel (1-0-1), L. Johnson (1-0-1), Morgan (1-0-1), Griffin (1-0-1), Tasker (0-1-1) Drewrey (0-1-1), Taylor (0-1-1)

(0-1-1), Taylor (0-1-1) Team Totals: 866-714-1580

USUAL STARTING LINEUP

OI I LINE	/ L
WR	Drew Hill (85)
LT	Bruce Matthews (74)
LG	Mike Munchak (63)
С	Jim Romano (55)
	Jay Pennison (52)
RG	Kent Hill (72)
RT	Dean Steinkuhler (70)
TE	Jamie Wiliams (87)

WR Ernest Givins (81)
QB Warren Moon (1)
RB Mike Rozier (30)
FB Larry Moriarty (30)
Butch Woolfolk (40)

DEFENSE

DEFER	JL .
LE	Ray Childress (79)
NT	Doug Smith (99)
	Mike Golic (68)
RE	Richard Byrd (71)
OLB	Robert Lyles (93)
ILB	Avon Riley (53)
	John Grimsley (59)
ILB	Robert Abraham (56)
OLB	Johnny Meads (91)
LCB	Steve Brown (24)
RCB	Patrick Allen (29)
SS	Keith Bostic (25)
FS	Bo Eason (21)

SPECIALISTS

Tony Zendejas (7) Lee Johnson (11)

Jeff Donaldson (31)

Pro Bowl

All-Pro

GM: Ladd Herzeg; Head Coach: Jerry Glanville Asst. Coaches: Dick Jamieson (off. coord./RB), Tom Bettis (DB), Gary Huff (QB), Milt Jackson (WR), Miller McCalmon (ST), Floyd Reese (LB), Doug Shively (DL), Bill Walsh (OL), Steve Watterson (strength & cond.)

AMERICAN FOOTBALL CONFERENCE STANDINGS

AFC EAST	w	L	т	Pct
New England	11	5	0	.688
* N.Y. Jets	10	6	0	.625
Miami	8	8	0	.500
Buffalo	4	12	0	.250
Indianapolis	3	13	0	.188
AFC CENTRAL	W	L	Т	Pct
Cleveland	12	4	0	.750
Cincinnati	10	6	0	.625
Pittsburgh	6	10	0	.375
Houston	5	11	0	.313
AFC WEST	W	L	Т	Pct
Denver	11	5	0	.688
 * Kansas City 	10	6	0	.625
Seattle	10	6	0	.625
L.A. Raiders	8	8	0	.500
San Diego	4	12	0	.250

NATIONAL FOOTBALL CONFERENCE STANDINGS

NFC EAST	VV	L		PCt
N.Y. Giants	14	2	0	.875
* Washington	12	4	0	.750
Dallas	7	9	0	.438
Philadelphia	5	10	1	.344
St. Louis	4	11	1	.281
NFC CENTRAL	W	L	Т	Pct
Chicago	14	2	0	.875
Minnesota	9	7	0	.563
Detroit	5	11	0	.313
Green Bay	4	12	0	.250
Tampa Bay	2	14	0	.125
NFC WEST	W	L	Т	Pct
San Francisco	10	5	1	.656
* L.A. Rams	10	6	0	.625
Atlanta	7	8	1	.469
New Orleans	7	a	Λ	/138

* Wild Card for Playoffs

NEC EAST

1985 SEASON (5-11 REGULAR SEASON, O-O PLAYOFFS) · 4TH PLACE AFC CENTRAL

DATE	OPPONENT	SCORE	W/L	ATT
Sep. 8	MIAMI	26-23	W	47,656
Sep. 15	at Washington	13-16	L	53,553
Sep. 22	at Pittsburgh	0-20	L	58,572
Sep. 29	DALLAS	10-17	L	49,686
Oct. 6	at Denver	20-31	L	74,699
Oct. 13	CLEVELAND	6-21	L	38,386
Oct. 20	CINCINNATI	44-27	W	35,590
Oct. 27	at St. Louis	20-10	W	43,190
Nov. 3	KANSAS CITY	23-20	W	41,238
Nov. 10	at Buffalo	0-20	L	21,881
Nov. 17	PITTSBURGH	7-30	L	45,977
Nov. 24	SAN DIEGO	37-35	W	34,336
Dec. 1	at Cincinnati	27-45	L	46,140
Dec. 8	NY GIANTS	14-35	L	36,576
Dec. 15	at Cleveland	21-28	L	50,793
Dec. 22	at Indianapolis	16-34	L	55,818
* Overtime				
		TITAN	s	OPP

		TITAI	NS		OPP
Total First Downs		2	70		356
Rushing			96		150
Passing		1	49		158
Penalty			25		48
3rd Down: Made/Att		74/2	18		84/213
3rd Down Pct.		33	3.9		39.4
4th Down: Made/Att		8/	20		10/15
4th Down Pct.		40	0.0		66.7
Possession Avg.		28:	07		31:53
Total Net Yards		46	52		6155
Avg. Per Game		290	0.8		384.7
Total Plays		9	98		1091
Avg. Per Play		4	1.7		5.6
Net Yards Rushing		15	70		2814
Avg. Per Game		98	3.1		175.9
Total Rushes		4	28		588
Net Yards Passing		30	28		3341
Avg. Per Game		192	2.6		208.8
Sacked/Yards Lost		58/4	41		41/313
Gross Yards		35	23		3654
Att./Comp.		512/2	77	4	62/260
Completion Pct.		54	1.1		56.3
Had Intercepted			22		15
Punts/Average		84/41			8/39.4
Net Punting Avg.		84/3			88/33.3
Penalties/Yards		127/11		1:	21/908
Fumbles/Ball Lost		41/	15		35/20
Touchdowns			32		51
Rushing			13		21
Passing			18		29
Returns			1		1
BY PERIODS 1	2	3	4	ОТ	PTS

DI I ERIODO					<u> </u>		<u> </u>	1 10
Oilers		24	90	6	3 10	7	0	284
Opponents		126	94	11	2 8	0	0	412
SCORING	TD	RU	PA	RT	PAT	FG	S	TP
Zendejas	0	0	0	0	29/31	21/27	0	92
Hill	9	0	9	0			0	54
Rozier	8	8	0	0			0	48
Woolfolk	5	1	4	0			0	30
Moriarty	3	3	0	0			0	18
T. Smith	2	0	2	0			0	12
Akiu	1	0	0	1			0	6
Dressel	1	0	1	0			0	6
Edwards	1	1	0	0			0	6
McCloskey	1	0	1	0			0	6
Williams	1	0	1	0			0	6
Oilers	31	13	18	1	29/31	21/27	0	284
Opponents	50	21	29	1	48/50	19/34	0	412
RUSHING			No	Yd	ls Av	a L	a	TD

RUSHING	No	Yds	Avg	Lq	TD
Rozier	133	462	3.5	30	8
Woolfolk	103	392	3.8	43	1
Moriarty	106	381	3.6	18	3
Moon	39	130	3.3	17	0
Edwards	25	96	3.8	19	1
Luck	15	95	6.3	17	0
Tasker	2	16	8.0	13	0
Moroski	2	2	1.0	2	0
L. Johnson	1	0	0.0	0	0
Drewrey	2	-4	-2.0	5	0
Oilers	428	1570	3.7	43	13
Opponents	588	2814	4.8	67	21

PASSING	Att	Cmp	Pct	Yards	Yds/Att	TD	Int	Lg	Sk/Yds	Rating
Moon	377	200	53.1	2709	7.19	15	19	80t	46/366	68.5
Luck	100	56	56.0	572	5.72	2	2	46t	8/50	70.9
Moroski	34	20	58.8	249	7.32	1	1	46	4/25	79.2
Zendejas	1	1	100.0	-7	100.0	0	0	0	0/0	79.2
Oilers	512	277	54.1	3523	6.88	18	22	80t	58/441	69.7
Opponents	462	260	56.3	3654	7.91	29	15	68t	41/313	89.3

RECEIVING	No	Yds	Avg	Lg	TD
Woolfolk	80	814	10.2	80t	4
Hill	64	1169	18.3	57t	9
T. Smith	46	660	14.3	33	2
Williams	39	444	11.4	29	1
Moriarty	17	112	6.6	16	0
Rozier	9	96	10.7	52	0
	7	71			0
Edwards			10.1	31	-
McCloskey	4	29	7.3	24t	1
Dressel	3	17	5.7	12	1
Akiu	2	32	16.0	24	0
Drewrey	2	28	14.0	19	0
Tasker	2	19	9.5	14	0
Holston	1	25	25.0	25	0
Walls	1	7	7.0	7	0
Oilers	277	3523	12.7	80t	18
Opponents	260	3654	14.1	68t	29
INTERCEPTIONS	No	Yds	Avg	Lg	TD
Drawn		44	0.0	22	

INTERCEPTIONS	No	Yds	Avg	Lq	TD
Brown	5	41	8.2	22	0
Eason	3	55	18.3	55	0
Bostic	3	28	9.3	26	0
Kush	2	6	3.0	6	0
Riley	1	14	14.0	14	0
Stensrud	1	0	0.0	0	0
Oilers	15	144	9.6	55	0
Opponents	22	267	12.1	61t	1

PUNTING	No	Yds	Avg	Net	TB	In	Lg	В
L. Johnson	83	3464	41.7	35.7	8	22	65	0
T. Smith	1	26	26.0	26.0	0	1	26	0
Oilers	84	3490	41.5	35.5	8	23	65	0
Opponents	68	2677	39.4	33.3	8	19	56	4

PUNT RETURNS	No	FC	Yds	Avg	Lg	TD
Drewrey	24	10	215	9.0	23	0
Donaldson	6	1	35	5.8	13	0
Oilers	30	11	250	8.3	23	0
Opponents	45	7	345	7.7	31	0

KICKOFF RETURNS	No	Yds	Avg	Lg	TD
Drewrey	26	642	24.7	50	0
Tasker	17	447	26.3	52	0
Walls	12	234	19.5	42	0
Donaldson	5	93	18.6	22	0
Brown	2	45	22.5	28	0
Williams	2	21	10.5	12	0
Breihl	1	5	5.0	5	0
Hill	1	22	22.0	22	0
Lyday	1	6	6.0	6	0
Oilers	67	1515	22.6	52	0
Opponents	39	970	24.9	81	0

FIELD GOALS	1-19	20-29	30-39	40-49	50+
Zendejas	0/0	6/7	8/11	4/6	3/3
Oilers	0/0	6/7	8/11	4/6	3/3
Opponents	0/0	5/7	12/17	1/7	1/3

Zendejas: (35G, 46G) (44G, 35G, 42N, 33N) () (33G, 37N) (27G, 25G) (50G, 27G) (40N, 34G, 28G, 32G) (39G, 38G) (39N, 38G) () () (46G, 52G, 51G) (25G, 26G) () (24N) (45G) Opponents: (33G, 36G, 23G) (34G) (37G, 38G, 40N) (47N, 33N, 36N, 35G, 36N) (37G, 51N, 51N) () (47G, 22G) (30G, 28N, 42N, 33N) (32N, 35G, 39G) (24G, 23G) (52G, 31G, 34G) (47N) (28N, 29G, 48N) () (41B) ()

SACKS
Baker 5.5, Kush 5.0, Bostic 5.0, Stensrud 5.0, Childress 3.5, Bush 3.0, Eason 2.5, Riley 2.0, D. Smith 2.0, Sochia 2.0, Meads 1.5, Abraham 1.0, Brown 1.0, Byrd 1.0, Donaldson 1.0

Oilers 41.0, Opponents 58.0

TACKLES (Solo-Assists-Total)

Riley (80-67-147), Childress (71-64-135), Eason (87-44-131), Lyles (60-70-130), Abraham (51-59-110), Bostic (75-34-109), Bush (52-47-99), Grimsley (46-41-87), Brown (63-23-86), Baker (43-39-82), Stensrud (35-30-65), Allen (46-9-57), Byrd (18-33-51), Meads (28-12-40), Donaldson (26-4-30), Smith (15-14-29), Sochia (15-10-25), Kush (21-6-27), Lyday (18-9-27), Johson (15-1-16), Briehl (6-9-15), McCillian (1-0-1)

Team Totals: 872-625-1499

USUAL STARTING LINEUP OFFENSE

WR Tim Smith (83) Harvey Salem (73) LT Mike Munchak (63) C RG Jim Romano (55) John Schuhmacher (62) RT Bruce Matthews (74) ΤE Jamie Wiliams (87) WR Drew Hill (85) Warren Moon (1) QB Butch Woolfolk (40)

Larry Moriarty (30)

DEFENSE

LE	Ray Childress (79)
NT	Mike Stensrud (67)
RE	Jesse Baker (75)
OLB	Robert Lyles (93)
ILB	Avon Riley (53)
ILB	Robert Abraham (56)
OLB	Frank Bush (94)
LCB	Steve Brown (24)
RCB	Patrick Allen (29)
SS	Keith Bostic (25)
FS	Bo Eason (21)

SPECIALISTS

Tony Zendejas (7) Lee Johnson (11)

Pro Bowl All-Pro

GM: Ladd Herzeg; Head Coach: Hugh Campbell (14

games), Jerry Glanville (two games) **Asst. Coaches:** Joe Faragalli (off. coord.), Jerry Glanville (def. coord.*), Bill Allerheiligen (strength & cond.), John Devlin (inside LB), Gene Gaines (ST/outside LB), Ken Houston (DB), Bruce Lemmerman (WR), Bob Padilla (DL), Al Roberts (off. backs), Bill Walsh (OL)

* Coord. for first 14 games; head coach last two games

AMERICAN FOOTBALL CONFERENCE STANDINGS

AFC EAST	W	L	Т	Pct
Miami	12	4	0	.750
* N.Y. Jets	11	5	0	.688
* New England	11	5	0	.688
Indianapolis	5	11	0	.313
Buffalo	2	14	0	.125
AFC CENTRAL	W	L	Т	Pct
Cleveland	8	8	0	.500
Cincinnati	7	9	0	.438
Pittsburgh	7	9	0	.438
Houston	5	11	0	.313
AFC WEST	W	L	Т	Pct
L.A. Raiders	12	4	0	.750
Denver	11	5	0	.688
Seattle	8	8	0	.500
San Diego	8	8	0	.500
Kansas City	6	10	0	.375

NATIONAL FOOTBALL CONFERENCE STANDINGS

NFC EAST	W	L	Т	Pct
Dallas	10	6	0	.625
 N.Y. Giants 	10	6	0	.625
Washington	10	6	0	.625
Philadelphia	7	9	0	.438
St. Louis	5	11	0	.313
NFC CENTRAL	W	L	Т	Pct
Chicago	15	1	0	.938
Green Bay	8	8	0	.500
Minnesota	7	9	0	.438
Detroit	7	9	0	.438
Tampa Bay	2	14	0	.125
NFC WEST	W	L	Т	Pct
L.A. Rams	11	5	0	.688
 * San Francisco 	10	6	0	.625
New Orleans	5	11	0	.313

4

12

Ω

250

* Wild Card for Playoffs

Atlanta

1984 SEASON (3-13 REGULAR SEASON, O-O PLAYOFFS) · 4TH PLACE AFC CENTRAL

DATE	OPPONENT	SCORE	W/L	ATT
Sep. 2	L.A. RAIDERS	14-24	L	49,092
Sep. 9	INDIANAPOLIS	21-35	L	43,820
Sep. 16	at San Diego	14-31	L	52,266
Sep. 23	at Atlanta	10-42	L	45,248
Sep. 30	NEW ORLEANS	10-27	L	43,108
Oct. 7	at Cincinnati	3-13	L	43,637
Oct. 14	at Miami	10-28	L	54,080
Oct. 21	SAN FRANCISCO	21-34	L	39,900
Oct. 28	CINCINNATI	13-31	L	34,010
Nov. 4	at Pittsburgh	7-35	L	48,892
Nov. 11	at Kansas City	17-16	W	44,464
Nov. 18	NY JETS	31-20	W	40,141
Nov. 25	at Cleveland	10-27	L	46,077
Dec. 2	PITTSBURGH	23-20*	W	39,786
Dec. 9	at L.A. Rams	16-27	L	49,092
Dec. 16	CLEVELAND	20-27	L	33,676
* Overtime				
		TITAN	2	OPP

	TITANS	OPP
Total First Downs	284	345
Rushing	95	158
Passing	164	168
Penalty	25	19
3rd Down: Made/Att	64/193	104/218
3rd Down Pct.	33.2	47.7
4th Down: Made/Att	5/16	8/11
4th Down Pct.	31.3	72.7
Possession Avg.	28:02	31:58
Total Net Yards	4884	5968
Avg. Per Game	305.3	373.0
Total Plays	969	1075
Avg. Per Play	5.0	5.6
Net Yards Rushing	1656	2789
Avg. Per Game	103.5	174.3
Total Rushes	433	596
Net Yards Passing	3228	3179
Avg. Per Game	201.8	198.7
Sacked/Yards Lost	49/382	32/267
Gross Yards	3610	3446
Att./Comp.	487/282	447/271
Completion Pct.	57.9	60.6
Had Intercepted	15	13
Punts/Average	88/39.6	64/42.2
Net Punting Avg.	88/31.4	64/37.7
Penalties/Yards	99/813	105/876
Fumbles/Ball Lost	36/16	24/11
Touchdowns	28	53
Rushing	13	27
Passing	14	23
Returns	1	3
BY PERIODS 1 2	3 4	OT PTS

Opponents		113	111	92	2 12	1	0	437
SCORING	TD	RU	PA	RT	PAT	FG	s	TP
Cooper	0	0	0	0	13/13	11/13	0	46
Moriarty	7	6	1	0			0	42
Kempf	0	0	0	0	14/14	4/6	0	26
Campbell	4	4	0	0			0	24
Smith	4	0	4	0			0	24
J. Williams	3	0	3	0			0	18
Dressel	2	0	2	0			0	12
Bostic	1	0	0	1			0	6
Edwards	1	0	1	0			0	6
Holston	1	0	1	0			0	6
Luck	1	1	0	0			0	6
McCloskey	1	0	1	0			0	6
Moon	1	1	0	0			0	6
Mullins	1	0	1	0			0	6
Walls	1	0	1	0			0	6
Oilers	28	13	14	1	27/27	15/19	0	240
Opponents	53	27	23	3	51/52	22/30	1	437
RUSHING			No	Yds	s Av	g L	9	TD
Moriarty			189	78	5 4.	2 51	t	6
Camphell			96	279	3 2	9 2	2	4

82

Oilers

1100111110	110	1 45	Avg	-9	
Moriarty	189	785	4.2	51t	6
Campbell	96	278	2.9	22	4
Edwards	60	267	4.5	20	1
Moon	58	211	3.6	31	1
Luck	10	75	7.5	18	1
Joyner	14	22	1.6	9	0
Walls	4	20	5.0	20	0
Mullins	1	0	0.0	0	0
Cooper	1	-2	-2.0	-2	0
Oilers	433	1656	3.8	51t	13
Opponents	596	2789	4.7	54	27

PASSING	Att	Cmp	Pct	Yards	Yds/Att	TD	Int	Lg	Sk/Yds	Rating
Moon	450	259	57.6	3338	7.42	12	14	76	47/371	76.9
Luck	36	22	61.1	256	7.11	2	1	37	2/11	89.6
Moriarty	1	1	100.0	16	16.00	0	0	16	0/0	118.8
Oilers	487	282	57.9	3610	7.41	14	15	76	49/382	78.0
Opponents	447	271	60.6	3446	7.71	23	13	80t	32/267	89.8

RECEIVING	No	Yds	Avg	Lg	TD
Smith	69	1141	16.5	75t	4
J. Williams	41	545	13.3	32	3
Dressel	40	378	9.5	42	2
Moriarty	31	206	6.6	24	1
Holston	22	287	13.0	28	1
Edwards	20	151	7.6	20	0
Bryant	19	278	14.6	28	0
Walls	18	291	16.2	76	1
McCloskey	9	152	16.9	51	1
Mullins	6	85	14.2	25	1
Roaches	4	69	17.3	24	0
Campbell	3	27	9.0	15	0
Oilers	282	3610	12.8	76	14
Opponents	271	3446	12.7	80t	23
INTERCEPTIONS	No	Yds	Avg	Lq	TD
Tullis	4	48	12.0	22	0
Hartwin	3	23	77	19	Ω

INTERCEPTIONS		No	Yds	Avg	Lg	TD
Tullis		4	48	12.0	22	0
Hartwig		3	23	7.7	19	0
Brown		1	26	26.0	26	0
Eason		1	20	20.0	20	0
Lyday		1	12	12.0	12	0
Allen		1	2	2.0	2	0
Brazile		1	2	2.0	2	0
Abraham		1	1	1.0	1	0
Thompson		0	5		5	0
Oilers		13	139	10.7	26	0
Opponents		15	214	14.3	47	2
DUNTING No.	Vde	Δνα	Not	TD	In La	В

PUNTING	No	Yds	Avg	Net	ТВ	In	Lg	В
James	88	3482	39.6	31.4	5	20	55	0
Oilers	88	3482	39.6	31.4	5	20	55	0
Opponents	64	2702	42.2	37.7	7	18	69	0

152

Ava

5.8

19.6

19.3

49

FC Yds

26

PUNT RETURNS No

Roaches

Oilers

Opponents

Oilers	26	8	152	5.8	18	0
Opponents	60	9	618	10.3	55	0
KICKOFF RETU	JRNS	No	Yds	Avg	Lg	TD
Roaches		30	679	22.6	49	0
Walls		15	289	19.3	29	0
Allen		11	210	19.1	23	0
R. Williams		5	84	16.8	21	0
Brown		3	17	5.7	17	0
Joyner		3	57	19.0	24	0
Thompson		1	16	16.0	16	0
J. Williams		1	0	0.0	0	0

FIELD GOALS	1-19	20-29	30-39	40-49	50+
Cooper	2/2	2/2	4/4	3/5	0/0
Kempf	0/0	3/3	0/1	1/2	0/0
Oilers	2/2	5/5	4/5	4/7	0/0
Opponents	3/3	12/12	7/7	0/4	0/4

1352

986

Cooper: () () () () () () () () () (43N) (44G) (39G) (19G, 38G, 30G) (21G, 42G, 18G) (42N, 33G, 26G) **Kempf:** () () () (22G, 43N) (25G) (24G) (49G) (33N) () () () () ()

0.00

Opponents: (40N, 28G) () (23G) () (40B, 23G, 27G) (51N, 33G, 22G) (58N, 54N, 53N) (26G, 22G) (33G) () (31G, 38G, 33G) (19G, 27G, 43N) (18G, 29G) (32G, 24G) (35G, 19G, 41N) (29G, 29G)

SACKS
Baker 11.0, Stensrud 4.5, Sochia 3.5, Riley 2.5, Bingham 2.0, Bostic 2.0, Brazile 2.0, Hamm 2.0, Eason 1.0, Foster 1.0, Johnson 0.5

Oilers 32.0, Opponents 49.0

TACKLES (Solo-Assists-Total)

Abraham (106-92-198), Bingham (89-80-169), Bostic (101-51-152), Baker (61-41-102), Riley (48-33-81), Brazile (44-35-79), Hartwig (41-38-79), Stensrud (41-35-76), Grimsley (51-22-73), Tullis (52-18-70), Brown (47-18-65), Hamm (36-18-54), Donaldson (23-19-42), Sochia (16-25-41), Eason (18-17-35), Foster (15-10-25), Thompson (19-5-24), Johnson (11-9-20), Meads (7-13-20), Kennedy (14-3-17), Allen (11-6-17), Lyday (9-8-17), Joiner (7-10-17), Meadows (4-3-7), Studaway (4-0-4), Lyles

(2-0-2), Hunt (1-0-1) Team Totals: 878-609-1487

USUAL STARTING LINEUP

WR	Tim Smith (83)
LT	Harvey Salem (73)
LG	Mike Munchak (63)
С	Bruce Matthews (74)
	Jim Romano (55)
RG	Pat Howell (66)
	John Schuhmacher (62)
RT	Dean Steinkuhler (70)
	Bruce Matthews (74)
TE	Jamie Wiliams (87)
HB	Chris Dressel (88)

Herkie Walls (82)

Warren Moon (1) Earl Campbell (34) Larry Moriarty (30)

DEFENSE

WR

QB

OFFENSE

LE Bob Hamm (90) NT Mike Stensrud (67) Jesse Baker (75) RE OLB Avon Riley (53) ILB Gregg Bingham (54) II B Robert Abraham (56) OLB Robert Brazile (52) LCB Steve Brown (24) **RCB** Willie Tullis (20) Keith Bostic (25) SS Carter Hartwig (36) FS

SPECIALISTS.

Florian Kempf (4) John James (6)

Pro Bowl

TD

0

0

GM: Ladd Herzeg; Head Coach: Hugh Campbell Asst. Coaches: O. Kay Dalton (off. coord.), Jerry Glanville (def. coord.), Bill Allerheiligen (strength & cond.), John Devlin (LB), Gene Gaines (ST), Ken Houston (DB), Bruce Lemmerman (WR), Bob Padilla (DL), Al Roberts (off. backs), Bill Walsh (OL)

AMERICAN FOOTBALL CONFERENCE STANDINGS

AFC EAST	w	L	Т	Pct
Miami	14	2	0	.875
New England	9	7	0	.563
N.Y. Jets	7	9	0	.438
Indianapolis	4	12	0	.250
Buffalo	2	14	0	.125
AFC CENTRAL	W	L	Т	Pct
Pittsburgh	9	7	0	.563
Cincinnati	8	8	0	.500
Cleveland	5	11	0	.313
Houston	3	13	0	.188
AFC WEST	W	L	Т	Pct
Denver	13	3	0	.813
* Seattle	12	4	0	.750
 * L.A. Raiders 	11	5	0	.688
Kansas City	8	8	0	.500
San Diego	7	9	0	.438

NATIONAL FOOTBALL CONFERENCE STANDINGS

NFC EAST	w	L	Т	Pct
Washington	11	5	0	.688
 N.Y. Giants 	9	7	0	.563
St. Louis	9	7	0	.563
Dallas	9	7	0	.563
Philadelphia	6	9	1	.406
NFC CENTRAL	W	L	Т	Pct
Chicago	10	6	0	.625
Green Bay	8	8	0	.500
Tampa Bay	6	10	0	.375
Detroit	4	11	1	.281
Minnesota	3	13	0	.188
NFC WEST	W	L	Т	Pct
San Francisco	15	1	0	.938
* L.A. Rams	10	6	0	.625
New Orleans	7	9	0	.438

12

0

250

* Wild Card for Playoffs

Atlanta

1983 SEASON (2-14 REGULAR SEASON, 0-0 PLAYOFFS) · 4TH PLACE AFC CENTRAL

DATE	OPPONENT	SCORE	W/L	ATT
Sep. 4	GREEN BAY	38-41*	L	44,073
Sep. 11	at L.A. Raiders	6-20	L	37,526
Sep. 18	PITTSBURGH	28-40	L	44,150
Sep. 25	at Buffalo	13-30	L	60,070
Oct. 2	at Pittsburgh	10-17	L	56,901
Oct. 9	DENVER	14-26	L	44,209
Oct. 16	at Minnesota	14-34	L	58,910
Oct. 23	KANSAS CITY	10-13*	L	39,462
Oct. 30	at Cleveland	19-25*	L	68,851
Nov. 6	CINCINNATI	14-55	L	39,706
Nov. 13	DETROIT	27-17	W	40,660
Nov. 20	at Cincinnati	10-38	L	46,375
Nov. 27	at Tampa Bay	24-33	L	38,625
Dec. 4	MIAMI	17-24	L	39,434
Dec. 11	CLEVELAND	34-27	W	29,746
Dec. 18	at Baltimore	10-20	L	20,418
* Overtime				
		TITAN	S	OPP
Total First	Downs	29	5	332
Rushi	ng	12	120	
	-		_	

		TITA	NS		OPP
Total First Downs			295		332
Rushing			120		161
Passing			155		150
Penalty			20		21
3rd Down: Made/Att		87/	223		85/205
3rd Down Pct.		3	39.0		41.5
4th Down: Made/Att			9/16		8/9
4th Down Pct.			6.3		88.9
Possession Avg.			:40		30:20
Total Net Yards		4	900		5632
Avg. Per Game		30	6.3		352.0
Total Plays		1	033		1031
Avg. Per Play			4.7		5.5
Net Yards Rushing		1	998		2787
Avg. Per Game		12	24.9		174.2
Total Rushes			502		576
Net Yards Passing		2	902		2845
Avg. Per Game		18	31.4		177.8
Sacked/Yards Lost		49/	384		31/250
Gross Yards		3	286		3095
Att./Comp.		482/	260	4	24/252
Completion Pct.		5	3.9		59.4
Had Intercepted			29		14
Punts/Average		80/3			5/39.5
Net Punting Avg.		80/3	32.8	6	5/33.0
Penalties/Yards		84/	784	1	04/825
Fumbles/Ball Lost		26	6/18		34/15
Touchdowns			34		54
Rushing			16		23
Passing			16		26
Returns			2		5
BY PERIODS 1	2	3	4	ОТ	PTS

Oilers		67	57	6	7 9	7 ()	288
Opponents		100	157	8	1 11	0 12	2	460
SCORING	TD	RU	PA	RT	PAT	FG	s	TP
Kempf	0	0	0	0	33/34	17/21	0	84
Campbell	12	12	0	0			0	72
Smith	6	0	6	0			0	36
Dressel	4	0	4	0			0	24
Crutchfield LG	3	3	0	0			0	18
Moriarty	3	3	0	0			0	18
Renfro	2	0	2	0			0	12
Arnold	1	0	1	0			0	6
C. Brown	1	1	0	0			0	6
S. Brown	1	0	0	1			0	6
Edwards	1	0	1	0			0	6
McCloskey	1	0	1	0			0	6
Roaches	1	0	0	1			0	6
Walls	1	0	1	0			0	6
Oilers	34	16	16	2	33/34	17/21	0	288
Opponents	54	23	26	5	49/51	29/36	0	460

RUSHING	No	Yds	Avg	Lg	TD
Campbell	322	1301	4.0	42	12
Crutchfield LG	140	578	4.1	17	3
Crutchfield TM	3	7	2.3	5	0
Moriarty	65	321	4.9	80	3
Craft	55	147	2.7	8	0
Luck	17	55	3.2	17	0
Walls	5	44	8.8	14	0
Nielsen	8	43	5.4	20	0
Edwards	16	40	2.5	9	0
Smith	2	16	8.0	9	0
Manning	2	13	6.5	11	0
Allen	1	5	5.0	5	0
Dressel	1	3	3.0	3	0

PASSING	Att	Cmp	Pct	Yards	Yds/Att	TD	Int	Lg	Sk/Yds	Rating
Luck	217	124	57.1	1375	6.34	8	13	66	16/138	63.4
Nielsen	175	90	51.4	1125	6.41	5	8	48	22/163	62.2
Manning	88	44	50.0	755	8.58	2	8	47t	11/83	49.2
Bryant	1	1	100.0	24	24.0	1	0	24t	0/0	158.3
James	1	1	100.0	7	7.0	0	0	7	0/0	95.8
Oilers	482	260	53.9	3286	6.82	16	29	66	49/384	61.4
Opponents	424	252	59.4	3095	7.30	26	14	74t	31/250	88.7

14 KEUULAK	SEASUN,	ט-ט	PLAT	OLL 21	. 411
Renfro	1	3	3.0	3	0
C. Brown	3	0	0.0	1t	1
James	1	0	0.0	0	0
Oilers	502	1998	4.0	80	16
Opponents	576	2787	4.8	52	23
Opponents	376	2/0/	4.0	32	23
RECEIVING	No	Yds	Avg	Lg	TD
Smith	83	1176	14.2	47t	6
Dressel	32	316	9.9	35t	4
Renfro	23	316	13.7	38t	2
Campbell	19	216	11.4	66	0
Crutchfield LG	19	133	7.0	15	0
Bryant	16	211	13.2	26	0
McCloskey	16	137	8.6	20	1
Holston	14	205	14.6	43	0
Walls	12	276	23.0	48	1
Arnold	12	137	11.4	37	1
Craft	12	99	8.3	14	0
Edwards	9	79	8.8	20	1
Casper TM	7	79	11.3	17	0
Moriarty	4	32	8.0	12	0
Kempf	1	7	7.0	7	0
Oilers	260	3286	12.6	66	16
Opponents	252	3095	12.3	74t	26
INTERCEPTIONS	No	Yds	Avg	Lg	TD
Tullis	5	65	13.0	44	0
Hatchett LG	4	36	9.0	25	0
Kay	2	31	15.5	27	0
Bostic	2	0	0.0	0	0
Reinfeldt	1	19	19.0	19	0
S. Brown	1	16	16.0	16	0
Bingham	1	4	4.0	4	0
Dingnam		7	4.0	7	U

Riley			1	0	0.0		0	0
Oilers			14	135	9.6	4	4	0
Opponents			29	392	13.5	71	lt	2
PUNTING	No	Yds	Avg	Net	ТВ	In	Lg	В
James	79	3136	39.7	32.8	8	12	53	1
Oilers	80	3136	39.2	32.8	8	12	53	1
Onnonete	C E	2567	20 E	22.0	12	40	60	•

0 0.0 0

0

Ollers	20	9	159	0.0	23	U
Opponents	47	15	354	7.5	43	0
KICKOFF RETU	JRNS	No	Yds	Avg	Lg	TD
S. Brown		31	795	25.6	93t	1
Roaches		34	641	18.9	97t	1
Walls		9	110	12.2	25	0
Dressel		4	40	10.0	13	0
Moriarty		2	25	12.5	16	0
Hunt		1	12	12.0	12	0
McCloskey		1	11	11.0	11	0
Tullis		1	16	16.0	16	0
Riley		0	26		26	0
Oilers		83	1676	20.2	97t	2
Opponents		61	1280	21.0	55	0

FIELD GOALS	1-19	20-29	30-39	40-49	50+
Kempf	1/1	4/4	7/8	4/6	1/2
Oilers	1/1	4/4	7/8	4/6	1/2
Opponents	2/2	6/7	9/11	12/15	0/1

 $\begin{array}{l} \textbf{Kempf:} \ (49G, 59N) \ (40G, 34B, 38G) \ () \ (31G, 25G) \ (34G) \ () \ () \ (32G, 42N) \ (19G, 24G) \ () \ (47G, 21G) \ (34G) \ (51G) \ (23G) \ (41G, 21G) \ (34G) \ (51G) \ (23G) \ (41G, 21G) \ (34G) \ (51G) \ (23G) \ (41G, 21G) \ (34G) \ (51G) \ (23G) \ (41G, 21G) \ (34G) \ (51G) \ (23G) \ (41G, 21G) \ (34G) \ (3$ 45N, 39G) (34G)

Opponents: (46G, 42G) (36N, 41B, 26N) (49G, 35G, 20G, 22G) (48G) (18G) (45G, 39G, 30N, 49G, 35G) (44G, 28G, 48N) (31G, 52N, 41G) (37G, 37G, 29G, 30G) (44G, 29G) (35G) (26G) (41N) (19G) (44G, 45G) (48G, 37G)

SACKS

Abraham

PUNT RETURNS

Baker 5.5, Taylor 4.5, Foster 3.5, Bostic 3.0, Hamm 3.0, Brazile 2.5, Sochia 2.5, Stensrud 2.0, Abraham 1.0, Hartwig 1.0. Hunt

1.0,Thompson 1.0, Riley 0.5 Oilers 31.0, Opponents 49.0

TACKLES (Solo-Assists-Total)

Bingham (87-48-135), Abraham (83-34-117), Bostic (70-21-91), Brazile (55-35-90), Hartwig (59-17-76), Riley (56-19-75), Baker (49-17-66), Brown (48-12-60), Tullis (50-9-59), Sochia (45-10-55), Hamm (41-12-53), Hunt (30-7-37), Thompson (29-5-34), Kay (27-4-31), Stensrud (18-8-26), Reinfeldt (15-7-22), Wilson (16-1-17), Foster (8-4-12), Joiner (4-1-5), Meadows (2-0-2) Oilers (792-271-1063)

USUAL STARTING LINEUP

OFFENS	SE .
WR	Mike Renfro (83)
	Steve Bryant (81)
LT	Doug France (77)
LG	Mike Munchak (63)
С	David Carter (58)
RG	Bruce Matthews (74)
RT	Harvey Salem (73)
TE	Chris Dressel (88)
WR	Tim Smith (83)

Oliver Luck (10) Earl Campbell (34) RB Larry Moriarty (30) FB or TE Mike McCloskey (89)

Gifford Nielsen (7)

DEFENSE

Bob Hamm (90) LE NT Brian Sochia (72 Mike Stensrud (67) Jesse Baker (75) RE Avon Riley (53) OLB Gregg Bingham (54) ILB Robert Abraham (56) II B Robert Brazile (52) OLB Steve Brown (24) Bill Kay (22) RCB Willie Tullis (20) Keith Bostic (25) SS FS Carter Hartwig (36)

SPECIALISTS

Florian Kempf (4) John James (6)

Pro Bowl

GM: Ladd Herzeg; Head Coach: Ed Biles (six games),

Chuck Studley (10 games) **Asst. Coaches:** O. Kay Dalton (off. coord.), Chuck Studley (def. coord.*), Bill Allerheiligen (strength & cond.), Andy Bourgeois (WR), Ken Houston (DB), Elijah Pitts (off. backs), Vic Rapp (TE/ST), Dick Selcer (LB), Ralph Staub (DL), Bill Walsh (OL)

* Coord. for first six games; head coach last 10 games

AMERICAN FOOTBALL CONFERENCE STANDINGS

AFC EAST	W	L	Т	Pct
Miami	12	4	0	.750
New England	8	8	0	.500
Buffalo	8	8	0	.500
Baltimore	7	9	0	.438
N.Y. Jets	7	9	0	.438
AFC CENTRAL	W	L	Т	Pct
Pittsburgh	10	6	0	.625
Cleveland	9	7	0	.563
Cincinnati	7	9	0	.438
Houston	2	14	0	.125
AFC WEST	W	L	Т	Pct
L.A. Raiders	12	4	0	.750
* Seattle	9	7	0	.563
* Denver	9	7	0	.563
San Diego	6	10	0	.375
Kansas City	6	10	0	375

NATIONAL FOOTBALL CONFERENCE STANDINGS

NFC EAST	W	L	Т	Pct
Washington	14	2	0	.875
* Dallas	12	4	0	.750
St. Louis	8	7	1	.438
Philadelphia	5	11	0	.313
N.Y. Giants	3	12	1	.219
NFC CENTRAL	W	L	Т	Pct
Detroit	9	7	0	.563
Green Bay	8	8	0	.500
Chicago	8	8	0	.500
Minnesota	8	8	0	.500
Tampa Bay	2	14	0	.125
NFC WEST	W	L	Т	Pct
San Francisco	10	6	0	.625
* L.A. Rams	9	7	0	.563
New Orleans	8	8	0	.500
Atlanta	7	q	Ω	438

1982 SEASON (1-8 REGULAR SEASON, O-O PLAYOFFS) · 13TH PLACE AFC

DATE	OPPONENT	SCORE	W/L	ATT
Sep. 12	at Cincinnati	6-27	L	52,268
Sep. 19	SEATTLE	23-21	W	43,117
Nov. 21	PITTSBURGH	10-24	L	42,338
Nov. 28	at New England	21-29	L	33,602
Dec. 5	at NY Giants	14-17	L	71,184
Dec. 13	DALLAS	7-37	L	51,808
Dec. 19	at Philadelphia	14-35	L	44,119
Dec. 26	CLEVELAND	14-20	L	36,559
Jan. 2	CINCINNATI	27-35	L	26,522
Note: strike	-shortened season			

		TITA	ANS		OPP
Total First Downs			138		187
Rushing			52		67
Passing			81		106
Penalty			5		14
3rd Down: Made/Att		43/	123		60/130
3rd Down Pct.		;	35.0		46.2
4th Down: Made/Att			3/12		2/6
4th Down Pct.		(66.7		33.3
Possession Avg.		27	7:40		32:20
Total Net Yards		2	373		3438
Avg. Per Game		26	63.7		382.0
Total Plays			551		613
Avg. Per Play			4.3		5.6
Net Yards Rushing			799		1225
Avg. Per Game			8.88		136.1
Total Rushes			225		298
Net Yards Passing		1	574		2213
Avg. Per Game		17	74.9		245.9
Sacked/Yards Lost		39/	308		31/240
Gross Yards		1	882		2453
Att./Comp.		287/	153	2	84/179
Completion Pct.			53.3		63.0
Had Intercepted			15		3
Punts/Average		55/	39.7	3	88/43.0
Net Punting Avg.		55/	33.0	3	88/36.1
Penalties/Yards		52/	424		59/454
Fumbles/Ball Lost		1-	4/11		20/13
Touchdowns			18		30
Rushing			5		10
Passing			12		18
Returns			1		2
BY PERIODS 1	2	3	4	ОТ	PTS

Oilers Opponents		24 48	27 71	3 4	1 54 5 8		0	136 245
SCORING	TD	RU	PA	RT	PAT	FG	S	TP
Casper	6	0	6	0			0	36
Kempf	0	0	0	0	16/18	4/6	0	28
Craft	4	3	1	0			0	24
Renfro	3	0	3	0			0	18
Campbell	2	2	0	0			0	12
Allen	1	0	1	0			0	6
Holston	1	0	1	0			0	6
Reinfeldt*	1	0	0	1			0	6
Oilers	18	5	12	1	16/18	4/6	0	136
Opponents	30	10	18	2	30/30	11/18	1	245
*recovered for	umble	e in er	nd zone	9				

RUSHING	No	Yds	Avg	Lg	TD
Campbell	157	538	3.4	22	2
Manning	13	85	6.5	24	0
Edwards	15	58	3.9	8	0
Craft	18	42	2.3	10	3
Nielsen	9	37	4.1	9	0
Armstrong	8	15	1.9	5	0
Bailey	1	13	13.0	13	0
Casper	2	9	4.5	8	0
Allen	2	2	1.0	9	0
Oilers	225	799	3.6	24	5
Opponents	298	1225	4.1	90t	10

PASSING	Att	Cmp	Pct	Yards	Yds/Att	TD	Int	Lg	Sk/Yds	Rating
Nielsen	161	87	54.0	1005	6.24	6	8	46	12/92	64.8
Manning LG	132	67	50.8	880	6.67	6	8	54t	29/234	62.1
Manning TM	125	66	52.8	877	7.02	6	6	54t	27/216	71.3
Campbell	1	0	0.0	0	0.0	0	1	0	0/0	0.0
Oilers	287	153	53.3	1882	6.56	12	15	54t	39/308	66.0
Opponents	284	179	63.0	2453	8.64	18	3	62t	31/240	107.3

RECEIVING	No	Yds	Avg	Lg	TD
Casper	36	573	15.9	38	6
Bailey	26	367	14.1	27	0
Craft	23	230	10.0	49	1
Renfro	21	295	14.0	54t	3
Campbell	18	130	7.2	46	0
Armstrong	12	75	6.3	14	0
Edwards	9	53	5.9	21	0
Holston	5	116	23.2	38t	1
Allen	2	35	17.5	23t	1
Thomaselli	1	8	8.0	8	0
Oilers	153	1882	12.3	54t	12
Opponents	179	2453	13.7	62t	18

INTERCEPTIONS	No	Yds	Avg	Lg	TD
Brazile	1	31	31.0	31	0
Bingham	1	8	8.0	8	0
Perry	1	8	8.0	8	0
Oilers	3	47	15.7	31	0
Opponents	15	47	3.1	22	1
					_

PUNTING	No	Yds	Avg	Net	TB	ln	Lg	В
James LG	43	1741	40.5	34.1	4	7	56	0
JamesTM	31	1260	40.6	34.3	2	4	56	0
Parsley	24	926	38.6	31.3	2	3	51	0
Oilers	55	2186	39.7	33.0	4	7	56	0
Opponents	38	1634	43.0	36.1	8	11	73	0
PUNT RETUR	RNS	No	FC	Yds	Ava	L	a	TD

Roaches	19	4	104	5.5	25	0
Oilers	19	4	104	5.5	25	0
Opponents	35	11	293	8.4	24	0
KICKOFF RETUR	RNS	No	Yds	Avg	Lg	TD
Riley		1	27	27.0	27	0
Roaches		21	441	21.0	45	0
T. Wilson		2	40	20.0	26	0
Allen		15	292	19.5	38	0
Tullis		5	91	18.2	28	0
Thomaselli		1	7	7.0	7	0
Smith*		0	7		7	0
Oiloro		45	005	20.4	45	

Thomaselli	1	7	7.0	7	0
Smith*	0	7		7	0
Oilers	45	905	20.1	45	0
Opponents	26	564	21.7	55	0
*handoff from Roaches					

FIELD GOALS	1-19	20-29	30-39	40-49	50+
Kempf	0/0	1/1	3/3	0/1	0/0
Oilers	0/0	1/1	3/3	0/1	0/0
Opponents	1/1	6/6	1/3	2/6	1/3

Kempf: () (24G) (31G) (52N) () () () (42N) (35G, 37G) Opponents: (47N, 43G, 43N, 25G) () (48G) (23G, 25G) (37N, 26G, 42N) (22G, 36G, 53G) () (45B, 18G, 55N, 24G) (51N)

Baker 7.5, Brazile 6.5, Bingham 3.0, Kennard 3.0, Skaugstad 3.0, Riley 1.5, Stensrud 1.5, Bethea 1.0, Corker 1.0, Hunt 1.0, Washington 1.0

Oilers 31.0, Opponents 39.0

TACKLES (Solo-Assists-Total)

(37-12-49), Reinfeldt (32-10-42), Riley (27-15-42), Stensrud (21-12-33), Baker (22-10-32), Kennard (20-9-29), Tullis (19-6-25), J. C. Wilson (21-4-25), Hartwig (22-2-24), Skaugstad (13-8-21), Stemrick (17-3-20), Thompson (13-3-16), Taylor (12-3-15), Bethea (10-4-14), Washington (9-5-14), Kay (9-2-11), Abraham

(2-1-3) Oilers (476-174-650)

USUAL STARTING LINEUP OFFENSE

OFFER	JL
WR	Harold Bailey (80)
LT	John Schuhmacher (62)
LG	Ralph Williams (68)
	Mike Munchak (63)
С	David Carter (58)
RG	Ed Fisher (60)
RT	Morris Towns (76)
TE	Dave Casper (87)
WR	Mike Renfro (82)
	Mike Holston (84)
QB	Archie Manning (8)

Gifford Nielsen (14)

Earl Campbell (34) Stan Edwards (35)

DEFENSE

RB

Ken Kennard (71) LE NT Mike Stensrud (67) RE Jesse Baker (75) Avon Riley (53) OLB ILB Gregg Bingham (54) ILB Daryl Hunt (50) Robert Brazile (52) OLB. J. C. Wilson (33) LCB RCB Greg Stemrick (27) SS Carter Hartwig (36) Vernon Perry (32) Mike Reinfeldt (37) FS

SPECIALISTS.

Florian Kempf (4) John James (6) Cliff Parsley (18)

Pro Bowl

GM: Ladd Herzeg; Head Coach: Ed Biles Asst. Coaches: Jim Shofner (off. coord.), Bill Allerheiligen (strength & cond.), Andy Bourgeois (WR), Ray Callahan (OL), Bob Gambold (DB), Ken Houston (def. asst.), Elijah Pitts (off. backs), Dick Selcer (LB), Ralph Staub (DL)

AMERICAN FOOTBALL CONFERENCE STANDINGS

	AFC	W	L	Т	Pct
*	L.A. Raiders	8	1	0	.889
*	Miami	7	2	0	.778
*	Cincinnati	7	2	0	.778
*	Pittsburgh	6	3	0	.667
*	San Diego	6	3	0	.667
*	N.Y. Jets	6	3	0	.667
*	New England	5	4	0	.556
*	Cleveland	4	5	0	.444
	Buffalo	4	5	0	.444
	Seattle	4	5	0	.444
	Kansas City	3	6	0	.333
	Denver	2	7	0	.222
	Houston	1	8	0	.111
	Baltimore	0	8	1	056

NATIONAL FOOTBALL CONFERENCE STANDINGS

NFC	W	L	Т	Pct
* Washington	8	1	0	.889
* Dallas	6	3	0	.667
 * Green Bay 	5	3	1	.611
* Minnesota	5	4	0	.556
* Atlanta	5	4	0	.556
* St. Louis	5	4	0	.556
 * Tampa Bay 	5	4	0	.556
* Detroit	4	5	0	.444
New Orleans	4	5	0	.444
N.Y. Giants	4	5	0	.444
San Francisco	3	6	0	.333
Chicago	3	6	0	.333
Philadelphia	3	6	0	.333
L.A. Rams	2	7	0	.222

^{*} Playoff Participant

1981 SEASON (7-9 REGULAR SEASON, O-O PLAYOFFS) · 3RD PLACE AFC CENTRAL

DATE		DNENT			ORE	V	V/L		ATT
Sep. 6		. Ram		:	27-20		W		3,198
Sep. 13		veland	1		9-3		W		9,483
Sep. 20	MIAM				10-16		L		7,379
Sep. 27 Oct. 4	at NY	Jeis INNAT	1		17-33		L W		0,309
Oct. 4	SEAT		1		17-10 35-17		W		1,350 2,671
Oct. 18		w Engl	and		10-38		Ľ),474
Oct. 26		sburgh			13-26		Ĺ		2,732
Nov. 1		cinnat			21-34		Ĺ		1,736
Nov. 8	OAKL				17-16		W		5,519
Nov. 15		nsas C	ity		10-23		L		3,984
Nov. 22		ORLE		:	24-27		L		,581
Nov. 29	ATLA	NTA		:	27-31		L	40),201
Dec. 3	CLEV	ELAN	D		17-13		W	44	1,502
Dec. 13	at Sai	n Fran	cisco		6-28		L	55	5,707
Dec. 20	PITTS	SBURG	3H	:	21-20		W	41	1,056
T-1-1 Fi1 D					TITA	_			OPP
Total First D Rushing	owns					2 41 03			325 138
Passing						24			162
Penalty						14			25
3rd Dow	n: Mad	de/Att			69/2			102	2/235
3rd Dow	n Pct.				3	2.5			43.4
4th Dow	n: Mac	le/Att							
4th Dow	n Pct.								
Possession	Avg.				27	56		3	32:04
Total Net Yai	rds				45	511			5726
Avg. Per		9			28				357.9
Total Pla						147			1084
Avg. Per						4.8			5.3
Net Yards Ru						34			2411
Avg. Per		9				8.4		1	150.7
Total Rus						66			549
Net Yards Pa						77			3315
Avg. Per Sacked/						3.6			207.2
Gross Ya		LOST			40/3				3/239
Att./Com					441/2	119			3554 2/295
Completi		+				8.5		302	58.8
Had Inte					3	23			18
Punts/Avera		u			79/3			70	/41.9
Net Punting					79/3				/33.9
Penalties/Ya					93/8				2/838
Fumbles/Bal					33				20/13
Touchdowns						34			39
Rushing						11			16
Passing						21			22
Returns						2			1
BY PERIODS	8	1	2		3	4	ОТ		PTS
Oilers Opponents		47 73	66 93	10	-	113 84	0		281 355
SCORING Fritsch	TD 0	RU 0	PA 0	RT 0	22/3		FG 5/22	<u>S</u> 0	<u>TP</u>
Campbell	10	10	0	0	32/3	4 1	3/22	0	60
Campbell	8	0	8	0				0	48
Burrough	7	0	7	0				0	42
Holston	2	0	2	0				0	12
Armstrong	1	0	1	Ö				0	6
Barber	1	0	1	0				0	6
Carpenter	1	0	1	0				0	6
Coleman	1	1	0	0				0	6
Renfro	1	0	1	0				0	6
Roaches	1	0	0	1				0	6
Tullis	1	0	0	1				0	6
Oilers	34	11	21	2	32/3	4 1	5/22	0	281
Opponents	39	16	22	1	38/3	9 2	27/42	1	355
RUSHING			No	Yo	ls i	Avg	Lg		TD
Campbell			361	137		3.8	43		10
Armstrong			31	14		4.7	18		0
Coleman			21		91	4.3	30		1
Carpenter			18		4	4.1	20		0
T. Wilson			13		35	2.7	7		0
Reaves			6	1	3	2.2	13		0
Nielsen			6		2	0.3	4		0
Stabler			10			-0.3	4		0
Oilers Opponents			466 549	173 241		3.7 4.4	43 56		11 16
- FF			•		•		-		. •
PASSING		Att	(Стр		Pct	Ya	ırds	Yd
Stabler		285		165		57.9		988	

RECEIVING			No	Yds	Avg	Lg	TD
Burrough			40	668	16.7	71t	7
Renfro			39	451	11.6	43	1
Campbell			36	156	4.3	17	0
Casper			33	572	17.3	52t	8
Armstrong			29	278	9.6	48	1
Holston			27	427	15.8	50t	2
Coleman			19	211	11.1	24	0
Barber			13	190	14.6	35	1
Carpenter			13	80	6.2	33t	1
T. Wilson			5	33	6.6	11	0
Smith			2	37	18.5	25	0
Brooks LG			3	37	12.3	21	0
Brooks TM			2	16	8.0	16	0
			2	37	18.5	25	0
Smith							
Oilers			258	3119	12.1	71t	21
Opponents			295	3554	12.0	67t	22
INTERCEPTION	ONS		No	Yds	Avg	Lg	TD
Stemrick			3	94	31.3	38	0
Hartwig			3	78	26.0	36	0
Kay			2	47	23.5	30	0
Perry			2	46	23.0	34	0
Bingham			2	20	10.0	17	0
Reinfeldt			2	18	9.0	16	0
Brazile			2	7	3.5	7	0
Washington			1	19	19.0	19	0
J.C. Wilson			1	1	1.0	1	0
Oilers			18	330	18.3	38	0
Oilers			18	330	18.3	38	0
Oilers Opponents	No	Yds	18 23	330 289	18.3 12.6	38 49	0
Oilers Opponents PUNTING	No 79	Yds 3137	18 23 Avg	330 289 Net	18.3 12.6 TB	38 49 In L	0 0 g B
Oilers Opponents PUNTING Parsley	79	3137	18 23 Avg 39.7	330 289 Net 34.4	18.3 12.6 TB	38 49 In L ₁	0 0 8 8 2 0
Oilers Opponents PUNTING Parsley Oilers	79 79	3137 3137	18 23 Avg 39.7 39.7	330 289 Net 34.4 34.4	18.3 12.6 TB 3	38 49 In L ₁ 17 6: 17 6:	0 0 8 8 2 0 2 0
Oilers Opponents PUNTING Parsley	79	3137	18 23 Avg 39.7	330 289 Net 34.4 34.4	18.3 12.6 TB	38 49 In L ₁	0 0 8 8 2 0 2 0
Oilers Opponents PUNTING Parsley Oilers Opponents	79 79 70	3137 3137 2935	18 23 Avg 39.7 39.7 41.9	330 289 Net 34.4 34.4 33.9	18.3 12.6 TB 3 3	38 49 In Ly 17 6: 17 6:	0 0 8 8 2 0 2 0 5 1
Oilers Opponents PUNTING Parsley Oilers Opponents PUNT RETUR	79 79 70	3137 3137 2935 No	18 23 Avg 39.7 39.7 41.9	330 289 Net 34.4 34.4 33.9 Yds	18.3 12.6 TB 3 12 Avg	38 49 In Ly 17 6: 17 6: 17 6: Lg	0 0 8 2 0 2 0 5 1
Oilers Opponents PUNTING Parsley Oilers Opponents PUNT RETUR Roaches	79 79 70	3137 3137 2935 No 39	18 23 Avg 39.7 39.7 41.9 FC	330 289 Net 34.4 34.4 33.9 Yds 296	18.3 12.6 TB 3 12 Avg 7.6	38 49 17 6: 17 6: 17 6: 17 6: 17 6:	0 0 0 8 2 2 0 2 0 5 1
Oilers Opponents PUNTING Parsley Oilers Opponents PUNT RETUR Roaches Tullis	79 79 70	3137 3137 2935 No 39 2	18 23 39.7 39.7 41.9 FC 4 0	330 289 Net 34.4 34.4 33.9 Yds 296 29	18.3 12.6 TB 3 12 Avg 7.6 14.5	38 49 In Lg 17 6: 17 6: 17 6: Lg 40 16	0 0 0 8 2 2 0 2 0 5 1
Oilers Opponents PUNTING Parsley Oilers Opponents PUNT RETUR Roaches Tullis Oilers	79 79 70	3137 3137 2935 No 39 2 41	18 23 39.7 39.7 41.9 FC 4 0	330 289 Net 34.4 34.4 33.9 Yds 296 29 325	18.3 12.6 TB 3 12 Avg 7.6 14.5	38 49 17 6: 17 6: 17 6: 17 6: Lg 40 16 40	0 0 0 8 2 2 0 2 0 5 1 TD 0 0
Oilers Opponents PUNTING Parsley Oilers Opponents PUNT RETUR Roaches Tullis	79 79 70	3137 3137 2935 No 39 2	18 23 39.7 39.7 41.9 FC 4 0	330 289 Net 34.4 34.4 33.9 Yds 296 29	18.3 12.6 TB 3 12 Avg 7.6 14.5	38 49 In Lg 17 6: 17 6: 17 6: Lg 40 16	0 0 0 8 2 2 0 2 0 5 1
Oilers Opponents PUNTING Parsley Oilers Opponents PUNT RETUF Roaches Tullis Oilers Opponents	79 79 70 RNS	3137 3137 2935 No 39 2 41 47	18 23 39.7 39.7 41.9 FC 4 0 4 19	330 289 Net 34.4 34.4 33.9 Yds 296 29 325 360	18.3 12.6 TB 3 12 Avg 7.6 14.5 7.9	38 49 17 6: 17 6: 17 6: 17 6: 16 40 26	0 0 0 8 8 2 2 0 2 0 5 1 1 0 0
Oilers Opponents PUNTING Parsley Oilers Opponents PUNT RETUE Roaches Tullis Oilers Opponents KICKOFF RE	79 79 70 RNS	3137 3137 2935 No 39 2 41 47	18 23 39.7 39.7 41.9 FC 4 0 4 19	330 289 Net 34.4 34.4 33.9 Yds 296 29 325 360 Yds	18.3 12.6 TB 3 12 Avg 7.6 14.5 7.9 7.7	38 49 17 6: 17 6: 17 6: 17 6: 40 40 26 Lg	0 0 0 8 8 2 2 0 2 0 5 1 1 0 0 0
Oilers Opponents PUNTING Parsley Oilers Opponents PUNT RETUR Roaches Tullis Oilers Opponents KICKOFF RE Roaches	79 79 70 RNS	3137 3137 2935 No 39 2 41 47	18 23 39.7 39.7 41.9 FC 4 0 4 19 No 28	330 289 Net 34.4 34.4 33.9 Yds 296 29 325 360 Yds 769	18.3 12.6 TB 3 12 Avg 7.6 14.5 7.9 7.7 Avg 27.5	38 49 17 6: 17 6: 17 6: 17 6: 40 40 26 Lg	0 0 0 2 2 0 2 0 5 1 1 0 0 0
Oilers Opponents PUNTING Parsley Oilers Opponents PUNT RETUF Roaches Tullis Oilers Opponents KICKOFF RE Roaches Tullis	79 79 70 RNS	3137 3137 2935 No 39 2 41 47	18 23 39.7 39.7 41.9 FC 4 0 4 19 No 28 32	330 289 Net 34.4 34.4 33.9 Yds 296 29 325 360 Yds 769 779	18.3 12.6 TB 3 12 Avg 7.6 14.5 7.7 Avg 27.5 24.3	38 49 17 6 17 6 17 6 17 6 40 16 40 26 Lg 96t 95t	0 0 0 2 2 0 2 0 5 1 0 0 0 0
Oilers Opponents PUNTING Parsley Oilers Opponents PUNT RETUR Roaches Tullis Oilers Opponents KICKOFF RE Roaches	79 79 70 RNS	3137 3137 2935 No 39 2 41 47	18 23 39.7 39.7 41.9 FC 4 0 4 19 No 28	330 289 Net 34.4 34.4 33.9 Yds 296 29 325 360 Yds 769	18.3 12.6 TB 3 12 Avg 7.6 14.5 7.9 7.7 Avg 27.5	38 49 17 6: 17 6: 17 6: 17 6: 40 40 26 Lg	0 0 0 2 2 0 2 0 5 1 1 0 0 0
Oilers Opponents PUNTING Parsley Oilers Opponents PUNT RETUF Roaches Tullis Oilers Opponents KICKOFF RE Roaches Tullis	79 79 70 RNS	3137 3137 2935 No 39 2 41 47	18 23 39.7 39.7 41.9 FC 4 0 4 19 No 28 32	330 289 Net 34.4 34.4 33.9 Yds 296 29 325 360 Yds 769 779	18.3 12.6 TB 3 12 Avg 7.6 14.5 7.7 Avg 27.5 24.3	38 49 17 6 17 6 17 6 17 6 40 16 40 26 Lg 96t 95t	0 0 0 2 2 0 2 0 5 1 0 0 0 0
Oilers Opponents PUNTING Parsley Oilers Opponents PUNT RETUR Roaches Tullis Oilers Opponents KICKOFF RE Roaches Tullis T. Wilson	79 79 70 RNS	3137 3137 2935 No 39 2 41 47	18 23 39.7 39.7 41.9 FC 4 0 4 19 No 28 32 3 3 3	330 289 Net 34.4 34.4 33.9 Yds 296 29 325 360 Yds 769 779 41	18.3 12.6 TB 3 12 Avg 7.6 14.5 7.9 7.7 Avg 27.5 24.3 13.7	38 49 17 6: 17 6: 17 6: Lg 40 16 40 26 Lg 96t 95t 23	0 0 0 2 2 0 2 0 5 1 1 0 0 0 0 0
Oilers Opponents PUNTING Parsley Oilers Opponents PUNT RETUR Roaches Tullis Oilers Opponents KICKOFF RE Roaches Tullis Tullis Tullis Tullis Tullis Tullis Tullis Armstrong	79 79 70 RNS	3137 3137 2935 No 39 2 41 47	18 23 39.7 39.7 41.9 FC 4 0 4 19 No 28 32 3 3	330 289 Net 34.4 34.4 33.9 Yds 296 29 325 360 Yds 769 779 41 36	18.3 12.6 TB 3 12 Avg 7.6 14.5 7.9 7.7 Avg 27.5 24.3 13.7 12.0	38 49 17 6: 17 6: 17 6: 16 40 16 40 26 96t 95t 95t 23 18	0 0 0 2 2 0 2 0 5 1 1 0 0 0 0 0 1 1 1 1 1 0 0
Oilers Opponents PUNTING Parsley Oilers Opponents PUNT RETUF Roaches Tullis Oilers Opponents KICKOFF RE Roaches Tullis T. Wilson Armstrong Hunt	79 79 70 RNS	3137 3137 2935 No 39 2 41 47	18 23 39.7 39.7 41.9 FC 4 0 4 19 No 28 32 3 3 3	330 289 Net 34.4 34.4 33.9 Yds 296 29 325 360 Yds 769 779 41 36 19 27 51	18.3 12.6 TB 3 12 Avg 7.6 14.5 7.9 7.7 Avg 27.5 24.3 13.7 12.0 6.3	38 49 17 6: 17 6: 17 6: 40 40 26 Lg 96t 95t 23 18	0 0 0 2 2 2 0 0 0 0 0 0 0 0 0 0 0 0 0 0
Oilers Opponents PUNTING Parsley Oilers Opponents PUNT RETUR Roaches Tullis Oilers Opponents KICKOFF RE Roaches Tullis T. Wilson Armstrong Hunt J.C. Wilson	79 79 70 RNS	3137 3137 2935 No 39 2 41 47	18 23 39.7 39.7 41.9 FC 4 0 4 19 No 28 32 3 3 3 2	330 289 Net 34.4 34.4 33.9 Yds 296 29 325 360 Yds 769 779 41 36 19 27	18.3 12.6 3 3 12 Avg 7.6 14.5 7.9 7.7 Avg 27.5 24.3 13.7 12.0 6.3 13.5	38 49 17 6: 17 6: 17 6: 17 6: 40 40 26 40 26 28 18 11 14	0 0 0 8 8 2 2 0 5 1 1 0 0 0 0 0 1 1 1 1 0 0 0 0
Oilers Opponents PUNTING Parsley Oilers Opponents PUNT RETUF Roaches Tullis Oilers Opponents KICKOFF RE Roaches Tullis T. Wilson Armstrong Hunt J.C. Wilson Riley	79 79 70 RNS	3137 3137 2935 No 39 2 41 47	18 23 39.7 41.9 FC 4 0 4 19 No 28 32 3 3 3 2 1	330 289 Net 34.4 34.4 33.9 Yds 296 29 325 360 Yds 769 779 41 36 19 27 51	18.3 12.6 3 3 12 Avg 7.6 14.5 7.9 7.7 Avg 27.5 24.3 13.7 12.0 6.3 13.5 51.0	38 49 17 6. 17 6. 17 6. 17 6. 16 40 26 Lg 96t 95t 23 18 11 14 51	0 0 0 2 2 2 0 0 0 0 0 0 0 0 0 0 0 0 0 0
Oilers Opponents PUNTING Parsley Oilers Opponents PUNT RETUR Roaches Tullis Oilers Opponents KICKOFF RE Roaches Tullis T. Wilson Armstrong Hunt J.C. Wilson Riley Oilers	79 79 70 RNS	3137 3137 2935 No 39 2 41 47	Avg 39.7 41.9 FC 4 0 4 19 No 28 32 3 3 2 1 72	330 289 Net 34.4 34.4 33.9 Yds 299 325 360 Yds 769 779 41 36 19 27 51	18.3 12.6 TB 3 12 Avg 7.6 14.5 7.9 7.7 Avg 27.5 24.3 13.7 12.0 6.3 51.0 23.9	38 49 In L ₁ 17 6: 17 6: 17 6: 40 16 40 26 26 96t 95t 23 11 14 51 96t	0 0 0 0 0 0 0 0 0 0 0 0 0 0 0 0 0 0 0
Oilers Opponents PUNTING Parsley Oilers Opponents PUNT RETUF Roaches Tullis Oilers Opponents KICKOFF RE Roaches Tullis T. Wilson Armstrong Hunt J.C. Wilson Riley Oilers Opponents	79 79 70 70 TURI	3137 3137 2935 No 39 2 41 47 NS	Avg 39.7 41.9 FC 4 0 4 19 No 28 32 3 3 3 2 1 72 59	330 289 Net 34.4 34.4 33.9 Yds 296 29 325 360 Yds 769 779 41 36 19 27 51 1722 1201	18.3 12.6 TB 3 12 7.6 14.5 7.9 7.7 227.5 24.3 13.7 12.0 6.3 51.0 23.9	38 49 In L ₁ 17 6: 17 6: 17 6: 40 16 40 26 26 96t 95t 23 11 14 51 96t	0 0 0 0 0 0 0 0 0 0 0 0 0 0 0 0 0 0 0
Oilers Opponents PUNTING Parsley Oilers Opponents PUNT RETUR Roaches Tullis Oilers Opponents KICKOFF RE Roaches Tullis T. Wilson Armstrong Hunt J.C. Wilson Riley Oilers	79 79 70 70 TURI	3137 3137 2935 No 39 2 41 47 NS	Avg 39.7 39.7 41.9 FC 4 0 4 19 No 28 32 3 3 3 2 1 72 59	330 289 Net 34.4 34.4 33.9 Yds 296 29 325 360 Yds 769 779 41 36 19 27 51 1722 1201	18.3 12.6 TB 3 12 Avg 7.6 14.5 7.9 7.7 Avg 27.5 24.3 13.7 12.0 6.3 13.5 51.0 23.9 20.4	38 49 17 6: 17 6: 17 6: 17 6: 16 40 26 40 26 23 18 11 14 51 96t 34	0 0 0 0 2 8 2 2 0 0 0 0 0 0 0 0 0 0 0 0
Oilers Opponents PUNTING Parsley Oilers Opponents PUNT RETUR Roaches Tullis Oilers Opponents KICKOFF RE Roaches Tullis T. Wilson Armstrong Hunt J.C. Wilson Riley Oilers Opponents	79 79 70 70 TURI	3137 3137 2935 No 39 2 41 47 NS	Avg 39.7 39.7 41.9 4 0 4 19 No 28 32 3 3 3 2 1 72 59	330 289 Net 34.4 34.4 33.9 Yds 299 325 360 Yds 769 779 41 36 19 27 51 1722 1201 20-29	18.3 12.6 TB 3 3 12 Avg 7.6 14.5 7.9 7.7 Avg 27.5 24.3 13.7 12.0 6.3 51.0 23.9 20.4	38 49 17 6: 17 6: 17 6: 17 6: 16 40 26 26 96t 95t 95t 11 14 51 96t 34	0 0 0 2 8 8 2 2 0 0 0 0 0 0 0 0 0 0 0 0

Fritsch: (50G, 41G, 44B) (42G, 27G, 36G) (40G) (38G) (49N, 48G) () (42G) (34G, 42N, 44G) (44N) (23G, 22N) (21G) (49G) () (32G, 41N) () (47N)

4/5

8/11 10/18

1/4

4/4

Opponents: (35G, 29N, 36G) (36B, 50B, 29G, 41N) (42G, 37G, 47N, 27G) (41G) (45G, 48N, 36N) (41G, 47N) (32N, 21G) (19G, 19G) (51G, 30G) (51N, 29G, 42G, 43G, 47N) (37G, 42G, 38G) (41B, 46G, 42G) (36G, 54N, 46N) (18G, 19G, 47N) () (40G, 37G)

Opponents

Baker 10.0, Dorris 5.0, Stensrud 4.0, Kennard 3.5, Bethea 2.0, Brazile 6.0, Washington 2.0, Hunt 1.5, Bingham 1.0, Reinfeldt 1.0, Stringer 1.0, Skaugstad 0.5, Thompson 0.5 Oilers 33.0, Opponents 40.0

TACKLES (Solo-Assists-Total)
Bingham (112-60-172), Hunt (81-46-127), Brazile (72-40-112),
Perry (74-27-101), Kennard (62-29-91), Reinfeldt (49-34-83), Washington (53-21-74), J.C. Wilson (43-19-62), Baker (42-18-60), Dorris (33-27-60), Bethea (29-30-59), Stensrud (28-20-48), Stemrick (34-11-45), Skaugstad (20-18-38), Stringer (15-6-21), Thompson (13-5-18), Hartwig (10-7-17), Kay (13-4-17), Riley (6-8-14), Corker (3-2-5)

Oilers (792-432-1224)

PASSING	Att	Cmp	Pct	Yards	Yds/Att	TD	Int	Lg	Sk/Yds	Rating
Stabler	285	165	57.9	1988	6.98	14	18	71t	29/254	69.5
Nielsen	93	60	64.5	709	7.62	5	3	44	8/61	92.1
J. Reaves	61	31	50.8	379	6.21	2	2	51t	3/27	67.6
Parsley	2	2	100.0	43	21.50	0	0	31	0/0	118.8
Oilers	441	258	58.5	3119	7.07	21	23	71t	40/342	74.4
Opponents	502	295	58.8	3554	7.08	22	18	67t	33/239	80.2

USUAL STARTING LINEUP OFFENSE

WR Ken Burrough (00) Leon Gray (74) LT John Schuhmacher (68) C RG David Carter (58) Ed Fisher (60)

RT Morris Towns (76) ΤE Mike Barber (86) Dave Casper (87) Mike Renfro (82) WR Mike Holston (84) QB Ken Stabler (12)

RB Earl Campbell (34) Tim Wilson (45) FB

DEFENSE

Andy Dorris (69) LE Ken Kennard (71) NT Elvin Bethea (65) OLB ILB Ted Washington (59) Gregg Bingham (54) Daryl Hunt (50) OLB Robert Brazile (52) J.C. Wilson (33) Greg Stemrick (27) LCB RCB Vernon Perry (32)

Mike Reinfeldt (37)

SPECIALISTS

FS

Toni Fritsch (16) Cliff Parsley (18)

ADDITIONAL PRO BOWL

Carl Roaches

Pro Bowl

GM: Ladd Herzeg; Head Coach: Ed Biles Asst. Coaches: Jim Shofner (off. coord.), Dick Nolan (def. coord.), Andy Bourgeois (WR), Ray Callahan (OL), Joe Galat (DL), Bob Gambold (DB), Elijah Pitts (off. backs), Dick Selcer (LB)

AMERICAN FOOTBALL CONFERENCE STANDINGS

W	L	Т	Pct
11	4	1	.719
10	5	1	.656
10	6	0	.625
2	14	0	.125
2	14	0	.125
W	L	Т	Pct
12	4	0	.750
8	8	0	.500
7	9	0	.438
5	11	0	.313
W	L	Т	Pct
10	6	0	.625
10	6	0	.625
9	7	0	.563
7	9	0	.438
6	10	0	.375
	11 10 10 2 2 W 12 8 7 5 W 10 10 9	111	111

NATIONAL FOOTBALL CONFERENCE STANDINGS

NFC EAST	VV	L	- 1	PCt
Dallas	12	4	0	.750
* Philadelphia	10	6	0	.625
 N.Y. Giants 	9	7	0	.563
Washington	8	8	0	.500
St. Louis	7	9	0	.438
NFC CENTRAL	W	L	Т	Pct
Tampa Bay	9	7	0	.563
Detroit	8	8	0	.500
Green Bay	8	8	0	.500
Minnesota	7	9	0	.438
Chicago	6	10	0	.375
NFC WEST	W	L	Т	Pct
San Francisco	10	6	0	.625
Atlanta	7	9	0	.438
Los Angeles	6	10	0	.375
New Orleans	4	12	Ω	250

1980 SEASON (II-S REGULAR SEASON, O-I PLAYOFFS) - IST PLACE AFC CENTRAL (TIED)

			JOU	<u>.</u>	HOL	Ш	UIF:	REGULAR S)[/:	ווטפ	, U-I	FLA	UFF	71 . IG	11 11 12
DATE	OPPONE	NT	SCOF	?F	W/L		ATT	RECEIVING			No	Yds	Avg	Lq	TD
Sep. 7	at Pittsbu		17-:		L		,386	Barber			59	712	12.1	79t	5
Sep. 15	at Clevela	and	16	i-7	W	80,	,243	Carpenter			43	346	8.0	25	0
Sep. 21	BALTIMO		21-		W		,878	Renfro			35	459	13.1	42	1
Sep. 28	at Cincinn		13-		W		,413	Casper LG			56	796	14.2	43	4
Oct. 5	SEATTLE		7-2		L L		,860 .048	Casper TM Johnson			34	526	15.5	43	3 2
Oct. 12 Oct. 19	at Kansas TAMPA B		20-2 20-		W		,048 ,167	T. Wilson			31 30	343 170	11.1 5.7	57t 13	1
Oct. 19	CINCINN		23		W		,189	Caster			27	341	12.6	68t	3
Nov. 2	at Denver		20-		W		,717	Coleman			16	168	10.5	27	0
Nov. 10	NEW EN		38-	34	W		,524	Campbell			11	47	4.3	10	0
Nov. 16	at Chicag	0	10)-6	W	59	,390	Burrough			4	91	22.8	54	0
Nov. 23	at NY Jet		28-		L		,358	Groth			4	47	11.8	18	0
Nov. 30	CLEVELA		14-		L		,514	Smith			2	21	10.5	13	0
Dec. 4	PITTSBU at Green		22	6-0	W		,960 ,201	Oilers				3271 3053	11.1 12.4	79t 50t	15 16
Dec. 14 Dec. 21	MINNES		20-		W		,201 ,064	Opponents			246	3053	12.4	501	10
Dec. 28	at Oaklar		7-:		L		,762	INTERCEPTION	NS		No	Yds	Avg	Lg	TD
* Overtime						,	,	Tatum			7	100	14.3	35	0
			TI	TANS		(OPP	Perry			5	85	17.0	42	0
Total First I				329			259	Reinfeldt			4	36	9.0	23	0
Rushin				155			94	Stemrick			4	25	6.3	15	0
Passing				152			147	Brazile			2	38	19.0	33	0
Penalty	, wn: Made/A	**		22 22/211		76	18 /211	J. Wilson Henderson LG			2 1	26 3	13.0 3.0	26 3	0
3rd Do		itt	٤	43.6			36.0	Henderson TM			1	3	3.0	3	0
	wn: Made/A	tt		43.0		,		Hartwig			1	0	0.0	0	0
4th Dov								Oilers			26	313	12.0	42	0
Possession	n Avg.			33:16		26	6:44	Opponents			28	424	15.1	82t	2
Total Net Ya	ards			5642			1612								
	er Game			352.6			88.3		No	Yds	Avg				g B
Total Pl				1063			932		67	2727	40.7				7 0
Avg. Pe Net Yards F				5.3 2635			4.9 I 811	Marcol LG Oilers	1 67	33 2727	33.0 40.7				33 <u>0</u> 57 0
	er Game			164.7			1 8 11 13.2		67 78	3193	40.7				57 U 57 O
Total R				573			444	Opponents		0133	-0.9	J+.Z	•	.5	0
Net Yards F				3007			2801	PUNT RETURN	NS I	No	FC	Yds	Avg	Lg	TD
	er Game			187.9		17	75.1	Roaches		47	6	384	8.2	68	0
	I/Yards Lost	:	2	27/264			/252	Groth		1	0	0	0.0	0	0
Gross \				3271			3053	Bingham		0	2			0	0
Att./Cor			46	3/296			/246	Oilers		48	8	384	8.0	68	0
	etion Pct. ercepted			63.9 28		;	54.2 26	Opponents		40	9	394	9.9	50	0
Punts/Aver			6	7/40.7		78/	40.9	KICKOFF RET	URN	s	No	Yds	Avg	Lg	TD
Net Punting				7/32.4			34.2	Roaches			37	746	20.2	46	0
Penalties/Y	ards		10	1/838		101/	/758	Groth			12	216	18.0	27	0
Fumbles/Ba				33/19		2	2/13	Barber			1	12	12.0	12	0
Touchdown				34			27	Carpenter			1	7	7.0	7	0
Rushing				18 15			8 16	Bingham Smith			1 1	0	0.0	0	0
Passino Returns				1			3	Oilers			53	981	18.5	46	<u>0</u>
return	,						3	Opponents			68	1265	18.6	63	Ö
BY PERIOD	S 1	2	3	4	ОТ	F	PTS								
Oilers	25	83	83	105			295	FIELD GOALS		1			30-39	40-49	50+
Opponents	63	85	34	66	3		251	Fritsch			1/1	7/9	7/8	4/6	0/0
00001110	TD 011		DT .			_	TD	Marcol LG			0/0	1/1	0/1	2/2	0/0
SCORING Fritsch	7D RU			PAT 6/27	FG 19/24	S	TP 83	Marcol TM Oilers			0/0 1/1	1/1 8/10	0/0 7/8	0/0 4/6	0/0
Campbell	13 13		0 2	0/2/	13/24	0	78	Opponents				12/12	5/7	3/7	1/3
Barber	5 0		0			Ö	30	оррононио			0,0	,	٠,.	٠,٠	.,,
Casper LG	4 0	4	0			0	24	Fritsch: (31G)	(250	s, 29G,	17G) (() (27G,	29G) ()	(41G, 4	6G)
Caster TM	3 0		0			0	18	(21G, 33G, 49N	1) (33	G, 460	3, 30G)	() (45G			
Marcol LG	1 0			8/10	3/4	0	23	(38N) (37G, 330							
Marcol TM	0 0			1/3	1/1	0	4	Marcol: () () ()						2) (220	220
Carpenter Caster	3 3		0			0	18 18	Opponents: (4:							
Johnson	2 0		0			0	18	50G, 44G, 40N) 44G, 40N) (53N							
T. Wilson	2 1		0			0	12	32B) (27G, 22G							
Coleman	1 1		0			0	6	'` -'	, ,			.,(/ \-	, (
Corker	1 0		1			0	6	SACKS							
Renfro	1 0		0	416	0.10	0	6	Stensrud 7.0, B						4.0, Bet	hea
Thompson	0 0			4/4	0/0	0	4	2.0, Bingham 1.				Kennar	d 0.5		
	34 18			1/34 6/27	20/25 21/29		295 251	Oilers 34.0, Op	pon	ents 2	7.0				
		10	3 2	0/2/	21/29	U	231	TACKLES (Sol	o-As	sists-	Total)				
	27 8		V-I-	Avg	Lg	ı	TD	Bingham (112-1				73-68-14	11). Per	rrv (55-56	3-111).
Opponents	21 0	No	Yas				13	Reinfeldt (61-48							
Oilers Opponents RUSHING Campbell	21 0	No 373	Yds 1934	5.2			0	94), Bethea (40	27	77\					
Opponents RUSHING	21 6			3.7		i	3								3)
Opponents RUSHING Campbell Carpenter T. Wilson	21 6	373 97 66	1934 359 257	3.7 3.9	46 15	i	1	Kennard (26-40	-66),	String	er (26-2	29-55), \$	Stensru	id (32-23	3) i-55),
RUSHING Campbell Carpenter T. Wilson Coleman	27 6	373 97 66 14	1934 359 257 82	3.7 3.9 5.9	46 15 27		1 1	Kennard (26-40 Stemrick (33-15)-66), 5-48)	String Baker	er (26-2 r (25-19	29-55), \$ 9-44), Ta	Stensru tum (1	id (32-23 5-9-24),	3) i-55),
RUSHING Campbell Carpenter T. Wilson Coleman Renfro	27 6	373 97 66 14 1	1934 359 257 82 12	3.7 3.9 5.9 12.0	46 15 27 12	: !	1 1 0	Kennard (26-40 Stemrick (33-15 son (6-13-19), h)-66), 5-48) Hend	String Baker erson (er (26-2 r (25-19	29-55), \$ 9-44), Ta	Stensru tum (1	id (32-23 5-9-24),	3) i-55),
Campbell Carpenter T. Wilson Coleman Renfro Casper LG	21 6	373 97 66 14 1 2	1934 359 257 82 12	3.7 3.9 5.9 12.0 4.0	46 15 27 12 6	: :	1 1 0 0	Kennard (26-40 Stemrick (33-15)-66), 5-48) Hend	String Baker erson (er (26-2 r (25-19	29-55), \$ 9-44), Ta	Stensru tum (1	id (32-23 5-9-24),	3) i-55),
Opponents RUSHING Campbell Carpenter T. Wilson Coleman Renfro Casper LG Casper TM	21 0	373 97 66 14 1 2	1934 359 257 82 12 8	3.7 3.9 5.9 12.0 4.0 4.0	46 15 27 12 6	: : :	1 1 0 0 0	Kennard (26-40 Stemrick (33-15 son (6-13-19), h)-66), 5-48) Hend	String Baker erson (er (26-2 r (25-19	29-55), \$ 9-44), Ta	Stensru tum (1	id (32-23 5-9-24),	3) i-55),
RUSHING Campbell Carpenter T. Wilson Coleman Renfro Casper LG Casper TM Clark	21 0	373 97 66 14 1 2	1934 359 257 82 12	3.7 3.9 5.9 12.0 4.0	46 15 27 12 6 6		1 1 0 0	Kennard (26-40 Stemrick (33-15 son (6-13-19), h)-66), 5-48) Hend	String Baker erson (er (26-2 r (25-19	29-55), \$ 9-44), Ta	Stensru tum (1	id (32-23 5-9-24),	3) i-55),
Opponents RUSHING Campbell Carpenter T. Wilson Coleman Renfro Casper LG Casper TM Clark Barber	21 0	373 97 66 14 1 2 2	1934 359 257 82 12 8 8	3.7 3.9 5.9 12.0 4.0 4.0 3.0	46 15 27 12 6 6 3		1 1 0 0 0	Kennard (26-40 Stemrick (33-15 son (6-13-19), h)-66), 5-48) Hend	String Baker erson (er (26-2 r (25-19	29-55), \$ 9-44), Ta	Stensru tum (1	id (32-23 5-9-24),	3) i-55),
Opponents RUSHING Campbell Carpenter T. Wilson Coleman Renfro Casper LG Casper TM Clark Barber Johnson		373 97 66 14 1 2 2 1	1934 359 257 82 12 8 8 3	3.7 3.9 5.9 12.0 4.0 4.0 3.0 1.0	46 15 27 12 6 6 6 3 1		1 1 0 0 0 0	Kennard (26-40 Stemrick (33-15 son (6-13-19), h)-66), 5-48) Hend	String Baker erson (er (26-2 r (25-19	29-55), \$ 9-44), Ta	Stensru tum (1	id (32-23 5-9-24),	3) i-55),
Opponents RUSHING Campbell Carpenter T. Wilson Coleman Renfro Casper LG Casper TM Clark Barber Johnson Nielsen Stabler	21 6	373 97 66 14 1 2 2 1 1 2 1	1934 359 257 82 12 8 8 3 1 1 0	3.7 3.9 5.9 12.0 4.0 4.0 3.0 1.0 0.5 0.0	46 15 27 12 6 6 3 1 4 0		1 1 0 0 0 0 0 0 0	Kennard (26-40 Stemrick (33-15 son (6-13-19), h)-66), 5-48) Hend	String Baker erson (er (26-2 r (25-19	29-55), \$ 9-44), Ta	Stensru tum (1	id (32-23 5-9-24),	3) i-55),
RUSHING Campbell Carpenter T. Wilson Coleman Renfro Casper LG Casper TM Clark Barber Johnson Nielsen Stabler Oilers		373 97 66 14 1 2 2 1 1 2 1 5 573	1934 359 257 82 12 8 8 3 1 1 0 -22	3.7 3.9 5.9 12.0 4.0 4.0 3.0 1.0 0.5 0.0 -1.5	46 15 27 12 6 6 6 3 1 1 4 0 0		1 0 0 0 0 0 0 0 0	Kennard (26-40 Stemrick (33-15 son (6-13-19), h)-66), 5-48) Hend	String Baker erson (er (26-2 r (25-19	29-55), \$ 9-44), Ta	Stensru tum (1	id (32-23 5-9-24),	3) i-55),
RUSHING Campbell Carpenter T. Wilson Coleman Renfro Casper LG Casper TM Clark Barber Johnson Nielsen Stabler Oilers		373 97 66 14 1 2 2 1 1 2 1	1934 359 257 82 12 8 8 3 1 1 0	3.7 3.9 5.9 12.0 4.0 4.0 3.0 1.0 0.5 0.0	46 15 27 12 6 6 6 3 1 1 4 0 0		1 1 0 0 0 0 0 0 0	Kennard (26-40 Stemrick (33-15 son (6-13-19), h)-66), 5-48) Hend	String Baker erson (er (26-2 r (25-19	29-55), \$ 9-44), Ta	Stensru tum (1	id (32-23 5-9-24),	3) i-55),
Opponents RUSHING Campbell Carpenter T. Wilson Coleman Renfro Casper TM Clark Barber Johnson Nielsen Stabler Oliers Opponents		373 97 66 14 1 2 2 1 1 2 1 1 5 573 444	1934 359 257 82 12 8 8 8 3 1 1 0 -22 2635 1811	3.7 3.9 5.9 12.0 4.0 4.0 3.0 0.5 0.0 -1.5 4.6 4.1	46 15 27 12 6 6 6 6 3 1 1 4 0 0 0 5 5 8		1 1 0 0 0 0 0 0 0 0 0 0	Kennard (26-40 Stemrick (33-15 son (6-13-19), H Oilers (702-620)-66), 5-48) Hend	String, Baker erson (22)	er (26-2 r (25-19 <u>(11-7-1)</u>	29-55), ()-44), Ta 8), Hartv	Stensru tum (1: wig (4-2	nd (32-23 5-9-24), ⁻ 2-6)	8) -55), Thomp-
Opponents RUSHING Campbell Carpenter T. Wilson Coleman Renfro Casper LG Casper TM Clark Barber Johnson Nielsen Stabler Oilers Opponents PASSING	A	373 97 66 14 1 2 2 1 1 2 1 5 573 444	1934 359 257 82 12 8 8 3 1 1 0 -22 2635 1811	3.7 3.9 5.9 12.0 4.0 4.0 3.0 0.5 0.0 -1.5 4.6 4.1	46 15 27 12 6 6 6 6 3 3 1 4 0 0 5 5 5 8	ırds	1 1 0 0 0 0 0 0 0 0 0 0 0 0 0 0 0 0 0 0	Kennard (26-40 Stemrick (33-15 son (6-13-19), h Oilers (702-620)-66), 5-48) Hend	String, Baker erson (22)	er (26-2	29-55), ()-44), Ta 8), Hartv	Stensru atum (1: wig (4-2	(32-23 5-9-24), ⁻ 2-6)	3) i-55), Гhomp-
Opponents RUSHING Campbell Carpenter T. Wilson Coleman Renfro Casper LG Casper LG Casper TM Clark Barber Johnson Nielsen Stabler Oilers Opponents PASSING Stabler	A 45	373 97 66 14 1 2 1 1 2 1 5 573 444	1934 359 257 82 12 8 8 3 1 1 0 -22 2635 1811	3.7 3.9 5.9 12.0 4.0 4.0 3.0 0.5 0.0 -1.5 4.6 4.1	466 155 277 122 66 66 66 66 66 66 66 66 66 66 66 66 6	ards 202	1 1 0 0 0 0 0 0 0 0 0 0	Kennard (26-40 Stemrick (33-15 son (6-13-19), F Oilers (702-620 s/Att TD 7.01 13)-66), 5-48) Hend	String, Baker erson (2)	er (26-2	29-55), (9-44), Ta 8), Hartv Hartv Lg :	Stensru atum (1: wig (4-2 Sk/Yds 27/264	Rati	8) i-55), l'homp- ————————————————————————————————————
Opponents RUSHING Campbell Carpenter T. Wilson Coleman Renfro Casper LG Casper TM Clark Barber Johnson Nielsen Stabler Oilers Opponents PASSING	A5	373 97 66 14 1 2 2 1 1 2 1 5 573 444	1934 359 257 82 12 8 8 3 1 1 0 -22 2635 1811 Cmp	3.7 3.9 5.9 12.0 4.0 3.0 1.0 0.5 0.0 -1.5 4.1 Pci	466 155 277 122 122 123 124 124 125 125 125 125 125 125 125 125 125 125	ırds	1 1 0 0 0 0 0 0 0 0 0 0	Kennard (26-40 Stemrick (33-15 son (6-13-19), H Oilers (702-620 5/Att TD 7.01 13 8.50 1)-66), 5-48) Hend	String, Baker erson (22)	er (26-2	29-55), (9-44), Ta 8), Hartv 8), Hartv 4 19 (19 (19 (19 (19 (19 (19 (19 (Stensru atum (1! wig (4-2 Sk/Yds 27/264 0/0	Rati 6 13	8) i-55), l'homp
Opponents RUSHING Campbell Carpenter T. Wilson Coleman Renfro Casper LG Casper LG Casper TM Clark Barber Johnson Nielsen Stabler Oilers Opponents PASSING Stabler Campbell	A5	373 97 66 14 2 2 1 1 2 1 5 573 444	1934 359 257 82 12 8 8 3 1 1 0 -22 2635 1811	3.7 3.9 5.9 12.0 4.0 4.0 3.0 0.5 0.0 -1.5 4.6 4.1	460 155 277 122 660 660 660 660 660 660 660 660 660 6		1 1 0 0 0 0 0 0 0 0 18 8	Kennard (26-40 Stemrick (33-15 son (6-13-19), H Oilers (702-620 5/Att TD 7.01 13 8.50 1)-66), 5-48) Hend	String, Baker erson (22)	er (26-2	29-55), (9-44), Ta 8), Hartv Lg 5 79t 57t 8t	Stensru atum (1: wig (4-2 Sk/Yds 27/264	Rati 6 6 133 9	8) i-55), l'homp- ————————————————————————————————————

USUAL STARTING LINEUP OFFENSE WR Billy Johnson (84) Dave Casper (87) Leon Gray (74) or **TE** LG C Bob Young Carl Mauck RG Ed Fisher (60) RT TE WR Morris Towns (76) Mike Barber (86) Mike Renfro (82) Ken Stabler (12) RB FB Earl Campbell (34) Tim Wilson (45) Andy Dorris (69) Ken Kennard (71) LE NT RE Elvin Bethea (65) OLB Ted Washington (59) ILB Art Stringer (56) Daryl Hunt (50) ILB Gregg Bingham (54) Robert Brazile (52) J.C. Wilson (33) Greg Stemrick (27) OLB LCB RCB SS FS Vernon Perry (32) Mike Reinfeldt (37) **SPECIALISTS** Toni Fritsch (16) Cliff Parsley (18) Pro Bowl GM/Head Coach: Bum Phillips Asst. Coaches: Ed Biles (def. coord.), Andy Bourgeois (off. backs), Joe Bugel (off. line), King Hill (WR/QB), Wade Phillips (DL), Bob Gambold (DB), John Paul Young (ST/LB)

AMERICAN FOOTBALL CONFERENCE STANDINGS								
AFC EAST	w	L	т	Pct				
Buffalo	11	5	0	.688				
New England	10	6	0	.625				
Miami	8	8	0	.500				
Baltimore	7	9	0	.438				
N.Y. Jets	4	12	0	.250				
AFC CENTRAL	W	L	Т	Pct				
Cleveland	11	5	0	.688				
* Houston	11	5	0	.688				
Pittsburgh	9	7	0	.563				
Cincinnati	6	10	0	.375				
AFC WEST	W	L	Т	Pct				
San Diego	11	5	0	.688				
* Oakland	11	5	0	.688				
Kansas City	8	8	0	.500				
Denver	8	8	0	.500				
Seattle	4	12	0	.250				
NATIONAL FOOT								
NFC EAST	W	L	Т	Pct				
Philadelphia	12	4	0	.750				
* Dallas	12	4	0	.750				
Washington	6	10	0	.375				
St. Louis	5	11	0	.313				
N.Y. Giants	4	12	0	.250				
NFC CENTRAL	W	L	T	Pct				
Minnesota	9	7	0	.563				
Detroit	10	6	0	.625				
Chicago	7	9	0	.438				
Tampa Bay	5	10	1	.344				
Green Bay	5	10	1_	.344				
NFC WEST	W	L.	T	Pct				
Atlanta	12	4	0	.750				
* Los Angeles	11	5	0	.688				
San Francisco	6	10	0	.375				
New Orleans	1	15	0	.063				
* Wild Card for Playo	ffs							

1979 SEASON (II-5 REGULAR SEASON, 2-1 PLAYOFFS) · 2ND PLACE AFC CENTRAL

DATE	OPPONENT	SCORE	W/L	ATT
Sep. 2	at Washington	29-27	W	54,582
Sep. 9	at Pittsburgh	7-38	L	49,792
Sep. 16	KANSAS CITY	20-6	W	45,684
Sep. 23	at Cincinnati	30-27*	W	45,615
Sep. 30	CLEVELAND	31-10	W	48,915
Oct. 7	ST. LOUIS	17-24	L	53,043
Oct. 14	at Baltimore	28-16	W	45,021
Oct. 21	at Seattle	14-34	L	60,705
Oct. 28	NY JETS	27-24*	W	45,825
Nov. 5	at Miami	9-6	W	70,273
Nov. 11	OAKLAND	31-17	W	48,614
Nov. 18	CINCINNATI	42-21	W	49,829
Nov. 22	at Dallas	30-24	W	63,897
Dec. 2	at Cleveland	7-14	L	69,112
Dec. 10	PITTSBURGH	20-17	W	55,293
Dec. 16	PHILADELPHIA	20-26	L	49,407
Dec. 23	DENVER	13-7	W	48,776
Dec. 29	at San Diego	17-14	W	51,192
Jan. 6	at Pittsburgh	13-27	L	50,475
* Overtime				

			TIT	ANS		OPP		
Total First Down	s			268		304		
Rushing				149		125		
Passing				100		158		
Penalty				19		21		
3rd Down: M	ade/Att		107	7/253		97/226		
3rd Down Po				42.3		42.9		
4th Down: M	ade/Att							
4th Down Po	t.							
Possession Avg			3	0:42		29:18		
Total Net Yards				4827		4990		
Avg. Per Gar	me		3	301.7		311.9		
Total Plays				1034		1038		
Avg. Per Pla	V			4.7	4.8			
Net Yards Rushi	ng			2571		2225		
Avg. Per Gar	Avg. Per Game		1	60.7		139.1		
Total Rushes	;			616		522		
Net Yards Passi	ng			2256		2765		
Avg. Per Gar	me		1	41.0		172.8		
Sacked/Yard	s Lost		32	2/238	51/421			
Gross Yards				2494	3186			
Att./Comp.			386	6/195	4	65/242		
Completion F	Pct.			50.5		52.0		
Had Intercep	ted			21		34		
Punts/Average				/40.6	-	3/41.0		
Net Punting Avg				/31.7	-	3/35.8		
Penalties/Yards				/942	1	03/920		
Fumbles/Ball Lo	st		3	31/11		29/16		
Touchdowns				43		40		
Rushing				24		19		
Passing				17		18 3		
Returns			2					
BY PERIODS	1	2	3	4	ОТ	PTS		
Oilers	58	144	81	73	6	362		

Opponents		81	87	_	0 11	3 (-	
SCORING	TD	RU	PA	RT	PAT	FG	S	TP
Campbell	19	19	0	0			0	114
Fritsch	0	0	0	0	41/43	21/25	0	104
Burrough	6	0	6	0			0	36
Carpenter	4	3	1	0			0	24
Barber	3	0	3	0			0	18
T. Wilson	3	2	1	0			0	18
Renfro	2	0	2	0			0	12
Baker	1	0	0	1			0	6
Caster	1	0	1	0			0	6
Coleman	1	0	1	0			0	6
Johnson	1	0	1	0			0	6
Merkens	1	0	1	0			0	6
J.C. Wilson	1	0	0	1			0	6
Oilers	43	24	17	2	41/43	21/25	0	362
Opponents	40	19	18	3	37/40	18/28	0	331

оррононю	 	•	0.7.0	. 0, 20	
RUSHING	No	Yds	Avg	Lg	TD
Campbell	368	1697	4.6	61t	19
Carpenter	92	355	3.9	13	3
T. Wilson	84	319	3.8	19	2
Coleman	21	81	3.9	10	0
Clark	22	51	2.3	7	0
Caster	4	25	6.3	10	0
Pastorini	15	23	1.5	14	0
King	3	9	3.0	4	0
Nielsen	5	7	1.4	7	0
Barber	2	4	2.0	6	0
Oilers	616	2571	4.2	61t	24
Opponents	522	2225	4.3	40	19

No	Yds	Avg	Lg	TD
40	752	18.8	55t	6
29	208	7.2	24t	1
27	377	14.0	37t	3
18	239	13.3	36	1
16	323	20.2	49	2
16	116	7.3	22	1
16	94	5.9	46	0
12	114	9.5	17	1
6	108	18.0	29	1
6	58	9.7	38	0
4	40	10.0	16	0
3	44	14.7	20	1
1	15	15.0	15	0
1	6	6.0	6	0
195	2494	12.8	55t	17
242	3186	13.2	56t	18
No	Yds	Avg	Lg	TD
12	205	17.1	39	0
	40 29 27 18 16 16 16 12 6 6 4 3 1 1 1 195 242	40 752 29 208 27 377 18 239 16 323 16 116 16 94 12 114 6 108 6 58 4 40 3 44 1 15 1 6 195 2494 242 3186	40 752 18.8 29 208 7.2 27 377 14.0 18 239 13.3 16 323 20.2 16 116 7.3 16 94 5.9 12 114 9.5 6 108 18.0 6 58 9.7 4 40 10.0 3 44 14.7 1 15 15.0 1 6 6.0 195 2494 12.8 242 3186 13.2	40 752 18.8 55t 29 208 7.2 24t 27 377 14.0 37t 18 239 13.3 36 16 323 20.2 49 16 116 7.3 22 16 94 5.9 46 12 114 9.5 17 6 108 18.0 29 6 58 9.7 38 4 40 10.0 16 3 44 14.7 20 1 15 15.0 15 1 6 6.0 6 195 2494 12.8 55t 242 3186 13.2 56t

No	Yds	Avg	Lg	TD
12	205	17.1	39	0
6	135	22.5	66	1
3	78	26.0	54	0
3	33	11.0	24	0
2	50	25.0	50	0
2	45	22.5	26	0
2	27	13.5	19	0
2	24	12.0	24	0
2	21	10.5	21	0
34	618	18.2	66	1
21	290	13.8	68	1
	12 6 3 3 2 2 2 2 2 2 2	12 205 6 135 3 78 3 33 2 50 2 45 2 27 2 24 2 21 34 618	12 205 17.1 6 135 22.5 3 78 26.0 3 33 11.0 2 50 25.0 2 45 22.5 2 27 13.5 2 24 12.0 2 21 10.5 34 618 18.2	12 205 17.1 39 6 135 22.5 66 3 78 26.0 54 3 33 11.0 24 2 50 25.0 50 2 45 22.5 26 2 27 13.5 19 2 24 12.0 24 2 21 10.5 21 34 618 18.2 66

PUNTING	No	Yds	Avg	Net	ТВ	In	Lg	В
Parsley	93	3777	40.6	31.7	5	14	59	0
Oilers	93	3777	40.6	31.7	5	14	59	0
Opponents	73	2992	41.0	35.8	8	19	57	0
PUNT RETUR	RNS	No	FC	Yds	Avg	L	g	TD
Ellender		31	2	203	6.5	3	6	0

Ellender	31	2	203	6.5	36	0
Johnson	4	0	17	4.3	16	0
Merkes	2	5	6	3.0	6	0
Coleman	1	0	-5	-5.0	-5	0
Thompson	0	1	0	0.0	0	0
Oilers	38	8	221	5.8	36	0
Opponents	ts 64		726	11.3	55t	1
KICKOFF RETU	IDNS	No	Yds	Ava	Lq	TD
MONOTH KET	717140	140	ius	Avg	-9	- 10

Ellender	24	514	21.4	35	0
Coleman	16	321	20.1	27	0
Hartwig	13	238	18.3	37	0
Johnson	4	37	9.3	12	0
Carpenter	2	34	17.0	17	0
T. Wilson	2	30	15.0	15	0
Merkens	2	22	11.0	13	0
Groth	1	21	21.0	21	0
King	1	17	17.0	17	0
Caster	1	0	0.0	0	0
Stemrick	1	0	0.0	0	0
Oilers	67	1234	18.4	37	0
Opponents	69	1310	19.0	58	0

FIELD GOALS	1-19	20-29	30-39	40-49	50+
Fritsch	0/0	7/7	5/6	7/10	2/2
Oilers	0/0	7/7	5/6	7/10	2/2
Opponents	0/0	2/3	8/12	5/9	3/4

Fritsch: (41G, 46G, 26G) () (28G, 23G) (33G, 47G, 29G) (28G) (51G) () () (31N, 47G, 35G) (46G, 48N, 48G, 39G) (51G) () (27G) (43B) (44N, 24G, 34G) (44G, 37G)

Opponents: (37G, 39G, 70N) (45G, 42N) (27N) (52G, 48N, 55G, 32N) (44G, 32) (24G) (35N, 34G) (48G, 30G) (31G) (32G, 51G) (32G) () (44G) (36N, 41N) (37G, 41N) (22G,41G)

Baker 15.5, Dorris 9.5, Washington 8.0, Brazile 5.0, Kennard 4.5, Culp 3.0, Stensrud 2.0, Bingham 1.0

Oilers 51.0, Opponents 32.0

TACKLES (Solo-Assists-Total)
Bingham (100-103-203), Brazile (86-58-144), Perry (55-56-111), Dorris (44-48-92), Stringer (59-32-91), Wilson (57-43,100), Reinfeldt (50-38-88), Washington (66-21-87), Culp (54-24-78), Bethea (34-31-65), Hunt (26-36-62), Stemrick (40-16-56), Baker (32-22-54), Thompson (22-13-35), Kennard (19-15-34), Hartwig (8-3-11), Stensrud ((5-3-8), Currier (5-1-6) Oilers (762-560-1322)

		USU	AL STAR	TING L	<u>INEUP</u>
OFFENS	SE				

WR	Ken Burrough (00)
LT	Leon Gray (74)
LG	Conway Hayman (70)
С	Carl Mauck (55)
RG	Ed Fisher (60)
RT	Morris Towns (76)
TE	Mike Barber (86)
WR	Rich Caster (88)
QB	Dan Pastorini (7)
RB	Earl Campbell (34)

Tim Wilson (45)

DEFENSE Andy Dorric (60)

ᄕ	Andy Doms (69)
NT	Curley Culp (78)
RE	Elvin Bethea (65)
OLB	Ted Washington (59)
ILB	Gregg Bingham (54)
ILB	Art Stringer (56)
	Daryl Hunt (50)
OLB	Robert Brazile (52)
LCB	J.C. Wilson (33)
RCB	Greg Stemrick (27)
SS	Vernon Perry (32)

SPECIALISTS

Toni Fritsch (16) Cliff Parsley (18)

NFL MOST VALUABLE PLAYER

Mike Reinfeldt (37)

Earl Campbell

Pro Bowl All-Pro

GM/Head Coach: Burn Phillips **Asst. Coaches:** Ed Biles (def. coord./LB), Andy Bourgeois (off. backs), Joe Bugel (off. line), King Hill (WR), Wade Phillips (DL), Bob Gambold (DB), John Paul Young (ST)

AMERICAN FOOTBALL CONFERENCE STANDINGS

AFC EAST	W	L	Т	Pct
Miami	10	6	0	.625
New England	9	7	0	.563
N.Y. Jets	8	8	0	.500
Buffalo	7	9	0	.438
Baltimore	5	11	0	.313
AFC CENTRAL	W	L	Т	Pct
Pittsburgh	12	4	0	.750
* Houston	11	5	0	.688
Cleveland	9	7	0	.563
Cincinnati	4	12	0	.250
AFC WEST	W	L	Т	Pct
San Diego	12	4	0	.750
* Denver	10	6	0	.625
Seattle	9	7	0	.563
Oakland	9	7	0	.563
Kansas City	7	9	0	.438

NATIONAL FOOTBALL CONFERENCE STANDINGS

NFC EAST	W	L	Т	Pct
Dallas	11	5	0	.688
* Philadelphia	11	5	0	.688
Washington	10	6	0	.625
N.Y. Giants	6	10	0	.375
St. Louis	5	11	0	.313
AFC CENTRAL	W	L	Т	Pct
Tampa Bay	10	6	0	.625
* Chicago	10	6	0	.625
Minnesota	7	9	0	.438
Green Bay	5	11	0	.313
Detroit	2	14	0	.125
AFC WEST	W	L	Т	Pct
Los Angeles	9	7	0	.563
New Orleans	8	8	0	.500
Atlanta	6	10	0	.375
San Francisco	2	14	0	.125

PASSING	Att	Cmp	Pct	Yards	Yds/Att	TD	Int	Lg	Sk/Yds	Rating
Pastorini	324	163	50.3	2090	6.45	14	18	55t	29/212	62.1
G. Nielsen	61	32	52.5	404	6.62	3	3	41	3/26	69.3
Burrough	1	0	0.0	0	0.00	0	0	0	0/0	39.6
Oilers	386	195	50.5	2494	6.46	17	21	55t	32/238	63.1
Opponents	465	242	52.0	3186	6.85	18	34	56t	51/421	56.4

1978 SEASON (10-6 REGULAR SEASON, 2-1 PLAYOFFS) · 2ND PLACE AFC CENTRAL

DATE	OPPONENT	SCORE	W/L	ATT
Sep. 3	at Atlanta	14-20	L	57,328
Sep. 10	at Kansas City	20-17	W	40,213
Sep. 17	SAN FRANCISCO	20-19	W	46,161
Sep. 24	LOS ANGELES	6-10	L	45,749
Oct. 1	at Cleveland	16-13	W	72,776
Oct. 8	at Oakland	17-21	L	52,550
Oct. 15	BUFFALO	17-10	W	47,727
Oct. 23	at Pittsburgh	24-17	W	48,021
Oct. 29	at Cinncinnati	13-28	L	50,532
Nov. 5	CLEVELAND	14-10	W	45,827
Nov. 12	at New England	26-23	W	60,356
Nov. 20	MIAMI	35-30	W	50,290
Nov. 26	CINCINNATI	17-10	W	43,245
Dec. 3	PITTSBURGH	3-13	L	54,261
Dec. 10	at New Orleans	17-12	W	63,169
Dec. 17	SAN DIEGO	24-45	L	49,554
Dec. 24	at Miami	17-9	W	70,036
Dec. 31	at New England	31-14	W	61,297
Jan. 7	at Pittsburgh	5-34	L	49,417
* Overtime	_			

		TITAI	ue		OPP
Total First Downs			76		292
Rushing		_	35		120
Passing			19		144
Penalty			22		28
3rd Down: Made/Att		100/2			90/225
3rd Down Pct.			3.1		40.0
4th Down: Made/Att					
4th Down Pct.					
Possession Avg.		29:	44		30:16
Total Net Yards			14		4914
Avg. Per Game		300			307.1
Total Plays			93		1021
Avg. Per Play			1.8		4.8
Net Yards Rushing		24	76		2072
Avg. Per Game		154	1.8		129.5
Total Rushes		6	03		556
Net Yards Passing		23	38		2842
Avg. Per Game		146	5.1		177.6
Sacked/Yards Lost		17/1	35		37/283
Gross Yards		24	73		3125
Att./Comp.		373/2	01	4	28/240
Completion Pct.		53	3.9		56.1
Had Intercepted			17		17
Punts/Average		92/38	3.5		81/42.7
Net Punting Avg.		92/31	1.5		81/35.1
Penalties/Yards		102/8	33		99/940
Fumbles/Ball Lost		35/	21		28/16
Touchdowns			35		34
Rushing			19		14
Passing			16		17
Returns			0		3
BY PERIODS 1	2	3	4	от	PTS

BY PERIODS		1	2		3	4 0		PTS
Oilers		38	80	6			0	283
Opponents		43	119	6	7 6	9	0	298
SCORING	TD	RU	PA	RT	PAT	FG	s	TP
Campbell	13	13	0	0			0	78
Fritsch	0	0	0	0	31/32	14/18	0	73
Carpenter	5	5	0	0			0	30
Caster	5	0	5	0			0	30
Barber	3	0	3	0			0	18
Burrough	2	0	2	0			0	12
Coleman	2	1	1	0			0	12
Renfro	2	0	2	0			0	12
Woods	2	0	2	0			0	12
T. Wilson	1	0	1	0			0	6
Oilers	35	19	16	0	31/32	14/18	0	283
Opponents	34	14	17	3	33/34	19/32	2	298
RUSHING			No	Yd	s Av	g L	a	TD
Campbell			302	145		.8 81		13
T. Wilson			126	43	1 3	.4 2	4	0
Carpenter			82	34	8 4	.2 2	0	5
Coleman			61	18	8 3	.1 1	6	1
Caster			5	3	2 6	.4 1	1	0
Barber			2	1	4 7	.0 1	3	0
Pastorini			18	1	1 0	.6 1	1	0
Renfro			1		9 9	.0	9	0
Woods			2		4 2	.0	5	0
Duncan			1		0 0	.0	0	0

-11

2072

603 2476

Burrough Oilers

Opponents

-3.7

4.1

81t

RECEIVING	No	Yds	Avg	Lg	TD
Burrough	47	642	13.3	44	2
Barber	32	513	16.0	72t	3
Renfro	26	339	13.0	58t	2
Caster	20	316	15.8	47t	5
Coleman	19	246	12.9	33	1
Carpeter	17	150	8.8	37	0
T. Wilson	15	91	6.1	14	1
Campbell	12	48	4.0	20	0
Woods	6	96	16.0	80t	2
Rucker	2	38	19.0	22	0
Duncan	2	0	0.0	0	0
B. Johnson	1	10	10.0	10	0
Merkens	1	6	6.0	6	0
Sampson	1	-4	-4.0	-4	0
Oilers	201	2473	12.3	80t	16
Opponents	240	3125	13.0	58t	17
INTERCEPTIONS	No	Yds	Avg	Lg	TD
Movender		E1	10.2	20	0

INTERCEPTIONS	No	Yds	Avg	Lg	TD
Alexander	5	51	10.2	29	0
Stemrick	3	65	21.7	38	0
J.C.Wilson	2	10	5.0	10	0
Brazile	1	30	30.0	30	0
Stringer	1	20	20.0	20	0
Currier	1	8	8.0	8	0
Knoff	1	6	6.0	6	0
Whittington	1	6	6.0	6	0
Kiner	1	3	3.0	3	0
Reinfeldt	1	0	0.0	0	0
Oilers	17	199	11.7	38	0
Opponents	17	174	10.2	33	0

PUNTING	No	Yds	Avg	Net	ТВ	In	Lg	В
Parsley	91	3539	38.9	31.5	6	20	59	1
Oilers	92	3539	38.5	31.5	6	20	59	1
Opponents	81	3462	42.7	35.1	10	19	65	0

PUNT RETURNS	No	FC	Yds	Avg	Lg	TD
Coleman	16	1	142	8.9	32	0
Merkens	13	1	132	10.2	42	0
Woods	9	0	82	9.1	14	0
B. Johnson	8	0	60	7.5	20	0
Southard LG	2	0	-2	-1.0	0	0
Thompson	0	2	0		0	0
Oilers	46	4	416	9.0	42	0
Opponents	53	20	517	9.8	82t	1

KICKOFF RETURNS	No	Yds	Avg	Lg	TD
Dirden	32	780	24.4	60	0
Poole	4	107	26.8	31	0
Davis	4	98	24.5	31	0
B. Johnson	4	73	18.3	22	0
Turner	4	69	17.3	23	0
Woods	3	59	19.7	24	0
Coleman	2	40	20.0	23	0
Duncan	2	38	19.0	21	0
Southard LG	2	47	23.5	26	0
T. Wilson	2	29	14.5	16	0
Carpenter	1	11	11.0	11	0
Oilers	58	1304	22.5	60	0
Opponents	61	1360	22.3	47	0

FIELD GOALS	1-19	20-29	30-39	40-49	50-
Fritsch	2/2	2/3	7/9	3/4	0/0
Oilers	2/2	2/3	7/9	3/4	0/0
Opponents	2/2	4/8	7/10	6/10	0/2

Fritsch: () (33G, 49G) (38G, 39N, 19G) (32G, 20G) (19G) (35G) (23N, 43G) (39G) () (30N) () () (38G) (37G, 43N) (22G) (43G) Opponents: (43N, 30G, 48G) (50N, 41G) (26G, 19G, 46N) (25G, 29B) (41G, 40G) () (33G) (31N, 30G) (45N) (52N, 40G) (32G, 34G, 37G, 38N, 25N) () (34G, 38N) (41G, 43N, 23G, 24N) (23N, 21G) (19G)

SACKS

records not available

Oilers 37.0, Opponents 17.0

TACKLES (Solo-Assists-Total)

records not available

PASSING	Att	Cmp	Pct	Yards	Yds/Att	TD	Int	Lg	Sk/Yds	Rating
Pastorini	368	199	54.1	2473	6.72	16	17	80t	15/123	70.4
G. Neilsen	4	2	50.0	0	0.00	0	0	0	2/12	56.3
Burrough	1	0	0.0	0	0.00	0	0	0	0/0	39.6
Oilers	373	201	53.9	2473	6.63	16	17	80t	17/135	69.9
Opponents	428	240	56.1	3125	7.30	17	17	58t	37/283	75.9

19

USUAL STARTING LINEUP

QB RB	Dan Pastorini (7) Earl Campbell (34)
	Rich Caster (88)
WR	Mike Renfro (82)
TE	Mike Barber (86)
	Morris Towns (76)
RT	Conway Hayman (70)
RG	Ed Fisher (60)
С	Carl Mauck (55)
	Conway Hayman (70)
LG	George Reihner (64)
LT	Greg Sampson (73)
WR	Ken Burrough (00)

Tim Wilson (45)

DEFENSE

OFFENSE

LE	James Young (77)
NT	Curley Culp (78)
RE	Elvin Bethea (65)
OLB	Ted Washington (59)
ILB	Steve Kiner (57)
ILB	Gregg Bingham (54)
OLB	Robert Brazile (52)
LCB	Willie Alexander (19)
RCB	Greg Stemrick (27)
SS	Bill Currier (20)
FS	Mike Reinfeldt (37)

SPECIALISTS

Toni Fritsch (16) Cliff Parsley (18)

Pro Bowl All-Pro

GM/Head Coach: Bum Phillips

Asst. Coaches: Ken Shipp (off. coord.), Ed Biles (def. coord.), Andy Bourgeois (off. backs), Joe Bugel (off. line), King Hill (WR), Wade Phillips (DL), Bob Gambold (DB), John Paul Young (ST)

AMERICAN FOOTBALL CONFERENCE STANDINGS

AFC EAST	w	L	т	Pct
New England	11	5	0	.688
* Miami	11	5	0	.688
N.Y. Jets	8	8	0	.500
Buffalo	5	11	0	.313
Baltimore	5	11	0	.313
AFC CENTRAL	W	L	Т	Pct
Pittsburgh	14	2	0	.875
* Houston	10	6	0	.625
Cleveland	8	8	0	.500
Cincinnati	4	12	0	.250
AFC WEST	W	L	Т	Pct
Denver	10	6	0	.625
Oakland	9	7	0	.563
Seattle	9	7	0	.563
San Diego	9	7	0	.563
Kansas City	4	12	0	.250

NATIONAL FOOTBALL CONFERENCE STANDINGS

NFC EAST	W	L	Т	Pct
Dallas	12	4	0	.750
* Philadelphia	9	7	0	.563
Washington	8	8	0	.500
St. Louis	6	10	0	.375
N.Y. Giants	6	10	0	.375
NFC CENTRAL	W	L	Т	Pct
Minnesota	8	7	1	.531
Green Bay	8	7	1	.531
Detroit	7	9	0	.438
Chicago	7	9	0	.438
Tampa Bay	5	11	0	.313
NFC WEST	W	L	Т	Pct
Los Angeles	12	4	0	.750
* Atlanta	9	7	0	.563
New Orleans	7	9	0	.438

14

.125

San Francisco * Wild Card for Playoffs

1977 SEASON (8-6 REGULAR SEASON, 0-0 PLAYOFFS) · 2ND PLACE AFC CENTRAL

DATE		DNENT	г			W/L	00	ATT	Voight			7	20	2.9	6	0
Sep. 18 Sep. 25	NY JE	= 15 een Ba	v		20-0 6-10	W		9,488 5,071	Hadl Burrough			3 4	11 10	3.7 2.5	6t 28	1 0
Oct. 2	at Mia		у		7-27	Ľ		9,619	Giles			1	-10	-10.0	-10	0
Oct. 9		SBURG			7-10	W		,226	Oilers				1989	3.9	77	15
Oct. 16		ELAN			3-24	L		7,888	Opponents			522	1815	3.5	40	11
Oct. 23 Oct. 30		sburgh cinnat			0-27 0-13*	L L		3,517 3,194	RECEIVING			No	Yds	Avg	Lq	TD
Nov. 6	CHIC		'		47-0	w		7,226	Burrough			43	816	19.0	85t	8
Nov. 13	at Oa	kland		29	9-34	L		3,667	Carpenter			23	156	6.8	27	0
Nov. 20	at Se				2-10	W		,519	Coleman			22	115	5.2	21	1
Nov. 27		SAS CI	TY		4-20	W		2,934	B. Johnson			20	412	20.6	71t	3
Dec. 4 Dec. 11	DEN\	≀⊏K eveland	1		4-24 9-15	L W		3,875 3,898	Wilson Giles			20 17	107 147	5.4 8.6	17 17	0
Dec. 18		INNAT			1-16	W		5,212	Foster			15	208	13.9	56	0
* Overtime								,	Hardeman			11	47	4.3	9	1
									Barber			9	94	10.4	23	1
					TITANS			OPP	Garrison			1	5	5.0	5	0
Total First D					228 112			247 103	Oilers				2107 2431	11.6 12.7	85t 49t	14 12
Rushing Passing					91			124	Opponents			192	2431	12.7	491	12
Penalty					25			20	INTERCEP	TIONS		No	Yds	Avg	Lq	TD
3rd Dow	n: Mad	de/Att			70/209		72	2/202	Reinfeldt			5	78	15.6	30	0
3rd Dow	n Pct.				33.5			35.6	Alexander			3	111	37.0	95t	1
4th Dow		de/Att							Moore			3	56	18.7	34	0
4th Dow					20.44		_		Brazile			3	40	13.3	16	0
Possession Total Net Ya					29:41 3864			0:19 3957	Washington Bingham			3 2	26 36	8.7 18.0	19 30	0
Avg. Per		9			3864 276.0			3957 282.6	Currier			2	36 0	0.0	30 0	0
Total Pla		-			879			933	Culp			1	25	25.0	25	0
Avg. Per					4.4			4.2	Stringer			1	20	20.0	20	0
Net Yards R	ushin				1989			1815	Stemrick			1	18	18.0	18	0
Avg. Per		Э			142.1		1	29.6	Kiner			1	17	17.0	17	0
Total Ru					509			522 2142	Kirk			1	2	2.0	95t	0
Net Yards Pa					1875 133.9			53.0	Oilers Opponents			26 21	429 253	16.5 12.0	95t 57	1
Sacked/					23/232			2/289	Opponents			21	253	12.0	57	1
Gross Y		LOGI			2107			2431	PUNTING	No	Yds	Avg	Net	ТВ	In Lg	В
Att./Com				;	347/181			9/192	Parsley	77	3030	39.4			12 55	
Complet	tion Po	t.			52.2			50.7	Oilers	79	3030	38.4			12 55	
Had Inte		d			21			26	Opponents	77	3143	40.8	32.3	6	22 60) 1
Punts/Avera					79/38.4			/40.8	DUNT DET	IDNIC	NI-		V-1-		1	TD
Net Punting Penalties/Ya					79/31.8 106/837			/32.3 //791	B. Johnson	JKNS	No 35	FC 8	Yds 539	Avg 15.4	Lg 87t	<u>TD</u> 2
Fumbles/Ba					30/17			39/28	Stemrick		1	0	0	0.0	0	0
Touchdown					36		•	26	Oilers		36	8	539	15.0	87t	2
Rushing					15			11	Opponents		46	7	340	7.4	31	0
Passing					14			12	''							
Returns					7			3	KICKOFF F	ETUR	NS	No	Yds	Avg	Lg	TD
DV DEDIGD	_							DTO	B. Johnson			25	630	25.2	76t	1
BY PERIODS Oilers	5	<u>1</u> 37	2 111	<u>3</u> 61				PTS 299	Anderson Voight			8 8	182 156	22.8 19.5	38 34	0
Opponents		58	70	28				230	Wilson			2	33	16.5	18	0
- - - - - - - - - -						_			Foster			1	31	31.0	31	Ö
SCORING	TD	RU	PA	RT	PAT	FG	S	TP	Stringer			1	15	15.0	15	0
Fritsch	0	0	0	0	19/20	12/16	0	55	Thompson			1	9	9.0	9	0
Burrough	8	0	8	0			0	48	Oilers				1056	23.0	76t	1
B. Johnson Coleman	7 6	1 5	3 1	3			0	42 36	Opponents			63	1331	21.1	43	0
Dempsey	0	0	0	0	8/11	4/6	0	20	FIELD GOA	ı.s	1	-19 2	20-29	30-39	40-49	50÷
Hardeman	3	2	1	0	0/11	4/0	0	18	Fritsch			1/1	5/6	5/6	1/2	0/1
Wilson	3	3	0	0			0	18	Dempsey			0/0	3/3	1/2	0/1	0/0
Pastorini	2	2	0	0	0/1	0/0	0	12	Butler			0/0	0/1	0/0	0/2	0/0
Alexander	1	0	0	1			0	6	Oilers			1/1	8/10	6/8	1/5	0/1
Barber	1	0	1	0			0	6	Opponents			0/0	9/9	3/5	3/6	1/2
Bingham Carpenter	1 1	0 1	0	1 0			0	6 6	Fritsch: () (42NI 21	2G) /\ /F	2NI 27	G 190	(250	37G 26C	١
Carpenter Hadl	- 1	1	0	0			0	6	(37N, 46G)							,
паоі	1			1			0	6	Dempsey:							
Moore	1 1	0	0				0	6	(27G, 26G)							
			0	1				4	Butler: (27)	N, 41N,				$\alpha \alpha \alpha$	() ()	
Moore Stemrick Young	1 1 0	0 0 0	0	1 0			2		Opponents							
Moore Stemrick Young Butler	1 1 0 0	0 0 0	0 0 0	1 0 0	2/3	0/3	0	2		: () (34	G) (52N,	41B) ((27G) (3	80G) () (
Moore Stemrick Young Butler Kennard	1 1 0 0 0	0 0 0 0	0 0 0 0	1 0 0 0			0 1	2	22G) (44N)	: () (34) (42G, 2	G) (52N, 25G) (51	41B) (G) (300	(27G) (3	80G) () (
Moore Stemrick Young Butler Kennard Oilers	1 1 0 0 0 0	0 0 0 0 0	0 0 0 0	1 0 0 0 7	29/36	16/25	0 1 3	2 2 299		: () (34) (42G, 2	G) (52N, 25G) (51	41B) (G) (300	(27G) (3	80G) () (
Moore Stemrick Young Butler Kennard	1 1 0 0 0	0 0 0 0	0 0 0 0	1 0 0 0			0 1	2	22G) (44N) (26G, 40G)	: () (34) (42G, 2	G) (52N, 25G) (51	41B) (G) (300	(27G) (3	80G) () (
Moore Stemrick Young Butler Kennard Oilers	1 1 0 0 0 0	0 0 0 0 0	0 0 0 0	1 0 0 0 7	29/36 24/26	16/25 16/22	0 1 3 1	2 2 299	22G) (44N)	: () (34) (42G, 2 (28G, 2	G) (52N, 25G) (51 27G, 24G	41B) (G) (300	(27G) (3	80G) () (
Moore Stemrick Young Butler Kennard Oilers Opponents	1 1 0 0 0 0	0 0 0 0 0	0 0 0 0 14 12	1 0 0 0 7 3	29/36 24/26 Avg	16/25 16/22 Lg	0 1 3 1	2 2 299 230	22G) (44N) (26G, 40G) SACKS	: () (34) (42G, 2 (28G, 2 availab	G) (52N, 25G) (51 27G, 24G	41B) (G) (300 S)	(27G) (3	80G) () (
Moore Stemrick Young Butler Kennard Oilers Opponents RUSHING Coleman Carpenter	1 1 0 0 0 0	0 0 0 0 0	0 0 0 14 12 No 185 144	1 0 0 0 7 3 Yds 660 652	29/36 24/26 Avg 3.6 2 4.5	16/25 16/22 Lg	0 1 3 1	2 299 230 TD 5	22G) (44N) (26G, 40G) SACKS records not Oilers 32.0	: () (34) (42G, 2 (28G, 2 availab	G) (52N, 25G) (51 27G, 24G	41B) (G) (300 G)	(27G) (3	80G) () (
Moore Stemrick Young Butler Kennard Oilers Opponents RUSHING Coleman Carpenter Wilson	1 1 0 0 0 0	0 0 0 0 0	0 0 0 14 12 No 185 144 99	1 0 0 0 7 3 Yds 660 652 343	29/36 24/26 3 Avg 3 .6 2 4.5 3 3.5	16/25 16/22 Lg 22 77 16	0 1 3 1	2 299 230 TD 5 1 3	22G) (44N) (26G, 40G) SACKS records not Oilers 32.0	: () (34) (42G, 2 (28G, 2 availab Oppoi	G) (52N, 25G) (51 27G, 24G	41B) (G) (300 G)	(27G) (3	80G) () (
Moore Stemrick Young Butler Kennard Oilers Opponents RUSHING Coleman Carpenter Wilson Hardeman	1 1 0 0 0 0	0 0 0 0 0	0 0 0 14 12 No 185 144 99 42	1 0 0 0 7 3 Yds 660 652 343 162	29/36 24/26 3.6 2.4.5 3.5 2.3.9	16/25 16/22 Lg 22 77 16	0 1 3 1	2 299 230 TD 5 1 3 2	22G) (44N) (26G, 40G) SACKS records not Oilers 32.0	: () (34) (42G, 2 (28G, 2 availab Oppoi	G) (52N, 25G) (51 27G, 24G	41B) (G) (300 G)	(27G) (3	80G) () (
Moore Stemrick Young Butler Kennard Oilers Opponents RUSHING Coleman Carpenter Wilson Hardeman B. Johnson	1 1 0 0 0 0	0 0 0 0 0	0 0 0 14 12 No 185 144 99 42 6	1 0 0 0 7 3 Yds 660 652 343 162 102	29/36 24/26 3.6 2.4.5 3.5 2.3.9 2.17.0	16/25 16/22 Lg 22 77 16 18 611	0 1 3 1	2 299 230 TD 5 1 3 2 1	22G) (44N) (26G, 40G) SACKS records not Oilers 32.0	: () (34) (42G, 2 (28G, 2 availab Oppoi	G) (52N, 25G) (51 27G, 24G	41B) (G) (300 G)	(27G) (3	80G) () (
Moore Stemrick Young Butler Kennard Oilers Opponents RUSHING Coleman Carpenter Wilson Hardeman	1 1 0 0 0 0	0 0 0 0 0	0 0 0 14 12 No 185 144 99 42	1 0 0 0 7 3 Yds 660 652 343 162	29/36 24/26 3.6 2.4.5 3.5 2.3.9 2.17.0	16/25 16/22 Lg 22 77 16 18 611	0 1 3 1	2 299 230 TD 5 1 3 2	22G) (44N) (26G, 40G) SACKS records not Oilers 32.0	: () (34) (42G, 2 (28G, 2 availab Oppoi	G) (52N, 25G) (51 27G, 24G	41B) (G) (300 G)	(27G) (3	80G) () (
Moore Stemrick Young Butler Kennard Oilers Opponents RUSHING Coleman Carpenter Wilson Hardeman B. Johnson Pastorini	1 1 0 0 0 0	0 0 0 0 0 15 11	0 0 0 14 12 No 185 144 99 42 6 18	1 0 0 0 7 3 Yds 660 652 343 162 39	29/36 24/26 3.6 2.4.5 3.3.5 2.3.9 2.17.0 2.2.2	16/25 16/22 Lg 22 77 166 18 611	0 1 3 1	2 299 230 TD 5 1 3 2 1 2	22G) (44N) (26G, 40G) SACKS records not Oilers 32.0, TACKLES (: () (34) (42G, 2 (28G, 2 availab Oppor	G) (52N, 25G) (51) 27G, 24G	41B) (G) (300G) 3.0	(27G) (3 G, 36N,	80G) () (26G) (4	42G, 45N)	
Moore Stemrick Young Butler Kennard Oilers Opponents RUSHING Coleman Carpenter Wilson Hardeman B. Johnson Pastorini	1 1 0 0 0 0	0 0 0 0 0 15 11	0 0 0 14 12 No 185 144 99 42 6 18	1 0 0 0 7 3 Yds 660 652 343 162 39 Cmp	29/36 24/26 3 Avg 0 3.6 2 4.5 3 3.5 2 3.9 2 17.0 0 2.2	16/25 16/22 Lg 22 77 16 18 611 15	0 1 3 1	2 299 230 TD 5 1 3 2 1 2	22Ġ) (44N) (26G, 40Ġ) SACKS records not Oilers 32.0 TACKLES (records not	: () (34) (42G, 2 (28G, 2 availab Oppor Solo-A availab	G) (52N, 25G) (51) 27G, 24G	41B) (G) (300G)	(27G) (3 G, 36N,	80G) () (26G) (42G, 45N)	<u></u>
Moore Stemrick Young Butler Kennard Oilers Opponents RUSHING Coleman Carpenter Wilson Hardeman B. Johnson Pastorini	1 1 0 0 0 0	0 0 0 0 15 11	0 0 0 14 12 No 185 144 99 42 6 18	1 0 0 0 7 3 Yds 6660 652 343 162 39 Cmp 169	29/36 24/26 3 Avg 0 3.5 2 4.5 3 3.5 2 17.0 0 2.2 Pct 53.0	16/25 16/22 Lg 22 77 16 18 611 15	0 1 3 1	2 299 230 TD 5 1 3 2 1 2	22Ġ) (44N) (26G, 40Ġ) SACKS records not Oilers 32.0 TACKLES (records not	: () (34) (42G, 2 (28G, 2 availab Oppoi	G) (52N, 25G) (51127G, 24G) lle nents 23 ssists-T	41B) (G) (300G)	(27G) (3 G, 36N,	Sk/Yds 20/198	Ratin 62	
Moore Stemrick Young Butler Kennard Oilers Opponents RUSHING Coleman Carpenter Wilson Hardeman B. Johnson Pastorini PASSING Pastorini Hadl	1 1 0 0 0 0	0 0 0 0 0 15 11	0 0 0 14 12 No 185 144 99 42 6 18	1 0 0 0 7 3 Yds 660 652 343 162 102 39 Cmp 169 11	29/36 24/26 Avg 3.52 2.4.53 3.52 2.17.0 2.22 Pct 53.0 45.8	16/25 16/22 Lg 22 77 166 18 611 15	0 1 3 1	2 2 299 230 5 1 3 2 1 2	22Ġ) (44N) (26G, 40Ġ) SACKS records not Oilers 32.0 TACKLES (records not	: () (34) (42G, 2 (28G, 28G), 2 (28G, 2 (28G, 28G), 2 (28G, 2 (28G), 2 (28G)	G) (52N, 25G) (51) 27G, 24G	41B) (G) (300G)	(27G) (3 G, 36N,	Sk/Yds 20/198 2/26	Ratin 62 13	g 3 9
Moore Stemrick Young Butler Kennard Oilers Opponents RUSHING Coleman Carpenter Wilson Hardeman B. Johnson Pastorini Hadl Coleman	1 1 0 0 0 0	0 0 0 0 15 11 11	0 0 0 14 12 No 185 144 99 42 6 18	1 0 0 0 7 3 Yds 6660 652 343 162 102 39 169 11 1	29/36 24/26 3 Avg 0 3.6 2 4.5 3 3.5 2 3.9 2 17.0 2 2.2 Pct 45.8 33.3	16/25 16/22 Lg 222 777 166 18 611 15	0 1 3 1 1 987 76 44	2 299 230 TD 5 1 3 2 1 2	22Ġ) (44N) (26G, 40Ġ) SACKS records not Oilers 32.0 TACKLES (records not 6.23 3.17 14.67	: () (34) (42G, 2 (28G, 2 2 2 2 2 2 2 2 2 2 2 2 2 2 2 2 2 2 2	G) (52N, 25G) (51N, 25	41B) (G) (300G)	Lg ! 85t 18 0	Sk/Yds 20/198 2/26 0/0	Ratin 62 13 121	g 3 9 5
Moore Stemrick Young Butler Kennard Oilers Opponents RUSHING Caleman Carpenter Wilson Hardeman B. Johnson Pastorini PASSING Pastorini Hadl Coleman Burrough	1 1 0 0 0 0	0 0 0 0 0 15 11 11	0 0 0 14 12 No 185 144 99 42 6 18	1 0 0 0 7 3 Yds 660 652 343 162 39 169 11 1 0 0	29/36 24/26 Avg 3.52 2.4.53 3.52 2.17.0 2.22 Pct 53.0 45.8	16/25 16/22 Lg 222 777 166 18 611 15	0 1 3 1 1 987 76 44 0	2 299 230 TD 5 1 3 2 1 2	22Ġ) (44N) (26G, 40Ġ) SACKS records not Oilers 32.0 TACKLES (records not	: () (34! (42G, 2 (28G, 2 2 2 2 2 2 2 2 2 2 2 2 2 2 2 2 2 2 2	G) (52N, (52N, (51) (51) (51) (51) (51) (51) (51) (51)	41B) (G) (300G)	(27G) (3 G, 36N,	Sk/Yds 20/198 2/26 0/0 0/0	Ratin 62 13 121 39	g 3 9 5
Moore Stemrick Young Butler Kennard Oilers Opponents RUSHING Coleman Carpenter Wilson Hardeman B. Johnson Pastorini Hadl Coleman	1 1 0 0 0 0	0 0 0 0 15 11 11	0 0 0 14 12 No 185 144 99 42 6 18	1 0 0 0 7 3 Yds 6660 652 343 162 102 39 169 11 1	29/36 24/26 3 Avg 0 3.6 2 4.5 3 3.5 2 3.9 2 17.0 2 2.2 Pct 45.8 33.3	16/25 16/22 Lg 22 77 16 18 611 15 Ya	0 1 3 1 1 987 76 44	2 299 230 5 1 3 2 1 2	22Ġ) (44N) (26G, 40G) SACKS records not Oilers 32.0, TACKLES (records not 6.23 3.17 14.67 0.00	: () (34) (42G, 2 (28G, 2 2 2 2 2 2 2 2 2 2 2 2 2 2 2 2 2 2 2	G) (52N, 25G) (51N, 25	41B) (G) (300G)	Lg :	Sk/Yds 20/198 2/26 0/0	Ratin 62 13 121 39	g 3 3 9 5 5 6 6
Moore Stemrick Young Butler Kennard Oilers Opponents RUSHING Coleman Carpenter Wilson Hardeman B. Johnson Pastorini PASSING Pastorini Hadl Coleman Burrough B. Johnson	1 1 0 0 0 0	0 0 0 0 0 15 11 11	0 0 0 14 12 No 185 144 99 42 6 18	1 0 0 0 7 3 Yds 660 652 343 162 102 39 Cmp 169 11 1 0 0 0	29/36 24/26 3 Avg 0 3.6 2 4.5 2 3.9 2 17.0 0 2.2 Pct 45.8 33.3 0.0	16/25 16/22 22 77 16 18 611 15 15	0 1 3 1 1 987 76 44 0 0	2 2 299 230 TD 5 1 3 2 1 2	22Ġ) (44N) (26G, 40G) SACKS records not Oilers 32.0, TACKLES (records not 6.23 3.17 14.67 0.00	: () (34! (42G, 2 (28G, 2 2 2 2 2 2 2 2 2 2 2 2 2 2 2 2 2 2 2	G) (52N, (52N, (55G) (51) (51) (57G, 24G) (51) (51) (51) (51) (51) (51) (51) (51	41B) (G) (300G)	Lg :	Sk/Yds 207198 20/198 2/198 0/0 0/0 1/8	Ratin 62 13 121 39	9 3 9 5 6 6

	OSOAL STARTING LINLOP
OFFEN	SE
WR	Ken Burrough (00)
LT	Greg Sampson (73)
LG	George Reihner (64)
С	Carl Mauck (55)
RG	Elbert Drungo (75)
RT	Kevin Hunt (72)
TE	Mike Barber (86)
	Jimmie Giles (88)
WR	Eddie Foster (89)
QB	Dan Pastorini (7)
RB	Ronnie Coleman (47)
FB	Tim Wilson (45)
	Rob Carpenter (26)
DEFEN	SE
LE	James Young (77)
	Ken Kennard (71)
NIT	Curley Cule (70)

USUAL STARTING LINEUP

NT Curley Culp (78)
RE Elvin Bethea (65)
OLB Ted Washington (59)
ILB Steve Kiner (57)
ILB Gregg Bingham (54)
OLB Robert Brazile (52)

ILB Gregg Bingham (54)

OLB Robert Brazile (52)

LCB Willie Alexander (19)

RCB Zeke Moore (22)

SS Bill Currier (20)

FS Mike Reinfeldt (37)

SPECIALISTS

K Toni Fritsch (16)
P Cliff Parsley (18)

ADDITIONAL PRO BOWL / ALL-PRO KR Billy Johnson (84)

Pro Bowl

All-Pro

GM/Head Coach: Bum Phillips

Asst. Coaches: Ken Shipp (off. coord.), Ed Biles (def. coord.), Andy Bourgeois (off. backs), Joe Bugel (off. line), King Hill (WR), Richie Petitbon (DB), Wade Phillips (DL)

FC EAST	w	- 1	т	Pct
Baltimore	10	4	0	.714
Miami	10	4	0	.714
New England	9	5	0	.643
N.Y. Jets	3	11	0	.214
Buffalo	3	11	0	.214
FC CENTRAL	W	L	Т	Pct
Pittsburgh	9	5	0	.643
Houston	8	6	0	.571
Cincinnati	8	6	0	.571
Cleveland	6	8	0	.429
FC WEST	W	Ĺ	Т	Pct
Denver	12	2	0	.857
* Oakland	11	3	0	.786
San Diego	7	7	0	.500
Seattle	5	9	0	.357
Kansas City	2	12	0	.143
FC FAST	w	- 1	т	Pct
FC EAST Dallas	W 12	L 2	T 0	Pct .857
Dallas	• • •	_	-	
FC EAST Dallas Washington St. Louis	12	2	0	.857
Dallas Washington	12 9	2 5	0	.857 .643
Dallas Washington St. Louis	12 9 7	2 5 7	0 0	.857 .643 .500
Dallas Washington St. Louis Philadelphia	12 9 7 5	2 5 7 9	0 0 0 0	.857 .643 .500 .357
Dallas Washington St. Louis Philadelphia N.Y. Giants FC CENTRAL Minnesota	12 9 7 5	5 7 9	0 0 0 0	.857 .643 .500 .357
Dallas Washington St. Louis Philadelphia N.Y. Giants FC CENTRAL	12 9 7 5 5	5 7 9 L	0 0 0 0 0 T	.857 .643 .500 .357 .357 Pct
Dallas Washington St. Louis Philadelphia N.Y. Giants FC CENTRAL Minnesota * Chicago Detroit	12 9 7 5 W 9 9	5 7 9 L 5	0 0 0 0 0 T	.857 .643 .500 .357 .357 Pct .643
Dallas Washington St. Louis Philadelphia N.Y. Giants FC CENTRAL Minnesota * Chicago Detroit Green Bay	12 9 7 5 W 9 9 6 4	5 7 9 L 5 8 10	0 0 0 0 0 T 0 0	.857 .643 .500 .357 .357 Pct .643 .643 .429
Dallas Washington St. Louis Philadelphia N.Y. Giants FC CENTRAL Minnesota Chicago Detroit Green Bay Tampa Bay	12 9 7 5 W 9 9 6 4	5 7 9 L 5 5 8 10	0 0 0 0 0 T 0 0	.857 .643 .500 .357 .357 Pct .643 .643 .429 .286 .143
Dallas Washington St. Louis Philadelphia N.Y. Giants C CENTRAL Minnesota Chicago Detroit Green Bay Tampa Bay C WEST	12 9 7 5 5 W 9 9 6 4 2 W	-2 5 7 9 L 5 5 8 10 12 L	0 0 0 0 0 0 T 0 0 0	.857 .643 .500 .357 .357 Pct .643 .643 .429 .286 .143 Pct
Dallas Washington St. Louis Philadelphia N.Y. Giants C CENTRAL Minnesota ' Chicago Detroit Green Bay Tampa Bay C WEST Los Angeles	12 9 7 5 5 W 9 9 6 4 2 W	5 7 9 L 5 5 8 10 12 L 4	0 0 0 0 0 T 0 0 0 0	.857 .643 .500 .357 .357 Pct .643 .643 .429 .286 .143 Pct
Dallas Washington St. Louis Philadelphia N.Y. Giants CENTRAL Minnesota Chicago Detroit Green Bay Tampa Bay Tampa Bay Tampa Bay Los Angeles Atlanta	12 9 7 5 5 W 9 9 6 4 2 W 10 7	2 5 7 9 9 L 5 5 8 10 12 L 4 7	0 0 0 0 0 0 T 0 0 0 0 0 0 T	.857 .643 .500 .357 .357 Pct .643 .643 .429 .286 .143 Pct .714
Dallas Washington St. Louis Philadelphia N.Y. Giants FC CENTRAL Minnesota Chicago Detroit Green Bay Tampa Bay FC WEST Los Angeles	12 9 7 5 5 W 9 9 6 4 2 W	5 7 9 L 5 5 8 10 12 L 4	0 0 0 0 0 T 0 0 0 0	.857 .643 .500 .357 .357 Pct .643 .643 .429 .286 .143 Pct

1976 SEASON (5-9 REGULAR SEASON, 0-0 PLAYOFFS) · 4TH PLACE AFC CENTRAL

DATE Con 12	OPPON			SCOI		W/L W	42.2	TT	RECEI				No	Yds	Avg	Lg		TD 7
Sep. 12	TAMPA)-0	W	,	-	Burroug				51 47	932	18.3	69t 40t		7 4
Sep. 19	at Buffa OAKLA			13-	3-3	L	61,3 42,3		B. Johr Colema				40	495 247	10.5 6.2	40t		3
Sep. 26 Oct. 3	at New		anc	31-		W	51,9		Willis	311			32	255	8.0	42		1
Oct. 10	DENVE		ans		7-3	W	47,9		Alston				19	174	9.2	29		1
Oct. 17	at San		0	27-		ï	31,5		Sawve	r			18	208	11.6	53		1
Oct. 24	CINCIN				27	Ĺ	45,4		Harden				7	25	3.6	11		0
Nov. 1	at Baltii			14-		Ĺ	60,0		Thoma				4	15	3.8	14		Ō
Nov. 7	CLEVE	LAN	D	7-	21	L	39,8		Baker				3	32	10.7	14		0
Nov. 14	at Cinc			27-		L	53,2		Dawkin	ıs			3	21	7.0	14		0
Nov. 21	at Pittsl			16-		Ĺ	47,9		Taylor				2	15	7.5	8		Ō
Nov. 28	ATLAN			20-		W	25,8		Stemrio	ck			1	10	10.0	10		0
Dec. 5	at Clev		t	10-	13	L	56,0		Oilers			- 2	227	2429	10.7	69t		17
Dec. 11	PITTSE	BURG	ЭH	0-	21	L	44,7	743	Oppon	ents		1	173	2259	13.1	81t		17
				-	TANC		_	PP	INITED	CEDTI	ONE		No	Vdo	Δνα	La		TD
Total First I	Jowne				199			226	INTER Whittin		UNS		5	Yds 103	Avg 20.6	<u>Lg</u> 50		TD 0
Rushin					71			117	Bingha				2	18	9.0	15		0
Passing					110			90	Moore				1	28	28.0	28		0
Penalty					18			19	Reinfel	dt			1	19	19.0	19		0
	vn: Made	/Att		(55/210		77/2		Brazile				1	8	8.0	8		0
3rd Dov					31.0			5.0	Stemrio				1	Ō	0.0	Ō		0
4th Dov	vn: Made	/Att						2/2	Oilers				11	176	16.0	50		0
4th Dov	vn Pct.						10	0.0	Oppon	ents			19	197	10.4	39		0
Possession	Avg.				25:43		30	:00	٠.									
Total Net Ya					3570			987	PUNTI	NG	No	Yds	Avg	Net	ТВ	In	Lg	В
Avg. Pe	r Game				255.0			4.8	Pastori			2571	36.7	28.3		12	74	0
Total Pl					878			935	Hoopes	s LG	49 1	1849	37.7			8	57	2
Avg. Pe					4.1			4.3	Hoopes	s TM	7	221	31.6	27.9	0	0	38	1
Net Yards F	Rushing				1498		20)72	Butler		11	370	33.6	25.6	0	0	39	0
Avg. Pe	r Game				107.0		14	8.0	Clark		10	335	33.5	27.3	0	0	47	0
Total R					416			540	Sawye	r	1	32	32.0			1	32	0
Net Yards F					2072			915	Oilers			3529	35.3	27.9		13	74	1
Avg. Pe					148.0			6.8	Oppon	ents	96 3	3717	38.7	31.8	8	13	78	1
	/Yards Lo	ost		;	39/357		50/3											
Gross \					2429			259	PUNT				FC	Yds	Avg	Lg		TD
Att./Cor				42	23/227		345/1		B. Johr		38		9	403	10.6	46		0
	tion Pct.				53.7		5	0.1	Colema		7		2	91	13.0	69t		1
	ercepted				19			11	Whittin	gton		3	0	10	3.3	7		0
Punts/Aver					0/35.3		96/3		Moore		(1	0	0.0	0		0
Net Punting					0/27.9		96/3		Oilers		48		12	504	10.5	69t		1
Penalties/Y				,	99/776		107/9		Oppon	ents	60)	13	659	11.0	67		0
Fumbles/Ba					25/14		33	/17	1/101/0									
Touchdown					25			31			TURNS		No	Yds	Avg	Lg		TD
Rushing					6			13	B. Johr	nson			26	579	22.3	53		0
Passing					17			17	Taylor				15	302	20.1	32		0
Returns	5				2			1	A. Johr Harden				8 7	150 171	18.8 24.4	25 40		0
BY PERIOD		1	2	3	4	ОТ	ъ.	TS	Baker				1	15	15.0	15		0
Oilers		22	57	54	89			22	Beirne	I IVI			1	12	12.0	12		0
Opponents		35	79	64	95			73	Oilers					1229	21.2	53		0
Орроненка	•			0-1			_		Oppon	ents				1125	21.2	41		Ö
SCORING		เบ	PA		PAT	FG	S	TP										
Butler	0	0	0	0 2	4/24	16/27	0	72	FIELD	GOAL	S	1	-19 2	20-29	30-39	40-49		50+
Burrough	7	0	7	0			0	42	Butler				1/1	4/4	7/10	3/8		1/4
Coleman	6	2	3	1			0	36	Oilers				1/1	4/4	7/10	3/8		1/4
B. Johnson	4	0	4	0			0	24	Oppon	ents			1/1	7/8	6/9	3/9		1/2
Willis	3	2	1	0			0	18										
Alston	1	0	1	0			0	6			45N, 44							
Dawkins	1	1	0	0			0	6	(31G) (44N, 1	8G, 36N	I) (310	3, 50N	, 36G) (() (44N)	(36N)	(39G	,
Hardeman	1	1	0	0			0	6			2G, 32N							
Sawyer	1	0	1	0			0	6			(39N) (50							٠٠.
Whittington	1	0	0	1	4/0 1	40/07	0	6			9N) (30G							UG)
Oilers	25	6	17		4/24	16/27		222	(50G) (3/G, 3	6N, 35G	, 18G) (47N) (29G,	46G, 4	IN) (39	JIV)	
Opponents	31	13	17	1 2	9/31	18/29	2 2	273	SACKS	8								
RUSHING			No	Yds	Avg	Lg		TD			vailable							
Coleman			171	684	4.0			2			pponer	nts 39	.0					_
Willis			148	542	3.7			2		, -			-					
Hardeman			32	114	3.6			1	TACKL	ES (S	olo-Assi	ists-T	otal)					
Dawkins			31	61	2.0			1			/ailable							_
Pastorini			11	45	4.1			0										
Burrough			3	22	7.3			0										
Hadl			7	11	1.6			0										
Taylor			5	11	2.2			0										
Hoopes LG			2	10	5.0	10		0										
B. Johnson			6	6	1.0			0										
Baker TM			1	2	20			0										
Butler			1	0	0			0										
Oilers Opponents			416 540	1498 2072	3.6 3.8			6 13										
Opponents			J40	2012	3.0	091		13										
PASSING		Att		Стр	Pc	. Va	rds	۷۸۰	s/Att	TD		Int		Lg :	Sk/Yds	D-	iting	
Pastorini		309		167	54.0		ras 795		5.81	10		10			24/234		68.6	
Hadl		309 113		60	53.1		795 634		5.81	70		8		69t	15/123		60.9	
Coleman		1		0	0.0		0		0.00	0		1	,	0	0/0		0.0	
Oilers		423		227	53.7		429		5.74	17		19	-	69t	39/357		65.4	
Opponents		345		173	50.1		259		6.55	17		11		81t	50/344		74.3	
													•					

USUAL STARTING LINEUP OFFENSE Ken Burrough (00) WR Greg Sampson (73) Kevin Hunt (72) LT LG Conway Hayman (70) Carl Mauck (55) RG Ed Fisher (60) RT TE WR Elbert Drungo (75) Mack Alston (82) Billy Johnson (84) Dan Pastorini (7) John Hadl (21) RB Ronnie Coleman (47) Fred Willis (44) **DEFENSE** Tody Smith (85) LE Al Burton (68) Curley Culp (78) Elvin Bethea (65) Ted Washington (59) NT RE OLB Steve Kiner (57) Gregg Bingham (54) Robert Brazile (52) Willie Alexander (19) OLB LCB RCB Zeke Moore (22) SS FS Mike Reinfeldt (37) C.L. Whittington (38) **SPECIALISTS** Skip Butler (2) Dan Pastorini (7)

GM/Head Coach: Bum Phillips Asst. Coaches: King Hill (off. coord./QB), Ed Biles (def. coord.), Andy Bourgeois (off. backs), Ken McCullough (OL), Richie Petitbon (DB), Wade Phillips (LB), Fran Polsfoot (WR), George Rice (DL), Walt Schlinkman (ST)

Pro Bowl

AMERICAN FOO	TBALL C	ONFERE	NCE ST	ANDINGS
AFC EAST	w	L	т	Pct
Baltimore	11	3	0	.786
* New England	11	3	0	.786
Miami	6	8	Ō	.429
N.Y. Jets	3	11	0	.214
Buffalo	2	12	0	.143
AFC CENTRAL	w	L	Ť	Pct
Pittsburgh	10	4	0	.714
Cincinnati	10	4	0	.714
Cleveland	9	5	0	.643
Houston	5	9	0	.357
AFC WEST	W	L	Т	Pct
Oakland	13	1	0	.929
Denver	9	5	0	.643
San Diego	6	8	0	.429
Kansas City	5	9	0	.357
Tampa Bay	0	14	0	.000
NATIONAL FOOT	BALL C	ONFERE	NCE ST	ANDINGS
NATIONAL FOOT	BALL C	<u>ONFERE</u> L	NCE ST	ANDINGS Pct
NFC EAST	w	L	т	Pct
NFC EAST Dallas	W 11	L 3	T 0	Pct .786
NFC EAST Dallas * Washington	W 11 10	L 3 4	T 0 0	Pct .786 .714
NFC EAST Dallas * Washington St. Louis	W 11 10	L 3 4	T 0 0 0	Pct .786 .714 .714
NFC EAST Dallas * Washington St. Louis Philadelphia	W 11 10 10	L 3 4 4	T 0 0 0 0	Pct .786 .714 .714 .286
NFC EAST Dallas * Washington St. Louis Philadelphia N.Y. Giants	W 11 10 10 4 3	L 3 4 4 10	T 0 0 0 0	Pct .786 .714 .714 .286 .214
NFC EAST Dallas * Washington St. Louis Philadelphia N.Y. Giants NFC CENTRAL	W 11 10 10 4 3 W	L 3 4 4 10 11 L	T 0 0 0 0 0 T	Pct .786 .714 .714 .286 .214 Pct
NFC EAST Dallas * Washington St. Louis Philadelphia N.Y. Giants NFC CENTRAL Minnesota	W 11 10 10 4 3 W	L 3 4 4 10 11 L 2	T 0 0 0 0 0 0 T 1	Pct .786 .714 .714 .286 .214 Pct .821
NFC EAST Dallas * Washington St. Louis Philadelphia N.Y. Giants NFC CENTRAL Minnesota Chicago Detroit Green Bay	W 11 10 10 4 3 W 11 7	L 3 4 4 10 11 L 2	T 0 0 0 0 0 T 1 0	Pct .786 .714 .714 .286 .214 Pct .821 .500
NFC EAST Dallas * Washington St. Louis Philadelphia N.Y. Giants NFC CENTRAL Minnesota Chicago Detroit	W 11 10 10 4 3 W 11 7	L 3 4 4 10 11 L 2 7 8 9 L	T 0 0 0 0 T 1 0 0 0 T	Pct .786 .714 .714 .286 .214 Pct .821 .500
NFC EAST Dallas * Washington St. Louis Philadelphia N.Y. Giants NFC CENTRAL Minnesota Chicago Detroit Green Bay NFC WEST Los Angeles	W 11 10 10 4 3 W 11 7 6 5 W	L 3 4 4 10 11 L 2 7 8 9 L 3	T 0 0 0 0 T 1 0 0 T 1	Pct .786 .714 .714 .286 .214 Pct .821 .500 .429 .357 Pct
NFC EAST Dallas * Washington St. Louis Philadelphia N.Y. Giants NFC CENTRAL Minnesota Chicago Detroit Green Bay NFC WEST Los Angeles San Francisco	W 11 10 10 4 3 W 11 7 6 5 W 10 8	L 3 4 4 10 11 L 2 7 8 9 L 3 6	T 0 0 0 0 0 T 1 0 0 T 1 0 0	Pct .786 .714 .714 .286 .214 Pct .821 .500 .429 .357 Pct .750
NFC EAST Dallas * Washington St. Louis Philadelphia N.Y. Giants NFC CENTRAL Minnesota Chicago Detroit Green Bay NFC WEST Los Angeles San Francisco Atlanta	W 11 10 10 4 3 W 11 7 6 5 W 10 8 4	L 3 4 4 10 111 L 2 7 8 9 L 3 6 10	T 0 0 0 0 T 1 0 0 0 T 1 0 0 0	Pct .786 .714 .714 .286 .214 Pct .821 .500 .429 .357 Pct .750 .571
NFC EAST Dallas * Washington St. Louis Philadelphia N.Y. Giants NFC CENTRAL Minnesota Chicago Detroit Green Bay NFC WEST Los Angeles San Francisco Atlanta New Orleans	W 11 10 10 4 3 W 11 7 6 5 W 10 8 4 4	L 3 4 4 10 11 L 2 7 8 9 L 3 6 10 10 10	T 0 0 0 0 T 1 0 0 0 0 0 0 0 0 0 0 0 0 0	Pct .786 .714 .714 .286 .214 Pct .821 .500 .429 .357 Pct .750 .571 .286
NFC EAST Dallas * Washington St. Louis Philadelphia N.Y. Giants NFC CENTRAL Minnesota Chicago Detroit Green Bay NFC WEST Los Angeles San Francisco Atlanta	W 11 10 10 4 3 W 11 7 6 5 W 10 8 4	L 3 4 4 10 111 L 2 7 8 9 L 3 6 10	T 0 0 0 0 T 1 0 0 0 T 1 0 0 0	Pct .786 .714 .714 .286 .214 Pct .821 .500 .429 .357 Pct .750 .571

* Wild Card for Playoffs

History Tennessee Titans 2018 Media Guide

1975 SEASON (10-4 REGULAR SEASON, 0-0 PLAYOFFS) - 3RD PLACE AFC CENTRAL

				11-	75	<u>DE</u>	H)	U	M U	0-4	REGUL
DATE	OPPO	ONENT	г	SC	ORE	W/L	_		ATT	RE	ECEIVING
Sep. 21	at Ne	w Engl	and		7-0	W	/		,934	Bu	ırrough
Sep. 28		DIEGO			3-17	W			3,765		hnson
Oct. 5		INNAT			9-21	L			2,412		illis
Oct. 12		eveland			10-10	W			5,531		ston
Oct. 19		HINGT	ON	1	3-10	W			9,566		oleman
Oct. 26 Nov. 2	DETF		it.	1	24-8 7-13	W			5,904		awyer ardeman
Nov. 2 Nov. 9		nsas C tsburgh			7-13	L			2,989 9,460		dwards
Nov. 16	MIAN				20-19	W			3,892		awkins
Nov. 24		" SBURC	3H		9-32	Ľ			9,947		eirne
Nov. 30		cinnat		1	9-23	i			5,128		azier
Dec. 7		n Fran			7-13	W			1,015		arks
Dec. 14		kland	0.000		7-26	W			,719		olmes
Dec. 21		/ELAN	D		21-10	W			3,770		lers
											ponents
Total First D					TITAN 23				<u>OPP</u> 264	l INT	TEDEEDTI
Rushing					12				104		TERCEPTION DORCE
Passing						0			137		kins
Penalty						3			23		ngham
3rd Dow	n. Ma	de/Att			72/20			78	3/205		exander
3rd Dow		30// 111			35.			, (38.0		ashington
4th Dow		de/Att									ermany
4th Dow											ner
Possession					34:1	7		2	1:26		ittington
Total Net Ya					393				4137		lers
Avg. Pe		е			281.				295.5		ponents
Total Pla					90				952	"	
Avg. Pe					4.				4.3	PU	JNTING
Net Yards R		g			206				1680	_	astorini
Avg. Pe	r Gam	e			147.	7		1	20.0	Be	everly TM
Total Ru					52	6			498	Oi	lers
Net Yards P	assing	3			186	9			2457	Op	oponents
Avg. Pe					133.	5		1	75.5		
Sacked/		Lost			27/23	0		45	5/343	PL	JNT RETUR
Gross Y					209				2800		hnson
Att./Con					347/16			409	9/235		otney
Comple					47.				57.5		oleman
Had Inte		ed				7			24		lers
Punts/Avera Net Punting					74/39. 74/32.				/41.0 /30.5	Op	oponents
Penalties/Ya					100/84				/30.3)/871	KI	CKOFF RE
Fumbles/Ba		ŀ			28/1				88/19		hnson
Touchdown		•				4		•	27		otney
Rushino						4			13		oleman
Passing						4			14		odgers
Returns						6			0		nompson
											hittington
BY PERIOD	S	1	2		3	4	ОТ		PTS	Oi	lers
Oilers Opponents		49 37	84 100	8 2		79 64	0		293 226	Op	oponents
Opponenta		31	100	_		J-T	·		220	FII	ELD GOALS
SCORING	TD	RU	PA	RT	PAT	F		S	TP		ıtler
Butler	0	0	0	0	31/34	18/	30	0	85		lers
Burrough	8	0	8	0				0	48	Op	oponents
Coleman	5	5	0	0				0	30	1_	
Hardeman	5	5	0	0				0	30		utler: (36N)
Johnson	5	0	1	4				0	30		G, 21G, 50l
Alston	4	0	4	0				0	24		3G, 25G) (4
Willis	2	2	0	0				0	12	Op	oponents: (
Rodgers	1	1	0	0				1	8		G, 36B) (37
Culp	1 1	0	0	1 1				0	6 6	41	G, 50N) (27
Germany	1	1	0	0				0	6	0.1	ACKS
Pastorini Sawyer	1	0	1	0				0	6		
Sawyer Bethea	0	0	0	0				1	2		cords not av
Oilers	34	14	14	6	31/34	18/	30	2	293	01	4J.U, U
Opponents	27	13	14	0	21/27	13/		2	226	TA	CKLES (So
											cords not av
RUSHING Coleman			No 175	79		/g .5	Lg 46t		TD 5		
Hardeman			166	64		.9	39		5		
Willis			118	42		.6	23		2		
Pastorini			23	9		.2	19		1		
Rodgers			18	5		.1	8		1		
Holmes			19	4		.2	11		0		
Johnson			5	1		.4	19		0		
Dickey			1			.0	3		0		
Edwards			1			.0	-4		0		
Oilers			526	206		.9	46t		14		
Opponents			498	168		.4	36		13		
										1	
DV66ING		A 44		Cmr)ct	V-	- ام	Val	6/A44	TD
PASSING Pastorini		342		Cmp 163		oct 7.7	Ya	7 as 053		6.00	14
i astoriii		U+2		100	41	. /	20	///		J.UU	14

	JEHO	un,	ַ ט-ט	PLAYL	JFFS) •	3KU
RECEIVING		No	Yds	Avg	Lg	TD
Burrough		53	1063	20.1	77t	8
Johnson		37	393	10.6	30	1
Willis		20	104	5.2	20	0
Alston		18	165	9.2	26	4
Coleman		18	129	7.2	24	0
Sawyer		7	144	20.6	51	1
Hardeman		5	10	2.0	9	0
Edwards		2	22	11.0	18	0
Hawkins		1	32	32.0	32	Ö
Beirne		1	15	15.0	15	0
Frazier		1	9	9.0	9	0
Parks		1	8	8.0	8	0
Holmes		1	5	5.0	5	0
Oilers		165	2099	12.7	77t	14
		235	2800	11.9	64	14
Opponents	•	233	2000	11.9	64	14
INTERCEPTIONS	•	No	Yds	Avg	Lg	TD
Moore		5	137	27.4	74	0
Atkins		4	133	33.3	70	0
Bingham		4	57	14.3	26	0
Alexander		3	41	13.7	32	0
Washington		3	30	10.0	23	0
Germany		2	15	7.5	15	0
Kiner		2	7	3.5	7	0
Wittington		1	5	5.0	5	0_
Oilers		24	425	17.7	74	0
Opponents		17	186	10.9	47	0
PUNTING No	Yds	Avg	Ne	t TB	In Lg	В
Pastorini 62	2447	39.5	33.	2 7	0 68	0
Beverly TM 12	459	38.3	27.	7 1	0 45	0
Oilers 74	2906	39.3	32.	3 8	0 68	0
Opponents 73	2990	41.0	30.	5 7	0 62	1
PUNT RETURNS	No	FC	Yds	Avg	Lg	TD
PUNT RETURNS Johnson	No 40	FC	Yds 612	Avg 15.3	Lg 83t	<u>TD</u>
Johnson Cotney	40	1	612	15.3 4.0	83t	3
Johnson Cotney Coleman	40 2 1	1 1 0	612 8 0	15.3 4.0 0.0	83t 5 0	3 0 0
Johnson Cotney	40 2	1 1	612 8	15.3 4.0	83t 5	3
Johnson Cotney Coleman Oilers Opponents	40 2 1 43 47	1 1 0 2 6	612 8 0 620 356	15.3 4.0 0.0 14.4 7.6	83t 5 0 83t 52	3 0 0 3 0
Johnson Cotney Coleman Oilers Opponents KICKOFF RETUR	40 2 1 43 47	1 1 0 2 6	612 8 0 620 356 Yds	15.3 4.0 0.0 14.4 7.6	83t 5 0 83t 52 Lg	3 0 0 3 0
Johnson Cotney Coleman Oilers Opponents KICKOFF RETUR Johnson	40 2 1 43 47	1 0 2 6 No 33	612 8 0 620 356 Yds 798	15.3 4.0 0.0 14.4 7.6 Avg 24.2	83t 5 0 83t 52 Lg 81t	3 0 0 3 0
Johnson Cotney Coleman Oilers Opponents KICKOFF RETUR Johnson Cotney	40 2 1 43 47	1 1 0 2 6 No 33 10	612 8 0 620 356 Yds 798 189	15.3 4.0 0.0 14.4 7.6 Avg 24.2 18.9	83t 5 0 83t 52 Lg 81t 28	3 0 0 3 0 TD
Johnson Cotney Coleman Oilers Opponents KICKOFF RETUR Johnson Cotney Coleman	40 2 1 43 47	1 1 0 2 6 No 33 10 8	612 8 0 620 356 Yds 798 189 149	15.3 4.0 0.0 14.4 7.6 Avg 24.2 18.9 18.6	83t 5 0 83t 52 Lg 81t 28 27	3 0 0 3 0 TD 1 0
Johnson Cotney Coleman Oilers Opponents KICKOFF RETUR Johnson Cotney Coleman Rodgers	40 2 1 43 47	1 1 0 2 6 No 33 10 8 1	612 8 0 620 356 Yds 798 189 149 13	15.3 4.0 0.0 14.4 7.6 Avg 24.2 18.9 18.6 13.0	83t 5 0 83t 52 Lg 81t 28 27 13	3 0 0 3 0 TD 1 0 0
Johnson Cotney Coleman Oilers Opponents KICKOFF RETUR Johnson Cotney Coleman Rodgers Thompson	40 2 1 43 47	1 1 0 2 6 No 33 10 8 1	612 8 0 620 356 Yds 798 189 149 13 -5	15.3 4.0 0.0 14.4 7.6 Avg 24.2 18.9 18.6 13.0 -5.0	83t 5 0 83t 52 Lg 81t 28 27 13 -5	3 0 0 3 0 TD 1 0 0
Johnson Cotney Coleman Oilers Opponents KICKOFF RETUR Johnson Cotney Coleman Rodgers Thompson Whittington	40 2 1 43 47	1 1 0 2 6 No 33 10 8 1 1	612 8 0 620 356 Yds 798 189 149 13 -5 0	15.3 4.0 0.0 14.4 7.6 Avg 24.2 18.9 18.6 13.0 -5.0 0.0	83t 5 0 83t 52 Lg 81t 28 27 13 -5 0	3 0 0 3 0 TD 1 0 0 0
Johnson Cotney Coleman Oilers Opponents KICKOFF RETUR Johnson Cotney Coleman Rodgers Thompson	40 2 1 43 47	1 1 0 2 6 No 33 10 8 1	612 8 0 620 356 Yds 798 189 149 13 -5	15.3 4.0 0.0 14.4 7.6 Avg 24.2 18.9 18.6 13.0 -5.0	83t 5 0 83t 52 Lg 81t 28 27 13 -5	3 0 0 3 0 TD 1 0 0
Johnson Cotney Coleman Oilers Opponents KICKOFF RETUR Johnson Cotney Coleman Rodgers Thompson Whittington Oilers Opponents	40 2 1 43 47	1 1 0 2 6 No 33 10 8 1 1 1 54 61	612 8 0 620 356 Yds 798 189 149 13 -5 0 1144 1355	15.3 4.0 0.0 14.4 7.6 Avg 24.2 18.9 18.6 13.0 -5.0 0.0 21.2 22.2	83t 5 0 83t 52 Lg 81t 28 27 13 -5 0 81t 52	3 0 0 3 0 TD 1 0 0 0 0 0
Johnson Cotney Coleman Oilers Opponents KICKOFF RETUR Johnson Cotney Coleman Rodgers Thompson Whittington Oilers Opponents FIELD GOALS	40 2 1 43 47	1 1 0 2 6 8 10 8 1 1 54 61	612 8 0 620 356 798 189 149 13 -5 0 1144 1355	15.3 4.0 0.0 14.4 7.6 24.2 18.9 18.6 13.0 -5.0 0.0 21.2 22.2	83t 5 0 83t 52 Lg 81t 28 27 13 -5 0 81t 52 40-49	3 0 0 3 0 TD 1 0 0 0 0 0 1 0
Johnson Cotney Coleman Oilers Opponents KICKOFF RETUR Johnson Cotney Coleman Rodgers Thompson Whittington Oilers Opponents FIELD GOALS Butler	40 2 1 43 47	1 1 0 2 6 33 10 8 1 1 1 54 61	612 8 0 620 356 Yds 798 189 149 13 -5 0 1144 1355 20-29 8/9	15.3 4.0 0.0 14.4 7.6 Avg 24.2 18.9 18.6 13.0 -5.0 0.0 21.2 22.2 30-39 4/8	83t 5 0 0 83t 52 Lg 81t 28 27 13 -5 0 0 81t 52 40-49 6/12	3 0 0 3 0 TD 1 0 0 0 0 0 0 0 0
Johnson Cotney Coleman Oilers Opponents KICKOFF RETUR Johnson Cotney Coleman Rodgers Thompson Whittington Oilers Opponents FIELD GOALS	40 2 1 43 47	1 1 0 2 6 8 10 8 1 1 54 61	612 8 0 620 356 798 189 149 13 -5 0 1144 1355	15.3 4.0 0.0 14.4 7.6 24.2 18.9 18.6 13.0 -5.0 0.0 21.2 22.2	83t 5 0 83t 52 Lg 81t 28 27 13 -5 0 81t 52 40-49	3 0 0 3 0 TD 1 0 0 0 0 0 1 0
Johnson Cotney Coleman Oilers Opponents KICKOFF RETUR Johnson Cotney Coleman Rodgers Thompson Whitington Oilers Opponents FIELD GOALS Butler Oilers	40 2 1 43 47 2NS	1 1 0 2 6 6 No 33 10 8 1 1 1 54 61 -19 000 000 000 000 000 000 000 000 000 0	612 8 0 620 356 798 189 149 13 5- 0 1144 1355 8/9 2/3 6) (37/() (43N, 0) (43N, 0) () (3, 30B G) () () (6	15.3 4.0 0.0 14.4 7.6 24.2 18.9 18.6 13.0 -5.0 0.0 21.2 22.2 30-39 4/8 8/10 G) (43N, 44G, 46f, 46f, 30G) (22(2)(3)(3)(3)(3)(3)(3)(3)(3)(3)(3)(3)(3)(3)	83t 5 0 83t 52 Lg 81t 28 81t 28 27 13 -5 0 81t 52 40-49 6/12 3/6 46G, 33G, 47G) 3G, 47N) (3B, 47N) (3, 47N) (4,	3 0 0 3 0 1 1 0 0 0 0 0 0 0 0 0 0 0 0 0

vailable

Opponents 27.0

Solo-Assists-Total)

vailable

PASSING	Att	Cmp	Pct	Yards	Yds/Att	TD	Int	Lg	Sk/Yds	Rating
Pastorini	342	163	47.7	2053	6.00	14	16	77t	24/210	61.0
Dickey	4	2	50.0	46	11.50	0	1	28	3/20	52.1
Coleman	1	0	0.0	0	0.00	0	0	0	0/0	39.6
Oilers	347	165	47.6	2099	6.05	14	17	77t	27/230	59.9
Opponents	409	235	57.5	2800	6.85	14	24	64	45/343	65.4

USUAL STARTING LINEUP

OFFENSE

Ken Burrough (00) WR Greg Sampson (73) Ron Saul (64) LT C RG Carl Mauck (55) Ed Fisher (60) RT Elbert Drungo (75) ΤE Mack Alston (82) WR QB Billy Johnson (84) Dan Pastorini (7) Ronnie Coleman (47)

Don Hardeman (30)

DEFENSE

FΒ

Tody Smith (85) Curley Culp (78) Elvin Bethea (65) Ted Washington (59) NT RE OLB ILB Steve Kiner (57) Gregg Bingham (54) Robert Brazile (52) ILB OLB LCB Willie Alexander (19) RCB Zeke Moore (22) Willie Germany (29) Bob Atkins (48) SS FS C.L.Whittington (38)

SPECIALISTS

Skip Butler (2) Dan Pastorini (7)

Pro Bowl All-Pro

GM/Head Coach: Bum Phillips **Asst. Coaches:** King Hill (off. coord./QB), Ed Biles (def. coord.), Sam Boghosian (OL), Andy Bourgeois (off. backs), Larry Peccatiello (LB), Richie Petitbon (DB), Fran Polsfoot (WR), George Rice (DL), Joe Woolley (ST)

AMERICAN FOOTBALL CONFERENCE STANDINGS AFC EAST

AFC EAST	w	L	Т	Pct
Baltimore	10	4	0	.714
Miami	10	4	0	.714
Buffalo	8	6	0	.571
New England	3	11	0	.214
N.Y. Jets	3	11	0	.214
AFC CENTRAL	W	L	Т	Pct
Pittsburgh	12	2	0	.857
* Cincinnati	11	3	0	.786
Houston	10	4	0	.714
Cleveland	3	11	0	.214
AFC WEST	W	L	Т	Pct
Oakland	11	3	0	.786
Denver	6	8	0	.429
Kansas City	5	9	0	.357
San Diego	2	12	0	.143

NATIONAL FOOTBALL CONFERENCE STANDINGS

NFC EAST	W	L	Т	Pct
St. Louis	11	3	0	.786
* Dallas	10	4	0	.714
Washington	8	6	0	.571
N.Y. Giants	5	9	0	.357
Philadelphia	4	10	0	.286
NFC CENTRAL	W	L	Т	Pct
Minnesota	12	2	0	.857
Detroit	7	7	0	.500
Chicago	4	10	0	.286
Green Bay	4	10	0	.286
NFC WEST	W	L	Т	Pct
Los Angeles	12	2	0	.857
San Francisco	5	9	0	.357
Atlanta	4	10	0	.286
New Orleans	2	12	0	.143

* Wild Card for Playoffs

1974 SEASON (7-7 REGULAR SEASON, 0-0 PLAYOFFS) · 2ND PLACE AFC CENTRAL (TIED)

						EAS		(7-7
DATE	OPP	ONEN	т	sc	ORE	W/L		ATT
Sep. 15		DIEG			21-14	W	2	25,317
Sep. 22	at Cle	evelan	d		7-20	L	5	55,242
Sep. 29		SAS C			7-17	L		28,538
Oct. 6		SBUR			7-13	L		30,049
Oct. 13	at Mii ST. L	nnesot	a		0-51	L		18,006
Oct. 20 Oct. 27		oois icinna	fi		27-31 34-21	L W		26,371 55,434
Nov. 3	at NY		u		27-22	W		17,218
Nov. 10	at Bu				21-9	W		79,144
Nov. 17	CINC	INNAT	П		20-3	W		14,054
Nov. 24	DALL	.AS			0-10	L		19,775
Dec. 1		tsburg	h		3-10	W		11,195
Dec. 8	at De				4-37	L		16,942
Dec. 15	CLE	/ELAN	ID	2	28-24	W	3	33,299
					TITAN			OPP
Total First D					20			268
Rushing						76)3		124
Passing Penalty						21		129 15
3rd Dow	ın: Ma	dα/Δ#			44/14		-	52/151
3rd Dow		ue/All			29			34.4
4th Dow		de/Att				/1		1/2
4th Dow					100	.0		50.0
Possession					36:2	26		23:34
Total Net Ya					333			4425
Avg. Pe		е			238			316.1
Total Pla					81			919
Avg. Pe	,	~				.1		4.8
Net Yards R Avg. Pe					136 97			2050 146.4
Total Ru					42			474
Net Yards P		a			197			2375
Avg. Pe					141			169.6
Sacked/	Yards	Lost			33/29	98	4	10/349
Gross Y	ards				227	75		2724
Att./Con					363/20		40)5/231
Complet					55			57.0
Had Inte		ed				19	_	21
Punts/Avera					79/39			0/39.1
Net Punting Penalties/Ya					79/32 90/74			0/30.0 94/872
Fumbles/Ba					26/1		3	26/15
i unibies/Da	III LUS							
Touchdown	s					30		
Touchdown Rushing						3 0 16		34 15
	ı				1			34
Rushing	ı				1	16		34 15
Rushing Passing Returns	l	1	2		1	16 12 2	от	34 15 19 0
Rushing Passing	l	1 72	2 37	6	3	16 12	<u>от</u> 0	34 15 19
Rushing Passing Returns	l				3	16 12 2		34 15 19 0
Rushing Passing Returns BY PERIOD Oilers	l	72	37	6	3	16 12 2 4	0	34 15 19 0 PTS 236 282
Rushing Passing Returns BY PERIOD Oilers Opponents	S	72 66	37 81	6 5	3 2 5	16 12 2 4 65 80	0 0 i S	34 15 19 0 PTS 236 282
Rushing Passing Returns BY PERIOD Oilers Opponents SCORING	S TD 0 5	72 66 RU	37 81 PA	6 5 RT	3 2 5	16 12 2 4 65 80	0 0 i S	34 15 19 0 PTS 236 282 TP
Rushing Passing Returns BY PERIOD Oilers Opponents SCORING Butler Amudson Rodgers	TD 0 5 5	72 66 RU 0 4 5	37 81 PA 0 1 0	6 5 RT 0 0 0	3 2 5	16 12 2 4 65 80	0 0 5 S 9 O 0	34 15 19 0 PTS 236 282 TP 56 30 30
Rushing Passing Returns BY PERIOD Oilers Opponents SCORING Butler Amudson Rodgers Willis	TD 0 5 5 4	72 66 RU 0 4 5 3	37 81 PA 0 1 0	6 5 RT 0 0 0	3 2 5	16 12 2 4 65 80	0 0 8 9 0 0 0	34 15 19 0 PTS 236 282 TP 56 30 30 24
Rushing Passing Returns BY PERIOD Oilers Opponents SCORING Butler Amudson Rodgers Willis Alston	TD 0 5 5 4 3	72 66 RU 0 4 5 3 0	37 81 PA 0 1 0 1 3	6 5 RT 0 0 0 0	3 2 5	16 12 2 4 65 80	0 0 8 9 0 0 0	34 15 19 0 PTS 236 282 TP 56 30 30 24 18
Rushing Passing Returns BY PERIOD Oilers Opponents SCORING Butler Amudson Rodgers Willis Alston B. Johnson	TD 0 5 5 4 3 3 3	72 66 RU 0 4 5 3 0	37 81 PA 0 1 0 1 3 2	6 5 RT 0 0 0 0	3 2 5	16 12 2 4 65 80	0 0 8 9 0 0 0 0	34 15 19 0 PTS 236 282 TP 56 30 30 24 18 18
Rushing Passing Returns BY PERIOD Oilers Opponents SCORING Butler Amudson Rodgers Willis Alston B. Johnson Burrough	TD 0 5 5 4 3 3 2	72 66 RU 0 4 5 3 0 1	37 81 PA 0 1 0 1 3 2 2	6 5 RT 0 0 0 0 0 0	3 2 5	16 12 2 4 65 80	0 0 8 9 0 0 0 0 0 0	34 15 19 0 PTS 236 282 TP 56 30 30 24 18 18
Rushing Passing Returns BY PERIOD Oilers Opponents SCORING Butler Amudson Rodgers Willis Alston B. Johnson Burrough V. Washingto V. Washingto	TD 0 5 5 4 3 3 2 20n 2	72 66 RU 0 4 5 3 0 1 0 2	37 81 PA 0 1 0 1 3 2 2 0	6 5 RT 0 0 0 0 0 0 0	3 2 5	16 12 2 4 65 80	0 0 8 9 0 0 0 0 0 0	34 15 19 0 PTS 236 282 TP 56 30 30 24 18 18 12
Rushing Passing Returns BY PERIOD Oilers Opponents SCORING Butler Amudson Rodgers Willis Alston B. Johnson Burrough V. Washingto Bethea	TD 0 5 5 4 3 3 2	72 66 RU 0 4 5 3 0 1	37 81 PA 0 1 0 1 3 2 2	6 5 RT 0 0 0 0 0 0	3 2 5	16 12 2 4 65 80	0 0 8 9 0 0 0 0 0 0	34 15 19 0 PTS 236 282 TP 56 30 30 24 18 18 12 12 6
Rushing Passing Returns BY PERIOD Oilers Opponents SCORING Butler Amudson Rodgers Willis Alston B. Johnson Burrough V. Washingto V. Washingto	TD 0 5 5 4 3 3 2 2 2 1 1 1	72 66 RU 0 4 5 3 0 1 0 2	37 81 PA 0 1 0 1 3 2 2 0 0	65 RT 0 0 0 0 0 0 0 0 0 0 0 1	3 2 5	16 12 2 4 65 80	0 0 8 9 0 0 0 0 0 0 0	34 15 19 0 PTS 236 282 TP 56 30 30 24 18 18 12 12 6 6
Rushing Passing Returns BY PERIOD Oilers Opponents SCORING Butler Amudson Rodgers Willis Alston B. Johnson Burrough V. Washingto Bethea Coleman	TD 0 5 5 4 3 3 2 2 1 1 1 1 1 1 1	72 66 RU 0 4 5 3 0 1 0 2 0	37 81 0 1 0 1 3 2 2 0 0 0 1 0	65 RT 0 0 0 0 0 0 0 0 0 0 0 1 0 0 0 0 0 0 0	3 2 5	16 12 2 4 65 80	0 0 8 S 9 0 0 0 0 0 0 0	34 15 19 0 PTS 236 282 TP 56 30 30 24 18 12 12 6 6
Rushing Passing Returns BY PERIOD Oilers Opponents SCORING Butler Amudson Rodgers Willis Alston B. Johnson Burrough V. Washingto Bethea Coleman Montgomery	TD 0 5 5 4 3 3 2 2 1 1 1 1 1 1 1 1	72 66 RU 0 4 5 3 0 1 0 2 0 1 0 0 0	37 81 0 1 0 1 3 2 2 0 0 0 1 0	65 RT 0 0 0 0 0 0 0 0 0 0 0 0 0 0 0 0 0 0 0	3 2 5	16 12 2 4 65 80	0 0 0 9 0 0 0 0 0 0 0 0 0 0 0 0 0 0 0 0	34 15 19 0 PTS 236 282 TP 56 30 30 30 4 4 18 18 12 6 6 6 6 6
Rushing Passing Returns BY PERIOD Oilers Opponents SCORING Butler Amudson Rodgers Willis Alston B. Johnson Burrough V. Washingto Bethea Coleman Montgomery Moore Parks Queen	TD 0 5 5 4 4 3 3 2 2 1 1 1 1 1 1 1 1 1 1 1 1	72 66 RU 0 4 5 3 0 1 0 2 0 1 0 0 0 0	37 81 0 1 0 1 3 2 2 0 0 0 1 0 1 1 3 1	65 RT 0 0 0 0 0 0 0 0 0 0 0 1 0 0 0 1 0	3 2 5 5 PAT 29/29	66 22 4 65 80 FG 9/19	0 0 9 0 0 0 0 0 0 0 0 0 0 0 0 0 0 0 0 0	34 15 19 0 PTS 236 282 TP 56 30 30 24 18 18 12 12 6 6 6 6
Rushing Passing Returns BY PERIOD Oilers Opponents SCORING Butler Amudson Rodgers Willis Alston B. Johnson Burrough V. Washingte Bethea Coleman Montgomery Moore Parks Queen Oilers	TD 0 5 5 4 3 3 3 2 2 1 1 1 1 1 1 1 3 3 3 3 3 3 3 3	72 66 RU 0 4 5 3 0 1 0 2 0 1 0 0 0 0 0 1	37 81 0 1 0 1 3 2 2 0 0 0 1 1 1 1 1 1 1 1 1 1 1 1 1 1 1	65 RT 0 0 0 0 0 0 0 0 0 0 0 0 0 0 0 0 0 0 0	29/29 29/29	66 2 2 4 4 65 880 FG 9/1!	0 0 0 9 0 0 0 0 0 0 0 0 0 0 0 0 0 0 0 0	34 15 19 0 PTS 236 282 TP 56 30 30 30 24 18 18 12 12 6 6 6 6 6 6 6
Rushing Passing Returns BY PERIOD Oilers Opponents SCORING Butler Amudson Rodgers Willis Alston B. Johnson Burrough V. Washingto Bethea Coleman Montgomery Moore Parks Queen Oilers Opponents	TD 0 5 5 4 4 3 3 2 2 1 1 1 1 1 1 1 1 1 1 1 1	72 66 RU 0 4 5 3 0 1 0 2 0 1 0 0 0 0	37 81 0 1 0 1 3 2 2 0 0 0 1 0 1 1 1 1 1 1 1 1 1 1 1 1 1	655 RTT 0 0 0 0 0 0 0 1 0 0 1 0 0 2 0	29/29 29/29 30/34	65 80 FG 9/11 16/2	0 0 0 8 8 9 9 0 0 0 0 0 0 0 0 0 0 0 0 0	34 15 19 0 PTS 236 282 TP 56 30 24 18 12 12 6 6 6 6 6 6
Rushing Passing Returns BY PERIOD Oilers Opponents SCORING Butler Amudson Rodgers Willis Alston B. Johnson Burrough V. Washingte Bethea Coleman Montgomery Moore Parks Queen Oilers Opponents RUSHING	TD 0 5 5 4 3 3 3 2 2 1 1 1 1 1 1 1 3 3 3 3 3 3 3 3	72 66 RU 0 4 5 3 0 1 0 2 0 1 0 0 0 0 0 1	37 81 PA 0 1 0 1 3 2 2 0 0 0 1 1 0 1 1 1 2 2 1 1 1 1 1 1 1	65 RT 0 0 0 0 0 0 0 0 0 0 1 1 0 0 0 1 1 0	3 2 5 5 PAT 29/29 29/29 30/34	66 12 2 4 4 65 80 9/11 9/11 16/2	0 0 0 S S S S 9 0 0 0 0 0 0 0 0 0 0 0 0	34 15 19 0 PTS 236 282 TP 56 30 24 18 18 12 12 6 6 6 6 6 6 6 6 6 6 236 236 24 12 12 12 12 12 12 14 15 16 16 16 16 16 16 16 16 16 16 16 16 16
Rushing Passing Returns BY PERIOD Oilers Opponents SCORING Butler Amudson Rodgers Willis Alston B. Johnson Burrough V. Washingto Bethea Coleman Montgomery Moore Parks Queen Oilers Opponents RUSHING Rodgers	TD 0 5 5 4 4 3 3 2 2 1 1 1 1 1 1 1 3 3 3 3 4	72 66 RU 0 4 5 3 0 1 0 2 0 1 0 0 0 0 0 1	37 81 0 1 0 1 3 2 2 0 0 0 0 1 1 1 1 1 1 1 1 1 1 1 1 1 1	655 RT 0 0 0 0 0 0 0 1 0 0 1 0 0 2 0 Ydd 41	29/29 29/29 29/39 30/34	665 665 80 FG 9/11 16/2	0 0 0 9 9 0 0 0 0 0 0 0 0 0 0 0 0 0 0 0	34 15 19 0 PTS 236 282 TP 56 30 30 30 4 18 18 12 6 6 6 6 6 6 6 6 6 6 282
Rushing Passing Returns BY PERIOD Oilers Opponents SCORING Butler Amudson Rodgers Willis Alston B. Johnson Burrough V. Washingto Bethea Coleman Montgomery Moore Parks Queen Oilers Opponents RUSHING Rodgers V. Washingto	TD 0 5 5 4 4 3 3 2 2 1 1 1 1 1 1 1 3 3 3 3 4	72 66 RU 0 4 5 3 0 1 0 2 0 1 0 0 0 0 0 1	37 81 PA 0 1 0 1 3 2 2 0 0 0 0 1 1 0 1 1 0 0 1 1 0 0 0 1 1 0 0 0 1	655 RT 0000000000000000000000000000000000	29/29 29/29 30/34 \$ A 3 3 1	66 2 2 4 4 65 80 FG 9/1! 16/2	0 0 0 3 3 9 0 0 0 0 0 0 0 0 0 0 0 0 0 0	34 15 19 0 PTS 236 282 TP 56 30 24 18 12 12 6 6 6 6 6 6 6 6 236 282
Rushing Passing Returns BY PERIOD Oilers Opponents SCORING Butler Amudson Rodgers Willis Alston B. Johnson Burrough V. Washingto Bethea Coleman Montgomery Moore Parks Queen Oilers Opponents RUSHING Rodgers V. Washingto Willis Willis	TD 0 5 5 4 4 3 3 2 2 1 1 1 1 1 1 1 3 3 3 3 4	72 66 RU 0 4 5 3 0 1 0 2 0 1 0 0 0 0 0 1	37 81 PA 0 1 0 1 3 2 2 2 0 0 0 1 1 1 1 1 1 1 1 1 1 1 1 1 1	655 RT 0000000000000000000000000000000000	29/29 29/29 29/39 30/34 3 3 3 3 3 3 3 3 3 3 3 3 3 3 3 3 3 3 3	66 2 2 4 4 65 880 FG 9/1! 16/2 Vg 3.4 3.8 3.2	0 0 0 0 0 0 0 0 0 0 0 0 0 0 0 0 0 0 0	34 15 19 0 PTS 236 282 TP 56 30 24 18 12 12 6 6 6 6 6 6 6 236 282
Rushing Passing Returns BY PERIOD Oilers Opponents SCORING Butler Amudson Rodgers Willis Alston B. Johnson Burrough V. Washingto Bethea Coleman Montgomery Moore Parks Queen Oilers Opponents RUSHING Rodgers V. Washingto Rodgers V. Washingto Rodgers V. Washingto Willis Coleman	TD 0 5 5 4 4 3 3 2 2 1 1 1 1 1 1 1 3 3 3 3 4	72 66 RU 0 4 5 3 0 1 0 2 0 1 0 0 0 0 0 1	37 81 PA 0 1 0 1 3 2 2 2 0 0 0 0 1 1 1 1 1 1 1 1 1 1 1 1 1	655 RT 0000000000000000000000000000000000	29/29 29/29 30/34 \$ A	66 2 2 4 4 665 880 FG 9/11 16/2 16/2 3.4 8.8 8.3 3.2 3.7	0 0 0 0 9 0 0 0 0 0 0 0 0 0 0 0 0 0 0 0	34 15 19 0 PTS 236 282 TP 56 30 30 30 24 18 18 12 12 6 6 6 6 6 6 6 6 6 282 TD 5 236 24 12 12 12 12 12 12 12 13 14 14 15 15 16 16 16 16 16 17 16 17 16 17 16 17 16 17 16 17 16 17 16 17 16 17 17 17 17 17 17 17 17 17 17 17 17 17
Rushing Passing Returns BY PERIOD Oilers Opponents SCORING Butler Amudson Rodgers Willis Alston B. Johnson Burrough V. Washingto Bethea Coleman Montgomery Moore Parks Queen Oilers Opponents RUSHING Rodgers V. Washingto Willis Coleman Amudson	TD 0 5 5 4 4 3 3 2 2 1 1 1 1 1 1 1 3 3 3 3 4	72 66 RU 0 4 5 3 0 1 0 2 0 1 0 0 0 0 0 1	37 81 PA 0 1 0 1 3 2 2 0 0 0 1 1 1 1 1 1 1 1 1 1 1 1 1 1 1	655 RT 0000000000000000000000000000000000	29/29 29/29 29/29 30/34 3 3 3 1 1 5 9 5 3 8 8 2 2	66 2 2 4 4 65 880 FG 9/1! 16/2 Vg 3.4 3.8 3.2	0 0 0 0 0 0 0 0 0 0 0 0 0 0 0 0 0 0 0	34 15 19 0 PTS 236 282 TP 56 30 24 18 12 12 6 6 6 6 6 6 6 236 282
Rushing Passing Returns BY PERIOD Oilers Opponents SCORING Butler Amudson Rodgers Willis Alston B. Johnson Burrough V. Washingto Bethea Coleman Montgomery Moore Parks Queen Oilers Opponents RUSHING Rodgers V. Washingto Rodgers V. Washingto Rodgers V. Washingto Willis Coleman	TD 0 5 5 4 4 3 3 2 2 1 1 1 1 1 1 1 3 3 3 3 4	72 66 RU 0 4 5 3 0 1 0 2 0 1 0 0 0 0 0 1	37 81 PA 0 1 0 1 3 2 2 2 0 0 0 0 1 1 1 1 1 1 1 1 1 1 1 1 1	655 RT 0000000000000000000000000000000000	29/29 29/29 30/34 \$ A 3 3 3 3 3 3 3 3 3 3 3 3 3 3 3 3 3 3 3	66 65 80 FG 9/1! 16/2 vg 3.4 8.8 8.3 2.2	0 0 0 0 0 0 0 0 0 0 0 0 0 0 0 0 0 0 0	34 15 19 0 PTS 236 282 TP 56 30 24 18 12 12 6 6 6 6 6 6 6 6 282 TD 5 5 2 3 1 4
Rushing Passing Returns BY PERIOD Oilers Opponents SCORING Butler Amudson Rodgers Willis Alston B. Johnson Burrough V. Washingto Bethea Coleman Montgomery Moore Parks Queen Oilers Opponents RUSHING Rodgers V. Washingto Bethea Coleman Amudson B. Johnson B. Johnson B. Johnson B. Johnson B. Johnson	TD 0 5 5 4 4 3 3 2 2 1 1 1 1 1 1 1 3 3 3 3 4	72 66 RU 0 4 5 3 0 1 0 2 0 1 0 0 0 0 0 1	37 81 PA 0 1 1 0 0 1 1 3 2 2 0 0 0 0 1 1 1 1 1 1 1 1 1 1 1 1 1 1	655 RT 0 0 0 0 0 0 0 0 0 0 0 0 0 0 0 0 0 0 0	29/29 29/29 30/34 \$ A 3 3 3 1 9 3 3 8 2 7 7 29/29	66 2 2 4 4 65 880 FG 9/1! 16/2 14/2 14/2 14/2 14/2 14/2 14/2 14/2 14	0 0 0 0 0 0 0 0 0 0 0 0 0 0 0 0 0 0 0	34 15 19 0 PTS 236 282 TP 56 30 24 18 18 12 12 6 6 6 6 6 6 6 6 6 236 282
Rushing Passing Returns BY PERIOD Oilers Opponents SCORING Butler Amudson Rodgers Willis Alston B. Johnson Burrough V. Washingto Bethea Coleman Montgomery Moore Parks Queen Oilers Opponents RUSHING Rodgers V. Washingto Willis Coleman Amudson B. Johnson Dickey	TD 0 5 5 4 4 3 3 2 2 1 1 1 1 1 1 1 3 3 3 3 4	72 66 RU 0 4 5 3 0 1 0 2 0 1 0 0 0 0 0 1	37 81 PA 0 1 0 1 3 2 2 0 0 1 1 1 1 1 1 1 1	655 RT 0 0 0 0 0 0 0 0 0 0 0 0 0 0 0 0 0 0 0	29/29 29/29 30/34 s A 3 3 3 3 3 3 3 3 3 3 3 3 3 3 3 3 3 3 3	9/1! 9/1! 16/2 2 4 4 65 880 9/1! 16/2 Vg 3.3.4 3.3.2 2.3 3.4	0 0 0 9 9 0 0 0 0 0 0 0 0 0 0 0 0 0 0 0	34 15 19 0 PTS 236 282 TP 56 30 24 18 18 12 12 6 6 6 6 6 6 6 6 6 236 282
Rushing Passing Returns BY PERIOD Oilers Opponents SCORING Butler Amudson Rodgers Willis Alston B. Johnson Burrough V. Washingte Bethea Coleman Montgomery Moore Parks Queen Oilers Opponents RUSHING Rodgers V. Washingte Willis Coleman Amudson B. Johnson Dickey Queen Gresham Beverly	TD 0 5 5 4 4 3 3 2 2 1 1 1 1 1 1 1 3 3 3 3 4	72 66 RU 0 4 5 3 0 1 0 2 0 1 0 0 0 0 0 1	37 81 PA 0 1 0 1 1 3 2 2 2 0 0 0 1 1 1 1 1 1 1 1 1 1 1 1 1 1	655 RT 0000000000000000000000000000000000	29/29 29/29 30/34 \$ A 3 3 3 3 3 4 9 7 7 6 6 4 4 4	9/11 9/11 16/2 2 4 4 65 880 FG 9/11 16/2 VVg 3.4 8.8 8.3 2.2 3.3 5.4 4.0 4.0 4.0 4.0 4.0 4.0 4.0 4	0 0 0 9 9 0 0 0 0 0 0 0 0 0 0 0 0 0 0 0	34 15 19 0 PTS 236 282 TP 56 30 24 18 12 12 6 6 6 6 6 6 6 6 236 282 TD 5 236 24 12 12 12 12 12 13 14 14 15 16 16 16 16 16 16 16 16 16 16 16 16 16
Rushing Passing Returns BY PERIOD Oilers Opponents SCORING Butler Amudson Rodgers Willis Alston B. Johnson Burrough V. Washingto Bethea Coleman Montgomery Moore Parks Queen Oilers Opponents RUSHING Rodgers V. Washingto Willis Coleman Amudson B. Johnson Dickey Queen Gresham Beverly Burrough	TD 0 5 5 4 4 3 3 2 2 1 1 1 1 1 1 1 3 3 3 3 4	72 66 RU 0 4 5 3 0 1 0 2 0 1 0 0 0 0 0 1	37 81 0 0 1 1 0 1 1 3 2 2 0 0 0 0 1 1 1 1 12 19	655 RT 0 0 0 0 0 0 0 0 0 0 0 0 0 0 0 0 0 0 0	29/29 29/29 30/34 s A 3 3 1 1 3 3 3 3 3 3 3 3 3 3 3 3 3 3 3	66 2 2 4 4 65 65 65 65 65 65	0 0 0 0 9 0 0 0 0 0 0 0 0 0 0 0 0 0 0 0	34 15 19 0 PTS 236 282 TP 56 30 24 18 12 12 12 66 66 66 66 66 66 66 236 282 TD 55 2 3 3 1 4 1 0 0 0 0 0 0 0 0 0 0 0 0 0 0 0 0 0
Rushing Passing Returns BY PERIOD Oilers Opponents SCORING Butler Amudson Rodgers Willis Alston B. Johnson Burrough V. Washingto Bethea Coleman Montgomery Moore Parks Queen Oilers Opponents RUSHING Rodgers V. Washingto Willis Coleman Amudson B. Johnson Dickey Queen Gresham Beverly Burrough Alston Alston	TD 0 5 5 4 4 3 3 2 2 1 1 1 1 1 1 1 3 3 3 3 4	72 66 RU 0 4 5 3 0 1 0 2 0 1 0 0 0 0 0 1	37 81 0 1 0 1 1 3 2 2 0 0 0 0 1 1 1 1 1 1 1 1 1 1 1 1 1 1	655 RT 0000000000000000000000000000000000	29/29 29/29 30/34 s A 1 9 3 3 3 8 2 2 10 7 7 6 6 4 4 4 4 4 4 4 4 4 4 4 4 4 4 4 4 4 4	6 2 2 4 4 65 880 9/11! 9/11! 16/2 16	0 0 0 9 0 0 0 0 0 0 0 0 0 0 0 0 0 0 0 0	34 15 19 0 PTS 236 282 TP 56 30 24 18 12 12 6 6 6 6 6 6 6 6 6 6 236 282 TD 5 236 24 10 10 10 10 10 10 10 10 10 10 10 10 10
Rushing Passing Returns BY PERIOD Oilers Opponents SCORING Butler Amudson Rodgers Willis Alston B. Johnson Burrough V. Washingto Bethea Coleman Montgomery Moore Parks Queen Oilers Opponents RUSHING Rodgers V. Washingto Willis Coleman Amudson B. Johnson Dickey Queen Gresham Beverly Burrough Alston Pastorini	TD 0 5 5 4 4 3 3 2 2 1 1 1 1 1 1 1 3 3 3 3 4	72 66 RU 0 4 5 3 0 1 0 2 0 1 0 0 0 0 0 1	37 81 PA 0 1 1 0 0 1 1 3 2 2 0 0 0 0 1 1 1 1 1 1 1 1 1 1 1 1 1 1	655 RT 0 0 0 0 0 0 0 0 0 0 0 0 0 0 0 0 0 0 0	29/29 29/29 30/34 3 3 3 3 3 3 3 3 3 3 3 3 3 3 3 3 3 3 3	66 2 2 4 4 665 880 9/1! 16/2 16	0 0 0 9 9 0 0 0 0 0 0 0 0 0 0 0 0 0 0 0	34 15 19 0 PTS 236 282 TP 56 30 24 18 12 12 6 6 6 6 6 6 6 6 6 6 282 TD 5 236 24 12 12 12 12 16 16 16 16 16 16 16 16 16 16 16 16 16
Rushing Passing Returns BY PERIOD Oilers Opponents SCORING Butler Amudson Rodgers Willis Alston B. Johnson Burrough V. Washingto Bethea Coleman Montgomery Moore Parks Queen Oilers Opponents RUSHING Rodgers V. Washingto Willis Coleman Amudson B. Johnson Dickey Queen Gresham Beverly Burrough Alston Pastorini Oilers	TD 0 5 5 4 4 3 3 2 2 1 1 1 1 1 1 1 3 3 3 3 4	72 66 RU 0 4 5 3 0 1 0 2 0 1 0 0 0 0 0 1	37 81 0 1 0 1 1 3 2 2 2 0 0 0 0 1 1 1 1 1 2 1 1 1 1 1 1 1	6 5 8 RT 0 0 0 0 0 0 0 0 0 0 0 0 0 0 0 0 0 0	29/29 30/34 \$ A 2 3 3 3 3 3 3 3 3 3 3 3 3 3 3 3 3 3 3 3	9/11: 9/11: 16/2 4 4 4 65 880 9/11: 16/2 VQ 3.4 3.8 3.7 2.3 3.7 2.3 3.5 2.0 3.0 3.0 3.3 3.3 3.3 3.3 3.3 3	0 0 0 0 0 0 0 0 0 0 0 0 0 0 0 0 0 0 0	34 15 19 0 PTS 236 282 TP 56 30 24 18 18 12 12 66 66 66 66 66 236 282 TD 5 2 3 1 4 1 0 0 0 0 0 0 16
Rushing Passing Returns BY PERIOD Oilers Opponents SCORING Butler Amudson Rodgers Willis Alston B. Johnson Burrough V. Washingto Bethea Coleman Montgomery Moore Parks Queen Oilers Opponents RUSHING Rodgers V. Washingto Willis Coleman Amudson B. Johnson Dickey Queen Gresham Beverly Burrough Alston Pastorini	TD 0 5 5 4 4 3 3 2 2 1 1 1 1 1 1 1 3 3 3 3 4	72 66 RU 0 4 5 3 0 1 0 2 0 1 0 0 0 0 0 1	37 81 PA 0 1 1 0 0 1 1 3 2 2 2 0 0 0 0 1 1 1 1 1 1 1 1 1 1 1 1 1	655 RT 0 0 0 0 0 0 0 0 0 0 0 0 0 0 0 0 0 0 0	29/29 30/34 \$ A 2 3 3 3 3 3 3 3 3 3 3 3 3 3 3 3 3 3 3 3	66 2 2 4 4 665 880 9/1! 16/2 16	0 0 0 9 9 0 0 0 0 0 0 0 0 0 0 0 0 0 0 0	34 15 19 0 PTS 236 282 TP 56 30 24 18 12 12 6 6 6 6 6 6 6 6 6 6 282 TD 5 236 24 12 12 12 12 16 16 16 16 16 16 16 16 16 16 16 16 16

REGULAR S	EA	SUN,	U-U	PLAY	UFFS) • Z	וץ עמ
RECEIVING			No	Yds	Avg	Lg	TD
Burrough			36	492	13.7	51	2
B. Johnson			29	388	13.4	44	2
Willis			25	130	5.2	21	1
Rodgers			24	153	6.4	24	0
Parks			20	330	16.5	59	1
Amudson			18	152	8.4	29	1
Alston			17	249	14.6	33	3
V. Washington			13	92	7.1	15	0
Montgomery			9	179	19.9	65	1
Coleman			4	9	2.3	7	0
Broadnax			3	69	23.0	42	0
Gresham			3	19	6.3	9	0
Wells			1	9	9.0	9	0
Queen			1	4	4.0	4t	1
Oilers			203	2275	11.2	65	12
Opponents			231	2724	11.8	80t	19
INTERCEPTIO	ONS		No	Yds	Avg	Lg	TD
Atkins			6	85	14.2	36	0
Bingham			4	36	9.0	18	0
Alexander			2	56	28.0	29	0
Moore			2	38	19.0	22t	1
Maxwell			2	30	15.0	15	0
Benson			2	0	0.0	5	0
Kiner			1	34	34.0	34	0
T. Smith			1	34	34.0	34	0
Severson			1	0	0.0	0	0
Oilers			21	313	14.9	36	1
Opponents			19	238	12.5	33	0
оррононко							
PUNTING	No	Yds	Avg	ı Net	ТВ	In	Lg B
PUNTING Beverly	79	3100	39.2	32.4	2	In	Lg B 69 0
PUNTING	79 79	3100 3100	39.2 39.2	32.4 32.4	2 2	0	69 0 69 0
PUNTING Beverly	79	3100	39.2	32.4 32.4	2	0	69 0
PUNTING Beverly Oilers	79 79 70	3100 3100 2738	39.2 39.2	32.4 32.4	2 2	0 0 0	69 0 69 0
PUNTING Beverly Oilers Opponents	79 79 70	3100 3100	39.2 39.2 39.1	32.4 32.4 30.0	2 2 7	0	69 0 69 0 64 1
PUNTING Beverly Oilers Opponents PUNT RETUR B. Johnson Severson	79 79 70	3100 3100 2738 No	39.2 39.2 39.1 FC	32.4 32.4 30.0 Yds	2 2 7 Avg	0 0 0	69 0 69 0 64 1
PUNTING Beverly Oilers Opponents PUNT RETUR B. Johnson	79 79 70	3100 3100 2738 No 30	39.2 39.2 39.1 FC	2 32.4 2 32.4 30.0 Yds 409	2 7 Avg 13.6	0 0 0 Lg 49	69 0 69 0 64 1 TD
PUNTING Beverly Oilers Opponents PUNT RETUR B. Johnson Severson	79 79 70	3100 3100 2738 No 30 11	39.2 39.1 39.1 FC 3	2 32.4 2 32.4 30.0 Yds 409 86	2 7 Avg 13.6 7.8	0 0 0 Lg 49 24	69 0 69 0 64 1 TD 0 0
PUNTING Beverly Oilers Opponents PUNT RETUR B. Johnson Severson Oilers Opponents	79 79 70	3100 3100 2738 No 30 11 41 56	39.2 39.1 FC 3 2 5	2 32.4 3 32.4 30.0 Yds 409 86 495 500	2 7 Avg 13.6 7.8 12.1 8.9	0 0 0 49 24 49 42	69 0 69 0 64 1 TD 0 0
PUNTING Beverly Oilers Opponents PUNT RETUR B. Johnson Severson Oilers Opponents KICKOFF RET	79 79 70	3100 3100 2738 No 30 11 41 56	39.2 39.1 FC 3 2 5 10	2 32.4 2 32.4 30.0 Yds 409 86 495 500 Yds	2 7 7 13.6 7.8 12.1 8.9	0 0 0 49 24 49 42 Lg	69 0 69 0 64 1 TD 0 0 0
PUNTING Beverly Oilers Opponents PUNT RETUR B. Johnson Severson Oilers Opponents KICKOFF RE* B. Johnson	79 79 70	3100 3100 2738 No 30 11 41 56	39.2 39.1 FC 3 2 5 10 No	2 32.4 2 32.4 30.0 Yds 409 86 495 500 Yds 785	2 7 7 13.6 7.8 12.1 8.9 Avg 27.1	0 0 0 49 24 49 42 Lg 67	69 0 69 0 64 1 0 0 0 TD
PUNTING Beverly Oilers Opponents PUNT RETUR B. Johnson Severson Oilers Opponents KICKOFF RE B. Johnson Gresham	79 79 70 NS	3100 3100 2738 No 30 11 41 56	39.2 39.1 FC 3 2 5 10	2 32.4 2 32.4 30.0 Yds 409 86 495 500 Yds	2 7 Avg 13.6 7.8 12.1 8.9 Avg 27.1 20.0	0 0 0 49 24 49 42 Lg	69 0 69 0 64 1 TD 0 0 0
PUNTING Beverly Oilers Opponents PUNT RETUR B. Johnson Severson Oilers Opponents KICKOFF RE* B. Johnson	79 79 70 NS	3100 3100 2738 No 30 11 41 56	39.2 39.1 FC 3 2 5 10 No 29 9	2 32.4 2 32.4 30.0 Yds 409 86 495 500 Yds 785 180	2 7 7 13.6 7.8 12.1 8.9 Avg 27.1	0 0 0 49 24 49 42 Lg 67	69 0 69 0 64 1 TD 0 0 TD
PUNTING Beverly Oilers Opponents PUNT RETUR B. Johnson Severson Oilers Opponents KICKOFF RE B. Johnson Gresham V. Washington	79 79 70 NS	3100 3100 2738 No 30 11 41 56	39.2 39.1 FC 3 2 5 10 No 29 9 7	2 32.4 2 32.4 30.0 Yds 409 86 495 500 Yds 785 180 177	2 7 Avg 13.6 7.8 12.1 8.9 Avg 27.1 20.0 25.3	0 0 0 49 24 49 42 Lg 67 40 40	69 0 69 0 64 1 TD 0 0 0 TD 0
PUNTING Beverly Oilers Opponents PUNT RETUR B. Johnson Severson Oilers Opponents KICKOFF RE B. Johnson Gresham V. Washington Severson	79 79 70 NS	3100 3100 2738 No 30 11 41 56	39.2 39.1 39.1 FC 3 2 5 10 No 29 9 7 6	2 32.4 2 32.4 30.0 Yds 409 86 495 500 Yds 785 180 177 108	2 7 13.6 7.8 12.1 8.9 Avg 27.1 20.0 25.3 18.0	0 0 0 49 24 49 42 Lg 67 40 40 28	69 0 69 0 64 1 TD 0 0 0 TD 0 0
PUNTING Beverly Oilers Opponents PUNT RETUR B. Johnson Severson Oilers Opponents KICKOFF RE B. Johnson Gresham V. Washington Severson Coleman	79 79 70 NS	3100 3100 2738 No 30 11 41 56	39.2 39.1 39.1 FC 3 2 5 10 No 29 9 7 6 3	2 32.4 2 32.4 30.0 Yds 409 86 495 500 Yds 785 180 177 108 91	2 7 13.6 7.8 12.1 8.9 Avg 27.1 20.0 25.3 18.0 30.3	0 0 0 49 24 49 42 Lg 67 40 40 28 39	69 0 69 0 64 1 TD 0 0 TD 0 0
PUNTING Beverly Oilers Opponents PUNT RETUR B. Johnson Severson Oilers Opponents KICKOFF RE B. Johnson Gresham V. Washington Severson Coleman Whittington	79 79 70 NS	3100 3100 2738 No 30 11 41 56	39.2 39.1 39.1 FC 3 2 5 10 No 29 9 7 6 3 3	2 32.4 2 32.4 30.0 Yds 409 86 495 500 Yds 785 180 177 108 91 37	2 7 13.6 7.8 12.1 8.9 Avg 27.1 20.0 25.3 18.0 30.3 12.3	0 0 49 24 49 42 Lg 67 40 40 28 39	69 0 69 0 64 1 TD 0 0 0 TD 0 0 0 0
PUNTING Beverly Oilers Opponents PUNT RETUR B. Johnson Severson Oilers Opponents KICKOFF RE B. Johnson Gresham V. Washington Severson Coleman Whittington Amundson	79 79 70 NS	3100 3100 2738 No 30 11 41 56	39.2 39.1 39.1 5 10 No 29 9 7 6 3 3 2	2 32.4 2 32.4 30.0 Yds 409 86 495 500 Yds 785 180 177 108 91 37 17	2 7 13.6 7.8 12.1 8.9 Avg 27.1 20.0 25.3 18.0 30.3 12.3 8.5	0 0 0 49 24 49 42 Lg 67 40 40 28 39 19	69 0 69 0 64 1 TD 0 0 0 TD 0 0 0
PUNTING Beverly Oilers Opponents PUNT RETUR B. Johnson Severson Oilers Opponents KICKOFF RE* B. Johnson Gresham V. Washington Severson Coleman Whittington Amundson A. Johnson	79 79 70 NS	3100 3100 2738 No 30 11 41 56	39.2 39.1 39.1 FC 3 2 5 10 No 29 9 7 6 3 3 2 1	2 32.4 2 32.4 30.0 Yds 409 86 495 500 Yds 785 180 177 108 91 37 17	2 7 Avg 13.6 7.8 12.1 8.9 Avg 27.1 20.0 25.3 18.0 30.3 12.3 8.5 14.0	0 0 0 49 24 49 42 Lg 67 40 40 28 39 19 13	69 0 69 0 64 1 TD 0 0 0 TD 0 0 0 0 0
PUNTING Beverly Oilers Opponents PUNT RETUR B. Johnson Severson Oilers Opponents KICKOFF RE B. Johnson Gresham V. Washington Severson Coleman Whittington Amundson A. Johnson Jones	79 79 70 NS	3100 3100 2738 No 30 11 41 56	39.2 39.1 FC 3 2 5 10 No 29 9 7 6 3 3 2 1 1 1	2 32.4 2 32.4 30.0 Yds 409 86 495 500 Yds 785 180 177 108 91 17 14 0 10 1419	2 7 Avg 13.6 7.8 12.1 8.9 Avg 27.1 20.0 25.3 18.0 30.3 12.3 8.5 14.0 0.0	0 0 0 49 24 49 42 Lg 67 40 40 28 39 19 13 14 0 0	69 0 69 0 64 1 TD 0 0 0 0 0 0 0 0 0 0 0 0 0 0 0 0 0 0
PUNTING Beverly Oilers Opponents PUNT RETUR B. Johnson Severson Oilers Opponents KICKOFF RE B. Johnson Gresham V. Washington Severson Coleman Whittington Amundson A. Johnson Jones Saul	79 79 70 NS	3100 3100 2738 No 30 11 41 56	39.2 39.1 39.1 5 10 No 29 9 7 6 3 3 2 1 1	2 32.4 2 32.4 30.0 Yds 409 86 495 500 Yds 785 180 177 108 91 37 17 14 0	2 7 13.6 7.8 12.1 8.9 27.1 20.0 25.3 18.0 30.3 12.3 8.5 14.0 0.0 10.0	0 0 49 24 49 42 Lg 67 40 40 28 39 19 13 14 0	69 0 69 0 64 1 TD 0 0 0 TD 0 0 0 0 0
PUNTING Beverly Oilers Opponents PUNT RETUR B. Johnson Severson Oilers Opponents KICKOFF RE B. Johnson Gresham V. Washington Severson Coleman Whittington Amundson A. Johnson Jones Saul Oilers Opponents	79 79 70 70	3100 3100 2738 No 30 11 41 56 NS	39.2 39.3 39.1 3 2 5 10 No 29 9 7 6 6 3 3 2 1 1 1 1 6 2 5 5	2 32.4 2 32.4 30.0 Yds 409 86 495 500 Yds 785 180 177 108 91 17 1419 1111	2 2 7 7 8vg 13.6 7.8 9 27.1 20.0 25.3 18.0 30.3 12.3 8.5 14.0 0.0 10.0 22.9 21.8	0 0 0 49 24 49 42 Lg 67 40 40 28 39 19 11 10 67 61	69 0 69 0 64 1 TD 0 0 0 TD 0 0 0 0 0 0 0 0 0 0 0 0 0 0
PUNTING Beverly Oilers Opponents PUNT RETUR B. Johnson Severson Oilers Opponents KICKOFF RE* B. Johnson Gresham V. Washington Severson Coleman Whittington Amundson A. Johnson Jones Saul Oilers Opponents FIELD GOALS Butter	79 79 70 70	3100 3100 2738 No 30 11 41 56 NS	39.2 39.3 39.1 5 10 No 29 9 7 6 3 3 2 1 1 1 6 5 5 1 1 1 1 1 1 1 1 1 1 1 1 1 1	2 32.4 2 32.4 30.0 Yds 409 86 495 500 177 180 177 108 91 37 17 14 0 10 1419 1111	2 2 2 7 7 8 9 13.6 27.1 8.9 27.1 20.0 10.0 10.0 10.0 22.9 21.8 30-39 2/4	0 0 49 24 49 42 67 40 40 28 39 19 13 14 0 67 61	69 0 69 0 64 1 TD 0 0 0 0 0 0 0 0 0 0 0 0 0 0 0 0 0 0
PUNTING Beverly Oilers Opponents PUNT RETUR B. Johnson Severson Oilers Opponents KICKOFF RE B. Johnson Gresham V. Washington Severson Coleman Whittington Amundson A. Johnson Jones Saul Oilers Opponents FIELD GOALS Butler Oilers	79 79 70 70	3100 3100 2738 No 30 11 41 56 NS	39.2 39.3 39.1 5 10 No 29 9 7 6 6 3 3 2 1 1 1 1 6 2 5 1 0 0 0 0 0 0 0 0 0 0 0 0 0 0 0 0 0 0	2 32.4 2 32.4 30.0 Yds 409 86 495 500 Yds 785 180 177 108 91 17 10 10 1419 1111 20-29 4/7	2 2 2 7 7 8 9 13.6 7.8 12.1 8.9 27.1 18.9 27.1 18.0 10.0 22.9 21.8 30.3 30.3 30.3 30.3 30.3 30.3 30.3 30	0 0 49 49 42 49 42 67 40 40 19 10 67 61	69 0 69 0 64 1 TD 0 0 0 TD 0 0 0 0 0 0 0 0 0 0 0 0 0 0
PUNTING Beverly Oilers Opponents PUNT RETUR B. Johnson Severson Oilers Opponents KICKOFF RE* B. Johnson Gresham V. Washington Severson Coleman Whittington Amundson A. Johnson Jones Saul Oilers Opponents FIELD GOALS Butter	79 79 70 70	3100 3100 2738 No 30 11 41 56 NS	39.2 39.3 39.1 5 10 No 29 9 7 6 3 3 2 1 1 1 6 5 5 1 1 1 1 1 1 1 1 1 1 1 1 1 1	2 32.4 2 32.4 30.0 Yds 409 86 495 500 177 180 177 108 91 37 17 14 0 10 1419 1111	2 2 2 7 7 8 9 13.6 27.1 8.9 27.1 20.0 10.0 10.0 10.0 22.9 21.8 30-39 2/4	0 0 49 24 49 42 67 40 40 28 39 19 13 14 0 67 61	69 0 69 0 64 1 TD 0 0 0 0 0 0 0 0 0 0 0 0 0 0 0 0 0 0
PUNTING Beverly Oilers Opponents PUNT RETUR B. Johnson Severson Oilers Opponents KICKOFF RE B. Johnson Gresham V. Washington Severson Coleman Whittington Amundson A. Johnson Jones Saul Oilers Opponents FIELD GOALS Butler Oilers	79 79 70 NS	3100 3100 2738 No 30 11 41 56 NS	39.2 39.2 39.1 FC 3 2 5 10 No 29 9 7 6 3 3 2 1 1 1 1 62 51 0/0 0/0 0/0 0/0 0/0 0/0 0/0 0/0 0/0 0/	2 32.4 2 32.4 30.0 Yds 409 86 495 500 177 180 177 108 91 37 17 14 0 1419 1111 20-29 4/7 7/7	2 2 2 7 7 8 9 9 12.1 8.9 27.1 20.0 25.3 18.0 0.0 10.0 10.0 21.8 30.3 30.3 30.3 30.3 30.3 30.3 30.3 30	0 0 49 24 49 42 67 40 28 39 19 10 67 61 40 40 40 40 40 40 40 40 40 40 40 40 40	69 0 69 0 64 1 TD 0 0 0 TD 0 0 0 0 0 0 0 0 0 0 0 0 0 0

(21G, 34G) (46N, 45G, 46N, 46G) () () (39N) (42G, 34G) (50N)

Opponents: (48N, 38N, 40N) (27G, 41G) (35G) (37G, 27G) (42G, 32N) (25G) () (35G) (32G, 28G, 48N, 22G) (28G, 46N) (25G) (44G) (43G, 45N) (37G)

SACKS

records not available

Oilers 40.0, Opponents 33.0

TACKLES (Solo-Assists-Total)

records not available

PASSING	Att	Cmp	Pct	Yards	Yds/Att	TD	Int	Lg	Sk/Yds	Rating
Pastorini	247	140	56.7	1571	6.36	10	10	65	23/225	72.4
Dickey	113	63	55.8	704	6.23	2	8	59	10/73	50.9
Coleman	2	0	0.0	0	0	0	0	0	0/0	39.6
Amundson	1	0	0.0	0	0	0	1	0	0/0	0.0
Oilers	363	203	55.9	2275	6.27	12	19	65	33/298	64.0
Opponents	405	231	57.0	2724	6.73	19	21	80t	40/349	71.7

USUAL STARTING LINEUP

· · ·	100
WR	Ken Burrough (00)
LT	Greg Sampson (73)
LG	Harris Jones (61)
	Ron Saul (64)
С	Sid Smith (77)
	Fred Hoaglin (53)
RG	Brian Goodman (68)
RT	Elbert Drungo (75)
TE	Mack Alston (82)

Mack Alston (82) Billy Parks (20) WR QB Dan Pastorini (7) Lynn Dickey (10) Vic Washington (23) RB

Fred Willis (44) FΒ Willie Rodgers (34)

DEFENSE

OFFENSE

Tody Smith (85) LT Curley Culp (78) Elvin Bethea (65) RT Al Cowlings (76) Duane Benson (52) LLB Gregg Bingham (54) Steve Kiner (57) MLB Ted Washington (59) LCB Willie Alexander (19) Zeke Moore (22) Al Johnson (25) RCB SS FS Bob Atkins (48)

SPECIALISTS

Skip Butler (2) David Beverly (4)

Pro Bowl

GM/Head Coach: Sid Gillman Asst. Coaches: Bum Phillips (def. coord./DL), Ed Biles (def. asst.), Sam Boghosian (ST), Andy Bourgeois (off. backs), Lew Carpenter (WR), King Hill (QB), Joe Madro (QL), Jerry Meins (strength), Larry Peccatiello (LB), Richie Petitbon (DB), Joe Woolley (off. asst.)

AMERICAN FOOTBALL CONFERENCE STANDINGS

VV	L		PCt
11	3	0	.786
9	5	0	.643
7	7	0	.500
7	7	0	.500
2	12	0	.143
W	L	Т	Pct
10	3	1	.750
7	7	0	.500
7	7	0	.500
4	10	0	.286
W	L	Т	Pct
12	2	0	.857
7	6	1	.536
5	9	0	.357
5	9	0	.357
	9 7 7 2 W 10 7 7 4 W 12 7 5	111 3 9 5 7 7 7 7 7 2 12 W L 100 3 7 7 7 4 10 W L 12 2 7 6 5 9	111 3 0 9 5 0 7 7 0 7 7 0 2 12 0 W L T 10 3 1 7 7 0 7 7 0 4 10 0 W L T 12 2 0 W L T 12 2 0

NATIONAL FOOTBALL CONFERENCE STANDINGS

NFC EAST	W	L	Т	Pct
St. Louis	10	4	0	.714
 * Washington 	10	4	0	.714
Dallas	8	6	0	.571
Philadelphia	7	7	0	.500
N.Y. Giants	2	12	0	.143
NFC CENTRAL	W	L	Т	Pct
Minnesota	10	4	0	.714
Detroit	7	7	0	.500
Green Bay	6	8	0	.429
Chicago	4	10	0	.286
NFC WEST	W	L	Т	Pct
Los Angeles	10	4	0	.714
San Francisco	6	8	0	.429
New Orleans	5	9	0	.357
Atlanta	3	11	0	.214

* Wild Card for Playoffs

1973 SEASON (1-13 REGULAR SEASON, 0-0 PLAYOFFS) · 4TH PLACE AFC CENTRAL

Sep. 16 Sep. 23 Sep. 30 Oct. 7 Oct. 14 Oct. 21 Oct. 28 Nov. 4 Nov. 11 Nov. 18 Nov. 25 Dec. 2 Dec. 9	opponent at NY Gian at Cincinna at Cincinna DENVER at Clevelar at Chicago at Baltimor CLEVELA! at Kansas NEW ENG OAKLAND	ts ıti	SCO							No	Yds	Avg	Lg	TD
Sep. 23 Sep. 30 Oct. 7 Oct. 14 Oct. 21 Oct. 28 Nov. 4 Nov. 11 Nov. 18 Nov. 25 Dec. 2 Dec. 9 Dec. 16	at Cincinna PITTSBUR LA RAMS DENVER at Clevelar at Chicago at Baltimor CLEVELAI at Kansas NEW ENG	ıti			W/L	Α'		CEIVING						
Sep. 30 Oct. 7 Oct. 14 Oct. 21 Oct. 28 Nov. 4 Nov. 11 Nov. 18 Nov. 25 Dec. 2 Dec. 2 Dec. 16	PITTSBUR LA RAMS DENVER at Clevelar at Chicago at Baltimor CLEVELAI at Kansas NEW ENG		14	-34	L	57,9	9 Wi	llis		57	371	6.5	50	1
Sep. 30 Oct. 7 Oct. 14 Oct. 21 Oct. 28 Nov. 4 Nov. 11 Nov. 18 Nov. 25 Dec. 2 Dec. 2 Dec. 16	PITTSBUR LA RAMS DENVER at Clevelar at Chicago at Baltimor CLEVELAI at Kansas NEW ENG		10	-24	L	51,8	3 B.	Parks		43	581	13.5	66t	1
Oct. 7 Oct. 14 Oct. 21 Oct. 28 Nov. 4 Nov. 11 Nov. 18 Nov. 25 Dec. 2 Dec. 2 Dec. 16 Total First Do	LA RAMS DENVER at Clevelar at Chicago at Baltimor CLEVELAI at Kansas NEW ENG	.ОП						rrough		43	577	13.4	49t	2
Oct. 14 Oct. 21 Oct. 28 Nov. 4 Nov. 11 Nov. 18 Nov. 25 Dec. 2 Dec. 9 Dec. 16	DENVER at Clevelar at Chicago at Baltimor CLEVELA! at Kansas NEW ENG			-36	L	39,3								
Oct. 21 Oct. 28 Nov. 4 Nov. 11 Nov. 18 Nov. 25 Dec. 2 Dec. 9 Dec. 16	at Clevelar at Chicago at Baltimor CLEVELAN at Kansas NEW ENG		26	-31	L	34,8	5 Gr	esham		28	244	8.7	62t	1
Oct. 21 Oct. 28 Nov. 4 Nov. 11 Nov. 18 Nov. 25 Dec. 2 Dec. 9 Dec. 16	at Clevelar at Chicago at Baltimor CLEVELAN at Kansas NEW ENG		20	-48	L	32,8	1 Als	ston		19	195	10.3	39t	4
Oct. 28 Nov. 4 Nov. 11 Nov. 18 Nov. 25 Dec. 2 Dec. 9 Dec. 16	at Chicago at Baltimor CLEVELAN at Kansas NEW ENG	nd		-42	Ĺ	61,1		nton		13	202	15.5	34t	1
Nov. 4 Nov. 11 Nov. 18 Nov. 25 Dec. 2 Dec. 9 Dec. 16	at Baltimor CLEVELAN at Kansas NEW ENG	iu												
Nov. 11 Nov. 18 Nov. 25 Dec. 2 Dec. 9 Dec. 16	CLEVELAN at Kansas NEW ENG	_		-35	L	43,7		nundson		7	60	8.6	18	0
Nov. 18 Nov. 25 Dec. 2 Dec. 9 Dec. 16	at Kansas NEW ENG	е	31	-27	W	52,7		binson		7	46	6.6	19	0
Nov. 25 Dec. 2 Dec. 9 Dec. 16	NEW ENG	۷D	13	-23	L	37,2	0 Jo	lley		3	56	18.7	48	0
Nov. 25 Dec. 2 Dec. 9 Dec. 16	NEW ENG	City	14	-38	L	68,4	4 D	Parks		3	31	10.3	12	1
Dec. 2 Dec. 9 Dec. 16														
Dec. 9 Dec. 16	OAKI AND	LAND		-32	L	27,3		omas		1	4	4.0	4	0
Dec. 16 Total First Do			6	-17	L	25,8	1 Mc	:Neil		1	3	3.0	3	0
Dec. 16 Total First Do	at Pittsburg	nh .	7	-33	L	38,0	4 Oi	lers		225	2370	10.5	66t	11
Total First Do	CINCINNA			-27	Ĺ	21,9		ponents			2466	13.9	77t	26
	CINCININA		24	-21	_	21,9	2 OF	ponents		170	2400	13.9	771	20
			T	TTANS		OI	P IN	TERCEPTION	ONS	No	Yds	Avg	Lg	TD
	owns			193		2	4 Ro	berts		4	55	13.8	27	0
ixusiiiig				89		1		verson		4	24	6.0	19	0
· ·														
Passing				93				exander		3	3	1.0	3	0
Penalty				11			2 Bla	ahak		2	120	60.0	87	0
3rd Dowr	n: Made/Att			48/162		77/1	5 Ch	arles		2	74	37.0	39	0
3rd Down				29.6		44		ngham		2	22	11.0	18	0
	n: Made/Att			0/3				lers		17	298	17.5	87	0
4th Down	n Pct.			0.0		50	0 O r	ponents		27	357	13.2	86t	4
Possession /				42:51		17:		-						
								INITINIC	Na Vo	A				
Total Net Yar				3307		46		INTING	No Yds	Avg			In L	
Avg. Per	Game			236.2		331	9 Bu	tler	36 1344	37.3	34.3	3 1	0 5	5 0
Total Play				840		9	9 Pa	storini	27 1087	40.3	34.4	1	0 5	9 0
Avg. Per				3.9			-	een	22 868	39.5			0 6	
Net Yards Ru				1388		24		lers	85 3299	38.8				1 0
Avg. Per	Game			99.1		172	1 Or	ponents	62 2457	39.6	33.4	8	0 7	2 2
Total Rus				386		5		-						
						22		INT RETUR	ONG No	EC	Vdc	A	1	TD
Net Yards Pa				1919						FC	Yds	Avg	Lg	
Avg. Per				137.1		159		verson	16	2	126	7.9	74	0
Sacked/Y	rds Lost			43/451		27/2	9 Ha	ymond	14	6	101	7.2	44	0
Gross Ya	rde			2370		24		lers	30	8	227	7.6	74	0
			4											
Att./Comp			4	11/225		326/1		ponents	44	16	343	7.8	46	0
Completion	on Pct.			54.7		54	6							
Had Inter	rcepted			27			7 KI	CKOFF RE	TURNS	No	Yds	Avg	Lg	TD
Punts/Average				35/38.8		62/39		ymond		28	703	25.1	47	0
Net Punting /	Avg.		8	35/33.8		62/33	4 Gr	esham		27	723	26.8	103t	1
Penalties/Yar	rds			95/880		90/8	1 Hir	nton		8	141	17.6	30	0
Fumbles/Ball	LLost			43/25		29/	n Fa	glin		3	76	25.3	39	0
				22			-							
Touchdowns								nucci		3	40	13.3	14	0
Rushing				9			9 Bla	ahak		2	41	20.5	23	0
Passing				11			6 Jo	lley		2	41	20.5	21	0
Returns				2				ce TM		2	17	8.5	9	0
Retuins							-							
							Se Se	verson		1	17	17.0	17	0
BY PERIODS	1	2	3	4	OT	P1	Oil	lers		76	1799	23.7	103t	1
Oilers	37	50	50	62	0	19	Or	ponents		37	811	21.9	95t	1
Opponents	87	138	101	121				рононио		٠.	•		001	•
Opponents	01	130	101	121	U	44			•	4 40 /			40.40	50
								ELD GOAL	5		20-29	30-39	40-49	50+
SCORING	TD RU	PA		PAT	FG			tler		4/4	2/2	6/8	3/8	0/2
Butler	0 0	0	0 2	21/21	15/24	0	6 Oi	lers		4/4	2/2	6/8	3/8	0/2
Willis	5 4	1	0			0	0 O r	ponents		5/5	6/8	6/11	8/15	0/3
		4						ponento		0,0	0,0	0/11	0,10	0/0
Alston			0				4							_
Gresham	4 2	1	1			0	4 B u	ıtler: () (311	N, 51N, 38G)	() (8G,	35G, 3	7G, 360	3) (8G, 3	5G,
Burrough	3 1	2	0			0	8 37	G. 36G) (20	OG, 49G) (9G	i. 31G)	() (47N.	. 38G) (45N. 36N	l. 27G.
Robinson	2 2	0	0			0			(44B, 51N, 4					
		0												000
Eaglin			1			0			(40N, 48N, 4					
Hinton	1 0	1	0			0	6 47	G, 26G) (26	6N, 17G) (32	G, 12G)) (36N)	(42N, 3	7N) (50N	, 38N,
D. Parks	1 0	1	0			0	6 22	G. 36G) (47	7N, 41N, 30G	. 22G.	45G) (3	8G) (26	6N. 51N. 4	48G.
B. Parks	1 0	1	0			0			G) (44N, 45N					
								0, 400) (00	5) (4414, 4014	, 400, (010, 20	, ₁ 20) (110, 4	00)
Dickey	0 0	0	0			0	1							
Oilers	22 9	11		21/21	15/24	0 1		CKS						
Opponents	53 19	26	8 5	52/53	25/42	1 4	7 <u>rec</u>	cords not av	/ailable					
							Oi	lers 27.0, C	Opponents 4	3.0				
		No	Yds	Avg	Lg	7)	-,-						
RUSHING								CKI ES (S	olo Acciete	Total				
RUSHING		171	579	3.4					olo-Assists-	iotal)				
Willis		104	400	3.8			2 red	cords not av	/ailable					
Willis Gresham		34	151	4.4	22		2							
Willis		31	102	3.3			5							
Willis Gresham Robinson														
Willis Gresham Robinson Pastorini			56	3.7			2							
Willis Gresham Robinson Pastorini Amundson		15	39	3.9	17)							
Willis Gresham Robinson Pastorini		15 10	38	7.6	34		1							
Willis Gresham Robinson Pastorini Amundson		10		13.0										
Willis Gresham Robinson Pastorini Amundson Thomas Burrough		10 5		1.0.0										
Willis Gresham Robinson Pastorini Amundson Thomas Burrough Alston		10 5 1	13)							
Willis Gresham Robinson Pastorini Amundson Thomas Burrough Alston Dickey		10 5 1 6	13 9	1.5										
Willis Gresham Robinson Pastorini Amundson Thomas Burrough Alston		10 5 1	13				Ď							
Willis Gresham Robinson Pastorini Amundson Thomas Burrough Alston Dickey		10 5 1 6 7	13 9 6	1.5 0.9	3)							
Willis Gresham Robinson Pastorini Amundson Thomas Burrough Alston Dickey Jolley Hinton		10 5 1 6 7 1	13 9 6 -2	1.5 0.9 -2.0	3 -2)							
Willis Gresham Robinson Pastorini Amundson Thomas Burrough Alston Dickey Jolley Hinton A. Johnson		10 5 1 6 7 1	13 9 6 -2 -3	1.5 0.9 -2.0 -3.0	3 -2 -3)) <u>)</u>							
Willis Gresham Robinson Pastorini Amundson Thomas Burrough Alston Dickey Jolley Hinton		10 5 1 6 7 1	13 9 6 -2	1.5 0.9 -2.0	3 -2 -3)							
Willis Gresham Robinson Pastorini Amundson Thomas Burrough Alston Dickey Jolley Hinton A. Johnson Oilers		10 5 1 6 7 1	13 9 6 -2 -3	1.5 0.9 -2.0 -3.0	3 -2 -3 52)) <u>)</u>							
Willis Gresham Robinson Pastorini Amundson Thomas Burrough Alston Dickey Jolley Hinton A. Johnson		10 5 1 6 7 1 1	13 9 6 -2 -3 1388	1.5 0.9 -2.0 -3.0	3 -2 -3 52)))							
Willis Gresham Robinson Pastorini Amundson Thomas Burrough Alston Dickey Jolley Hinton A. Johnson Oilers Opponents		10 5 1 6 7 1 1 386 576	13 9 6 -2 -3 1388 2410	1.5 0.9 -2.0 -3.0 3.6 4.2	3 -2 -3 52 53t)))	TO	ln4		la -	Sk/V4~	Dati	na
Willis Gresham Robinson Pastorini Amundson Thomas Burrough Alston Dickey Jolley Hinton A. Johnson Oilers Opponents	Att	10 5 1 6 7 1 1 386 576	13 9 6 -2 -3 1388 2410	1.5 0.9 -2.0 -3.0 3.6 4.2	3 -2 -3 52 53t	ırds))))) Yds/Att	TD	Int			Sk/Yds		
Willis Gresham Robinson Pastorini Amundson Thomas Burrough Alston Dickey Jolley Hinton A. Johnson Oilers Opponents PASSING Pastorini	290	10 5 1 6 7 1 1 386 576	13 9 6 -2 -3 1388 2410 Cmp	1.5 0.9 -2.0 -3.0 3.6 4.2 Pc	3 -2 -3 52 53t Ya	i <mark>rds</mark> 482	Yds/Att 5.11	5	17		50	30/313	49	9.0
Willis Gresham Robinson Pastorini Amundson Thomas Burrough Alston Dickey Jolley Hinton A. Johnson Oilers Opponents		10 5 1 6 7 1 1 386 576	13 9 6 -2 -3 1388 2410	1.5 0.9 -2.0 -3.0 3.6 4.2	3 -2 -3 52 53t Ya	ırds))))) Yds/Att		17				49	
Willis Gresham Robinson Pastorini Amundson Thomas Burrough Alston Dickey Jolley Hinton A. Johnson Oilers Opponents PASSING Pastorini Dickey	290 120	10 5 1 6 7 1 1 386 576	13 9 6 -2 -3 1388 2410 Cmp 154 71	1.5 0.9 -2.0 -3.0 3.6 4.2 Pc 53.1 59.2	3 -2 -3 52 53t Ya	urds 482 888	Yds/Att 5.11 7.40	5 6	17 10		50 66t	30/313 13/138	49 64	9.0 4.2
Willis Gresham Robinson Pastorini Amundson Thomas Burrough Alston Dickey Jolley Hinton A. Johnson Oilers Opponents PASSING Pastorini Dickey Willis	290 120 1	10 5 1 6 7 1 1 386 576	13 9 6 -2 -3 1388 2410 Cmp 154 71 0	1.5 0.9 -2.0 -3.0 3.6 4.2 Pc 53.1 59.2	3 -2 -3 52 53t Ya	urds 482 888 0	Yds/Att 5.11 7.40 0.0	5 6 0	17 10 0		50 66t 0	30/313 13/138 00	49 64 39	9.0 4.2 9.6
Willis Gresham Robinson Pastorini Amundson Thomas Burrough Alston Dickey Jolley Hinton A. Johnson Oilers Opponents PASSING Pastorini Dickey	290 120	10 5 1 6 7 1 1 386 576	13 9 6 -2 -3 1388 2410 Cmp 154 71	1.5 0.9 -2.0 -3.0 3.6 4.2 Pc 53.1 59.2	3 -2 -3 52 53t Ya 1 2 0 0 0 0 0 0 0 0 0 0 0 0 0 0 0 0 0 0	urds 482 888	Yds/Att 5.11 7.40	5 6	17 10 0 27		50 66t	30/313 13/138	49 64 39 53	9.0 4.2

USUAL STARTING LINEUP OFFENSE Ken Burrough (00) Tom Funchess (66) WR LT Solomon Freelon (69) C RG Sam Gruneisen (57) Al Jenkins (60) Elbert Drungo (75) Levert Carr (63) ΤE Mack Alston (82) Billy Parks (20) WR Dan Pastorini (7) Lynn Dickey (10) Bob Gresham (36) Fred Willis (44) RB FB **DEFENSE** Tody Smith (10) LE Al Cowlings (76) John Matuszak (78) LT RT RE Elvin Bethea (65) Floyd Rice (85) LLB Ralph Cindrich (55) Gregg Bingham (54) Guy Roberts (56) Zeke Moore (22) RLB LCB Willie Alexander (19) SS FS Jeff Severson (37) Bob Atkins (48) Joe Blahak (27) **SPECIALISTS** Skip Butler (2) Skip Butler (2) Dan Pastorini (7) Pro Bowl **GM:** Sid Gillman; **Head Coach:** Bill Peterson (first five games), Sid Gillman (last nine games) **Asst. Coaches:** Bruce Beatty (DL), Andy Bourgeois (ST), Garland Boyette (special assignments), Lew Carpenter (WR), Earnel Durden (off. backs), King Hill (QB), Joe Madro (OL), Burnie Miller (DB), Larry Peccatiello (LB)

AFC EAST	w	L	т	Pct
Miami	12	2	0	.857
Buffalo	9	5	0	.643
New England	5	9	Ö	.357
Baltimore	4	10	0	.286
N.Y. Jets	4	10	Ö	.286
AFC CENTRAL	W	L	Т	Pct
Cincinnati	10	4	0	.714
* Pittsburgh	10	4	0	.714
Cleveland	7	5	2	.571
Houston	1	13	0	.071
AFC WEST	W	L	Т	Pct
Oakland	9	4	1	.679
Denver	7	5	2	.571
Kansas City	7	5	2	.571
0 0:				
San Diego NATIONAL FOOT	2 BALL C	11 ONFERE	1 NCE ST	.179 ANDIN
NATIONAL FOOT	_	ONFERE		ANDING
NATIONAL FOOT	BALL C	ONFERE L	NCE ST	ANDING Pct
NATIONAL FOOT NFC EAST Dallas	BALL Co	ONFERE L 4	NCE ST	ANDING Pct .714
NATIONAL FOOT NFC EAST Dallas * Washington	W 10 10	ONFERE L 4 4	NCE ST	ANDING Pct .714 .714
NATIONAL FOOT NFC EAST Dallas	BALL Co	ONFERE L 4	NCE ST	Pct .714 .714 .393
NATIONAL FOOT NFC EAST Dallas * Washington Philadelphia St. Louis	W 10 10 5	ONFERE L 4 4 8	T 0 0 1	ANDING
NATIONAL FOOT NFC EAST Dallas * Washington Philadelphia	W 10 10 5 4	DNFERE L 4 4 8 9	T 0 0 1 1 1	Pct .714 .714 .393 .321
NATIONAL FOOT NFC EAST Dallas * Washington Philadelphia St. Louis N.Y. Giants	W 10 10 5 4	DNFERE L 4 4 8 9 11	T 0 0 1 1 1 1 1	Pct .714 .714 .393 .321 .179 Pct
NATIONAL FOOT NFC EAST Dallas * Washington Philadelphia St. Louis N.Y. Giants	W 10 10 5 4 2	DNFERE L 4 4 8 9 11 L	T 0 0 1 1 1 1 T	Pct .714 .714 .393 .321 .179 Pct
NATIONAL FOOT NFC EAST Dallas * Washington Philadelphia St. Louis N.Y. Giants NFC CENTRAL Minnesota	W 10 10 5 4 2 W 12	DNFERE L 4 4 8 9 11 L 2	T 0 0 1 1 1 T 0 0	Pct .714 .714 .393 .321 .179 Pct
NATIONAL FOOT NFC EAST Dallas * Washington Philadelphia St. Louis N.Y. Giants NFC CENTRAL Minnesota Detroit	BALL CO W 10 10 5 4 2 W 12 6	DNFERE L 4 4 8 9 11 L 2 7	T 0 0 1 1 T 0 1 1	Pct .714 .714 .393 .321 .179 Pct .857 .464
NATIONAL FOOT NFC EAST Dallas * Washington Philadelphia St. Louis N.Y. Giants NFC CENTRAL Minnesota Detroit Green Bay Chicago NFC WEST	BALL C W 10 10 5 4 2 W 12 6 5	DNFERE L 4 4 8 9 11 L 2 7 7 11 L	T 0 0 1 1 T 0 1 2	Pct .714 .714 .393 .321 .179 Pct .857
NATIONAL FOOT NFC EAST Dallas * Washington Philadelphia St. Louis N.Y. Giants NFC CENTRAL Minnesota Detroit Green Bay Chicago NFC WEST Los Angeles	W 10 10 5 4 2 W 12 6 5 3 W 12	DNFERE L 4 4 8 9 11 L 2 7 7 11 L 2	T 0 0 1 1 1 T 0 0 1 2 0 T 0	Pct .714 .393 .321 .179 Pct .857 .464 .429 .214 Pct .857
NATIONAL FOOT NFC EAST Dallas * Washington Philadelphia St. Louis N.Y. Giants NFC CENTRAL Minnesota Detroit Green Bay Chicago NFC WEST Los Angeles Atlanta	W 10 10 5 4 2 W 12 6 5 3 W 12 9	Note 1	T 0 0 1 1 T 0 1 2 0 T 0 0 0 0 0	Pct .714 .714 .393 .321 .179 Pct .857 .464 .429 .214
NATIONAL FOOT NFC EAST Dallas * Washington Philadelphia St. Louis N.Y. Giants NFC CENTRAL Minnesota Detroit Green Bay Chicago NFC WEST Los Angeles	W 10 10 5 4 2 W 12 6 5 3 W 12	DNFERE L 4 4 8 9 11 L 2 7 7 11 L 2	T 0 0 1 1 1 T 0 0 1 2 0 T 0	Pct .714 .393 .321 .179 Pct .857 .464 .429 .214 Pct .857

History Tennessee Titans 2018 Media Guide

1972 SEASON (1-13 REGULAR SEASON, O-O PLAYOFFS) · 4TH PLACE AFC CENTRAL

					3 / L	DIF:	<u> </u>	ш	11-11
DATE	OPPO	ONENT	г	sc	ORE	W/L		ATT	į F
Sep. 17	at De				17-30	L	51	,656	Ī
Sep. 24	at Mia	ami		•	13-34	L	77	,821	١
Oct. 1	NY J	ETS		2	26-20	W	51	,423	5
Oct. 9	OAKL	LAND			0-34	L	51	,378	5
Oct. 15	at Pit	tsburgh	ì		7-24	L	42	,929	E
Oct. 22	CLE	/ELAN	D	•	17-23	L	38	,113	F
Oct. 29	at Cir	ncinnat	i		7-30	L	59	,409	J
Nov. 5	at Cle	eveland	d		0-20	L	61	,985	(
Nov. 12	PHIL	ADELF	PHIA	-	17-18	L	34	,175	F
Nov. 19	GRE	EN BA	Y		10-23	L	41	,752	F
Nov. 26		n Dieg	0		20-34	L	46	,289	E
Dec. 3	at Atla			•	10-20	L		,850	
Dec. 10		SBURG			3-9	L		,528	F
Dec. 17	CINC	INNAT	1	1	17-61	L	32	,482	F
					TITAN	S		ОРР	1
Total First D	owns				18			263	(
Rushing					8	0		147	(
Passing					8	8		100	
Penalty					1	5		16	<u> </u>
3rd Dow		de/Att			49/18			/185	1
3rd Dow					26.			40.5	(
4th Dowr		de/Att			1/				E
4th Dowr					25.				1
Possession .	_				42:5			7:09	9
Total Net Yar		_			319			1734	(
Avg. Per		е			227.		3	38.1	
Total Pla					81			894	!
Avg. Per					3.			5.3	
Net Yards Ru					151			2591	1 5
Avg. Per		Ħ			108.		1	85.1	
Total Rus		•			39 167			546 2143	1
Net Yards Pa Avg. Per					167 119.			53.1	1
Sacked/					45/37			/172	
Gross Ya		LUSI			204			2315	ľ
Att./Com					375/18			/174	'
Completi		+			48.			53.7	1
Had Inte					2			6	6
Punts/Avera		u			85/41.		61/	42.1	`
Net Punting					85/41. 85/36.			42.1 36.8	1
Penalties/Ya					66/58			36.6 /741	F
Fumbles/Bal		ŀ			30/1			9/18	E
Touchdowns		•				8	_	40	
Rushing						7		23	
Passing					1			12	
Returns						1		5	lì
rtotamo								Ü	
BY PERIODS	3	1	2		3	4 0	T	PTS	1
Oilers		17	47			54	0	164	
Opponents		81	99	,	3 12	27	0	380	'
SCORING	TD	RU	PA	RT	PAT	FG	S	TP	يا ا
S. Butler	0	0	0	0	15/16	12/19	0	51	
Burrough	4	0	4	0			0	24	1
Robinson LG	3	3	0	0			0	18	(
Robinson TM	3	3	0	0			0	18	- (
Joiner TM	2	0	2	0			0	12	
Pastorini	2	2	0	0			0	12	1
Rodgers	2	2	0	0			0	12	(
Willis LG	2	0	2	0			0	12	(
Willis TM	2	0	2	0			0	12	-
Beirne	1	0	1	0			0	6	(
Dawson	1	0	1	0			0	6	(
Walsh TM	1	0	0	1			0	6	1
Moseley	0	0	0	0	2/2	1/2	0	5	(
Oilers	18	7	10	1	17/18	13/21	0	164	Ι.
Opponents	40	23	12	5	39/40	33/40	1	380	1
RUSHING			No	Yd	s A	/g L	g	TD	
Willis LG			134	46			3	0	'
Willis TM			92	33			3	0	
Robinson LG			107	44		.2 30		3	ī
Robinson TM			86	35		.1 30		3	'
Pastorini			38	20			7	2	
Rodgers			71	20			4	2	
Granger			42	17			4	0	
R. Holmes			43	17			8	0	
Walsh TM			8				4	0	
A. Johnson			11				7	0	
Joiner TM			2				9	0	
Baker			1				9	0	
Nix			3				5	0	
Oilers			397	151			3	7	
Opponents			546	259		.7 66		23	
								-	1
PASSING		Att	(Cmp			'ards	Yo	ds/A
Pastorini		299		144	48	3.2	1711		5.7
Nix		63		33		2.4	287		4.5
Baker		10		4		0.0	47		4.7
Millie I G		1		1		5.0	16		4.0

-13 REGUL	AR	SEAS	ON,	0-0 F	PLAYU	JFFS.	• 4T
RECEIVING			No	Yds	Avg	Lg	TD
Willis LG			45	297	6.6	27	2
Willis TM			36	251	7.0	27	2
Smith G			30	316	10.5	25	0
Smith TM			20	218	10.9	24	0
Burrough			26	521	20.0	80t	4
Reed			19	251	13.2	29	0
Joiner TM			16	306	19.1	82t	2
Granger			15	74	4.9	20	0
Robinson LG			14	112	8.0	24	0
Robinson TM			14	112	8.0	24	0
Beirne			7	95	13.6	19	1
Dawson			6	78	13.0	20	1
Rodgers			6	61	10.2	15	0
R. Holmes			6	32	5.3	13	0
A. Johnson			6	24	4.0	16	0
Walsh TM			4	22	5.5	16	0
Oilers			181	2045	11.3	82t	10
Opponents			174	2315	13.3	68t	12
INTERCEPTION	ONS		No	Yds	Avg	Lg	TD
Atkins			2	37	18.5	34	0
Charles			2	6	3.0	6	0
B. Johnson			1	34	34.0	34	0
Alexander			1	16	16.0	16	0
Oilers			6	93	15.5	34	0
Opponents			23	319	13.9	63t	3
PUNTING	No	Yds	Avg				Lg B
Pastorini	82	3381	41.2				63 1
S. Butler Oilers	85	105 3486	35.0 41.0				47 0 63 1
Opponents	61	2569	42.1				60 2
PUNT RETUR	RNS	No	FC	Yds	Avg	Lg	TD
Houston		25	7	148	5.9	33	0
Moore		7	2	15	2.1	19	0
A. Johnson		2	1	0	0.0	0	0
Oilers		34	10	163	4.8	33	0
Opponents		31	27	299	9.6	85t	1
KICKOFF RE	TURI	NS	No	Yds	Avg	Lg	TD
Rodgers			17	335	19.7	32	0
B. Johnson			13	230	17.7	29	0
Jolley			11	267	24.3	43	0
A. Johnson			7	154	22.0	28	0
Cole TM			2	41	20.5	21	0
R. Holmes			2	39	19.5	21	0
Granger			1 1	5	5.0	5	0
Moore			54	22	22.0	22	0
Oilers Opponents			28	1093 547	20.2 19.5	43 78	0 0
FIELD GOAL	s		1-19	20-29	30-39	40-49	50+
S. Butler			3/3	3/5	3/4	3/6	0/1
Moseley			0/0	1/1	0/0	0/1	0/0
Oilers			3/3	4/6	3/4	3/7	0/1
Opponents S. Butler: () () (120	G, 20G,	8/8 20G, 1	8/9 2G) (24	11/13 B, 42B)	4/8 () (46G	2/2) (47N)
() (43N, 38G) (27G) Moseley: (41) Opponents: (N, 20 (15G,	G) () () 29G, 4	() () () (0G) () (() () () () (8G, 320	() () () () G) (49N,	46G, 3	5G)
(35N, 28G) (4 32G) (22N, 33 (32N, 27G, 16	3G, 52	2G, 22G	, 12G,	38G, 20	0G) () (4	8N, 310	3, 11G)

CKS

ords not available

ers 24.0, Opponents 45.0

CKLES (Solo-Assists-Total)

ords not available

PASSING	Att	Cmp	Pct	Yards	Yds/Att	TD	Int	Lg	Sk/Yds	Rating
Pastorini	299	144	48.2	1711	5.72	7	12	82t	37/310	57.1
Nix	63	33	52.4	287	4.56	3	6	19	6/45	41.0
Baker	10	4	40.0	47	4.70	0	4	18	2/17	15.4
Willis LG	4	1	25.0	16	4.00	0	1	16	0/0	4.2
Willis TM	3	0	0.0	0	0.00	0	1	0	0/0	0.0
Oilers	375	181	48.3	2045	5.45	10	23	82t	45/372	48.4
Opponents	324	174	53.7	2315	7.15	12	6	68t	24/172	81.2

USUAL STARTING LINEUP OFFENSE

O1 1 E140	OL .
WR	Charlie Joiner (18)
	Dave Smith (87)
LT	Tom Funchess (66)
LG	Tom Regner (60)
С	Calvin Hunt (51)
RG	Ron Saul (64)
RT	Levert Carr (63)

TE Alvin Reed (89) Ken Burrough (00) WR QB Dan Pastorini (7) RB Paul Robinson (18) FΒ

Fred Willis (44) Hoyle Granger (30)

DEFENSE

Pat Holmes (79) LE LT Mike Tilleman (78) RT Leo Brooks (73) RE Elvin Bethea (65) Floyd Rice (85) LLB Ron Pritchard (58) Garland Boyette (52) RLB Phil Croyle (59) George Webster (90) LCB Willie Alexander (19) RCB Benny Johnson (33) Ken Houston (29) John Charles (25) SS FS

SPECIALISTS

Skip Butler (2) Dan Pastorini (7)

Pro Bowl

(DL)

GM: John Breen; Head Coach: Bill Peterson Asst. Coaches: Don Breaux (off. backs), Dan Henning (QB/WR), King Hill (special assignments), Joe Madro (OL), Larry Peccatiello (LB), Jackie Simpson (DB), Jerry Smith

AMERICAN FOOTBALL CONFERENCE STANDINGS AFC EAST Pct 1.000 Miami 14 0 0

N.Y. Jets 0 .500 Baltimore 5 9 0 .357 Buffalo .321 New England .214 AFC CENTRAL W Pct Pittsburgh
* Cleveland 11 Ω 786 3 10 0 .714 Cincinnati .571 Houston 13 0 .071 AFC WEST w Pct L Oakland 10 .750 Kansas City 0 .571 Denver 5 9 0 357 San Diego .321

NATIONAL FOOTBALL CONFERENCE STANDINGS

NEC ENST	VV			FUL
Washington	11	3	0	.786
* Dallas	10	4	0	.714
N.Y. Giants	8	6	0	.571
St. Louis	4	9	1	.321
Philadelphia	2	11	1	.179
NFC CENTRAL	W	L	Т	Pct
Green Bay	10	4	0	.714
Detroit	8	5	1	.607
Minnesota	7	7	0	.500
Chicago	4	9	1	.321
NFC WEST	W	L	Т	Pct
San Francisco	8	5	1	.607
Atlanta	7	7	0	.500
Los Angeles	6	7	1	.464
New Orleans	2	11	1	.179

* Wild Card for Playoffs

NEC EAST

1971 SEASON (4-9-1 REGULAR SEASON, 0-0 PLAYOFFS) - 3RD PLACE AFC CENTRAL

,																
DATE		ONEN		SCO		W/L		ATT	RECEIVING			No	Yds	Avg	Lg	TD
Sep. 19		eveland			-31	L		,387	Beirne			38	550	14.5	40	1
Sep. 26		SAS CI			5-20	L		,498	Joiner			31	681	22.0	70t	7
Oct. 3		ORLE			3-13	Т		,966	Reed			25	408	16.3	36	1
Oct. 10		ashingt	on		3-22	L		,041	Burrough			25	370	14.8	62t	1
Oct. 17	DETI				'-31	L		,885	Campbell	_		20	179	9.0	24	0
Oct. 24		tsburg			-23	L		,872	R. Holmes Lo			19	154	8.1	22	0
Oct. 31		INNAT			0-6	W		,947	R. Holmes TI	VI		17	138	8.1	22	0
Nov. 7		w Eng	land		-28	L		,155	Post LG			9	112	12.4	28	1
Nov. 14		akland			-41	L		,705	Post TM			5	66	13.2	28	0
Nov. 21		ncinnat			3-28	L		,390	Dawkins TM			9	53	5.9	13	0
Nov. 28		/ELAN			-37	L		,921	Frazier TM			8	113	14.1	33	0
Dec. 5		SBURG	ЭH		9-3	W		,778	Walsh			6	36	6.0	16	1
Dec. 12	at Bu)-14	W		3,107	Sledge			6	32	5.3	10	1
Dec. 19	SAN	DIEGO)	49	-33	W	35	,959	Richardson			4	17	4.3	9	0
									Oilers			194	2643	13.6	70t	12
				1	TITANS			OPP	Opponents			180	2416	13.4	64	11
Total First D					201			237								
Rushing					62			117	INTERCEPT	IONS		No	Yds	Avg	Lg	TD
Passing					117			97	Houston			9	220	24.4	48t	4
Penalty					22			23	Charles			5	94	18.8	51	0
3rd Dow					52/177		65	/194	Alexander			4	74	18.5	36	0
3rd Dow	n Pct.				29.4			33.5	Moore			3	29	9.7	26	0
4th Dow	n: Ma	de/Att			2/4			2/4	Atkins			1	25	25.0	25t	1
4th Dow	n Pct.				50.0			50.0	Brooks			1	14	14.0	14	0
Possession	Avg.				30:00		3	0:00	Oilers			23	456	19.8	51	5
Total Net Ya	rds				3515		;	3795	Opponents			37	505	13.6	59t	3
Avg. Pe	r Gam	е			251.1		2	71.1								
Total Pla	ays				815			880	PUNTING	No	Yds	Avg	y Net	t TB	In Lg	ј В
Avg. Pe					4.3			4.3	Pastorini	75	3044	40.6			0 62	
Net Yards R		g			1106			1723	Oilers	75	3044	40.6	34.9	6	0 62	
Avg. Pe					79.0			23.1	Opponents	76	3210	42.2			0 63	
Total Ru					361			489		-					. 30	-
Net Yards P		q			2409			2072	PUNT RETU	RNS	No	FC	Yds	Avg	Lg	TD
Avg. Pe					172.1			48.0	Houston		16	4	91	5.7	15	0
Sacked/					31/234			/344	Cole		14	15	107	7.6	31	0
Gross Y		Loot			2643			2416	Rice		2	0	0	0.0	0	0
Att./Con				Δ	123/194			/180	Moore		0	1	0			0
Complet		~t			45.9		00-	50.8	Richardson		0	1	0			0
Had Inte					37			23	Oilers		32	21	198	6.2	31	
Punts/Avera		Ju			75/40.6		76	42.2	Opponents		39	12	304	7.8	34	0
Net Punting					75/34.9			37.0	Opponents		39	12	304	7.0	34	U
Penalties/Ya					91/856			/916	KICKOEE DE	ETLIDA	ie.	No	Yds	Avg	La	TD
Fumbles/Ba					24/14			31/14	Cole	LIUKI	13	32	834	26.1	Lg 45	0
		·			24/14		3	37	R. Holmes Lo	_		12	300	25.0	43	0
Touchdown																
Rushing					10			22	R. Holmes TI	VI		5	129	25.8	29	0
Passing					12			11	Moore			10	214	21.4	28	0
Returns					7			4	Burrough			8	157	19.6	30	0
DV DEDICE	_							пто	Post LG			5	116	23.2	37	0
BY PERIOD	5	_1_	2	3	4			PTS	Bergey LG			1	15	15.0	15	0
Oilers		29	72	64				251	Joiner			1	25	25.0	25	0
Opponents		78	110	44	98	0)	330	Rice			1	0	0.0	0	0
									Richardson			1	26	26.0	26	0
SCORING	TD	RU	PA	RT	PAT	FG	S	TP	Walsh			11	24	24.0	24	0
Moseley	0	0	0		25/27	16/26	0	73	Oilers			59	1409	23.9	45	0
Joiner	7	0	7	0			0	42	Opponents			41	862	21.0	71	0
Houston	5	0	0	5			0	30								
R. Holmes T		4	0	0			0	24	FIELD GOAL	_S	1		20-29	30-39	40-49	50+
Pastorini	3	3	0	0			0	18	Moseley			0/0	8/9	2/4	6/10	0/3
Dawkins TM	2	2	0	0			0	12	Beck			1/1	0/0	0/1	0/0	0/0
Atkins	1	0	0	1			0	6	Oilers			1/1	8/9	2/5	6/10	0/3
Beirne	1	0	1	0			0	6	Opponents			9/9	4/7	6/9	4/8	1/2
Boyette	1	0	0	1			0	6								
Burrough	1	0	1	0			0	6	Moseley: () () (60N	l, 22G, 4	14G) (5	54N, 420	G, 25G)	(27N) (47	В,
Campbell	1	1	0	0			0	6	24G) (47N, 4	2G) (3	7N, 250	3, 41G) () (370	3, 26G)	(27G) (44I	N,
Post LG	1	0	1	0			0	6	48N, 25G, 37	'G, 25	G) (38N	, 52N,	44G, 44	4G) ()		
Reed	1	0	1	0			0	6	Beck: (37N)							
Sledge	1	0	1	0			0	6	Opponents:						14G, 37G))
Walsh	1	0	1	Ō			0	6	(33N, 47N, 1							
Beck	0	0	0	0	1/2	1/2	0	4	12G) (27N, 3							
Oilers	29	10	12		26/29	17/28	0	251	35G,39G) (1					,	- / (/ (,
Opponents	37	22	11		36/37	24/35	ō	330		, ()	(,	,	-,			
									SACKS							
RUSHING			No	Yds	Avg	Lg		TD	records not a	vailab	le					
R. Holmes L	G		112	323				4	Oilers 37.0,			1.0				
R. Holmes T			91	288				4								
Campbell			96	259				1	TACKLES (S	iolo-A	ssists-	Total)				
Pastorini			26	140				3	records not a			,				
Dawkins TM			42	135				2			-					
Walsh			38	129				0								
Post LG			40	86				0								
Post TM			22	42				0								
Sledge			24	74				0								
Richardson			17	33				0								
Dickey			17	33 4				0								
			2	2				0								
Hopkins																
C. Johnson			201	1106				10								
Oilers			361	1106				10								
Opponents			489	1723	3.5	301		22								
PASSING		Att		Cmp	Pct	t Ya	ards	Yo	s/Att TE)	Int		Lg	Sk/Yds	Ratin	q
Pastorini		270		127	47.0		702			7	21		62t	20/152		_
C. Johnson		94		46	48.9		592			3	7		70t	8/61		
		57		19	33.3		315)	9		42	3/21		
DICKEA					100.0		34			2	0		20t	0/0		
Dickey Campbell		2		/											176	
Campbell		2 423		2 194												
Campbell Oilers		423		194	45.9) 2	643		6.25 12	2	37		70t	31/234	39.	.3
Campbell) 2				2					39.	.3

USUAL STARTING LINEUP OFFENSE Jim Beirne (81) WR Gene Ferguson (74) LT Bob Young (56) Walt Suggs (76) Jerry Sturm (62) С RG Elbert Drungo (75) Sam Walton (77) ΤE Alvin Reed (89) Willie Frazier (83) WR Charlie Joiner (18) QB Dan Pastorini (7) Charley Johnson (12) Woody Campbell (35) Robert Holmes (39) RB Joe Dawkins (34) DEFENSE Pat Holmes (79) LT RT Mike Tilleman (78) Ron Billingsley (82) Elvin Bethea (65) LLB George Webster (90) Garland Boyette (52) Ron Pritchard (58) MLB RLB Zeke Moore (22) Willie Alexander (19) Benny Johnson (33) **Ken Houston (29)** RCB SS FS John Charles (25) **SPECIALISTS** Mark Moseley (11) Dan Pastorini (7)

GM: John Breen; Head Coach: Ed Hughes Asst. Coaches: George Dickson (LB/ST), Burnie Miller (DB), Fran Polsfoot (WR), Walt Schlinkman (off. backs), Walt Yowarsky (DL), Ernie Zwahlen (OL)

Pro Bowl

AMERICAN FOOT	BALL C	ONFERE	NCE ST	ANDINGS
AFC EAST	w	L	Т	Pct
Miami	10	3	1	.769
* Baltimore	10	4	0	.714
New England	6	8	0	.429
N.Y. Jets	6	8	0	.429
Buffalo	1	13	0	.071
AFC CENTRAL	W	L	Т	Pct
Cleveland	9	5	0	.643
Pittsburgh	6	8	0	.429
Houston	4	9	1	.308
Cincinnati	4	10	0	.286
AFC WEST	W	L	Т	Pct
Kansas City	10	3	1	.769
Oakland	8	4	2	.667
San Diego	6	8	0	.429
Denver	4	9	1	.308
NFC EAST	w	L	т	Pct
Dallas	11	3	0	.786
* Washington	9	4	1	.692
Philadelphia	6	7	1	.462
St. Louis	4	9	1	.308
N.Y. Giants	4	10	0	.286
NFC CENTRAL	w	I	Ť	Pct
Minnesota	11	3	0	.786
Detroit	7	6	1	.538
Chicago	6	8	0	.429
Green Bay	4	8	2	.333
NFC WEST	w	Ľ	Ť	Pct
San Francisco	9	5	0	.643
Los Angeles	8	5	1	.615
Atlanta	7	6	1	.538
New Orleans	4	8	2	.333
* Wild Card for Playo	ffs			

1970 SEASON (3-10-1 REGULAR SEASON, 0-0 PLAYOFFS) · 4TH PLACE AFC CENTRAL

DATE	OPPON	JENT	SCC	ORE	W/L	ATT	RECEIVING		No	Yds	Avg	Lg	TD
Sep. 20	at Pittsb			19-7	W	45,538	Reed		47	604	12.9	34	2
Sep. 27	MIAMI			0-20	L	39,840	LeVias		41	529	12.9	63t	5
Oct. 4	at Cinci	nnati		0-13	W	55,094	Richardson		34	381	11.2	67	1
Oct. 11	BALTIM		20	0-24	L	48,050	Joiner		28	416	14.9	87t	3
Oct. 18	PITTSB		_	3-7	L	42,799	Haik		17	190	11.2	35	0
Oct. 25	at San I			1-31	T	41,427	Beirne		16	216	13.5	25	1
Nov. 1 Nov. 8	at St. Lo at Kans			0-44 9-24	L	47,911	Dawkins Campbell		15 15	94 78	6.3 5.2	17 10	0
Nov. 6		RANCISC		9-24 0-30	Ĺ	49,810 43,040	Hopkins		14	142	10.1	43	0
Nov. 22	at Cleve			4-28	Ĺ	74,723	Granger		11	118	10.7	22	0
Nov. 29	DENVE			1-21	w	35,733	Oilers			2768	11.6	87t	12
Dec. 7	CLEVE			0-21	Ĺ	50,582	Opponents			2851	17.4	80t	25
Dec. 13	CINCIN	INATI	20	0-30	L	34,435							
Dec. 20	at Dalla	IS	10	0-52	L	50,504	INTERCEPTIO	NS	No	Yds	Avg	Lg	TD
							Moore		6	85	14.2	32	0
				TITANS		OPP	Houston		3	32	10.7	9	0
Total First				232		227	Peacock		3	24	8.0	12	0
Rushin				88 126		85 115	Mitchell Pritchard		2	35 28	17.5 14.0	35 17	0
Passing Penalty				18		27	Boyette		1	18	18.0	18	0
	, wn: Made	/Att		91/225		78/200	Atkins		1	7	7.0	7	0
3rd Do		,,,,,,,,,,,,,,,,,,,,,,,,,,,,,,,,,,,,,,,		40.4		39.0	Domres		Ö	13		13	0
	vn: Made	/Att		2/6		2/3	Oilers		18	242	13.4	35	0
4th Do	wn Pct.			33.3		66.7	Opponents		23	334	14.5	45t	2
Possession	n Avg.			38:34		17:09							
Total Net Y				4062		4398		No Yds	Avg			In Lg	
	er Game			290.1		314.1		84 3559	42.4			0 73	
Total P				922		840		84 3559	42.4			0 73	
Avg. Pe				4.4		5.2	Opponents	77 3419	44.4	39.5	6	0 71	1 0
Net Yards F	Rushing er Game			1556 111.1		1793 128.1	PUNT RETURN	NS No	FC	Yds	Avg	Lg	TD
Total R				419		466	LeVias	25	8	213	8.5	33	0
Net Yards F				2506		2605	Richardson	10	7	30	3.0	33 11	0
	er Game			179.0		186.1	Houston	4	1	13	3.3	6	0
	l/Yards Lo	ost		33/262		30/246	Beirne	1	0	1	1.0	1	0
Gross \	Yards			2768		2851	Dawkins	1	0	0	0.0	0	0
Att./Co				470/238		344/164	Oilers	41	16	257	6.3	33	0
	etion Pct.			50.6		47.7	Opponents	52	16	441	8.5	38	0
	ercepted			23		18	WOWEE DET						
Punts/Aver				84/42.4		77/44.4	LeVias	URNS	No	Yds	Avg	Lg 27	TD_
Net Punting Penalties/Y				84/35.7 78/833		77/39.5 76/833	B. Johnson		26 15	598 320	23.0 21.3	37 40	0
Fumbles/B				26/15		22/8	Moore		7	190	27.1	45	0
Touchdow				23		44	Davis		2	0	0.0	0	Ö
Rushin				10		16	Drungo		1	25	25.0	25	0
Passing				12		25	Granger		1	0	0.0	0	0
Returns							Ulam Library				~~ ~	00	
Retuins	S			1		3	Hopkins		1	20	20.0	20	0
							Lewis		1	15	15.0	15	0
BY PERIOD	os		2 3	3 4		PTS	Lewis Reed		1 1	15 0	15.0 0.0	15 0	0
BY PERIOD Oilers	os 4	9 5	7 50	3 <u>4</u>		PTS 217	Lewis Reed Oilers		1 1 55	15 0 1168	15.0 0.0 21.2	15 0 45	0 0 0
BY PERIOD	os 4		7 50	3 <u>4</u>		PTS 217	Lewis Reed		1 1	15 0	15.0 0.0	15 0	0
BY PERIOD Oilers Opponents	OS 4	19 5 51 9	7 50 2 89	3 4 0 61 0 120) (PTS 0 217 0 352	Lewis Reed Oilers Opponents	. 1	1 1 55 32	15 0 1168 741	15.0 0.0 21.2 23.2	15 0 45 35	0 0 0 0
BY PERIOD Oilers	OS 4	9 5	7 50	3 <u>4</u>		PTS 217	Lewis Reed Oilers	1	1 1 55 32	15 0 1168	15.0 0.0 21.2	15 0 45	0 0 0
BY PERIOD Oilers Opponents	OS 4 5 5	19 5 51 9 RU PA	7 50 2 89 RT	B 4 D 61 D 120	FG (PTS 0 217 0 352 S TP	Lewis Reed Oilers Opponents FIELD GOALS	1	1 55 32	15 0 1168 741 20-29	15.0 0.0 21.2 23.2 30-39	15 0 45 35	0 0 0 0
BY PERIOD Oilers Opponents SCORING Gerela	DS 4 5 5 0 5 3	19 5 1 9 10 0 0 0 0 5 3 0	7 50 2 89 RT 0	B 4 D 61 D 120	FG (T PTS D 217 D 352 S TP 0 77 0 30 0 18	Lewis Reed Oilers Opponents FIELD GOALS Gerela	. 1	1 55 32 1-19 2 5/5	15 0 1168 741 20-29 4/5	15.0 0.0 21.2 23.2 30-39 6/8	15 0 45 35 40-49 3/14	0 0 0 0 50+
BY PERIOD Oilers Opponents SCORING Gerela LeVias Hopkins Joiner	DS 4 5 5 5 5 5 5 5 5 5 5 5 5 5 5 5 5 5 5	19 5 11 9 10 0 0 0 0 5 3 0 0 3	7 50 2 89 RT 0 0 0	B 4 D 61 D 120	FG (T PTS 2 217 352 S TP 0 77 0 30 0 18 0 18	Lewis Reed Oilers Opponents FIELD GOALS Gerela Oilers Opponents		1 55 32 1-19 5/5 5/5 1/1	15 0 1168 741 20-29 4/5 4/5 2/6	15.0 0.0 21.2 23.2 30-39 6/8 6/8 7/9	15 0 45 35 40-49 3/14 3/14 3/10	0 0 0 0 50+ 0/0 0/0 1/4
BY PERIOD Oilers Opponents SCORING Gerela LeVias Hopkins Joiner Richardson	DS 4 5 5 5 3 3 3 3 3	RU PA 0 0 0 0 5 3 0 3 2 1	7 50 2 89 RT 0 0 0 0	B 4 D 61 D 120	FG (F PTS 217 352 S TP 0 77 0 30 0 18 0 18 0 18	Lewis Reed Oilers Opponents FIELD GOALS Gerela Oilers Opponents Gerela: (46N, 8	3G) (10G) (2	1 1 55 32 1-19 2 5/5 5/5 1/1	15 0 1168 741 20-29 4/5 4/5 2/6	15.0 0.0 21.2 23.2 30-39 6/8 6/8 7/9	15 0 45 35 40-49 3/14 3/10 48N, 27G	0 0 0 0 50+ 0/0 0/0 1/4 , 9G)
BY PERIOD Oilers Opponents SCORING Gerela LeVias Hopkins Joiner Richardson Dawkins	OS 4 5 5 0 5 3 3 3 3 2	RU PA 0 0 0 0 5 3 0 3 2 1 2 0	7 50 2 89 RT 0 0 0 0 0	B 4 D 61 D 120	FG (F PTS 217 352 S TP 0 77 0 30 0 18 0 18 0 18 0 12	Lewis Reed Oilers Opponents FIELD GOALS Gerela Oilers Opponents Gerela: (46N, 8 (40N, 34G) (46I	3G) (10G) (2 N, 48B, 49N	1 1 55 32 1-19 5/5 5/5 1/1 28G, 37 I, 48N,	15 0 1168 741 20-29 4/5 4/5 2/6 (G) (42N 18G) (3	15.0 0.0 21.2 23.2 30-39 6/8 6/8 7/9 N, 40B, 32N) (27	15 0 45 35 40-49 3/14 3/10 48N, 27G 7N, 38G, 1	0 0 0 0 50+ 0/0 0/0 1/4 , 9G)
BY PERIOD Oilers Opponents SCORING Gerela LeVias Hopkins Joiner Richardson Dawkins Reed	OS 4 5 5 0 5 3 3 3 2 2 2	RU PA 0 0 0 0 5 3 0 3 2 1 2 0 0 2	RT 0 0 0 0 0 0 0 0 0 0 0 0 0 0 0 0 0 0 0	B 4 D 61 D 120	FG (PTS 217 352 S TP 0 77 0 30 0 18 0 18 0 18 0 12 0 12	Lewis Reed Oilers Opponents FIELD GOALS Gerela Oilers Opponents Gerela: (46N, 8 (40N, 34G) (46f 48G) (26G, 26G	3G) (10G) (2 N, 48B, 49N	1 1 55 32 1-19 5/5 5/5 1/1 28G, 37 I, 48N,	15 0 1168 741 20-29 4/5 4/5 2/6 (G) (42N 18G) (3	15.0 0.0 21.2 23.2 30-39 6/8 6/8 7/9 N, 40B, 32N) (27	15 0 45 35 40-49 3/14 3/10 48N, 27G 7N, 38G, 1	0 0 0 0 50+ 0/0 0/0 1/4 , 9G)
BY PERIOD Oilers Opponents SCORING Gerela LeVias Hopkins Joiner Richardson Dawkins Reed Beirne	OS 4 5 TD R 0 5 3 3 3 2 2 2 1	19 5 11 9 0 0 0 5 3 0 0 3 2 1 2 0 0 2 0 1	RT 0 0 0 0 0 0 0 0 0 0 0 0 0 0 0 0 0 0 0	B 4 D 61 D 120	FG (F PTS 217 352 S TP 0 77 0 30 0 18 0 18 0 18 0 12 0 12 0 6	Lewis Reed Oilers Opponents FIELD GOALS Gerela Oilers Opponents Gerela: (46N, 8 (40N, 34G) (46l 48G) (26G, 26G (37G)	3G) (10G) (2 N, 48B, 49N G) () (41N, 3	1 1 55 32 1-19 5/5 5/5 5/5 1/1 28G, 37 I, 48N, 3G) (43	15 0 1168 741 20-29 4/5 4/5 2/6 (G) (42N 18G) (33G) (47	15.0 0.0 21.2 23.2 30-39 6/8 6/8 7/9 N, 40B, 32N) (27 N, 37B,	15 0 45 35 40-49 3/14 3/10 48N, 27G 7N, 38G, 1 46G, 310	0 0 0 0 0 50+ 0/0 0/0 1/4 , 9G) 18G,
BY PERIOD Oilers Opponents SCORING Gerela LeVias Hopkins Joiner Richardson Dawkins Reed Beirne Campbell	DS 4 5 5 5 6 5 6 6 6 6 6 6 6 6 6 6 6 6 6 6	99 55 11 99 57 11 99 57 12 00 00 00 00 00 00 00 00 00 00 00 00 00	7 502 89 RT 0 0 0 0 0 0 0 0 0 0 0 0 0 0 0 0 0 0	B 4 D 61 D 120	FG (PTS D 217 352 S TP 0 77 0 30 0 18 0 18 0 18 0 12 0 12 0 6 0 6	Lewis Reed Oilers Opponents FIELD GOALS Gerela Oilers Opponents Gerela: (46N, 8 (40N, 34G) (46l 48G) (26G, 26G (37G) Opponents: (2	3G) (10G) (2 N, 48B, 49N G) () (41N, 3	1 55 32 1-19 2 5/5 5/5 1/1 28G, 37 I, 48N, 3G) (43 1G, 42	15 0 1168 741 20-29 4/5 4/5 2/6 (G) (42N 18G) (33G) (47	15.0 0.0 21.2 23.2 30-39 6/8 6/8 7/9 N, 40B, 32N) (27 N, 37B, 3, 51G, 3	15 0 45 35 40-49 3/14 3/10 48N, 27G 7N, 38G, 1 46G, 310 36G) (34N	0 0 0 0 0 50+ 0/0 0/0 1/4 , 9G) 18G,
BY PERIOD Oilers Opponents SCORING Gerela LeVias Hopkins Joiner Richardson Dawkins Reed Beirne Campbell Granger	5 TD F 0 5 3 3 3 2 2 2 1 1 1 1	89 5 61 99 80 0 0 0 0 0 5 3 0 0 3 2 1 1 2 0 0 2 1 1 0 0 1 1 0 0	77 502 89 RT 0 0 0 0 0 0 0 0 0 0 0 0 0 0 0 0 0 0	B 4 D 61 D 120	FG (F PTS 217 352 S TP 0 777 0 30 0 18 0 18 0 12 0 12 0 6 6 0 6 6	Lewis Reed Oilers Opponents FIELD GOALS Gerela Oilers Opponents Gerela: (46N, 8 (40N, 34G) (46l 48G) (26G, 26G (37G) Opponents: (2 45N, 43G) (57N	3G) (10G) (2 N, 48B, 49N G) () (41N, 3 :7N) (40N, 3 N) (45G) (46	1 1 55 32 5/5 5/5 5/5 1/1 28G, 37 I, 48N, 3G) (4: 1G, 42: N, 48N	15 0 1168 741 20-29 4/5 4/5 2/6 (G) (42N 18G) (33G) (47 G) (23E , 32G, 7	15.0 0.0 21.2 23.2 30-39 6/8 6/8 7/9 N, 40B, 32N) (27 N, 37B, 3, 51G, 314G, 38	15 0 45 35 40-49 3/14 3/10 48N, 27G 7N, 38G, 1 46G, 310 36G) (34N,	0 0 0 0 0 50+ 0/0 0/0 1/4 , 9G) 18G, 6)
BY PERIOD Oilers Opponents SCORING Gerela LeVias Hopkins Joiner Richardson Dawkins Reed Beirne Campbell	DS 4 5 5 5 6 5 6 6 6 6 6 6 6 6 6 6 6 6 6 6	99 55 11 99 57 11 99 57 12 00 00 00 00 00 00 00 00 00 00 00 00 00	7 502 89 RT 0 0 0 0 0 0 0 0 0 0 0 0 0 0 0 0 0 0	B 4 D 61 D 120	FG (PTS D 217 352 S TP 0 77 0 30 0 18 0 18 0 18 0 12 0 12 0 6 0 6	Lewis Reed Oilers Opponents FIELD GOALS Gerela Oilers Opponents Gerela: (46N, 8 (40N, 34G) (46l 48G) (26G, 26G (37G) Opponents: (2	3G) (10G) (2 N, 48B, 49N G) () (41N, 3 :7N) (40N, 3 N) (45G) (46	1 1 55 32 5/5 5/5 5/5 1/1 28G, 37 I, 48N, 3G) (4: 1G, 42: N, 48N	15 0 1168 741 20-29 4/5 4/5 2/6 G) (42N 18G) (33G) (47 G) (23E , 32G, 4	15.0 0.0 21.2 23.2 30-39 6/8 6/8 7/9 N, 40B, 32N) (27 N, 37B, 3, 51G, 314G, 38	15 0 45 35 40-49 3/14 3/10 48N, 27G 7N, 38G, 1 46G, 310 36G) (34N,	0 0 0 0 0 50+ 0/0 0/0 1/4 , 9G) 18G, 6)
BY PERIOD Oilers Opponents SCORING Gerela LeVias Hopkins Joiner Richardson Dawkins Reed Beirne Campbell Granger Peacock	5 TD F 0 5 3 3 3 2 2 2 1 1 1 1 1	89 5 61 99 80 0 0 0 0 0 0 5 3 0 0 3 2 1 1 2 0 0 2 0 1 1 0 0 1 1 0 0 0 0	77 502 89 RT 0 0 0 0 0 0 0 0 0 0 0 0 0 0 0 0 1 1	B 4 D 61 D 120	FG (F PTS 0 217 352 S TP 0 77 0 300 0 18 0 18 0 18 0 12 0 6 0 6 0 6	Lewis Reed Oilers Opponents FIELD GOALS Gerela Oilers Opponents Gerela: (46N, 8 (40N, 34G) (46l 48G) (26G, 26G (37G) Opponents: (2 45N, 43G) (57N	3G) (10G) (2 N, 48B, 49N G) () (41N, 3 :7N) (40N, 3 N) (45G) (46	1 1 55 32 5/5 5/5 5/5 1/1 28G, 37 I, 48N, 3G) (4: 1G, 42: N, 48N	15 0 1168 741 20-29 4/5 4/5 2/6 G) (42N 18G) (33G) (47 G) (23E , 32G, 4	15.0 0.0 21.2 23.2 30-39 6/8 6/8 7/9 N, 40B, 32N) (27 N, 37B, 3, 51G, 314G, 38	15 0 45 35 40-49 3/14 3/10 48N, 27G 7N, 38G, 1 46G, 310 36G) (34N,	0 0 0 0 0 50+ 0/0 0/0 1/4 , 9G) 18G, 6)
BY PERIOD Oilers Opponents SCORING Gerela LeVias Hopkins Joiner Richardson Dawkins Reed Beirne Campbell Granger Peacock Rhome Pritchard Oilers	DS 4 5 5 5 3 3 3 2 2 2 1 1 1 1 1 0 2 2 3	19 5:1 9:1	77 502 889 RT 0 0 0 0 0 0 0 0 0 0 0 0 0 0 0 0 0 0	9 120 PAT 23/23	FG 18/32	PTS 217 352	Lewis Reed Oilers Opponents FIELD GOALS Gerela Oilers Opponents Gerela: (46N, 8 (40N, 34G) (46), 26G (37G) Opponents: (2 45N, 43G) (57N 39G) (52B, 52N SACKS records not ava	3G) (10G) (2 N, 48B, 49N G) () (41N, 3 7N) (40N, 3 N) (45G) (46 N) (33B, 24N	1 1 55 32 5/5 5/5 5/5 1/1 28G, 37 I, 48N, 3G) (4: 1G, 42: N, 48N I) (23N)	15 0 1168 741 20-29 4/5 4/5 2/6 G) (42N 18G) (33G) (47 G) (23E , 32G, 4	15.0 0.0 21.2 23.2 30-39 6/8 6/8 7/9 N, 40B, 32N) (27 N, 37B, 3, 51G, 314G, 38	15 0 45 35 40-49 3/14 3/10 48N, 27G 7N, 38G, 1 46G, 310 36G) (34N,	0 0 0 0 0 50+ 0/0 0/0 1/4 , 9G) 18G, 6)
BY PERIOD Oilers Opponents SCORING Gerela LeVias Hopkins Joiner Richardson Dawkins Reed Beirne Campbell Granger Peacock Rhome Pritchard	DS 4 5 5 5 3 3 3 2 2 2 1 1 1 1 1 0 2 2 3	99 5:1 99 8 8 9 9 9 9 9 9 9 9 9 9 9 9 9 9 9 9	77 502 89 RT 0 0 0 0 0 0 0 0 0 0 0 0 0 0 0 0 0 0	9 120 PAT 23/23	FG 18/32	PTS 217 352 S TP 0 30 0 18 0 18 0 12 0 6 0 6 0 6 0 6 0 6 1 2	Lewis Reed Oilers Opponents FIELD GOALS Gerela Oilers Opponents Gerela: (46N, 8 (40N, 34G) (46l 48G) (26G, 26G (37G) Opponents: (2 45N, 43G) (57N 39G) (52B, 52N SACKS	3G) (10G) (2 N, 48B, 49N G) () (41N, 3 7N) (40N, 3 N) (45G) (46 N) (33B, 24N	1 1 55 32 5/5 5/5 5/5 1/1 28G, 37 I, 48N, 3G) (4: 1G, 42: N, 48N I) (23N)	15 0 1168 741 20-29 4/5 4/5 2/6 G) (42N 18G) (33G) (47 G) (23E , 32G, 4	15.0 0.0 21.2 23.2 30-39 6/8 6/8 7/9 N, 40B, 32N) (27 N, 37B, 3, 51G, 314G, 38	15 0 45 35 40-49 3/14 3/10 48N, 27G 7N, 38G, 1 46G, 310 36G) (34N,	0 0 0 0 0 50+ 0/0 0/0 1/4 , 9G) 18G, 6)
BY PERIOD Oilers Opponents SCORING Gerela LeVias Hopkins Joiner Richardson Dawkins Reed Beirne Campbell Granger Peacock Rhome Pritchard Oilers Opponents	DS 4 5 5 5 3 3 3 2 2 2 1 1 1 1 1 0 2 2 3	19 5:11 9:11 9:11 9:11 9:11 9:11 9:11 9:	7 502 89 RT 0 0 0 0 0 0 0 0 0 0 0 0 0 0 0 0 0 0	9 40 61 9 120 PAT 23/23	18/32 18/32	PTS 217 352 S TP 0 30 0 18 0 18 0 12 0 12 0 6 0 6 0 6 0 6 1 2 1 217 1 352	Lewis Reed Oilers Opponents FIELD GOALS Gerela Oilers Opponents Gerela: (46N, 8 (40N, 34G) (46l 48G) (26G, 26G (37G)) Opponents: (2 45N, 43G) (57N 39G) (52B, 52N SACKS records not ava Oilers 30.0, Op	3G) (10G) (2 N, 48B, 49N G) () (41N, 3 77N) (40N, 3 N) (45G) (46 N) (33B, 24N milable	1 1 55 32 1-19 5/5 5/5 1/1 28G, 37 I, 48N, 3G) (4: 1G, 42: N, 48N I) (23N)	15 0 1168 741 20-29 4/5 4/5 2/6 G) (42N 18G) (33G) (47 G) (23E , 32G, 4	15.0 0.0 21.2 23.2 30-39 6/8 6/8 7/9 N, 40B, 32N) (27 N, 37B, 3, 51G, 314G, 38	15 0 45 35 40-49 3/14 3/10 48N, 27G 7N, 38G, 1 46G, 310 36G) (34N,	0 0 0 0 0 50+ 0/0 0/0 1/4 , 9G) 18G, 6)
BY PERIOD Oilers Opponents SCORING Gerela LeVias Hopkins Joiner Richardson Dawkins Reed Beirne Campbell Granger Peacock Rhome Pritchard Oilers Opponents	DS 4 5 5 5 3 3 3 2 2 2 1 1 1 1 1 0 2 2 3	99 5; 11 99 6 11 99 7 12 0 0 0 0 0 0 0 0 0 0 0 0 0 0 0 0 0 0 0	77 502 889 RT 0 0 0 0 0 0 0 0 0 0 0 0 0 0 0 0 0 0	9 40 61 9 120 PAT 23/23 23/23 44/44	18/32 18/32 14/30	PTS 217 352 S TP 0 77 0 30 0 18 0 12 0 6 0 6 0 6 0 6 0 6 0 6 0 6 0 6 0 6 0 6 0 1 2 1 217 1 352 1 TD	Lewis Reed Oilers Opponents FIELD GOALS Gerela Oilers Opponents Gerela: (46N, 8 (40N, 34G) (46R), 86 (49C), 34G) (26G, 26G (37G) Opponents: (2 45N, 43G) (57N 39G) (52B, 52N SACKS records not ava Oilers 30.0, Op	3G) (10G) (2 N, 48B, 49N 3) () (41N, 3 17N) (40N, 3 N) (45G) (46 N) (33B, 24N hilable ponents 33	1 1 55 32 1-19 5/5 5/5 1/1 28G, 37 I, 48N, 3G) (4: 1G, 42: N, 48N I) (23N)	15 0 1168 741 20-29 4/5 4/5 2/6 G) (42N 18G) (33G) (47 G) (23E , 32G, 4	15.0 0.0 21.2 23.2 30-39 6/8 6/8 7/9 N, 40B, 32N) (27 N, 37B, 3, 51G, 314G, 38	15 0 45 35 40-49 3/14 3/10 48N, 27G 7N, 38G, 1 46G, 310 36G) (34N,	0 0 0 0 0 50+ 0/0 0/0 1/4 , 9G) 18G, 6)
BY PERIOD Oilers Opponents SCORING Gerela LeVias Hopkins Joiner Richardson Dawkins Reed Beirne Campbell Granger Peacock Rhome Pritchard Oilers Opponents RUSHING Dawkins	DS 4 5 5 3 3 2 2 1 1 1 1 1 0 23 44 44	99 55 11 99 78	77 502 89 RT 0 0 0 0 0 0 0 0 0 0 0 1 1 3 0 Yds 4 517	23/23 23/23 24/44 23/23	18/32 18/32 14/30	PTS 217 352 S TP 0 77 0 30 0 18 0 12 0 6 0 6 0 6 0 6 0 6 0 6 0 6 1 2 1 217 1 352 1 TD 3 2 2 1 TD 3 2 2 1 TD 3 2 2 3 3 2 2 3 2 3 2 3 2 3 3	Lewis Reed Oilers Opponents FIELD GOALS Gerela Oilers Opponents Gerela: (46N, 8 (40N, 34G) (46l 48G) (26G, 26G (37G)) Opponents: (2 45N, 43G) (57N 39G) (52B, 52N SACKS records not ava Oilers 30.0, Op	3G) (10G) (2 N, 48B, 49N 3) () (41N, 3 17N) (40N, 3 N) (45G) (46 N) (33B, 24N hilable ponents 33	1 1 55 32 1-19 5/5 5/5 1/1 28G, 37 I, 48N, 3G) (4: 1G, 42: N, 48N I) (23N)	15 0 1168 741 20-29 4/5 4/5 2/6 G) (42N 18G) (33G) (47 G) (23E , 32G, 4	15.0 0.0 21.2 23.2 30-39 6/8 6/8 7/9 N, 40B, 32N) (27 N, 37B, 3, 51G, 314G, 38	15 0 45 35 40-49 3/14 3/10 48N, 27G 7N, 38G, 1 46G, 310 36G) (34N,	0 0 0 0 0 50+ 0/0 0/0 1/4 , 9G) 18G, 6)
BY PERIOD Oilers Opponents SCORING Gerela LeVias Hopkins Joiner Richardson Dawkins Reed Beirne Campbell Granger Peacock Rhome Pritchard Oilers Opponents RUSHING Dawkins Richardson	DS 4 5 5 3 3 2 2 1 1 1 1 1 0 23 44 44	99 55i1 99 RU PA 0 0 0 0 5 3 0 0 3 3 0 0 3 3 2 1 1 0 0 1 1 0 0 0 1 1 0 0 0 1 1 0 1 1 0 1 1 0 1 1 0 1 1 0 1 1 1 0 1 1 1 0 1	77 502 899 RT 0 0 0 0 0 0 0 0 0 0 0 0 0 0 0 0 0 0 0	23/23 23/23 44/44 23 3.66	18/32 18/32 14/30 Lg 2 48 6 34	PTS 217 352 S TP 0 30 0 18 0 12 0 12 0 6 0 6 0 6 0 6 0 6 1 2 1 217 1 352 1 2 1 2 4 2 2	Lewis Reed Oilers Opponents FIELD GOALS Gerela Oilers Opponents Gerela: (46N, 8 (40N, 34G) (46R), 86 (49C), 34G) (26G, 26G (37G) Opponents: (2 45N, 43G) (57N 39G) (52B, 52N SACKS records not ava Oilers 30.0, Op	3G) (10G) (2 N, 48B, 49N 3) () (41N, 3 17N) (40N, 3 N) (45G) (46 N) (33B, 24N hilable ponents 33	1 1 55 32 1-19 5/5 5/5 1/1 28G, 37 I, 48N, 3G) (4: 1G, 42: N, 48N I) (23N)	15 0 1168 741 20-29 4/5 4/5 2/6 G) (42N 18G) (33G) (47 G) (23E , 32G, 4	15.0 0.0 21.2 23.2 30-39 6/8 6/8 7/9 N, 40B, 32N) (27 N, 37B, 3, 51G, 314G, 38	15 0 45 35 40-49 3/14 3/10 48N, 27G 7N, 38G, 1 46G, 310 36G) (34N,	0 0 0 0 0 50+ 0/0 0/0 1/4 , 9G) 18G, 6)
BY PERIOD Oilers Opponents SCORING Gerela LeVias Hopkins Joiner Richardson Dawkins Reed Beirne Campbell Granger Peacock Rhome Pritchard Oilers Opponents RUSHING Dawkins	DS 4 5 5 3 3 2 2 1 1 1 1 1 0 23 44 44	99 55 11 99 78	77 502 889 RT 0 0 0 0 0 0 0 0 0 0 0 0 0 0 0 0 0 0 0	23/23 23/23 23/23 23/23 23/23 23/23 23/23 23/23 23/23 23/23 23/23 23/23 23/23 23/23 23/23 23/23 23/23 23/23	18/32 18/32 14/30 1 Lg 2 49 6 34 6 12	PTS 217 352 S TP 0 30 0 18 0 18 0 12 0 12 0 6 0 6 0 6 0 6 1 2 1 217 1 352 1 TD 2 2 3 3	Lewis Reed Oilers Opponents FIELD GOALS Gerela Oilers Opponents Gerela: (46N, 8 (40N, 34G) (46R), 86 (49C), 34G) (26G, 26G (37G) Opponents: (2 45N, 43G) (57N 39G) (52B, 52N SACKS records not ava Oilers 30.0, Op	3G) (10G) (2 N, 48B, 49N 3) () (41N, 3 17N) (40N, 3 N) (45G) (46 N) (33B, 24N hilable ponents 33	1 1 55 32 1-19 5/5 5/5 1/1 28G, 37 I, 48N, 3G) (4: 1G, 42: N, 48N I) (23N)	15 0 1168 741 20-29 4/5 4/5 2/6 G) (42N 18G) (33G) (47 G) (23E , 32G, 4	15.0 0.0 21.2 23.2 30-39 6/8 6/8 7/9 N, 40B, 32N) (27 N, 37B, 3, 51G, 314G, 38	15 0 45 35 40-49 3/14 3/10 48N, 27G 7N, 38G, 1 46G, 310 36G) (34N,	0 0 0 0 0 50+ 0/0 0/0 1/4 , 9G) 18G, 6)
BY PERIOD Oilers Opponents SCORING Gerela LeVias Hopkins Joiner Richardson Dawkins Reed Beirne Campbell Granger Peacock Rhome Pritchard Oilers Opponents RUSHING Dawkins Richardson Hopkins Campbell	DS 4 5 5 3 3 2 2 1 1 1 1 1 0 23 44 44	19 5 5 1 9 1 1 1 1 1 1 1 1 1 1 1 1 1 1 1	77 502 898 RT 0 0 0 0 0 0 0 0 0 0 0 0 0 0 0 0 0 0	23/23 23/23 23/23 23/23 23/23 23/23	18/32 18/32 14/30 Lc 2 48 6 12 2 28	PTS 217 352 S TP 0 77 0 30 0 18 0 12 0 6 0 6 0 6 0 6 0 6 0 6 0 6 0 6 0 1 2 1 217 1 352 1 TD 2 3 3 1 1 3 3 3 1 3 3	Lewis Reed Oilers Opponents FIELD GOALS Gerela Oilers Opponents Gerela: (46N, 8 (40N, 34G) (46R), 86 (49C), 34G) (26G, 26G (37G) Opponents: (2 45N, 43G) (57N 39G) (52B, 52N SACKS records not ava Oilers 30.0, Op	3G) (10G) (2 N, 48B, 49N 3) () (41N, 3 17N) (40N, 3 N) (45G) (46 N) (33B, 24N hilable ponents 33	1 1 55 32 1-19 5/5 5/5 1/1 28G, 37 I, 48N, 3G) (4: 1G, 42: N, 48N I) (23N)	15 0 1168 741 20-29 4/5 4/5 2/6 G) (42N 18G) (33G) (47 G) (23E , 32G, 4	15.0 0.0 21.2 23.2 30-39 6/8 6/8 7/9 N, 40B, 32N) (27 N, 37B, 3, 51G, 314G, 38	15 0 45 35 40-49 3/14 3/10 48N, 27G 7N, 38G, 1 46G, 310 36G) (34N,	0 0 0 0 0 50+ 0/0 0/0 1/4 , 9G) 18G, 6)
BY PERIOD Oilers Opponents SCORING Gerela LeVias Hopkins Joiner Richardson Dawkins Reed Beirne Campbell Granger Peacock Rhome Pritchard Oilers Opponents RUSHING Dawkins RUSHING Dawkins Chardson Hopkins	DS 4 5 5 3 3 2 2 1 1 1 1 1 0 23 44 44	Section Sect	77 502 898 RT 0 0 0 0 0 0 0 0 0 0 0 0 0 0 0 0 0 0	23/23 23/23 44/44 23/23/23 23/23 23/23 23/23 23/23 23/23 23/23 23/23 23/23 23/23 23/23/23 23/23/23 23/23 23/23 23/23 23/23 23/23 23/23 23/23 23/23 23/23 23/23/23 23/23/23 23/23 23/23 23/23 23/23 23/23 23/23 23/23 23/23 23/23 23/23/23 23/23/23 23/23 23/23 23/23 23/23 23/23 23/23 23/23 23/23 23/23 23/23/23 23/23	18/32 18/32 14/30 18/32 14/30 18/32 18/32 18/32 18/32 18/32	PTS 217 352 S TP 0 377 0 30 0 18 0 12 0 12 0 6 0 6 0 6 0 6 0 6 0 6 1 2 1 217 1 352 1 217 1 352 1 2 2 3 3 5 1 1 1 1 1 1 1 1 1	Lewis Reed Oilers Opponents FIELD GOALS Gerela Oilers Opponents Gerela: (46N, 8 (40N, 34G) (46R), 26G (37G) Opponents: (2 45N, 43G) (57N 39G) (52B, 52N SACKS records not ava Oilers 30.0, Op	3G) (10G) (2 N, 48B, 49N 3) () (41N, 3 17N) (40N, 3 N) (45G) (46 N) (33B, 24N hilable ponents 33	1 1 55 32 1-19 5/5 5/5 1/1 28G, 37 I, 48N, 3G) (4: 1G, 42: N, 48N I) (23N)	15 0 1168 741 20-29 4/5 4/5 2/6 G) (42N 18G) (33G) (47 G) (23E , 32G, 4	15.0 0.0 21.2 23.2 30-39 6/8 6/8 7/9 N, 40B, 32N) (27 N, 37B, 3, 51G, 314G, 38	15 0 45 35 40-49 3/14 3/10 48N, 27G 7N, 38G, 1 46G, 310 36G) (34N,	0 0 0 0 0 50+ 0/0 0/0 1/4 , 9G) 18G, 6)
BY PERIOD Oilers Opponents SCORING Gerela LeVias Hopkins Joiner Richardson Dawkins Reed Beirne Campbell Granger Peacock Rhome Pritchard Oilers Opponents RUSHING Dawkins Richardson Hopkins Campbell Granger Rhome LeVias	DS 4 5 5 3 3 2 2 1 1 1 1 1 0 23 44 44	19 5 1 9 1 1 9 1 1 1 1 1 1 1 1 1 1 1 1 1	7 502 898 RT 0 0 0 0 0 0 0 0 0 0 0 0 0 0 0 0 0 0	23/23 23	18/32 18/32 14/30 18/32 14/30 18/32 18/32 18/32 18/32 18/32 18/32 18/32 18/32	PTS 217 352 S TP 0 77 0 30 0 18 0 12 0 6 0 6 0 6 0 6 0 6 0 6 0 6 0 6 0 1 2 1 217 1 352 1 TD 0 2 3 3 1 5 1 1 1 1 1 1 1 1	Lewis Reed Oilers Opponents FIELD GOALS Gerela Oilers Opponents Gerela: (46N, 8 (40N, 34G) (46R), 26G (37G) Opponents: (2 45N, 43G) (57N 39G) (52B, 52N SACKS records not ava Oilers 30.0, Op	3G) (10G) (2 N, 48B, 49N 3) () (41N, 3 17N) (40N, 3 N) (45G) (46 N) (33B, 24N hilable ponents 33	1 1 55 32 1-19 5/5 5/5 1/1 28G, 37 I, 48N, 3G) (4: 1G, 42: N, 48N I) (23N)	15 0 1168 741 20-29 4/5 4/5 2/6 G) (42N 18G) (33G) (47 G) (23E , 32G, 4	15.0 0.0 21.2 23.2 30-39 6/8 6/8 7/9 N, 40B, 32N) (27 N, 37B, 3, 51G, 314G, 38	15 0 45 35 40-49 3/14 3/10 48N, 27G 7N, 38G, 1 46G, 310 36G) (34N,	0 0 0 0 0 50+ 0/0 0/0 1/4 , 9G) 18G, 6)
BY PERIOD Oilers Opponents SCORING Gerela LeVias Hopkins Joiner Richardson Dawkins Reed Beirne Campbell Granger Peacock Rhome Pritchard Oilers Opponents RUSHING Dawkins Richardson Hopkins Campbell Granger Rhome LeVias Naponic	DS 4 5 5 7	Section Sect	77 502 898 RT 0 0 0 0 0 0 0 0 0 0 0 0 0 0 0 0 0 0	23/23 23/23 23/23 23/23 23/23 23/23 23/23 23/23 23/23 23/23 23/23 23/23 23/23 23/23	18/32 18/32 14/30 18/32 14/30 11/30 11/30 11/30 11/30 11/30 11/30 11/30 11/30 11/30	PTS 217 352 S TP 0 77 0 30 0 18 0 12 0 12 0 12 0 12 1 1 352 1 1 1 352 1 1 1 1 1 1 1 1 1	Lewis Reed Oilers Opponents FIELD GOALS Gerela Oilers Opponents Gerela: (46N, 8 (40N, 34G) (46R), 26G (37G) Opponents: (2 45N, 43G) (57N 39G) (52B, 52N SACKS records not ava Oilers 30.0, Op	3G) (10G) (2 N, 48B, 49N 3) () (41N, 3 17N) (40N, 3 N) (45G) (46 N) (33B, 24N hilable ponents 33	1 1 55 32 1-19 5/5 5/5 1/1 28G, 37 I, 48N, 3G) (4: 1G, 42: N, 48N I) (23N)	15 0 1168 741 20-29 4/5 4/5 2/6 G) (42N 18G) (33G) (47 G) (23E , 32G, 4	15.0 0.0 21.2 23.2 30-39 6/8 6/8 7/9 N, 40B, 32N) (27 N, 37B, 3, 51G, 314G, 38	15 0 45 35 40-49 3/14 3/10 48N, 27G 7N, 38G, 1 46G, 310 36G) (34N,	0 0 0 0 0 50+ 0/0 0/0 1/4 , 9G) 18G, 6)
BY PERIOD Oilers Opponents SCORING Gerela LeVias Hopkins Joiner Richardson Dawkins Reed Beirne Campbell Granger Peacock Rhome Pritchard Oilers Opponents RUSHING Dawkins Richardson Hopkins Campbell Granger Rhome LeVias Naponic C. Johnson	DS 4 5 5 7	S	77 502 888 RT 0 0 0 0 0 0 0 0 0 0 0 0 0 0 0 0 0 0	23/23 23/23 23/23 23/23 23/23 23/23 23/23 23/23 23/23 23/23 23/23 23/23 23/23 23/23 24/44 24/44 25/24 26	18/32 18/32 14/30 18/32 14/30 18/32 18/32 18/32 18/32 18/32 18/32 18/32 18/32 18/32	PTS 217 352 S TP 0 30 0 18 0 12 0 12 0 0 6 0 6 0 6 0 6 0 6 1 2 1 217 1 352 2 2 3 3 1 1 4 0 0 0 0 0 0 0 0 0	Lewis Reed Oilers Opponents FIELD GOALS Gerela Oilers Opponents Gerela: (46N, 8 (40N, 34G) (46R), 26G (37G) Opponents: (2 45N, 43G) (57N 39G) (52B, 52N SACKS records not ava Oilers 30.0, Op	3G) (10G) (2 N, 48B, 49N 3) () (41N, 3 17N) (40N, 3 N) (45G) (46 N) (33B, 24N hilable ponents 33	1 1 55 32 1-19 5/5 5/5 1/1 28G, 37 I, 48N, 3G) (4: 1G, 42: N, 48N I) (23N)	15 0 1168 741 20-29 4/5 4/5 2/6 G) (42N 18G) (33G) (47 G) (23E , 32G, 4	15.0 0.0 21.2 23.2 30-39 6/8 6/8 7/9 N, 40B, 32N) (27 N, 37B, 3, 51G, 314G, 38	15 0 45 35 40-49 3/14 3/10 48N, 27G 7N, 38G, 1 46G, 310 36G) (34N,	0 0 0 0 0 50+ 0/0 0/0 1/4 , 9G) 18G, 6)
BY PERIOD Oilers Opponents SCORING Gerela LeVias Hopkins Joiner Richardson Dawkins Reed Beirne Campbell Granger Peacock Rhome Pritchard Oilers Opponents RUSHING Dawkins Campbell Granger Rhome LeVias Naponic C. Johnson Smiley	DS 4 5 5 7	9 5 1 9 9 1 1 9 1 1 1 1 1 1 1 1 1 1 1 1	7 502 888 RT 0 0 0 0 0 0 0 0 0 0 0 0 0 0 0 0 0 0 0	23/23 23	18/32 18/32 14/30 18/32 14/30 11/30 11/30 11/30 11/30 11/30 11/30 11/30 11/30 11/30 11/30 11/30 11/30 11/30 11/30 11/30 11/30	PTS 217 352 S TP 0 77 0 30 0 18 0 18 0 12 0 6 0 0	Lewis Reed Oilers Opponents FIELD GOALS Gerela Oilers Opponents Gerela: (46N, 8 (40N, 34G) (46R), 26G (37G) Opponents: (2 45N, 43G) (57N 39G) (52B, 52N SACKS records not ava Oilers 30.0, Op	3G) (10G) (2 N, 48B, 49N 3) () (41N, 3 17N) (40N, 3 N) (45G) (46 N) (33B, 24N hilable ponents 33	1 1 55 32 1-19 5/5 5/5 1/1 28G, 37 I, 48N, 3G) (4: 1G, 42: N, 48N I) (23N)	15 0 1168 741 20-29 4/5 4/5 2/6 G) (42N 18G) (33G) (47 G) (23E , 32G, 4	15.0 0.0 21.2 23.2 30-39 6/8 6/8 7/9 N, 40B, 32N) (27 N, 37B, 3, 51G, 314G, 38	15 0 45 35 40-49 3/14 3/10 48N, 27G 7N, 38G, 1 46G, 310 36G) (34N,	0 0 0 0 0 50+ 0/0 0/0 1/4 , 9G) 18G, 6)
BY PERIOD Oilers Opponents SCORING Gerela LeVias Hopkins Joiner Richardson Dawkins Reed Beirne Campbell Granger Peacock Rhome Pritchard Oilers Opponents RUSHING Dawkins Richardson Hopkins Campbell Granger Rhome LeVias Naponic C. Johnson Smiley Oilers	DS 4 5 5 3 3 2 2 1 1 1 1 2 3 3 4 4 4 4 4 4 5 6 6 6 6 6 6 6 6 6 6 6 6 6	9 5 1 9 1 1 9 1 1 1 1 1 1 1 1 1 1 1 1 1	7 502 898 RT 0 0 0 0 0 0 0 0 0 0 0 0 0 0 0 0 0 0	23/23 23/23 23/23 23/23 23/23 23/23 23/23 23/23 23/23 23/23 23/23 23/23 23/23 23/23 23/23 24/44 25/23 26/23 27	18/32 18/32 14/30 18/32 14/30 11/30	PTS 217 352 S TP 0 77 0 30 0 18 0 12 0 6 0 6 0 6 1 2 1 352 1 TD 2 4 2 2 3 3 1 1 1 1 1 1 1 1	Lewis Reed Oilers Opponents FIELD GOALS Gerela Oilers Opponents Gerela: (46N, 8 (40N, 34G) (46R), 26G (37G) Opponents: (2 45N, 43G) (57N 39G) (52B, 52N SACKS records not ava Oilers 30.0, Op	3G) (10G) (2 N, 48B, 49N G) () (41N, 3 17N) (40N, 3 N) (45G) (46 N) (33B, 24N hilable oponents 33	1 1 55 32 1-19 5/5 5/5 1/1 28G, 37 I, 48N, 3G) (4: 1G, 42: N, 48N I) (23N)	15 0 1168 741 20-29 4/5 4/5 2/6 G) (42N 18G) (33G) (47 G) (23E , 32G, 4	15.0 0.0 21.2 23.2 30-39 6/8 6/8 7/9 N, 40B, 32N) (27 N, 37B, 3, 51G, 314G, 38	15 0 45 35 40-49 3/14 3/10 48N, 27G 7N, 38G, 1 46G, 310 36G) (34N,	0 0 0 0 0 50+ 0/0 0/0 1/4 , 9G) 18G, 6)
BY PERIOD Oilers Opponents SCORING Gerela LeVias Hopkins Joiner Richardson Dawkins Reed Beirne Campbell Granger Peacock Rhome Pritchard Oilers Opponents RUSHING Dawkins Campbell Granger Rhome LeVias Naponic C. Johnson Smiley	DS 4 5 5 3 3 2 2 1 1 1 1 2 3 3 4 4 4 4 4 4 5 6 6 6 6 6 6 6 6 6 6 6 6 6	9 5 1 9 9 1 1 9 1 1 1 1 1 1 1 1 1 1 1 1	7 502 898 RT 0 0 0 0 0 0 0 0 0 0 0 0 0 0 0 0 0 0	23/23 23/23 23/23 23/23 23/23 23/23 23/23 23/23 23/23 23/23 23/23 23/23 23/23 23/23 23/23 24/44 25/23 26/23 27	18/32 18/32 14/30 18/32 14/30 11/30	PTS 217 352 S TP 0 77 0 30 0 18 0 12 0 6 0 6 0 6 1 2 1 352 1 TD 2 4 2 2 3 3 1 1 1 1 1 1 1 1	Lewis Reed Oilers Opponents FIELD GOALS Gerela Oilers Opponents Gerela: (46N, 8 (40N, 34G) (46R), 26G (37G) Opponents: (2 45N, 43G) (57N 39G) (52B, 52N SACKS records not ava Oilers 30.0, Op	3G) (10G) (2 N, 48B, 49N G) () (41N, 3 17N) (40N, 3 N) (45G) (46 N) (33B, 24N hilable oponents 33	1 1 55 32 1-19 5/5 5/5 1/1 28G, 37 I, 48N, 3G) (4: 1G, 42: N, 48N I) (23N)	15 0 1168 741 20-29 4/5 4/5 2/6 G) (42N 18G) (33G) (47 G) (23E , 32G, 4	15.0 0.0 21.2 23.2 30-39 6/8 6/8 7/9 N, 40B, 32N) (27 N, 37B, 3, 51G, 314G, 38	15 0 45 35 40-49 3/14 3/10 48N, 27G 7N, 38G, 1 46G, 310 36G) (34N,	0 0 0 0 0 50+ 0/0 0/0 1/4 , 9G) 18G, 6)
BY PERIOD Oilers Opponents SCORING Gerela LeVias Hopkins Joiner Richardson Dawkins Reed Beirne Campbell Granger Peacock Rhome Pritchard Oilers Opponents RUSHING Dawkins Richardson Hopkins Campbell Granger Rhome LeVias Naponic C. Johnson Smiley Oilers Opponents	DS 4 5 5 3 3 2 2 1 1 1 1 2 3 3 4 4 4 4 4 4 5 6 6 6 6 6 6 6 6 6 6 6 6 6	9 5 1 9 1 1 9 1 1 1 1 1 1 1 1 1 1 1 1 1	7 502 888 RT 0 0 0 0 0 0 0 0 0 0 0 0 0 0 0 0 0 0 0	23/23 23/23 23/23 23/23 23/23 23/23 23/23 23/23 24/44 3	18/32 18/32 14/30 14/30 14/30 15/32 18/32 18/32 18/32 18/32 18/32 18/32 18/32 18/32 18/32 18/32 18/32 18/32 18/32	PTS 217 352 S TP 0 77 0 30 0 18 0 12 0 12 0 12 1 1 1 1 1 1 1 1	Lewis Reed Oilers Opponents FIELD GOALS Gerela Oilers Opponents Gerela: (46N, 8 (40N, 34G) (46l 48G) (26G, 26G (37G) Opponents: (57N 39G) (52B, 52N SACKS records not ava Oilers 30.0, Op TACKLES (Sol	3G) (10G) (2 N, 48B, 49N G) () (41N, 3 17N) (40N, 3 N) (45G) (46 N) (33B, 24N hilable oponents 33	1 1 55 32 1-19 5/5 5/5 1/1 28G, 37 I, 48N, 3G) (4: 1G, 42: N, 48N I) (23N)	15 0 0 1168 741 120-29 4/5 2/6 (3) (42N 18G) (3 G) (42N 18G) (3 G) (42N 19G) (44N)	15.0 0.0 21.2 23.2 23.2 30-39 6/8 6/8 7/9 140 25.2 25.2 25.2 25.2 25.2 25.2 25.2 25.	15 0 45 35 40-49 3/14 3/10 48N, 27G N, 38G, 1 46G, 310 36G) (34N G) (44N, 5G, 30G)	0 0 0 0 0 50+ 0/0 0/0 1/4 , 9G) 18G, 6)
BY PERIOD Oilers Opponents SCORING Gerela LeVias Hopkins Joiner Richardson Dawkins Reed Beirne Campbell Granger Peacock Rhome Pritchard Oilers Opponents RUSHING Dawkins Richardson Hopkins Campbell Granger Rhome LeVias Naponic C. Johnson Smiley Oilers Opponents	TD R 0 5 3 3 2 2 1 1 1 1 2 3 44	9 5 1 9 1 1 9 1 1 1 1 1 1 1 1 1 1 1 1 1	7 502 888 RT 0 0 0 0 0 0 0 0 0 0 0 0 0 0 0 0 0 0 0	23/23 23	18/32 18/32 14/30 1 Lg 2 496 6 344 6 12 2 28 8 15 9 11 6 9 9 0 (0	S TP 0 77 0 30 0 18 0 18 0 18 0 12 0 6 0 6 0 6 0 6 0 6 1 2 1 217 1 352 1 TD 0 2 1 217 1 352 1 TD 0 2 1 2 17 1 352 1 TD 0 10 0 10 0 10 0 10 0 10	Lewis Reed Oilers Opponents FIELD GOALS Gerela Oilers Opponents Gerela: (46N, 8 (40N, 34G) (46l 48G) (26G, 26G (37G) Opponents: (2 45N, 43G) (57N 39G) (52B, 52N SACKS records not ava Oilers 30.0, Op TACKLES (Sol records not ava	3G) (10G) (2 N, 48B, 49N G) () (41N, 3 77N) (40N, 3 N) (45G) (46 N) (33B, 24N ailable ponents 33 lo-Assists-1 ailable	1 1 1 555 32 1-19 12 55/5 51/5 1/1 188G, 373 (4:1,48N, 13G) (4:1,4	15 0 0 1168 741 20-29 4/5 4/5 2/6 G) (422 18G) (3 3G) (47 (44N)	15.0 0.0 21.2 23.2 23.2 30-39 6/8 6/8 7/9 1, 40B, 32N) (27 1, 40B, 3, 51G, 1, 40B, 3, 51G, 1, 20B, 1, 20	15 0 45 35 40-49 3/14 3/10 48N, 27G 7N, 38G, 1 46G, 31G 36G) (34N G) (44N, 55G, 30G)	0 0 0 0 0 0 50+ 0/0 0/0 1/4 , 9G) (8G, 3) 1, 422B, (35G)
BY PERIOD Oilers Opponents SCORING Gerela LeVias Hopkins Joiner Richardson Dawkins Reed Beirne Campbell Granger Peacock Rhome Pritchard Oilers Opponents RUSHING Dawkins Campbell Granger Rhome LeVias Naponic C. Johnson Smiley Oilers Opponents PASSING C. Johnson	DS 45 TD F 0 5 3 3 3 2 2 1 1 1 1 1 0 23 4 4 4	19 5 1 9 1 1 9 1 1 1 1 1 1 1 1 1 1 1 1 1	7 50 2 89 RT 0 0 0 0 0 0 0 0 0 0 0 0 0 0 0 0 0 0 0	23/23 PAT 23/23 23/23 23/23 23/23 23/23 23/23 23/23 23/23 23/23 23/23 23/23 23/23 24/44 24/44 25/23 26/23 27/2	18/32 18/32 14/30 18/32 14/30 11/30	PTS 217 352 S TP 0 77 0 30 0 18 0 12 0 6 0 0	Lewis Reed Oilers Opponents FIELD GOALS Gerela Oilers Opponents Gerela: (46N, 8 (40N, 34G) (46i 48G) (26G, 26G (37G) Opponents: (2 45N, 43G) (57N 39G) (52B, 52N SACKS records not ava Oilers 30.0, Op TACKLES (Sol records not ava	3G) (10G) (2 N, 48B, 49N 3) () (41N, 3 17N) (40N, 3 N) (45G) (46 N) (33B, 24N hilable oponents 33 lo-Assists-1 hilable	1 1 1 555 32 1-19 2 555 555 171 1286, 377 1, 48N, 48N, 48N, 48N, 48N, 48N, 48N, 48N	15 0 0 11688 741 11688 741 11686 741 1168	15.0 0.0 21.2 21.2 23.2 30-39 6/8 6/8 7/9 N, 40B, 12N) (27 N, 37B, 3,51G, 3,84G, 2,54G,	15 0 45 35 40-49 3/14 3/10 48N, 27G 7N, 38G, 1 46G, 31C 36G) (34N, 5G, 30G)	0 0 0 0 0 0 50+ 0/0 0/0 0/0 1/4 , 9G) 88G, 35G)
BY PERIOD Oilers Opponents SCORING Gerela LeVias Hopkins Joiner Richardson Dawkins Reed Beirne Campbell Granger Peacock Rhome Pritchard Oilers Opponents RUSHING Dawkins Richardson Hopkins Campbell Granger Rhome LeVias Naponic C. Johnson Smiley Oilers Opponents PASSING C. Johnson Rhome	DS 45 TD F 0 5 3 3 3 2 2 1 1 1 1 1 0 23 4 4 4	9 5 1 9 1 1 9 1 1 1 1 1 1 1 1 1 1 1 1 1	7 502 898 RT 0 0 0 0 0 0 0 0 0 0 0 0 0 0 0 0 0 0	23/23 23/23 23/23 23/23 23/23 23/23 23/23 23/23 24/44 23/23 24/44 24/44 25/23 26/23 27/23 27/23 28	18/32 18/32 14/30 1 Lc 2 48 3 15 3 11 3 24 9 28 3 15 0 (7 49 3 35	PTS 217 352 S TP 0 77 0 30 0 18 0 12 0 6 0 6 0 6 0 6 0 6 1 2 1 352 1 TD 2 4 2 2 3 3 3 1 1 4 0 0 0 0 0 0 0 0 0	Lewis Reed Oilers Opponents FIELD GOALS Gerela Oilers Opponents Gerela: (46N, 8 (40N, 34G) (46l 48G) (26G, 26G (37G) Opponents SACKS records not ava Oilers 30.0, Op TACKLES (Sol records not ava 60 (57N) TACKLES (Sol 7 (agg) (10G) (2 N, 48B, 49N 3) () (41N, 3 7N) (40N, 3 N) (45G) (46 N) (33B, 24N ailable oponents 33 lo-Assists-1 ailable	1 1 1 555 32 1-19 2 555 575 171 188G, 377 1, 48N, 13G) (4: 10, 42) 1, (23N) 3.0 [Total]	15 0 0 1168 741 1168 741 20-29 4/5 4/5 2/6 (3) (42N 18G) (3 18G) (3 19G) (42N 19G) (44N)	15.0 0.0 0.0 0.0 0.0 0.0 0.0 0.0 0.0 0.0	15 0 45 35 3/14 3/10 3/14 3/10 48N, 27G 7N, 38G, 146G, 31C 36G) (34N, 5G, 30G) 5G, 30G)	0 0 0 0 0 0 0 0 50+ 0/0 0/0 1/4 , 9G) 18G, 3, 42B, (35G)
BY PERIOD Oilers Opponents SCORING Gerela LeVias Hopkins Joiner Richardson Dawkins Reed Beirne Campbell Granger Peacock Rhome Pritchard Oilers Opponents RUSHING Dawkins Richardson Hopkins Campbell Granger Rhome LeVias Naponic C. Johnson Smiley Oilers Opponents PASSING C. Johnson Levias C. Johnson Dawkins Richardson Richardson Richardson Richardson Rome LeVias Richardson Richardson Richardson Rome LeVias Richardson Richardson Rome LeVias Rome LeVias Richardson Richar	DS 45 TD F 0 5 3 3 3 2 2 1 1 1 1 1 0 23 4 4 4	19 5 1 9 1 9 1 1 9 1 1 1 1 9 1 1 1 1 1 1	7 502 888 RT 0 0 0 0 0 0 0 0 0 0 0 0 0 0 0 0 0 0 0	23/23 23/23 23/23 23/23 23/23 23/23 24/44 3.6 3.6 3.6 3.6 3.6 3.6 3.6 3.6	18/32 18/32 14/30 1 Lc 2 49 6 12 2 28 8 15 9 (1) 11 6 34 6 12 2 28 8 15 9 (2) 11 15 9 (3) 11 15 16 17 18 18 18 18 18 18 18 18 18 18 18 18 18	PTS 217 352 S TP 0 77 0 30 0 18 0 12 0 12 0 6 0 6 0 6 0 6 1 2 1 21 1 352 1 21 1 352 1 2 1 2 1 2 1 2 1 3 5 1 1 1 1 1 1 1 1 1	Lewis Reed Oilers Opponents FIELD GOALS Gerela Oilers Opponents Gerela: (46N, 8 (40N, 34G) (46l 48G) (26G, 26G (37G)) Opponents: (2 45N, 43G) (57N 39G) (52R, 52N Tecords not ava Oilers 30.0, Optonents oiler	(10G) (2 N, 48B, 49N G) () (41N, 3 (7N) (40N, 3 N) (45G) (46 N) (33B, 24N (13B) (13B) (14B) (14B	1 1 1 555 32 1-19 2 555 575 171 188G, 377 1, 48N, 13G) (4: 10, 42) 1, (23N) 3.0 [Total]	15 0 11168 741 120-29 4/5 2/6 (33G) (42) 18G) (5 33G) (47 G) (23E, 32G, '0) (44N)	15.0 0.0 21.2 23.2 23.2 23.2 30-39 6/8 6/8 7/9 140B, 37B, 3.51G, 3.14G, 38 15/124 10/85 8/53	15 0 45 35 35 40-49 3/14 3/10 48N, 27G 7N, 38G, 1 46G, 31C 36G) (34N G) (44N, 5G, 30G) 55G, 30G)	0 0 0 0 0 0 0 0 0 0 0 0 0 0 0 0 0 0 0
BY PERIOD Oilers Opponents SCORING Gerela LeVias Hopkins Joiner Richardson Dawkins Reed Beirne Campbell Granger Peacock Rhome Pritchard Oilers Opponents RUSHING Dawkins Campbell Granger Richardson Hopkins Campbell Granger Rhome LeVias Naponic C. Johnson Smiley Oilers Opponents PASSING C. Johnson Rhome Naponic LeVias	DS 45 TD R 0 5 3 3 2 2 1 1 1 1 0 23 44	10	7 502 888 RT 0 0 0 0 0 0 0 0 0 0 0 0 0 0 0 0 0 0 0	23/23 PAT 23/23 23/23 23/23 23/23 44/44 5 Avg 7 4.2 8 3.6 9 3.2 9 3.3 4 6.0 9 6.0 6 3.7 5 3.8 Pc 51.2 52.4 9 9 9 9 9 9 9 9 9 9 9 9 9 9 9 9 9 9 9	18/32 18/32 14/30 1 Lg 2 49/6 6 34/6 6 34/6 6 12/8 8 15/9 9 11/1 6 9 9 49/8 8 35/8 1 11/6 9 49/8 1 11/6 9 49/8 1 11/6 1 1	PTS 217 352 S TP 0 77 0 30 0 18 0 12 0 6 0 0	Lewis Reed Oilers Opponents FIELD GOALS Gerela Oilers Opponents Gerela: (46N, 8 (40N, 34G) (46N, 26) (37G) Opponents: (2 45N, 43G) (57N 39G) (52B, 52N SACKS records not ava Oilers 30.0, Op TACKLES (Sol records not ava 614 5 4.25 0 0.00 0	10	1 1 1 5 5 5 5 5 5 5 5 5 5 5 5 5 5 5 5 5	15 0 0 11168 741 1168 741 20-29 4/5 4/5 2/6 G) (42N 18G) (3 G) (32B 1, 32G, 1, 44N)	15.0 0.0 21.2 21.2 22.2 30-39 6/8 6/8 7/9 N, 40B, 15/2N) (27 15/124 10/85 8/53 0/0	15 0 45 35 40-49 3/14 3/10 48N, 27G 67N, 38G, 1 46G, 31C 36G) (34N, 5G, 30G) 8 Ratir 59 61 59	0 0 0 0 0 0 0 0 50+ 0/0 0/0 1/4 , 9G) 8BG, (35G)
BY PERIOD Oilers Opponents SCORING Gerela LeVias Hopkins Joiner Richardson Dawkins Reed Beirne Campbell Granger Peacock Rhome Pritchard Oilers Opponents RUSHING Dawkins Richardson Hopkins Campbell Granger Rhome LeVias Naponic C. Johnson Smiley Oilers Opponents PASSING C. Johnson Levias C. Johnson Dawkins Richardson Richardson Richardson Richardson Rome LeVias Richardson Richardson Richardson Rome LeVias Richardson Richardson Rome LeVias Rome LeVias Richardson Richar	DS 4 5 5 3 3 3 2 2 1 1 1 1 1 0 23 3 44 4 4 4 4 4 4 4 4 4 4 4 4 4 4 4 4	19 5 1 9 1 9 1 1 9 1 1 1 1 9 1 1 1 1 1 1	7 502 888 RT 0 0 0 0 0 0 0 0 0 0 0 0 0 0 0 0 0 0 0	23/23 23/23 23/23 23/23 23/23 23/23 24/44 3.6 3.6 3.6 3.6 3.6 3.6 3.6 3.6	18/32 18/32 18/32 14/30 1 Lc 2 49 3 15 3 24 6 12 2 28 8 15 0 (1) 11 8 35 14 1 10 10 11 11 12 14 15 16 16 16 17 17 18 18 18 18 18 18 18 18 18 18 18 18 18	PTS 217 352 S TP 0 77 0 30 0 18 0 12 0 12 0 6 0 6 0 6 0 6 1 2 1 21 1 352 1 21 1 352 1 2 1 2 1 2 1 2 1 3 5 1 1 1 1 1 1 1 1 1	Lewis Reed Oilers Opponents FIELD GOALS Gerela Oilers Opponents Gerela: (46N, 8 (40N, 34G) (46l 48G) (26G, 26G (37G)) Opponents: (2 45N, 43G) (57N 39G) (52R, 52N Tecords not ava Oilers 30.0, Optonents oiler	(10G) (2 N, 48B, 49N G) () (41N, 3 (7N) (40N, 3 N) (45G) (46 N) (33B, 24N (13B) (13B) (14B) (14B	1 1 1 555 32 1-19 2 555 555 171 1286, 377 1481, 481, 1361 (143) (23N) 33.0 Fotal)	15 0 11168 741 120-29 4/5 2/6 (33G) (42) 18G) (5 33G) (47 G) (23E, 32G, '0) (44N)	15.0 0.0 21.2 23.2 23.2 23.2 30-39 6/8 6/8 7/9 140B, 37B, 3.51G, 3.14G, 38 15/124 10/85 8/53	15 0 45 35 3/14 3/10 3/14 3/10 48N, 27G 7N, 38G, 146G, 31G (34N, 5G, 30G) 56 61 5 9 61 5 9 61 5 6	0 0 0 0 0 0 0 50+ 0/0 0/0 0/0 1/4 , 9G) 18G, (35G)

	USUAL STARTING LINEUP
OFFEN	
WR	Charlie Joiner (18)
	Jim Beirne (81)
LT	Walt Suggs (76)
LG	Ken Gray (62)
C	Bobby Maples (50)
RG	Elbert Drungo (75)
RT TE	Glen Ray Hines (78)
WR	Alvin Reed (89) Jerry LeVias (23)
QB	Charley Johnson (12)
QD	Jerry Rhome (17)
RB	Mike Richardson (24)
IND	Woody Campbell (35)
FB	Joe Dawkins (34)
	Hoyle Granger (32)
	, ,
DEFEN	
LE	Pat Holmes (79)
LT	Willie Parker (74)
RT	Tom Domres (71)
RE	Elvin Bethea (65)
LLB	Olen Underwood (56) George Webster (90)
MLB	Garland Boyette (52)
RLB	Ron Pritchard (58)
LCB	Leroy Mitchell (41)
RCB	Zeke Moore (22)
SS	Ken Houston (29)
FS	Johnny Peacock (44)
ODEOL	AL 1070
K	ALISTS
P	Roy Gerela (3) Spike Jones (11)
F	Spike Jones (11)
Pro Bo	wl
Asst. C (LB), F.	one); Head Coach : Wally Lemm Coaches : Joe Childress (off. backs), Hugh Devore A. Dry (OL), Bud McFadin (DL), Fran Polsfoot (WR), chlinkman (DB)

AMERICAN FOOT	BALL C	ONFERE	NCE ST	ANDINGS
AFC EAST	w	L	т	Pct
Baltimore	11	2	1	.846
* Miami	10	4	0	.714
N.Y. Jets	4	10	0	.286
Buffalo	3	10	1	.231
Boston Patriots	2	12	0	.143
AFC CENTRAL	W	L	Т	Pct
Cincinnati	8	6	0	.571
Cleveland	7	7	0	.500
Pittsburgh	5	9	0	.357
Houston	3	10	1	.231
AFC WEST	W	L	Т	Pct
Oakland	8	4	2	.667
Kansas City	7	5	2	.583
San Diego	5	6	3	.455
Denver	5	8	1	.385
NATIONAL FOOT	BALL C	ONFERE	NCE ST	ANDINGS
NFC EAST	W	L	Т	Pct
Dallas	10	4	0	.714
N.Y. Giants	9	5	0	.643
St. Louis	8	5	1	.615
Washington	6	8	0	.429
Philadelphia	3	10	1	.231
NFC CENTRAL	W	L	Т	Pct
Minnesota	12	2	0	.857
* Detroit	10	4	0	.714
Chicago	6	8	0	.429
Green Bay	6	8	0	.429
NFC WEST	W	L	Т	Pct
San Francisco	10	3	1	.769
Los Angeles	9	4	1	.692
Atlanta	4	8	2	.333
New Orleans	2	11	1	.154
* Wild Card for Playo	ffs			

1969 SEASON (6-6-2 REGULAR SEASON, O-1 PLAYOFFS) · 2ND PLACE AFL EAST

DATE	OPPONENT	SCORE	W/L	ATT
Sep. 14	at Oakland	17-21	L	49,361
Sep. 21	at Buffalo	17-3	W	40,146
Sep. 28	MIAMI	22-10	W	41,086
Oct. 5	BUFFALO	28-14	W	46,485
Oct. 12	at Kansas City	0-24	L	45,805
Oct. 19	at New York	17-26	L	63,841
Oct. 26	DENVER	24-21	W	45,348
Nov. 2	at Boston	0-24	L	19,006
Nov. 9	CINCINNATI	31-31	Т	45,298
Nov. 16	at Denver	20-20	Т	45,002
Nov. 23	at Miami	32-7	W	27,218
Nov. 27	SAN DIEGO	17-21	L	40,065
Dec. 6	NEW YORK	26-34	L	51,923
Dec. 14	BOSTON	27-23	W	39,215
Dec. 21	at Oakland	7-56	L	53,539
		TITAN	S	OPP

	TITANS	OPP
Total First Downs	256	183
Rushing	95	77
Passing	146	93
Penalty	15	13
3rd Down: Made/Att		
4th Down: Made/Att		
Possession Avg.	25:43	34:17
Total Net Yards	4531	3773
Avg. Per Game	323.6	269.5
Total Plays	965	833
Avg. Per Play	4.7	4.5
Net Yards Rushing	1706	1556
Avg. Per Game	121.9	111.1
Total Rushes	440	430
Net Yards Passing	2825	2217
Avg. Per Game	201.8	158.4
Sacked/Yards Lost	36/322	32/278
Gross Yards	3147	2495
Att./Comp.	489/239	371/167
Completion Pct.	48.9	45.0
Had Intercepted	31	23
Punts/Average	70/38.9	85/43.1
Net Punting Avg.	70/35.8	85/36.8
Penalties/Yards	70/730	61/592
Fumbles/Ball Lost	24/17	27/17
Touchdowns	31	33
Rushing	12	10
Passing	15	18
Returns	4	5
BY PERIODS 1 2	3 4	OT PTS

Oilers		28	84	5	8 10	В	0	278
Opponents		92	82	5	1 5	4	0	279
SCORING	TD	RU	PA	RT	PAT	FG	s	TP
Gerela	0	0	0	0	29/29	19/40	0	86
Hopkins	5	4	1	0			0	30
LeVias	5	0	5	0			0	30
Beirne	4	0	4	0			0	26
Granger	4	3	1	0			0	24
Beathard	2	2	0	0			0	12
Reed	2	0	2	0			0	12
Trull	2	2	0	0			0	12
Campbell	1	1	0	0			0	6
Domres	1	0	0	1			0	6
Haik	1	0	1	0			0	6
Houston	1	0	0	1			0	6
Johnson	1	0	1	0			0	6
Moore	1	0	0	1			0	6
Peacock	1	0	0	1			0	6
Bethea	0	0	0	0			1	2
Richardson	0	0	0	0			0	2
Oilers Opponents	31 33	12 10	15 18	0 5	29/29 33/33	19/40 16/30	1 0	278 279

2-Pt Conversions: Beirne, Richardson Oilers 2-2, Opponents 0-0

RUSHING	No	Yds	Avg	Lg	TD
Granger	186	740	4.0	23	3
Hopkins	131	473	3.6	43t	4
Burrell	41	147	3.6	19	0

			1.1					
Camahall			28	98	2.5	10		1
Campbell			28 19	98 89	3.5 4.7	16		2
Beathard				59 51				0
Richardson			5 11	42	10.2	28		-
Johnson					3.8	9 7		0
Trull			8	25	3.1			
Haik			2	21	10.5	11		0
LeVias			6	18	3.0	10		0
Davis			3	2	0.7	4		0
Oilers			440	1706	3.9	43t		12
Opponents			430	1556	3.6	56		10
RECEIVING			No	Yds	Avg	Lg		TD
Reed			51	664	13.0	43t		2
LeVias			42	696	16.6	86t		5
Beirne			42	540	12.9	37t		4
			29		11.7			1
Hopkins			29 27	338		56		
Haik				375	13.9	42		1
Granger			27	330	12.2	53		1
Campbell			7	82	11.7	37		0
Joiner			7	77	11.0	16		0
Burrell			5	28	5.6	8		0
Johnson			2	17	8.5	16		_1_
Oilers			239	3147	13.2	86t		15
Opponents			167	2495	14.9	79t		18
INTERCEPT	IONS		No	Yds	Avg	Lg		TD
Farr	0140		6	48	8.0	35		0
Houston			4	87	21.8	51t		1
Moore			4	71	17.8	51t		1
Hicks			4	36	9.0	20		0
Peacock			2	56	28.0	39		0
Webster			2	35	17.5	26		0
			1	35 2		26 2		0
Underwood			23	335	2.0	 51t		2
Oilers			23 31	335 441	14.6 14.2	57t		3
Opponents			31	441	14.2	3/1		3
PUNTING	No	Yds	Avg	Net	ТВ	In	Lg	В
Gerela	41	1656	40.4	37.0	0	0	70	0
Burrell	29	1066	36.8	34.1	1	0	56	0
Oilers	70	2722	38.9		1	0	70	0
Opponents	85	3660	43.1		7		78	0
PUNT RETU	RNS	No	FC	Yds	Avg	Lg		TD
LeVias		35	11	292	8.3	46		0
Richardson		7	7	93	13.3	27		0
Burrell		1	0	6	6.0	6		0
Oilers		43	18	391	9.1	46		0
Opponents		37	14	196	5.3	34		0
KICKOFF RE	THE	us.	No	Yds	Avg	Lg		TD
LeVias			38	940	24.7	87		0
Burrell			5	101	20.2	32		0
Joiner			3	73	24.3	28		0
Reed			3	0	0.0	0		0

Burrell	5	101	20.2	32	0
Joiner	3	73	24.3	28	0
Reed	3	0	0.0	0	0
Houston	0	27		20	0
Oilers	49	1141	23.3	87	0
Opponents	38	792	20.8	51	0
FIELD GOALS	1-19	20-29	30-39	40-49	50+
Gerela	9/9	5/6	3/12	1/8	1/5
Oilers	9/9	5/6	3/12	1/8	1/5
Opponents	8/9	3/7	3/5	2/9	0/0

Gerela: (59N, 51N, 28G) (23N, 21G) (38G, 17G, 17G, 31G, 30G) (45N, 42N, 54N, 39N) (35N, 41N) (35N, 12G) (44N, 39N, 22G) (35N) (37B, 30B, 60N, 50G) (38N, 47N, 46N, 18G, 19G) (21G, 10G, 18G) (42G) (24G) (48N, 30N, 13G, 19G) Opponents: (47N, 37N, 27N) (14G) (42B, 17G) (44N) (22N, 30G) (45N, 17G, 48G, 45G, 21G) (40N, 21N) (30N, 41N, 30G) (18G) (47N, 27G, 9G) () (25B) (10N, 10G, 38G) (10G, 19G, 27G)

SACKS

records not available

Oilers 32.0, Opponents 36.0

TACKLES (Solo-Assists-Total) records not available

PASSING Rating 55.6 Beathard 370 180 48.6 2455 6.64 10 21 86t 22/205 45.3 469 6.25 6 57 11/85 45.9 Davis 42 25 59.5 223 5.31 2 4 22 3/32 50.1 LeVias 0.00 0.0 0 0/0 39.6 Oilers 489 239 3147 86t 36/322 Opponents 371 167 45.0 2495 6.73 18 23 79t 32/278 58.0

USUAL STARTING LINEUP

OFFENSE Jim Beirne (81)

Walt Suggs (76) LT Tom Regner (60) C RG Bobby Maples (50) Sonny Bishop (66) Glen Ray Hines (78) RT ΤE Alvin Reed (89) WR Mac Haik (86) Jerry LeVias (23) QB Pete Beathard (11) RB Roy Hopkins (36)

Hoyle Granger (32)

FΒ

WR

Pat Holmes (79) Carel Stith (70) LE LT RT Tom Domres (71) RE Elvin Bethea (65) LLB MLB George Webster (90) Garland Boyette (52) RLB Olen Underwood (56) LCB Miller Farr (20) Zeke Moore (22) Ken Houston (29) RCB SS W.K. Hicks (33) Johnny Peacock (44)

SPECIALISTS

Roy Gerela (3) Roy Gerela (3) Ode Burrell (25)

AFL All-Star Game

All-AFL

GM: Don Klosterman; Head Coach: Wally Lemm Asst. Coaches: Joe Childress (off. backs), Hugh Devore (LB), F.A. Dry (OL), Bud McFadin (DL), Fran Polsfoot (WR), Walt Schlinkman (DB)

AMERICAN FOOTBALL LEAGUE STANDINGS

EASTERN DIVISION	W	L	Т	Pct
N.Y. Jets	10	4	0	.714
Houston	6	6	2	.500
Boston Patriots	4	10	0	.286
Buffalo	4	10	0	.286
Miami	3	10	1	.231
WESTERN DIVISION	w	L	Т	Pct
WESTERN DIVISION Oakland	W 12	L 1	T	Pct .923
	•••	L 1 3	T 1 0	
Oakland	12		T 1 0	.923
Oakland Kansas City	12 11	3		.923 .786

DIVISIONAL PLAYOFFS

Kansas City 13, N.Y. JETS 6; OAKLAND 56, Houston 7

AFL CHAMPIONSHIP

Kansas City 17, OAKLAND 7

17-7 REGULAR SEASON, O-O PLAYOFFS) · 2ND PLACE AFL EAST

					196	18 B	1 <u>/</u> 1	SON
DATE		ONEN.			ORE	W/L		ATT
Sep. 9		SAS C	ΙΤΥ		21-26	L		5,083
Sep. 14	at Mia				24-10	W		0,067
Sep. 21 Sep. 29	OAKL	n Dieg	0		14-30 15-24	L		5,217 5,098
Oct. 6	MIAN				7-24	Ĺ		5,096 5,109
Oct. 13	at Bo				16-0	W		2.502
Oct. 20		YORK	(14-20	ï.		1,710
Oct. 27	at But	ffalo			30-7	W		1,339
Nov. 3	at Cin	cinnat	i	2	27-17	W		1,012
Nov. 10	at Ne	w York			7-26	L	60),242
Nov. 17	DEN\	/ER			38-17	W	36	6,075
Nov. 28		nsas C	City		10-24	L		3,493
Dec. 7	BUFF				35-6	W		4,110
Dec. 15	BOST	ON		4	45-17	W	34	1,198
Total Flori D					TITAN			OPP
Total First D	owns					40 99		198 89
Rushing Passing						99 28		96
Penalty						13		13
3rd Dow	n. Mac	de/Att						
4th Dowr								
Possession .					34:	17	2	25:43
Total Net Yar	ds				43			3375
Avg. Per		Э			310		2	241.1
Total Pla						05		854
Avg. Per						1.8		4.0
Net Yards Ru					18			1704
Avg. Per Total Rus		9			128		1	121.7
Net Yards Pa					25	62 48		462 1671
Avg. Per					182			119.4
Sacked/					29/3			3/332
Gross Ya					28			2003
Att./Com	p.				414/1	91	359	9/158
Completi	on Po	t.			46	6.1		44.0
Had Inte		:d				25		20
Punts/Avera					73/41			/44.1
Net Punting					73/34			/37.9
Penalties/Ya					61/6			1/526
Fumbles/Bal Touchdowns					28/	13 38	1	17/10 26
Rushing	•					3 6 16		26
Passing						17		13
Returns						5		4
BY PERIODS		1	2		3	4	от	PTS
Oilers		65	81	5		02	0	303
Opponents		37	75	5	8	78	0	248
SCORING	TD	RU	PA	RT	PAT	FG	s	TP
Walker	0	0	0		26/26	8/16		50
Haik	8	0	8	0			0	48
Granger	7	7	0	0			0	42
Campbell	6	6	0	0			0	36
Reed	5	0	5	0			0	30
Beirne Wittenborn	4	0	4 0	0	11/11	4/13	0	24 23
Beathard	2	2	0	0	11/11	4/13	0	12
Farr	2	0	0	2			0	12
Houston	2	0	0	2			0	12
Carwell	1	0	Ö	1			Ö	6
Davis	1	1	0	0			0	6
Underwood	0	0	0	0			1	2
Oilers	38	16	17	5	37/37			303
Opponents	26	9	13	4	25/25	21/30) 1	248

2-Pt Conversions: Oilers 0-1, Opponents 1-1

RUSHING	No	Yds	Avg	Lg	TD
Granger	202	848	4.2	47t	7
Campbell	115	436	3.8	37	6
Blanks	63	169	2.7	10	0
Hopkins	31	104	3.4	18	0
Davis	15	91	6.1	20	1
Beathard	18	79	4.4	20	2
Trull	14	47	3.4	15	0
Norton	1	20	20.0	20	0
Haik	2	7	3.5	5	0
Beirne	1	3	3.0	3	0
Oilers	462	1804	3.9	47t	16
Opponents	462	1704	3.7	38	9

17-7 KEGU	JLA	R SE	12.NV	, U-U	PLA	YUFFS	• 2
RECEIVING			No	Yds	Avg	Lq	TD
Reed			46	747	16.2	60	5
Haik			32	584	18.3	59t	8
Beirne			31	474	15.3	66t	4
Granger			26	361	13.9	55	0
Campbell			21	234	11.1	39	0
Blanks			13	184	14.2	61	0
Frazier			9	123	13.7	19	0
Taylor			6	90	15.0	35	0
Hopkins			4	40	10.0	26	0
Burrell			2	35	17.5	33	0
Wittenborn			1	-8	-8.0	-8	0
Oilers			191	2864	15.0	66t	17
			158	2004	12.7		13
Opponents			156	2003	12.7	80t	13
INTERCEPTI	ons		No	Yds	Avg	Lg	TD
Houston			5	160	32.0	66t	2
Carwell			4	81	20.3	41	1
Farr			3	104	34.7	52t	2
Hicks			3	42	14.0	28	0
Norton			2	0	0.0	0	0
Webster			1	9	9.0	9	0
Boyette			1	Ö	0.0	Ō	0
Underwood			1	0	0.0	0	0
Oilers			20	396	19.8	66t	5
Opponents			25	326	13.0	36	2
Орроненто				020	.0.0	00	-
PUNTING	No	Yds	Avg		TB	In Lg	В
Norton	73	3008	41.2		7	0 64	2
Oilers	73	3008	41.2		7	0 64	2
Opponents	88	3882	44.1	37.9	5	0 70	0
PUNT RETUR	RNS	No	FC	Yds	Avg	Lg	TD
Carwell		27	2	227	8.4	32	0
Blanks		22	6	179	8.1	39	0
Burrell		2	2	26	13.0	15	0
Moore		1	0	11	11.0	11	0
Oilers		52	10	443	8.5	39	0
Opponents		40	7	379	9.5	67t	1
Орронента		40	'	3/3	3.5	071	
KICKOFF RE	TUR	NS	No	Yds	Avg	Lg	TD
Moore			32	787	24.6	45	0
Carwell			15	335	22.3	38	0
Burrell			2	70	35.0	40	0
Robertson			2	9	4.5	9	0
Hopkins			1	21	21.0	21	0
Houston			1	13	13.0	13	0
Oilers			53	1235	23.3	45	0

FIELD GOALS	1-19	20-29	30-39	40-49	50+
Walker	3/3	2/3	2/3	1/6	0/1
Wittenborn	1/2	1/2	1/3	1/4	0/2
Oilers	4/5	3/5	3/6	2/10	0/3
Opponents	4/5	8/10	7/8	2/6	0/1

Walker: () () () () () (21N) (44B, 42N, 39G, 22G, 19G) (27G, 41G) () (18G) (45N, 39G) (37N, 47N) (54N, 42N, 16G) Wittenborn: (47N) (52N, 32N, 34G) (36N) (40N) (53N, 22N) 32G, 28G, 21G) (34N, 12G) (50N, 17G) (40N, 28G, 36G) (42G)

SACKS

records not available

Oilers 33.0, Opponents 29.0

TACKLES (Solo-Assists-Total)

records not available

USUAL STARTING LINEUP

OFFENSE Jim Beirne (81) WR

Walt Suggs (76) Tom Regner (60) LT C RG Bobby Maples (50) Sonny Bishop (66) Glen Ray Hines (78) RT Alvin Reed (89) Mac Haik (86) Pete Beathard (11) WR QB Don Trull (10) RB Sid Blanks (42) Woody Campbell (35) Hoyle Granger (32)

DEFENSE

FΒ

Pat Holmes (79) LE LT Willie Parker (74) RT George Rice (72) Elvin Bethea (65) George Webster (90) Garland Boyette (52) RE RLB Olen Underwood (56) LCB RCB Miller Farr (20) Larry Carwell (41) SS Ken Houston (29) FS W.K. Hicks (33)

SPECIALISTS

Wayne Walker (15) John Wittenborn (67) Jim Norton (43)

AFL All-Star Game

All-AFL

GM: Don Klosterman; Head Coach: Wally Lemm Asst. Coaches: Joe Childress (off. backs), Hugh Devore (general coaching), F.A. Dry (OL), Bud McFadin (DL), Fran Polsfoot (WR), Walt Schlinkman (DB)

AMERICAN FOOTBALL LEAGUE STANDINGS

EASTERN DIVISION N.Y. Jets Houston	W 11 7	L 3 7	T 0	Pct .786
Miami	5	8	1	.385
Boston Patriots	4	10	0	.286
Buffalo	1	12	1	.077
WESTERN DIVISION	W	L	T	Pct
Oakland	12	2	0	.857
Kansas City	12	2	0	.857
San Diego	9	5	0	.643
Denver	5	9	0	.357
Cincinnati	3	11	0	.214

WESTERN DIVISION PLAYOFF

OAKLAND 41, Kansas City 6

AFL CHAMPIONSHIP

N.Y. JETS 27, Oakland 23

PASSING	Att	Cmp	Pct	Yards	Yds/Att	TD	Int	Lg	Sk/Yds	Rating
Beathard	223	105	47.1	1559	6.99	7	16	66t	14/150	51.0
Trull	105	53	50.5	864	8.23	10	3	60	9/94	98.3
Davis	86	33	38.4	441	5.13	0	6	55	6/72	26.4
Oilers	414	191	46.1	2864	6.92	17	25	66t	29/316	57.9
Opponents	359	158	44.0	2003	5.58	13	20	80t	33/332	50.9

History Tennessee Titans 2018 Media Guide

1967 SEASON (9-4-1 REGULAR SEASON, O-1 PLAYOFFS) · IST PLACE AFL EAST

DATE	OPPONENT	SCORE	W/L	ATT
Sep. 9	KANSAS CITY	20-25	L	28,003
Sep. 17	at Buffalo	20-3	W	41,384
Sep. 24	at San Diego	3-13	L	36,032
Oct. 1	DENVER	10-6	W	21,798
Oct. 15	at New York	28-28	Т	62,729
Oct. 22	at Kansas City	24-19	W	46,365
Oct. 29	BUFFALO	10-3	W	30,060
Nov. 5	at Boston	7-18	L	19,422
Nov. 12	at Denver	20-18	W	30,392
Nov. 26	BOSTON	27-6	W	28,044
Dec. 3	MIAMI	17-14	W	20,979
Dec. 10	OAKLAND	7-19	L	36,375
Dec. 16	SAN DIEGO	24-17	W	19,870
Dec. 23	at Miami	41-10	W	25,982
Dec. 31	at Oakland	7-40	L	53,330
		TITAN	s	OPP

	TITANS	OPP
Total First Downs	207	233
Rushing	111	86
Passing	86	126
Penalty	10	21
3rd Down: Made/Att		
4th Down: Made/Att		
Possession Avg.	34:17	25:43
Total Net Yards	3503	4055
Avg. Per Game	250.2	289.6
Total Plays	828	910
Avg. Per Play	4.2	4.5
Net Yards Rushing	2122	1637
Avg. Per Game	151.6	116.9
Total Rushes	476	424
Net Yards Passing	1381	2418
Avg. Per Game	98.6	172.7
Sacked/Yards Lost	20/151	25/201
Gross Yards	1532	2619
Att./Comp.	332/145	461/228
Completion Pct.	43.1	49.5
Had Intercepted	20	26
Punts/Average	71/42.6	63/41.0
Net Punting Avg.	71/35.5	63/35.0
Penalties/Yards	61/698	59/614
Fumbles/Ball Lost	17/7	29/13
Touchdowns	31	18
Rushing	12	7
Passing	11	10
Returns	8	1
BY PERIODS 1 2	3 4	OT PTS

Oilers		40	89	6	5 6	4	0	258
Opponents		28	56	4	2 7	3	0	199
SCORING	TD	RU	PA	RT	PAT	FG	S	TP
Wittenborn	0	0	0	0	30/30	14/28	0	72
Granger	9	6	3	0			0	54
Campbell	6	4	2	0			0	36
Farr	3	0	0	3			0	18
Houston	3	0	0	3			0	18
Blanks	2	1	1	0			0	12
Bass	1	0	1	0			0	6
Beathard TM	1	1	0	0			0	6
Frazier	1	0	1	0			0	6
Ledbetter TM	1	0	1	0			0	6
Moore	1	0	0	1			0	6
Norton	1	0	0	1			0	6
Reed	1	0	1	0			0	6
Taylor	1	0	1	0			0	6
Oilers	31	12	11	8	30/30	14/28	0	258
Opponents	18	7	10	1	14/14	23/42	1	199

2-Pt Conversions: Oilers 0-1, Opponents 3-4

RUSHING	No	Yds	Avg	Lg	TD
Granger	236	1194	5.1	67	6
Campbell	110	511	4.6	42	4
Blanks	66	206	3.1	16	1
Beathard LG	32	133	4.2	23	1
Beathard TM	32	133	4.2	23	1
Hopkins	13	42	3.2	19	0
Davis	5	23	6.4	10	0
Elkins	2	19	9.5	14	0
Lee TM	5	0	0.0	7	0
Burrell	3	-3	-1.0	2	0
Trull TM	3	-5	-1.7	7	0
Norton	1	-7	-7.0	-7	0
Oilers	476	2122	4.5	67	12
Opponents	424	1637	3.9	35	7

DECEMBIO	NI-	V-1-	A	1	TD
RECEIVING	No	Yds	Avg	Lg	TD
Granger	31	300	9.7	43t	3
Frazier	23	253	11.0	53	1
Taylor	18	233	12.9	23	1
Campbell	17	136	8.0	32	2
Burrell	12	193	16.1	39	0
Reed	11	144	13.1	20	1
Blanks	11	93	8.5	39t	1
Bass	5	42	8.4	15	1
Poole	4	55	13.8	18	0
Ledbetter TM	4	43	10.8	16	1
Elkins	3	32	10.7	16	0
Hopkins	3	9	3.0	7	0
Lee TM	1	-1	-1.0	-1	0
Oilers	143	1532	10.7	53	11
Opponents	228	2619	11.5	44t	10
INTERGERTIONS	NI-	V-1-		1.0	TD

INTERCEPTIONS		No	Yds	Avg	Lo	1	TD
Farr		10	264	26.4	67	7	3
Norton		6	73	12.2	26	3	1
Houston		4	151	37.8	78	3	2
Hicks		3	122	40.7	62	2	0
Webster		1	23	23.0	23	3	0
Underwood		1	8	8.0	8	3	0
Jancik		1	4	4.0	4	1	0
Carwell		0	31		31	1	0
Oilers		26	676	26.0	78	3	6
Opponents		20	156	7.8	32	t	1
PUNTING No	Yds	Avg	Net	ТВ	In	Lg	В

INOITOIT	/ !	3023	72.0	55.5	- 0	- 0	50	
Oilers	71	3025	42.6	35.5	6	0	58	1
Opponents	63	2583	41.0	35.0	6	0	71	1
DUNT DETUC		NI-		V-1-				
PUNT RETUR	KNS	No	FC	Yds	Avg	Lg]	TD
Carwell		9	4	154	17.1	54	1	0
Jancik		6	2	19	3.2	19	9	0
Moore		5	1	82	16.4	46	3	0
Blanks		0	2	0		-	-	0
Burrell		0	5	0		-	-	0
Oilers		20	14	255	12.8	54	1	0
Opponents		41	12	383	9.3	52	2	0

KICKOFF RETURNS	No	Yds	Avg	Lg	TD
Jancik	16	349	21.8	49	0
Moore	14	405	28.9	92t	1
Carwell	8	164	20.5	27	0
Houston	2	40	20.0	24	0
Campbell	1	19	19.0	19	0
Farr	1	17	17.0	17	0
Hopkins	1	26	26.0	26	0
Reed	1	0	0.0	0	0
Oilers	44	1020	23.2	92t	1
Opponents	51	950	18.6	37	0

FIELD GOALS	1-19	20-29	30-39	40-49	50+
Wittenborn	2/2	5/5	3/6	4/11	0/4
Oilers	2/2	5/5	3/6	4/11	0/4
Opponents	7/8	1/5	5/9	9/15	1/5

Wittenborn: () (22G, 42G) (31G, 52N) (31N, 46N, 16G) (42N, 52N) (45G) (25G) () (41G, 15G, 51N, 44B, 57N) (47G, 44N, 23G) (32N, 41N, 20G) (46N) (31G) (29G, 38N, 48N, 38G) Opponents: (54G, 25B) (47G, 40N) (14G, 42G, 38N) (46N, 41B, 41N, 38G, 31G) (10G, 27G, 34B, 44N) (40G, 13G, 39B) (47G, 22N) (40G, 12G, 18G, 13B, 50N) (36N, 29N, 43G) (40G, 30G, 50N, 51N) (51N, 24N) (12G, 46N, 32G, 31G, 45G) (18G) (48G)

SACKS

records not available
Oilers 25.0, Opponents 20.0

TACKLES (Solo-Assists-Total) records not available

USUAL	STARTING	LINEUP

NSE
Charles Frazier (28)
Walt Suggs (76)
Bob Talamini (61)

LG C RG Bobby Maples (50) Sonny Bishop (66) Glen Ray Hines (78) RT ΤE Alvin Reed (89) WR QB Ode Burrell (25) Pete Beathard (11) Woody Campbell (35)

Hoyle Granger (32)

DEFENSE

Pat Holmes (79)
Willie Parker (74)
George Rice (72)
Don Floyd (75)
George Webster (90)
Garland Boyette (52)
Olen Underwood (56)
Miller Farr (20)
W.K. Hicks (33)
Ken Houston (29)
Jim Norton (43)

SPECIALISTS

John Wittenborn (67) Jim Norton (43)

AFL All-Star Game

All-AFL

GM: Don Klosterman; Head Coach: Wally Lemm Asst. Coaches: Joe Childress (off. backs), Hugh Devore (WR), F.A. Dry (OL), Bud McFadin (DL), Wayne Robinson (LB), Walt Schlinkman (DB)

AMERICAN FOOTBALL LEAGUE STANDINGS

EASTERN DIVISION	VV	L	- 1	PCt
Houston	9	4	1	.692
N.Y. Jets	8	5	1	.615
Buffalo	4	10	0	.286
Miami	4	10	0	.286
Boston	3	10	1	.231
WESTERN DIVISION	w	L	Т	Pct
WESTERN DIVISION Oakland	W 13	L 1	T 0	Pct .929
		L 1 5	T 0 0	
Oakland	13	-		.929
Oakland Kansas City	13 9	5		.929 .643

AFL CHAMPIONSHIP

OAKLAND 40, Houston 7

PASSING	Att	Cmp	Pct	Yards	Yds/Att	TD	Int	Lg	Sk/Yds	Rating
Beathard LG	231	94	40.7	1114	4.82	9	14	43t	15/125	43.8
Beathard TM	229	94	41.0	1114	4.86	9	14	43t	14/111	44.2
Lee TM	72	36	50.0	309	4.29	2	4	53	2/12	47.7
Davis	19	9	47.4	71	3.74	0	2	17	2/10	17.5
Trull TM	11	4	36.4	38	3.45	0	0	16	2/18	46.8
Campbell	1	0	0.0	0	0.00	0	0	0	0/0	39.6
Oilers	332	143	43.1	1532	4.61	11	20	53	20/151	43.1
Opponents	461	228	49.5	2619	5.68	10	26	44t	25/201	50.7

1966 SEASON (3-11 REGULAR SEASON, O-O PLAYOFFS) · 4TH PLACE AFL EAST

DATE	OPPONENT	SCORE	W/L	ATT
Sep. 3	DENVER	45-7	W	30,156
Sep. 10	OAKLAND	31-0	W	31,763
Sep. 18	at New York	13-52	L	54,681
Sep. 25	at Buffalo	20-27	L	42,526
Oct. 2	at Denver	38-40	L	27,203
Oct. 16	NEW YORK	24-0	W	30,823
Oct. 23	MIAMI	13-20	L	23,173
Oct. 30	at Kansas City	23-48	L	31,676
Nov. 6	at Oakland	23-38	L	34,102
Nov. 13	at Boston	21-27	L	23,426
Nov. 20	BUFFALO	20-42	L	27,312
Dec. 4	SAN DIEGO	22-28	L	17,569
Dec. 11	BOSTON	14-38	L	17,100
Dec. 18	at Miami	28-29	L	20,045
		TITAN	S	OPP
Total Firs	t Downs	24	6	244
Rushi	ing	7	'6	88
Passi	ng	14	4	131
Penal	ty	2	26	25

	IIIAIIO	011
Total First Downs	246	244
Rushing	76	88
Passing	144	131
Penalty	26	25
3rd Down: Made/Att		
4th Down: Made/Att		
Possession Avg.		
Total Net Yards	4412	4995
Avg. Per Game	315.1	356.8
Total Plays	926	881
Avg. Per Play	4.8	5.7
Net Yards Rushing	1515	1833
Avg. Per Game	108.2	130.9
Total Rushes	413	422
Net Yards Passing	2897	3162
Avg. Per Game	206.9	225.9
Sacked/Yards Lost	28/271	21/228
Gross Yards	3168	3390
Att./Comp.	485/226	438/209
Completion Pct.	46.6	47.7
Had Intercepted	28	18
Punts/Average	69/42.1	68/40.0
Net Punting Avg.	69/37.4	68/35.3
Penalties/Yards	71/682	69/725
Fumbles/Ball Lost	19/12	25/13
Touchdowns	41	50
Rushing	11	10
Passing	29	35
Returns	1	5
DV DEDIODS 4 2	2 4	OT DTC

Opponents		54	156	9	3 9	3	0	396
SCORING	TD	RU	PA	RT	PAT	FG	s	TP
Blanda	0	0	0	0	39/40	16/30	0	87
Frazier	12	0	12	0			0	72
Trull	7	7	0	0			0	42
Burrell	5	0	5	0			0	30
Elkins	3	0	3	0			0	18
Hennigan	3	0	3	0			0	18
Johnson	3	3	0	0			0	18
McLeod	3	0	3	0			0	18
Blanks	2	0	2	0			0	12
Granger	2	1	1	0			0	12
Cline TM	1	0	0	1			0	6
Oilers	41	11	29	1	39/40	16/30	1	335

107

56 121

2-Pt Conversions: Oilers 0-0, Opponents 1-1

51

Oilers

Opponents

RUSHING	No	Yds	Avg	Lg	TD
Burrell	122	406	3.3	45	0
Granger	56	388	6.9	69t	1
Blanks	71	235	3.3	30	0
Johnson	70	226	3.2	28t	3
Trull	38	139	3.7	23t	7
Tolar	46	105	2.3	17	0
Stone	6	18	3.0	12	0
Blanda	3	1	0.3	1	0
Lee	1	-3	-3.0	-3	0
Oilers	413	1515	3.7	69t	11
Opponents	422	1833	4.3	77t	10

RECEIVING			No	Yds	Avg	Lq	TD
Frazier			57	1129	19.8	79t	12
Burrell			33	400	12.1	34	5
Hennigan			27	313	11.6	26	3
McLeod			23	339	14.7	41	3
Elkins			21	283	13.5	62	3
Blanks			19	234	12.3	42t	2
Tolar			13	68	5.2	14	0
Poole			12	131	10.9	19	0
Granger			12	104	8.7	27t	1
Johnson			8	150	18.8	53	0
Stone			11	17	17.0	17	0
Oilers			226	3168	14.0	79t	29
Opponents			209	3390	16.2	80t	35
INTERCEPTI	ONS		No	Yds	Avg	Lg	TD
Norton			4	125	31.3	56	0
Glick			4	57	14.3	41	0
Hicks			3	12	4.0	12	0
Jancik			2	36	18.0	35	0
Parrish			2	0	0.0	0	0
Cline TM			1	23	23.0	23	0
Caveness			1	6	6.0	6	0
Baker			1	0	0.0	0	0
Oilers			18	259	14.4	56	0
Opponents			28	448	16.0	66t	3
PUNTING	No	Yds	Avg			In Lo	
Norton	69	2908	42.1			0 65	
Oilers	69	2908	42.1			0 65	
Opponents	68	2720	40.0	35.3	8	0 65	5 0
	-		70.0	, 33.3		0 0.	
DIINT PETII							TD
PUNT RETUR		No	FC	Yds	Avg	Lg	TD 0
Jancik		No	FC	Yds 62	Avg 6.2	Lg 28	0
Jancik Burell		No 10 8	FC 6 7	Yds 62 78	6.2 9.8	Lg 28 29	0
Jancik Burell Trammel		No 10 8 5	FC 6 7 3	Yds 62 78 19	Avg 6.2 9.8 3.8	Lg 28 29 8	0 0 0
Jancik Burell Trammel Oilers		No 10 8 5	FC 6 7 3 16	Yds 62 78 19 159	6.2 9.8 3.8 6.9	Lg 28 29 8 29	0 0 0
Jancik Burell Trammel		No 10 8 5	FC 6 7 3	Yds 62 78 19	Avg 6.2 9.8 3.8	Lg 28 29 8	0 0 0
Jancik Burell Trammel Oilers Opponents	RNS	No 10 8 5 23 37	6 7 3 16 10	Yds 62 78 19 159 269	6.2 9.8 3.8 6.9 7.3	28 29 8 29 42	0 0 0 0
Jancik Burell Trammel Oilers Opponents	RNS	No 10 8 5 23 37	6 7 3 16 10	Yds 62 78 19 159 269 Yds	6.2 9.8 3.8 6.9 7.3	Lg 28 29 8 29 42 Lg	0 0 0 0 0
Jancik Burell Trammel Oilers Opponents KICKOFF RE Jancik	RNS	No 10 8 5 23 37	FC 6 7 3 16 10 No 34	Yds 62 78 19 159 269 Yds 875	6.2 9.8 3.8 6.9 7.3 Avg 25.7	Lg 28 29 8 29 42 Lg 53	0 0 0 0 0 TD
Jancik Burell Trammel Oilers Opponents KICKOFF RE Jancik Blanks	RNS	No 10 8 5 23 37	FC 6 7 3 16 10 No 34 21	Yds 62 78 19 159 269 Yds 875 487	Avg 6.2 9.8 3.8 6.9 7.3 Avg 25.7 23.2	28 29 8 29 42 Lg 53 37	0 0 0 0 0 TD
Jancik Burell Trammel Oilers Opponents KICKOFF RE Jancik Blanks Boyette	RNS	No 10 8 5 23 37	FC 6 7 3 16 10 No 34 21 3	Yds 62 78 19 159 269 Yds 875 487 42	Avg 6.2 9.8 3.8 6.9 7.3 Avg 25.7 23.2 14.0	Lg 28 29 8 29 42 Lg 53 37 18	0 0 0 0 0 TD 0 0
Jancik Burell Trammel Oilers Opponents KICKOFF RE Jancik Blanks Boyette Trammel	RNS	No 10 8 5 23 37	FC 6 7 3 16 10 No 34 21 3 3	Yds 62 78 19 159 269 Yds 875 487 42 63	Avg 6.2 9.8 3.8 6.9 7.3 Avg 25.7 23.2 14.0 21.0	Lg 28 29 8 29 42 Lg 53 37 18 26	0 0 0 0 0 TD 0 0
Jancik Burell Trammel Oilers Opponents KICKOFF RE Jancik Blanks Boyette Trammel Hayes	RNS	No 10 8 5 23 37	FC 6 7 3 16 10 No 34 21 3 3 2	Yds 62 78 19 159 269 Yds 875 487 42 63 31	Avg 6.2 9.8 3.8 6.9 7.3 Avg 25.7 23.2 14.0 21.0 15.5	Lg 28 29 8 29 42 Lg 53 37 18 26 16	0 0 0 0 0 TD 0 0
Jancik Burell Trammel Oilers Opponents KICKOFF RE Jancik Blanks Boyette Trammel Hayes Burrell	RNS	No 10 8 5 23 37	FC 6 7 3 16 10 No 34 21 3 3 2 1	Yds 62 78 19 159 269 Yds 875 487 42 63 31 16	Avg 6.2 9.8 3.8 6.9 7.3 25.7 23.2 14.0 21.0 15.5 16.0	Lg 28 29 8 29 42 Lg 53 37 18 26 16 16	0 0 0 0 0 TD 0 0 0
Jancik Burell Trammel Oilers Opponents KICKOFF RE Jancik Blanks Boyette Trammel Hayes Burrell Oilers	RNS	No 10 8 5 23 37	FC 6 7 3 16 10 No 34 21 3 3 2 1 64	Yds 62 78 19 159 269 Yds 875 487 42 63 31 16	Avg 6.2 9.8 3.8 6.9 7.3 Avg 25.7 23.2 14.0 21.0 15.5 16.0 23.7	Lg 28 29 8 29 42 Lg 53 37 18 26 16 16 53	0 0 0 0 0 TD 0 0 0
Jancik Burell Trammel Oilers Opponents KICKOFF RE Jancik Blanks Boyette Trammel Hayes Burrell	RNS	No 10 8 5 23 37	FC 6 7 3 16 10 No 34 21 3 3 2 1	Yds 62 78 19 159 269 Yds 875 487 42 63 31 16	Avg 6.2 9.8 3.8 6.9 7.3 25.7 23.2 14.0 21.0 15.5 16.0	Lg 28 29 8 29 42 Lg 53 37 18 26 16 16	0 0 0 0 0 TD 0 0 0
Jancik Burell Trammel Oilers Opponents KICKOFF RE Jancik Blanks Boyette Trammel Hayes Burrell Oilers	RNS	No 10 8 5 23 37 NS	FC 6 7 3 16 10 No 34 21 3 3 2 1 64 60	Yds 62 78 19 159 269 Yds 875 487 42 63 31 16	Avg 6.2 9.8 3.8 6.9 7.3 Avg 25.7 23.2 14.0 21.0 15.5 16.0 23.7	Lg 28 29 8 29 42 Lg 53 37 18 26 16 16 53	0 0 0 0 0 TD 0 0 0

Blanda: (12N, 45N, 38G, 39G, 38N) (49N, 47G) (48G, 50G) (55N, 47G, 35G) (49G) (8G) (44N, 16G, 43G) (48G, 50N) (44G) (34N, 48N) (49G, 35G) (50N, 35N, 51G, 23B, 9G) () (53N) Opponents: () (41N, 48G) (32G) (50N, 47G, 32G) (35G, 31G, 25N, 46G, 52N, 46G) (27N, 49N) (49N, 43G, 42G) (29G, 47G) (48N, 24G) (28G, 44G, 29N) (47B, 50N) (33N) (13G, 35N) (50N)

3/4

1/1

0/1

0/1

3/6

SACKS

Blanda

Oilers

Opponents

335 0

15/30

0 396

records not available
Oilers 21.0, Opponents 28.0

TACKLES (Solo-Assists-Total)

records not available

USUAL STARTING LINEUP

OFFENSE

WR Charles Frazier (28) Walt Suggs (76) Bob Talamini (61) LG C RG Bobby Maples (50) Sonny Bishop (66) Glen Ray Hines (78) RT ΤE Bob McLeod (81) Bob Poole (88) Charlie Hennigan (87) WR George Blanda (16) RB Ode Burrell (25) Sid Blanks (42) FΒ Charles Tolar (44)

Gary Cutsinger (80)

DEFENSE

LE

LT Pat Holmes (79) RT Ernie Ladd (99) RE Don Floyd (75) Johnny Baker (84) LLB Doug Cline (31) Ron Caveness (51) RI B John Meyer (54) Theo Viltz (34) LCB RCB W.K. Hicks (33) SS Fred Glick (27) FS Jim Norton (43)

SPECIALISTS

George Blanda (16) Jim Norton (43)

AFL All-Star Game

GM: Don Klosterman; Head Coach: Wally Lemm Asst. Coaches: Joe Childress (off. backs), Hugh Devore (WR), F.A. Dry (OL), Bud McFadin (DL), Wayne Robinson (LB), Walt Schlinkman (DB)

AMERICAN FOOTBALL LEAGUE STANDINGS

EASTERN DIVISION Buffalo Boston Patriots N.Y. Jets Houston Miami	W 9 8 6 3 3	L 4 4 6 11	T 1 2 2 0	Pct .692 .677 .500 .214
WESTERN DIVISION	w	L	т	Pct
Kansas City	11	2	1	.846
Oakland	8	5	1	.615
San Diego	7	6	1	.538
Denver	4	10	0	.286

AFL CHAMPIONSHIP

2/6

2/6

0/4

8/12

8/12

3/7

4/6 7/13

Kansas City 31, BUFFALO 7

PASSING	Att	Cmp	Pct	Yards	Yds/Att	TD	Int	Lg	Sk/Yds	Rating
Blanda	271	122	45.0	1764	6.51	17	21	79t		55.3
Trull	172	84	48.8	1200	6.98	10	5	62		79.1
Humphrey	32	15	46.9	168	5.25	2	1	32t		70.8
Lee	8	4	50.0	27	3.38	0	1	10		18.2
Burrell	1	1	100.0	9	9.00	0	0	9		104.2
Tolar	1	0	0.0	0	0.00	0	0	0		39.6
Oilers	485	226	46.6	3168	6.53	29	28	79t	28/271	64.0
Opponents	438	209	47.7	3390	7.74	35	18	80t	21/228	83.6

LOGS SEASON 4TH PLACE AFL EAST

					96	SE	AS	UN
DATE	OPPO	ONEN	г	sc	ORE	W/L		ATT
Sep. 12	NEW	YORK		2	27-21	W	52	2,680
Sep. 19	BOST	ΓON		3	31-10	W		,445
Sep. 26	at Oa	kland		•	17-21	L	18	,166
Oct. 3	at Sa	n Dieg	0	•	14-31	L	28	,190
Oct. 17	at De	nver			17-28	L	32	,492
Oct. 24	KANS	SAS CI	TY	3	38-36	W	34	,670
Oct. 31	at Bu	ffalo		•	19-17	W	44	,267
Nov. 7	OAKL	AND		2	21-33	L	35	,729
Nov. 14	DEN\	/ER		2	21-31	L	28	,126
Nov. 21	at Ne	w York		•	14-41	L	55	,312
Nov. 28		nsas C	ity		21-52	L		,459
Dec. 5	BUFF				18-29	L		3,087
Dec. 12		DIEGO)		26-37	L		,120
Dec. 18	at Bo	ston			14-42	L	14	,508
					TITANS			OPP
Total First D	owns				227			266
Rushing					63			128
Passing					140			110
Penalty 3rd Dow	o: Ma	dα/Λ#			24	1		28
4th Dow					_			
Possession					30:00)		
Total Net Yar					3991			
Avg. Pei		e			285.1			
Total Pla					904	-		
Avg. Per				4.4				
Net Yards Ru				1178				
Avg. Per		е		84.1				
Total Rus					323			
Net Yards Pa Avg. Per					2813 200.9			
Sacked/					31/257			
Gross Ya		s Lost			3070			
Att./Com					550/224			
Completi	on Po	t.			40.7	7		
Had Inte		ed			35			
Punts/Avera					85/43.7			
Net Punting Penalties/Ya					85/37.8 76/841			-
Fumbles/Bal		ŀ			22/11			-
Touchdowns		•			37			
Rushing					10			
Passing					25			
Returns					2	2		
BY PERIODS	3	1	2			4 01		PTS
Oilers		51	57		7 11			298
Opponents		88	115	6	5 16	1 ()	429
SCORING	TD	RU	PA	RT	PAT	FG	s	TP
Blanda	0	0	0	0	28/28	11/21	0	61
Wi. Frazier	8	0	8	0			0	48
Burrell	7	3	4	0			0	46
C. Frazier	6	0	6	0			0	36
Spikes	3	3	0	0	6/6	1/2	0	27
Hennigan	4	0	4	0			0	24
Compton	2	0	2	0			0	12
Jackson	2	2	0	0			0	12 12
Trull N Evans	1	0	0	1			0	12

SCORING	TD	RU	PA	RT	PAT	FG	S	TP
Blanda	0	0	0	0	28/28	11/21	0	61
Wi. Frazier	8	0	8	0			0	48
Burrell	7	3	4	0			0	46
C. Frazier	6	0	6	0			0	36
Spikes	3	3	0	0	6/6	1/2	0	27
Hennigan	4	0	4	0			0	24
Compton	2	0	2	0			0	12
Jackson	2	2	0	0			0	12
Trull	2	2	0	0			0	12
N. Evans	1	0	0	1			0	6
McLeod	1	0	1	0			0	6
Onesti	1	0	0	1			0	6
Oilers	37	10	25	2	34/34	12/23	1	298
Opponents	50	17	27	6			1	429

2-Pt Conversions: Burrell 2, Oilers 2-3, Opponents 0-0

RUSHING	No	Yds	Avg	Lg	TD
Burrell	130	528	4.1	63t	3
Tolar	73	230	3.2	18	0
Spikes	47	173	3.7	20	3
Trull	29	145	5.0	18	2
Jackson	37	85	2.3	7	2
Hoffman	1	11	11.0	11	0
C. Frazier	1	10	10.0	8	0
Compton	1	2	2.0	2	0
Blanda	4	-6	-1.5	0	0
Oilers	323	1178	3.6	63t	10

(4-10 REG	ULAI	R SE	ASON	i, o-a	PL	YOFFS) • 4
RECEIVING			No	Yds	Avg	Lg	TD
Burrell			55	650	11.8	52t	4
Hennigan			41	578	14.1	53	4
C. Frazier			38	717	18.9	64t	6
Wi. Frazier			37	521	14.1	57t	8
Tolar			25	138	5.5	21	0
McLeod			15	226	15.1	49	1
Spikes			8	57	7.1	17	0
Compton			3	140	46.7	95t	2
Jackson			1	31	31.0	31	0
Weir			1	12	12.0	12	0
Oilers			224	3070	13.7	95t	25
INTERCEPTI	ONS		No	Yds	Avg	Lq	TD
Hicks			9	156	17.3	31	0
Norton			7	52	7.4	18	0
Jancik			4	90	22.5	36	0
Banfield			3	28	9.3	28	0
Glick			2	18	9.0	18	0
Cutsinger			1	72	72.0	72	0
Maples			1	0	0.0	0	0
Oilers			27	416	15.4	72	0
PUNTING	No	Yds	Avg	Net	тв	In Lg	В
Norton	85	3711	43.7	43.7	0	0 65	1
Oilers	85	3711	43.7	43.7	0	0 65	1
PUNT RETUR	RNS I	No	FC	Yds	Avg	Lg	TD
Jancik		12	0	85	7.1	25	0
Glick		7	0	44	6.3	13	0
Jaquess		4	0	17	4.3	11	0
Burrell		3	Ö	39	13.0	33	0
Hicks		1	0	4	4.0	4	0
Weir		1	Ō	0	0.0	0	Ō
Oilers		28	0	189	6.8	33	0
KICKOFF RE	TURN	s	No	Yds	Avg	Lq	TD
Jancik			18	430	23.9	43	0
Jaquess			13	280	21.5	69	0
Weir			10	215	21.5	33	0
Burrell			8	202	25.3	38	0
Hicks			7	181	25.9	40	0
Compton			4	68	17.0	30	0
Glick			4	84	21.0	24	0
Kinderman			4	72	18.0	29	0
Spikes			4	41	10.3	15	0
Jackson			2	39	19.5	25	0
Cheeks							
CHEEKS			1	19	19.0	19	0
			1 1				
Maples Williams				19 15 23	19.0 15.0 23.0	19 15 23	0

FIELD GOALS Dilers	1-19 5-6	20-29 1-1	30-39 4-7	40-49 3-7	50+ 0-2	
	4.40	20.20	20.20	40.40	5 0.	
Jilers	- ((1699	21.7	69	U	

Blanda: (39G, 8G) (36N, 36B, 45G) (44B, 10G) () (37G) (40N) (31G, 30G, 13G, 8G) () () (23N) (46N, 48N) (31B, 41G, 52N) (51N, 40G) ()

Spikes: () () () () (15G) (16N) () () () () () () ()

Opponents: records not available

SACKS

records not available
Oilers 22.0 Opponents 31.0

TACKLES (Solo-Assists-Total) records not available

	USUAL STARTING LINEUP
OFFEN	ISE
WR	Charles Frazier (28)
LT	Walt Suggs (76)
LG	Bob Talamini (61)
С	John Frongillo (55)
	Wayne Frazier (56)
RG	Sonny Bishop (66)
RT	Norm Evans (73)
TE WR	Willie Frazier (83) Charlie Hennigan (87)
QB	George Blanda (16)
RB	Ode Burrell (25)
FB	Charles Tolar (44)
10	Orlanes Total (44)
DEFEN	ISE
LE	Gary Cutsinger (80)
LT	Bud McFadin (64)
	Scott Appleton (70)
RT	Ed Husmann (82)
RE	Don Floyd (75)
LLB	Johnny Baker (84)
	Bobby Maples (50)
MLB	Doug Cline (31)
RLB LCB	Danny Brabham (85) Tony Banfield (40)
RCB	W.K. Hicks (33)
SS	Jim Norton (43)
FS	Fred Glick (27)
	Bobby Jancik (23)
	2022) 34.1011 (20)
SPECIA	ALISTS
K	George Blanda (16)
Р	Jim Norton (43)
AFL AI All-AFL	I-Star Game
Asst. C	arroll Martin; Head Coach : Hugh "Bones" Taylor coaches: Sammy Baugh (off. backs), Lou Rymkus /alt Schlinkman (defense), Joe Spencer (DL)

AMERICAN FOO	TBAL	L LEAGU	E STAN	DINGS
EASTERN DIVISION	w	L	Т	Pct
Buffalo	10	3	1	.769
N.Y. Jets	5	8	1	.385
Boston Patriots	4	8	2	.333
Houston	4	10	0	.286
WESTERN DIVISION	w	L	Т	Pct
San Diego	9	2	3	.818
Oakland	8	5	1	.615
Kansas City	7	5	2	.583
Denver	4	10	0	.286
AFL CHAMPIONSHIP				

PASSING	Att	Cmp	Pct	Yards	Yds/Att	TD	Int	Lg	Sk/Yds	Rating
Blanda	442	186	42.1	2542	5.75	20	30	95t		47.9
Trull	107	38	35.5	528	4.93	5	5	57t		48.3
Tolar	1	0	0.0	0	0.00	0	0	0	0	39.6
Oilers	550	224	40.7	3070	5.58	25	35	95t	31/257	47.9

1964 SEASON (4-10 REGULAR SEASON, 0-0 PLAYOFFS) · 4TH PLACE AFL EAST

	OPPO	DNEN.	T	SCC		W/L	ATT
Sep. 12		n Dieg	lo		1-27	L	22,632
Sep. 19	OAKL				2-28	W	26,482
Sep. 27	at De				3-17	W	22,651
Oct. 4		nsas C	ity		7-28	L	22,727
Oct. 11	BUFF				7-48	L	26,218
Oct. 17		w York			1-24	L	32,840
Oct. 25		DIEGO)		7-20	Ļ	21,671
Nov. 1	at But)-24	Ļ	40,119
Nov. 6	at Bos				4-25	L	28,161
Nov. 15	at Oa		ITV		0-20	Ļ	16,375
Nov. 22	BOST	SAS C	IIY		9-28 7-34	L	17,782
Nov. 29		YORK	,		7-34 3-17	W	17,560 16,225
Dec. 13 Dec. 20	DEN\		`		3-17 4-15	W	
Dec. 20	DLIN	LIX		J.	+-13	vv	15,839
Total First D					TITAN		OPP
Rushing					28		274
	,				8		102
Passing					18		155
Penalty	Maa	ام / ۸ مد				8	17
3rd Dov							
4th Dow Possession		ie/All					
Total Net Ya					487	4	
Avg. Pe		Э			348.		
Total Pla					94		
Avg. Pe					5.		
Net Yards R		1			134	7	
Avg. Pe	•	•			96.	2	
Total Ru					32	7	
Net Yards P	assing	ı			352	7	
Avg. Pe	r Game	9			251.	9	
Sacked	Yards	Lost			23/20	7	
Gross Yards							
Gross Y	ards				373	4	
Gross Y Att./Con				į	373 592/29		
	np.	t.		į		9	
Att./Con Comple Had Inte	np. tion Pc ercepte				592/29 50. 2	9 5 9	
Att./Con Comple Had Inte Punts/Avera	np. tion Pc ercepte age				592/29 50. 2 55/41.	9 5 9 2	
Att./Con Comple Had Inte Punts/Avera Net Punting	np. tion Pc ercepte age Avg.				592/29 50. 2 55/41. 55/35.	9 5 9 2 9	
Att./Con Comple Had Inte Punts/Avera Net Punting Penalties/Ya	np. tion Poercepte age Avg. ards	d			592/29 50. 2 55/41. 55/35. 70/68	9 5 9 2 9	
Att./Con Comple Had Inte Punts/Avera Net Punting Penalties/Ya Fumbles/Ba	np. tion Pc ercepte age Avg. ards all Lost	d			592/29 50. 2 55/41. 55/35. 70/68 24/1	9 5 9 2 9 3	
Att./Con Comple Had Inte Punts/Avera Net Punting Penalties/Ya Fumbles/Ba Touchdown	np. tion Pc ercepte age Avg. ards all Lost	d			592/29 50. 2 55/41. 55/35. 70/68 24/1 3	9 5 9 2 9 3 5	
Att./Con Comple Had Inte Punts/Avera Net Punting Penalties/Ya Fumbles/Ba Touchdown Rushing	np. tion Pc ercepte age J Avg. ards all Lost	d			592/29 50. 2 55/41. 55/35. 70/68 24/1 3	9 5 9 2 9 3 5 9 4	
Att./Con Comple Had Inte Punts/Avera Net Punting Penalties/Ys Fumbles/Ba Touchdown Rushing Passing	np. tion Pc ercepte age J Avg. ards all Lost	d			592/29 50. 2 55/41. 55/35. 70/68 24/1 3 1	9 5 9 2 9 3 5 9 4 9	
Att./Con Comple Had Inte Punts/Avera Net Punting Penalties/Ya Fumbles/Ba Touchdown Rushing	np. tion Pc ercepte age J Avg. ards all Lost	d			592/29 50. 2 55/41. 55/35. 70/68 24/1 3 1	9 5 9 2 9 3 5 9 4	
Att./Con Comple Had Inte Punts/Avera Net Punting Penalties/Y: Fumbles/Ba Touchdown Rushing Passing Returns	np. tion Pc ercepte age J Avg. ards all Lost s	d :	2	3	592/29 50. 2 55/41. 55/35. 70/68 24/1 3	9 5 9 2 9 3 5 9 4 9 6	
Att./Con Comple Had Inte Punts/Avera Net Punting Penalties/Y: Fumbles/Ba Touchdown Rushing Passing Returns	np. tion Pc ercepte age J Avg. ards all Lost s	d :	2 80 130		592/29 50. 2 55/41. 55/35. 70/68 24/1 3	9 5 9 2 9 3 5 9 4 9 6	-
Att./Con Comple Had Inte Punts/Avera Net Punting Penalties/Y: Fumbles/St Touchdown Rushing Passing Returns BY PERIOD Oilers Opponents	np. tion Pc ercepte age Avg. ards all Lost s	1 96 73	80 130	3 73 62	592/29 50. 2 55/41. 55/35. 70/68 24/1 3 1	9 5 9 2 9 3 5 9 4 4 9 9 6 4	
Att./Con Comple Had Inte Punts/Avera Net Punting Penalties/Y: Fumbles/Ba Touchdown Rushing Passing Returns BY PERIOD Oilers	np. tion Pc ercepte age J Avg. ards all Lost s	d	80	<u>3</u> 73	592/29 50. 2 55/41. 55/35. 70/68 24/1 3	9 5 9 2 9 3 5 9 4 9 6	
Att./Con Comple Had Inte Punts/Avera Net Punting Penalties/Yi Fumbles/Ba Touchdown Rushing Passing Returns BY PERIOD Oilers Opponents SCORING	np. tion Pc ercepte age J Avg. ards all Lost s	1 96 73 RU	80 130 PA	3 73 62 RT	592/29 50. 2 55/41. 55/35. 70/68 24/1 3 1 1	9 5 9 2 9 3 3 5 9 4 4 9 6 6 4 6 7 6 7 7 7 7 8 7 8 7 8 7 8 7 8 7 8 7 8	
Att./Con Comple Had Inte Punts/Avera Net Punting Penalties/Ys Touchdown Rushing Passing Returns BY PERIOD Oilers Opponents SCORING Blanda	np. tion Pc ercepte age J Avg. ards all Lost s	1 96 73 RU	80 130 PA 0	3 73 62 RT	592/29 50. 2 55/41. 55/35. 70/68 24/1 3 1 1	9 5 9 2 9 3 3 5 9 4 4 9 6 6 4 6 7 6 7 7 7 7 8 7 8 7 8 7 8 7 8 7 8 7 8	
Att./Con Comple Had Inte Punts/Avera Net Punting Penalties/Yi Fumbles/Ba Touchdown Rushing Returns BY PERIOD Oilers Opponents SCORING Blanda Hennigan Blanks	np. tion Pc ercepte age J Avg. ards sill Lost s S TD 0 8 7	1 96 73 RU 0 0 6	80 130 PA 0 8 1	373 62 RT 0 0	592/29 50. 2 55/41. 55/35. 70/68 24/1 3 1 1	9 5 9 2 9 3 3 5 9 4 4 9 6 6 4 6 7 6 7 7 7 7 8 7 8 7 8 7 8 7 8 7 8 7 8	OT PTS 0 310 0 355 S TP 9 0 76 0 48 0 42
Att./Con Comple Had Inte Punts/Avera Net Punting Penalties/N° Fumbles/Ba Touchdown Rushing Passing Returns BY PERIOD Oilers Opponents SCORING Blanda Hennigan	np. tion Pc ercepte age Avg. ards ILost S	1 96 73 RU 0	80 130 PA 0 8	3 73 62 RT 0 0	592/29 50. 2 55/41. 55/35. 70/68 24/1 3 1 1	9 5 9 2 9 3 3 5 9 4 4 9 6 6 4 6 7 6 7 7 7 7 8 7 8 7 8 7 8 7 8 7 8 7 8	OT PTS 0 310 0 355 S TP 9 0 76 0 48 0 42 0 24
Att./Con Comple Had Inte Punts/Avera Net Punting Penalties/Ys Touchdown Rushing Passing Returns BY PERIOD Oilers Opponents SCORING Blanda Hennigan Blanks Dewveall	np. tion Pc ercepte age J Avg. ards sill Lost s S TD 0 8 7 4	1 96 73 RU 0 6 0	80 130 PA 0 8 1 4	373 62 RT 0 0	592/29 50. 2 55/41. 55/35. 70/68 24/1 3 1 1	9 5 9 2 9 3 3 5 9 4 4 9 6 6 4 6 7 6 7 7 7 7 8 7 8 7 8 7 8 7 8 7 8 7 8	OT PTS 0 310 0 355 S TP 9 0 76 0 48 0 42 0 24
Att./Con Comple Had Inte Punts/Avera Net Punting Penalties/Ys Touchdown Rushing Passing Returns BY PERIOD Oilers Opponents SCORING Blanda Hennigan Blanks Dewveall Tolar	np. tion Pc tion Pc treepte age j Avg. ards all Lost s TD 0 8 7 4 4	1 96 73 RU 0 0 6 0 4	80 130 PA 0 8 1 4 0	3 73 62 RT 0 0 0 0	592/29 50. 2 55/41. 55/35. 70/68 24/1 3 1 1	9 5 9 2 9 3 3 5 9 4 4 9 6 6 4 6 7 6 7 7 7 7 8 7 8 7 8 7 8 7 8 7 8 7 8	OT PTS 0 310 0 355 S TP 9 0 76 0 48 0 42 0 24 0 24
Att./Con Comple Had Inte Punts/Avera Net Punting Penalties/Yi Fumbles/Ba Touchdown Rushing Returns BY PERIOD Oilers Opponents SCORING Blanda Hennigan Blanks Dewveall Tolar Jackson TM	mp. ition Pc recepte again Avg. ards ards s TD 0 8 7 4 4 3	1 96 73 RU 0 0 6 0 4 3	80 130 PA 0 8 1 4 0 0	373 62 RT 0 0 0 0 0 0 0 0 0 0 0 0 0 0 0 0 0 0	592/29 50. 2 55/41. 55/35. 70/68 24/1 3 1 1	9 5 9 2 9 3 3 5 9 4 4 9 6 6 4 6 7 6 7 7 7 7 8 7 8 7 8 7 8 7 8 7 8 7 8	OT PTS 0 310 0 355 S TP 9 0 76 0 48 0 42 0 24 0 24 0 18
Att./Con Comple Had Inte Punts/Avera Net Punting Penalties/Yi Fumbles/Ba Touchdown Rushing Passing Returns BY PERIOD Oilers Opponents SCORING Blanda Hennigan Blanks Dewveall Tolar Jackson TM W. Frazier	mp. Ition Pc repries age Avg. TD 0 8 7 4 4 3 2	1 96 73 RU 0 6 6 0 4 3 0	80 130 PA 0 8 1 4 0 0 2	3 73 62 RT 0 0 0 0	592/29 50. 2 55/41. 55/35. 70/68 24/1 3 1 1	9 5 9 2 9 3 3 5 9 4 4 9 6 6 4 6 7 6 7 7 7 7 8 7 8 7 8 7 8 7 8 7 8 7 8	OT PTS O 310 O 355 S TP O 48 O 42 O 24 O 24 O 18 O 12 O 12
Att./Con Comple Had Inte Punts/Avera Net Punting Penalties/Yis Touchdown Rushing Passing Returns BY PERIOD Oilers Opponents SCORING Blanda Hennigan Blanks Dewveall Tolar Jackson TM W. Frazier McLeod	rp. np. np. np. np. np. np. np. np. np. n	1 96 73 RU 0 0 6 0 4 3 0 0	80 130 PA 0 8 1 4 0 0 2 2	33 73 62 RT 0 0 0 0 0 0 0 0	592/29 50. 2 55/41. 55/35. 70/68 24/1 3 1 1	9 5 9 2 9 3 3 5 9 4 4 9 6 6 4 6 7 6 7 7 7 7 8 7 8 7 8 7 8 7 8 7 8 7 8	OT PTS O 310 O 355 S TP O 48 O 42 O 24 O 24 O 18 O 12 O 12
Att./Con Comple Had Inte Punts/Avera Net Punting Penalties/Yi Fumbles/Ba Touchdown Rushing Returns BY PERIOD Oilers Opponents SCORING Blanda Hennigan Blanks Dewveall Tolar Jackson TM W. Frazier McLeod Baker Burrell	mp.	1 96 73 RU 0 0 6 0 4 3 0 0 0	80 130 PA 0 8 1 4 0 0 2 2	33 73 62 RT 0 0 0 0 0 0 0	592/29 50. 2 55/41. 55/35. 70/68 24/1 3 1 1	9 5 9 2 9 3 3 5 9 4 4 9 6 6 4 6 7 6 7 7 7 7 8 7 8 7 8 7 8 7 8 7 8 7 8	OT PTS 0 310 0 355 S TP 9 0 76 0 48 0 42 0 24 0 24 0 24 0 18 0 12 0 12 0 6 0 6
Att./Con Comple Had Inte Punts/Avera Net Punting Penalties/Yis Touchdown Rushing Passing Returns BY PERIOD Oilers Opponents SCORING Blanda Hennigan Blanks Dewveall Tolar Jackson TM W. Frazier McLeod Baker Burrell Craig	mp.	1 96 73 RU 0 0 6 0 4 3 0 0 0 0 0	80 130 PA 0 8 1 4 0 0 2 2 0 0	33 733 62 RT 0 0 0 0 0 0 0 0 0	592/29 50. 2 55/41. 55/35. 70/68 24/1 3 1 1	9 5 9 2 9 3 3 5 9 4 4 9 6 6 4 6 7 6 7 7 7 7 8 7 8 7 8 7 8 7 8 7 8 7 8	OT PTS 0 310 0 355 S TP 9 0 76 0 48 0 42 0 24 0 24 0 18 0 12 0 12 0 6 0 6
Att./Con Comple Had Inte Punts/Avera Net Punting Penalties/Yi Fumbles/Ba Touchdown Rushing Returns BY PERIOD Oilers Opponents SCORING Blanda Hennigan Blanks Dewveall Tolar Jackson TM W. Frazier McLeod Baker Burrell Craig Floyd	mp. Pctercepte excepted and post of the po	1 96 73 RU 0 0 6 0 4 3 0 0 0 0 0 0 0 0	80 130 PA 0 8 1 4 0 0 2 2 0 0 1	3 73 62 RT 0 0 0 0 0 0 0 0 0 0	592/29 50. 2 55/41. 55/35. 70/68 24/1 3 1 1	9 5 9 2 9 3 3 5 9 4 4 9 6 6 4 6 7 6 7 7 7 7 8 7 8 7 8 7 8 7 8 7 8 7 8	OT PTS 0 310 0 355 S TP 9 0 76 0 48 0 42 0 24 0 24 0 18 0 12 0 12 0 6 0 6
Att./Con Comple Had Inte Punts/Avera Net Punting Penalties/Yi Fumbles/Ba Touchdown Rushing Returns BY PERIOD Oilers Opponents SCORING Blanda Hennigan Blanks Dewveall Tolar Jackson TM W. Frazier McLeod Baker Burrell Craig Floyd C. Frazier	mp. Pct cerepte sage Avg. ards S	96 73 RU 0 0 0 4 3 0 0 0 0 0 0 0 0 0 0 0 0 0 0 0	80 130 PA 0 8 1 4 0 0 2 2 2 0 0 1 0 1	3737362 RT 0 0 0 0 0 0 0 0 0 0 0 0 0 0 0 0 0 0 0	592/29 50. 2 55/41. 55/35. 70/68 24/1 3 1 1	9 5 9 2 9 3 3 5 9 4 4 9 6 6 4 6 7 6 7 7 7 7 8 7 8 7 8 7 8 7 8 7 8 7 8	OT PTS 0 310 0 355 S TP 9 0 76 0 48 0 42 0 24 0 24 0 24 0 12 0 12 0 6 0 6 0 6 0 6
Att./Con Comple Had Inte Punts/Avera Net Punting Penalties/Ya Fumbles/Ba Touchdown Rushing Returns BY PERIOD Oilers Opponents SCORING Blanda Hennigan Blanks Dewveall Tolar Jackson TM W. Frazier McLeod Baker Burrell Craig Floyd C. Frazier Hoffman	rp.	1 96 73 RU 0 0 6 0 4 3 0 0 0 0 0 0 0 0 0 0 0 0 0 0 0 0 0	80 130 PA 0 8 1 4 0 0 2 2 0 0 1 0 1 0	33 73 62 RT 0 0 0 0 0 0 0 0 0 0 0 0 1 1 1 1 1 1 1	592/29 50. 2 55/41. 55/35. 70/68 24/1 3 1 1	9 5 9 2 9 3 3 5 9 4 4 9 6 6 4 6 7 6 7 7 7 7 8 7 8 7 8 7 8 7 8 7 8 7 8	OT PTS 0 310 0 355 S TP 9 0 76 0 48 0 42 0 24 0 24 0 18 0 12 0 12 0 6 0 6 0 6 0 6
Att./Con Comple Had Inte Punts/Avera Net Punting Penalties/Yis Touchdown Rushing Passing Returns BY PERIOD Oilers Opponents SCORING Blanda Hennigan Blanks Dewveall Tolar Jackson TM W. Frazier McLeod Baker Burrell Craig Floyd C. Frazier Hoffman Jancik	No.	96 73 RU 0 0 0 4 3 0 0 0 0 0 0 0 0 0 0 0 0 0 0 0	80 130 PA 0 8 1 4 0 0 2 2 2 0 0 1 0 1	33 733 62 RTT 0 0 0 0 0 0 0 0 0 0 1 1 0 1 0 0 0	592/29 50. 2 55/41. 55/35. 70/68 24/1 3 1 1	9 5 9 2 9 3 3 5 9 4 4 9 6 6 4 6 7 6 7 7 7 7 8 7 8 7 8 7 8 7 8 7 8 7 8	OT PTS O 310 O 355 S TP O 48 O 42 O 24 O 18 O 12 O 6 O 6 O 6 O 6 O 6 O 6 O 6
Att./Con Comple Had Inte Punts/Avera Net Punting Penalties/Ya Fumbles/Ba Touchdown Rushing Returns BY PERIOD Oilers Opponents SCORING Blanda Hennigan Blanks Dewveall Tolar Jackson TM W. Frazier McLeod Baker Burrell Craig Floyd C. Frazier Hoffman	mp. Pctercepte age Avg. ards Ill Lost S S TD 0 8 7 4 4 3 2 2 1 1 1 1 1 1 1 1	1 96 73 RU 0 0 6 0 0 4 3 0 0 0 0 0 0 0 0 0 0 0 0 0 0 0 0	80 130 PA 0 8 1 4 0 0 2 2 0 0 1 1 0 0 0 1 0 0 0 0 0 0 0 0	33 73 62 RT 0 0 0 0 0 0 0 0 1 1 0 0 0 1 1	592/29 50. 2 55/41. 55/35. 70/68 24/1 3 1 1	9 5 9 2 9 3 3 5 9 4 4 9 6 6 4 6 7 6 7 7 7 7 8 7 8 7 8 7 8 7 8 7 8 7 8	OT PTS O 310 O 355 S TP O 48 O 42 O 24 O 18 O 12 O 6 O 6 O 6 O 6 O 6 O 6 O 6
Att./Con Comple Had Inte Punts/Avera Net Punting Penalties/Yi Fumbles/Ba Touchdown Rushing Returns BY PERIOD Oilers Opponents SCORING Blanda Hennigan Blanks Dewveall Tolar Jackson TM W. Frazier McLeod Baker Burrell Craig Floyd C. Frazier Hoffman Jancik Janquess	rp.	1 96 73 RU 0 0 6 0 4 3 0 0 0 0 0 0 0 0 0 0 0 0 0 0 0 0 0	80 130 PA 0 8 1 4 0 0 2 2 2 0 0 1 0 1 0 0 1 0 0 0 0 0 0 0	33 733 62 RT 0 0 0 0 0 0 0 0 0 0 1 1 1 0 0 0 1 1 0 0 0 1 1 1 0 0 0 0 1 1 1 0 0 0 0 0 1 1 1 0	592/29 50. 2 55/41. 55/35. 70/68 24/1 3 1 1	9 5 9 2 9 3 3 5 9 4 4 9 6 6 4 6 7 6 7 7 7 7 8 7 8 7 8 7 8 7 8 7 8 7 8	OT PTS 0 310 0 355 S TP 9 0 76 0 48 0 42 0 24 0 24 0 12 0 12 0 6 0 6 0 6 0 6 0 6 0 6 0 6

RUSHING	No	Yds	Avg	Lg	TD
Blanks	145	756	5.2	91t	6
Tolar	139	515	3.7	40t	4
Trull	12	42	3.5	15	0
Smith	8	16	2.0	8	0
Jackson TM	8	11	1.4	5	3
Burrell	8	10	1.3	5	0
Hoffman	2	3	1.5	2	1
Blanda	4	-2	-0.5	6	0
C. Frazier	1	-4	-4.0	-4	0
Oilore	227	12/7	4.1	014	1.1

RECEIVING			No	Yds	Avg	Lg	TD
Hennigan			101	1546	15.3	53t	8
Blanks			56	497	8.9	45	1
Dewveall			38	552	15.5	60t	4
Tolar			35	244	7.0	52	0
C. Frazier			29	404	13.9	46	1
W. Frazier			11	227	20.6	80t	2
McLeod			8	81	10.1	20	2
Smith			7	38	5.4	15	0
Burrell			5	73	14.6	36	0
Craig			4	46	11.5	25	1
Baker			2	18	9.0	10	0
Jancik			1	14	14.0	14	0
Hoffman			1	1	1.0	1	0
Bishop			1	0	0.0	0	0
Blanda			0	-7		-7	0
Oilers			299	3734	12.5	80t	19
0							
INTERCEPTI	ONS		No	Yds	Avg	Lg	TD
Jaquess			8	141	17.6	98t	1
Hicks			5	89	17.8	62	0
Glick			5	54	10.8	27	0
Jancik			3	16	5.3	16	0
Norton			2	31	15.5	31	0
Odom			2	22	11.0	22	0
Appleton			2	11	5.5	11	0
Nelson			1	45	45.0	45t	1
Baker			1	17	17.0	17t	1
Rieves			1	3	3.0	3	0
Floyd			0	8		8	0
Oilers			30	437	14.6	98t	3
PUNTING	No	Yds			TB		Lg B
Norton	55	2267			0		79 2
Oilers	55	2267	41.2	35.9	0	0	79 2
PUNT RETU	RNS	No	FC	Yds	Avg	Lg	TD
Jancik		12	0	220	18.3	82t	1
Glick		6	0	32	5.3	12	0
Burrell		1	0	0	0.0	0	0
Oilers		19	0	252	13.3	82t	1
KICKOFF RE	TUR	NS	No	Yds	Avg	Lg	TD
Jancik			21	488	23.2	42	0
Burrell			17	449	26.4	93t	1
Nelson			13	304	23.4	47	0

KICKOFF RETURNS	No	Yds	Avg	Lg	TD
Jancik	21	488	23.2	42	0
Burrell	17	449	26.4	93t	1
Nelson	13	304	23.4	47	0
Blanks	9	207	23.0	32	0
Hoffman	2	52	26.0	30	0
Jackson TM	2	32	16.0	18	0
W. Frazier	1	0	0.0	0	0
Glick	1	27	27.0	27	0
Oilers	66	1559	23.6	93t	1
FIELD GOALS	1-19	20-29	30-39	40-49	50+
Oilers	3/4	3/7	3/4	4/12	0/2

Blanda: (45B) () (43G) () (16N, 47G) () (26N, 27N, 36G) (49N, 50N, 37N, 49G) (46N, 23N, 10G) (49N, 21N, 40B, 11G) (21G, 31G) (49N, 41N, 49G) (49N, 20G, 31G) (51N, 26G, 18G) Opponents: records not available

SACKS

records not available
Oilers 25.0 Opponents 23.0

TACKLES (Solo-Assists-Total)

records not available

USUAL STARTING LINEUP OFFENSE

Charles Frazier (28) WR Walt Suggs (76) Bob Talamini (61) LT C RG Tom Goode (68) John Wittenborn (67) RT Sonny Bishop (66) ΤE Willard Dewveall (88) Willie Frazier (83)
Charlie Hennigan (87)
George Blanda (16)

WR QB

RB Sid Blanks (42) FΒ Charles Tolar (44)

LE

Scott Appleton (70) Bud McFadin (64) LT RT Ed Husmann (82) Scott Appleton (70) RE Don Floyd (75) Danny Brabham (85) LLB Doug Cline (31) Larry Onesti (45) Johnny Baker (84) Pete Jaquess (47) RI B LCB Bobby Jancik (23) W.K. Hicks (33) RCB SS Fred Glick (27) FS

SPECIALISTS

George Blanda (16) Jim Norton (43)

AFL All-Star Game

All-AFL

GM: Carroll Martin; Head Coach: Sammy Baugh Asst. Coaches: W.F. "Red" Conkright (ends), Joe Spencer (DL), John Steber (OL), Hugh "Bones" Taylor (DB)

AMERICAN FOOTBALL LEAGUE STANDINGS

EASTERN DIVISION	w	L	Т	Pct
Buffalo	12	2	0	.857
Boston Patriots	10	3	1	.769
N.Y. Jets	5	8	1	.385
Houston	4	10	0	.286
WESTERN DIVISION	w	L	Т	Pct
WESTERN DIVISION San Diego	W 8	L 5	T 1	Pct .615
		L 5 7	T 1 0	
San Diego	8		T 1 0 2	.615
San Diego Kansas City	8	7	-	.615 .500

AFL CHAMPIONSHIP

BUFFALO 20, San Diego 7

PASSING	Att	Cmp	Pct	Yards	Yds/Att	TD	Int	Lg	Sk/Yds	Rating
Blanda	505	262	51.9	3287	6.51	17	27	80t		61.4
Trull	86	36	41.9	439	5.10	1	2	36		52.4
Blanks	1	1	1.00	8	8.00	1	0	8t		139.6
Oilers	592	299	50.5	3734	6.31	19	29	80t	23/207	60.7

History Tennessee Titans 2018 Media Guide

1963 SEASON (6-8 REGULAR SEASON, 0-0 PLAYOFFS) · 3RD PLACE AFL EAST

DATE	OPPO	ONEN.	Т	sc	ORE	W/L		ATT		
		AND			13-24	L	2	4,749		
	DEN\				20-14	W		2,855		
		w York	(17-24	L		9,336		
	at But	ffalo			31-20	W		2,340		
	at Ka	nsas C	City		7-28	L		7,801		
	at De		,	(33-24	W		4,087		
	BUFF	ALO		- 2	28-14	W		3,948		
	KANS	SAS C	ITY		28-7	W		6,331		
	at Bo				3-45	L		1,185		
		YORK	(31-27	W		3,615		
		n Dieg			0-27	ï		1,713		
	30S1		-	:	28-46	Ē		3,462		
		DIEGO)		14-20	Ē		8,540		
		kland			49-52	Ĺ		7,401		
						_		,		
					TITAN			OPP		
Total First Do	wns					54		256		
Rushing						68		117		
Passing						69		121		
Penalty						17		18		
3rd Down										
4th Down		de/Att								
Possession A										
Total Net Yard	ds				44					
Avg. Per	Game	Э			316	6.6				
Total Play					8	70				
Avg. Per						5.1				
Net Yards Ru					12					
Avg. Per	Game	Э			86	6.4		 		
Total Rus					3					
Net Yards Pa					32					
Avg. Per					230					
Sacked/Y		Lost			28/2					
Gross Ya					34					
Att./Comp					501/2		 			
Completio					52					
Had Inter		:d				33				
Punts/Averag					65/43					
Net Punting A					65/43					
Penalties/Yar					58/5					
Fumbles/Ball	Lost	t			35/					
Touchdowns						39				
Rushing						11				
Passing						26				
Returns						2				
BY PERIODS		1	2		3	4 (т	PTS		
Oilers		72	102	7	2	56	0	302		
Opponents		79	138	6	1	94	0	372		
SCORING	TD	RU	PA	RT	PAT	FG	s	TP		
Blanda	0	0	0	0	39/39		0	66		
Hennigan	10	0	10	0	33/33	3 3/24	0	60		
Dewveall	7	0	7	0			0	42		
McLeod	5	0	5	0			0	30		
Smith	5	3	2	0			0	30		
	5	4	1	0			0	30		
Tobin Tolar	3	3	0	0			0	30 18		
Dickinson LG	ა 1	3 1	0	0			0	6		
	1	1								
Dickinson TM	1	0	0 1	0			0	6 6		
Frazier	1	0	1 0	1			0	6		
Glick										
Johnston	20	0	0	1	20/20	0/04	0	<u>6</u>		
Oilers	39	11	26	2	39/39	9/24	1	302		
Opponents	47	12	24	11	-		1	372		
2-Pt Convers	ions:	Oilers	s 0-0, C	Oppon	ents 0-	-0				

RUSHING	No	Yds	Avg	Lg	TD
Tolar	194	659	3.4	33	3
Tobin	75	271	3.6	32	4
Smith	50	202	4.0	16	3
Cannon	13	45	3.5	12	0
Dickinson LG	6	32	5.3	13	1
Dickinson TM	1	1	1.0	1t	1
Norton	1	15	15.0	15	0
Lee	2	9	4.5	8	0
Babb	1	7	7.0	7	0
Blanda	4	1	0.3	7	0
Oilers	341	1210	3.5	33	11
RECEIVING	No	Yds	Avg	Lg	TD
Hennigan	61	1051	17.2	68	10
Dewveall	58	752	13.0	35	7
Tolar	41	275	6.7	33	0

RECEIVING	No	Yds	Avg	Lg	TD
Hennigan	61	1051	17.2	68	10
Dewveall	58	752	13.0	35	7
Tolar	41	275	6.7	33	0
McLeod	33	530	16.1	38	5
Smith	24	270	11.3	36	2
Frazier	16	279	17.4	80t	1
Tobin	13	173	13.3	33t	1
Dickinson LG	6	57	9.5	18	0
Dickinson TM	5	48	9.6	18	0
Kerbow	5	61	12.2	30	0
Cannon	5	39	7.8	12	0
Oilers	261	3478	13.3	80t	26
INTERCEPTIONS	No	Yds	Avg	Lg	TD

INTERCEPTIONS	No	Yds	Avg	Lg	TD
Glick	12	180	15.0	45	1
Banfield	7	21	3.0	14	0
Norton	6	86	14.3	37	0
Jancik	3	31	10.3	19	0
Cline	3	16	5.3	9	0
Babb	2	24	12.0	18	0
Johnston	1	90	90.0	90t	1
Dukes	1	4	4.0	4	0
Brabham	1	1	1.0	1	0
Oilers	36	453	12.6	90t	2

PUNTING	No	Yds	Avg	Net	TB	In	Lg	В
Norton	65	2792	43.0	43.0	0	0	68	0
Oilers	65	2792	43.0	43.0	0	0	68	0

PUNT RETURNS	No	FC	Yds	Avg	Lg	TD
Glick	19	0	171	9.0	22	0
Jancik	13	0	145	11.2	56	0
Oilers	32	0	316	9.9	56	0

KICKOFF RETURNS	No	Yds	Avg	Lg	Iυ
Jancik	45	1317	29.3	53	0
Glick	20	451	22.6	43	0
Cannon	2	39	19.5	20	0
Michael	1	3	3.0	3	0
Tobin	1	10	10.0	10	0
Tolar	1	4	4.0	4	0
Oilers	70	1824	26.1	53	0

FIELD GOALS	1-19	20-29	30-39	40-49	50+
Oilers	1/2	1/3	4/8	3/8	0/3

Blanda: (30G, 46G, 32N, 42N) (18G, 48G, 52N, 51N, 28N, 52N) (44N, 37G) (28G) (37N) (38G, 48B, 12N) () (26N) (46G) (47N, 32G) (48B, 37N) () (35N) () Opponents: records not available

SACKS

records not available

TACKLES (Solo-Assists-Total)

records not available

PASSING	Att	Cmp	Pct	Yards	Yds/Att	TD	Int	Lg	Sk/Yds	Rating
Blanda	423	224	53.0	3003	7.10	24	25	80t		70.1
Lee	75	37	49.3	475	6.33	2	8	38		38.9
Smith	2	0	0.0	0	0.0	0	0	0		39.6
Cannon	1	0	0.0	0	0.0	0	0	0		39.6
Oilers	501	261	52.1	3478	6.94	26	33	80t	28/256	64.3

USUAL STARTING LINEUP

OFFENSE Willard Dewveall (88) WR Walt Suggs (76) LT LG C RG Bob Talamini (61) Bob Schmidt (52) Hogan Wharton (63) RT Rich Michael (77)

Bob McLeod (81) Charlie Hennigan (87) George Blanda (16) WR QB Billy Cannon (20) FΒ Charles Tolar (44)

DEFENSE

DEI EIN	JL
LE	Gary Cutsinger (80)
LT	Dudley Meredith (74)
RT	Ed Husmann (82)
RE	Don Floyd (75)
LLB	Doug Cline (31)
MLB	Gene Babb (33)
RLB	Mike Dukes (30)
LCB	Tony Banfield (40)
RCB	Bobby Jancik (23)
SS	Jim Norton (43)
FS	Fred Glick (27)

SPECIALISTS

George Blanda (16) Jim Norton (43)

AFL All-Star Game

All-AFL

GM/Head Coach: Frank "Pop" Ivy Asst. Coaches: Neill Armstrong (defense), W.F. "Red" Conkright (ends), Walt Schlinkman (offense), Joe Spencer

AMERICAN FOOTBALL LEAGUE STANDINGS

EASTERN DIVISION	W	L	Т	Pct
Boston	7	6	1	.538
Buffalo	7	6	1	.538
Houston	6	8	0	.429
N.Y. Jets	5	8	1	.385
WESTERN DIVISION	W	L	Т	Pct
San Diego	11	3	0	.786
Oakland	10	4	0	.714
Kansas City	5	7	2	.417
Denver	2	11	1	.154

EASTERN DIVISION PLAYOFF

Boston Patriots 26, BUFFALO 8

AFL CHAMPIONSHIP

SAN DIEGO 51, Boston Patriots 10

1962 SEASON (II-3 REGULAR SEASON, O-1 PLAYOFFS) · IST PLACE AFL EAST

DATE	OPPONENT	SCORE	W/L	ATT
Sep. 9	at Buffalo	28-23	W	31,236
Sep. 16	at Boston	21-34	L	32,276
Sep. 23	at San Diego	42-17	W	28,061
Oct. 7	BUFFALO	17-14	W	26,350
Oct. 14	NEW YORK	56-17	W	20,650
Oct. 21	at Denver	10-20	L	34,496
Oct. 28	DALLAS	7-31	L	31,750
Nov. 4	at Dallas	14-6	W	29,017
Nov. 11	at Oakland	28-20	W	11,000
Nov. 18	BOSTON	21-17	W	35,250
Nov. 25	SAN DIEGO	33-27	W	28,235
Dec. 2	DENVER	34-17	W	30,650
Dec. 9	OAKLAND	32-17	W	27,400
Dec. 15	at New York	44-10	W	8,167
Dec. 23	DALLAS	17-20*	L	37,981
* Overtime				

			TIT	TANS		OPP
Total First Down	ıs			266		217
Rushing				95		75
Passing				157		126
Penalty				14		16
3rd Down: N	lade/Att					
4th Down: M	ade/Att					
Possession Avg	١.					
Total Net Yards				4971		
Avg. Per Ga	me		;	355.1		
Total Plays				943		
Avg. Per Pla	У			5.3		
Net Yards Rushi	ing			1742		
Avg. Per Ga	me			124.4		
Total Rushes	3			457		
Net Yards Passi	ng			3229		
Avg. Per Ga	me			230.6		
Sacked/Yard	ls Lost			11/94		
Gross Yards				3323		
Att./Comp.			47	5/227		
Completion I	Pct.			47.8		
Had Intercep	ted			48		
Punts/Average			56	/41.0		
Net Punting Avg	J.		56	/41.0		
Penalties/Yards			6	3/633		
Fumbles/Ball Lo	st			17/9		
Touchdowns				50		
Rushing				15		
Passing				32		
Returns				3		
BY PERIODS	1	2	3	4	ОТ	PTS
Oilers	93	119	98	77	0	387
Opponents	79	87	47	57	0	270

SCORING	TD	RU	PA	RT	PAT	FG	s	TP
Blanda	0	0	0	0	48/49	11/26	0	81
Cannon	13	7	6	0			0	80
Hennigan	8	0	8	0			0	48
Tolar	8	7	1	0			0	48
McLeod	6	0	6	0			0	36
Dewveall	5	0	5	0			0	30
Groman	3	0	3	0			0	18
Smith	3	1	2	0			0	18
Babb	1	0	0	1			0	6
Banfield	1	0	0	1			0	6
Floyd	1	0	0	1			0	6
Frazier	1	0	1	0			0	6
Oilers	50	15	32	3	48/49	11/26	2	387
Opponents	33	10	18	5	N/A	N/A	0	270

2-Pt Conversions: Oilers 0-0, Opponents 0-0

(III-2 KEUU)	LAR JE	HOUI	1, U-I	FLA	IUFFSI	
RUSHING		No	Yds	Avg	Lq	TD
Tolar		244	1012	4.1	25	7
Cannon		147	474	3.2	64t	7
Smith		56	249	4.4	41	1
Blanda		3	6	2.0	10	0
Lee		4	1	0.3	4	0
Babb		3	0	0.0	2	0
Oilers		457	1742	3.8	64t	15
RECEIVING		No	Yds	Avg	Lg	TD
Hennigan		54	867	16.1	78t	8
McLeod		33	578	17.5	55t	6
Dewveall		33	576	17.5	98t	5
Cannon		32	451	14.1	60t	6
Tolar		30	251	8.4	35t	1
Groman		21	328	15.6	54t	3
Smith		17	117	6.9	29	2
Frazier		7	155	22.1	73t	1
Oilers		227	3323	14.6	98t	32
INTERCEPTION	IS	No	Yds	Avg	Lg	TD
Norton		8	75	9.4	36	0
Banfield		6	17	2.8	11	0
Floyd		4	50	12.5	28t	1
Johnston		4	31	7.8	27	0
Glick		3	53	17.7	31	0
Jancik		2	33	16.5	33	0
Babb		2	31	15.5	31t	0
Cline		2	14	7.0	14	0
Dukes		2	11	5.5	6	0
Suci		1	22	22.0	22	0
Cutsinger		1	3	3.0	3	0
Oilers		35	340	9.7	36	2
PUNTING N		Avg	Net	ТВ	In Lg	В
	6 2298	41.0	41.0	0	0 64	1_
Oilers 5	6 2298	41.0	41.0	0	0 64	1
PUNT RETURNS	S No	FC	Yds	Avg	Lg	TD

011			0/4	0/4	4/7	4/4
FIELD GOALS		1-19	20-29	30-39	40-49	50 +
Oilers		48	1245	25.9	61	0
McLeod		1	0	0.0	0	0
Glick		1	22	22.0	22	0
Tolar		2	18	9.0	18	0
Smith		2	37	18.5	23	0
Cannon		18	442	24.6	38	0
Jancik		24	726	30.3	61	0
KICKOFF RET	URNS	No	Yds	Avg	Lg	TD
Oilers	28	0	266	9.5	50t	1
Banfield	2	0	71	35.5	50t	1
Click	12	0	79	6.6	17	0

0

Blanda: (29N, 45N, 48N) (51N, 10N) (47N) (N, 16G, 37N) (47N) (18G) () (34N, 47B) (50N) () (50N, 42G, 22G, 39G, 26N) (16G, 20G) (54G, 14G, 11G) (30G, 46N)

Opponents: records not available

Jancik

SACKS Opponents 11.0

TACKLES (Solo-Assists-Total)

PASSING	Att	Cmp	Pct	Yards	Yds/Att	TD	Int	Lg	Sk/Yds	Rating
Blanda	418	197	47.1	2810	6.72	27	42	78t		51.3
Lee	50	26	52.0	433	8.66	4	5	98t		68.6
Cannon	3	2	66.7	46	15.33	1	0	40t		149.3
Smith	3	2	66.7	34	11.33	0	0	19		104.9
Tolar	1	0	0.0	0	0.0	0	0	0		0.0
Oilers	475	227	47.8	3323	7.00	32	48	98t	11/94	53.9

	USUAL STARTING LINEUP
OFFE	
WR	Willard Dewveall (88)
LT	Al Jamison (70)
LG	Bob Talamini (61)
С	Bob Schmidt (52)
RG	Hogan Wharton (63)
RT	Rich Michael (77)
TE	Bob McLeod (81)
WR	Charlie Hennigan (87)
QB	George Blanda (16)
RB	Billy Cannon (20)
FB	Charles Tolar (44)
DEFE	NSE
LE	Gary Cutsinger (80)
LT	Ed Culpepper (78)
RT	Ed Husmann (82)
RE	Don Floyd (75)
LLB	Doug Cline (31)
MLB	Gene Babb (33)
RLB	Mike Dukes (30)
LCB	Tony Banfield (40)
RCB	Mark Johnston (41)
	Bobby Jancik (23)
SS	Jim Norton (43)
FS	Fred Glick (27)
SPECI	ALISTS
K	George Blanda (16)
Р	Jim Norton (43)
AFL A	II-Star Game
Asst. (on Suman; Head Coach : Frank "Pop" Ivy Coaches : Neill Armstrong (defense), Walt Schlink- iffense), Joe Spencer (line)

ASTERN DIVISION	W	L	Т	Pct
Houston	11	3	0	.786
Boston	9	4	1	.692
Buffalo	7	6	1	.538
N.Y. Titans	5	9	0	.357
ESTERN DIVISION	w	L	Т	Pct
Dallas	11	3	0	.786
Denver	7	7	0	.500
San Diego	4	10	0	.286
Dakland	1	13	0	.071

History Tennessee Titans 2018 Media Guide

1961 SEASON (10-3-1 REGULAR SEASON, 1-0 PLAYOFFS) - IST PLACE AFL EAST

DATE	OPPONENT	SCORE	W/L	ATT
Sep. 9	OAKLAND	55-0	W	16,231
Sep. 24	at San Diego	24-34	L	29,210
Oct. 1	at Dallas	21-26	L	28,000
Oct. 8	BUFFALO	12-22	L	22.761
Oct. 13	at Boston	31-31	Т	15,070
Oct. 22	DALLAS	38-7	W	21,237
Oct. 29	at Buffalo	28-16	W	23,228
Nov. 5	at Denver	55-14	W	11,564
Nov. 12	BOSTON	27-15	W	35,649
Nov. 19	NEW YORK	49-13	W	33,428
Nov. 26	DENVER	45-14	W	27,864
Dec. 3	SAN DIEGO	33-13	W	37,845
Dec. 10	at New York	48-21	W	9,462
Dec. 17	at Oakland	47-16	W	4,821
Dec. 24	at San Diego	10-3	W	29,556
		TITAN	s	OPP

		TIT	TANS		OPP
Total First Downs			293		235
Rushing			97		87
Passing			182		126
Penalty			14		22
3rd Down: Made/Att					
4th Down: Made/Att					
Possession Avg.					
Total Net Yards			6288		
Avg. Per Game			449.1		
Total Plays			964		
Avg. Per Play			6.5		
Net Yards Rushing			1896		
Avg. Per Game			135.4		
Total Rushes			452		
Net Yards Passing			4392		
Avg. Per Game		;	313.7		
Sacked/Yards Lost		1-	4/176		
Gross Yards			4568		
Att./Comp.		49	8/254		
Completion Pct.			51.0		
Had Intercepted			29		
Punts/Average		56	/39.1		
Net Punting Avg.		56	/39.1		
Penalties/Yards		8	3/889		
Fumbles/Ball Lost			19/11		
Touchdowns			66		
Rushing			15		
Passing			48		
Returns			3		
BY PERIODS 1	2	3	4	ОТ	PTS
Oilers 85	180	92	156	0	513

Opponents		44	76	4	0 /	4 (U	242
SCORING	TD	RU	PA	RT	PAT	FG	s	TP
Blanda	0	0	0	0	64/65	16/29	0	112
Groman	18	1	17	0			0	108
Cannon	15	6	9	0			0	90
Hennigan	12	0	12	0			0	72
Tolar	5	4	1	0			0	30
Dewveall	3	0	3	0			0	18
King	3	2	1	0			0	18
Smith	3	2	1	0			0	18
Cline	2	0	0	2			1	14
McLeod	2	0	2	0			0	12
Hall	1	0	1	0			0	6
Johnston	1	0	0	1			0	6
White	1	0	1	0			0	6
Milstead	0	0	0	0	1/1	0/0	0	1
Oilers	66	15	48	3	65/66	16/29	2	513
Opponents	33	17	13	3	0/0	0/0	0	242

2-Pt Conversions: Oilers 0-0, Opponents 0-0

RUSHING	No	Yds	Avg	Lq	TD
Cannon	200	948	4.7	61t	6
Tolar	157	577	3.7	28	4
Smith	60	258	4.3	21	2
King	12	50	4.2	17t	2
Lee	8	36	4.5	9	0
Hall	7	13	1.9	9	0
Blanda	7	12	1.7	7	0
Groman	1	2	2.0	2t	1_
Oilere	4E2	1006	4.2	614	15

RECEIVING	No	Yds	Avg	Lg	TD
Hennigan	82	1746	21.3	80t	12
Groman	50	1175	23.5	80t	17
Cannon	43	586	13.6	78t	9
Tolar	24	219	9.1	32	1
McLeod	14	172	12.3	18	2
White	13	238	18.3	49	1
Dewveall	12	200	16.7	66t	3
Smith	10	131	13.1	37	1
King	3	83	27.7	44t	1
Hall	1	20	20.0	20t	1
Spence	1	14	14.0	14	0
Blanda	1	-16	-16.0	-16	0
Oilers	254	4568	18.0	80t	48
INTERCEPTIONS	No	Vde	Δνα	La	TD

INTERCEPTIONS	No	Yds	Avg	Lg	TD
Norton	9	150	16.7	36	0
Banfield	8	136	17.0	58	0
Johnston	4	59	14.8	27	0
Glick	4	28	7.0	11	0
Milstead	2	25	12.5	22	0
Morris	1	31	31.0	31	0
Laraway	1	30	30.0	30	0
Cline	1	24	24.0	24	0
Spence	1	23	23.0	23	0
Trask	1	17	17.0	17	0
Dukes	1	5	5.0	5	0
Oilers	33	528	16.0	58	0

FUNTING	NO	rus	Avy	Mer	ID	1111	Ly	•
Norton	48	1952	40.7	40.7	0	0	63	0
Hall	8	238	29.8	29.8	0	0	50	0
Oilers	56	2190	39.1	39.1	0	0	63	0
PLINT RETU	IRNS	No	FC	Yds	Δνα	1.0	n	TD

PUNT RETURNS	No	FC	Yds	Avg	Lg	טו
Cannon	9	0	70	7.8	20	0
King	7	0	32	4.6	10	0
Hall	2	0	1	0.5	1	0
Smith	1	0	15	15.0	15	0
Oilers	19	0	118	6.2	20	0

INO	TUS	Avg	Ly	עו
18	439	24.4	47	0
8	190	23.8	41	0
6	140	23.3	33	0
4	57	14.3	23	0
2	42	21.0	22	0
1	24	24.0	24	0
1	22	22.0	22	0
1	13	13.0	13	0
1	5	5.0	5	0
1	8	8.0	8	0
43	940	21.9	47	0
	18 8 6 4 2 1 1 1 1	18 439 8 190 6 140 4 57 2 42 1 24 1 22 1 13 1 5 1 8	18 439 24.4 8 190 23.8 6 140 23.3 4 57 14.3 2 42 21.0 1 24 24.0 1 22 22.0 1 13 13.0 1 5 5.0 1 8 8.0	18 439 24.4 47 8 190 23.8 41 6 140 23.3 33 4 57 14.3 23 2 42 21.0 22 1 24 24.0 24 1 22 22.0 22 1 13 13.0 13 1 5 5.0 5 1 8 8.0 8

FIELD GOALS	1-19	20-29	30-39	40-49	50 +
Oilers	6/7	6/8	1/2	1/6	2/6

Blanda: (27G, 14G) (28G) () (41N, 48N, 14G, 46N, 54N) (36N, 51N, 24G) (54N, 53G, 47N) (24N, 45N) (48G, 33G) (25G, 19G) (N) (9G) (55G, 23G, 27N) (16G, 27G, 51N) (12G) **Opponents:** records not available

SACKS

records not available

TACKLES (Solo-Assists-Total)

records not available

USUAL STARTING LINEUP OFFENSE

WR	Bill Groman (89)
LT	Al Jamison (70)
LG	Bob Talamini (61)
С	Bob Schmidt (52)
RG	Hogan Wharton (63)
RT	Rich Michael (77)
TE	John White (86)
	Bob McLeod (81)
WR	Charlie Hennigan (87)
QB	George Blanda (16)
RB	Billy Cannon (20)
FB	Charles Tolar (44)

Charles Tolar (44)

DEFEN	ISE
LE	Dalva Allen (80)
LT	Orville Trask (79)
RT	Ed Husmann (82)
RE	Don Floyd (75)
LLB	Doug Cline (31)
MLB	Dennit Morris (50)
RLB	Mike Dukes (30)
LCB	Tony Banfield (40)
RCB	Mark Johnston (41)
SS	Jim Norton (43)
FS	Fred Glick (27)

SPECIALISTS

George Blanda (16) Jim Norton (43)

AFL All-Star Game All-AFL

GM: Don Suman; **Head Coach:** Lou Rymkus (five games), Wally Lemm (final nine games)

Asst. Coaches: Walt Schlinkman (off. backs), Mac Speedie (ends), Joe Spencer (line), Fred Wallner (defense)

AMERICAN FOOTBALL LEAGUE STANDINGS

EASTERN DIVISION	W	L	Т	Pct
Houston	10	3	1	.769
Boston	9	4	1	.692
N.Y. Titans	7	7	0	.500
Buffalo	6	8	0	.429
WESTERN DIVISION	W	L	Т	Pct
San Diego	12	2	0	.857
Dallas Texans	6	8	0	.429
Denver	3	11	0	.214

12

0

.143

2

AFL CHAMPIONSHIP

Oakland

Houston 10, SAN DIEGO 3

PASSING	Att	Cmp	Pct	Yards	Yds/Att	TD	Int	Lg	Sk/Yds	Rating
Blanda	362	187	51.7	3330	9.20	36	22	80t		91.3
Lee	127	66	52.0	1205	9.49	12	6	80t		96.7
Cannon	5	0	0.0	0	0.0	0	1	0		0.0
Smith	2	1	50.0	33	16.50	0	0	33		95.8
Groman	1	0	0.0	0	0.0	0	0	0		39.6
Tolar	1	0	0.0	0	0.0	0	0	0		39.6
Oilers	498	254	51.0	4568	9.17	48	29	80t	14/176	90.7

1960 SEASON (10-4 REGULAR SEASON, 1-0 PLAYOFFS) · IST PLACE AFL EAST

DATE	OPPONENT	SCORE	W/L	ATT
Sep. 11	at Oakland	37-22	W	12,703
Sep. 18	LOS ANGELES	38-28	W	20,156
Sep. 25	OAKLAND	13-14	L	16,421
Oct. 9	NEW YORK	27-21	W	16,151
Oct. 16	DALLAS	20-10	W	19,026
Oct. 23	at New York	42-28	W	21,000
Oct. 30	at Buffalo	24-25	L	23,001
Nov. 6	at Denver	45-25	W	14,489
Nov. 13	at Los Angeles	21-24	L	21,805
Nov. 20	DENVER	20-10	W	20,778
Nov. 25	at Boston	24-10	W	27,123
Dec. 4	at Dallas	0-24	L	20,000
Dec. 11	BUFFALO	31-23	W	25,247
Dec. 18	BOSTON	37-21	W	22,352
Jan. 1	LOS ANGELES	24-16	W	32,183
		TITAN	e e	OPP

	TITANS	OPP
Total First Downs	262	282
Rushing	83	90
Passing	153	164
Penalty	26	28
3rd Down: Made/Att		
4th Down: Made/Att		
Possession Avg.		
Total Net Yards	4936	
Avg. Per Game	352.6	
Total Plays	930	
Avg. Per Play	5.3	
Net Yards Rushing	1733	
Avg. Per Game	123.8	
Total Rushes	452	
Net Yards Passing	3203	
Avg. Per Game	228.8	
Sacked/Yards Lost	22/168	
Gross Yards	3371	
Att./Comp.	456/218	
Completion Pct.	47.8	
Had Intercepted	28	
Punts/Average	72/35.8	
Net Punting Avg.	72/35.8	
Penalties/Yards	75/750	
Fumbes/Ball Lost	36/17	
Touchdowns	48	
Rushing	15	
Passing	31	
Returns	2	
BY PERIODS 1 2	2 3 4	OT PTS

BT PERIODS					ა	4 0		FIS
Oilers		93	106	9	1 8	9 ()	379
Opponents		64	94	7	2 5	5 ()	285
SCORING	TD	RU	PA	RT	PAT	FG	S	TP
Blanda	4	4	0	0	46/47	15/33	0	115
Groman	12	0	12	0			0	72
Cannon	7	1	5	1			0	42
Smith	7	5	2	0			0	42
Hennigan	6	0	6	0			0	36
Carson	4	0	4	0			0	24
Tolar	3	3	0	0			0	18
Cline	2	2	0	0			0	12
Atchason LG	1	0	1	0			0	6
Atchason TM	1	0	1	0			0	6
Hall	1	0	0	1			0	6
Witcher	1	0	1	0			0	6
Oilers	48	15	31	2	46/47	15/33	0	379
Opponents	36	6	28	2	0/0	0/0	0	285

2-Pt Conversions: Oilers 0-0, Opponents 0-0

RUSHING	No	Yds	Avg	Lg	TD
Cannon	152	644	4.2	39	1
Smith	154	643	4.2	65	5
Tolar	54	179	3.3	40t	3
Hall	30	118	3.9	16	0
Cline	37	105	2.8	19	2
Blanda	16	16	1.0	9	4
Talamini	0	14		14	0
Lee	6	11	1.8	10	0
Milstead	3	3	10.	7	0
Oilers	452	1733	3.8	65	15

RECEIVING	No	Yds	Avg	Lg	TD
Groman	72	1473	20.5	92t	12
Carson	45	604	13.4	47	4
Hennigan	44	722	16.4	73t	6
Smith	22	216	9.8	40t	2
Cannon	15	187	12.5	53t	5
Tolar	7	71	10.1	21	0
Atchason LG	5	48	9.6	14	1
Atchason TM	3	26	8.7	12	1
Witcher	4	34	8.5	13	1
Cline	4	15	3.8	10	0
J. White	1	18	18.0	18	0
Norton	1	5	5.0	5	0
Oilers	218	3371	15.5	92t	31
INTERCEPTIONS	No	Yds	Avg	Lg	TD
Johnston	4	42	10.5	33	0

INTERCEPTIONS	No	Yds	Avg	Lg	TD
Johnston	4	42	10.5	33	0
Morris	4	32	8.0	26	0
Spence	4	5	1.3	5	0
Gordon	3	45	15.0	20	0
Banfield	3	22	7.3	22	0
Dukes	2	34	17.0	29	0
Kendall	2	10	5.0	10	0
Allen	1	0	0.0	0	0
Norton	1	0	0.0	0	0
Witcher	1	0	0.0	0	0
Oilers	25	190	7.6	33	0

PUNTING	No	Yds	Avg	Net	тв	In	Lg	В
Milstead	66	2365	35.8	35.8	0	0	54	0
Hall	6	210	35.0	35.0	0	0	41	0
Oilers	72	2575	35.8	35.8	0	0	54	0

PUNT RETURNS	No	FC	Yds	Avg	Lg	TD
Hall	6	0	72	12.0	26	0
Tolar	5	0	40	8.0	15	0
Cannon	4	0	96	24.0	51	0
Oilers	15	0	208	13.9	51	0

KICKOFF RETURNS	No	Yds	Avg	Lg	TD
Hall	19	594	31.3	104t	1
Tolar	13	249	19.2	35	0
Cannon	8	266	33.3	88t	1
Dukes	4	58	14.5	20	0
Cline	3	42	14.0	16	0
Jamison	1	5	5.0	5	0
J. White	0	11		11	0
Oilers	48	1225	25.5	104t	2

FIELD GOALS	1-19	20-29	30-39	40-49	50+
Oilers	6/14	3/5	3/5	1/6	2/3

Blanda: (18G.) (13G) (36G, 17N, 10G, 28N) (N, N, N, N, 22G, 36G) (19G, 40N, 23G, 47N) (N) (50G) (45N, 44G, 40N) (52N) (40N) (35N, 20N, 32N, 16G) (18N) (53G) (32G, 26G, 10G) Opponents: records not available

SACKS

records not available

TACKLES (Solo-Assists-Total) records not available

	USUAL STARTING LINEUP
OFFEN	
WR	Bill Groman (89)
LT	Al Jamison (70)
LG	Bob Talamini (61)
С	George Belotti (57)
	Hugh Pitts (53)
RG	Hogan Wharton (63)
RT	Rich Michael (77)
TE	John Carson (82)
WR	John White (86)
QB	Charlie Hennigan (87) George Blanda (16)
RB	Billy Cannon (20)
FB	Dave Smith (32)
10	Dave Smith (32)
DEFEN	ISE
LE	Dalva Allen (80)
LT	Orville Trask (79)
RT	Jerry Helluin (72)
	George Shirkey (74)
RE	Don Floyd (75)
LLB	Doug Cline (31)
MLB	Dennit Morris (50)
RLB	Mike Dukes (30)
LCB	Jim Norton (43)
RCB	Mark Johnston (41)
SS	Bobby Gordon (47)
FC	Charles Kendall (34)
FS	Julian Spence (24)
SPECI	ALISTS
K	George Blanda (16)
Р	Charles Milstead (12)
All-AFL	· · ·
Asst. C	one); Head Coach : Lou Rymkus Coaches: Wally Lemm, Walt Schlinkman, Mac e, Fred Wallner

AMERICAN FOO	TBAL	L LEAGU	E STAN	IDINGS
EASTERN DIVISION	w	L	т	Pct

EASTERN DIVISION Houston	W 10	L 4	T 0	Pct .714
N.Y. Titans	7	7	0	.500
Buffalo	5	8	1	.385
Boston	5	9	0	.357
WESTERN DIVISION	w	- 1	т	Pct
WESTERN DIVISION	**	_		
L.A. Chargers	10	4	0	.714
		4	0	
L.A. Chargers	10	-		.714

AFL CHAMPIONSHIP HOUSTON 24, L.A. Chargers 16

PASSING	Att	Cmp	Pct	Yards	Yds/Att	TD	Int	Lg	Sk/Yds	Rating
Blanda	363	169	46.6	2413	6.65	24	22	75	0/0	65.4
Lee	77	41	53.2	842	10.94	5	6	92t	0/0	81.2
Milstead	7	4	57.1	43	6.14	0	0	30	0/0	75.3
Smith	5	3	60.0	70	14.00	1	0	31	0/0	143.8
Cannon	3	0	0.0	0	0.00	0	0	0	0/0	39.6
Groman	1	1	100.0	3	3.00	1	0	3t	0/0	118.8
Oilers	456	218	47.8	3371	7.39	31	28	92t	22/168	69.8

ALL-TIME PRESEASON SUMMARY

OPPONENT	WON	LOST	TIED
Titans vs. Arizona	4	3	0
Titans vs. Atlanta	5	5	0
Titans vs. Buffalo	10	3	0
Titans vs. Carolina	1	2	0
Titans vs. Chicago	7	5	0
Titans vs. Cincinnati	1	1	0
Titans vs. Cleveland	2	1	0
Titans vs. Dallas	13	21	0
Titans vs. Denver	5	5	0
Titans vs. Detroit	2	3	0

OPPONENT	WON	LOST	TIED
Titans vs. Green Bay	8	3	0
Titans vs. Indianapolis	2	5	0
Titans vs. Kansas City	3	12	0
Titans vs. Los Angeles	8	4	0
Titans vs. Miami	2	1	0
Titans vs. Minnesota	2	6	0
Titans vs. New England	6	0	0
Titans vs. New Orleans	14	15	1
Titans vs. N.Y. Giants	2	3	0
Titans vs. N.Y. Jets	8	7	0

OPPONENT	WON	LOST	TIED
Titans vs. Oakland	6	5	0
Titans vs. Philadelphia	3	3	0
Titans vs. San Diego	3	7	0
Titans vs. San Francisco	1	1	0
Titans vs. Seattle	0	3	0
Titans vs. Tampa Bay	3	6	0
Titans vs. Washington	3	5	0
TOTALS:	124	135	1

YEAR-BY-YEAR PRESEASON RESULTS

1960 (2-3)			
SITE	OPPONENT	OILERS	OPP
Tulsa, Okla.	Dallas	10	27
Los Angeles	Los Angeles	13	22
Houston	Denver	42	3
Mobile, Ala.	N.Y. Titans	30	14
Dallas	Dallas	3	24

1961 (3-2)

SILE	OPPONENT	OILERS	OPF
San Diego	San Diego	14	27
Honolulu, Hawaii	Oakland	35	17
Honolulu, Hawaii	San Diego	28	42
Greenville, S.C.	N.Y. Titans	30	20
Mobile, Ala.	Denver	42	20

1962 (4-1) SITE

SITE	OPPONENT	OILERS	OPP
Houston	N.Y. Titans	33	27
Atlanta	Denver	33	17
New Orleans	Boston	20	10
Mobile, Ala.	Buffalo	14	21
Miami	Dallas	34	31

1963 (3-2) SITE

SITE	OPPONENT	OILERS	OPP
Denver	Denver	10	27
Shreveport, La.	N.Y. Jets	17	0
Lowell, Mass.	Boston	21	20
Houston	San Diego	3	21
Wichita, Kan.	Kansas City	23	17

1964 (1-4)

SIIE	OPPONENT	OILERS	OPP
Boston	Boston	38	7
Little Rock, Ark.	San Diego	36	44
Houston	Denver	20	32
Las Vegas, Nev.	Oakland	20	34
Houston	Kansas City	17	27

1965 (5-0)

SITE	OPPONENT	OILERS	OPP
Alexandria, Va.	N.Y. Jets	21	16
Buffalo	Buffalo	29	7
Houston	Boston	27	6
San Antonio, Texas	Denver	25	3
Little Rock Ark	San Diego	13	10

1966 (1-3)

SITE	OPPONENT	OILERS	OPP
Houston	Oakland	26	17
Birmingham, Ala.	N.Y. Jets	10	16
Little Rock, Ark.	Buffalo	16	2
Kansas City	Kansas City	20	31

1967 (0-4)			
SITE	OPPONENT	OILERS	OPP
Houston	Kansas City	9	34
Oakland	Oakland	7	24
Charlotte, N.C.	N.Y. Jets	7	13
Houston	Dallas	17	30

1968 (4-1)

SILE	OPPONENT	OILERS	OPP
Houston	Washington	9	3
Houston	N.Y. Jets	28	14
Houston	New Orleans	24	23
Tulsa, Okla.	Buffalo	37	7
Houston	Dallas	19	33

1969 (3-2) SITE

SITE	OPPONENT	OILERS	OPP
Houston	Buffalo	24	7
Houston	Baltimore	29	33
Houston	Chicago	19	17
Houston	Dallas	11	14
New Orlea	ns New Orleans	30	14

1970 (2-4) CITE

SITE	OPPONENT	OILERS	OPP
Houston	Chicago	13	23
Houston	New Orleans	10	19
Houston	Minnesota	7	14
Houston	Dallas	37	21
Los Angeles	Los Angeles	3	20
Miami	Philadelphia	27	7

1971 (4-3)

SIIE	OPPONENT	OILERS	OPI
Canton, Ohio	Los Angeles	6	17
Houston	N.Y. Giants	35	6
St. Louis	St. Louis	14	16
Houston	Philadelphia	21	17
Houston	Dallas	20	28
Houston	Chicago	37	17
New Orleans	New Orleans	24	17

1972 (2-3-1)

SITE	OPPONENT	OILERS	OPP
Dallas	Dallas	24	25
Chicago	Chicago	17	20
Houston	Green Bay	20	3
Houston	St. Louis	33	24
Minnesota	Minnesota	14	26
Houston	New Orleans	14	14

1973	(2-4)
CITE	

SITE	OPPONENT	OILERS	OPP
Houston	N.Y. Jets	13	16
Houston	Chicago	7	34
Green Bay	Green Bay	14	33
Houston	Dallas	27	24
Houston	Baltimore	20	9
New Orleans	New Orleans	10	16

1974 (3-3) SITE

SITE `	OPPONENT	OILERS	OPP
Houston	N.Y. Giants	16	7
Washington	Washington	48	3
Dallas	Dallas	13	19
Houston	Atlanta	6	10
Houston	Chicago	37	20
Houston	New Orleans	16	24

1975 (3-3) SITE

.0.0 (0 0)			
SITE	OPPONENT	OILERS	OPP
New Orleans	New Orleans	13	7
Houston	Washington	24	13
Denver	Denver	21	27
Houston	Dallas	14	17
Houston	Baltimore	21	26
Chicago	Chicago	24	13

1976 (0-6) CITE

()			
SITE	OPPONENT	OILERS	OPP
Kansas City	Kansas City (C	OT) 3	9
Houston	New Orleans	10	13
Houston	N.Y. Giants	14	30
Houston	N.Y. Jets	24	27
Houston	Miami	6	10
Dallas	Dallas (OT)	20	26

1977 (2-4) SITE

SITE	OPPONENT	OILERS	OPP
Oakland	Oakland	0	40
Houston	Baltimore	7	14
Houston	Chicago	10	14
Houston	San Francisco	17	3
Houston	Dallas	23	14
New Orleans	New Orleans	16	20

1978 (1-3)

SITE '	OPPONENT	OILERS	OPP
Houston	Denver	12	17
Houston	Philadelphia	10	28
Dallas	Dallas	27	13
Houston	New Orleans	3	17

				PRESE	ASON RES	SULTS					
1979 (1-3)				1989 (2-2)				1999 (1-3)			
SITE	OPPONENT			SITE	OPPONENT			SITE	OPPONENT	TITANS	
Houston	N.Y. Jets	14	21	Tampa Bay	Tampa Bay	23	41	Kansas City	Kansas City	20	22
Houston	St. Louis	9	7	Jacksonville, Fla.	Miami	26	10	Phoenix	Arizona	17	27
Dallas	Dallas	13	16	Oakland	L.A. Raiders	23	21	Nashville	Atlanta	17	3
New Orleans	New Orleans	7	10	Dallas	Dallas	28	30	Nashville	New Orleans	11	12
1980 (2-2)				1990 (1-3)				2000 (3-1)			
SITE	OPPONENT	OILERS	OPP	SITE	OPPONENT	OILERS	OPP	SITE	OPPONENT	TITANS	
Houston	Tampa Bay	7	21	Houston	Detroit	10	34	Nashville	Kansas City	14	10
Houston	New Orleans	20	17	Houston	N.Y. Giants	10	13	Nashville	St. Louis	30	3
Dallas	Dallas	13	20	Minnesota	Minnesota	21	22	Philadelphia	Philadelphia	32	34
Houston	Buffalo	24	7	Dallas	Dallas	27	6	Chicago	Chicago	34	28
1981 (1-3)				1991 (2-2)				2001 (3-1)			
SITE	OPPONENT			SITE	OPPONENT	OILERS		SITE	OPPONENT	TITANS	
Houston	Philadelphia	13	10	San Diego	San Diego	29	31	Nashville	Chicago	27	24
New Orleans	New Orleans	7	27	Houston	Atlanta	7	36	St. Louis	St. Louis	23	10
Tampa Bay	Tampa Bay	17	27	Houston	Dallas	30	20	Nashville	Philadelphia	14	20
Dallas	Dallas	20	28	Memphis, Tenn.	L.A. Rams	16	13	Detroit	Detroit	28	25
1982 (2-2)				1992 (4-1)				2002 (2-2)			
SITE	OPPONENT			SITE	OPPONENT	OILERS		SITE	OPPONENT	TITANS	
Houston	New Orleans	22	20	Tokyo, Japan	Dallas	34	23	Nashville	St. Louis	28	26
Houston	N.Y. Jets	16	33	Detroit	Detroit	17	7	Nashville	Oakland	24	14
Houston	Tampa Bay	21	6	Dallas	Dallas	17	16	Minnesota	Minnesota	10	14
Dallas	Dallas	14	20	New Orleans Los Angeles	New Orleans L.A. Raiders	33 26	3 30	Green Bay	Green Bay	20	21
1983 (0-4)					L.A. Naiders	20	30	2003 (4-0)			
SITE	OPPONENT	OILERS	OPP	1993 (1-3)				SITE	OPPONENT	TITANS	OPP
Houston	Baltimore	0	15	SITE	OPPONENT	OILERS	OPP	Nashville	Cleveland	10	6
Houston	Tampa Bay	17	23	San Antonio, Texas	s New Orleans	28	37	Nashville	Buffalo	37	24
New Orleans	New Orleans	13	20	Houston	Detroit	20	24	Cincinnati	Cincinnati	23	15
Dallas	Dallas	31	34	San Antonio, Texas Houston	S Dallas Seattle	23 10	20 20	Green Bay	Green Bay	27	3
1984 (1-3)					•			2004 (3-1)			
SITE `	OPPONENT	OILERS	OPP	1994 (2-3)				SITE	OPPONENT	TITANS	OPP
Tampa Bay	Tampa Bay	17	30	SITE	OPPONENT	OILERS	OPP	Nashville	Cleveland	24	3
Houston	N.Y. Jets	36	17	Kansas City	Kansas City	17	24	Buffalo	Buffalo	16	15
Houston	New Orleans	19	31	San Antonio, Texas	San Diego	31	3	Dallas	Dallas	17	20
Dallas	Dallas	24	31	Mexico City, Mexico	Dallas Ö	6	0	Nashville	Green Bay	27	7
				San Antonio, Texas		16	18		,		
1985 (1-4)				Houston	L.A. Raiders	23	24	2005 (1-3)			
SITE	OPPONENT	OILERS	OPP					SITE	OPPONENT	TITANS	OPP
Canton, Ohio	N.Y. Giants	20	21	1995 (0-3)				Nashville	Tampa Bay (C		17
Los Angeles	L.A. Rams	3	7	SITE	OPPONENT	OILERS	OPP	Atlanta	Atlanta	24	21
New Orleans	New Orleans	23	20	Houston	Arizona	13	16	San Francisco	San Francisco		16
Houston	Kansas City	19	24	Knoxville, Tenn.	Washington (16	Nashville	Green Bay	17	21
Dallas	Dallas	10	20	Houston	San Diego	canceled					
				San Antonio, Texas		0	10	2006 (1-3)			
1986 (4-0)								SITE	OPPONENT	TITANS	OPP
SITE	OPPONENT	OILERS	OPP	1996 (2-2)				Nashville	New Orleans	16	19
Los Angeles	L.A. Rams	17	14	SITE	OPPONENT	OILERS	OPP	Denver	Denver	10	35
Houston	Buffalo	23	20	Jackson, Miss.	N.Y. Jets	31	13	Nashville	Atlanta	6	20
Houston	New Orleans	24	13	Houston	Indianapolis	16	12	Green Bay	Green Bay	35	21
Dallas	Dallas	17	14	Houston	Detroit	23	34	0.0024,	0.00 <u>2</u> a,	00	
				Orlando, Fla.	Dallas	19	24	2007 (3-1)			
1987 (2-2)								SITE	OPPONENT	TITANS	OPP
SITE	OPPONENT	OILERS	OPP	1997 (0-4)				Nashville	Washington	6	14
Houston	Kansas City	20	32	SITE	OPPONENT	OILERS	OPP	New England	New England	27	24
New Orleans	New Orleans	16	13	Memphis, Tenn.	New Orleans	12	21	Buffalo	Buffalo	28	17
Indianapolis	Indianapolis	6	17	Nashville	Washington	12	18	Nashville	Green Bay	30	14
Dallas	Dallas	18	13	Nashville	San Diego	7	21	2009 (2.4)			
1988 (4-0)				Dallas	Dallas	10	34	2008 (3-1) SITE	OPPONENT	TITANS	OPP
	ODDONENT	OII EDG	ODD	1000 (2.4)							
SITE	OPPONENT Puffolo			1998 (3-1)	ODDONENT	OII EDG	OPP	Nashville	St. Louis	34	13
Houston	Buffalo	13	9	SITE	OPPONENT Atlanta	OILERS		Nashville	Oakland	17	16
Mamphia Tara	New England	27	14	Atlanta	Atlanta	31	16	Atlanta	Atlanta	3	17
Memphis, Tenn.		00	47	Machilla							
Los Angeles	L.A. Rams	20	17	Nashville	Washington	24	27	Green Bay	Green Bay	23	21
		20 54	17 10	Nashville New Orleans Nashville	Washington New Orleans Denver	24 26 16	24 13	Green Bay	Green Bay	23	21

PRESEASON RESULTS

2009 (3-2)			
SITE	OPPONENT	TITANS	OPP
Canton, Ohio	Buffalo	21	18
Nashville	Tampa Bay	27	20
Dallas	Dallas	10	30
Cleveland	Cleveland	17	23
Nashville	Green Bay	27	13
2010 (2-2)			
SITE	OPPONENT	TITANS	OPP
SITE Seattle	OPPONENT Seattle	TITANS 18	OPP 20
-			
Seattle	Seattle	18	20
Seattle Nashville	Seattle Arizona	18 24	20 10
Seattle Nashville Carolina	Seattle Arizona Carolina	18 24 7	20 10 15
Seattle Nashville Carolina	Seattle Arizona Carolina	18 24 7	20 10 15
Seattle Nashville Carolina Nashville	Seattle Arizona Carolina	18 24 7	20 10 15
Seattle Nashville Carolina Nashville 2011 (3-1)	Seattle Arizona Carolina New Orleans	18 24 7 27	20 10 15 24

St. Louis Chicago New Orleans

16

14 32 17

13

9

St. Louis

Nashville

New Orleans

2012 (3-1)			
SITE	OPPONENT	TITANS	OPP
Seattle	Seattle	17	27
Tampa Bay	Tampa Bay	30	7
Nashville	Arizona	32	27
Nashville	New Orleans	10	6
2013 (1-3)			
SITE	OPPONENT	TITANS	OPP
Nashville	Washington	21	22
Cincinnati	Cincinnati	19	27
Nashville	Atlanta	27	16
Minnesota	Minnesota	23	24
2014 (2-2)			
SITE '	OPPONENT	TITANS	OPP
Nashville	Green Bay	20	16
New Orleans	New Orleans	24	31
Atlanta	Atlanta	24	17
Nashville	Minnesota	3	19

2015 (2-2)			· · · · · ·
SITE	OPPONENT	TITANS	OPP
Atlanta	Atlanta	24	31
Nashville	St. Louis	27	14
Kansas City	Kansas City	10	34
Nashville	Minnesota	24	17
2016 (3-1)			
SITE	OPPONENT	TITANS	OPP
Nashville	San Diego	27	10
Nashville	Carolina	16	26
Oakland	Oakland	27	14
Miami	Miami	21	10
2017 (1-3)			
SITE	OPPONENT	TITANS	OPP
East Rutherford	N.Y. Jets	3	7
Nashville	Carolina	34	27
Nashville	Chicago	7	19
Kansas City	Kansas City	6	30



Kevin Byard is in his third NFL season in 2018.

TITANS VS. THE NFL

All-time regular season and playoff records versus 31 current NFL opponents

OPPONENT Arizona Cardinals	MEETING	HOME	AWAY									
Arizona Cardinals			AVVAI	TOTAL	HOME	AWAY	TOTAL	HOME	AWAY	TOTAL	STREAK	LAST TIME
	1970	2-4-0	2-3-0	4-7-0	0-0	0-0	0-0	2-4-0	2-3-0	4-7-0	L2	12/10/17 at Ari, L 7-12
Atlanta Falcons	1972	5-2-0	2-5-0	7-7-0	0-0	0-0	0-0	5-2-0	2-5-0	7-7-0	L2	10/25/15 at Ten, L 7-10
Baltimore Ravens	1996	6-4-0	4-5-0	10-9-0	0-2	1-0	1-2	6-6-0	5-5-0	11-11-0	W1	11/5/17 at Ten, W 23-20
Buffalo Bills	1960	13-7-0	14-8-0	27-15-0	1-0	0-2	1-2	14-7-0	14-10-0	28-17-0	L1	10/11/15 at Ten, L 13-14
Carolina Panthers	1996	1-2-0	2-0-0	3-2-0	0-0	0-0	0-0	1-2-0	2-0-0	3-2-0	L1	11/15/15 at Ten, L 10-27
Chicago Bears	1973	2-4-0	4-2-0	6-6-0	0-0	0-0	0-0	2-4-0	4-2-0	6-6-0	W1	11/27/16 at Chi, W 27-21
Cincinnati Bengals	1968	23-13-1	17-20-0	40-33-1	0-0	0-1	0-1	23-13-1	17-21-0	40-34-1	W1	11/12/17 at Ten, W 24-20
Cleveland Browns	1970	14-19-0	16-16-0	30-35-0	0-0	1-0	1-0	14-19-0	17-16-0	31-35-0	W2	10/22/17 at Cle, W 12-9 OT
Dallas Cowboys	1970	2-5-0	4-3-0	6-8-0	0-0	0-0	0-0	2-5-0	4-3-0	6-8-0	L1	9/14/14 at Ten, L 10-26
Denver Broncos	1960	15-6-0	7-9-1	22-15-1	1-0	0-2	1-2	16-6-0	7-11-1	23-17-1	W1	12/11/16 at Ten, W 13-10
Detroit Lions	1971	5-2-0	4-1-0	9-3-0	0-0	0-0	0-0	5-2-0	4-1-0	9-3-0	W5	9/18/16 at Det, W 16-15
Green Bay Packers	1972	3-3-0	4-2-0	7-5-0	0-0	0-0	0-0	3-3-0	4-2-0	7-5-0	W1	11/13/16 at Ten, W 47-25
Houston Texans	2002	10-6-0	7-9-0	17-15-0	0-0	0-0	0-0	10-6-0	7-9-0	17-15-0	W1	12/3/17 at Ten, W 24-13
Indianapolis Colts	1970	8-13-0	7-18-0	15-31-0	0-0	1-0	1-0	8-13-0	8-18-0	16-31-0	W2	11/26/17 at Ind, W 20-16
Jacksonville Jaguars	1995	14-9-0	12-11-0	26-20-0	0-0	1-0	1-0	14-9-0	13-11-0	27-20-0	W2	12/31/17 at Ten, W 15-10
Kansas City Chiefs	1960	12-10-0	10-17-0	22-27-0	0-2	1-0	1-2	12-12-0	11-17-0	23-29-0	W3	1/6/18 at KC, W 22-21
Los Angeles Rams	1973	3-4-0	2-3-0	5-7-0	0-0	0-0	0-1*	3-4-0	2-3-0	5-8-0*	L1	12/24/17 at Ten, L 23-27
Miami Dolphins	1966	8-8-0	8-12-0	16-20-0	0-0	1-0	1-0	8-8-0	9-12-0	17-20-0	L1	10/8/17 at Mia, L 10-16
Minnesota Vikings	1974	3-2-0	1-7-0	4-9-0	0-0	0-0	0-0	3-2-0	1-7-0	4-9-0	L2	9/11/16 at Ten, L 16-25
New England Patriots	1960	10-7-0	5-16-1	15-23-1	0-0	1-2	1-2	10-7-0	6-18-1	16-25-1	L7	1/13/18 at NE, L 14-35
New Orleans Saints	1971	2-3-1	6-2-0	8-5-1	0-0	0-0	0-0	2-3-1	6-2-0	8-5-1	W1	11/8/15 at NO, W 34-28 OT
New York Giants	1973	3-3-0	2-3-0	5-6-0	0-0	0-0	0-0	3-3-0	2-3-0	5-6-0	L1	12/7/14 at Ten, L 7-36
New York Jets	1960	17-6-0	6-13-1	23-19-1	1-0	0-0	1-0	18-7-0	6-12-1	24-19-1	L2	12/13/15 at NYJ, L 8-30
Oakland Raiders	1960	15-14-0	5-12-0	20-26-0	0-0	0-4	0-4	15-14-0	5-16-0	20-30-0	L3	9/10/17 at Ten, L 16-26
Philadelphia Eagles	1972	2-3-0	2-4-0	4-7-0	0-0	0-0	0-0	2-3-0	2-4-0	4-7-0	L1	11/23/14 at Phi, L 24-43
Pittsburgh Steelers	1970	19-18-0	12-25-0	31-43-0	1-1	0-2	1-3	20-19-0	12-27-0	32-46-0	L2	11/16/17 at Pit, L 17-40
San Diego Chargers	1960	11-9-0	3-17-1	14-26-1	1-0	2-1	3-1	12-9-0	5-18-1	17-27-1	L1	11/6/16 at SD, L 35-43
San Francisco 49ers	1970	2-5-0	3-4-0	5-9-0	0-0	0-0	0-0	2-5-0	3-4-0	5-9-0	L2	12/17/17 at SF, L 23-25
Seattle Seahawks	1977	4-3-0	2-7-0	6-10-0	1-0	0-0	1-0	5-3-0	2-7-0	7-10-0	W1	9/24/17 at Ten, W 33-27
Tampa Bay Buccaneers	1976	7-0-0	2-2-0	9-2-0	0-0	0-0	0-0	7-0-0	2-2-0	9-2-0	W2	9/13/15 at TB, W 42-14
Washington Redskins	1971	3-2-0	3-4-0	6-6-0	0-0	0-0	0-0	3-2-0	3-4-0	6-6-0	L2	10/19/14 at Was, L 17-19

^{*} Series vs. Los Angeles includes Super Bowl XXXIV loss in Atlanta, Ga.

Notes: The Cardinals were previously the Phoenix Cardinals (1988-93), St. Louis Cardinals (1960-87) and Chicago Cardinals (1920-59). The Bears were previously the Decatur Staleys (1920) and Chicago Staleys (1921). The Browns did not play from 1996-98 and rejoined league as expansion team in 1999. The Colts were previously the Baltimore Colts (1953-83). The Chiefs were previously the Dallas Texans (1960-62). The Patriots were previously the Boston Patriots (1960-70). The Jets were previously the New York Titans (1960-62). The Raiders (Oakland Raiders from 1960-81 and 1995-present) were previously the Los Angeles Raiders (1982-94). The Rams were previously the Cleveland Rams (1937-42, 1944-45) and the St. Louis Rams (1995-2015).

TEAM-BY-TEAM RESULTS

Oilers/Titans Home Stadium Dates

1960-64: Jeppesen Stadium, Houston 1965-67: Rice Stadium, Houston 1968-96: Astrodome, Houston

1997: Liberty Bowl, Memphis

1998: Vanderbilt Stadium, Nashville

1999-Present: Nissan Stadium, Nashville

Abbreviations

AFL Champ - AFL Championship game AFL Div - AFL Divisional playoff game WC - first round playoff game (Wild Card)

Div - Divisional playoff game Champ - AFC Championship game

SB - Super Bowl XXXIV



vs. ARIZONA CARDINALS

Regular Season: 4-7 (Home 2-4, Away 2-3) • Playoffs: 0-0

Date	Site	W/L	Score
11-1-70	St.L	L	0-44
10-20-74	Hou	L	27-31
10-7-79	Hou	L	17-24
10-27-85	St.L	W	20-10
11-20-88	Hou	W	38-20
12-4-94	Hou	L	12-30
10-26-97	Ariz	W	41-14
10-23-05	Ariz	L	10-20

Date	Site	W/L	Score
11-29-09	Tenn	W	20-17
12-15-13	Tenn	L	34-37 OT
12-10-17	Ariz	L	7-12

Points: Titans 226, Cardinals 259 Longest Win Streak: 2 (1985-88) Longest Losing Streak: 3 (1970-79) At Nissan Stadium: 1-1 At Univ. of Phoenix Stadium: 0-1

vs. ATLANTA FALCONS

Regular Season: 7-7 (Home 5-2, Away 2-5) • Playoffs: 0-0

Date	Site	W/L	Score
12-3-72	Atl	L	10-20
11-28-76	Hou	W	20-14
9-3-78	Atl	L	14-20
11-29-81	Hou	L	27-31
9-23-84	Atl	L	10-42
10-25-87	Hou	W	37-33

Date	Site	W/L	Score
9-9-90	Atl	L	27-47
12-5-93	Hou	W	33-17
10-13-96	Atl	W	23-13
12-19-99	Tenn	W	30-17
11-23-03	Atl	W	38-31
10-7-07	Tenn	W	20-13

DateSiteW/LScore11-20-11AtlL17-2310-25-15TenL7-10

Points: Titans 313, Falcons 331 Longest Win Streak: 5 (1993-2007) Longest Losing Streak: 3 (1978-84) At Nissan Stadium: 2-1

At Georgia Dome: 2-1
At Mercedes-Benz Stadium: 0-0



vs. BALTIMORE RAVENS

Regular Season: 10-9 (Home 6-4, Away 4-5) • Playoffs: 1-2 (Home 0-2, Away 1-0)

Date	Site	W/L	Score
9-15-96	Hou	W	29-13
12-22-96	Balt	W	24-21 OT
9-21-97	Tenn	L	10-36
12-14-97	Balt	L	19-21
10-11-98	Balt	W	12-8
12-6-98	Tenn	W	16-14
10-10-99	Tenn	W	14-11
12-5-99	Balt	L	14-41

Site	W/L	Score
Balt	W	14-6
Tenn	L	23-24
Tenn	L	10-24 (Div)
Balt	L	7-26
Tenn	L	10-16
Balt	L	12-13
Balt	W	20-17 (WC)
Tenn	W	25-10
	Balt Tenn Tenn Balt Tenn Balt Balt	Tenn L Tenn L Balt L Tenn L Balt L Balt W

Site W/L Score

۱۸/

Date	Site	W/L	Score
11-12-06	Tenn	L	26-27
10-05-08	Balt	W	13-10
1-10-09	Tenn	L	10-13 (Div)
9-18-11	Tenn	W	26-13
11-9-14	Balt	L	7-21
11-5-17	Tenn	W	23-20

Site W/L Score

Date

Points: Titans 364, Ravens 405 Longest Win Streak: 3 (1998-99) Longest Losing Streak: 5 (2000-02) At Nissan Stadium: 4-5 At M&T Bank Stadium: 4-4 Series Sweeps: Titans (1996, 98); Ravens (1997, 2001)



vs. BUFFALO BILLS

Date

0-17-67 Ruff

Regular Season: 27-15 (Home 13-7, Away 14-8) • Playoffs: 1-2 (Home 1-0, Away 0-2)

10-30-60	Buff	L	24-25
12-11-60	Hou	W	31-23
10-8-61	Hou	L	12-22
10-29-61	Buff	W	28-16
9-9-62	Buff	W	28-23
10-7-62	Hou	W	17-14
9-28-63	Buff	W	31-20
10-20-63	Hou	W	28-14
10-11-64	Hou	L	17-48
11-1-64	Buff	L	10-24
10-31-65	Buff	W	19-17
12-5-65	Hou	L	18-29
9-25-66	Buff	L	20-27
11-20-66	Hou	L	20-42

Site W/L Score

9-17-07	Duli	VV	20-3	
10-29-67	Hou	W	10-3	
10-27-68	Buff	W	30-7	
12-7-68	Hou	W	35-6	
9-21-69	Buff	W	17-3	
10-5-69	Hou	W	28-14	
12-12-71	Buff	W	20-14	
11-10-74	Buff	W	21-9	
9-19-76	Buff	W	13-3	
10-15-78	Hou	W	17-10	
9-25-83	Buff	L	13-30	
11-10-85	Buff	L	0-20	
12-21-86	Hou	W	16-7	
9-20-87	Buff	L	30-34	

1-1-89	Buff	L	10-17 (Div)
9-24-89	Hou	L	41-47 OT
11-26-90	Hou	W	27-24
12-27-92	Hou	W	27-3
1-3-93	Buff	L	38-41 OT (WC)
10-11-93	Buff	L	7-35
9-18-94	Hou	L	7-15
12-24-95	Buff	W	28-17
11-23-97	Tenn	W	31-14
1-8-00	Tenn	W	22-16 (WC)
9-3-00	Buff	L	13-16
12-14-03	Tenn	W	28-26
12-24-06	Buff	W	30-29
11-15-09	Tenn	W	41-17

Date	Site	W/L	Score	
12-4-11	Buff	W	23-17	
10-21-12	Buff	W	35-34	
10-11-15	Tenn	L	13-14	

Points: Titans 981, Bills 875 Longest Win Streak: 10 (1967-78) Longest Losing Streak: 3 (last 1993-94)

At Nissan Stadium: 3-0 overall (1-0

post)

At Ralph Wilson Stadium: 6-7 over-

all (0-2 postseason)
Series Sweeps: Titans (1962, 63, 67,

68, 69); Bills (1964, 66)

Regular Season: 3-2 (Home 1-2, Away 2-0) • Playoffs: 0-0



10-19-03 Car

11-24-96

vs. CAROLINA PANTHERS

Total Points: Titans 103, Panthers 85 **Longest Win Streak:** 3 (2003-11)

Longest Losing Streak: 1 (twice, last 2015)

At Nissan Stadium: 1-1

At Bank of America Stadium: 2-0

Site W/L

Hou

L

W

Score

6-31

37-17



vs. CHICAGO BEARS

Regular Season: 6-6 (Home 2-4, Away 4-2) • Playoffs: 0-0

Date	Site	W/L	Score
10-28-73	Chi	L	14-35
11-6-77	Hou	W	47-0
11-16-80	Chi	W	10-6
10-12-86	Hou	L	7-20
10-15-89	Chi	W	33-28

Date	Site	W/L	Score
12-7-92	Hou	W	24-7
10-22-95	Chi	L	32-35
10-25-98	Tenn	L	20-23
11-14-04	Tenn	L	17-19 OT
11-9-08	Chi	W	21-14

Date	Site	W/L	Score
11-4-12	Tenn	L	20-51
11-27-16	Chi	W	27-21

Total Points: Titans 272, Bears 249 Longest Win Streak: 2 (last 1989-92) Longest Losing Streak: 3 (1995-04) At Nissan Stadium: 0-2

At Nissan Stadium: 0-2 At Soldier Field: 4-2



vs. CINCINNATI BENGALS Regular Season: 40-33-1 (Home 23-13-1, Away 17-20) • Playoffs: 0-1 (Home 0-0, Away 0-1)

Date	Site	W/L	Score	Date	Site	W/L	Score	Date	Site	W/L	Score	Date	Site	W/L	Score
11-3-68	Cin	W	27-17	9-28-80	Cin	W	13-10	1-6-91	Cin	L	14-41 (WC)	1-6-02	Tenn	L	21-23
11-9-69	Hou	Τ	31-31	10-26-80	Hou	W	23-3	9-8-91	Cin	W	30-7	10-27-02	Cin	W	30-24
10-4-70	Cin	W	20-13	10-4-81	Hou	W	17-10	10-27-91	Hou	W	35-3	10-31-04	Tenn	W	27-20
12-13-70	Hou	L	20-30	11-1-81	Cin	L	21-34	10-11-92	Cin	W	38-24	10-16-05	Tenn	L	23-31
10-31-71	Hou	W	10-6	9-12-82	Cin	L	6-27	10-25-92	Hou	W	26-10	11-25-07	Cin	L	6-35
11-21-71	Cin	L	13-28	1-2-83	Hou	L	27-35	10-24-93	Hou	W	28-12	9-14-08	Cin	W	24-7
10-29-72	Cin	L	7-30	11-6-83	Hou	L	14-55	11-14-93	Cin	W	38-3	11-6-11	Ten	L	17-24
12-17-72	Hou	L	17-61	11-20-83	Cin	L	10-38	9-25-94	Hou	W	20-13	9-21-14	Cin	L	7-33
9-23-73	Cin	L	10-24	10-7-84	Cin	L	3-13	11-13-94	Cin	L	31-34	11-12-17	Tenn	W	24-20
12-16-73	Hou	L	24-27	10-28-84	Hou	L	13-31	9-24-95	Cin	W	38-28				
10-27-74	Cin	W	21-34	10-20-85	Hou	W	27-44	11-12-95	Hou	L	25-32	Total Poi	nts: Tit	ans 1	,725, Bengals
11-17-74	Hou	W	20-3	12-1-85	Cin	L	27-45	10-6-96	Cin	W	30-27 OT	1,754			
10-5-75	Hou	L	19-21	10-19-86	Cin	L	28-31	12-15-96	Hou	L	13-21	Longest	Win St	reak:	7 (last 1998-01)
11-30-75	Cin	L	19-23	11-9-86	Hou	W	32-28	10-12-97	Tenn	W	30-7	Longest	Losing	Stre	ak: 7 (1981-84)
10-24-76	Hou	L	7-27	11-1-87	Cin	W	31-29	12-4-97	Cin	L	14-41	At Nissa	n Stadi	um:	4-3
11-14-76	Cin	L	27-31	12-27-87	Hou	W	21-17	9-6-98	Cin	W	23-14	At Paul E	Brown \$	Stadi	um: 4-2
10-30-77	Cin	L	10-13 OT	10-23-88	Cin	L	21-44	10-18-98	Tenn	W	44-14	Series Sv	weeps:	Titar	ns (1974, 79, 80,
12-18-77	Hou	W	21-16	12-11-88	Hou	W	41-6	9-12-99	Tenn	W	36-35	87, 91, 92	2, 93, 9	8, 99	, 00); Bengals
10-29-78	Cin	L	13-28	11-13-89	Hou	W	26-24	11-14-99	Cin	W	24-14	(1972, 73	, 75, 76	3, 82,	83, 84)
11-26-78	Hou	W	17-10	12-17-89	Cin	L	7-61	10-8-00	Cin	W	23-14				
9-23-79	Cin	W	30-27 OT	10-14-90	Hou	W	48-17	12-10-00	Tenn	W	35-3				
11-18-79	Hou	W	42-21	12-23-90	Cin	L	20-40	11-18-01	Cin	W	20-7				



vs. CLEVELAND BROWNS

Regular Season: 30-35 (Home 14-19, Away 16-16) • Playoffs: 1-0 (Home 0-0, Away 1-0)

Date	Site	W/L	Score	Date	Site	W/L	Score	Date	Site	W/L	Score	Date	Site	W/L	Score
11-22-70	Clev	L	14-28	12-2-79	Clev	L	7-14	10-29-89	Clev	L	17-28	12-30-01	Tenn	L	38-41
12-7-70	Hou	L	10-21	9-15-80	Clev	W	7-16	12-23-89	Hou	L	20-24	9-22-02	Tenn	L	28-31 OT
9-19-71	Clev	L	0-31	11-30-80	Hou	L	14-17	11-18-90	Clev	W	35-23	11-6-05	Clev	L	14-20
11-28-71	Hou	L	24-27	9-13-81	Clev	W	9-3	12-9-90	Hou	W	58-14	12-7-08	Tenn	W	28-9
10-22-72	Hou	L	17-23	12-3-81	Hou	W	17-13	11-17-91	Hou	W	28-24	10-2-11	Clev	W	31-13
11-5-72	Clev	L	0-20	12-26-82	Hou	L	14-20	12-15-91	Clev	W	17-14	10-5-14	Tenn	L	28-29
10-21-73	Clev	L	13-42	10-30-83	Clev	L	19-25 OT	11-8-92	Hou	L	14-24	9-20-15	Clev	L	14-28
11-11-73	Hou	L	13-23	12-11-83	Hou	W	27-34	12-20-92	Clev	W	17-14	10-16-16	Tenn	W	28-26
9-22-74	Clev	L	7-20	11-25-84	Clev	L	10-27	11-21-93	Clev	W	27-20	10-22-17	Clev	W	12-9
12-15-74	Hou	W	24-28	12-16-84	Hou	L	20-27	12-12-93	Hou	W	19-17				
10-12-75	Clev	W	10-40	10-13-85	Hou	L	6-21	10-13-94	Hou	L	8-11	Total Poi	nts: Ti	tans 1	,290, Browns
12-21-75	Hou	W	10-21	12-15-85	Clev	L	21-28	11-27-94	Clev	L	10-34	1,310			
11-7-76	Hou	L	7-21	9-14-86	Hou	L	20-23	9-17-95	Hou	L	7-14	Longest	Win S	treak:	6 (1995-01)
12-5-76	Clev	L	10-13	11-30-86	Clev	L	10-13 OT	11-5-95	Clev	W	37-10	Longest	Losing	g Stre	ak: 9 (1970-74)
10-16-77	Hou	L	23-24	10-11-87	Clev	W	15-10	9-19-99	Tenn	W	26-9	At Nissaı	ո Stad	ium:	4-3
12-11-77	Clev	W	15-19	11-22-87	Hou	L	7-40	11-28-99	Clev	W	33-21	At FirstE	nergy	Stadi	um: 5-2
10-1-78	Clev	W	13-16	11-7-88	Hou	W	24-17	11-19-00	Tenn	W	24-10	Series Sv	veeps	: Titar	ns (1975, 78, 81,
11-5-78	Hou	W	10-14	12-18-88	Clev	L	23-28	12-17-00	Clev	W	24-0	90, 91, 93	3, 99, 0	00); Br	owns (1970, 71,
9-30-79	Hou	W	31-10	12-24-88	Clev	W	24-23 (WC)	12-2-01	Clev	W	31-15	72, 73, 76	5, 84, 8	35, 86	, 89, 94)



vs. DALLAS COWBOYS

Regular Season: 6-8 (Home 2-5, Away 4-3) • Playoffs: 0-0

Date	Site	W/L	Score	Date	Site	W/L	Score
12-20-70	Dal	L	10-52	9-11-94	Dal	L	17-20
11-24-74	Hou	L	0-10	11-27-97	Dal	W	27-14
11-22-79	Dal	W	30-24	12-25-00	Tenn	W	31-0
12-13-82	Hou	L	7-37	9-15-02	Dal	L	13-21
9-29-85	Hou	L	10-17	10-1-06	Tenn	L	14-45
11-24-88	Dal	W	25-17	10-10-10	Dal	W	34-27
11-10-91	Hou	W	26-23 OT	9-14-14	Tenn	L	10-26

Total Points: Titans 254, Cowboys 333

Longest Win Streak: 2 (last 1997-00) Longest Losing Streak: 2 (last

2002-06)

At Nissan Stadium: 1-1 At AT&T Stadium: 1-0



vs. DENVER BRONCOS

Regular Season: 22-15-1 (Home 15-6, Away 7-9-1) • Playoffs: 1-2 (Home 1-0, Away 0-2)

Date	Site	W/L	Score	Date	Site	W/L	Score	Date	Site	W/L	Score	Date	Site \	W/L	Score
11-6-60	Den	W	45-25	10-2-66	Den	L	38-40	11-2-80	Den	W	20-16	12-8-13	Den	L	28-51
11-20-60	Hou	W	20-10	10-1-67	Hou	W	10-6	10-9-83	Hou	L	14-26	12-11-16	Ten	W	13-10
11-5-61	Den	W	55-13	11-12-67	Den	W	20-18	10-6-85	Den	L	20-31				
11-26-61	Hou	W	45-14	11-17-68	Hou	W	38-17	10-4-87	Den	W	40-10	Total Poi	nts: Tita	ans 1	,040, Broncos
10-21-62	Den	L	10-20	10-26-69	Hou	W	24-21	1-10-87	Den	L	10-34 (Div)	917			
12-2-62	Hou	W	34-17	11-16-69	Den	Т	20-20	10-6-91	Hou	W	42-14	Longest	Win Str	reak:	5 (1962-65)
9-14-63	Hou	W	14-20	11-29-70	Hou	W	31-21	1-4-92	Den	L	24-26 (Div)	Longest	Losing	Stre	ak: 3 (1972-74,
10-13-63	Den	W	33-24	9-17-72	Den	L	17-30	10-18-92	Den	L	21-27	2004-10)			
9-27-64	Den	W	38-17	10-14-73	Hou	L	20-48	11-26-95	Hou	W	42-33	At Nissa	n Stadiı	um: 2	2-2
12-20-64	Hou	W	34-15	12-8-74	Den	L	14-38	12-25-04	Tenn	L	16-37	At Brond	os Stac	muit	at Mile High:
10-17-65	Den	L	17-28	10-10-76	Hou	W	17-3	11-19-07	Den	L	20-34	0-2			
11-14-65	Hou	L	21-31	12-4-77	Hou	L	14-24	10-3-10	Tenn	L	20-26	Series S	weeps:	Titan	s (1960, 61, 63,
9-3-66	Hou	W	45-7	12-23-79	Hou	W	13-7 (WC)	9-25-11	Tenn	W	17-14	64, 67, 68	B); Bron	cos (1965)



vs. DETROIT LIONS

Regular Season: 9-3 (Home 5-2, Away 4-1) • Playoffs: 0-0

Date	Site	W/L	Score	Date	Site	W/L	Score
10-17-71	Hou	L	7-31	12-10-95	Hou	L	17-24
10-26-75	Hou	W	24-8	10-21-01	Det	W	27-24
11-13-83	Hou	W	27-17	1-2-05	Tenn	W	24-19
10-5-86	Det	L	13-24	11-27-08	Det	W	47-10
11-5-89	Hou	W	35-31	9-23-12	Tenn	W	44-41 OT
11-26-92	Det	W	24-21	9-18-16	Det	W	16-15

Total Points: Titans 305, Lions 265 Longest Win Streak: 5 (2001-16) Longest Losing Streak: 1 (last 1995) At Nissan Stadium: 2-0 At Ford Field: 2-0



vs. GREEN BAY PACKERS

Regular Season: 7-5 (Home 3-3, Away 4-2) • Playoffs: 0-0

Date	Site	W/L	Score	Date	Site	W/L	Score
11-19-72	Hou	L	10-23	12-20-98	GB	L	22-30
9-25-77	GB	W	16-10	12-16-01	Tenn	W	26-20
12-14-80	GB	W	22-3	10-11-04	GB	W	48-27
9-4-83	Hou	L	38-41 OT	11-02-08	Tenn	W	19-16 OT
9-7-86	GB	W	31-3	12-23-12	GB	L	7-55
12-13-92	Hou	L	14-16	11-13-16	Tenn	W	47-25

Total Points: Titans 300, Packers 269 Longest Win Streak: 3 (last 2001-08) Longest Losing Streak: 2 (1992-98) At Nissan Stadium: 3-0

At Lambeau Field: 4-2

vs. HOUSTON TEXANS

Regular Season: 17-15 (Home 10-6, Away 7-9) • Playoffs: 0-0

Date	Site	W/L	Score	Date	Site	W/L	Score	Date	Site	W/L	Score	Date	Site	W/L	Score
11-10-02	Tenn	W	17-10	10-21-07	Hou	W	38-36	9-30-12	Hou	L	14-38	10-1-17	Hou	L	14-57
12-29-02	Hou	W	13-3	12-2-07	Tenn	W	28-20	12-2-12	Tenn	L	10-24	12-3-17	Tenn	W	24-13
10-12-03	Tenn	W	38-17	9-21-08	Tenn	W	31-12	9-15-13	Hou	L	24-30 OT				
12-21-03	Hou	W	27-24	12-14-08	Hou	L	12-13	12-29-13	Tenn	W	16-10	Total Poi	ints: Ti	tans 6	343, Texans 754
10-17-04	Tenn	L	10-20	9-20-09	Tenn	L	31-34	10-26-14	Tenn	L	16-30	Longest	Win S	treak:	7 (2005-08)
11-28-04	Hou	L	21-31	11-23-09	Hou	W	20-17	11-30-14	Hou	L	21-45	Longest	Losing	g Stre	ak: 5 (2014-16)
10-9-05	Hou	W	34-20	11-28-10	Hou	L	0-20	11-1-15	Hou	L	6-20	At Nissa	n Stad	ium:	10-6
12-11-05	Tenn	W	13-10	12-19-10	Tenn	W	31-17	12-27-15	Tenn	L	6-34	At NRG	Stadiu	m: 7-9)
10-29-06	Tenn	W	28-22	10-23-11	Tenn	L	7-41	10-2-16	Hou	L	20-27	Series S	weeps	: Titar	ns (2002, 03, 05,
12-10-06	Hou	W	26-20 OT	1-1-12	Hou	W	23-22	1-1-17	Tenn	W	24-17	06, 07); 1	Texans	(2004	, 12, 14, 15)



vs. INDIANAPOLIS COLTS

Regular Season: 15-31 (Home 8-13, Away 7-18) • Playoffs: 1-0 (Home 0-0, Away 1-0)

Date	Site	W/L	Score	Date	Site	W/L	Score	Date	Site	W/L	Score	Date	Site	W/L	Score
10-11-70	Hou	L	20-24	11-3-02	Ind	W	23-15	12-06-09	Ind	L	17-27	10-16-17	Tenn	W	36-22
11-4-73	Balt	W	31-27	12-8-02	Tenn	W	27-17	12-9-10	Tenn	L	28-30	11-26-17	Ind	W	20-16
11-1-76	Balt	L	14-38	9-14-03	Ind	L	7-33	1-2-11	Ind	L	20-23				
10-14-79	Balt	W	28-16	12-7-03	Tenn	L	27-29	10-30-11	Tenn	W	27-10	Total Poi	nts: T	itans 9	932, Colts 1,297
9-21-80	Hou	W	21-16	9-19-04	Tenn	L	17-31	12-18-11	Ind	L	13-27	Longest	Win S	treak	: 3 (last 1999-02)
12-18-83	Balt	L	10-20	12-5-04	Ind	L	24-51	10-28-12	Tenn	L	13-19 OT	Longest	Losin	g Stre	eak: 11 (2011-
9-9-84	Hou	L	21-35	10-2-05	Tenn	L	10-31	12-9-12	Ind	L	23-27	16)			
12-22-85	Ind	L	16-34	12-4-05	Ind	L	3-35	11-14-13	Tenn	L	27-30	At Nissa	n Stad	lium:	5-11
11-23-86	Hou	W	31-17	10-8-06	Ind	L	13-14	12-1-13	Ind	L	14-22	At RCA	ome:	5-8	
11-29-87	Ind	L	27-51	12-3-06	Tenn	W	20-17	9-28-14	Ind	L	17-41	At Lucas	Oil S	tadiui	n: 1-9
9-4-88	Ind	W	17-14 OT	9-16-07	Tenn	L	20-22	12-28-14	Tenn	L	10-27	Series S	weeps	: Titai	ns (2002, 17);
9-23-90	Hou	W	24-10	12-30-07	Ind	W	16-10	9-27-15	Tenn	L	33-35	Colts (200	03, 04	05, 0	9, 10, 12, 13,
9-13-92	Ind	W	20-10	10-27-08	Tenn	W	31-21	1-3-16	Ind	L	24-30	14, 15, 16	3)		
9-4-94	Ind	L	21-45	12-28-08	Ind	L	0-23	10-23-16	Tenn	L	26-34				
1-16-00	Ind	W	19-16 (Div)	10-11-09	Tenn	L	9-31	11-20-16	Ind	L	17-24				



Date

vs. JACKSONVILLE JAGUARS Regular Season: 26-20 (Home 14-9, Away 12-11) • Playoffs: 1-0 (Home 0-0, Away 1-0)

9-3-95	Jax	W	10-3
10-1-95	Hou	L	17-16
9-8-96	Jax	W	34-27
12-8-96	Hou	L	17-23
11-2-97	Tenn	L	24-30
11-16-97	Jax	L	9-17
9-27-98	Tenn	L	22-27
12-13-98	Jax	W	16-13
9-26-99	Jax	W	20-19
12-26-99	Tenn	W	41-14
1-23-00	Jax	W	33-14 (Champ)
10-16-00	Tenn	W	27-13
11-26-00	Jax	L	13-16
0.22.01	lov	- 1	6 12

Site W/L Score

11-4-01	Tenn	W	28-24	
10-13-02	Tenn	W	23-14	
12-22-02	Jax	W	28-10	
10-28-03	Jax	W	30-17	
11-16-03	Tenn	W	10-3	
9-26-04	Tenn	L	15-12	
11-21-04	Jax	W	18-15	
11-20-05	Tenn	L	28-31	
1-1-06	Jax	L	13-40	
11-5-06	Jax	L	7-37	
12-17-06	Tenn	W	24-17	
9-9-07	Jax	W	13-10	
11-11-07	Tenn	L	13-28	
9-7-08	Tenn	W	17-10	

Site W/L Score

Date

Date	Site	W/L	Score
11-16-08	Jax	W	24-14
10-4-09	Jax	L	17-37
11-1-09	Tenn	W	30-13
10-18-10	Jax	W	30-3
12-5-10	Tenn	L	6-17
9-11-11	Jax	L	14-16
12-24-11	Tenn	W	23-17
11-25-12	Jax	L	19-24
12-30-12	Tenn	W	38-20
11-10-13	Tenn	L	27-29
12-22-13	Jax	W	20-16
10-12-14	Tenn	W	16-14
12-18-14	Jax	L	13-21
11-19-15	Jax	L	13-19

Date	Site	W/L	Score
12-6-15	Tenn	W	42-39
10-27-16	Tenn	W	36-22
12-24-16	Jax	L	17-38
9-17-17	Jax	W	37-16
12-31-17	Tenn	W	15-10
Longest Longest At Nissar At TIAA	Win St Losing Stad Bank F	treak: g Stre ium: ield:	

17); Jaguars (1997, 05)

vs. KANSAS CITY CHIEFS Regular Season: 22-27 (Home 12-10, Away 10-17) • Playoffs: 1-2 (Home 0-2, Away 1-0)

Date	Site	W/L	Score	Date	Site	W/L	Score
10-16-60	Hou	W	20-10	9-09-67	Hou	L	20-25
12-04-60	Dal	L	0-24	10-22-67	KC	W	24-19
10-01-61	Dal	L	21-26	9-09-68	Hou	L	21-26
10-22-61	Hou	W	38-7	11-28-68	KC	L	10-24
10-28-62	Hou	L	7-31	10-12-69	KC	L	0-24
11-04-62	Dal	W	14-6	11-08-70	KC	L	9-24
12-23-62	Hou	L	17-20 (AFL	9-26-71	Hou	L	16-20
			Champ)	11-18-73	KC	L	14-38
10-06-63	KC	L	7-28	9-29-74	Hou	L	7-17
10-27-63	Hou	W	28-7	11-02-75	KC	W	17-13
10-04-64	KC	L	7-28	11-27-77	Hou	W	34-20
11-22-64	Hou	L	19-28	9-10-78	KC	W	20-17
10-24-65	Hou	W	38-36	9-16-79	Hou	W	20-6
11-28-65	KC	L	21-52	10-12-80	KC	L	20-21
10-30-66	KC	L	23-48	11-15-81	KC	L	10-23

Date	Site	W/L	Score
10-23-83	Hou	L	10-13
11-11-84	KC	W	17-16
11-03-85	Hou	W	23-20
9-21-86	KC	L	13-27
10-09-88	Hou	W	7-6
11-26-89	KC	L	0-34
12-16-90	KC	W	27-10
9-16-91	Hou	W	17-7
9-20-92	Hou	W	23-20
9-12-93	Hou	W	30-0
1-16-94	Hou	L	20-28 (Div)
12-18-94	KC	L	9-31
11-19-95	KC	L	13-20
9-01-96	Hou	L	19-20
9-10-00	Ten	W	17-14

Date	Site	W/L	Score
12-13-04	Ten	L	38-49
12-16-07	KC	W	26-17
10-19-08	KC	W	34-10
12-26-10	KC	L	14-34
10-6-13	Tenn	L	17-26
9-7-14	KC	W	26-10
12-18-16	KC	W	19-17
1-6-18	KC	W	22-21 (WC)

Total Points: Titans 943, Chiefs 1,118 Longest Win Streak: 4 (last 1990-93) Longest Losing Streak: 7 (1968-74) At Nissan Stadium: 1-2 At Arrowhead Stadium: 9-8



vs. LOS ANGELES CHARGERS Regular Season: 14-26-1 (Home 11-9, Away 3-17-1) • Playoffs: 3-1 (Home 1-0, Away 2-1)

Date	Site	W/L	Score	Date	Site	W/L	Score	Date	Site	W/L	Score
9-18-60	Hou	W	38-28	12-12-65	Hou	L	26-37	11-24-85	Hou	W	37-35
11-13-60	LA	L	21-24	12-4-66	Hou	L	22-28	12-7-86	SD	L	0-27
1-1-61	Hou	W	24-16 (AFL	9-24-67	SD	L	3-13	12-6-87	Hou	W	33-18
			Champ)	12-16-67	Hou	W	17-24	9-17-89	SD	W	34-27
9-24-61	SD	L	24-34	9-21-68	SD	L	14-30	9-30-90	SD	W	17-7
12-3-61	Hou	W	33-13	11-27-69	Hou	L	17-21	9-27-92	Hou	W	27-0
12-24-61	SD	W	10-3 (AFL	10-25-70	SD	Т	31-31	9-19-93	SD	L	17-18
			Champ)	12-19-71	Hou	W	49-33	9-13-98	Tenn	L	7-13
9-23-62	SD	W	42-17	11-26-72	SD	L	20-34	10-3-04	SD	L	17-38
11-25-62	Hou	W	33-27	9-15-74	Hou	W	21-14	9-17-06	SD	L	7-40
12-1-63	SD	L	0-27	9-28-75	Hou	W	33-17	12-9-07	Tenn	L	17-23 OT
12-15-63	Hou	L	14-20	10-17-76	SD	L	27-30	1-6-08	SD	L	6-17 (WC)
9-12-64	SD	L	21-27	12-17-78	Hou	L	24-45	12-25-09	Tenn	L	17-42
10-25-64	Hou	L	17-20	12-29-79	SD	W	17-14 (Div)	10-31-10	SD	L	25-33
10-3-65	SD	L	14-31	9-16-84	SD	L	14-31	9-16-12	SD	L	10-38

V/L Score
W 37-35
L 0-27
W 33-18
W 34-27
W 17-7
W 27-0
L 17-18
L 7-13
L 17-38
L 7-40
L 17-23 OT
L 6-17 (WC)
L 17-42
L 25-33
L 10-38

Site W/L Score 9-22-13 Tenn W 20-17 11-6-16 SD L 35-43 Total Points: Titans 959, Chargers

Longest Win Streak: 4 (1961-62, 1987-92)

Longest Losing Streak: 9 (1993-2012)

At Nissan Stadium: 1-2 At Qualcomm Stadium: 3-13-1 At StubHub Center: 0-0

Series Sweeps: Titans (1962); Chargers (1963, 64, 65)



vs. LOS ANGELES RAMS

Regular Season: 5-7 (Home 3-4, Away 2-3) • Playoffs: 0-1 (Neutral Site 0-1)

Date	Site	W/L	Score	
10-7-73	Hou	L	26-31	
9-24-78	Hou	L	6-10	
9-6-81	LA	W	27-20	
12-9-84	LA	L	16-27	
9-13-87	Hou	W	20-16	
11-4-90	LA	L	13-17	
9-26-93	Hou	L	28-13	

Date	Site	W/L	Score
9-26-93	Hou	L	28-13
10-31-99	Tenn		24-21
1-30-00	Atl	L	16-23 (SB 34)
9-25-05	St.L	L	27-31
12-13-09	Tenn	W	47-7
11-3-13	StL	W	28-21
12-24-17	Tenn	L	27-23

Total Points: Titans 286, Rams 279 Longest Win Streak: 2 (2009-13) Longest Losing Streak: 2 (last 2000-05) At Nissan Stadium: 2-1 At Edward Jones Dome: 1-1 At L.A. Memorial Coliseum: 0-0



vs. MIAMI DOLPHINS

Regular Season: 16-20 (Home 8-8, Away 8-12) • Playoffs: 1-0 (Home 0-0, Away 1-0)

Date Site W/L Score Site W/L Date Site W/L Score Site W/L Score Date Score 11-20-78 Hou 10-8-17 Mia 10-23-66 Hou W 35-30 9-7-97 Mia 13-16 OT 10-16 L 13-20 L L w 17-9 (WC) 12-18-66 Mia 1 28-29 12-24-78 Mia 11-7-99 Mia 1 0 - 1712-3-67 Hou W 17-14 11-5-79 Mia W 9-6 9-9-01 Tenn L 23-31 Total Points: Titans 692, Dolphins 12-23-67 Mia 9-20-81 10-16 31-7 W 41-10 11-9-03 Tenn W Hou 1 9-14-68 Mia W 24-10 12-4-83 Hou L 17-24 9-11-04 Mia W 17-7 Longest Win Streak: 3 (1967-68, 10-6-68 Hou 7-24 10-14-84 Mia 10-28 12-24-05 Mia 78-79) L L 10-24 Longest Losing Streak: 5 (1992-01) 9-28-69 Hou W 22-10 9-8-85 Hou W 26-23 9-24-06 Mia 1 10-13 11-23-69 Mia W 32-7 11-2-86 12-20-09 Tenn W 27-24 OT At Nissan Stadium: 2-2 Mia 7-28 Hou W 9-27-70 Hou 10-20 10-1-89 11-14-10 Mia At Hard Rock Stadium: 4-7 - 1 39-7 1 17-29 9-24-72 Mia L 13-34 10-20-91 Mia W 17-13 11-11-12 Mia W 37-3 Series Sweeps: Titans (1967, 69); Dolphins (1966) 11-16-75 Hou W 20-19 16-19 10-18-15 Tenn L 11-22-92 Mia 10-38 L 10-2-77 Mia L 7-27 11-17-96 Hou L 20-23 10-9-16 Mia W 30-17



vs. MINNESOTA VIKINGS

Regular Season: 4-9 (Home 3-2, Away 1-7) • Playoffs: 0-0

7 (1)411	_											
Date	Site	W/L	Score	Date	Site	W/L	Score	Date	Site	W/L	Score	Total Points: Titans 188, Vikings 320
10-13-74	Min	L	10-51	10-8-95	Min	L	17-23	9-11-16	Ten	L	16-25	Longest Win Streak: 1 (last 2008)
12-21-80	Hou	W	20-16	12-26-98	Tenn	L	16-26					Longest Losing Streak: 4 (1995-04)
10-16-83	Min	L	14-34	12-9-01	Min	L	24-42					At Nissan Stadium: 1-0
12-14-86	Hou	W	23-10	10-24-04	Min	L	3-20					At Metrodome: 1-6
9-10-89	Min	L	7-38	9-28-08	Tenn	W	30-17					At U.S. Bank Stadium: 0-0
11-15-92	Min	W	17-13	10-7-12	Min	L	7-30					



vs. NEW ENGLAND PATRIOTS Regular Season: 15-23-1 (Home 10-7, Away 5-16-1) • Playoffs: 1-2 (Home 0-0, Away 1-2)

Date	Site	W/L	Score	Date	Site	W/L	Score	Date	Site	W/L	Score	Date	Site	W/L	Score
11-25-60	NE	W	24-10	11-13-66	Hou	L	14-38	10-18-81	NE	L	10-38	9-9-12	Tenn	L	13-34
12-18-60	Hou	W	37-21	11-5-67	NE	L	7-18	11-28-82	NE	L	21-29	12-20-15	NE	L	16-33
10-13-61	NE	Т	31-31	11-26-67	Hou	W	27-6	10-18-87	Hou	L	7-21	1-13-18	NE	L	14-35 (Div)
11-12-61	Hou	W	27-15	10-13-68	NE	W	16-0	9-25-88	Hou	W	31-6				
9-16-62	NE	L	21-34	12-15-68	Hou	W	45-17	10-8-89	NE	L	13-23	Total Poi	nts: Ti	tans 8	37, Patriots
11-18-62	Hou	W	21-17	11-2-69	NE	L	0-24	9-22-91	NE	L	20-24	1,059			
11-1-63	NE	L	3-45	12-14-69	Hou	W	23-27	10-17-93	NE	W	28-14	Longest	Win S	treak:	4 (1975-80)
12-8-63	Hou	L	28-46	11-7-71	NE	L	20-28	9-20-98	NE	L	16-27	Longest	Losing	g Stre	ak: 6 (2003-15)
11-6-64	NE	L	24-25	11-25-73	Hou	L	0-32	12-16-02	Tenn	W	24-7	At Nissa	n Stad	ium:	1-2
11-29-64	Hou	L	17-34	9-21-75	NE	W	7-0	10-5-03	NE	L	30-38	At Gillett	e Stac	lium:	0-5
9-19-65	Hou	W	10-31	11-12-78	NE	W	26-23	1-10-04	NE	L	14-17 (Div)	Series S	weeps	: Titar	ns (1960, 68);
12-18-65	NE	L	14-42	12-31-78	NE	W	31-14 (Div)	12-31-06	Tenn	L	23-40	Patriots (1963, 6	64, 66)
9-25-66	NE	L	21-27	11-10-80	Hou	W	38-34	10-18-09	NE	L	0-59				



vs. NEW ORLEANS SAINTS

Regular Season: 8-5-1 (Home 2-3-1, Away 6-2) • Playoffs: 0-0

//~ . ~ \												
Date	Site	W/L	Score	Date	Site	W/L	Score	Date	Site	W/L	Score	Total Points: Titans 313, Saints
10-3-71	Hou	Т	13-13	10-21-90	Hou	W	23-10	12-11-11	Tenn	L	17-22	Longest Win Streak: 4 (1996-07
10-3-76	NO	W	31-26	9-5-93	NO	L	21-33	11-8-15	NO	W	34-28 OT	Longest Losing Streak: 3 (1981
12-10-78	NO	W	17-12	11-10-96	NO	W	31-14					At Nissan Stadium: 1-1
11-22-81	Hou	L	24-27	10-17-99	NO	W	24-21					At Superdome: 6-2
9-30-84	Hou	L	10-27	9-21-03	Tenn	W	27-12					
12-13-87	NO	- 1	10-24	9-24-07	NO	\//	31-14					



vs. NEW YORK GIANTS

Regular Season: 5-6 (Home 3-3, Away 2-3) • Playoffs: 0-0

Date	Site	W/L	Score	Date	Site	W/L	Score	Date	Site	W/L	Score	Total Points: Titans 202, Giants 239
9-16-73	NY	L	14-34	11-9-97	Tenn	W	10-6	12-7-14	Tenn	L	7-36	Longest Win Streak: 5 (1997-10)
12-5-82	NY	L	14-17	10-1-00	Tenn	W	28-14					Longest Losing Streak: 5 (1973-94)
12-8-85	Hou	L	14-35	12-1-02	NY	W	32-29 OT					At Nissan Stadium: 2-1
12-21-91	NY	L	20-24	11-26-06	Tenn	W	24-21					At Giants Stadium: 1-2
11-21-94	Hou	L	10-13	9-26-10	NY	W	29-10					At MetLife Stadium: 1-0



vs. NEW YORK JETS

Regular Season: 23-19-1 (Home 17-6, Away 6-13-1) • Playoffs: 1-0 (Home 1-0, Away 0-0)

Date	Site	W/L	Score	Date	Site	W/L	Score	Date	Site	W/L	Score	Date	Site W/L	. Score
10-9-60	Hou	W	27-21	10-15-67	NY	Т	28-28	10-13-91	NY	W	23-20	12-14-14	Tenn L	11-16
10-23-60	NY	W	42-28	10-20-68	Hou	L	14-20	12-29-91	Hou	W	17-10 (WC)	12-13-15	NYJ L	8-30
11-19-61	Hou	W	49-13	11-10-68	NY	L	7-26	1-2-94	Hou	W	24-0			
12-10-61	NY	W	48-21	10-20-69	NY	L	17-26	12-24-94	Hou	W	24-10	Total Poi	nts: Titans	1,022, Jets 922
10-14-62	Hou	W	56-17	12-6-69	Hou	L	26-34	12-17-95	Hou	W	23-6	Longest	Win Streal	c: 6 (last 1991-
12-15-62	NY	W	44-10	10-1-72	Hou	W	26-20	12-1-96	NY	W	35-10	96)		
9-22-63	NY	L	17-24	11-3-74	NY	W	27-22	11-22-98	Tenn	L	3-24	Longest	Losing Str	eak: 4 (1968-69)
11-10-63	Hou	W	31-27	9-18-77	Hou	W	20-0	12-1-03	NY	L	17-24	At Nissa	n Stadium:	: 3-3
10-17-64	NY	L	21-24	10-28-79	Hou	W	27-24	9-10-06	Tenn	L	16-23	At Giants	Stadium:	2-3
12-13-64	Hou	W	33-17	11-23-80	NY	L	28-31 OT	12-23-07	Tenn	W	10-6	At MetLif	e Stadium	: 0-1
9-12-65	Hou	W	27-21	9-27-81	NY	L	17-33	11-23-08	Tenn	L	13-34	Series S	weeps: Tita	ans (1960, 61,
11-21-65	NY	L	14-41	11-18-84	Hou	W	31-20	9-27-09	NY	L	17-24	62); Jets	(1968, 69)	
9-18-66	NY	L	13-52	9-18-88	NY	L	3-45	12-17-12	Tenn	W	14-10			
10-16-66	Hou	W	24-0	10-28-90	Hou	L	12-17	10-6-13	Tenn	W	38-13			



vs. OAKLAND RAIDERS

Regular Season: 20-26 (Home 15-14, Away 5-12) • Playoffs: 0-4 (Home 0-0, Away 0-4)

Date	Site	W/L	Score	Date	Site	W/L	Score	Date	Site	W/L	Score	Total Points: Titans 1,111, Raiders
9-11-60	Oak	W	37-22	9-29-68	Hou	L	15-24	11-19-89	Hou	W	23-7	1,200
9-25-60	Hou	L	13-14	9-14-69	Oak	L	17-21	9-1-91	Hou	W	47-17	Longest Win Streak: 4 (1961-62)
9-9-61	Hou	W	55-0	12-21-69	Oak	L	7-56 (AFL Div)	10-30-94	LA	L	14-17	Longest Losing Streak: 9 (1966-73)
12-17-61	Oak	W	47-16	11-14-71	Oak	L	21-41	8-31-97	Tenn	W	24-21 OT	At Nissan Stadium: 4-4
11-11-62	Oak	W	28-20	10-9-72	Hou	L	0-34	12-9-99	Tenn	W	21-14	At Oakland Alameda Coliseum:
12-9-62	Hou	W	32-17	12-2-73	Hou	L	6-17	12-22-01	Oak	W	13-10	2-11
9-7-63	Hou	L	13-24	12-14-75	Hou	W	27-26	9-29-02	Oak	L	25-52	Series Sweeps: Titans (1961,62);
12-22-63	Oak	L	49-52	9-26-76	Hou	L	13-14	1-19-03	Oak	L	24-41 (Champ)	Raiders (1963, 65)
9-19-64	Hou	W	42-28	11-13-77	Oak	L	29-34	9-7-03	Tenn	W	25-20	
11-15-64	Oak	L	10-20	10-8-78	Oak	L	17-21	12-19-04	Oak	L	35-40	
9-26-65	Oak	L	17-21	11-11-79	Hou	W	31-17	10-30-05	Tenn	L	25-34	
11-7-65	Hou	L	21-33	12-28-80	Oak	L	7-27 (WC)	10-28-07	Tenn	W	13-9	
9-10-66	Hou	W	31-0	11-8-81	Hou	W	17-16	9-12-10	Tenn	W	38-13	
11-6-66	Oak	L	23-38	9-11-83	LA	L	6-20	11-24-13	Oak	W	23-19	
12-10-67	Hou	L	7-19	9-2-84	Hou	L	14-24	11-29-15	Tenn	L	21-24	
12-31-67	Oak	L	7-40 (AFL	10-26-86	Hou	L	17-28	9-25-16	Tenn	L	10-17	
			Champ)	9-11-88	Hou	W	38-35	9-10-17	Tenn	L	16-26	



vs. PHILADELPHIA EAGLES

Regular Season: 4-7 (Home 2-3, Away 2-4) • Playoffs: 0-0

Date	Site	W/L	Score	Date	Site	W/L	Score	Date	Site	W/L	Score	Total Points: Titans 220, Eagles 257
11-12-72	Hou	L	17-18	10-24-94	Phil	L	6-21	11-23-14	Phil	L	24-43	Longest Win Streak: 4 (2000-10)
12-16-79	Hou	L	20-26	12-3-00	Phil	W	15-13					Longest Losing Streak: 6 (1972-94)
12-19-82	Phil	L	14-35	9-8-02	Tenn	W	27-24					At Nissan Stadium: 2-0
10-2-88	Phil	L	23-32	11-19-06	Phil	W	31-13					At Lincoln Financial Field: 1-1
12-2-91	Hou	L	6-13	10-24-10	Tenn	W	37-19					



vs. PITTSBURGH STEELERS Regular S

Regular Season: 31-43 (Home 19-18, Away 12-25) • Playoffs: 1-3 (Home 1-1, Away 0-2)

Date	Site	W/L	Score	Date	Site	W/L	Score	Date	Site	W/L	Score	Date	Site	W/L	Score
9-20-70	Pitt	W	19-7	12-4-80	Hou	W	6-0	9-6-92	Hou	L	24-29	9-11-05	Pitt	L	7-34
10-18-70	Hou	L	3-7	10-26-81	Pitt	L	13-26	11-1-92	Pitt	L	20-21	12-21-08	Tenn	W	31-14
10-24-71	Pitt	L	16-23	12-20-81	Hou	W	21-20	11-28-93	Hou	W	23-3	9-10-09	Pitt	L	10-13 OT
12-5-71	Hou	W	29-3	11-21-82	Hou	L	10-24	12-19-93	Pitt	W	26-17	9-19-10	Tenn	L	11-19
10-15-72	Pitt	L	7-24	9-18-83	Hou	L	28-40	10-3-94	Pitt	L	14-30	10-9-11	Pitt	L	17-38
12-10-72	Hou	L	3-9	10-2-83	Pitt	L	10-17	11-6-94	Hou	L	9-12 OT	10-11-12	Tenn	W	26-23
9-30-73	Hou	L	7-36	11-4-84	Pitt	L	7-35	9-10-95	Hou	L	17-34	9-8-13	Pit	W	16-9
12-9-73	Pitt	L	7-33	12-2-84	Hou	W	23-20 OT	12-3-95	Pitt	L	7-21	11-17-14	Tenn	L	24-27
10-6-74	Hou	L	7-13	9-22-85	Pitt	L	0-20	9-29-96	Pitt	L	16-30	11-16-17	Pit	L	17-40
12-1-74	Pitt	W	13-10	11-17-85	Hou	L	7-30	10-20-96	Hou	W	23-13				
11-9-75	Pitt	L	17-24	9-28-86	Hou	L	16-22 OT	9-28-97	Pitt	L	24-37	Total Poi	nts: Ti	tans 1	1,369, Steelers
11-24-75	Hou	L	9-32	11-16-86	Pitt	L	10-21	12-21-97	Tenn	W	16-6	1,664			
11-21-76	Pitt	L	16-32	11-15-87	Pitt	W	23-3	11-1-98	Pitt	W	41-31	Longest	Win S	treak:	7 (1997-00)
12-11-76	Hou	L	0-21	12-20-87	Hou	W	24-16	11-15-98	Tenn	W	23-14	Longest	Losing	g Stre	ak: 5 (last
10-9-77	Hou	W	27-10	10-16-88	Pitt	W	34-14	11-21-99	Tenn	W	16-10	1994-96)			
10-23-77	Pitt	L	10-27	12-4-88	Hou	L	34-37	1-2-00	Pitt	W	47-36	At Nissa	n Stad	ium:	6-3
10-23-78	Pitt	W	24-17	10-22-89	Hou	W	27-0	9-24-00	Pitt	W	23-20	At Heinz	Field:	2-5	
12-3-78	Hou	L	3-13	12-3-89	Pitt	W	23-16	11-5-00	Tenn	W	9-7	Series S	weeps	: Titar	ns (1987, 89, 93,
1-7-79	Pitt	L	5-34 (Champ)	12-31-89	Hou	L	26-23 OT (WC)	10-29-01	Pitt	L	7-34	98, 99, 00); Stee	elers (1972, 73, 75,
9-9-79	Pitt	L	7-38	9-16-90	Pitt	L	9-20	11-25-01	Tenn	L	24-34	76, 83, 85	5, 86, 9	92, 94	, 95, 01)
12-10-79	Hou	W	20-17	12-30-90	Hou	W	34-14	11-17-02	Tenn	W	31-23				
1-6-80	Pitt	L	13-27 (Champ)	11-24-91	Pitt	L	14-26	1-11-03	Tenn	W	34-31 OT (Div)				
9-7-80	Pitt	L	17-31	12-8-91	Hou	W	31-6	9-28-03	Pitt	W	30-13				



vs. SAN FRANCISCO 49ERS

Regular Season: 5-9 (Home 2-5, Away 3-4) • Playoffs: 0-0

Date	Site	W/L	Score	Date	Site	W/L	Score
11-15-70	Hou	L	20-30	10-7-90	Hou	L	21-24
12-7-75	SF	W	27-13	12-25-93	SF	W	10-7
9-17-78	Hou	W	20-19	10-27-96	Hou	L	9-10
12-13-81	SF	L	6-28	10-3-99	SF	L	22-24
10-21-84	Hou	L	21-34	11-27-05	Tenn	W	33-22
11-8-87	SF	L	20-27	11-8-09	SF	W	34-27

Date	Site	W/L	Score	
10-20-13	Tenn	L	17-31	
12-17-17	SF	L	23-25	

Total Points: Titans 283, 49ers 321 Longest Win Streak: 2 (1975-78,

2005-09)

Longest Losing Streak: 4 (1981-90) At Nissan Stadium: 1-1 At Candlestick Park: 3-3 At Levi's Stadium: 0-1



vs. SEATTLE SEAHAWKS

Regular Season: 6-10 (Home 4-3, Away 2-7) • Playoffs: 1-0 (Home 1-0, Away 0-0)

Date	Site	VV/L	Score	Date	Site	VV/L	Score	
11-20-77	Sea	W	22-10	11-13-88	Sea	L	24-27	
10-21-79	Sea	L	14-34	12-2-90	Sea	L	10-13 OT	
10-5-80	Hou	L	7-26	11-7-93	Hou	W	24-14	
10-11-81	Hou	W	35-17	12-11-94	Hou	L	14-16	
9-19-82	Hou	W	23-21	11-3-96	Sea	L	16-23	
1-3-88	Hou	W	23-20 OT (WC)	10-5-97	Sea	L	13-16	

Site W/L Score Date 11-29-98 Sea L 18-20 12-18-05 Tenn L 24-28 1-3-10 Sea W 17-13 10-13-13 Sea L 13-20 9-24-17 Tenn W 33-27

Total Points: Titans 330, Seahawks Longest Win Streak: 3 (1981-87) Longest Losing Streak: 5 (1994-05) At Nissan Stadium: 1-1

At CenturyLink Field: 1-1



vs. TAMPA BAY BUCCANEERS

Regular Season: 9-2 (Home 7-0, Away 2-2) • Playoffs: 0-0

Date	Site	W/L	Score
9-12-76	Hou	W	20-0
10-19-80	Hou	W	20-14
11-27-83	TB	L	24-33
12-10-89	Hou	W	20-17
10-29-95	Hou	W	19-7
11-8-98	TB	W	31-22

Date	Site	W/L	Score
10-14-01	Tenn	W	31-28 OT
12-28-03	Tenn	W	33-13
10-14-07	TB	L	10-13
11-27-11	Tenn	W	23-17
9-13-15	TB	W	42-14

Total Points: Titans 273, Buccanners 178 Longest Win Streak: 5 (1989-03) Longest Losing Streak: 1 (1983,

At Nissan Stadium: 3-0

At Raymond James Stadium: 2-1



vs. WASHINGTON REDSKINS

Regular Season: 6-6 (Home 3-2, Away 3-4) • Playoffs: 0-0

Date	Site	W/L	Score	
10-10-71	Wash	L	13-22	
10-19-75	Hou	W	13-10	
9-2-79	Wash	W	29-27	
9-15-85	Wash	L	16-13	
10-30-88	Hou	W	41-17	
11-3-91	Wash	1	13-16 OT	

Date	Sile	VV/L	Score
10-19-97	Tenn	W	28-14
10-30-00	Wash	W	27-21
10-6-02	Tenn	L	14-31
10-15-06	Wash	W	25-22
11-21-10	Tenn	L	16-19 OT
10-20-14	Wash	L	17-19

Site W/I Score

Total Points: Titans 233, Redskins 215 Longest Win Streak: 2 (last 1997-00)

Longest Losing Streak: 2 (2010-14) At Nissan Stadium: 0-2 At Fedex Field: 2-1

TANS ALL-TIME FIRST-ROUND DRAFT

Year	Pick	Player	Pos.	College	Year	Pick	Player	Pos.	College
2018	22	Rashaan Evans	LB	Alabama	1992		(none)		
2017	5	Corey Davis	WR	Western Michigan	1991		(none)		
	18	Adoree' Jackson	CB	Southern California	1990	15	Lamar Lathon	LB	Houston
2016	8	Jack Conklin	Т	Michigan State	1989	23	David Williams	Т	Florida
2015	2	Marcus Mariota	QB	Oregon	1988	22	Lorenzo White	RB	Michigan State
2014	11	Taylor Lewan	Т	Michigan	1987	3	Alonzo Highsmith	RB	Miami (Fla.)
2013	10	Chance Warmack	G	Alabama		20	Haywood Jeffires	WR	NC State
2012	20	Kendall Wright	WR	Baylor	1986	3	Jim Everett	QB	Purdue
2011	8	Jake Locker	QB	Washington	1985	3	Ray Childress	DE	Texas A&M
2010	16	Derrick Morgan	DE	Georgia Tech		11	Richard Johnson	DB	Wisconsin
2009	30	Kenny Britt	WR	Rutgers	1984	2	Dean Steinkuhler	Т	Nebraska
2008	24	Chris Johnson	RB	East Carolina	1983	9	Bruce Matthews	G	USC
2007	19	Michael Griffin	DB	Texas	1982	8	Mike Munchak	G	Penn State
2006	3	Vince Young	QB	Texas	1981		(none)		
2005	6	Pacman Jones	CB	West Virginia	1980		(none)		
2004		(none)			1979		(none)		
2003	28	Andre Woolfolk	CB	Oklahoma	1978	1	Earl Campbell	RB	Texas
2002	15	Albert Haynesworth	DT	Tennessee	1977	11	Morris Towns	Т	Missouri
2001		(none)			1976		(none)		
2000	30	Keith Bulluck	LB	Syracuse	1975	6	Robert Brazile	LB	Jackson State
1999	16	Jevon Kearse	DE	Florida		15	Don Hardeman	RB	Texas A&M-Kingsville
1998	16	Kevin Dyson	WR	Utah	1974		(none)		
1997	18	Kenny Holmes	DE	Miami (Fla.)	1973	1	John Matuszak	DE	Tampa
1996	14	Eddie George	RB	Ohio State		14	George Amundson	RB	Iowa State
1995	3	Steve McNair	QB	Alcorn State	1972	6	Greg Sampson	DE	Stanford
1994	26	Henry Ford	DE	Arkansas	1971	3	Dan Pastorini	QB	Santa Clara
1993	13	Brad Hopkins	Т	Illinois	1970	14	Doug Wilkerson	G	NC Central

TITANC	AII.T	IME FIDCT	-DAIIND I	DRAFT PICKS
			-1.4:1:11	IIKAFI PIDAS

Year	Pick	Player	Pos.	College	Year	Pick	Player	Pos.	College
1969	15	Ron Pritchard	LB	Arizona State	1964		Scott Appleton	DT	Texas
1968		(none)			1963		Danny Brabham	LB	Arkansas
1967	5	George Webster	LB	Michigan St.	1962		Ray Jacobs	DT	Howard Payne
	23	Tom Regner	G	Notre Dame	1961		Mlke Ditka	TE	Pittsburgh
1966		Tommy Nobis	LB	Texas	1960		Billy Cannon	HB	LSU
1965		Lawrence Elkins	TE	Baylor			•		

ALL-TIME DRAFT SELECTIONS

2018

Pick	Player	Pos.	College
22	Rashaan Evans	LB	Alabama
25	(traded to Baltimore)		
41	Harold Landry	OLB	Boston College
57	(traded to Oakland)		
89	(traded to Oakland)		
125	(traded to Baltimore)		
152	Dane Cruikshank	DB	Arizona
162	(traded to Baltimore)		
199	Luke Falk	QB	Washington State
215	(acquired from Baltimore a	and trad	ed back to Baltimore)
243	(traded to Kansas City)		
	22 25 41 57 89 125 152 162 199 215	22 Rashaan Evans 25 (traded to Baltimore) 41 Harold Landry 57 (traded to Oakland) 89 (traded to Oakland) 125 (traded to Baltimore) 152 Dane Cruikshank 162 (traded to Baltimore) 199 Luke Falk 215 (acquired from Baltimore	22 Rashaan Evans LB 25 (traded to Baltimore) 41 Harold Landry OLB 57 (traded to Oakland) 89 (traded to Oakland) 125 (traded to Baltimore) 152 Dane Cruikshank DB 162 (traded to Baltimore) 199 Luke Falk QB 215 (acquired from Baltimore and tradents)

Draft Notes

- 1a, 6b Picks acquired in a trade with Baltimore for 1b and 4 (6b later traded back to Baltimore)
- 2a Pick acquired in a trade with Oakland for 2b and 3
- 5a Pick acquired in a trade with Baltimore for 5b and 6b (6b originally traded from Baltimore to Tennessee before being traded back to Baltimore)
- 7 Pick traded to Kansas City in 2017 for defensive lineman David King

2017

Rd.	Pick	Player	Pos.	College
1a	5	Corey Davis	WR	Western Michigan
1b	18	Adoree' Jackson	CB	Southern California
2	52	(traded to Cleveland)		
3a	72	Taywan Taylor	WR	Western Kentucky
3b	83	(traded to New England)		
3c	100	Jonnu Smith	TE	Florida International
4	124	(Traded to New England)		
5a	155	Jayon Brown	LB	UCLA
5b	164	(Traded to Philadelphia)		
6a	200	(Traded to N.Y. Giants)		
6b	203	(Traded to Denver)		
6c	207	(Traded to Cincinnati)		
6d	214	(Traded to Philadelphia)		
6e	217	Corey Levin	OL	Chattanooga
7a	227	Josh Carraway	OLB	Texas Christian
7b	236	Brad Seaton	Т	Villanova
7c	241	Khalfani Muhammad	RB	California

Draft Notes

- 2 Pick traded to Cleveland during 2016 draft (see 2016, 1b)
- 3a, 6a Picks acquired in a trade with New England for 3b and 4
- 3c Compensatory selection; acquired in a trade with the Los Angeles Rams during the 2016 draft (see 2016, 1a)
- 5a Pick acquired in a trade with Philadelphia for 5b, 6d
- 6b Pick traded to Denver during 2016 draft (see 2016, 5b)
- 6c, 7c Picks acquired in a trade with the N.Y. Giants for 6a
- 6d Pick acquired in a trade with Atlanta in 2015 (see 2016, 6c)
- 6e, 7a Picks acquired in a trade with Cincinnati for 6c

2016

Rd.	Pick	Player	Pos.	College
1a	1	(traded to Los Angeles Ra	ams)	
1b	8	Jack Conklin	Т	Michigan State
1c	15	(traded to Cleveland)		
2a	33	Kevin Dodd	OLB	Clemson
2b	43	Austin Johnson	DL	Penn State
2c	45	Derrick Henry	RB	Alabama
3a	64	Kevin Byard	S	Middle Tennessee St.
3b	76	(traded to Cleveland)		
4a	100	(traded to Philadelphia)		
4b	113	(traded to Los Angeles Ra	ams)	
5a	140	Tajae Sharpe	WR	Massachusetts
5b	157	LeShaun Sims	CB	Southern Utah
6a	176	(traded to Denver)		
6b	177	(traded to Los Angeles Ra	ams)	
6c	193	Sebastian Tretola	G	Arkansas
7a	222	Aaron Wallace	OLB	UCLA
7b	253	Kalan Reed	CB	Southern Mississippi

Draft Notes

- 1b, 6a Picks acquired in a trade with Cleveland for 1c, 3b and a 2017 second-round choice
- 1c, 2b, 2c, 3b Picks and 2017 first-round and third-round choices acquired in a trade with the L.A. Rams for 1a, 4b and 6b
- 4b Pick acquired in a trade with Philadelphia for 4a and RB DeMarco Murray
- 5b, 7b Picks acquired in a trade with Denver for 6a and a 2017 sixth-round choice
- 6c Pick and a 2017 sixth-round choice acquired in 2015 from Atlanta for G Andy Levitre.

2015

Rd.	Pick	Player	Pos.	College
1	2	Marcus Mariota	QB	Oregon
2a	33	(traded to New York Giar	nts)	
2b	40	Dorial Green-Beckham	WR	Oklahoma
3	66	Jeremiah Poutasi	OL	Utah
4a	100	Angelo Blackson	DE	Auburn
4b	108	Jalston Fowler	FB	Alabama
5	138	David Cobb	RB	Minnesota
6a	177	Deiontrez Mount	OLB	Louisville
6b	208	Andy Gallik	С	Boston College
7a	219	(traded to New England)		
7b	245	Tre McBride	WR	William & Mary

Draft Notes

- 2b, 4b, 7 Picks acquired from New York Giants for 2a.
- 6b Pick acquired in 2014 from New England for LB Akeem Ayers and 7a.

ALL-TIME DRAFT SELECTIONS

2014

Rd.	Pick	Player	Pos.	College
1	11	Taylor Lewan	Т	Michigan
2a	42	(traded to Philadelphia)		_
2b	54	Bishop Sankey	RB	Washington
3	77	(traded to San Francisco)		
4a	112	DaQuan Jones	DL	Penn State
4b	122	Marqueston Huff	DB	Wyoming
5	151	Avery Williamson	LB	Kentucky
6a	178	Zach Mettenberger	QB	Louisiana State
6b	186	(traded to Washington)		
7	228	(traded to Washington)		

Draft Notes

- 2b, 4b Picks acquired in trade with Philadelphia for 2a.
- 3 Pick traded to San Francisco during 2013 draft (see 2013, 2a).
- 6a Pick acquired in trade with Washington for 6b and 7.

2013

Rd.	Pick	Player	Pos.	College
1	10	Chance Warmack	G	Alabama
2a	34	Justin Hunter	WR	Tennessee
2b	40	(traded to San Francisco)		
3a	70	Blidi Wreh-Wilson	CB	Connecticut
3b	97	Zaviar Gooden	LB	Missouri
4	107	Brian Schwenke	С	California
5	142	Lavar Edwards	DE	Louisiana State
6a	176	(traded to Minnesota)		
6b	202	Khalid Wooten	CB	Nevada
7a	216	(traded to San Francisco)		
7b	248	Daimion Stafford	S	Nebraska

Draft Notes

- 2a Pick acquired in trade with San Francisco for 2b, 7a and a third-round pick in 2014.
- 6a Pick traded to Minnesota in 2012 for a seventh-round pick in 2012.
- 3b, 6b, 7b Awarded as compensatory selections

2012

	-			
Rd.	Pick	Player	Pos.	College
1	20	Kendall Wright	WR	Baylor
2	52	Zach Brown	LB	North Carolina
3	82	Mike Martin	DT	Michigan
4	115	Coty Sensabaugh	CB	Clemson
5a	145	Taylor Thompson	TE	Southern Methodist
5b	155	(traded to Miami)		
6	190	Markelle Martin	S	Oklahoma State
7a	211	Scott Solomon	DE	Rice
7b	227	(traded to Miami)		

Draft Notes

- 5a Pick acquired in trade with Miami for 5b and 7b
- 7a Pick acquired in trade with Minnesota for a sixth-round choice in 2013

2011

Rd.	Pick	Player	Pos.	College
1	8	Jake Locker	QB	Washington
2	39	Akeem Ayers	LB	UCLA
3	77	Jurrell Casey	DT	Southern California
4a	109	Colin McCarthy	LB	Miami (Fla.)
4b	130	Jamie Harper	RB	Clemson
5	142	Karl Klug	DL	lowa
6	175	Byron Stingily	Т	Louisville
7a	212	Zach Clayton	DT	Auburn
7b	251	Tommie Campbell	DB	California (Pa.)

Draft Notes

• 4b, 7b - Awarded as compensatory selections

2010

_0.0				
Rd.	Pick	Player	Pos.	College
1	16	Derrick Morgan	DE	Georgia Tech
2	47	(traded to New England)		
3a	77	Damian Williams	WR	Southern California
3b	97	Rennie Curran	LB	Georgia
4a	104	Alterraun Verner	CB	UCLA
4b	111	(traded to Seattle)		
5	148	Robert Johnson	S	Utah
6a	176	Rusty Smith	QB	Florida Atlantic
6b	185	(traded to Seattle)		
6c	207	Myron Rolle	S	Florida State
7a	222	Marc Mariani	WR	Montana
7b	241	David Howard	DT	Brown

Draft Notes

- 3b, 6c, 7b Awarded as compensatory selections
- 2 Traded to New England in 2009 (see 2009 3a)
- 4a, 6a Picks acquired in trade with Seattle for RB LenDale White, DT Kevin Vickerson, 4b and 6b

2009

Rd.	Pick	Player	Pos.	College
1	30	Kenny Britt	WR	Rutgers
2	62	Sen'Derrick Marks	DT	Auburn
3a	89	Jared Cook	TE	South Carolina
3b	94	Ryan Mouton	CB	Hawaii
4a	130	Gerald McRath	LB	Southern Mississippi
4b	135	Troy Kropog	T/G	Tulane
5a	166	(Traded to Dallas)		
5b	173	Javon Ringer	RB	Michigan State
6a	203	Jason McCourty	CB	Rutgers
6b	206	Dominique Edison	WR	Stephen F. Austin
7a	239	Ryan Durand	G	Syracuse
7b	242	Nick Schommer	S	North Dakota State

Draft Notes

- 4b, 5b, 6b, 7b Awarded as compensatory selections
- 3a Pick acquired in trade with New England for second round pick in 2010
- 5a Pick traded to Dallas (see 2008 4c)

2008

Rd.	Pick	Player	Pos.	College
1	24	Chris Johnson	RB	East Carolina
2	54	Jason Jones	DL	Eastern Michigan
3	85	Craig Stevens	TE	California
4a	103	William Hayes	DE	Winston-Salem State
4b	124	(Traded to Washington)		
4c	126	Lavelle Hawkins	WR	California
4d	134	Stanford Keglar	LB	Purdue
5	157	(Traded to Washington)		
6	189	(Traded to Seattle)		
7	229	Cary Williams	CB	Washburn

Draft Notes

- 4d Awarded as compensatory selection
- 4a Pick acquired in trade with Washington for fourth round pick (#124 overall) and fifth round pick (#157 overall).
- 4b Traded to Washington (see 4a)
- 4c Pick acquired in trade with Dallas for Pacman Jones
- 5 Pick traded to Washington (see 4a)
- 6 Pick traded to Seattle for Bryce Fisher

Rd.	Pick	Player	Pos.	College
1	19	Michael Griffin	S	Texas
2	50	Chris Henry	RB	Arizona
3	80	Paul Williams	WR	Fresno State
4a	115	Leroy Harris	G/C	N.C. State
4b	128	Chris Davis	WR	Florida State

ALL-TIME DRAFT SELECTIONS

E	152	Antonio Johnson	DT	Mississinni Ctoto
5	152	Antonio Johnson	וט	Mississippi State
6a	188	Joel Filani	WR	Texas Tech
6b	204	Jacob Ford	DE	Central Arkansas
6c	206	Ryan Smith	CB	Florida
7	223	Mike Otto	Т	Purdue

Draft Notes

- 4b Pick acquired in trade with Baltimore for Steve McNair in 2006.
- 6b Pick acquired in trade with San Diego for Billy Volek in 2006.
- 6c Pick acquired in trade with Indianapolis for seventh round pick (#238 overall) in 2006. That selection was originally obtained from Indianapolis for Rocky Calmus.

2006

Rd.	Pick	Player	Pos.	College
1	3	Vince Young	QB	Texas
2a	39	(Traded to Philadelphia)		
2b	45	LenDale White	RB	Southern California
3	70	(Traded to Buffalo)		
4a	102	Calvin Lowry	S	Penn State
4b	116	Stephen Tulloch	LB	N.C. State
5a	137	Terna Nande	LB	Miami (Ohio)
5b	169	Jesse Mahelona	DT	Tennessee
6	172	Jonathan Orr	WR	Wisconsin
7a	215	Cortland Finnegan	CB	Samford
7b	238	(Traded to Indianapolis)		
7c	245	Spencer Toone	LB	Utah
7d	246	Quinton Ganther	RB	Utah

Draft Notes

- 5b, 7c and 7d awarded as compensatory selections
- 2a Pick traded to Philadelphia (see 2b)
- 2b Pick acquired from Philadelphia along with 2006 fourth round pick (116 overall) for the Titans second round pick (39 overall)
- 3 Pick traded to Buffalo for RB Travis Henry in 2005
- 7b Pick acquired from Indianapolis for LB Rocky Calmus in 2005 and traded back to Indianapolis for sixth round selection in 2007

2005

Rd.	Pick	Player	Pos.	College
1	6	Adam Jones	СВ	West Virginia
2a	37	(Traded to Detroit)		
2b	41	Michael Roos	Т	Eastern Washington
3a	68	Courtney Roby	WR	Indiana
3b	96	Brandon Jones	WR	Oklahoma
4a	108	Vincent Fuller	S	Virginia Tech
4b	113	David Stewart	Т	Mississippi State
4c	136	Roydell Williams	WR	Tulane
5a	142	Damien Nash	RB	Missouri
5b	150	Daniel Loper	Т	Texas Tech
6	179	Bo Scaife	TE	Texas
7	218	Reynaldo Hill	CB	Florida

Draft Notes

- 3b and 4c awarded as compensatory selections
- 2a Pick traded to Detroit (see 2b)
- 2b Pick acquired from Detroit along with 2005 fourth round pick (113 overall) for the Titans second round pick (37 overall)
- 4b Pick acquired from Detroit (see 2b)
- 5b Pick acquired from Kansas City for DE Carlos Hall

2004

Rd.	Pick	Player	Pos.	College
1	27	(Traded to Houston)		-
2a	40	Ben Troupe	TE	Florida
2b	42	Travis LaBoy	DE	Hawaii
2c	57	Antwan Odom	DE	Alabama
3a	71	Randy Starks	DT	Maryland
3b	92	Rich Gardner	CB	Penn State
4a	103	Bo Schobel	DE	TCU
4b	124	Michael Waddell	CB	North Carolina

5a 5b	138 159	Jacob Bell (Traded to Houston)	G	Miami (Ohio)
5c	165	Robert Reynolds	LB	Ohio State
6	191	Troy Fleming	RB	Tennessee
7a	230	Jared Clauss	DT	lowa
7b	239	Eugene Amano	С	S.E. Missouri State
7c	241	Sean McHugh	TE	Penn State

Draft Notes

- 5c, 7b, 7c awarded as compensatory selections
- 1 Pick traded to Houston (see 2a)
- 2a Pick acquired from Houston along with 2004 third round pick (71 overall), fourth round pick (103 overall) and fifth round pick (138 overall) for the Titans 2004 first round pick (27 overall) and fifth round pick (159 overall)
- 2b Pick acquired from New York Jets for WR Justin McCariens
- 3a Pick acquired in Houston trade (see 2a)
- 4a Pick acquired in Houston trade (see 2a)
- 5a Pick acquired in Houston trade (see 2a)
- 5b Pick traded to Houston (see 2a)

2003

Rd.	Pick	Player	Pos.	College
1	28	Andre Woolfolk	СВ	Oklahoma
2	60	Tyrone Calico	WR	Middle Tennessee State
3	93	Chris Brown	RB	Colorado
4	126	Rien Long	DT	Washington State
5a	154	Donnie Nickey	S	Ohio State
5b	164	(Traded to New England)		
6	201	(Traded to New England)		
7a	225	Todd Williams	Т	Florida State
7b	243	(Traded to New England)		

Draft Notes

- 5a Pick acquired from New England along with 2003 seventh round pick (225 overall) for the Titans 2003 fifth round pick (164 overall), sixth round pick (201 overall) and seventh round pick (243 overall)
- 5b Pick traded to New England (see 5a)
- 6 Pick traded to New England (see 5a)
- 7a Pick acquired in New England trade (see 5a)
- 7b Pick traded to New England (see 5a)

2002

Rd.	Pick	Player	Pos.	College
1a	14	(Traded to N.Y. Giants)		
1b	15	Albert Haynesworth	DT	Tennessee
2	45	Tank Williams	S	Stanford
3	77	Rocky Calmus	LB	Oklahoma
4a	110	Mike Echols	CB	Wisconsin
4b	115	Tony Beckham	CB	Wisconsin-Stout
4c	133	Rocky Boiman	LB	Notre Dame
5	151	Jake Schifino	WR	Akron
6	187	Justin Hartwig	G	Kansas
7a	225	Darrell Hill	WR	Northern Illinois
7b	240	Carlos Hall	DE	Arkansas

Draft Notes

- 4c awarded as compensatory selection
- 1a Pick traded to N.Y. Giants (see 1b)
- 1b Pick acquired from the New York Giants along with 2002 fourth round pick (115 overall) for the Titans 2002 first round pick (14 overall)
- 4b Pick acquired in Giants trade (see 1b)
- 7b Pick acquired from Green Bay for DT Rod Walker

Rd.	Pick	Player	Pos.	College
1	29	(Traded to St. Louis)		_
2	60	Andre Dyson	CB	Utah
3	90	Shad Meier	TE	Kansas State
4	124	Justin McCareins	WR	Northern Illinois
5	159	Eddie Berlin	WR	Northern Iowa
6a	192	Dan Alexander	RB	Nebraska

ALL-TIME DRAFT SELECTIONS

6b	199	Adam Haayer	Т	Minnesota
7a	229	(Traded to Oakland)		
7b	232	Keith Adams	LB	Clemson

Draft Notes

- 6b, 7b awarded as compensatory selections
- 1 Pick traded to St. Louis for DE Kevin Carter
- 7a Pick traded to Oakland for C Gennaro DiNapoli

2000

Rd.	Pick	Player	Pos.	College
1	30	Keith Bulluck	LB	Syracuse
3a	68	Erron Kinney	TE	Florida
3b	93	Byron Frisch	DE	Brigham Young
4a	124	Bobby Myers	S	Wisconsin
4b	128	Peter Sirmon	LB	Oregon
5a	135	Aric Morris	S	Michigan State
5b	160	Frank Chamberlin	LB	Boston College
6	197	Robaire Smith	DE	Michigan State
7a	213	Mike Green	RB	Houston
7b	237	Wes Shivers	Т	Mississippi State

Draft Notes

- 4b awarded as compensatory selection
- 7a Pick acquired from Chicago for LB Lemanski Hall

1999

Rd.	Pick	Player	Pos.	College
1	16	Jevon Kearse	DE	Florida
2a	46	(Traded to New England)		
2b	52	John Thornton	DT	West Virginia
3	81	Zach Piller	G	Florida
4a	114	Brad Ware	S	Auburn
4b	117	Donald Mitchell	CB	Southern Methodist
5	151	Kevin Daft	QB	California-Davis
6	186	Darran Hall	WR	Colorado State
7	222	Phil Glover	LB	Utah

Draft Notes

- 2a Pick traded to New England (see 2b)
- 2b Pick acquired from New England along with 1999 fourth round pick (117 overall) for Titans 1999 second round pick (46 overall)
- 4b Pick acquired in New England trade (see 2b)

1998

Rd.	Pick	Player	Pos.	College
1	16	Kevin Dyson	WR	Utah
2	46	Samari Rolle	CB	Florida State
3	77	Dainon Sidney	CB	Alabama-Birmingham
4	107	Joe Salave'a	DT	Arizona
5	139	Benji Olson	G	Washington
6	168	Lee Wiggins	DB	South Carolina
7a	205	Jimmy Sprotte	LB	Arizona
7b	229	Kevin Long	С	Florida State

Draft Notes

• 7b – awarded as a compensatory selection

1997

Rd.	Pick	Player	Pos.	College
1a	13	(Traded to Kansas City)		•
1b	18	Kenny Holmes	DE	Miami (Fla.)
2	46	Joey Kent	WR	Tennessee
3a	75	Denard Walker	CB	LSU
3b	81	Scott Sanderson	Т	Washington State
4a	98	Derrick Mason	WR	Michigan State
4b	107	Pratt Lyons	DE	Troy State
4c	110	(Traded to Kansas City)		
4d	116	(Traded to New Orleans)		
5a	132	(Traded to Washington)		
5b	143	George McCullough	DB	Baylor

6a	165	(Traded to New Orleans)		
6b	179	(Traded to St. Louis)		
6c	181	Dennis Stallings	LB	Illinois
7	216	Armon Williams	DB	Arizona

Draft Notes

- 1a Pick traded to Kansas City (see 1b)
- 1b Pick acquired from Kansas City along with 1997 third round pick (81 overall), fourth round pick (116 overall) and sixth round pick (181 overall) for Oilers 1997 first round pick (13 overall) and fourth round pick (110 overall)
- 3b Pick acquired from Kansas City (see 1b)
- 4a Pick acquired from Atlanta along with 1997 sixth round pick (165 overall) for QB Chris Chandler
- 4b Pick acquired from New Orleans for Oilers 1997 fourth round pick (116 overall) and sixth round pick (165 overall)
- 4c Pick traded to Kansas City (see 1b)
- 4d Pick acquired from Kansas City (see 1b) and traded to New Orleans (see 4b)
- 5a Pick traded to Washington
- 6a Pick acquired from Atlanta (see 4a) and traded to New Orleans (see 4b)
- 6b Pick traded to St. Louis for DE Robert Young
- 6c Pick acquired from Kansas City (see 1b)

1996

Rd.	Pick	Player	Pos.	College
1a	9	(Traded to Oakland)		-
1b	14	Eddie George	RB	Ohio State
1c	17	(Traded to Seattle)		
2a	38	Bryant Mix	DE	Alcorn State
2b	48	Jason Layman	G	Tennessee
3	74	Terry Killens	LB	Penn State
4a	107	Kendrick Burton	DE	Alabama
4b	109	Jon Runyan	Т	Michigan
5	143	Rayna Stewart	DB	Northern Arizona
6	177	Anthony Dorsett	LB	Pittsburgh
7	218	Mike Archie	RB	Penn State

Draft Notes

- 1a Pick traded to Oakland for Raiders 1996 first round pick (17 overall), second round pick (48 overall) and fourth round pick (109 overall)
- 1b Pick acquired from Seattle for Oilers 1996 first round pick (17 overall) and Oilers DT Glenn Montgomery
- 1c Pick acquired from Oakland (see 1a) and traded to Seattle (see 1b)
- 2b Pick acquired in Oakland trade (see 1a)
- 4b Pick acquired in Oakland trade (see 1a)

1995

Rd.	Pick	Player	Pos.	College
1	3	Steve McNair	QB	Alcorn State
2	35	Anthony Cook	DT	South Carolina State
3a	67	Chris Sanders	WR	Ohio State
3b	89	Rodney Thomas	RB	Texas A&M
3c	95	Torey Hunter	DB	Washington State
4	101	Michael Roan	TE	Wisconsin
5a	137	(Awarded to Washington)		
5b	159	Gary Walker	DE	Auburn
6	174	Hicham El-Mashtoub	С	Arizona
7	211	C.J. Richardson	DB	Miami (Fla.)

Draft Notes

- 3c awarded as a compensatory selection
- 3b Pick acquired from Minnesota along with 1994 fourth round pick (119 overall) for QB Warren Moon
- 5a Pick to Washington in Wilbur Marshall ruling
- 5b Pick awarded as compensation from New England for restricted free agent DE Tim Roberts

Rd.	Pick	Player	Pos.	College
1	26	Henry Ford	DE	Arkansas

ALL-TIME DRAFT SELECTIONS

_				
2	60	Jeremy Nunley	DE	Alabama
3a	97	(Awarded to Washington)		
3b	101	Malcolm Floyd (Seabron)	WR	Fresno State
4a	119	Mike Davis	DB	Cincinnati
4b	129	Sean Jackson	RB	Florida State
5a	157	Roderick Lewis	TE	Arizona
5b	161	Jim Reid	T	Virginia
6a	187	Lee Gissendaner	WR	Northwestern
6b	194	Barron Wortham	LB	Texas El-Paso
7	220	Lemanski Hall	LB	Alabama

Draft Notes

- 3b awarded as a compensatory selection
- 3a Pick to Washington in Wilber Marshall ruling
- 4a Pick acquired from Minnesota along with 1995 third round pick (89 overall) for QB Warren Moon

1993

Rd.	Pick	Player	Pos.	College
1a	13	Brad Hopkins	Т	Illinois
1b	19	(Traded to Philadelphia)		
2	47	Mike Barrow	LB	Miami (Fla.)
3	75	(Traded to Philadelphia)		
4	102	Travis Hannah	WR	Southern California
5	131	John Henry Mills	TE	Wake Forest
6	158	Chuck Bradley	Т	Kentucky
7	187	Patrick Robinson	WR	Tennessee State
8	214	Blaine Bishop	DB	Ball State

Draft Notes

- 1a Pick acquired from Philadelphia for Oilers 1993 first round pick (19 overall) and third round pick (75 overall)
- 1b Pick traded to Philadelphia (see 1a)
- 3 Pick traded to Philadelphia (see 1a)

1992

Rd.	Pick	Player	Pos.	College
1	23	(Traded to San Diego)		
2	50	Eddie Robinson	LB	Alabama State
3	77	Corey Harris	WR	Vanderbilt
4	108	Mike Mooney	Т	Georgia Tech
5a	133	Joe Bowden	LB	Oklahoma
5b	135	Tony Brown	DB	Fresno State
5c	136	Tim Roberts	DT	Southern Mississippi
6	162	Mario Bailey	WR	Washington
7	189	Elbert Turner	WR	Illinois
8	220	Bucky Richardson	QB	Texas A&M
9	247	Bernard Dafney	Т	Tennessee
10	274	Dion Johnson	WR	East Carolina
11	301	Anthony Davis	LB	Utah
12	332	Joe Wood	K	Air Force

Draft Notes

- 1 Pick traded to San Diego along with WR Shawn Jefferson for Chargers DE Lee Williams in August of 1991
- 5a Pick acquired from New Orleans for Oilers RB Allen Pinkett
- 5c Pick acquired from Dallas along with 1991 second round pick (Minnesota's pick, 38 overall) for RB Alonzo Highsmith

1991

Rd.	Pick	Player	Pos.	College
1	17	(Traded to New England)		<u>-</u>
2a	28	Mike Dumas	DB	Indiana
2b	38	Darryll Lewis	DB	Arizona
2c	44	John Flannery	С	Syracuse
3a	71	Steve Jackson	DB	Purdue
3b	79	Kevin Donnalley	Т	North Carolina
4a	101	David Rocker	DT	Auburn
4b	102	Marcus Robertson	DB	Iowa State
5	129	Gary Wellman	WR	Southern California
6	157	(Pick traded to Philadelphi	ia)	
7	183	Kyle Freeman	LB	Angelo State

8	214	Gary Brown	RB	Penn State
9	240	Shawn Jefferson	WR	Central Florida
10	267	Curtis Moore	LB	Kansas
11	294	James Smith	DB	Richmond
12	325	Alex Johnson	WR	Miami (Fla.)

Draft Notes

- 1 Pick traded to New England for 1991 second round pick (28 overall) and fourth round pick (101 overall)
- 2a Pick acquired in New England trade (see 1)
- 2b Pick acquired from Dallas (originally Minnesota's selection) along with 1992 fourth round pick (136 overall) for RB Alonzo Highsmith
- 3b Pick acquired from Miami for LB John Grimsley
- 4a Pick acquired in New England trade (see 1)
- 6 Pick traded to Philadelphia for QB Don McPherson in 1990

1990

Rd.	Pick	Player	Pos.	College
1	15	Lamar Lathon	LB	Houston
2	41	Jeff Alm	DT	Notre Dame
3	72	Willis Peguese	DE	Miami (Fla.)
4	99	Eric Still	G	Tennessee
5	126	Richard Newbill	LB	Miami (Fla.)
6	153	Tony Jones	WR	Texas
7	184	Andy Murray	RB	Kentucky
8	211	Brett Tucker	DB	Northern Illinois
9	237	Pat Coleman	WR	Mississippi
10	264	Dee Thomas	DB	Nicholls State
11	295	Joey Banes	Т	Houston
12	321	Reggie Slack	QB	Auburn

Draft Notes

none

1989

Rd.	Pick	Player	Pos.	College
1	23	David Williams	Т	Florida
2	50	Scott Kozak	LB	Oregon
3	77	Bubba McDowell	S	Miami (Fla.)
4	104	Rod Harris	WR	Texas A&M
5	131	Glenn Montgomery	DT	Houston
6	157	Bo Orlando	S	West Virginia
7	190	Tracy Rogers	LB	Fresno State
8	217	Alvoid Mays	CB	West Virginia
9	244	Bob Mrosko	TE	Penn State
10	271	Tracy Johnson	RB	Clemson
11	298	Brian Smider	Т	West Virginia
12	325	Chuck Hartlieb	QB	lowa

Draft Notes

none

1988

Rd.	Pick	Player	Pos.	College
1a	9	(Traded to Raiders)		-
1b	22	Lorenzo White	RB	Michigan State
2	48	Quintin Jones	DB	Pittsburgh
3a	72	Greg Montgomery	Р	Michigan State
3b	74	(Traded to Raiders)		
4	102	(Traded to Raiders)		
5a	125	Cris Dishman	DB	Purdue
5b	130	Chris Verhulst	TE	Cal State-Chico
6	157	Kurt Crain	LB	Auburn
7	187	Tracey Eaton	DB	Portland State
8	214	David Viaene	С	Minnesota-Duluth
9	241	David Spradlin	LB	Texas Christian
10	271	Marco Johnson	WR	Hawaii
11	298	Jethro Franklin	DE	Fresno State
12	325	John Brantley	LB	Georgia

Draft Notes

• 1a - Pick traded (originally L.A. Rams pick from 1987 trade) to L.A. Raid-

ALL-TIME DRAFT SELECTIONS

ers along with 1988 third round pick (74 overall) and fourth round pick (102 Overall) for DE Sean Jones, 1988 second round pick (48 overall, Oilers original pick) and third round pick (60 overall)

- 2 Pick reacquired from L.A. Raiders in trade (see 1a)
- 3a Pick acquired from S.D. along with fifth round pick (125 overall) for the Oilers third round pick (60 overall)
- 3b Pick traded to L.A. Raiders (see 1a)
- 4 Pick traded to Raiders (see 1a)
- 5a Pick acquired in San Diego trade (see 3a)

1987

Rd.	Pick	Player	Pos.	College
1a	3	Alonzo Highsmith	RB	Miami (Fla.)
1b	8	(Traded to Buffalo)		
1c	20	Haywood Jeffires	WR	N.C. State
2a	36	(Traded to Buffalo)		
2b	46	Walter Johnson	LB	Louisiana Tech
3	64	Cody Carlson	QB	Baylor
4a	91	(Traded to L.A. Rams)		
4b	105	Mark Dusbabek	LB	Minnesota
5a	120	(Traded to Washington)		
5b	133	Spencer Tillman	RB	Oklahoma
6a	147	Al Smith	LB	Utah State
6b	159	Toby Caston	LB	Louisiana State
7	176	Robert Banks	DT	Notre Dame
8	202	Michel James	WR	Washington State
9	231	Wes Neighbors	С	Alabama
10	258	Curtis Duncan	WR	Northwestern
11	287	John Davis	G	Georgia Tech
12	314	Ira Valentine	RB	Texas A&M

Draft Notes

- 1a Pick acquired from Buffalo for Oilers 1987 first round pick (8 overall) and second round pick (36 overall)
- 1b Pick traded to Buffalo (see 1a)
- 1c Pick acquired from L.A. Rams along with G Kent Hill, DE William Fuller, 1987 fifth round pick (133 overall) and 1988 first round pick (9 overall) for QB Jim Everett
- 2a Pick acquired from Detroit for T Harvey Salem and traded to Buffalo (see 1a)
- 2b Pick acquired from Kansas City along with 1987 fourth round pick (105 overall) for the Oilers second round pick (35 overall)
- 4a Pick traded to L.A. Rams along with 1986 seventh round pick (172 overall) for WR Drew Hill in 1986.
- 4b Pick acquired in Kansas City trade (see 2b)
- 5a Pick traded to Washington (eventually to Chicago) for PK Tony Zendejas
- 5b Pick acquired in L.A. Rams trade (see 1c)
- 6b Pick acquired from Kansas City for RB Larry Moriarity

1986

Rd.	Pick	Player	Pos.	College
1	3	Jim Everett	QB	Purdue
2	34	Ernest Givins	WR	Louisville
3	61	Allen Pinkett	RB	Notre Dame
4	87	(Traded to Kansas City)		
5	114	Jeff Parks	TE	Auburn
6	145	Ray Wallace	RB	Purdue
7	172	(Traded to L.A. Rams)		
8	199	Larry Griffin	DB	North Carolina
9	225	Bob Sebring	LB	Illinois
10	256	Don Sommer	G	Texas El-Paso
11	283	Mark Cochran	Т	Baylor
12	310	Chuck Banks	RB	West Virginia Tech

Draft Notes

- 4 Pick traded to Kansas City (see 1985, 5b)
- \bullet 7 Pick traded to L.A. Rams along with 1987 fourth round pick (91 overall) for WR Drew Hill

1985

Rd.	Pick	Player	Pos.	College
1a	2	(Traded to Minnesota)		
1b	3	Ray Childress	DE	Texas A&M
1c	11	Richard Johnson	DB	Wisconsin
2a	31	(Traded to Denver)		
2b	36	Richard Byrd	DE	Southern Mississippi
3a	58	(Traded to N.Y. Giants)		
3b	80	(Traded to L.A. Raiders)		
3c	82	Mike Kelley	С	Notre Dame
4	87	Tom Briehl	LB	Stanford
5a	114	(Traded to Dallas)		
5b	133	Frank Bush	LB	N.C. State
5c	138	Lee Johnson	K	Brigham Young
6a	143	(Traded to L.A. Raiders)		
6b	153	Joe Krakoski	LB	Washington
7	170	Mike Akiu	WR	Hawaii
8	199	Chuck Thomas	С	Oklahoma
9	226	Steve Tasker	KR	Northwestern
10	255	Mike Golic	DL	Notre Dame
11	281	Willie Drewrey	WR	West Virginia
12	311	Mark Vonderhaar	DT	Minnesota

Draft Notes

- 1a Pick traded to Minnesota
- 1b Pick acquired from Minnesota
- 1c Pick acquired from New Orleans for RB Earl Campbell
- 2a Pick traded to Denver for second round pick (from Tampa Bay, 36 overall) and fifth round pick (138 overall)
- 2b Pick acquired from Denver (see 2a)
- 3a Pick traded to New York Giants for RB Butch Woolfolk
- 3b Pick traded to L.A. Raiders along with sixth round pick (143 overall) for C Jim Romano
- 3c Pick acquired from Denver for WR Butch Johnson
- 5a Pick traded to Dallas (see 1984, 2b)
- 5b Pick acquired from Kansas City along with sixth round pick (153 overall) for DE Bob Hamm and 1986 fourth round pick (87 overall)
- 5c Pick acquired from Denver (see 2a)
- 6a Pick traded to L.A. Raiders (see 3b)
- 6b Pick acquired from Kansas City (see 5b)

1984

Rd.	Pick	Player	Pos.	College
1	2	Dean Steinkuhler	Т	Nebraska
2a	29	Doug Smith	DE	Auburn
2b	40	(Traded to Dallas)		
2c	54	Bo Eason	DB	California-Davis
3	58	Johnny Meads	LB	Nicholls State
4a	85	Mark Studaway	DE	Tennessee
4b	100	Patrick Allen	DB	Utah State
4c	102	(Traded to Washington)		
5	114	Robert Lyles	LB	Texas Christian
6a	141	John Grimsley	LB	Kentucky
6b	161	Eric Mullins	WR	Stanford
7	170	Willie Joyner	RB	Maryland
8	197	Kevin Baugh	WR	Penn State
9a	226	Jeff Donaldson	DB	Colorado
9b	227	Mike Johnson	DE	Illinois
9c	252	Mike Russell	LB	Toledo
10	253	(Traded to L.A. Rams)		
11	282	(Traded to L.A. Raiders)		
12	309	(Traded to L.A. Rams)		

Draft Notes

- 2b Pick acquired from Minnesota (see 4b) and traded to Dallas along with 1985 fifth round pick (114 overall) and WR Mike Renfro for second round pick (54 overall) and WR Butch Johnson
- 2c Pick acquired from Dallas (see 2b)
- 4b Pick acquired from Minnesota along with second round pick (40 overall) for QB Archie Manning and TE Dave Casper
- 4c Pick acquired from L.A. Rams and traded to Washington for 1985 third round pick (80 overall)

ALL-TIME DRAFT SELECTIONS

- 6b Pick acquired from L.A. Rams (see 1983, 1a) and traded to Washington
- 9b Pick acquired from N.Y. Giants (see 1983, 11)
- 9c Pick acquired from L.A. Raiders for past considerations involving RB Tim Wilson for 11th round pick (282 overall)
- 10 Pick traded to L.A. Rams for T Doug France
- 11 Pick traded to L.A. Raiders (9c)
- 12 Pick traded to L.A. Rams for past considerations

1983

Rd.	Pick	Player	Pos.	College
1a	2	(Pick traded to L.A. Rams	s)	-
1b	9	Bruce Matthews	G	Southern California
2a	30	Harvey Salem	Т	California
2b	42	Keith Bostic	DB	Michigan
3a	58	Tim Joiner	LB	Louisiana State
3b	69	Chris Dressel	TE	Stanford
3c	76	(Traded to Miami)		
3d	83	Steve Brown	DB	Oregon
4a	86	Greg Hill	DB	Oklahoma State
4b	88	Mike McCloskey	TE	Penn State
5a	114	Larry Moriarty	RB	Notre Dame
5b	139	Jerome Foster	DT	Ohio State
6	142	Steve Haworth	DB	Oklahoma
7	170	Herkie Walls	WR	Texas
8	198	Robert Thompson	LB	Michigan
9	226	Kevin Potter	DB	Missouri
10	253	(Traded to Green Bay)		
11	281	(Traded to N.Y. Giants)		
12	309	(Traded to N.Y. Giants)		

Draft Notes

- 1a Pick traded to L.A. Rams for first round pick (3 overall), fourth round pick (88 overall) and 1984 fourth round pick (102 overall)
- 1b Pick acquired from Seattle along with second round pick (42 overall) and third round pick (69 overall) for Oilers first round pick (3 overall from L.A. Rams)
- 2b Pick acquired from Seattle (see 1b)
- 3b Pick acquired from Seattle (see 1b)
- 3c Pick acquired from Green Bay and traded to Miami (see 3d)
- 3d Pick acquired from Miami along with fifth round pick (139 overall) for third round pick (76 overall)
- 4b Pick acquired from L.A. Rams (see 1a)
- 5b Pick acquired from Miami (see 3d)
- 10 Pick traded to Green Bay for T Mark Koncar
- 11 Pick traded to N.Y. Giants along with 12th round pick (309 overall) for 1984 ninth round pick (228 overall)
- 12 Pick traded to N.Y. Giants (see 11)

1982

Rd.	Pick	Player	Pos.	College
1	8	Mike Munchak	G	Penn State
2a	35	(Pick traded to Oakland)		
2b	44	Oliver Luck	QB	West Virginia
3a	67	(Pick traded to L.A. Rams)	
3b	72	Stan Edwards	RB	Michigan
3c	77	Robert Abraham	LB	N.C. State
4	94	Steve Bryant	WR	Purdue
5	121	Malcolm Taylor	DE	Tennessee State
6	148	Gary Allen	RB	Hawaii
7	175	(Traded to Detroit)		
8	207	(Traded to L.A. Rams)		
9	234	Matt Bradley	DB	Penn State
10	261	Ron Reeves	QB	Texas Tech
11	287	Jim Campbell	TE	Kentucky
12	314	Donnie Craft	RB	Louisville

Draft Notes

- 2a Pick traded to Oakland (see 1981, 1)
- 2b Pick acquired from L.A. Rams along with 1982 third round pick (77 overall) for TE Mike Barber and 1982 third round pick (67 overall)
- 3a Pick traded to L.A. Rams (see 2b)

- 3b Pick acquired from N.Y. Giants for RB Rob Carpenter
- 7 Pick traded to Detroit for CB Luther Bradley
- 8 Pick traded to L.A. Rams TE Lewis Gilbert

1981

1301				
Rd.	Pick	Player	Pos.	College
1	21	(Traded to Oakland)		
2	48	(Traded to Oakland)		
3	79	Mike Holston	WR	Morgan State
4	106	Nick Eyre	Т	Brigham Young
5	133	Delbert Fowler	LB	West Virginia
6	159	Bill Kay	DB	Purdue
7a	186	(Traded to Seattle)		
7b	193	Don Washington	DB	Texas A&M-Kingsville
8	217	Willie Tullis	WR	Troy State
9	243	Avon Riley	LB	UCLA
10	270	Larry Jones	RB	Colorado State
11	297	Claude Mathews	G	Auburn
12	324	Bill Capece	K	Florida State

Draft Notes

- 1 Pick traded to Oakland along with 1981 second round pick (48 overall) and 1982 second round pick (35 overall) for TE Dave Casper
- 2 Pick traded to Oakland (see 1)
- 7a Pick traded to Seattle along with 1980 10th round pick (274 overall) for LB Sammy Green
- 7b Pick acquired from Oakland (see 1980, 7a)

1980

Rd.	Pick	Player	Pos.	College
1	25	(Traded to New England)		_
2a	38	Angelo Fields	Т	Michigan State
2b	52	Daryle Skaugstad	DT	California
3	79	Tim Smith	WR	Nebraska
4	106	Chris Combs	TE	New Mexico
5	134	John Corker	LB	Oklahoma State
6	160	(Traded to New England)		
7a	182	Craig Bradshaw	QB	Utah State
7b	190	(Traded to N.Y. Jets)		
8	217	Harold Bailey	QB/TE	Oklahoma State
9	244	Ed Harris	RB	Bishop
10	274	(Traded to Seattle)		
11	301	Eddie Preston	WR	Western Kentucky
12	328	Wiley Pitts	WR	Temple

Draft Notes

- 1 Pick traded to New England along with sixth round pick (160 overall) for T Leon Gray
- 2a Pick acquired from Kansas City for QB Steve Fuller
- 6 Pick traded to New England (see 1)
- 7a Pick acquired from Oakland along with 1981 seventh round pick (193 overall) for DB Jack Tatum
- 7b Pick traded to N.Y. Jets for WR Rich Caster
- 10 Pick traded to Seattle along with 1981 seventh round pick (186 overall) for LB Sammy Green

Rd.	Pick	Player	Pos.	College
1	23	(Traded to Kansas City)		
2a	31	Mike Stensrud	DE	Iowa State
2b	50	Jesse Baker	DE	Jacksonville State
3a	69	(Traded to Baltimore)		
3b	72	Kenny King	RB	Oklahoma
3c	78	(Traded to Tampa Bay)		
4	104	(Traded to San Diego)		
5	133	(Traded to Tampa Bay)		
6a	143	Daryl Hunt	LB	Oklahoma
6b	159	Mike Murphy	LB	S.W. Missouri
7	171	Tim Ries	DB	S.W. Missouri
8	214	Carter Hartwig	DB	Southern California
9	243	Rich Ellender	WR	McNeese State
10	(Pick us	sed in 1978 supplemental d	raft)	

ALL-TIME DRAFT SELECTIONS

11	298	Mike Taylor	Т	Georgia Tech
12	324	Wayne Wilson	RB	Shepherd

Draft Notes

- 1 Pick traded to Kansas City for 1979 second round pick (31 overall) and 1980 second round pick (38 overall)
- 2a Pick acquired in Kansas City trade (see 1)
- 3a Pick traded to Baltimore for 1979 third round pick (72 overall) and seventh round pick (171 overall)
- 3b Pick acquired in Baltimore trade (see 3a)
- 3c Pick traded to Tampa Bay (see 1978, 1a)
- 4 Pick traded to San Diego for QB Neal Jeffrey
- 5 Pick traded to Tampa Bay (see 1978, 1a)
- 6a Pick acquired from Buffalo for T Elbert Drungo
- 7 Pick acquired in Baltimore trade (see 3a)
- 10 Pick used on WR Johnnie Dirden (Sam Houston State) in 1978 supplemental draft

1978

Rd.	Pick	Player	Pos.	College
1a	1	Earl Campbell	RB	Texas
1b	17	(Traded to Tampa Bay)		
2	44	(Traded to Tampa Bay)		
3	73	Gifford Nielsen	QB	Brigham Young
4	98	Mike Renfro	WR	Texas Christian
5	127	(Traded to Kansas City)		
6	154	Conrad Rucker	TE	Southern
7	183	(Traded to Buffalo)		
8	210	J.C. Wilson	DB	Pittsburgh
9	239	Jim Mol	DE	Morningside
10	266	Steve Young	TE	Wake Forest
11	295	Willie Thicklen	WR	Alabama State
12	322	John Schuhmacher	G	Southern California

Draft Notes

- 1a Pick acquired from Tampa Bay for 1978 first round pick (17 overall) and second round pick (44 overall), 1979 third round pick (78 overall) and fifth round pick (133 overall) and TE Jimmie Giles
- 1b Pick traded to Tampa Bay (see 1a)
- 5 Pick traded to Kansas City for WR Otis Taylor
- 7 Pick traded to Buffalo for DE Jimmy Dean

1977

Rd.	Pick	Player	Pos.	College
1	11	Morris Towns	Т	Missouri
2	38	George Reihner	G	Penn State
3a	65	(Traded to San Francisco)	
3b	66	Tim Wilson	RB	Maryland
3c	70	Jimmie Giles	TE	Alcorn State
3d	84	Rob Carpenter	RB	Miami (Ohio)
4a	95	(Traded to Kansas City)		
4b	98	Warren Anderson	WR	West Virginia State
5		(Choice forfeited)		
6a	148	Gary Woolford	DB	Florida State
6b	165	David Carter	С	Western Kentucky
7	178	(Traded to New York Giar	nts)	
8a	198	Steve Davis	WR	Georgia
8b	205	Eddie Foster	WR	Houston
9	232	Bill Currier	DB	South Carolina
10	262	Harvey Hull	LB	Mississippi State
11	289	Al Romano	LB	Pittsburgh
12	316	Ove Johansson	K	Abilene Christian

Draft Notes

- 3a Pick traded to San Francisco along with 1976 first round pick (21 overall) for RB Vic Washington
- 3b Pick acquired from Green Bay along QB John Hadl and DB Ken Ellis for QB Lynn Dickey
- 3c Pick acquired from Miami along with fourth round pick (98 overall) for CB Ken Ellis
- 3d Pick acquired from Oakland for WR Emmett Edwards
- 4a Pick traded to Kansas City along with 1976 fifth round pick (144

overall) for WR Elmo Wright

- 4b Pick acquired in Miami trade (see 3c)
- 6b Pick acquired from New England
- 7 Pick traded to N.Y. Giants for RB Joe Dawkins
- 8a Pick acquired from Seattle for WR Steve Largent

1976

1010				
Rd.	Pick	Player	Pos.	College
1	21	(Traded to San Francisco)	
2	48	Mike Barber	TE	Louisiana Tech
3	79	(Traded to Kansas City)		
4a	113	(Traded to Oakland)		
4b	117	Steve Largent	WR	Tulsa
5	144	(Traded to Kansas City)		
6	173	Todd Simonsen	Т	South Dakota State
7a	197	Larry Harris	DT	Oklahoma State
7b	202	(Traded to New England)		
8	229	Bobby Simon	Т	Grambling State
9	256	Art Stringer	LB	Ball State
10	284	Steve Kincannon	QB	Humboldt State
11	311	Skip Walker	RB	Texas A&M
12a	324	Larry Bell	Т	East Texas State
12b	337	(Traded to San Diego)		
13	368	Dan O'Rourke	WR	Colorado State
14	395	John Reimer	Т	Wisconsin
15	422	Bobby Byars	DT	Cheyney
16	452	Claude Johnson	LB	Florida A&M
17	479	Allen Misher	WR	LSU

Draft Notes

- 1 Pick traded to San Francisco along with 1977 third round pick (65 overall) for RB Vic Washington
- 3 Pick traded to Kansas City
- 4a Pick traded to Oakland along with 1975 fifth round pick (115 overall) for S Tommy Maxwell
- 4b Pick acquired from L.A. Rams
- 5 Pick traded to Kansas City along with 1977 fourth round pick (95 overall) for WR Elmo Wright
- 7a Pick acquired from Denver for DB Jeff Severson
- 7b Pick traded to New England for TE Bob Adams
- 12a Pick acquired from Cleveland for WR Willie Miller
- 12b Pick traded to San Diego for WR Jerry LeVias

1975

Rd.	Pick	Player	Pos.	College
1a	6	Robert Brazile	LB	Jackson State
1b	15	Don Hardeman	RB	Texas A&M-Kingsville
2	40	Emmett Edwards	WR	Kansas
3	65	(Traded to Atlanta)		
4	90	(Traded to Dallas)		
5	115	(Traded to Oakland)		
6	146	Jesse O'Neal	DE	Grambling State
7a	162	Mike Biehle	Т	Miami (Ohio)
7b	171	Mark Cotney	DB	Cameron
8	196	Jerry Lawrence	DT	South Dakota State
9	221	Bob Bruer	TE	Minn StMankato
10	246	Alan Pringle	K	Rice
11	271	John Sawyer	TE	Southern Mississippi
12	302	Willie Miller	WR	Colorado State
13	327	Ricky Scales	WR	Virginia Tech
14	352	Jody Medford	G	Rice
15	377	Jack Holmes	RB	Texas Southern
16	402	Ken Lambert	DB	Virginia Tech
17	427	Ricky Seeker	С	Texas A&M

Draft Notes

- 1a Pick acquired from Kansas City along with DT Curley Culp for DE John Matuszak
- 3 Pick traded to Atlanta for LB Buane Benson
- 4 Pick traded to Dallas for WR Mike Montgomery
- 5 Pick traded to Oakland along with 1976 fourth round pick (113 overall) for S Tommy Maxwell

ALL-TIME DRAFT SELECTIONS

• 7a - Pick acquired from Kansas City for RB Bill Thomas

1974

Rd.	Pick	Player	Pos.	College
1	1	(Traded to Dallas)		_
2	27	(Traded to Buffalo)		
3	53	(Traded to Dallas)		
4	79	Steve Manstedt	LB	Nebraska
5	105	(Traded to Washington)		
6a	131	(Traded to New Orleans)		
6b	154	Booker Brown	G	Southern California
7	157	Leonard Fairley	DB	Alcorn State
8	183	Mike McCoy	DB	Western Kentucky
9	209	(Traded to New England)		
10	235	(Traded to New Orleans)		
11	261	Steve Taylor	С	Auburn
12	287	Ricky Browne	LB	Florida
13	313	Dan Dixon	G	Boise State
14	339	(Traded to Buffalo)		
15	365	Billy Johnson	WR	Widener
16	391	Matthew Williams	RB	N.E. Louisiana
17	417	Bill Hedge	Т	N.W. Missouri State

Draft Notes

- 1 Pick traded to Dallas along with 1974 third round pick (53 overall) for DE Tody Smith and WR Billy Parks
- 2 Pick traded to Buffalo for LB Al Cowlings
- 3 Pick traded to Dallas (see 1)
- 5 Pick traded to Washington for S Alvin Haymond
- 6a Pick traded to New Orleans along with 10th round pick (235 overall) for RB James Ford
- 6b Pick acquired from L.A. Rams for DE Bob Crum
- 9 Pick traded to New England for LB Steve Kiner
- 10 Pick traded to New Orleans (see 6a)
- 14 Pick traded to Buffalo for T Levert Carr

1973

Rd.	Pick	Player	Pos.	College
1a	1	John Matuszak	DE	Tampa
1b	14	George Amundson	RB	Iowa State
2	27	(Traded to Kansas City)		
3a	53	(Traded to New Orleans)		
3b	61	(Traded to Baltimore)		
4	79	Gregg Bingham	LB	Purdue
5	105	Edesel Garrison	WR	Southern California
6	131	Ron Mayo	TE	Morgan State
7	157	Shelby Jordan	Т	Washington (Mo.)
8	183	Joe Blahak	DB	Nebraska
9	209	Mark Williams	K	Rice
10	235	Darrell Vaughn	DT	Northern Colorado
11	261	Larry Eaglin	DB	Stephen F. Austin
12	287	Brad Lyman	WR	UCLA
13	313	Willie Martin	G	N.E. Oklahoma
14	339	Ron Lou	С	Arizona State
15	365	Roger Goree	LB	Baylor
16	391	Tim Dameron	WR	East Carolina
17	417	Randy Braband	LB	Texas

Draft Notes

- 1b Pick acquired from Atlanta for DT Mike Tilleman
- 2 Pick traded to Kansas City
- \bullet 3a Pick traded along with 1972 second round pick (31 overall) for DT Mike Tilleman
- 3b Pick acquired from Denver for QB Charley Johnson; Pick traded to Baltimore for C Bill Curry

1972

Rd.	Pick	Player	Pos.	College
1	6	Greg Sampson	DE	Stanford
2	31	(Traded to New Orleans)		
3a	56	Lewis Jolley	RB	North Carolina
3b	75	Solomon Freelon	G	Grambling State

4	84	(Traded to St. Louis)		
5	109	(Traded to Denver)		
6a	134	Joe Bullard	DB	Tulane
6b	136	Elmer Allen	LB	Mississippi
7	162	Eric Hutchinson	DB	Northwestern
8	187	Guy Roberts	LB	Maryland
9	212	Willie Postler	Т	Montana
10a	240	Rhett Dawson	WR	Florida State
10b	259	Jimmy Butler	TE	Tulsa
11	264	Ron Evans	Т	Baylor
12	290	Willie Rodgers	RB	Jackson State
13	318	Willie Roberts	DB	Houston
14	343	Gary Crockett	С	Lamar
15	368	(Traded to Pittsburgh)		
16	396	Guy Murdock	С	Michigan
17	421	Kelly Cochrane	QB	Miami (Fla.)

Draft Notes

- 2 Pick traded along with 1973 third round pick (53 overall) for DT Mike
- 3b Pick acquired from Kansas City
- 4 Pick traded to St. Louis for LB Dave Olerich
- 5 Pick traded to Denver for Cleo Johnson
- 6b Pick acquired from Denver
- 15 Pick traded to Pittsburgh for Worthy McClure

1971

F	Rd.	Pick	Player	Pos.	College
,	1	3	Dan Pastorini	QB	Santa Clara
2	2	31	(Traded to New Orleans)		
3	3	56	Lynn Dickey	QB	Kansas State
4	4	81	Larron Jackson	Т	Missouri
Ę	5	109	Willie Armstrong	RB	Grambling State
6	6	134	Willie Alexander	DB	Alcorn State
7	7a	159	Phil Croyle	LB	California
7	7b	174	Larry Watson	Т	Morgan State
8	3	187	(Traded to Denver)		
(9	212	Floyd Rice	TE	Alcorn State
-	10	237	Russ Price	DE	North Carolina Central
•	11	265	Macon Hughes	WR	Rice
-	12	290	John Thompson	G	Minnesota
-	13	315	Joe Hoing	G	Arkansas Tech
•	14	343	Dick Adams	DB	Miami (Ohio)
•	15	368	Andy Hopkins	RB	Stephen F. Austin
-	16	393	Moses Denson	RB	Maryland-E. Shore
•	17	421	Calvin Fox	LB	Michigan State

Draft Notes

- 2 Pick traded to New Orleans
- 7b Pick acquired from New York Giants
- 8 Pick traded to Denver

Rd.	Pick	Player	Pos.	College
1	14	Doug Wilkerson	G	North Carolina Central
2a	31	Leo Brooks	DT	Texas
2b	40	Bill Dusenberry	RB	Johnson Smith
3	66	(Traded to Cleveland)		
4	92	Spike Jones	Р	Georgia
5a	110	Ron Saul	G	Michigan State
5b	118	Ed Duley	DT	Northern Arizona
6	144	Benny Johnson	DB	Johnson Smith
7	170	Charles Olson	DB	Concordia College
8	196	Mike McClish	Т	Wisconsin
9	222	Charles Blossom	DE	Texas Southern
10	248	Joe Dawkins	RB	Wisconsin
11	274	Robert Morris	С	Duke
12	300	Richard Dawkins	TE	Johnson Smith
13	326	Jess Lewis	LB	Oregon State
14	352	Claire Rasmussen	G	Wisconsin-Oshkosh
15	378	Dave Sharp	Т	Stanford
16		No choice		

ALL-TIME DRAFT SELECTIONS

17	430	Julian Fagan	Р	Mississippi

Draft Notes

- 2a Pick acquired from Boston
- 3 Pick traded to Cleveland
- 5a Pick acquired from Cincinnati
- 16 Pick used on underclassman (WR Chris Myers, Kenyon)

1969

Rd.	Pick	Player	Pos.	College
1	15	Ron Pritchard	LB	Arizona State
2	40	Jerry LeVias	WR	Southern Methodist
3a	65	Elbert Drungo	Т	Tennessee State
3b	78	Rich Johnson	RB	Illinois
4a	93	Charlie Joiner	WR	Grambling
4b	96	Roy Gerela	K	New Mexico State
5	118	Johnny Peacock	S	Houston
6	143	Willie Grate	WR	South Carolina State
7	171	Mike Richardson	RB	Southern Methodist
8	196	Glenn Woods	DT	Prairie View
9	221	Ed Watson	LB	Grambling
10a	249	Joe Pryor	TE	Boston College
10b	256	Bob Naponic	QB	Illinois
11	274	Terry May	DE	Southern Methodist
12	299	George Resley	DT	Texas A&M
13	327	Richard Pickens	RB	Tennessee
14	352	Roy Don Reeves	DB	South Carolina
15	377	John Tyszkiewicz	G	Chattanooga
16	405	Lloyd Wainscott	LB	Texas
17	430	Hank Autry	С	Southern Mississippi

Draft Notes

- 3b Pick acquired from New York Jets
- 4b Pick acquired from San Diego
- 10b Pick acquired from Oakland

1968

Rd.	Pick	Player	Pos.	College
1	22	(Traded to Kansas City)		-
2	49	Mac Haik	WR	Mississippi
3	77	Elvin Bethea	DE	North Carolina A&T
4	105	Jim Beirne	WR	Purdue
5	133	Bob Longo	TE	Pittsburgh
6	160	(Traded to Cincinnati)		
7	187	Paul Toscano	DB	Wyoming
8	214	(Traded to New York)		
9a	224	Bob Robertson	Т	Illinois
9b	240	(Traded to Miami)		
10a	263	Joe Peace	LB	Louisiana Tech
10b	268	Tom Domres	DT	Wisconsin
11	295	Bill Halley	TE	La Verne
12	322	Barry Lischner	RB	Missouri
13	349	Jim Dousay	RB	Louisiana State
14	376	Rich Stotter	LB	Houston
15	403	(Traded to San Diego)		
16	430	Bob Smith	S	Miami (Ohio)
17	457	Billy Alsbrooks	DB	North Carolina Central

Draft Notes

- \bullet 1 Pick traded to Kansas City along with QB Jacky Lee and DT Ernie Ladd for QB Pete Beathard
- 6 Pick traded to Cincinnati
- 8 Pick traded to New York Jets
- 9a Pick acquired from Boston
- 9b Pick traded to Miami
- 10a Pick acquired from San Diego
- 15 Pick traded to San Diego

1967

Rd.	Pick	Player	Pos.	College
1a	5	George Webster	LB	Michigan State
1b	23	Tom Regner	G	Notre Dame

2a	30	Bob Davis	QB	Virginia
2b	49	Roy Hopkins	RB	Texas Southern
3	56	Larry Carwell	CB	Iowa State
4	86	Carel Stith	DT	Nebraska
5a	111	Pete Johns	S	Tulane
5b	118	Willie Parker	DT	Arkansas AM&N
5c	127	Zeke Moore	CB	Lincoln
6	136	Pete Barnes	LB	Southern
7	164	Ed Carrington	TE	Virginia
8a	189	Johnny Brunson	RB	Benedict
8b	201	Sharon Washington	WR	N.E. Missouri
9	214	Ken Houston	S	Prairie View
10a	242	Woody Campbell	RB	Northwestern
10b	261	Tim Sheehan	С	Stanford
11	267	Harold Decker	DE	Kalamazoo
12	292	(Traded to Buffalo)		
13	319	(Traded to Buffalo)		
14	345	Henry Hailstock	G	Lincoln
15	370	Marvin McQueen	LB	Mississippi
16	398	Rex Keeling	K	Samford
17	423	Larry Lee	WR	Texas A&M

Draft Notes

- 1b Pick acquired from Dallas along with second round pick (49 overall) and two fifth round picks (118 and 127 overall) for T Ralph Neely
- 2b Pick acquired from Dallas (see 1b)
- 5b Pick acquired from Dallas (see 1b)
- 5c Pick acquired from Dallas (see 1b)
- 8b Pick acquired from Oakland
- 10b Pick acquired from Kansas City for C Wayne Frazier in 1966
- 12 Pick traded to Buffalo
- 13 Pick traded to Buffalo

1966 Redshirt Draft

Rd.	Pick	Player	Pos.	College
1		Tom Fisher	LB	Tennessee
2		Tim Van Galder	QB	Iowa State
3		Ralph Dunlop	Т	Baylor
4		Bill Davis	QB	Lamar Tech
5		Richard Gover	Т	Virginia State
6		John Gary	Т	Grambling
7		Clyde Pettaway	Т	North Carolina A&T
8		Roger Marshall	QB	Baylor
9		Lee Garner	LB	Mississippi
10		Dan Goich	Т	California
11		Charles Arkwright	Т	Georgia

1300				
Rd.	Pick	Player	Pos.	College
1	5	Tommy Nobis	LB	Texas
2	12	Stan Hindman	G	Mississippi
3	21	George Rice	DT	Louisiana State
4	28	George Allen	Т	West Texas State
5	37	Hoyle Granger	FB	Mississippi State
6	45	Dave Long	E	lowa
7	54	Hartwell Menefee	DB	New Mexico State
8	67	Dan Bland	DB	Mississippi State
9	77	Dick Suffell	DB	S.W. Texas State
10	86	Wilbur Aylor	G	S.W. Texas State
11	95	Monte Ledbetter	E	N.W. Louisiana
12	104	Harry Day	Е	Memphis State
13	113	Fred Zimmerman	LB	Toledo
14	122	Butch Lince	Т	North Dakota
15	131	Tommy Dillard	Т	Austin Peay
16	140	Steve Smith	E	Michigan
17	149	Lyle Loebach	Т	Simpson
18	158	Ed Buzzell	QB	Ottawa
19	167	Frank Fuller	Т	Drake
20	176	Dave Odegaard	Т	Bemidji State

ALL-TIME DRAFT SELECTIONS

1965 Redshirt Draft

Rd.	Pick	Player	Pos.	College
1		Donny Anderson	HB	Texas Tech
2		Glen Ray Hines	Т	Arkansas
3		Mike Shinn	E	Kansas
4		Ollie Cordill	QB	Memphis State
5		Jerry Crumpler	Т	Missouri
6		(Pick to Oakland)		
7		Leo Lowery	FB	Texas Tech
8		Len Sears	Т	South Carolina
9		Tom Bleick	HB	Georgia Tech
10		George Hafner	QB	McNeese State
11		Bill Anderson	QB	Tulsa
12		Harlan Lane	E	Baylor

1965

1900				
Rd.	Pick	Player	Pos.	College
1	2	Lawrence Elkins	E	Baylor
2a	10	Malcolm Walker	С	Rice
2b	15	Ralph Neely	Τ	Oklahoma
3	18	Ernie Koy	HB	Texas
4	26	Bobby Maples	LB	Baylor
5	34	Frank Molden	Τ	Jackson State
6	42	Dennis Murphy	Т	Florida State
7		(Pick to Kansas City)		
8a	58	Ray Ogden	HB	Alabama
8b	59	Roy Hilton	LB	Jackson State
9	66	George Kinney	DT	Wiley
10	74	Maxie Williams	G	S.E. Louisiana
11		(Pick to Oakland)		
12	90	Bob Reed	G	Tennessee State
13	98	Bob Felts	HB	Florida A&M
14	106	Norman Evans	Т	Texas Christian
15	114	Tony Guillory	LB	Lamar Tech
16	122	Junior Coffey	RB	Washington
17	130	Jim Grisham	FB	Oklahoma
18a	138	Russ Mundy	FB	West Texas State
18b	143	Russell Wayt	LB	Rice
19	146	Frank Fox	Т	Sam Houston State
20	154	Gus Brezina	G	Houston

Draft Notes

- 2b Pick acquired from Boston
- 7 Pick traded to Kansas City
- 8b Pick acquired from Oakland
- 11 Pick traded to Oakland

1964

Rd.	Pick	Player	Pos.	College
1	6	Scott Appleton	DT	Texas
2a	9	Charley Taylor	HB	Arizona State
2b	14	Billy Truax	E	Louisiana State
3	22	Bobby Crenshaw	G	Baylor
4	30	Ode Burrell	HB	Mississippi State
5a	33	John Varnell	DT	West Texas State
5b	38	Sid Blanks	HB	Texas A&I
6	46	Dave Wilcox	DE	Oregon
7	54	(Traded to Denver)		_
8	62	Ezell Seals	HB	Prairie View
9	70	Jerry Burton	HB	N.W. Louisiana
10	78	Sammy Odeom	LB	N.W. Louisiana
11	86	Owen Dejanovich	G	Arizona State
12	94	Benny Nelson	DB	Alabama
13	102	(Traded to Kansas City)		
14	110	Ken Henson	С	Texas Christian
15	118	Pat Crain	FB	Clemson
16	126	Bill Munson	QB	Utah State
17	134	Dick Leeuwenburg	Τ	Stanford
18	142	Bob Nichols	Т	Stanford
19	150	Carl Robinson	Т	Prairie View
20	158	Pete Jaguess	DB	Eastern New Mexico

21	166	Jerry Cole	E	S.W. Texas State
22	174	Ed Kessler	FB	North Carolina
23	182	Jim Whitehead	Т	Georgia
24	190	John Garrett	LB	Oklahoma
25	198	Dick Bowe	Т	Rice
26	206	Alex Zenko	Т	Kent State

Draft Notes

- 2a Pick acquired from Denver
- 5a Pick acquired from Denver
- 7 Pick traded to Denver
- 13 Pick traded to Kansas City

1963

-18	163				
Ro	d.	Pick	Player	Pos.	College
1		6	Danny Brabham	LB	Arkansas
2		15	Don Estes	Т	Louisiana State
3		22	Jerry Cook	HB	Texas
4a	l	25	Lee Roy Caffey	LB	Texas A&M
4b)	31	Jerry Hopkins	С	Texas A&M
5a	l	33	Homer Jones	RB	Texas Southern
5b)	38	Don Chuy	Т	Clemson
6		47	Lionel Aldridge	DE	Utah State
7		54	Johnny Baker	LB	Mississippi State
8		63	Jim Burson	HB	Auburn
9		70	Ed Burke	Т	Notre Dame
10)	78	(Traded to Denver)		
11	а	84	Tom Brown	G	Pittsburgh
11		86	(Traded to Boston)		
12	-	95	(Traded to Oakland)		
13	3	102	(Traded to Oakland)		
14		111	Don Trull	QB	Baylor
15	,	118	No choice		
16		127	Rex Benson	Т	Miami
17		134	Jerry Griffin	E	Louisiana Tech
18	3	143	Paul Lea	HB	Oklahoma
19)	150	Bob Hoover	HB	Florida
20)	159	Wayne Lee	С	Oklahoma
21		166	Staley Faulkner	Т	Texas
22		175	Sam Byer	LB	Texas A&M
23		182	Gene Raesz	Е	Rice
24		191	Bob Burton	Т	Grambling
25		198	Gary Kaltenbach	Т	Pittsburgh
26		207	Dave Thiesen	HB	Nebraska
27		214	Al Hildebrand	Т	Stanford
28		223	Tim Stein	С	Miami (Ohio)
29)	230	Oliver Ross	Т	West Texas State

Draft Notes

- 4a Pick acquired from Oakland
- 5a Pick acquired from Oakland
- 10 Pick traded to Denver
- 11a Pick acquired from Buffalo
- 11b Pick traded to Boston
- 12 Pick traded to Oakland
- 13 Pick traded to Oakland
- 15 Pick used on underclassman (HB Joe Don Looney, Oklahoma)

Rd.	Pick	Player	Pos.	College
1	7	Ray Jacobs	DT	Howard Payne
2	15	Earl Gros	FB	Louisiana State
3	23	Pete Case	Т	Georgia
4a	30	Gary Cutsinger	DE	Oklahoma State
4b	31	(Traded to San Diego)		
5	39	Bill Rice	E	Alabama
6	47	Ray Pinion	G	Texas Christian
7	55	Gus Gonzales	G	Tulane
8	63	Clyde Brock	DT	Utah State
9	71	Larry Onesti	LB	Northwestern
10	79	Bob Moses	Е	Texas

ALL-TIME DRAFT SELECTIONS

11 12	87 95	John Thomas Jack Collins	G HB	McMurry Texas
13	103	Royce Cassell	E	New Mexico State
14	111	Glynn Griffing	QB	Mississippi
15	119	Ken Shaffer	Т	Marquette
16	127	Bill Ray Adams	FB	Mississippi
17	135	Bill Miller	DT	N.M. Highlands
18	143	Art Perkins	HB	North Texas State
19	151	Bobby Jancik	DB	Lamar Tech
20	159	Joe Bob Isbell	G	Houston
21	167	Roland Jackson	FB	Rice
22	175	Ken Bolin	HB	Houston
23	183	Bill Van Buren	С	lowa
24	191	Boyd Melvin	Т	Northwestern
25	199	Bob Johnson	Т	Rice
26	207	Harold Hays	G	Mississippi Southern
27	215	Roger McFarland	HB	Kansas
28	223	Gary Henson	E	Colorado
29	231	Ron Osborne	Т	Clemson
30	239	Bob Clemens	HB	Pittsburgh
31	247	Al Kimbrough	HB	Northwestern
32	255	Bernard Wyatt	HB	lowa
33	263	Al Lerderle	Е	Georgia Tech
34	271	Don Talbert	Т	Texas

Draft Notes

- 4a Pick acquired from Boston
- 4b Pick traded to San Diego

1961

130	•			
Rd.	Pick	Player	Pos.	College
1	8	Mike Ditka	Е	Pittsburgh
2	16	Tom Goode	С	Mississippi State
3	24	Walter Suggs	Т	Mississippi State
4	32	Bobby Walden	HB	Georgia
5	40	Monte Lee	LB	Texas
6	48	Jake Gibbs	QB	Mississippi
7	56	Dick Reynolds	Т	N.C. State
8	64	Houston Antwine	G	Southern Illinois
9	72	Ralph White	Т	Bowling Green
10	80	Charles Lee	С	Iowa
11	88	Robert Bird	G	Bowling Green
12	96	Bob McLeod	Е	Abilene Christian
13	104	Gerald Hinton	G	Louisiana Tech
14	112	Jimmy King	Т	Clemson
15	120	Dennis Ferriter	С	Marquette
16	128	Larry Wood	HB	Northwestern
17	136	Sam Fewell	Т	South Carolina
18	144	Ike Grimsley	HB	Michigan State
19	152	Myron Pearson	HB	Colorado
20	160	Lewis Johnson	HB	Florida A&M
21	168	Ron Miller	QB	Wisconsin
22	176	Bob Kelly	Е	New Mexico State
23	184	James Anderson	FB	Mississippi
24	192	Ken Gregory	E	Whittier
25	200	Jack Kreider	HB	Tulsa
26	208	Don Fuell	QB	Mississippi Southern
27	216	Boyd King	С	Rice
28	224	John Frongillo	С	Baylor
29a	229	Tom Lewis	E	Lake Forest
29b	232	Errol Linden	DE	Houston
30	240	Jim Stroud	Т	Rice

Draft Notes

• 29a - Pick acquired from N.Y. Titans

1960

First Selections

Player	Pos.	College
Peter Arena	G	Northwestern
Dick Bass	HB	Pacific West
William Bohler	Τ	St. Ambrose
Larry Cadwell	Τ	Louisville
Billy Cannon	HB	Louisiana State
Doug Cline	LB	Clemson
DeJustice Coleman	HB	Illinois
Bob Crandall	HB	New Mexico
Cleatus Drinnon	С	Hardin-Simmons
John Gremer	G	Illinois
George Herring	Т	North Texas State
Don Hitt	С	Oklahoma State
Steve Johnson	QB	Pepperdine
John Lands	E	Montana
Jacky Lee	QB	Cincinnati
Bruce Maher	HB	Detroit
Don Mattson	Т	Southern California
Mike McGee	G	Duke
Hugh McInnis	E	Mississippi State
Max Messner	Т	Cincinnati
George Mulholland	E	New Mexico State
Gary O'Steen	HB	Alabama
Gene Prebola	E	Boston University
Palmer Pyle	Т	Michigan State
William Roach	Т	Texas Christian
Christian Simms	E	Rutgers
Phillip Snowden	QB	Missouri
Don Underwood	Т	McNeese State
Duane Whetstone	FB	George Washington
Bob White	FB	Ohio State
Maury Youmans	T	Syracuse

Second Selections

110		
Player	Pos.	College
Clair Branch	RB	Texas
Dave Chamberlain	HB	Miami (Ohio)
Stan Fanning	DE	Idaho
Don Cochran	Т	Alabama
Jim Glasgow	Т	Jackson State
Dave Graham	E	Virginia
Bob Haas	HB	Missouri
Lowell Hughes	QB	Kent State
Dale Johannson	Т	Augustana
Jim Marshall	DT	Ohio State
Ron Morrison	Τ	New Mexico
Jerry Muennink	С	Texas
Paul Oglesby	Т	UCLA
John Peppercorn	E	Kansas
Bob Peterson	С	Oregon
Bob Talamini	G	Kentucky
Bob Towns	E	Georgia
Bob Wasden	E	Auburn
Jim Welch	HB	Southern Methodist
Jim Wolff	HB	Panhandle A&M

ALL-TIME TITANS/OILERS PICKS BY UNIVERSITY (1960-PRESENT)

School	Picks	School	Picks	School	Picks	School	Picks
Texas	20	Fresno State	5	Memphis State	2	La Verne	1
Oklahoma	15	Hawaii	5	Middle Tennessee State	2	Lake Forest	1
Alabama	14	Iowa State	5	Mississippi Southern	2	Maryland-Eastern Shore	1
Auburn	14	Jackson State	5	Nicholls State	2	Massachusetts	1
Baylor	14	Louisiana Tech	5	North Carolina A&T	2	McMurry	1
Penn State	14	Louisville	5	North Texas State	2	Minnesota State-Mankato	1
Michigan State	13	Minnesota	5	Northern Arizona	2	Minnesota-Duluth	1
Rice	13	New Mexico State	5	Southwest Missouri	2	Morningside	1
Houston	12	Texas Tech	5	Samford	2	North Dakota	1
Louisiana State	12	Tulane	5	South Carolina State	2	North Dakota State	1
Southern California	12	Washington State	5	South Dakota State	2	Northeast Louisiana	1
Texas A&M	12	Arizona State	4	Southern	2	Northeast Missouri	1
Miami (Fla.)	11	Boston College	4	Texas A&M-Kingsville	2	Northeast Oklahoma	1
Mississippi	11	Brigham Young	4	Toledo	2	Northern Colorado	1
Mississippi State	11	Colorado	4	Troy State	2	Northern Iowa	1
Tennessee	11	Colorado State	4	Texas-El Paso	2	Northwest Missouri State	1
Clemson	10	Lamar	4	Wake Forest	2	New Mexico Highlands	1
Florida State	10	Maryland	4	Wyoming	2	Nevada	1
Illinois	10	Prairie View	4	Air Force	1	Oregon State	1
Northwestern	10	Syracuse	4	Akron	1	Ottawa	1
Purdue	10	Tennessee State	4	Alabama-Birmingham	1	Pacific West	1
Stanford	10	Texas Southern	4	Angelo State	1	Panhandle A&M	1
Wisconsin	10	Tulsa	4	Arkansas AM&N	1	Pepperdine	1
Florida	9	Virginia	4	Arkansas Tech	1	Portland State	1
Georgia	9	Western Kentucky	4	Augustana	1	Richmond	1
Missouri	9	Cincinnati	3	Austin Peay	1	Sam Houston State	1
Notre Dame	9	East Carolina	3	Bemidji State	1	Santa Clara	1
Pittsburgh	9	Florida A&M	3	Benedict	1	Shepherd	1
Texas Christian	9	Johnson Smith	3	Bishop	1	Simpson	1
Arizona	8	McNeese State	3	Boise State	1	Southeast Louisiana	1
California	8	Montana	3	Boston University	1	Southeast Missouri State	1
Grambling State	8	Morgan State	3	Brown	1	Southern Illinois	1
Miami (Ohio)	8	New Mexico	3	Cal State-Chico	1	Southern Utah	1
Michigan	8	North Carolina Central	3	California, Pa.	1	St. Ambrose	1
Nebraska	8	Northern Illinois	3	Cameron	1	Tampa	1
Utah	8	Northwestern State (La.)	3	Central Arkansas	1	Temple	1
West Virginia	8	Rutgers	3	Central Florida	1	Texas A&I	1
lowa	7	Southwest Texas State	3	Cheyney	1	Vanderbilt	1
Ohio State	7	Stephen F. Austin	3	Concordia College (MN)	1	Villanova	1
Oklahoma State	7	Virginia Tech	3	Connecticut	1	Virginia State	1
UCLA	7	West Texas State	3	Detroit	1	Washburn	1
Alcorn State	6	Abilene Christian	2	Drake	1	Washington (Mo.)	1
Georgia Tech	6	Alabama State	2	East Texas State	1	West Texas State	1
Kansas	6	Ball State	2	Eastern Michigan	1	West Virginia State	1
Kentucky	6	Bowling Green	2	Eastern New Mexico	1	West Virginia Tech	1
North Carolina	6	California-Davis	2	Eastern Washington	1	Western Michigan	1
North Carolina State	6	Chattanooga	2	Florida Atlantic	1	Whittier	1
Oregon	6	Duke	2	Florida International	1	Widener	1
South Carolina	6	Humboldt State	2	George Washington	1	Wiley	1
Southern Methodist	6	Indiana	2	Hardin-Simmons	1	William & Mary	1
Southern Miss	6	Kansas State	2	Howard Payne	1	Winston-Salem State	1
Utah State	6	Kent State	2	Idaho	1	Wisconsin-Oshkosh	1
Washington	6	Lincoln	2	Jacksonville State	1	Wisconsin-Stout	1
Arkansas	5	Marguette	2	Kalamazoo	1	vviocorioni-otout	1
AIRAIIGAG	5	Marquotto	2	Talamazoo	ı		

TITANS TRADE HISTORY SINCE 1997

2018 TRADES

Trade Date/Teams	Compensation		Overal	I Player Selected	Note
1. April 26, 2018 (Draft D	ay Trade)				
Tennessee Receives:	Draft Choice:	Round 1, 2018	#22	LB Rashaan Evans	Pick originally from Kansas City through Buffalo
	Draft Choice:	Round 6, 2018	#215	C Bradley Bozeman	Pick traded back to Baltimore
Baltimore Receives:	Draft Choice:	Round 1, 2018	#25	TE Hayden Hurst	
	Draft Choice:	Round 4, 2018	#125	DB Avonte Maddox	Pick traded to Philadelphia
2. April 27, 2018 (Draft D	ay Trade)				
Tennessee Receives:	Draft Choice:	Round 2, 2018	#41	OLB Harold Landry	
Oakland Receives:	Draft Choice:	Round 2, 2018	#57	DT P.J. Hall	
	Draft Choice:	Round 3, 2018	#89	T Joseph Noteboom	Pick traded to L.A. Rams
3. April 28, 2018 (Draft D	av Trade)				
Tennessee Receives:	Draft Choice:	Round 5. 2018	#152	DB Dane Cruikshank	
Baltimore Receives:	Draft Choice:	Round 5, 2018	#162	WR Jordan Lasley	
Ballimore Receives.	Draft Choice:	Round 6, 2018	#215	C Bradley Bozeman	Pick originally from Baltimore

2017 TRADES

Trade Date/Teams	Compensation		Overall	Player Selected	Note
1. April 28, 2017 (Draft D	ay Trade)				
New England Receives:	Draft Choice:	Round 3, 2017	#83	DE Derek Rivers	
	Draft Choice:	Round 4, 2017	#124	LB Jalen Reeves-Maybin	Pick traded to Detroit
Tennessee Receives:	Draft Choice:	Round 3, 2017	#72	WR Taywan Taylor	Pick originally from Carolina
	Draft Choice:	Round 6, 2017	#200	T Adam Bisnowaty	Pick traded to N.Y. Giants; originally from Indianapolis
2. April 29, 2017 (Draft D	ay Trade)				
Philadelphia Receives:	Draft Choice:	Round 5, 2017	#164	G Isaac Asiata	Pick traded to Miami
,	Draft Choice:	Round 6, 2017	#214	DT Elijah Qualls	Pick originally from Atlanta
Tennessee Receives:	Draft Choice:	Round 5, 2017	#155	LB Jayon Brown	
3. April 29, 2017 (Draft D	av Trade)				
N.Y. Giants Receive:	Draft Choice:	Round 6, 2017	#200	T Adam Bisnowaty	Pick originally from Indianapolis through
					New England
Tennessee Receives:	Draft Choice:	Round 6, 2017	#207	DB Brandon Wilson	Pick traded to Cincinnati
	Draft Choice:	Round 7, 2017	#241	RB Khalfani Muhammad	
4. April 29, 2017 (Draft D	ay Trade)				
Cincinnati Receives:	Draft Choice:	Round 6, 2017	#207	DB Brandon Wilson	Pick originally from N.Y. Giants
Tennessee Receives:	Draft Choice:	Round 6, 2017	#217	OL Corey Levin	Compensatory pick
	Draft Choice:	Round 7, 2017	#227	OLB Josh Carraway	
5. Sept. 1, 2017					
Kansas City Receives:	Draft Choice:	Round 7, 2018	#243	DB Keion Crossen	Conditional draft choice; traded to New England
Tennessee Receives:	Player:	DE David King	11240	DD ROIGH G10030H	Conditional draft onolog, traded to New England

2016 TRADES

Trade Date/Teams	Compensation		Overal	II Player Selected	Note
1. March 9, 2016	D ((0))	D 14 0040	"400		Bills III Bill III O
Philadelphia Receives:	Draft Choice:	Round 4, 2016	#100	QB Connor Cook	Pick traded from Philadelphia to Cleveland to Oakland
Tennessee Receives:	Player:	RB DeMarco Mu	rray		
	Draft Choice:	Round 4, 2016	#113	LB Nick Kwiatkoski	Pick traded from Tennessee to Los Angeles to Chicago

TITANS TRADE HISTORY SINCE 1997

2. April 14, 2016					
Los Angeles Receives:	Draft Choice:	Round 1, 2016	#1	QB Jared Goff	
Ç .	Draft Choice:	Round 4, 2016	#113	LB Nick Kwiatkoski	Pick originally from Philadelphia; traded from Los Angeles to Chicago
	Draft Choice:	Round 6, 2016	#177	TE Temarrick Hemingway	
Tennessee Receives:	Draft Choice:	Round 1, 2016	#15	WR Corey Coleman	Pick traded from Tennessee to Cleveland
	Draft Choice:	Round 2, 2016	#43	DL Austin Johnson	Pick originally from Philadelphia
	Draft Choice:	Round 2, 2016	#45	RB Derrick Henry	
	Draft Choice:	Round 3, 2016	#76	T Shon Coleman	Pick traded from Tennessee to Cleveland
	Draft Choice:	Round 1, 2017	#5	WR Corey Davis	
	Draft Choice:	Round 3, 2017	#100	TE Jonnu Smith	Compensatory pick
3. April 28, 2016 (Draft	Day Trade)				
Cleveland Receives:	Draft Choice:	Round 1, 2016	#15	WR Corey Coleman	Pick originally from Los Angeles
	Draft Choice:	Round 3, 2016	#76	T Shon Coleman	Pick originally from Los Angeles
	Draft Choice:	Round 2, 2017	#52	QB DeShone Kizer	<i>,</i> ,
Tennessee Receives:	Draft Choice:	Round 1, 2016	#8	T Jack Conklin	Pick originally from Miami through Philadelphia
	Draft Choice:	Round 6, 2016	#176	RB Andy Janovich	Pick traded from Tennessee to Denver
4. April 30, 2016 (Draft	Day Trade)				
Denver Receives:	Draft Choice:	Round 6, 2016	#176	RB Andy Janovich	Pick originally from Cleveland
	Draft Choice:	Round 6, 2017	#203	RB De'Ángelo Henderson	ŭ ,
Tennessee Receives:	Draft Choice:	Round 5, 2016	#157	CB LeShaun Sims	Pick originally from N.Y. Jets
	Draft Choice:	Round 7, 2016	#253	CB Kalan Reed	Ç
5. Aug. 16, 2016					
Tannasaaa Daasiyaay	Dlaver	C/T Donnie Kelly			

Tennessee Receives: Player: G/T Dennis Kelly

Philadelphia Receives: Player: WR Dorial Green-Beckham

2015 TRADES

Trade Date/Teams	Compensation		Overal	I Player Selected	Note
1. May 1, 2015 (Draft Day	Trade)			-	
New York Giants Receive:	Draft Choice:	Round 2, 2015	#33	S Landon Collins	
Tennessee Receives:	Draft Choice:	Round 2, 2015	#40	WR Dorial Green-Beckhar	m
	Draft Choice:	Round 4, 2015	#108	FB Jalston Fowler	
	Draft Choice:	Round 7, 2015	#245	WR Tre McBride	Pick originally from Denver
2. Sept. 4, 2015					
Atlanta Receives:	Player:	G Andy Levitre			
Tennessee Receives:	Draft Choice:	Round 6, 2016	#193	G Sebastian Tretola	
	Draft Choice:	Round 6, 2017	#214	DT Elijah Qualls	Pick traded to Philadelphia
3. Sept. 6, 2015					
Cleveland Receives: Tennessee Receives:	Draft Choice: Player:	Conditional 2016 RB Terrance We		(none)	Conditions not met for Cleveland to receive pick

2014 TRADES

Trade Date/Teams	Compensation		Overal	I Player Selected	Note
1. May 9, 2014 (Draft Day	y Trade)				
Philadelphia Receives:	Draft Choice:	Round 2, 2014	#42	WR Jordan Matthews	
Tennessee Receives:	Draft Choice:	Round 2, 2014	#54	RB Bishop Sankey	
	Draft Choice:	Round 4, 2014	#122	DB Marqueston Huff	
2. May 10, 2014 (Draft Da	ay Trade)				
Washington Receives:	Draft Choice:	Round 6, 2014	#186	RB Lache Seastrunk	
9	Draft Choice:	Round 7, 2014	#228	K Zach Hocker	
Tennessee Receives:	Draft Choice:	Round 6, 2014	#178	QB Zach Mettenberger	
3. Aug. 30, 2014					
Dallas Receives:	Player:	DE Lavar Edward	ds		
Tennessee Receives:	Draft Choice:	Conditional 2015	Pick	(none)	Conditions not met for Tennessee to receive pick
4. Oct. 22, 2014					
New England Receives:	Player:	LB Akeem Ayers			
5 5 10 10 10 10 10 10 10 10 10 10 10 10 10	Draft Choice:	Round 7, 2015	#219	ILB Hayes Pullard	Pick by Cleveland after trade from New England
Tennessee Receives:	Draft Choice:	Round 6, 2015	#208	C Andy Gallik	- ::::::: = : = :::::: = ::::::::::::::
	2.4 0.10100.		00	0 / Ca	

TITANS TRADE HISTORY SINCE 1997

2013 TRADES

Trade Date/Teams	Compensation		Overa	II Player Selected	Note
1. April 26, 2013 (Draft Da	ay Trade)				
San Francisco Receives:	Draft Choice:	Round 2, 2013	#40	DE Cornellius Carradine	
	Draft Choice:	Round 7, 2013	#216	WR Charles Johnson	Pick by Green Bay after trade from SF
	Draft Choice:	Round 3, 2014	#77	LB Chris Borland	
Tennessee Receives:	Draft Choice:	Round 2, 2013	#34	WR Justin Hunter	
			<u>2012</u>	TRADES	
Trade Date/Teams	Compensation		Overa	II Player Selected	Note
1. April 28, 2012 (Draft D	• ,				
Miami Receives:	Draft Choice:	Round 5, 2012	#155	LB Josh Kaddu	
	Draft Choice:	Round 7, 2012	#227	WR Rishard Matthews	
Tennessee Receives	Draft Choice:	Round 5, 2012	#145	TE Taylor Thompson	
2. April 28, 2012 (Draft D	av Trado)				
Minnesota Receives:	Draft Choice:	Round 6, 2013	#176	T David Quessenberry	Pick by Houston after trade from MIN to AZ to
William Cook a reconstruction	Dian Gilolog.	1104114 0, 2010	,,,,,	1 David Quodoonbonly	OAK to HOU
Tennessee Receives:	Draft Choice:	Round 7, 2012	#211	DE Scott Solomon	
			<u>2011</u>	TRADES	
Trade Date/Teams	Compensation		Overa	II Player Selected	Note
1. Sept. 3, 2011					
Green Bay Receives:	Draft Choice:	Conditional 2012	2 Pick	(none)	Conditions not met for Green Bay to receive pick
Tennessee Receives:	Player:	FB Quinn Johns	on	,	
			<u>2010</u>	TRADES	
Trade Date/Teams	Compensation		Overa	II Player Selected	Note
1. April 24, 2010 (Draft D				<u>,</u>	
Seattle Receives:	Draft Choice:	Round 4, 2010	#111	DB Walter Thurmond	
	Draft Choice:	Round 6, 2010	#185	TE Anthony McCoy	
	Player:	RB LenDale Wh		127 milliony Moody	
	Player:	DT Kevin Vicker			
Tananasa Danahura	•			CD Altamas Vanaan	
Tennessee Receives:	Draft Choice:	Round 4, 2010	#104	CB Alterraun Verner	
	Draft Choice:	Round 6, 2010	#176	QB Rusty Smith	
			<u>2009</u>	TRADES	
Trade Date/Teams	Compensation		Overa	II Player Selected	Note
1. April 26, 2009 (Draft D	ay)				
New England Receives:	Draft Choice:	Round 2, 2010	#47	LB Daryl Washington	Pick later traded to Arizona
Tennessee Receives:	Draft Choice:	Round 3, 2009	#89	TE Jared Cook	
			<u>2008</u>	TRADES	
Trade Date/Teams	Compensation		Overa	II Player Selected	Note
1. April 26, 2008 (Draft D	ay)				
Dallas Receives:	Player:	CB Pacman Jon	es		
	Draft Choice:	Round 5, 2009	#166	DB Michael Hamlin	
Tennessee Receives:	Draft Choice:	Round 4, 2008	#126	WR Lavelle Hawkins	
2. April 27, 2008 (Draft D	av)				
Washington Receives:	Draft Choices:	Round 4, 2008	#124	CB Justin Tryon	
	Draft Choice:	Round 5, 2008	#157	G Roy Schuening	Pick later traded to St. Louis

2007 TRADES

G Roy Schuening

DE William Hayes

Pick later traded to St. Louis

Pick originally from Atlanta

#157

#103

Trade Date/Teams Compensation **Overall Player Selected** Note 1. Sept. 11, 2007

Round 5, 2008

Round 4, 2008

Tennessee Receives:

#189 Seattle Receives: Draft Choice: Round 6, 2008 LS Tyler Schmitt Tennessee Receives: Player: DE Bryce Fisher

Draft Choice:

Draft Choice:

TITANS TRADE HISTORY SINCE 1997

2006 TRADES

Trade Date/Teams	Compensation		Overal	I Player Selected	Note
1. April 29, 2006 (Draft D					
Philadelphia Receives:	Draft Choice:	Round 2, 2006	#39	T Winston Justice	
Tennessee Receives:	Draft Choice:	Round 2, 2006	#45	RB LenDale White	
	Draft Choice:	Round 4, 2006	#116	LB Stephen Tulloch	
	Brait Onoloo.	1100110 1, 2000	" " "	25 Grophen Talloon	
2. April 30, 2006 (Draft D	av)				
Indianapolis Receives:	Draft Choice:	Round 7, 2006	#238	CB T.J. Rushing	Pick originally obtained from Ind. for Rocky Calmus
Tennessee Receives:	Draft Choice:	Round 6, 2007	#206	CB Ryan Smith	Tiok originally obtained from the for recoky carried
Terricosce Neceives.	Dian Onoice.	110una 0, 2001	π200	OB Ryan Omian	
3. June 9, 2006					
Baltimore Receives:	Player:	QB Steve McNair			
Tennessee Receives:	Player: Draft Choice:			MD Chris Davis	
rennessee Receives.	Diail Choice.	Round 4, 2007	#128	WR Chris Davis	
4 Camt 20 2000					
4. Sept. 20, 2006	Diamen	OD Dille Malale			
San Diego Receives:	Player:	QB Billy Volek	# 00.4	55 5 .	
Tennessee Receives:	Draft Choice:	Round 6, 2007	#204	DE Jacob Ford	
			<u>2005</u>	<u>TRADES</u>	
Trade Date/Teams	Compensation		Overal	I Player Selected	Note
1. April 6, 2005					
Kansas City Receives:	Player:	DE Carlos Hall			
Tennessee Receives:	Draft Choice:	Round 5, 2005	#150	T Daniel Loper	
				·	
2. April 23, 2005 (Draft D	ay)				
Detroit Receives:	Draft Choice:	Round 2, 2005	#37	DE Shaun Cody	
Tennessee Receives:	Draft Choice:	Round 2, 2005	#41	T Michael Roos	
	Draft Choice:	Round 4, 2005	#113	T David Stewart	
	Dian Onoice.	110una 4, 2005	πΙΙΟ	i Bavia Glewart	
3. July 19, 2005					
Buffalo Receives:	Draft Choice:	Round 3, 2006	#70	CB Ashton Youboty	
Tennessee Receives:	Player:	RB Travis Henry	#10	CB Ashlon Touboty	
Termessee Neceives.	riayei.	ND Havis Helliy			
4. Sept. 3, 2005					
Indianapolis Receives:	Player:	LP Poolsy Colmus			
•	Draft Choice:	LB Rocky Calmus		CD T I Direbia	Dialytical address to land on April 20, 2000
Tennessee Receives:	Dian Choice.	Round 7, 2006	#238	CB T.J. Rushing	Pick traded back to Ind. on April 30, 2006
			0004	TD A DEO	
			<u>2004</u>	<u>TRADES</u>	
Trade Date/Teams	Compensation		Overal	I Player Selected	Note
1. March 8, 2004	Compensation		Overal	i i layer Selecteu	NOIE
New York Jets Receive:	Player:	WR Justin McCar	oine		
Tennessee Receives:	Draft Choice:	Round 2, 2004	#42	DE Travis LaBoy	
rennessee Receives.	Diail Choice.	Round 2, 2004	#42	DE Havis Laboy	
2. April 24, 2004 (Draft D	av)				
Houston Receives:	Draft Choice:	Round 1, 2004	#27	DE Jason Babin	
Housion Receives.		· ·			Diek leter traded to leake see the
T	Draft Choice:	Round 5, 2004	#159	T Sean Bubin	Pick later traded to Jacksonville
Tennessee Receives:	Draft Choice:	Round 2, 2004	#40	TE Ben Troupe	
	Draft Choice:	Round 3, 2004	#71	DT Randy Starks	
	Draft Choice:	Round 4, 2004	#103	DE Bo Schobel	
	Draft Choice:	Round 5, 2004	#138	G Jacob Bell	
			<u>2003</u>	<u>TRADES</u>	
Trade Date/Teams	Componentian		Overel	I Player Selected	Note
1. April 27, 2003 (Draft D	Compensation		Overal	I Player Selected	Note
	• /	Daumal E 0000	#404	C Dan Kansar	
New England Receives:	Draft Choice:	Round 5, 2003	#164	C Dan Koppen	
	Draft Choice:	Round 6, 2003	#201	QB Kliff Kingsbury	
	Draft Choice:	Round 7, 2003	#243	DT Ethan Kelley	
Tennessee Receives:	Draft Choice:	Round 5, 2003	#154	S Donnie Nickey	Pick originally from Houston
	Draft Choice:	Round 7, 2003	#225	T Todd Williams	Pick originally from St. Louis

4.5	П	T	П	N	7	1	١,	1	П	-	Ш	П	S 1	7		W	7	П	М	r	Е	П	o		7
	ш	U	а	м	P		ı	1 :	ш	ы	ш	Ц		Ш	м		(-1	Ш	Н	L	E.	Ц	-	- J	ı

2002 TRADES

Trade Date/Teams	Compensation		Overal	I Player Selected	Note
1. April 20, 2002 (Draft D	Day)				
N.Y. Giants Receive:	Draft Choice:	Round 1, 2002	#14	TE Jeremy Shockey	
Tennessee Receives:	Draft Choice:	Round 1, 2002	#15	DT Albert Haynesworth	
	Draft Choice:	Round 4, 2002	#115	CB Tony Beckham	
				•	

2001 TRADES

Trade Date/Teams	Compensation		Overall	Player Selected	Note
1. April 4, 2001					
St. Louis Receives:	Draft Choice:	Round 1, 2001	#29	DT Ryan Pickett	
Tennessee Receives:	Player:	DE Kevin Carter			
2. Sept. 2, 2001					
Green Bay Receives:	Player:	DT Rod Walker			
Tennessee Receives:	Draft Choice:	Round 7, 2002	#240	DE Carlos Hall	
3. Sept. 2, 2001					
Carolina Receives:	Player:	S Perry Phenix			
Tennessee Receives:	Draft Choice	Conditional Future	e Pick	(none)	Conditions not met for Tennessee to receive pick

2000 TRADES

Trade Date/Teams	Compensation		Overa	II Player Selected
1. April 15, 2000 (Draft I	Day)			•
Philadelphia Receives:	Draft Choice:	Round 2, 2000	#61	G Bobby Williams
Tennessee Receives:	Draft Choice:	Round 3, 2000	#68	TE Erron Kinney
	Draft Choice:	Round 5, 2000	#135	S Aric Morris
2. Aug. 27, 2000				
Oakland Receives:	Draft Choice:	Round 7, 2001	#229	WR Ken-Yon Rambo
Tennessee Receives:	Plaver:	C Gennaro DiNa	noli	

1999 TRADES

Trade Date/Teams	Compensation		Overa	II Player Selected	Note
1. April 17, 1999 (Draft D	ay)			-	
New England Receives:	Draft Choice:	Round 2, 1999	#46	RB Kevin Faulk	
Tennessee Receives:	Draft Choice:	Round 2, 1999	#52	DT John Thornton	
	Draft Choice:	Round 4, 1999	#117	CB Donald Mitchell	

1998 TRADES

Trade Date/Teams	Compensation		Overal	I Player Selected	Note	
1. Sept. 1, 1998						
Chicago Receives:	Player:	LB Lemanski Ha	II			
Tennessee Receives:	Draft Choice:	Round 7, 2000	#213	RB Mike Green		

1997 TRADES

Trade Date/Teams	Compensation		Overal	I Player Selected	Note
1. Feb. 24, 1997					
Atlanta Receives:	Player:	QB Chris Chand	ler		
Tennessee Receives:	Draft Choice:	Round 4, 1997	#98	WR Derrick Mason	
	Draft Choice:	Round 6, 1997	#165	TE Nicky Savoie	Pick later traded to New Orleans
2. April 19, 1997 (Draft D	ay)				
Kansas City Receives:	Draft Choice:	Round 1, 1997	#13	TE Tony Gonzalez	
	Draft Choice:	Round 4, 1997	#110	QB Pat Barnes	
Tennessee Receives:	Draft Choice:	Round 1, 1997	#18	DE Kenny Holmes	
	Draft Choice:	Round 3, 1997	#81	T Scott Sanderson	
	Draft Choice:	Round 4, 1997	#116	WR Keith Poole	Pick later traded to New Orleans
	Draft Choice:	Round 6, 1997	#181	LB Dennis Stallings	
3. April 20, 1997 (Draft Day)					
New Orleans Receives:	Draft Choice:	Round 4, 1997	#116	WR Keith Poole	Pick originally from Kansas City
	Draft Choice:	Round 6, 1997	#165	TE Nicky Savoie	Pick originally from Atlanta
Tennessee Receives:	Draft Choice:	Round 4, 1997	#107	DE Pratt Lyons	

VETERAN FREE AGENCY HISTORY

2018

Players Signed (10)

CB Malcolm Butler (New England) WR Michael Campanaro (Baltimore) LB Will Compton (Washington) QB Blaine Gabbert (Arizona) RB Dion Lewis (New England) S Kendrick Lewis (Baltimore) DL Bennie Logan (Kansas City) G Kevin Pamphile (Tampa Bay) OL Xavier Su'a-Filo (Houston) WR Nick Williams (Atlanta)

Players Lost (3)

DB Curtis Riley (N.Y. Giants) QB Brandon Weeden (Houston) LB Avery Williamson (N.Y. Jets)

2017

Players Signed (8)

LB Daren Bates (Oakland) S Johnathan Cyprien (Jacksonville) CB Demontre Hurst (Chicago) OL Tim Lelito (New Orleans) CB Logan Ryan (New England) S Brynden Trawick (Oakland) KR/WR Eric Weems (Atlanta) NT Sylvester Williams (Denver)

Players Lost (9)

LB David Bass (Seattle) T/G Byron Bell (Dallas) CB Valentino Blake (N.Y. Giants) TE Anthony Fasano (Miami) C/G Brian Schwenke (Indianapolis) LB Sean Spence (Indianapolis) S Daimion Stafford (Pittsburgh) G Chance Warmack (Philadelphia) WR Kendall Wright (Chicago)

2016

Players Signed (7)

CB Brice McCain (Miami) C Ben Jones (Houston) QB Matt Cassel (Dallas) WR Rishard Matthews (Miami) LB Sean Spence (Pittsburgh) CB Antwon Blake (Pittsburgh) S Rashad Johnson (Arizona)

Players Lost (5)

LB Zach Brown (Buffalo) FB Steven Johnson (Pittsburgh) OL Joe Looney (Dallas) DT Mike Martin (Philadelphia) CB Coty Sensabaugh (Los Angeles)

2015

Players Signed (7)

T Byron Bell (Carolina) CB Perrish Cox (San Francisco) WR Harry Douglas (Atlanta) TE Anthony Fasano (Kansas City) WR Hakeem Nicks (Indianapolis) OLB Brian Orakpo (Washington) S Da'Norris Searcy (Buffalo)

Players Lost (3)

CB Brandon Ghee (Cincinnati) FB Collin Mooney (Atlanta) WR Nate Washington (Houston)

2014

Players Signed (8)

RB Dexter McCluster (Kansas City) DL Al Woods (Pittsburgh) QB Charlie Whitehurst (San Diego) LB Wesley Woodyard (Denver) T Michael Oher (Baltimore) LB Shaun Phillips (Denver) G/C Eric Olsen (Pittsburgh) WR Brian Robiskie (Atlanta)

Players Lost (4)

CB Alterraun Verner (Tampa Bay) WR Damian Williams (Miami) WR Kenny Britt (St. Louis) QB Rusty Smith (N.Y. Giants)

Players Signed (14)

S George Wilson (Buffalo) LB Moise Fokou (Indianapolis) RB Shonn Greene (N.Y. Jets) DT Sammie Hill (Detroit) G Andy Levitre (Buffalo) TE Delanie Walker (San Francisco) G/C Rob Turner (St. Louis) QB Ryan Fitzpatrick (Buffalo) S Bernard Pollard (Baltimore) DE Ropati Pitoitua (Kansas City) WR Kevin Walter (Houston) C/G Chris Spencer (Chicago) RB Jalen Parmele (Jacksonville) DT Antonio Johnson (Indianapolis)

Players Lost (5)

TE Jared Cook (St. Louis) LB Zac Diles (Kansas City) G Leroy Harris (Detroit) DT Sen'Derrick Marks (Jacksonville) DE Jarius Wynn (San Diego)

Players Signed (7)

G Steve Hutchinson (Minnesota) DE Kamerion Wimbley (Oakland) DE Leger Douzable (Jacksonville) LB Zac Diles (Indianapolis) G Kyle DeVan (Philadelphia) C Jon Cooper (Minnesota) S Aaron Francisco (Detroit)

Players Lost (6)

WR Donnie Avery (Indianapolis) CB Cortland Finnegan (St. Louis) S Chris Hope (Atlanta) DE William Hayes (St. Louis) DE Jason Jones (Seattle) LB Barrett Ruud (Seattle)

2011

Players Signed (11)

QB Matt Hasselbeck (Seattle) DT Shaun Smith (Kansas City) TE Daniel Graham (Denver) LB Barrett Ruud (Tampa Bay) CB Frank Walker (Minnesota) S Jordan Babineaux (Seattle) T Pat McQuistan (Miami) S Anthony Smith (Green Bay) T Adam Terry (Jacksonville) RB Kestahn Moore (Washington) WR Kevin Curtis (Kansas City)

Players Lost (4)

DE Jason Babin (Philadelphia) QB Kerry Collins (Indianapolis) LB Stephen Tulloch (Detroit) TE Bo Scaife (Cincinnati)

Players Signed (6)

LB Will Witherspoon (Philadelphia) P/K Ricky Schmitt (San Francisco) DE Jason Babin (Philadelphia) CB Tye Hill (Atlanta) QB Chris Simms (Denver) TE Sean Ryan (Washington)

Players Lost (2)

DE Kyle Vanden Bosch (Detroit) TE Alge Crumpler (New England)

Players Signed (5)

CB DeMarcus Faggins (Houston) DT Jovan Haye (Tampa Bay) WR Mark Jones (Carolina) QB Patrick Ramsey (Denver) WR Nate Washington (Pittsburgh)

Players Lost (6)

CB Chris Carr (Baltimore) DT Albert Haynesworth (Washington) WR Brandon Jones (San Francisco) CB Eric King (Detroit) T Daniel Loper (Detroit) QB Chris Simms (Denver)

2008

Players Signed (7)

TE Dwayne Blakley (Atlanta) CB Chris Carr (RFA-Oakland) TE Alge Crumpler (Atlanta) DE Jevon Kearse (Philadelphia) WR Justin McCareins (N.Y. Jets) OT Jake Scott (Indianapolis) LB Josh Stamer (Buffalo)

Players Lost (8)

G Jacob Bell (St. Louis) RB Chris Brown (Houston) LB Gilbert Gardner (Detroit) TE Ben Hartsock (Atlanta) DE Travis LaBoy (Arizona) DE Antwan Odom (Cincinnati) DT Randy Starks (Miami) TE Ben Troupe (Tampa Bay)

2007

Players Signed (6)

LB Ryan Fowler (RFA-Dallas) WR Justin Gage (Chicago) CB Nick Harper (Indianapolis) CB Kelly Herndon (Seattle) QB Tim Rattay (Tampa Bay) S Bryan Scott (New Orleans)

Players Lost (3)

WR Drew Bennett (St. Louis) DT Robaire Smith (Cleveland) WR Bobby Wade (Minnesota)

VETERAN FREE AGENCY HISTORY

2006

Players Signed (4)

WR David Givens (New England) S Chris Hope (Pittsburgh) C Kevin Mawae (N.Y. Jets) LB David Thornton (Indianapolis)

Players Lost (4)

LB Rocky Boiman (Dallas) C Justin Hartwig (Carolina) LB Brad Kassell (N.Y. Jets) S Tank Williams (Minnesota)

2005

Players Signed (1)

DE Kyle Vanden Bosch (Arizona)

Players Lost (4)

RB Antowain Smith (New Orleans) WR Eddie Berlin (Chicago) CB Andre Dyson (Seattle) TE Shad Meier (New Orleans)

2004

Players Signed (0)

Players Lost (2)

DE Jevon Kearse (Philadelphia) DT Robaire Smith (Houston)

2003

Players Signed (0)

Players Lost (5)

WR Kevin Dyson (Carolina) DT John Thornton (Cincinnati) CB Dainon Sidney (Buffalo) CB Donald Mitchell (Dallas) S Rich Coady (Indianapolis)

2002

Players Signed (4)

S Lance Schulters (San Francisco) FB Greg Comella (N.Y. Giants) C Jeff Smith (Jacksonville) RB Robert Holcombe (St. Louis)

Players Lost (4)

DT Jason Fisk (San Diego) DT Josh Evans (N.Y. Jets) LB Greg Favors (Indianapolis) C Kevin Long (Jacksonville)

2001

Players Signed (2)

K Joe Nedney (Carolina) CB DeRon Jenkins (San Diego)

Players Lost (2)

DE Kenny Holmes (N.Y. Giants) CB Denard Walker (Denver)

2000

Players Signed (2)

LB Randall Godfrey (Dallas) T Fred Miller (St. Louis)

Players Lost (5)

LB Joe Bowden (Dallas) LB Doug Colman (Oakland) S Anthony Dorsett (Oakland) TE Jackie Harris (Dallas) T Jon Runyan (Philadelphia)

1999

Players Signed (5)

DT Jason Fisk (Minnesota)
DT Mike Jones (New England)
FB Lorenzo Neal (Tampa Bay)
QB Neil O'Donnell (Cincinnati)
DE Mike Frederick (Jets)

Players Lost (3)

DE Anthony Cook (Washington) C Mark Stepnoksi (Dallas) DT Gary Walker (Jacksonville)

1998

Players Signed (3)

TE Jackie Harris (Tampa Bay) P Craig Hentrich (Green Bay) WR Yancey Thigpen (Pittsburgh)

Players Lost (1)

G Kevin Donnalley (Miami)

1997

Players Signed (2)

QB Dave Krieg (Chicago) LB Lonnie Marts (Tampa Bay)

Players Lost (2)

LB Michael Barrow (Carolina) CB Cris Dishman (Washington)

1996

Players Signed (4)

WR Willie Davis (Kansas City) RB Ronnie Harmon (San Diego) S Rafael Robinson (Seattle) P Reggie Roby (Tampa Bay)

Players Lost (1)

LB Eddie Robinson (Jacksonville)

1995

Players Signed (5)

QB Chris Chandler (Rams) KR Mel Gray (Detroit) C Mark Stepnoski (Dallas) T Irv Eatman (Atlanta) WR Derek Russell (Denver)

Players Lost (5)

LB Lamar Lathon (Carolina) S Bo Orlando (San Diego) DE Tim Roberts (New England) G Bill Schultz (Denver) RB Lorenzo White (Cleveland)

1994

Players Signed (5)

TE Pat Carter (Rams)
P Rich Camarillo (Arizona)
QB Sean Salisbury (Minnesota)
DE Kenny Davidson (Pittsburgh)
RB Todd McNair (Kansas City)

Players Lost (3)

DE William Fuller (Philadelphia)
DE Sean Jones (Green Bay)
P Greg Montgomery (Detroit)

1993

Players Signed (2)

WR Willie Drewrey (Tampa Bay) LB Robert Lyles (Atlanta)

Players Lost (3)

LB Rick Graf (Washington) CB Jerry Gray (Tampa Bay) T Don Maggs (Denver)

1992

Plan B

Players Signed (3)

CB Jerry Gray (Los Angeles) WR Jeff Query (Green Bay) RB Spencer Tillman (San Francisco)

Players Lost (4)

LB Eric Fairs (Buffalo)
WR Drew Hill (Atlanta)
WR Alex Johnson (New England)
WR Tony Jones (Atlanta)

1991

Plan B

Players Signed (7)

DE Robert Banks (Cleveland) S Eric Bergeson (Atlanta) LB Rick Graf (Miami) S John Hagy (Buffalo) WR Richard Johnson (Detroit) WR Cedric Jones (New England) RB Kerry Porter (Denver)

Players Lost (4)

CB Steve Brown (San Francisco) RB Victor Jones (New England) S Brett Tucker (Buffalo) K Tony Zendejas (Los Angeles)

1990

Plan B

Players Signed (8)

S David Arnold (Pittsburgh)
WR Bernard Ford (Dallas)
WR Carl Harry (Washington)
DE Ezra Johnson (Indianapolis)
S Terry Kinard (Giants)
S Leander Knight (Jets)
WR Geral McNeil (Cleveland)
G Tommy Robinson (Atlanta)

Players Lost (7)

S Jeff Donaldson (Chiefs) S Tracey Eaton (Arizona) FB Tracy Johnson (Atlanta) TE Bob Mrosko (Giants) DE Anthony Spears (Dallas) TE Chris Verhulst (Denver) C/G George Yarno (Green Bay)

1989

Plan B

Players Signed (7)

FB Carl Byrum (Buffalo)

VETERAN FREE AGENCY HISTORY

DE Mark Garalczyk (Jets) WR Kenny Jackson (Philadelphia) TE Calvin Magee (Tampa Bay) LB Matt Monger (Jets) DE/TE Colin Scotts (Arizona) C/G George Yarno (Atlanta)

Players Lost (13)

DE Robert Banks (Cleveland) S Keith Bostic (Indianapolis) LB Toby Caston (Detroit) LB Kurt Crain (Green Bay) T John Davis (Buffalo) WR Willie Drewrey (Tampa Bay) LB Mark Dusbabek (Minnesota)
QB Brent Pease (Miami)
RB Spencer Tillman (San Francisco)
T David Viaene (New England)
FB Ray Wallace (Pittsburgh)
T Doug Williams (Seattle)
TE Jamie Williams (San Francisco)

ALL-TIME COACHES ROSTER

Andrus, Bart	1997-99, 2008
April, Bobby	
# Armstrong, Neill	1962-63
Aukerman, Craig	2017
Baggett, Charlie	
Baugh, Sammy	1964-65
Beatty, Bruce	
Beightol, Larry	
Bettis, Tom	
# Biles, Ed	
Blaney, Brandon	
Boghosian, Sam	
Bostad, Bob	
Bourgeois, Andy	
Bratkowski, Bob	
Breaux, Don	
Brown, Greg	
Brown, Steve	
Bugel, Joe	
Burke, Matt	
Bush, Frank1	
Byner, Earnest	2008-09
Callahan, Ray	
Campbell, Hugh	
Carpenter, Lew	
# Cecil, Chuck	
Childress, Joe	
Cioffi, Louie	
* Chow, Norm	2005-07
Conkright, W.F. "Red"	
* Coury, Dick	
Croom, Sylvester	
Cunningham, Gunther	
* Dalton, O. Kay	
Devlin, John	1984-85
Devore, Hugh	
Dickson, George	1971
Dry, F.A	1966-70
Durden, Earnel	1973
Eason, Nick	2014-17
# Eddy, Jim	
Ettinger, John	1964
* Faragalli, Joe	1985
#\$ Fisher, Jeff	
Fuller, Curtis	
Gaines, Gene	
Galat, Joe	
Galbraith, Marty	
Gambold, Bob	
Gannon, Jonathan	
Gilbert, O'Neill	
* Gilbride, Kevin	
Gillman, Sid	
# Glanville, Jerry	
Graves, Fred	
# Gray, Jerry1	
Grimm, Russ	
GiiiiIII, Nuss	2010-17

Hauck, Tim	2009-10
* Heimerdinger, Mike 20	00-04, '08-10
Helton, Kim	1987-89
Henning, Dan	
Henshaw, George1	
* Hill, King	
Hoffman, Steve	
Houston, Ken	
# Horton, Ray	
Huff, Gary	
Hughes, Ed	1971
Ivy, Frank "Pop"	
Jackson, Frisman	
Jackson, Milt	
Jackson, Steve	
James, Ned	
* Jamieson, Dick	
Jefferson, Shawn	
Johnson, Craig	
Jones, June	
Jones, Ronnie	
Kaczor, Nate	
Kanavy, Tom	
# LeBeau, Dick	
Lemm, Wally19	
Lemmerman, Bruce	
* Loggains, Dowell	
London, Charles	
Lowry, Alan	
Madro, Joe	1972-74
Matthews, Bruce	2011-13
Matthews, Cannon	
Maxie, Brett	
McCalmon, Miller	
McCullough, Ken	
McFadin, "Bud" Lewis	
McGinnis, Dave	
McNulty, John	
* Michael, Jason	
Millard, Keith	
Miller, Burnie	
\$ Mularkey, Mike	
\$ Munchak, Mike	
# Nolan, Dick	
Norris, Rex	
Novak, Frank	
Padilla, Bob	
* Palmer, Chris1990 Pardee, Jack	
Parlavecchio, Chet	
Patullo, Kevin	
Pendergast Clancy	
Pendergast, Clancy Perry, Rod	
Peterson, Bill	
Petitbon, Richie	
# Phillips, O.A. "Bum"	
" i imipo, O.A. Duili	1314-00

Phillips, Wade	1976-80
Pitts, Elijah	
Polsfoot, Fran 1968-7	
Porter, Taylor	
Purnell, Russ	
Ragone, Dave	
Rapp, Vic	
Reese, Floyd	
* Rhome, Jerry	
Rice, George	
Roberts, Al	
Robertson, Marcus	
Robinson, Wayne	
* Robiskie, Terry	
Rocker, Tracy	
# Ryan, Buddy	
Rymkus, Lou196	
Saban, Nick	
#* Schlinkman, Walt	71, 1976
# Schwartz, Jim	
Selcer, Dick	
Sherman, Ray	
* Shipp, Ken	19//-/8
Shively, Doug	
* Shofner, Jim	
# Sidwell, Steve	
Simmons, Warren	
Simpson, Jackie	
Skipper, Jim	.2011-12
Smith, Arthur	
Smith, Giff	
Smith, Jerry	
Smith, Richard	
Smith, Sherman	
Spanos, Lou	
Speedie, Mac	
Spencer, Joe	
Stanley, Jim	
Staub, Ralph	
Steber, John	
* Steckel, Les	
Steckel, Luke	
Stewart, Rayna	2009-10
# Studley, Chuck	
Sullivan, Mike	2014-17
Taylor, Hugh "Bones"	1964-65
Thomas, Pat	1990-92
Townsend, Deshea	2016-17
Tucker, Jason	2015-16
Valero, Art	2011
Vinklarek, Ronnie	2000
# Wallner, Fred	1960-61
Walsh, Bill	1983-86
Walters, Steve	
Washburn, Jim	1999-10
Watterson, Steve	1988-17

ALL-TIME COACHES ROSTER

Wessman, Richie	2009-10
\$ Whisenhunt, Ken	2014-15
# Williams, Gregg	1993-00, 2013
Willis, Keith	2016-17
Withers, Everett	2001-06
Woolley, Joe	1973-75
Young, Bob	1990-94
Young, John Paul	1978-80

Yowarsky, Walt	1971
Zernhelt, John	2006-12
Zwahlen, Ernie	1971

^{*} Indicates offensive coordinator during tenure # Indicates defensive coordinator during tenure \$ Indicates head coach during tenure

ALL-TIME HEAD COACHES SUMMARY							
COACH	YEARS	WON	LOST	TIED	PCT.	PTS.	ALLOWED
Lou Rymkus*	1960-61	12	7	1	.625	546	414
Wally Lemm	1961, 1966-70	38	40	4	.487	1,785	1,702
Frank "Pop" Ivy	1962-63	17	12	0	.586	706	662
Sammy Baugh	1964	4	10	0	.285	310	355
Hugh "Bones" Taylor	1965	4	10	0	.285	298	429
Ed Hughes	1971	4	9	1	.321	251	330
Bill Peterson**	1972-73	1	18	0	.052	241	553
Sid Gillman	1973-74	8	15	0	.347	358	556
O.A. "Bum" Phillips	1975-80	59	38	0	.608	1,857	1,741
Ed Biles***	1981-83	8	23	0	.258	526	774
Chuck Studley	1983	2	8	0	.200	179	286
Hugh Campbell****	1984-85	8	22	0	.266	487	787
Jerry Glanville	1985-89	35	35	0	.500	1,535	1,637
Jack Pardee#	1990-94	44	35	0	.556	1,771	1,418
Jeff Fisher	1994-2010	147	126	0	.538	5,872	5,719
Mike Munchak	2011-13	22	26	0	.458	1,017	1,069
Ken Whisenhunt##	2014-15	3	20	0	.130	379	597
Mike Mularkey	2015-17	21	22	0	.488	925	1,054
Mike Vrabel	2018	0	0	0	-	0	0
TOTALS	1960-2018	437	476	6	.476	19,043	20,083

(includes postseason)

Released after 10 games in 1994 ## Released after seven games in 2015



Mike Vrabel was hired as head coach in January 2018.

^{*} Released after five games in 1961

^{**} Released after five games in 1973

^{***} Resigned after six games in 1983
**** Released after 14 games in 1985

	A	78	Beams, Byron, DT, Notre Dame, 1961
92	Abdesmad, Mehdi, DE, Boston College, 2016	17	Beck, Braden, K, Stanford, 1971
56	Abraham, Robert, LB, N.C. State, 1982-87	24	Beckham, Tony, CB, Wisconsin-Stout, 2002-05
67	Ackerman, Tom, G, Eastern Washington, 2002-03	81/88	Beirne, Jim, WR, Purdue, 1968-73, 1975-76
58	Adibi, Xavier, LB, Virginia Tech, 2012	33	Bell, Billy, CB, Lamar, 1989
38	Afalava, AI, S, Oregon State, 2012	76	Bell, Byron, OL, New Mexico, 2015-16
		60	Bell, Jacob, G/T, Miami (Ohio), 2004-07
86 25/00	Akiu, Mike, WR, Hawaii, 1985-86	57	Belotti, George, C, Southern California, 1960-61
95/88	Aldridge, Allen, DE, Prairie View, 1971-72	83/19	Bennett, Drew, WR, UCLA, 2001-06
79	Aldridge, Kevin, DE/DT, Southern Methodist, 2002	52/50	Benson, Duane, LB, Hamline, 1974-76
36	Aldridge, Melvin, S, Murray State, 1993	82	Berlin, Eddie, WR, Northern Iowa, 2001-04
38	Alexander, Dan, RB/FB, Nebraska, 2001	83	
19	Alexander, Willie, CB, Alcorn A&M, 1971-79		Bergey, Bruce, DT, UCLA, 1971
76/80	Allen, Dalva, DE, Houston, 1960-61	65	Bethea, Elvin, DE, North Carolina A&T, 1968-83
31	Allen, Gary, RB, Hawaii, 1982	4	Beverly, David, P, Auburn, 1974
73	Allen, George, DT, West Texas State, 1966-67	82	Billingsley, Ron, DT, Wyoming, 1971-72
29	Allen, Patrick, CB, Utah State, 1985-90	54	Bingham, Gregg, LB, Purdue, 1973-84
56	Allred, Colin, LB, Baylor, 2007-10	21	Birdsong, Craig, S, North Texas State, 1987
76	Alm, Jeff, DT, Notre Dame, 1990-93	2	Bironas, Rob, K, Georgia Southern, 2005-13
84/82	Alston, Mack, TE, Maryland State, 1973-76	23	Bishop, Blaine, S, Ball State, 1993-2001
54/64	Amano, Eugene, C/G, S.E. Missouri State, 2004-12	66	Bishop, Sonny, G, Fresno State, 1964-69
88	Amaro, Jace, TE, Texas Tech, 2016	95	Blackson, Angelo, DE, Auburn, 2015-16
58	Amato, Ken, LS, Montana State, 2003-11	27	Blahak, Joe, S, Nebraska, 1973
12	Amundson, George, RB, Iowa State, 1973-74	47	Blake, Valentino, CB, Texas El Paso
14	Anderson, Billy, QB, Tulsa, 1967	84	Blakley, Dwayne, TE, Missouri, 2008
1	Anderson, Gary, K, Syracuse, 2003-04	16	Blanda, George, QB, Kentucky, 1960-66
22	Anderson, Herbie, CB, Texas A&I, 1991	42	Blanks, Sid, RB, Texas A&I, 1964-68
57	Anderson, James, LB, Virginia Tech, 2014	52	Bockwoldt, Colby, LB, Brigham Young, 2006
	Anderson, Warren, WR, West Virginia State, 1978	50	Boiman, Rocky, LB, Notre Dame, 2002-05
83 26		33	Booker, Michael, CB, Nebraska, 2000-01
26	Andrews, Antonio, RB, Western Kentucky, 2014-16	25	Bostic, Keith, S, Michigan, 1983-88
70	Appleton, Scott, DT, Texas, 1964-66	37	Botchan, Ron, LB, Occidental, 1961
32/22	Archie, Mike, RB, Penn State, 1996-98	77	Boucher, Scott, G, N.E. Louisiana*, 1987
39	Armstrong, Adger, RB, Texas A&M, 1980-82	58/59	Bowden, Joe, LB, Oklahoma, 1992-99
86/87	Arnold, Walt, TE, New Mexico, 1982-83	52	Boyette, Garland, LB, Grambling, 1966-72
84	Atchason, Jack, TE, Western Illinois, 1960	85	Brabham, Danny, LB, Arkansas, 1963-67
48	Atkins, Bob, S, Grambling, 1970-75	87	Brackett, Brett, TE, Penn State, 2014
96	Atkins, James, DT, Virginia Union, 2002-03	10	
31	Aubrey, Josh, S, Stephen F. Austin, 2015		Bradshaw, Craig, QB, Utah State, 1980
61	Autry, Hank, C, Southern Mississippi, 1969-70	58	Brantley, John, LB, Georgia, 1989
82	Avery, Donnie, WR, Houston, 2011	52	Brazile, Robert, LB, Jackson State, 1975-84
42	Avery, Steve, FB, Northern Michigan, 1989	21	Brezina, Bobby, RB, Houston, 1963
56	Ayers, Akeem, LB, UCLA, 2011-14	92	Briehl, Tom, LB, Stanford, 1985-87
		48	Brinkley, Beau, LS, Missouri, 2012-17
	В	18	Britt, Kenny, WR, Rutgers, 2009-13
20		83	Broadnax, Jerry, TE, Southern, 1974
33	Babb, Gene, LB, Austin College, 1962-63	88	Brooks, Billy, WR, Oklahoma, 1981
93	Babin, Jason, DE, Western Michigan, 2010	73	Brooks, Leo, DT, Texas-Austin, 1970-72
26	Babineaux, Jordan, S, Southern Arkansas, 2011-12	29	Brown, Chris, RB, Colorado, 2003-07
80/11	Bailey, Harold, WR, Oklahoma State, 1981-83	22	Brown, Don, RB, Houston, 1960
82	Bailey, Mario, WR, Washington, 1992	33	Brown, Gary, RB, Penn State, 1991-95
57	Bailey, Patrick, LB, Duke, 2010-13	50	Brown, Jayon, LB, UCLA, 2017
8	Baker, Ed, QB, Lafayette, 1972	79	Brown, Kareem, DL, Miami (Fla.), 2010
75	Baker, Jesse, DE, Jacksonville State (Ala.), 1979-87	84	Brown, Larry, TE, Georgia, 1999-2000
84	Baker, Johnny, LB, Mississippi State, 1963-66	17/89	Brown, Reggie, WR, Alabama State, 1993-94
83	Baker, Melvin, WR, Texas Southern, 1976	27	Brown, Sonny, S, Oklahoma, 1987
99	Bakhtiari, Eric, DE, San Diego, 2009	24	Brown, Steve, CB, Oregon, 1983-90
70	Baldridge, Daniel, T, Marshall, 2012	22	Brown, Tony, CB, Fresno State, 1992-93
98	Ball, Dave, DE, UCLA, 2008-12	97	Brown, Tony, DT, Memphis, 2006-10
40	Banfield, Tony, CB, Oklahoma State, 1960-65	55	Brown, Zach, LB, North Carolina, 2012-15
36	Banks, Chuck, FB, West Virginia Tech, 1987	38	Bryant, Domingo, S, Texas A&M, 1987-88
97	Banks, Robert, DE, Notre Dame, 1988	81	Bryant, Steve, WR, Purdue, 1982-84
49/86	Barber, Mike, TE, Louisiana Tech, 1976-81	53	Bulluck, Keith, LB, Syracuse, 2000-09
28	Barclay, Chris, RB, Wake Forest, 2007		Burke, Edward, G, Notre Dame, 1964
81	Barden, Brandon, TE, Vanderbilt, 2012-13	58	Burnett, Kaelin, LB, Nevada, 2014
58	Barnes, Pete, LB, Southern, 1967-68	25	Burrell, Ode, RB, Mississippi State, 1964-69
22/32	Barnes, Tomur, CB, North Texas, 1994-97	00	Burrough, Ken, WR, Texas Southern, 1971-81
56/51	Barrow, Micheal, LB, Miami (Fla.), 1993-96	68	Burton, AI, DE, Bethune-Cookman, 1976
51	Bass, David, LB, Missouri Western State, 2015-16	94	Burton, Kendrick, DE, Alabama, 1996
27	Bass, Glen, WR, East Carolina, 1967-68	94 94	
53	Bates, Daren, LB, Auburn, 2017		Bush, Frank, LB, N.C. State, 1985-86
22/44	Battle, Jackie, RB, Houston, 2013-14	87	Butler, Jim, TE, Tulsa, 1972 Putler, Skip, K. Toyon Arlington, 1973, 77
63	Baumgartner, Steve, DE, Purdue, 1977-79	2	Butler, Skip, K, Texas-Arlington, 1972-77
11	Reathard Date OR Southern California 1067-60	35	Butts, Marion, RB, Florida State, 1995

31	Byard, Kevin, S, Middle Tennessee State, 2016-17	29/20	Cox, Perrish, CB, Oklahoma State, 2015-16
83	Byrd, Isaac, WR, Kansas, 1997-99	40	Craft, Donnie, RB, Louisville, 1982-83
71	Byrd, Richard, DT, Southern Mississippi, 1985-89	89	Craig, Dobie, WR, Howard Payne, 1964
		48	Cramer, Casey, TE, Dartmouth, 2006-08
	<u>C</u>	59	Croyle, Phil, LB, Cal-Berkeley, 1971-73
40	Cain, Jeremy, FB/LS, Massachusetts, 2007	83	Crumpler, Alge, TE, North Carolina, 2008-09
		40	Cudjoe-Virgil, Yannik, LB, Maryland, 2015
79	Caldwell, Bryan, DE, Arizona State, 1984	78	Culp, Curley, DT, Arizona State, 1974-80
87	Calico, Tyrone, WR, Middle Tennessee State, 2003-05	78	Culpepper, Ed, DT, Alabama, 1962-63
54	Calmus, Rocky, LB, Oklahoma, 2002-04	49	Cunningham, Dick, LB, Arkansas, 1973
16	Camarillo, Rich, P, Washington, 1994-95		
34	Campbell, Earl, RB, Texas, 1978-84	53	Curran, Rennie, LB, Georgia, 2010
37	Campbell, Tommie, CB, California (Pa.), 2011-13	20	Currier, Bill, DB, South Carolina, 1977-79
35	Campbell, Woody, RB, Northwestern, 1967-71	50	Curry, Bill, C, Georgia Tech, 1973
20	Cannon, Billy, RB, Louisiana State, 1960-63	81	Curtis, Kevin, WR, Utah State, 2011
14	Carlson, Cody, QB, Baylor, 1987-94	80	Cutsinger, Gary, DE, Oklahoma State, 1962-68
		37	Cyprien, Johnathan, S, Florida International, 2017
26	Carpenter, Rob, RB, Miami (Ohio), 1977-81		
29	Carr, Chris, DB, Boise State, 2008		D
63	Carr, Levert, T, No. Central State, 1972-73		<u>D</u>
44	Carraway, Josh, OLB, Texas Christian, 2017	13	Daft, Kevin, QB, California-Davis, 1999
53	Carrell, John, LB, Texas Tech, 1966	87	Darby, AI, WR, Florida, 1976
88	Carrington, Ed, TE, Virginia, 1969	85	Darrington, Chris, WR, Weber State*, 1987
63	Carroll, Ronnie, G/DT, Sam Houston State, 1974-75	88	Daum, Mitch, TE, Wyoming, 1987
82	Carson, John, TE, Georgia, 1960	66	Davidson, Greg, C, North Texas, 1980-82
58	Carter, David, C, Western Kentucky, 1977-84	90	Davidson, Kenny, DE, Louisiana State, 1994-95
93	Carter, Kevin, DE, Florida, 2001-04	71	Davidson, Pete, WR, Citadel, 1960
85	Carter, Pat, TE, Florida State, 1994	12	Davis, Bob, QB, Virginia, 1967-69
41	Carwell, Larry, CB, Iowa State, 1967-68	77	Davis, Bruce, T, UCLA, 1987-89
99	Casey, Jurrell, DT, Southern California, 2011-17	17	Davis, Chris, WR, Florida State, 2007-09
87	Casper, Dave, TE, Notre Dame, 1980-83	84	Davis, Corey, WR, Western Michigan, 2017
16	Cassel. Matt, QB, Southern California, 2016-17	84	Davis, Donnie, TE, Southern, 1970
88	Caster, Rich, WR, Jackson State, 1978-80	72	Davis, Hall, DE, Louisiana-Lafayette, 2010
56/90	Caston, Toby, LB, Louisiana State, 1987-88	73	Davis, John, G/C, Georgia Tech, 1987-88
51	Caveness, Ron, LB, Arkansas, 1966-68	58	Davis, Marvin, LB, Southern, 1974
26	Cecil, Chuck, S, Arizona, 1995	30	Davis, Mike, CB, Cincinnati, 1994
57		86/84	
57	Chamberlin, Frank, LB, Boston College, 2000-02		Davis, Willie, WR, Central Arkansas, 1996-98
40	Chancelor, Ken, C, Houston, 1964	34/33	Dawkins, Joe, RB, Wisconsin, 1970-71, 1976
12	Chandler, Chris, QB, Washington, 1995-96	66	Dawson, Doug, G, Texas, 1990-93
25	Charles, John, S, Purdue, 1971-74	75	Dawson, Keyunta, DE, Texas Tech, 2012-13
57	Cheek, Richard, G, Auburn, 1972	20	Dawson, Rhett, WR, Florida State, 1972
22	Cheeks, B.W., RB, Texas Southern, 1965	67	Dean, Jimmy, DE, Texas A&M, 1978
79	Childress, Ray, DL, Texas A&M, 1985-95	87	Decker, Eric, WR, Minnesota, 2017
55/58	Cindrich, Ralph, LB, Pittsburgh, 1973-75	3	Del Greco, Al, K, Auburn, 1991-2000
42	Clark, Boobie, RB, Bethune-Cookman, 1979-80	23	Dempsey, Tom, K, Palomar J.C., 1977
96	Clauss, Jared, DT, Iowa, 2004-05	62	DeVan, Kyle, C/G, Oregon State, 2012
69	Clayton, Zach, DT, Auburn, 2011	88	Dewveall, Willard, TE, Southern Methodist, 1961-64
	Cline, Doug, LB, Clemson, 1960-66	35	
31			Dickenson, Bo, RB, Southern Mississippi, 1963
24	Clinton, Charles, CB, San Jose State*, 1987	42	Dickerson, Dorin, TE, Pittsburgh, 2015
29	Coady, Rich, S, Texas A&M, 2002	10	Dickey, Lynn, QB, Kansas State, 1971-75
23	Cobb, David, RB, Minnesota, 2015	9	Dietrich, John, K, Ball State*, 1987
35	Cobble, Eric, RB, S.W. Texas State*, 1987	53/54	Diles, Zac, LB, Kansas State, 2012-13
16	Cochrane, Kelly, QB, Miami (Fla.), 1972	66/64	DiNapoli, Gennaro, G, Virginia Tech, 2000-02
86/85	Coffman, Chase, TE, Missouri, 2014-15	81	Dirden, Johnnie, WR, Sam Houston, 1978
39	Cole, Lee, CB, Arizona State, 1996	28	Dishman, Cris, CB, Purdue, 1988-96
87	Cole, Linzy, WR, Texas Christian, 1971	64	Dixon, Joe, DT, Tulsa, 1987
17/80	Coleman, Chris, WR, N.C. State, 2000-01	93/92	Dodd, Kevin, OLB, Clemson, 2016-17
59	Colman, Doug, LB, Nebraska, 1999	50	Dodge, Kirk, LB, Nevada-Las Vegas, 1986
87	_	71	Domres, Tom, DT, Wisconsin, 1968-71
	Coleman, Pat, WR, Mississippi, 1990-94		
47	Coleman, Ronnie, RB, Alabama A&M, 1974-81	31	Donaldson, Jeff, S, Colorado, 1984-89
5	Collins, Kerry, QB, Penn State, 2006-10	77	Donnalley, Kevin, T/G, North Carolina, 1991-97
33	Comella, Greg, FB, Stanford, 2002	57/56	Dorenbos, Jon, LS, Texas El-Paso, 2005-06
20	Compton, Dick, WR, McMurray, 1965	69	Dorris, Andy, DE, New Mexico State, 1977-81
78	Conklin, Jack, T, Michigan State, 2016-17	30/33	Dorsett, Anthony, CB, Pittsburgh, 1996-99
77	Conover, Sean, DE, Bucknell, 2006-07	83	Douglas, Harry, WR, Louisville, 2015-17
78	Cook, Anthony, DE/DT, South Carolina State, 1995-98	21	Douglas, John, CB, Texas Southern, 1969
89	Cook, Jared, TE, South Carolina, 2009-12	99	Douglas, Marques, DT, Howard, 2010
98	Cooks, Rayford, DE, North Texas State*, 1987	78	Douzable, Leger, DE, Central Florida, 2012
8	Cooper, Joe, K, Cal-Berkeley, 1984	88	Dressel, Chris, TE, Stanford, 1983-86
	Cordova, Jorge, LB, Nevada, 2007	82/85	Drewrey, Willie, WR, West Virginia, 1985-88, '93
51 57			
57	Corker, John, LB, Oklahoma State, 1980-82	75	Drungo, Elbert, T, Tennessee State, 1969-77
33	Cotney, Mark, S, Cameron State, 1975	30	Dukes, Mike, LB, Clemson, 1960-63
76	Cowlings, Al, LB, Southern California, 1973-74	38	Dumas, Mike, S, Indiana, 1991-93

31	Duncan, Brian, RB, Southern Methodist, 1978	28	Frazier, Charles, WR, Texas Southern, 1962-68
80	Duncan, Curtis, WR, Northwestern, 1987-93	56	Frazier, Wayne, C, Auburn, 1965
11	Duniven, Tom, QB, Texas Tech, 1977-78	83	Frazier, Willie, TE, Arkansas A&M, 1964-65, '71, '75
91	Dunn, Anthony, DE, Northern Colorado, 2003	94	Frederick, Mike, DE, Virginia, 1999
77	Durand, Ryan, G, Syracuse, 2010, 2012	69	Freelon, Solomon, G, Grambling, 1972-74
17	Durham, Kris, WR, Georgia, 2014	62	Frey, Dick, G, Texas A&M, 1961
22	Dyson, Andre, CB, Utah, 2001-04	93	Frisch, Byron, DE, Brigham Young, 2000
87	Dyson, Kevin, WR, Utah, 1998-2002	16	Fritsch, Toni, K, None, 1977-81
		55	Frongillo, John, C, Baylor, 1962-66
	E	22	Fuller, Vincent, S, Virginia Tech, 2005-10
00		95	Fuller, William, DE, North Carolina, 1986-93
26	Eaglin, Larry, CB, Stephen F. Austin, 1973	66	Funchess, Tom, T, Jackson State, 1971-73
82	Ealy, Biren, WR, Houston, 2007	17	Furrer, Will, QB, Virginia Tech, 1995
21	Eason, Bo, S, California-Davis, 1984-87	17	Furrer, Will, QD, Virginia Tech, 1995
75	Eatman, Irv, T, UCLA, 1995-96		
21	Eaton, Tracey, S, Portland State, 1988-89		<u>G</u>
		10	
20/36	Echols, Mike, CB, Wisconsin, 2002-04	12	Gage, Justin, WR, Missouri, 2007-10
87	Eccles, Scott, TE, E. New Mexico*, 1987	69	Gallik, Andy, C/G, Boston College, 2015
19	Edison, Dominique, WR, Stephen F. Austin, 2009	35	Ganther, Quinton, RB, Utah, 2006-08
87	Edwards, Emmett, WR, Kansas, 1975	8	Garcia, Teddy, K, N.E. Louisiana, 1990
98	Edwards, Lavar, DE, Louisiana State, 2013	30	Gardner, Rich, CB, Penn State, 2004-05
35/32		59	Gardner, Gilbert, LB, Purdue, 2007
	Edwards, Stan, RB, Michigan, 1982-86		
79	Egboh, Pannel, DE, Stanford, 2012	82	Garrison, Gary, WR, San Diego State, 1977
26	Elkins, Lawrence, WR, Baylor, 1965-68	38	Gehring, Mark, TE, Eastern Washington*, 1987
6	Elkins, Mike, QB, Wake Forest, 1992	73	Geisinger, Justin, C/G, Vanderbilt, 2006
85	Ellender, Richard, WR, McNeese State, 1979	27	George, Eddie, RB, Ohio State, 1996-2003
8	Elling, Aaron, K, Wyoming, 2004	35/26	George, Spencer, RB, Rice, 1997-99
			— · · · · · · · · · · · · · · · · · · ·
60	El-Mashtoub, Hicham, C, Arizona, 1995-96	3	Gerela, Roy, K, New Mexico State, 1969-70
96	Embray, Keith, DE, Utah, 2000-01	29	Germany, Willie, S, Morgan State, 1975
52	Ena, Justin, LB, Brigham Young, 2004	13	Gesser, Jason, QB, Washington State, 2003
36	Evans, Darren, Virginia Tech, 2012	38	Ghee, Brandon, CB, Wake Forest, 2014
91	Evans, Josh, DT, Alabama Birmingham, 1995-99, 2001	88	Giles, Jimmie, TE, Alcorn, 1977
	•	87	
86	Evans, Robert, E, Texas A&M, 1965		Givens, David, WR, Notre Dame, 2006-07
73	Evans, Norman, T, Texas Christian, 1965	81	Givins, Ernest, WR, Louisville, 1986-94
78	Eyre, Nick, T, Brigham Young, 1981	27	Glick, Freddy, S, Colorado State, 1961-66
		54	Glover, Phil, LB, Utah, 1999
	-	56	Godfrey, Randall, LB, Georgia, 2000-02
	<u>E</u>	68	Golic, Mike, DT, Notre Dame, 1985-87
29	Fairley, Leonard, S, Alcorn A&M, 1974		
51	Fairs, Eric, LB, Memphis State, 1986-91	69/68	Goode, Tom, C, Mississippi State, 1962-65
86	Fanning, Stan, DE, Idaho, 1964	50	Gooden, Zaviar, LB, Missouri, 2013-14
	Fanucci, Mike, DE, Arizona State, 1973	68	Goodman, Brian, G, UCLA, 1973-74
67		99/96	Gordon, Amon, DT, Stanford, 2008, 2010
20	Farr, Miller, CB, Wichita State, 1967-69	47	Gordon, Bobby, S, Tennessee, 1960
53	Faryniarz, Brett, LB, San Diego State, 1994	89	Gordon, Richard, TE, Miami (Fla.), 2014
80	Fasano, Anthony, TE, Notre Dame, 2015-16		
71	Faulkner, Stanley, T, Texas, 1964	8	Gossett, Jeff, P, Eastern Illinois, 1987
51	Favors, Greg, LB, Mississippi State, 1999-2001	93	Graf, Rick, LB, Wisconsin, 1991-92
74	Ferguson, Gene, T, Norfolk State, 1971-72	60	Graham, Aaron, C, Nebraska, 2002
		86	Graham, Daniel, TE, Colorado, 2011
77	Fields, Angelo, T, Michigan State, 1980-81	11	Graham, T.J., WR, North Carolina State, 2014
31	Finnegan, Cortland, CB, Samford, 2006-11	32/30	Granger, Hoyle, RB, Mississippi State, 1966-70, '72
94	Fisher, Bryce, DE, Air Force, 2007		
70/60	Fisher, Ed, G, Arizona State, 1974-82	62	Grant, Ken, G, Howard Payne, 1970
97	Fisk, Jason, DT, Stanford, 1999-2001	21	Gray, Jerry, CB, Texas, 1992
4	Fitzpatrick, Ryan, QB, Harvard, 2013	74	Gray, Leon, OT, Jackson State, 1979-81
		21	Gray, Mel, KR/WR, Pudue, 1995-97
55	Flannery, John, G/C, Syracuse, 1991-94	65	Greaves, Gary, DE, Miami (Fla.), 1960
44	Fleming, Troy, FB, Tennessee, 2004-05	11	Green, Dave, P, Ohio, 1973
75	Floyd, Don, DE, Texas Christian, 1960-68	20	Green, Mike, RB, Houston, 2000-02
83	Floyd (Seabron), Malcolm, WR, Fresno State, 1994-96		
32	Fluellen, David, RB, Toledo, 2016-17	17	Green-Beckham, Dorial, WR, Oklahoma, 2015
53	Fokou, Moise, LB, Maryland, 2013	23	Greene, Shonn, RB, Iowa, 2013-14
11/13		36	Gresham, Bob, RB, West Virginia, 1973-74
	Foote, James, QB, Delaware Valley, 1974, '76	33	Griffin, Michael, S, Texas, 2007-15
88	Ford, Bernard, WR, Central Florida, 1990	22	Griffin, Larry, DB, North Carolina, 1986
92	Ford, Henry, DE, Arkansas, 1994-2002	59	Grimsley, John, LB, Kentucky, 1984-90
78	Ford, Jacob, DE, Central Arkansas, 2007-10		
89	Foster, Eddie, WR, Houston 1977-78	89	Groman, Bill, WR, Heidelberg, 1960-62, '66
78	Foster, Jerome, DE, Ohio State, 1983-84	81	Groth, Jeff, WR, Bowling Green, 1979-80
	Fowler, Delbert, LB, West Virginia, 1981	53	Groves, Quentin, LB, Auburn, 2014
45		57	Gruneisen, Sam, C, Villanova, 1973
45	Fowler, Jalston, FB, Alabama, 2015-17	85	Guenther, Gregg, TE, Southern California, 2005
53	Fowler, Jerry, G, N.W. Louisiana, 1964	60	Guy, Buzz, G, Duke, 1961
52	Fowler, Ryan, LB, Duke, 2007-08	46	Guidry, Paul, LB, McNeese State, 1973
59	Fox, Scott, LB, Austin Peay*, 1987		
77	France, Doug, T, Ohio State, 1983-84	33	Guzik, John, LB, Pittsburgh, 1961
62	Franklin, Jerrell, G, Southern*, 1987		
02	raman, coron, o, country roor		

	H	53	Hoaglin, Fred, C, Pittsburgh, 1974-75
70	Haayer, Adam, OT, Minnesota, 2001	3	Hodges, Reggie, P, Ball State, 2009
21	Hadl, John, QB, Kansas, 1976-77	34	Hoffman, Dalton, RB, Baylor, 1964-65
80	Hagan, Derek, WR, Arizona State, 2014	35	Holcombe, Robert, RB, Illinois, 2002-04
	Hagwood, Rickey, DE, South Carolina*, 1987	00	Hooligan, Harry, RB, Bishop College, 1965
86	Haik, Mac, WR, Mississippi, 1968-71	99 79	Holmes, Kenny, DE, Miami (Fla.), 1997-2000 Holmes, Pat, DE, Texas Tech, 1966-72
93	Halapin, Mike, DT, Pittsburgh, 1996-97	39/36	Holmes, Robert, RB, Southern, 1971-72, 1975
45	Hall, Ahmard, FB, Texas, 2006-11	84	Holston, Mike, WR, Morgan State, 1981-84
61 97	Hall, Barry, OT, Middle Tennessee State, 2001	37	Hood, Rod, CB, Auburn, 2009-10
21	Hall, Carlos, DE, Arkansas, 2002-04 Hall, Ken, RB, Texas A&M, 1960-61	24	Hope, Chris, S, Florida State, 2006-11
51	Hall, Lemanski, LB, Alabama, 1994-97	28	Hopkins, Andy, RB, Stephen F. Austin, 1971
90	Hamm, Bob, DE, Nevada-Reno, 1983-84	72	Hopkins, Brad, T, Illinois, 1993-2005
82	Hannah, Travis, WR, Southern California, 1993-95	36	Hopkins, Roy, RB, Texas Southern, 1967-71
30	Hardeman, Don, RB, Texas A&I, 1975-77	29	Houston, Ken, S, Prairie View, 1967-72
33	Harmon, Ronnie, RB, Iowa, 1996-97	90 66	Howard, Marcus, DE, Georgia, 2010 Howell, Pat, G, Southern California, 1983-85
23	Harper, Jamie, RB, Clemson, 2011-12	6	Howfield, Ian, K, Tennessee, 1991
20	Harper, Nick, CB, Fort Valley State, 2007-09	28	Huff, Marqueston, DB, Wyoming, 2014-15
32 86	Harris, Brandon, CB, Miami (Fla.), 2014-15 Harris, Corey, WR, Vanderbilt, 1992	11	Humphrey, Buddy, QB, Baylor, 1966
96	Harris, DaJohn, DT, Southern California, 2012	51/52	Hunt, Calvin, C, Baylor, 1972-73
88	Harris, Jackie, TE, N.E. Louisiana, 1998-99	50	Hunt, Daryl, LB, Oklahoma, 1979-84
61	Harris, Larry, G, Oklahoma State, 1978	72	Hunt, Kevin, T, Doane (Neb.), 1973-77
80/83	Harris, Leonard, WR, Texas Tech, 1987-93	61	Hunt, Purvis, G/T, Mississippi State, 1995-96
64	Harris, Leroy, G/C, N.C. State, 2007-12	30	Hunter, Herman, RB, Tennessee State, 1987
27	Harris, Odie, S/CB, Sam Houston State, 1995	15 25	Hunter, Justin, WR, Tennessee, 2013-15 Hunter, Torey, CB, Washington State, 1995
26	Harris, Tuff, DB, Montana, 2008	82	Husmann, Ed, DT, Nebraska, 1961-65
88/47	Hartsock, Ben, TE, Ohio State, 2006-07	73	Hutchinson, Steve, G, Michigan, 2012
36 77	Hartwig, Carter, DB, Southern California, 1979-84 Hartwig, Justin, G, Kansas, 2002-05	10	Tratoriniosii, Otoro, O, Mioriigani, 2012
54/88	Harvey, Claude, LB, Prairie View, 1970-71		1
70	Harvey, Jim, G, Mississippi, 1972	61	Ikard, Gabe, C, Oklahoma, 2014
8	Hasselbeck, Matt, QB, Boston College, 2011-12	38	Ittersagen, Pete, CB, Wheaton, 2010
21	Hatchett, Derrick, CB, Texas, 1983	28	Iwuoma, Chidi, CB, California, 2007
70	Hatfield, Mark, T, Bishop's (Que.), 1995		
56	Havig, Dennis, G, Colorado, 1976		J
35 87	Hawkins, Chris, CB, Louisiana State, 2011 Hawkins, Lavelle, WR, California, 2008-12	25	Jackson, Adoree', CB, Southern California, 2017
86	Hawkins, Nat, WR, Nevada-Las Vegas, 1975	39	Jackson, Andrew, RB, Iowa State, 1987
75	Haye, Jovan, DT, Vanderbilt, 2009-10	46	Jackson, Bob, RB, New Mexico State, 1964
49	Hayes, Chad, TE, Maine, 2002	84	Jackson, Chris, WR, Washington State, 2000
62	Hayes, Jim, DT, Jackson State, 1965-66	86	Jackson, Kenny, WR, Penn State, 1989
71	Hayes, Melvin, T, Mississippi State, 1996-97	33	Jackson, Ray, RB, Cincinnati, 2003
95	Hayes, William, DE, Winston-Salem State, 2008-11	41 24	Jackson, Sean, RB, Florida State, 1994 Jackson, Steve, CB, Purdue, 1991-99
70	Hayman, Conway, G, Delaware, 1975-80	84	Jacobs, Ray, DT, Howard Payne, 1963
13	Haymond, Alvin, S, Southern, 1973 Haynesworth, Albert, DT, Tennessee, 2002-08	49	James, Arrike, TE, Delta State, 1987
92/91 38	Hebert, Jason, S, Rice, 2002	6	James, John, P, Florida, 1982-84
72	Helluin, Jerry, DT, Tulane, 1960	70	Jamison, AI, T, Colgate, 1960-62
53	Henderson, Thomas, LB, Langston, 1980	23	Jancik, Bobby, S, Lamar Tech, 1962-67
44	Hendrickson, Steve, HB/F, California, 1995	47	Jaquess, Pete, CB, New Mexico, 1964-65
37/87	Hennigan, Charlie, WR, N.W. Louisiana, 1960-66	21	Jefferson, Charles, DB, McNeese State, 1979-80
42	Henry, Chris, RB, Arizona, 2007-09	53	Jefferson, Thad, LB, Hawaii*, 1987
22	Henry, Derrick, RB, Alabama, 2016-17	84/80 60	Jeffires, Haywood, WR, N.C. State, 1987-95 Jenkins, AI, G, Morris Brown, 1973
20	Henry, Travis, RB, Tennessee, 2005-06	25	Jenkins, DeRon, CB, Tennessee, 2001
15 73	Hentrich, Craig, P/K, Notre Dame, 1998-2009 Herchman, Bill, DT, Texas Tech, 1962	15	Jennings, Darius, WR, Virginia, 2017
41	Herndon, Kelly, CB, Toledo, 2007	21	Johns, Pete, S, Tulane, 1967-68
28	Hicks, Dwone, RB, Middle Tennessee State, 2003	81	Johnson, Andre, WR, Miami (Fla.), 2016
42	Hicks, Skip, RB, UCLA, 2001	15	Johnson, AI, S, Cincinnati, 1972-78
33	Hicks, W.K., CB, Texas Southern, 1964-69	96/90	Johnson, Antonio, DT, Mississippi State, 2007, 2013
32	Highsmith, Alonzo, FB, Miami (Fla.), 1987-89	86	Johnson, Alex, WR, Miami (Fla.), 1991
61	Highsmith, Walter, T, Florida A&M, 1972	94 33	Johnson, Austin, DL, Penn State, 2016-17 Johnson, Benny, CB, J.C. Smith, 1970-73
80	Hill, Darrell, WR, Northern Illinois, 2002-04	84	Johnson, Belly, WR/KR, Widener, 1974-80
85	Hill, Drew, WR, Georgia Tech, 1985-91	57	Johnson, Byron, LB, Baylor*, 1987
23 72	Hill, Greg, CB, Oklahoma State, 1983 Hill, Kent, G, Georgia Tech, 1986-87	12	Johnson, Charley, QB, New Mexico State, 1970-71
21	Hill, Reynaldo, CB Florida, 2005-08	28	Johnson, Chris, RB, East Carolina, 2008-13
94	Hill, Sammie, DT/NT, Stillman, 2013-15	14	Johnson, Damaris, WR, Tulsa, 2015
78	Hines, Glen Ray, T, Arkansas, 1966-70	12	Johnson, Doug, QB, Florida, 2004
87	Hinton, Eddie, WR, Oklahoma, 1973	90	Johnson, Ezra, DE, Morris Brown, 1990-91
27	Hoage, Terry, S, Georgia, 1993	35	Johnson, John H., RB, Arizona State, 1966

		. 1 1 - 1 1 1	
22	Johnson, Kenny, S, Mississippi State, 1986-89	72	Koncar, Mark, T, Colorado, 1982
11	Johnson, Lee, P, Brigham Young, 1985-87	56	Kozak, Scott, LB, Oregon, 1989-93
97	Johnson, Mike, DE, Illinois, 1984-85	57	Kramer, Jordan, LB, Idaho, 2003-04
44/45	Johnson, Quinn, FB, Louisiana State, 2011-13	17	Krieg, Dave, QB, Milton (Wisc.), 1997-98
25	Johnson, Rashad, S, Alabama, 2016	70	Kropog, Troy, OL, Tulane, 2009-10, 2012
38	Johnson, Rich, RB, Illinois, 1969	37	Kush, Rod, S, Nebraska-Omaha, 1985-86
		31	Rusii, Rou, 3, Nebraska-Offialia, 1903-00
23	Johnson, Richard, CB, Wisconsin, 1985-92		
32	Johnson, Robert, S, Utah, 2010-12		
13	Johnson, Stafon, RB, Southern California, 2010	0.4	<u>⊨</u>
52	Johnson, Steve, LB, Kansas, 2015	91	LaBoy, Travis, DE, Hawaii, 2004-07
	Johnson, Tracy, FB, Clemson, 1989	99	Ladd, Ernie, DT, Grambling, 1966
45		73/72	Lanphear, Dan, DE, Wisconsin, 1960, 1962
57	Johnson, Walter, LB, Louisiana Tech, 1987-88	34	Laraway, Jack, LB, Purdue, 1961
41	Johnston, Mark, CB, Northwestern, 1960-63		• • • • • • • • • • • • • • • • • • • •
40/18	Joiner, Charlie, WR, Grambling, 1969-72	94	Larkin, Eric, T, Miami (Fla.)*, 1987
57	Joiner, Tim, LB, Louisiana State, 1983-84	57	Lathon, Lamar, LB, Houston, 1990-94
		66	Layman, Jason, T/G, Tennessee, 1996-99
40	Jolley, Lewis, RB, North Carolina, 1972-73	83	Leach, Mike, TE, William & Mary, 2000-01
60	Jones, Ben, C, Georgia, 2016-17	15	Lee, Jacky, QB, Cincinnati, 1960-63, 1966-67
81	Jones, Brandon, WR, Oklahoma, 2005-08		
90	Jones, DaQuan, DL, Penn State, 2014-17	86	Ledbetter, Monte, WR, N.W. Louisiana, 1967
		62	LeMoine, Jim, G, Utah State, 1968-69
25	Jones, Gene, CB, Rice, 1961	23	LeVias, Jerry, WR, Southern Methodist, 1969-70
61	Jones, Harris, G, J.C. Smith, 1973-74	61	Levin, Corey, G/C, Chattanooga, 2017
91	Jones, Jason, DT, Eastern Michigan, 2008-11		
57	Jones, Lenoy, LB, Texas Christian, 1996-98	67	Levitre, Andy, G, Oregon State, 2013-14
84	Jones, Mark, WR, Tennessee, 2009	77	Lewan, Taylor, T, Michigan, 2014-17
		29	Lewis, Darryll, CB, Arizona, 1991-98
96	Jones, Mike, DT/DE, N.C. State, 1999	37	Lewis, Jess, LB, Oregon State, 1970
32	Jones, Pacman, CB, West Virginia, 2005-06	55	
27/31	Jones, Quintin, S, Pittsburgh, 1988-90		Lewis, Richard, LB, Portland State, 1972
96	Jones, Sean, DE, Northeastern, 1988-93	49	Lewis, Roderick, TE, Arizona, 1994-97
		80	Little, John, DT, Oklahoma State, 1975-76
11	Jones, Spike, P, Georgia, 1970	36	Little, Rafael, RB, Kentucky, 2008
75	Jones, Terren, T, Alabama State, 2014	10	Locker, Jake, QB, Washington, 2011-14
82/83	Jones, Tony, WR, Texas, 1990-91, 1993		
37/30	Jones, Victor, RB, Louisiana State, 1990-91	59	Logan, James, LB, Memphis, 1995
71	Jones, Willie, DE, Kansas State, 1967	60	Long, Kevin, C, Florida State, 1998-2001
		99	Long, Rien, DT, Washington State, 2003-06
31	Joyner, Larry, S, Minnesota*, 1987	78	Looney, Joe, C, Wake Forest, 2015
38	Joyner, Willie, RB, Maryland, 1984	70	
			Loper, Daniel, OT, Texas Tech, 2005-08
	17	51/53	Lou, Ron, C, Arizona State, 1973, 1976
	Market Control of the	26	Lava lamar CP Arkanaga 2000
	<u>K</u>	36	Love, Jamar, CB, Arkansas, 2009
26			
26 31	Kaesviharn, Kevin, S, Augustana (S.D.), 2009	12	Loveall, Calvin, CB, Idaho, 1988
31	Kaesviharn, Kevin, S, Augustana (S.D.), 2009 Kafentzis, Kurt, S, Hawaii*, 1987	12 37	Loveall, Calvin, CB, Idaho, 1988 Lowry, Calvin, S, Penn State, 2006-07
31 55	Kaesviharn, Kevin, S, Augustana (S.D.), 2009 Kafentzis, Kurt, S, Hawaii*, 1987 Kassell, Brad, LB, N. Texas State, 2002-05	12 37 10	Loveall, Calvin, CB, Idaho, 1988 Lowry, Calvin, S, Penn State, 2006-07 Luck, Oliver, QB, West Virginia, 1982-86
31 55 22	Kaesviharn, Kevin, S, Augustana (S.D.), 2009 Kafentzis, Kurt, S, Hawaii*, 1987 Kassell, Brad, LB, N. Texas State, 2002-05 Kay, Bill, CB, Purdue, 1981-83	12 37 10 32	Loveall, Calvin, CB, Idaho, 1988 Lowry, Calvin, S, Penn State, 2006-07 Luck, Oliver, QB, West Virginia, 1982-86 Lumpkin, Ron, CB, Arizona State, 1975
31 55	Kaesviharn, Kevin, S, Augustana (S.D.), 2009 Kafentzis, Kurt, S, Hawaii*, 1987 Kassell, Brad, LB, N. Texas State, 2002-05	12 37 10	Loveall, Calvin, CB, Idaho, 1988 Lowry, Calvin, S, Penn State, 2006-07 Luck, Oliver, QB, West Virginia, 1982-86
31 55 22 90	Kaesviharn, Kevin, S, Augustana (S.D.), 2009 Kafentzis, Kurt, S, Hawaii*, 1987 Kassell, Brad, LB, N. Texas State, 2002-05 Kay, Bill, CB, Purdue, 1981-83 Kearse, Jevon, DE, Florida, 1999-2003, 2008-09	12 37 10 32 40	Loveall, Calvin, CB, Idaho, 1988 Lowry, Calvin, S, Penn State, 2006-07 Luck, Oliver, QB, West Virginia, 1982-86 Lumpkin, Ron, CB, Arizona State, 1975 Lundy, Dennis, RB, Northwestern, 1995
31 55 22 90 59	Kaesviharn, Kevin, S, Augustana (S.D.), 2009 Kafentzis, Kurt, S, Hawaii*, 1987 Kassell, Brad, LB, N. Texas State, 2002-05 Kay, Bill, CB, Purdue, 1981-83 Kearse, Jevon, DE, Florida, 1999-2003, 2008-09 Keglar, Stanford, LB, Purdue, 2008-09	12 37 10 32 40 72	Loveall, Calvin, CB, Idaho, 1988 Lowry, Calvin, S, Penn State, 2006-07 Luck, Oliver, QB, West Virginia, 1982-86 Lumpkin, Ron, CB, Arizona State, 1975 Lundy, Dennis, RB, Northwestern, 1995 Lutui, Deuce, G, Southern California, 2012
31 55 22 90 59 62	Kaesviharn, Kevin, S, Augustana (S.D.), 2009 Kafentzis, Kurt, S, Hawaii*, 1987 Kassell, Brad, LB, N. Texas State, 2002-05 Kay, Bill, CB, Purdue, 1981-83 Kearse, Jevon, DE, Florida, 1999-2003, 2008-09 Keglar, Stanford, LB, Purdue, 2008-09 Kellemeyer, Doug, G, Brigham Young*, 1987	12 37 10 32 40 72 28	Loveall, Calvin, CB, Idaho, 1988 Lowry, Calvin, S, Penn State, 2006-07 Luck, Oliver, QB, West Virginia, 1982-86 Lumpkin, Ron, CB, Arizona State, 1975 Lundy, Dennis, RB, Northwestern, 1995 Lutui, Deuce, G, Southern California, 2012 Lyday, Allen, S, Nebraska, 1984-87
31 55 22 90 59 62 58	Kaesviharn, Kevin, S, Augustana (S.D.), 2009 Kafentzis, Kurt, S, Hawaii*, 1987 Kassell, Brad, LB, N. Texas State, 2002-05 Kay, Bill, CB, Purdue, 1981-83 Kearse, Jevon, DE, Florida, 1999-2003, 2008-09 Keglar, Stanford, LB, Purdue, 2008-09 Kellemeyer, Doug, G, Brigham Young*, 1987 Kelley, Mike, C/G, Notre Dame, 1985-87	12 37 10 32 40 72 28 93	Loveall, Calvin, CB, Idaho, 1988 Lowry, Calvin, S, Penn State, 2006-07 Luck, Oliver, QB, West Virginia, 1982-86 Lumpkin, Ron, CB, Arizona State, 1975 Lundy, Dennis, RB, Northwestern, 1995 Lutui, Deuce, G, Southern California, 2012 Lyday, Allen, S, Nebraska, 1984-87 Lyles, Robert, LB, Texas Christian, 1984-90
31 55 22 90 59 62 58 73/72	Kaesviharn, Kevin, S, Augustana (S.D.), 2009 Kafentzis, Kurt, S, Hawaii*, 1987 Kassell, Brad, LB, N. Texas State, 2002-05 Kay, Bill, CB, Purdue, 1981-83 Kearse, Jevon, DE, Florida, 1999-2003, 2008-09 Keglar, Stanford, LB, Purdue, 2008-09 Kellemeyer, Doug, G, Brigham Young*, 1987 Kelley, Mike, C/G, Notre Dame, 1985-87 Kelly, Bob, DT, New Mexico State, 1961-64	12 37 10 32 40 72 28 93 41	Loveall, Calvin, CB, Idaho, 1988 Lowry, Calvin, S, Penn State, 2006-07 Luck, Oliver, QB, West Virginia, 1982-86 Lumpkin, Ron, CB, Arizona State, 1975 Lundy, Dennis, RB, Northwestern, 1995 Lutui, Deuce, G, Southern California, 2012 Lyday, Allen, S, Nebraska, 1984-87 Lyles, Robert, LB, Texas Christian, 1984-90 Lynch, Corey, S, Appalachian State, 2013
31 55 22 90 59 62 58	Kaesviharn, Kevin, S, Augustana (S.D.), 2009 Kafentzis, Kurt, S, Hawaii*, 1987 Kassell, Brad, LB, N. Texas State, 2002-05 Kay, Bill, CB, Purdue, 1981-83 Kearse, Jevon, DE, Florida, 1999-2003, 2008-09 Keglar, Stanford, LB, Purdue, 2008-09 Kellemeyer, Doug, G, Brigham Young*, 1987 Kelley, Mike, C/G, Notre Dame, 1985-87	12 37 10 32 40 72 28 93	Loveall, Calvin, CB, Idaho, 1988 Lowry, Calvin, S, Penn State, 2006-07 Luck, Oliver, QB, West Virginia, 1982-86 Lumpkin, Ron, CB, Arizona State, 1975 Lundy, Dennis, RB, Northwestern, 1995 Lutui, Deuce, G, Southern California, 2012 Lyday, Allen, S, Nebraska, 1984-87 Lyles, Robert, LB, Texas Christian, 1984-90
31 55 22 90 59 62 58 73/72 71	Kaesviharn, Kevin, S, Augustana (S.D.), 2009 Kafentzis, Kurt, S, Hawaii*, 1987 Kassell, Brad, LB, N. Texas State, 2002-05 Kay, Bill, CB, Purdue, 1981-83 Kearse, Jevon, DE, Florida, 1999-2003, 2008-09 Keglar, Stanford, LB, Purdue, 2008-09 Kellemeyer, Doug, G, Brigham Young*, 1987 Kelley, Mike, C/G, Notre Dame, 1985-87 Kelly, Bob, DT, New Mexico State, 1961-64 Kelly, Dennis, T, Purdue, 2016-17	12 37 10 32 40 72 28 93 41	Loveall, Calvin, CB, Idaho, 1988 Lowry, Calvin, S, Penn State, 2006-07 Luck, Oliver, QB, West Virginia, 1982-86 Lumpkin, Ron, CB, Arizona State, 1975 Lundy, Dennis, RB, Northwestern, 1995 Lutui, Deuce, G, Southern California, 2012 Lyday, Allen, S, Nebraska, 1984-87 Lyles, Robert, LB, Texas Christian, 1984-90 Lynch, Corey, S, Appalachian State, 2013
31 55 22 90 59 62 58 73/72 71	Kaesviharn, Kevin, S, Augustana (S.D.), 2009 Kafentzis, Kurt, S, Hawaii*, 1987 Kassell, Brad, LB, N. Texas State, 2002-05 Kay, Bill, CB, Purdue, 1981-83 Kearse, Jevon, DE, Florida, 1999-2003, 2008-09 Keglar, Stanford, LB, Purdue, 2008-09 Kellemeyer, Doug, G, Brigham Young*, 1987 Kelley, Mike, C/G, Notre Dame, 1985-87 Kelly, Bob, DT, New Mexico State, 1961-64 Kelly, Dennis, T, Purdue, 2016-17 Kempf, Florian, K, Pennsylvania, 1982-84	12 37 10 32 40 72 28 93 41	Loveall, Calvin, CB, Idaho, 1988 Lowry, Calvin, S, Penn State, 2006-07 Luck, Oliver, QB, West Virginia, 1982-86 Lumpkin, Ron, CB, Arizona State, 1975 Lundy, Dennis, RB, Northwestern, 1995 Lutui, Deuce, G, Southern California, 2012 Lyday, Allen, S, Nebraska, 1984-87 Lyles, Robert, LB, Texas Christian, 1984-90 Lynch, Corey, S, Appalachian State, 2013 Lyons, Pratt, DT/DE, Troy State (Ala.), 1997-98
31 55 22 90 59 62 58 73/72 71 4 34	Kaesviharn, Kevin, S, Augustana (S.D.), 2009 Kafentzis, Kurt, S, Hawaii*, 1987 Kassell, Brad, LB, N. Texas State, 2002-05 Kay, Bill, CB, Purdue, 1981-83 Kearse, Jevon, DE, Florida, 1999-2003, 2008-09 Keglar, Stanford, LB, Purdue, 2008-09 Kellemeyer, Doug, G, Brigham Young*, 1987 Kelley, Mike, C/G, Notre Dame, 1985-87 Kelly, Bob, DT, New Mexico State, 1961-64 Kelly, Dennis, T, Purdue, 2016-17 Kempf, Florian, K, Pennsylvania, 1982-84 Kendall, Chuck, S, UCLA, 1960	12 37 10 32 40 72 28 93 41	Loveall, Calvin, CB, Idaho, 1988 Lowry, Calvin, S, Penn State, 2006-07 Luck, Oliver, QB, West Virginia, 1982-86 Lumpkin, Ron, CB, Arizona State, 1975 Lundy, Dennis, RB, Northwestern, 1995 Lutui, Deuce, G, Southern California, 2012 Lyday, Allen, S, Nebraska, 1984-87 Lyles, Robert, LB, Texas Christian, 1984-90 Lynch, Corey, S, Appalachian State, 2013
31 55 22 90 59 62 58 73/72 71 4 34 71	Kaesviharn, Kevin, S, Augustana (S.D.), 2009 Kafentzis, Kurt, S, Hawaii*, 1987 Kassell, Brad, LB, N. Texas State, 2002-05 Kay, Bill, CB, Purdue, 1981-83 Kearse, Jevon, DE, Florida, 1999-2003, 2008-09 Keglar, Stanford, LB, Purdue, 2008-09 Kellemeyer, Doug, G, Brigham Young*, 1987 Kelley, Mike, C/G, Notre Dame, 1985-87 Kelly, Bob, DT, New Mexico State, 1961-64 Kelly, Dennis, T, Purdue, 2016-17 Kempf, Florian, K, Pennsylvania, 1982-84 Kendall, Chuck, S, UCLA, 1960 Kennard, Ken, DE, Angelo State, 1977-83	12 37 10 32 40 72 28 93 41	Loveall, Calvin, CB, Idaho, 1988 Lowry, Calvin, S, Penn State, 2006-07 Luck, Oliver, QB, West Virginia, 1982-86 Lumpkin, Ron, CB, Arizona State, 1975 Lundy, Dennis, RB, Northwestern, 1995 Lutui, Deuce, G, Southern California, 2012 Lyday, Allen, S, Nebraska, 1984-87 Lyles, Robert, LB, Texas Christian, 1984-90 Lynch, Corey, S, Appalachian State, 2013 Lyons, Pratt, DT/DE, Troy State (Ala.), 1997-98
31 55 22 90 59 62 58 73/72 71 4 34 71 27	Kaesviharn, Kevin, S, Augustana (S.D.), 2009 Kafentzis, Kurt, S, Hawaii*, 1987 Kassell, Brad, LB, N. Texas State, 2002-05 Kay, Bill, CB, Purdue, 1981-83 Kearse, Jevon, DE, Florida, 1999-2003, 2008-09 Keglar, Stanford, LB, Purdue, 2008-09 Kellemeyer, Doug, G, Brigham Young*, 1987 Kelley, Mike, C/G, Notre Dame, 1985-87 Kelly, Bob, DT, New Mexico State, 1961-64 Kelly, Dennis, T, Purdue, 2016-17 Kempf, Florian, K, Pennsylvania, 1982-84 Kendall, Chuck, S, UCLA, 1960 Kennard, Ken, DE, Angelo State, 1977-83 Kennedy, Mike, DB, Toledo, 1984	12 37 10 32 40 72 28 93 41 98	Loveall, Calvin, CB, Idaho, 1988 Lowry, Calvin, S, Penn State, 2006-07 Luck, Oliver, QB, West Virginia, 1982-86 Lumpkin, Ron, CB, Arizona State, 1975 Lundy, Dennis, RB, Northwestern, 1995 Lutui, Deuce, G, Southern California, 2012 Lyday, Allen, S, Nebraska, 1984-87 Lyles, Robert, LB, Texas Christian, 1984-90 Lynch, Corey, S, Appalachian State, 2013 Lyons, Pratt, DT/DE, Troy State (Ala.), 1997-98 Madsen, Lynn, DE, Washington, 1986
31 55 22 90 59 62 58 73/72 71 4 34 71	Kaesviharn, Kevin, S, Augustana (S.D.), 2009 Kafentzis, Kurt, S, Hawaii*, 1987 Kassell, Brad, LB, N. Texas State, 2002-05 Kay, Bill, CB, Purdue, 1981-83 Kearse, Jevon, DE, Florida, 1999-2003, 2008-09 Keglar, Stanford, LB, Purdue, 2008-09 Kellemeyer, Doug, G, Brigham Young*, 1987 Kelley, Mike, C/G, Notre Dame, 1985-87 Kelly, Bob, DT, New Mexico State, 1961-64 Kelly, Dennis, T, Purdue, 2016-17 Kempf, Florian, K, Pennsylvania, 1982-84 Kendall, Chuck, S, UCLA, 1960 Kennard, Ken, DE, Angelo State, 1977-83	12 37 10 32 40 72 28 93 41 98	Loveall, Calvin, CB, Idaho, 1988 Lowry, Calvin, S, Penn State, 2006-07 Luck, Oliver, QB, West Virginia, 1982-86 Lumpkin, Ron, CB, Arizona State, 1975 Lundy, Dennis, RB, Northwestern, 1995 Lutui, Deuce, G, Southern California, 2012 Lyday, Allen, S, Nebraska, 1984-87 Lyles, Robert, LB, Texas Christian, 1984-90 Lynch, Corey, S, Appalachian State, 2013 Lyons, Pratt, DT/DE, Troy State (Ala.), 1997-98 Madsen, Lynn, DE, Washington, 1986 Maggs, Don, T/G, Tulane, 1986-92
31 55 22 90 59 62 58 73/72 71 4 34 71 27 86	Kaesviharn, Kevin, S, Augustana (S.D.), 2009 Kafentzis, Kurt, S, Hawaii*, 1987 Kassell, Brad, LB, N. Texas State, 2002-05 Kay, Bill, CB, Purdue, 1981-83 Kearse, Jevon, DE, Florida, 1999-2003, 2008-09 Keglar, Stanford, LB, Purdue, 2008-09 Kellemeyer, Doug, G, Brigham Young*, 1987 Kelley, Mike, C/G, Notre Dame, 1985-87 Kelly, Bob, DT, New Mexico State, 1961-64 Kelly, Dennis, T, Purdue, 2016-17 Kempf, Florian, K, Pennsylvania, 1982-84 Kendall, Chuck, S, UCLA, 1960 Kennard, Ken, DE, Angelo State, 1977-83 Kennedy, Mike, DB, Toledo, 1984 Kent, Joey, WR, Tennessee, 1997-99	12 37 10 32 40 72 28 93 41 98	Loveall, Calvin, CB, Idaho, 1988 Lowry, Calvin, S, Penn State, 2006-07 Luck, Oliver, QB, West Virginia, 1982-86 Lumpkin, Ron, CB, Arizona State, 1975 Lundy, Dennis, RB, Northwestern, 1995 Lutui, Deuce, G, Southern California, 2012 Lyday, Allen, S, Nebraska, 1984-87 Lyles, Robert, LB, Texas Christian, 1984-90 Lynch, Corey, S, Appalachian State, 2013 Lyons, Pratt, DT/DE, Troy State (Ala.), 1997-98 Madsen, Lynn, DE, Washington, 1986 Maggs, Don, T/G, Tulane, 1986-92 Mahelona, Jesse, DT, Tennessee, 2006-07
31 55 22 90 59 62 58 73/72 71 4 34 71 27 86 18	Kaesviharn, Kevin, S, Augustana (S.D.), 2009 Kafentzis, Kurt, S, Hawaii*, 1987 Kassell, Brad, LB, N. Texas State, 2002-05 Kay, Bill, CB, Purdue, 1981-83 Kearse, Jevon, DE, Florida, 1999-2003, 2008-09 Keglar, Stanford, LB, Purdue, 2008-09 Kellemeyer, Doug, G, Brigham Young*, 1987 Kelley, Mike, C/G, Notre Dame, 1985-87 Kelly, Bob, DT, New Mexico State, 1961-64 Kelly, Dennis, T, Purdue, 2016-17 Kempf, Florian, K, Pennsylvania, 1982-84 Kendall, Chuck, S, UCLA, 1960 Kennard, Ken, DE, Angelo State, 1977-83 Kennedy, Mike, DB, Toledo, 1984 Kent, Joey, WR, Tennessee, 1997-99 Kerbow, Randy, WR, Rice, 1963-64	12 37 10 32 40 72 28 93 41 98	Loveall, Calvin, CB, Idaho, 1988 Lowry, Calvin, S, Penn State, 2006-07 Luck, Oliver, QB, West Virginia, 1982-86 Lumpkin, Ron, CB, Arizona State, 1975 Lundy, Dennis, RB, Northwestern, 1995 Lutui, Deuce, G, Southern California, 2012 Lyday, Allen, S, Nebraska, 1984-87 Lyles, Robert, LB, Texas Christian, 1984-90 Lynch, Corey, S, Appalachian State, 2013 Lyons, Pratt, DT/DE, Troy State (Ala.), 1997-98 Madsen, Lynn, DE, Washington, 1986 Maggs, Don, T/G, Tulane, 1986-92 Mahelona, Jesse, DT, Tennessee, 2006-07 Majors, Joe, DB, Florida State, 1960
31 55 22 90 59 62 58 73/72 71 4 34 71 27 86 18 6	Kaesviharn, Kevin, S, Augustana (S.D.), 2009 Kafentzis, Kurt, S, Hawaii*, 1987 Kassell, Brad, LB, N. Texas State, 2002-05 Kay, Bill, CB, Purdue, 1981-83 Kearse, Jevon, DE, Florida, 1999-2003, 2008-09 Keglar, Stanford, LB, Purdue, 2008-09 Kellemeyer, Doug, G, Brigham Young*, 1987 Kelley, Mike, C/G, Notre Dame, 1985-87 Kelly, Bob, DT, New Mexico State, 1961-64 Kelly, Dennis, T, Purdue, 2016-17 Kempf, Florian, K, Pennsylvania, 1982-84 Kendall, Chuck, S, UCLA, 1960 Kennard, Ken, DE, Angelo State, 1977-83 Kennedy, Mike, DB, Toledo, 1984 Kent, Joey, WR, Tennessee, 1997-99 Kerbow, Randy, WR, Rice, 1963-64 Kern, Brett, P, Toledo, 2009-17	12 37 10 32 40 72 28 93 41 98	Loveall, Calvin, CB, Idaho, 1988 Lowry, Calvin, S, Penn State, 2006-07 Luck, Oliver, QB, West Virginia, 1982-86 Lumpkin, Ron, CB, Arizona State, 1975 Lundy, Dennis, RB, Northwestern, 1995 Lutui, Deuce, G, Southern California, 2012 Lyday, Allen, S, Nebraska, 1984-87 Lyles, Robert, LB, Texas Christian, 1984-90 Lynch, Corey, S, Appalachian State, 2013 Lyons, Pratt, DT/DE, Troy State (Ala.), 1997-98 Madsen, Lynn, DE, Washington, 1986 Maggs, Don, T/G, Tulane, 1986-92 Mahelona, Jesse, DT, Tennessee, 2006-07
31 55 22 90 59 62 58 73/72 71 4 34 71 27 86 18 6 50/52	Kaesviharn, Kevin, S, Augustana (S.D.), 2009 Kafentzis, Kurt, S, Hawaii*, 1987 Kassell, Brad, LB, N. Texas State, 2002-05 Kay, Bill, CB, Purdue, 1981-83 Kearse, Jevon, DE, Florida, 1999-2003, 2008-09 Keglar, Stanford, LB, Purdue, 2008-09 Kellemeyer, Doug, G, Brigham Young*, 1987 Kelley, Mike, C/G, Notre Dame, 1985-87 Kelly, Bob, DT, New Mexico State, 1961-64 Kelly, Dennis, T, Purdue, 2016-17 Kempf, Florian, K, Pennsylvania, 1982-84 Kendall, Chuck, S, UCLA, 1960 Kennard, Ken, DE, Angelo State, 1977-83 Kennedy, Mike, DB, Toledo, 1984 Kent, Joey, WR, Tennessee, 1997-99 Kerbow, Randy, WR, Rice, 1963-64 Kern, Brett, P, Toledo, 2009-17 Kidd, Billy, C, Houston, 1987	12 37 10 32 40 72 28 93 41 98 98 78 94 22 50	Loveall, Calvin, CB, Idaho, 1988 Lowry, Calvin, S, Penn State, 2006-07 Luck, Oliver, QB, West Virginia, 1982-86 Lumpkin, Ron, CB, Arizona State, 1975 Lundy, Dennis, RB, Northwestern, 1995 Lutui, Deuce, G, Southern California, 2012 Lyday, Allen, S, Nebraska, 1984-87 Lyles, Robert, LB, Texas Christian, 1984-90 Lynch, Corey, S, Appalachian State, 2013 Lyons, Pratt, DT/DE, Troy State (Ala.), 1997-98 Madsen, Lynn, DE, Washington, 1986 Maggs, Don, T/G, Tulane, 1986-92 Mahelona, Jesse, DT, Tennessee, 2006-07 Majors, Joe, DB, Florida State, 1960 Malast, Kevin, LB, Rutgers, 2011-12
31 55 22 90 59 62 58 73/72 71 4 34 71 27 86 18 6 50/52 50	Kaesviharn, Kevin, S, Augustana (S.D.), 2009 Kafentzis, Kurt, S, Hawaii*, 1987 Kassell, Brad, LB, N. Texas State, 2002-05 Kay, Bill, CB, Purdue, 1981-83 Kearse, Jevon, DE, Florida, 1999-2003, 2008-09 Keglar, Stanford, LB, Purdue, 2008-09 Kellemeyer, Doug, G, Brigham Young*, 1987 Kelley, Mike, C/G, Notre Dame, 1985-87 Kelly, Bob, DT, New Mexico State, 1961-64 Kelly, Dennis, T, Purdue, 2016-17 Kempf, Florian, K, Pennsylvania, 1982-84 Kendall, Chuck, S, UCLA, 1960 Kennard, Ken, DE, Angelo State, 1977-83 Kennedy, Mike, DB, Toledo, 1984 Kent, Joey, WR, Tennessee, 1997-99 Kerbow, Randy, WR, Rice, 1963-64 Kern, Brett, P, Toledo, 2009-17 Kidd, Billy, C, Houston, 1987 Killens, Terry, LB, Penn State, 1996-2000	12 37 10 32 40 72 28 93 41 98 98 78 94 22 50 8	Loveall, Calvin, CB, Idaho, 1988 Lowry, Calvin, S, Penn State, 2006-07 Luck, Oliver, QB, West Virginia, 1982-86 Lumpkin, Ron, CB, Arizona State, 1975 Lundy, Dennis, RB, Northwestern, 1995 Lutui, Deuce, G, Southern California, 2012 Lyday, Allen, S, Nebraska, 1984-87 Lyles, Robert, LB, Texas Christian, 1984-90 Lynch, Corey, S, Appalachian State, 2013 Lyons, Pratt, DT/DE, Troy State (Ala.), 1997-98 Madsen, Lynn, DE, Washington, 1986 Maggs, Don, T/G, Tulane, 1986-92 Mahelona, Jesse, DT, Tennessee, 2006-07 Majors, Joe, DB, Florida State, 1960 Malast, Kevin, LB, Rutgers, 2011-12 Manning, Archie, QB, Mississippi, 1982-83
31 55 22 90 59 62 58 73/72 71 4 34 71 27 86 18 6 50/52	Kaesviharn, Kevin, S, Augustana (S.D.), 2009 Kafentzis, Kurt, S, Hawaii*, 1987 Kassell, Brad, LB, N. Texas State, 2002-05 Kay, Bill, CB, Purdue, 1981-83 Kearse, Jevon, DE, Florida, 1999-2003, 2008-09 Keglar, Stanford, LB, Purdue, 2008-09 Kellemeyer, Doug, G, Brigham Young*, 1987 Kelley, Mike, C/G, Notre Dame, 1985-87 Kelly, Bob, DT, New Mexico State, 1961-64 Kelly, Dennis, T, Purdue, 2016-17 Kempf, Florian, K, Pennsylvania, 1982-84 Kendall, Chuck, S, UCLA, 1960 Kennard, Ken, DE, Angelo State, 1977-83 Kennedy, Mike, DB, Toledo, 1984 Kent, Joey, WR, Tennessee, 1997-99 Kerbow, Randy, WR, Rice, 1963-64 Kern, Brett, P, Toledo, 2009-17 Kidd, Billy, C, Houston, 1987	12 37 10 32 40 72 28 93 41 98 98 78 94 22 50 8	Loveall, Calvin, CB, Idaho, 1988 Lowry, Calvin, S, Penn State, 2006-07 Luck, Oliver, QB, West Virginia, 1982-86 Lumpkin, Ron, CB, Arizona State, 1975 Lundy, Dennis, RB, Northwestern, 1995 Lutui, Deuce, G, Southern California, 2012 Lyday, Allen, S, Nebraska, 1984-87 Lyles, Robert, LB, Texas Christian, 1984-90 Lynch, Corey, S, Appalachian State, 2013 Lyons, Pratt, DT/DE, Troy State (Ala.), 1997-98 Madsen, Lynn, DE, Washington, 1986 Maggs, Don, T/G, Tulane, 1986-92 Mahelona, Jesse, DT, Tennessee, 2006-07 Majors, Joe, DB, Florida State, 1960 Malast, Kevin, LB, Rutgers, 2011-12 Manning, Archie, QB, Mississippi, 1982-83 Maples, Bobby, C, Baylor, 1965-70
31 55 22 90 59 62 58 73/72 71 4 34 71 27 86 18 6 50/52 50 27	Kaesviharn, Kevin, S, Augustana (S.D.), 2009 Kafentzis, Kurt, S, Hawaii*, 1987 Kassell, Brad, LB, N. Texas State, 2002-05 Kay, Bill, CB, Purdue, 1981-83 Kearse, Jevon, DE, Florida, 1999-2003, 2008-09 Keglar, Stanford, LB, Purdue, 2008-09 Kellemeyer, Doug, G, Brigham Young*, 1987 Kelley, Mike, C/G, Notre Dame, 1985-87 Kelly, Bob, DT, New Mexico State, 1961-64 Kelly, Dennis, T, Purdue, 2016-17 Kempf, Florian, K, Pennsylvania, 1982-84 Kendall, Chuck, S, UCLA, 1960 Kennard, Ken, DE, Angelo State, 1977-83 Kennedy, Mike, DB, Toledo, 1984 Kent, Joey, WR, Tennessee, 1997-99 Kerbow, Randy, WR, Rice, 1963-64 Kern, Brett, P, Toledo, 2009-17 Kidd, Billy, C, Houston, 1987 Killens, Terry, LB, Penn State, 1996-2000 Kinard, Terry, S, Clemson, 1990	12 37 10 32 40 72 28 93 41 98 98 78 94 22 50 8 50 5	Loveall, Calvin, CB, Idaho, 1988 Lowry, Calvin, S, Penn State, 2006-07 Luck, Oliver, QB, West Virginia, 1982-86 Lumpkin, Ron, CB, Arizona State, 1975 Lundy, Dennis, RB, Northwestern, 1995 Lutui, Deuce, G, Southern California, 2012 Lyday, Allen, S, Nebraska, 1984-87 Lyles, Robert, LB, Texas Christian, 1984-90 Lynch, Corey, S, Appalachian State, 2013 Lyons, Pratt, DT/DE, Troy State (Ala.), 1997-98 Madsen, Lynn, DE, Washington, 1986 Maggs, Don, T/G, Tulane, 1986-92 Mahelona, Jesse, DT, Tennessee, 2006-07 Majors, Joe, DB, Florida State, 1960 Malast, Kevin, LB, Rutgers, 2011-12 Manning, Archie, QB, Mississippi, 1982-83 Maples, Bobby, C, Baylor, 1965-70 Marcol, Chester, K, Hillsdale, 1980
31 55 22 90 59 62 58 73/72 71 4 34 71 27 86 18 6 50/52 50 27 41	Kaesviharn, Kevin, S, Augustana (S.D.), 2009 Kafentzis, Kurt, S, Hawaii*, 1987 Kassell, Brad, LB, N. Texas State, 2002-05 Kay, Bill, CB, Purdue, 1981-83 Kearse, Jevon, DE, Florida, 1999-2003, 2008-09 Keglar, Stanford, LB, Purdue, 2008-09 Kellemeyer, Doug, G, Brigham Young*, 1987 Kelley, Mike, C/G, Notre Dame, 1985-87 Kelly, Bob, DT, New Mexico State, 1961-64 Kelly, Dennis, T, Purdue, 2016-17 Kempf, Florian, K, Pennsylvania, 1982-84 Kendall, Chuck, S, UCLA, 1960 Kennard, Ken, DE, Angelo State, 1977-83 Kennedy, Mike, DB, Toledo, 1984 Kent, Joey, WR, Tennessee, 1997-99 Kerbow, Randy, WR, Rice, 1963-64 Kern, Brett, P, Toledo, 2009-17 Kidd, Billy, C, Houston, 1987 Killens, Terry, LB, Penn State, 1996-2000 Kinard, Terry, S, Clemson, 1990 Kinderman, Keith, RB, Florida State, 1965	12 37 10 32 40 72 28 93 41 98 98 78 94 22 50 8 50 5	Loveall, Calvin, CB, Idaho, 1988 Lowry, Calvin, S, Penn State, 2006-07 Luck, Oliver, QB, West Virginia, 1982-86 Lumpkin, Ron, CB, Arizona State, 1975 Lundy, Dennis, RB, Northwestern, 1995 Lutui, Deuce, G, Southern California, 2012 Lyday, Allen, S, Nebraska, 1984-87 Lyles, Robert, LB, Texas Christian, 1984-90 Lynch, Corey, S, Appalachian State, 2013 Lyons, Pratt, DT/DE, Troy State (Ala.), 1997-98 Madsen, Lynn, DE, Washington, 1986 Maggs, Don, T/G, Tulane, 1986-92 Mahelona, Jesse, DT, Tennessee, 2006-07 Majors, Joe, DB, Florida State, 1960 Malast, Kevin, LB, Rutgers, 2011-12 Manning, Archie, QB, Mississippi, 1982-83 Maples, Bobby, C, Baylor, 1965-70 Marcol, Chester, K, Hillsdale, 1980 Marcontell, Ed, G, Lamar Tech, 1967
31 55 22 90 59 62 58 73/72 71 4 34 71 27 86 18 6 50/52 50 27 41 57	Kaesviharn, Kevin, S, Augustana (S.D.), 2009 Kafentzis, Kurt, S, Hawaii*, 1987 Kassell, Brad, LB, N. Texas State, 2002-05 Kay, Bill, CB, Purdue, 1981-83 Kearse, Jevon, DE, Florida, 1999-2003, 2008-09 Keglar, Stanford, LB, Purdue, 2008-09 Kellemeyer, Doug, G, Brigham Young*, 1987 Kelley, Mike, C/G, Notre Dame, 1985-87 Kelly, Bob, DT, New Mexico State, 1961-64 Kelly, Dennis, T, Purdue, 2016-17 Kempf, Florian, K, Pennsylvania, 1982-84 Kendall, Chuck, S, UCLA, 1960 Kennard, Ken, DE, Angelo State, 1977-83 Kennedy, Mike, DB, Toledo, 1984 Kent, Joey, WR, Tennessee, 1997-99 Kerbow, Randy, WR, Rice, 1963-64 Kern, Brett, P, Toledo, 2009-17 Kidd, Billy, C, Houston, 1987 Killens, Terry, LB, Penn State, 1996-2000 Kinard, Terry, S, Clemson, 1990 Kinderman, Keith, RB, Florida State, 1965 Kiner, Steve, LB, Tennessee, 1974-78	12 37 10 32 40 72 28 93 41 98 98 78 94 22 50 8 50 5	Loveall, Calvin, CB, Idaho, 1988 Lowry, Calvin, S, Penn State, 2006-07 Luck, Oliver, QB, West Virginia, 1982-86 Lumpkin, Ron, CB, Arizona State, 1975 Lundy, Dennis, RB, Northwestern, 1995 Lutui, Deuce, G, Southern California, 2012 Lyday, Allen, S, Nebraska, 1984-87 Lyles, Robert, LB, Texas Christian, 1984-90 Lynch, Corey, S, Appalachian State, 2013 Lyons, Pratt, DT/DE, Troy State (Ala.), 1997-98 Madsen, Lynn, DE, Washington, 1986 Maggs, Don, T/G, Tulane, 1986-92 Mahelona, Jesse, DT, Tennessee, 2006-07 Majors, Joe, DB, Florida State, 1960 Malast, Kevin, LB, Rutgers, 2011-12 Manning, Archie, QB, Mississippi, 1982-83 Maples, Bobby, C, Baylor, 1965-70 Marcol, Chester, K, Hillsdale, 1980
31 55 22 90 59 62 58 73/72 71 4 34 71 27 86 18 6 50/52 50 27 41 57 46	Kaesviharn, Kevin, S, Augustana (S.D.), 2009 Kafentzis, Kurt, S, Hawaii*, 1987 Kassell, Brad, LB, N. Texas State, 2002-05 Kay, Bill, CB, Purdue, 1981-83 Kearse, Jevon, DE, Florida, 1999-2003, 2008-09 Keglar, Stanford, LB, Purdue, 2008-09 Kellemeyer, Doug, G, Brigham Young*, 1987 Kelley, Mike, C/G, Notre Dame, 1985-87 Kelly, Bob, DT, New Mexico State, 1961-64 Kelly, Dennis, T, Purdue, 2016-17 Kempf, Florian, K, Pennsylvania, 1982-84 Kendall, Chuck, S, UCLA, 1960 Kennard, Ken, DE, Angelo State, 1977-83 Kennedy, Mike, DB, Toledo, 1984 Kent, Joey, WR, Tennessee, 1997-99 Kerbow, Randy, WR, Rice, 1963-64 Kern, Brett, P, Toledo, 2009-17 Kidd, Billy, C, Houston, 1987 Killens, Terry, LB, Penn State, 1996-2000 Kinard, Terry, S, Clemson, 1990 Kinderman, Keith, RB, Florida State, 1965 Kiner, Steve, LB, Tennessee, 1974-78 King, Claude, RB, Houston, 1961	12 37 10 32 40 72 28 93 41 98 98 78 94 22 50 8 50 5 62 83/87	Loveall, Calvin, CB, Idaho, 1988 Lowry, Calvin, S, Penn State, 2006-07 Luck, Oliver, QB, West Virginia, 1982-86 Lumpkin, Ron, CB, Arizona State, 1975 Lundy, Dennis, RB, Northwestern, 1995 Lutui, Deuce, G, Southern California, 2012 Lyday, Allen, S, Nebraska, 1984-87 Lyles, Robert, LB, Texas Christian, 1984-90 Lynch, Corey, S, Appalachian State, 2013 Lyons, Pratt, DT/DE, Troy State (Ala.), 1997-98 Madsen, Lynn, DE, Washington, 1986 Maggs, Don, T/G, Tulane, 1986-92 Mahelona, Jesse, DT, Tennessee, 2006-07 Majors, Joe, DB, Florida State, 1960 Malast, Kevin, LB, Rutgers, 2011-12 Manning, Archie, QB, Mississippi, 1982-83 Maples, Bobby, C, Baylor, 1965-70 Marcol, Chester, K, Hillsdale, 1980 Marcontell, Ed, G, Lamar Tech, 1967 Mariani, Marc, WR, Montana, 2010-13, 2016
31 55 22 90 59 62 58 73/72 71 4 34 71 27 86 18 6 50/52 50 27 41 57 46 95	Kaesviharn, Kevin, S, Augustana (S.D.), 2009 Kafentzis, Kurt, S, Hawaii*, 1987 Kassell, Brad, LB, N. Texas State, 2002-05 Kay, Bill, CB, Purdue, 1981-83 Kearse, Jevon, DE, Florida, 1999-2003, 2008-09 Keglar, Stanford, LB, Purdue, 2008-09 Kellemeyer, Doug, G, Brigham Young*, 1987 Kelley, Mike, C/G, Notre Dame, 1985-87 Kelly, Bob, DT, New Mexico State, 1961-64 Kelly, Dennis, T, Purdue, 2016-17 Kempf, Florian, K, Pennsylvania, 1982-84 Kendall, Chuck, S, UCLA, 1960 Kennard, Ken, DE, Angelo State, 1977-83 Kennedy, Mike, DB, Toledo, 1984 Kent, Joey, WR, Tennessee, 1997-99 Kerbow, Randy, WR, Rice, 1963-64 Kern, Brett, P, Toledo, 2009-17 Kidd, Billy, C, Houston, 1987 Killens, Terry, LB, Penn State, 1996-2000 Kinard, Terry, S, Clemson, 1990 Kinderman, Keith, RB, Florida State, 1965 Kiner, Steve, LB, Tennessee, 1974-78 King, Claude, RB, Houston, 1961 King, David, DE, Oklahoma, 2017	12 37 10 32 40 72 28 93 41 98 98 78 94 22 50 8 50 5 62 83/87 8	Loveall, Calvin, CB, Idaho, 1988 Lowry, Calvin, S, Penn State, 2006-07 Luck, Oliver, QB, West Virginia, 1982-86 Lumpkin, Ron, CB, Arizona State, 1975 Lundy, Dennis, RB, Northwestern, 1995 Lutui, Deuce, G, Southern California, 2012 Lyday, Allen, S, Nebraska, 1984-87 Lyles, Robert, LB, Texas Christian, 1984-90 Lynch, Corey, S, Appalachian State, 2013 Lyons, Pratt, DT/DE, Troy State (Ala.), 1997-98 Madsen, Lynn, DE, Washington, 1986 Maggs, Don, T/G, Tulane, 1986-92 Mahelona, Jesse, DT, Tennessee, 2006-07 Majors, Joe, DB, Florida State, 1960 Malast, Kevin, LB, Rutgers, 2011-12 Manning, Archie, QB, Mississippi, 1982-83 Maples, Bobby, C, Baylor, 1965-70 Marcol, Chester, K, Hillsdale, 1980 Marcontell, Ed, G, Lamar Tech, 1967 Mariani, Marc, WR, Montana, 2010-13, 2016 Mariota, Marcus, QB, Oregon, 2015-17
31 55 22 90 59 62 58 73/72 71 4 34 71 27 86 18 6 50/52 50 27 41 57 46	Kaesviharn, Kevin, S, Augustana (S.D.), 2009 Kafentzis, Kurt, S, Hawaii*, 1987 Kassell, Brad, LB, N. Texas State, 2002-05 Kay, Bill, CB, Purdue, 1981-83 Kearse, Jevon, DE, Florida, 1999-2003, 2008-09 Keglar, Stanford, LB, Purdue, 2008-09 Kellemeyer, Doug, G, Brigham Young*, 1987 Kelley, Mike, C/G, Notre Dame, 1985-87 Kelly, Bob, DT, New Mexico State, 1961-64 Kelly, Dennis, T, Purdue, 2016-17 Kempf, Florian, K, Pennsylvania, 1982-84 Kendall, Chuck, S, UCLA, 1960 Kennard, Ken, DE, Angelo State, 1977-83 Kennedy, Mike, DB, Toledo, 1984 Kent, Joey, WR, Tennessee, 1997-99 Kerbow, Randy, WR, Rice, 1963-64 Kern, Brett, P, Toledo, 2009-17 Kidd, Billy, C, Houston, 1987 Killens, Terry, LB, Penn State, 1996-2000 Kinard, Terry, S, Clemson, 1990 Kinderman, Keith, RB, Florida State, 1965 Kiner, Steve, LB, Tennessee, 1974-78 King, Claude, RB, Houston, 1961	12 37 10 32 40 72 28 93 41 98 98 78 94 22 50 8 50 5 62 83/87 8 94	Loveall, Calvin, CB, Idaho, 1988 Lowry, Calvin, S, Penn State, 2006-07 Luck, Oliver, QB, West Virginia, 1982-86 Lumpkin, Ron, CB, Arizona State, 1975 Lundy, Dennis, RB, Northwestern, 1995 Lutui, Deuce, G, Southern California, 2012 Lyday, Allen, S, Nebraska, 1984-87 Lyles, Robert, LB, Texas Christian, 1984-90 Lynch, Corey, S, Appalachian State, 2013 Lyons, Pratt, DT/DE, Troy State (Ala.), 1997-98 Madsen, Lynn, DE, Washington, 1986 Maggs, Don, T/G, Tulane, 1986-92 Mahelona, Jesse, DT, Tennessee, 2006-07 Majors, Joe, DB, Florida State, 1960 Malast, Kevin, LB, Rutgers, 2011-12 Manning, Archie, QB, Mississippi, 1982-83 Maples, Bobby, C, Baylor, 1965-70 Marcol, Chester, K, Hillsdale, 1980 Marcontell, Ed, G, Lamar Tech, 1967 Mariani, Marc, WR, Montana, 2010-13, 2016 Mariota, Marcus, QB, Oregon, 2015-17 Marks, Sen'Derrick, DT, Auburn, 2009-12
31 55 22 90 59 62 58 73/72 71 4 34 71 27 86 18 6 50/52 50 27 41 57 46 95 30	Kaesviharn, Kevin, S, Augustana (S.D.), 2009 Kafentzis, Kurt, S, Hawaii*, 1987 Kassell, Brad, LB, N. Texas State, 2002-05 Kay, Bill, CB, Purdue, 1981-83 Kearse, Jevon, DE, Florida, 1999-2003, 2008-09 Keglar, Stanford, LB, Purdue, 2008-09 Kellemeyer, Doug, G, Brigham Young*, 1987 Kelley, Mike, C/G, Notre Dame, 1985-87 Kelly, Bob, DT, New Mexico State, 1961-64 Kelly, Dennis, T, Purdue, 2016-17 Kempf, Florian, K, Pennsylvania, 1982-84 Kendall, Chuck, S, UCLA, 1960 Kennard, Ken, DE, Angelo State, 1977-83 Kennedy, Mike, DB, Toledo, 1984 Kent, Joey, WR, Tennessee, 1997-99 Kerbow, Randy, WR, Rice, 1963-64 Kern, Brett, P, Toledo, 2009-17 Kidd, Billy, C, Houston, 1987 Killens, Terry, LB, Penn State, 1996-2000 Kinard, Terry, S, Clemson, 1990 Kinderman, Keith, RB, Florida State, 1965 Kiner, Steve, LB, Tennessee, 1974-78 King, Claude, RB, Houston, 1961 King, David, DE, Oklahoma, 2017 King, Eric, CB, Wake Forest, 2006-08	12 37 10 32 40 72 28 93 41 98 98 78 94 22 50 8 50 5 62 83/87 8 94 77	Loveall, Calvin, CB, Idaho, 1988 Lowry, Calvin, S, Penn State, 2006-07 Luck, Oliver, QB, West Virginia, 1982-86 Lumpkin, Ron, CB, Arizona State, 1975 Lundy, Dennis, RB, Northwestern, 1995 Lutui, Deuce, G, Southern California, 2012 Lyday, Allen, S, Nebraska, 1984-87 Lyles, Robert, LB, Texas Christian, 1984-90 Lynch, Corey, S, Appalachian State, 2013 Lyons, Pratt, DT/DE, Troy State (Ala.), 1997-98 Madsen, Lynn, DE, Washington, 1986 Maggs, Don, T/G, Tulane, 1986-92 Mahelona, Jesse, DT, Tennessee, 2006-07 Majors, Joe, DB, Florida State, 1960 Malast, Kevin, LB, Rutgers, 2011-12 Manning, Archie, QB, Mississippi, 1982-83 Maples, Bobby, C, Baylor, 1965-70 Marcol, Chester, K, Hillsdale, 1980 Marcontell, Ed, G, Lamar Tech, 1967 Mariani, Marc, WR, Montana, 2010-13, 2016 Mariota, Marcus, QB, Oregon, 2015-17 Marks, Sen'Derrick, DT, Auburn, 2009-12 Marshall, Rich, DT, Stephen F. Austin, 1967-68
31 55 22 90 59 62 58 73/72 71 4 34 71 27 86 18 6 50/52 50 27 41 57 46 95 30 30	Kaesviharn, Kevin, S, Augustana (S.D.), 2009 Kafentzis, Kurt, S, Hawaii*, 1987 Kassell, Brad, LB, N. Texas State, 2002-05 Kay, Bill, CB, Purdue, 1981-83 Kearse, Jevon, DE, Florida, 1999-2003, 2008-09 Keglar, Stanford, LB, Purdue, 2008-09 Kellemeyer, Doug, G, Brigham Young*, 1987 Kelley, Mike, C/G, Notre Dame, 1985-87 Kelly, Bob, DT, New Mexico State, 1961-64 Kelly, Dennis, T, Purdue, 2016-17 Kempf, Florian, K, Pennsylvania, 1982-84 Kendall, Chuck, S, UCLA, 1960 Kennard, Ken, DE, Angelo State, 1977-83 Kennedy, Mike, DB, Toledo, 1984 Kent, Joey, WR, Tennessee, 1997-99 Kerbow, Randy, WR, Rice, 1963-64 Kern, Brett, P, Toledo, 2009-17 Kidd, Billy, C, Houston, 1987 Killens, Terry, LB, Penn State, 1996-2000 Kinard, Terry, S, Clemson, 1990 Kinderman, Keith, RB, Florida State, 1965 Kiner, Steve, LB, Tennessee, 1974-78 King, Claude, RB, Houston, 1961 King, David, DE, Oklahoma, 2017 King, Eric, CB, Wake Forest, 2006-08 King, Kenny, RB, Oklahoma, 1979	12 37 10 32 40 72 28 93 41 98 98 78 94 22 50 8 50 5 62 83/87 8 94 77 58	Loveall, Calvin, CB, Idaho, 1988 Lowry, Calvin, S, Penn State, 2006-07 Luck, Oliver, QB, West Virginia, 1982-86 Lumpkin, Ron, CB, Arizona State, 1975 Lundy, Dennis, RB, Northwestern, 1995 Lutui, Deuce, G, Southern California, 2012 Lyday, Allen, S, Nebraska, 1984-87 Lyles, Robert, LB, Texas Christian, 1984-90 Lynch, Corey, S, Appalachian State, 2013 Lyons, Pratt, DT/DE, Troy State (Ala.), 1997-98 Madsen, Lynn, DE, Washington, 1986 Maggs, Don, T/G, Tulane, 1986-92 Mahelona, Jesse, DT, Tennessee, 2006-07 Majors, Joe, DB, Florida State, 1960 Malast, Kevin, LB, Rutgers, 2011-12 Manning, Archie, QB, Mississippi, 1982-83 Maples, Bobby, C, Baylor, 1965-70 Marcol, Chester, K, Hillsdale, 1980 Marcontell, Ed, G, Lamar Tech, 1967 Mariani, Marc, WR, Montana, 2010-13, 2016 Mariota, Marcus, QB, Oregon, 2015-17 Marks, Sen'Derrick, DT, Auburn, 2009-12 Marshall, Rich, DT, Stephen F. Austin, 1967-68 Marshall, Wilber, LB, Florida, 1993
31 55 22 90 59 62 58 73/72 71 4 34 71 27 86 18 6 50/52 50 27 41 57 46 95 30 30 88	Kaesviharn, Kevin, S, Augustana (S.D.), 2009 Kafentzis, Kurt, S, Hawaii*, 1987 Kassell, Brad, LB, N. Texas State, 2002-05 Kay, Bill, CB, Purdue, 1981-83 Kearse, Jevon, DE, Florida, 1999-2003, 2008-09 Keglar, Stanford, LB, Purdue, 2008-09 Kellemeyer, Doug, G, Brigham Young*, 1987 Kelley, Mike, C/G, Notre Dame, 1985-87 Kelly, Bob, DT, New Mexico State, 1961-64 Kelly, Dennis, T, Purdue, 2016-17 Kempf, Florian, K, Pennsylvania, 1982-84 Kendall, Chuck, S, UCLA, 1960 Kennard, Ken, DE, Angelo State, 1977-83 Kennedy, Mike, DB, Toledo, 1984 Kent, Joey, WR, Tennessee, 1997-99 Kerbow, Randy, WR, Rice, 1963-64 Kern, Brett, P, Toledo, 2009-17 Kidd, Billy, C, Houston, 1987 Killens, Terry, LB, Penn State, 1996-2000 Kinard, Terry, S, Clemson, 1990 Kinderman, Keith, RB, Florida State, 1965 Kiner, Steve, LB, Tennessee, 1974-78 King, Claude, RB, Houston, 1961 King, David, DE, Oklahoma, 2017 King, Eric, CB, Wake Forest, 2006-08 King, Kenny, RB, Oklahoma, 1979 Kinney, Erron, TE, Florida, 2000-06	12 37 10 32 40 72 28 93 41 98 98 78 94 22 50 8 50 5 62 83/87 8 94 77	Loveall, Calvin, CB, Idaho, 1988 Lowry, Calvin, S, Penn State, 2006-07 Luck, Oliver, QB, West Virginia, 1982-86 Lumpkin, Ron, CB, Arizona State, 1975 Lundy, Dennis, RB, Northwestern, 1995 Lutui, Deuce, G, Southern California, 2012 Lyday, Allen, S, Nebraska, 1984-87 Lyles, Robert, LB, Texas Christian, 1984-90 Lynch, Corey, S, Appalachian State, 2013 Lyons, Pratt, DT/DE, Troy State (Ala.), 1997-98 Madsen, Lynn, DE, Washington, 1986 Maggs, Don, T/G, Tulane, 1986-92 Mahelona, Jesse, DT, Tennessee, 2006-07 Majors, Joe, DB, Florida State, 1960 Malast, Kevin, LB, Rutgers, 2011-12 Manning, Archie, QB, Mississippi, 1982-83 Maples, Bobby, C, Baylor, 1965-70 Marcol, Chester, K, Hillsdale, 1980 Marcontell, Ed, G, Lamar Tech, 1967 Mariani, Marc, WR, Montana, 2010-13, 2016 Mariota, Marcus, QB, Oregon, 2015-17 Marks, Sen'Derrick, DT, Auburn, 2009-12 Marshall, Rich, DT, Stephen F. Austin, 1967-68
31 55 22 90 59 62 58 73/72 71 4 34 71 27 86 18 6 50/52 50 27 41 57 46 95 30 30 88 89	Kaesviharn, Kevin, S, Augustana (S.D.), 2009 Kafentzis, Kurt, S, Hawaii*, 1987 Kassell, Brad, LB, N. Texas State, 2002-05 Kay, Bill, CB, Purdue, 1981-83 Kearse, Jevon, DE, Florida, 1999-2003, 2008-09 Keglar, Stanford, LB, Purdue, 2008-09 Kellemeyer, Doug, G, Brigham Young*, 1987 Kelley, Mike, C/G, Notre Dame, 1985-87 Kelly, Bob, DT, New Mexico State, 1961-64 Kelly, Dennis, T, Purdue, 2016-17 Kempf, Florian, K, Pennsylvania, 1982-84 Kendall, Chuck, S, UCLA, 1960 Kennard, Ken, DE, Angelo State, 1977-83 Kennedy, Mike, DB, Toledo, 1984 Kent, Joey, WR, Tennessee, 1997-99 Kerbow, Randy, WR, Rice, 1963-64 Kern, Brett, P, Toledo, 2009-17 Kidd, Billy, C, Houston, 1987 Killens, Terry, LB, Penn State, 1996-2000 Kinard, Terry, S, Clemson, 1990 Kinderman, Keith, RB, Florida State, 1965 Kiner, Steve, LB, Tennessee, 1974-78 King, Claude, RB, Houston, 1961 King, David, DE, Oklahoma, 2017 King, Eric, CB, Wake Forest, 2006-08 King, Kenny, RB, Oklahoma, 1979 Kinney, Erron, TE, Florida, 2000-06 Kinney, George, DE, Wylie, 1965	12 37 10 32 40 72 28 93 41 98 98 78 94 22 50 8 50 5 62 83/87 8 94 77 58 94	Loveall, Calvin, CB, Idaho, 1988 Lowry, Calvin, S, Penn State, 2006-07 Luck, Oliver, QB, West Virginia, 1982-86 Lumpkin, Ron, CB, Arizona State, 1975 Lundy, Dennis, RB, Northwestern, 1995 Lutui, Deuce, G, Southern California, 2012 Lyday, Allen, S, Nebraska, 1984-87 Lyles, Robert, LB, Texas Christian, 1984-90 Lynch, Corey, S, Appalachian State, 2013 Lyons, Pratt, DT/DE, Troy State (Ala.), 1997-98 Madsen, Lynn, DE, Washington, 1986 Maggs, Don, T/G, Tulane, 1986-92 Mahelona, Jesse, DT, Tennessee, 2006-07 Majors, Joe, DB, Florida State, 1960 Malast, Kevin, LB, Rutgers, 2011-12 Manning, Archie, QB, Mississippi, 1982-83 Maples, Bobby, C, Baylor, 1965-70 Marcol, Chester, K, Hillsdale, 1980 Marcontell, Ed, G, Lamar Tech, 1967 Mariani, Marc, WR, Montana, 2010-13, 2016 Mariota, Marcus, QB, Oregon, 2015-17 Marks, Sen'Derrick, DT, Auburn, 2009-12 Marshall, Rich, DT, Stephen F. Austin, 1967-68 Marshall, Wilber, LB, Florida, 1993 Martin, Charles, DT, Livingston, 1987
31 55 22 90 59 62 58 73/72 71 4 34 71 27 86 18 6 50/52 50 27 41 57 46 95 30 30 88 89 79	Kaesviharn, Kevin, S, Augustana (S.D.), 2009 Kafentzis, Kurt, S, Hawaii*, 1987 Kassell, Brad, LB, N. Texas State, 2002-05 Kay, Bill, CB, Purdue, 1981-83 Kearse, Jevon, DE, Florida, 1999-2003, 2008-09 Keglar, Stanford, LB, Purdue, 2008-09 Keglar, Stanford, LB, Purdue, 2008-09 Kellemeyer, Doug, G, Brigham Young*, 1987 Kelley, Mike, C/G, Notre Dame, 1985-87 Kelly, Bob, DT, New Mexico State, 1961-64 Kelly, Dennis, T, Purdue, 2016-17 Kempf, Florian, K, Pennsylvania, 1982-84 Kendall, Chuck, S, UCLA, 1960 Kennard, Ken, DE, Angelo State, 1977-83 Kennedy, Mike, DB, Toledo, 1984 Kent, Joey, WR, Tennessee, 1997-99 Kerbow, Randy, WR, Rice, 1963-64 Kern, Brett, P, Toledo, 2009-17 Kidd, Billy, C, Houston, 1987 Killens, Terry, LB, Penn State, 1996-2000 Kinard, Terry, S, Clemson, 1990 Kinderman, Keith, RB, Florida State, 1965 Kiner, Steve, LB, Tennessee, 1974-78 King, Claude, RB, Houston, 1961 King, David, DE, Oklahoma, 2017 King, Eric, CB, Wake Forest, 2006-08 King, Kenny, RB, Oklahoma, 1979 Kinney, Erron, TE, Florida, 2000-06 Kinney, George, DE, Wylie, 1965 Kirk, Ernest, DE, Howard Payne, 1977	12 37 10 32 40 72 28 93 41 98 98 78 94 22 50 8 50 5 62 83/87 8 94 77 58 94 20	Loveall, Calvin, CB, Idaho, 1988 Lowry, Calvin, S, Penn State, 2006-07 Luck, Oliver, QB, West Virginia, 1982-86 Lumpkin, Ron, CB, Arizona State, 1975 Lundy, Dennis, RB, Northwestern, 1995 Lutui, Deuce, G, Southern California, 2012 Lyday, Allen, S, Nebraska, 1984-87 Lyles, Robert, LB, Texas Christian, 1984-90 Lynch, Corey, S, Appalachian State, 2013 Lyons, Pratt, DT/DE, Troy State (Ala.), 1997-98 Madsen, Lynn, DE, Washington, 1986 Maggs, Don, T/G, Tulane, 1986-92 Mahelona, Jesse, DT, Tennessee, 2006-07 Majors, Joe, DB, Florida State, 1960 Malast, Kevin, LB, Rutgers, 2011-12 Manning, Archie, QB, Mississippi, 1982-83 Maples, Bobby, C, Baylor, 1965-70 Marcol, Chester, K, Hillsdale, 1980 Marcontell, Ed, G, Lamar Tech, 1967 Mariani, Marc, WR, Montana, 2010-13, 2016 Mariota, Marcus, QB, Oregon, 2015-17 Marks, Sen'Derrick, DT, Auburn, 2009-12 Marshall, Rich, DT, Stephen F. Austin, 1967-68 Marshall, Wilber, LB, Florida, 1993 Martin, Charles, DT, Livingston, 1987 Martin, Emanuel, CB, Alabama State, 1993
31 55 22 90 59 62 58 73/72 71 4 34 71 27 86 18 6 50/52 50 27 41 57 46 95 30 30 88 89	Kaesviharn, Kevin, S, Augustana (S.D.), 2009 Kafentzis, Kurt, S, Hawaii*, 1987 Kassell, Brad, LB, N. Texas State, 2002-05 Kay, Bill, CB, Purdue, 1981-83 Kearse, Jevon, DE, Florida, 1999-2003, 2008-09 Keglar, Stanford, LB, Purdue, 2008-09 Kellemeyer, Doug, G, Brigham Young*, 1987 Kelley, Mike, C/G, Notre Dame, 1985-87 Kelly, Bob, DT, New Mexico State, 1961-64 Kelly, Dennis, T, Purdue, 2016-17 Kempf, Florian, K, Pennsylvania, 1982-84 Kendall, Chuck, S, UCLA, 1960 Kennard, Ken, DE, Angelo State, 1977-83 Kennedy, Mike, DB, Toledo, 1984 Kent, Joey, WR, Tennessee, 1997-99 Kerbow, Randy, WR, Rice, 1963-64 Kern, Brett, P, Toledo, 2009-17 Kidd, Billy, C, Houston, 1987 Killens, Terry, LB, Penn State, 1996-2000 Kinard, Terry, S, Clemson, 1990 Kinderman, Keith, RB, Florida State, 1965 Kiner, Steve, LB, Tennessee, 1974-78 King, Claude, RB, Houston, 1961 King, David, DE, Oklahoma, 2017 King, Eric, CB, Wake Forest, 2006-08 King, Kenny, RB, Oklahoma, 1979 Kinney, Erron, TE, Florida, 2000-06 Kinney, George, DE, Wylie, 1965	12 37 10 32 40 72 28 93 41 98 98 78 94 22 50 8 50 5 62 83/87 8 94 77 58 94 20 31/26	Loveall, Calvin, CB, Idaho, 1988 Lowry, Calvin, S, Penn State, 2006-07 Luck, Oliver, QB, West Virginia, 1982-86 Lumpkin, Ron, CB, Arizona State, 1975 Lundy, Dennis, RB, Northwestern, 1995 Lutui, Deuce, G, Southern California, 2012 Lyday, Allen, S, Nebraska, 1984-87 Lyles, Robert, LB, Texas Christian, 1984-90 Lynch, Corey, S, Appalachian State, 2013 Lyons, Pratt, DT/DE, Troy State (Ala.), 1997-98 Madsen, Lynn, DE, Washington, 1986 Maggs, Don, T/G, Tulane, 1986-92 Mahelona, Jesse, DT, Tennessee, 2006-07 Majors, Joe, DB, Florida State, 1960 Malast, Kevin, LB, Rutgers, 2011-12 Manning, Archie, QB, Mississippi, 1982-83 Maples, Bobby, C, Baylor, 1965-70 Marcol, Chester, K, Hillsdale, 1980 Marcontell, Ed, G, Lamar Tech, 1967 Mariani, Marc, WR, Montana, 2010-13, 2016 Mariota, Marcus, QB, Oregon, 2015-17 Marks, Sen'Derrick, DT, Auburn, 2009-12 Marshall, Rich, DT, Stephen F. Austin, 1967-68 Marshall, Wilber, LB, Florida, 1993 Martin, Charles, DT, Livingston, 1987 Martin, Emanuel, CB, Alabama State, 1993 Martin, Markelle, S, Oklahoma State, 2012-13
31 55 22 90 59 62 58 73/72 71 4 34 71 27 86 18 6 50/52 50 27 41 57 46 95 30 30 88 89 79 64	Kaesviharn, Kevin, S, Augustana (S.D.), 2009 Kafentzis, Kurt, S, Hawaii*, 1987 Kassell, Brad, LB, N. Texas State, 2002-05 Kay, Bill, CB, Purdue, 1981-83 Kearse, Jevon, DE, Florida, 1999-2003, 2008-09 Keglar, Stanford, LB, Purdue, 2008-09 Kellemeyer, Doug, G, Brigham Young*, 1987 Kelley, Mike, C/G, Notre Dame, 1985-87 Kelly, Bob, DT, New Mexico State, 1961-64 Kelly, Dennis, T, Purdue, 2016-17 Kempf, Florian, K, Pennsylvania, 1982-84 Kendall, Chuck, S, UCLA, 1960 Kennard, Ken, DE, Angelo State, 1977-83 Kennedy, Mike, DB, Toledo, 1984 Kent, Joey, WR, Tennessee, 1997-99 Kerbow, Randy, WR, Rice, 1963-64 Kern, Brett, P, Toledo, 2009-17 Kidd, Billy, C, Houston, 1987 Killens, Terry, LB, Penn State, 1996-2000 Kinard, Terry, S, Clemson, 1990 Kinderman, Keith, RB, Florida State, 1965 Kiner, Steve, LB, Tennessee, 1974-78 King, Claude, RB, Houston, 1961 King, David, DE, Oklahoma, 2017 King, Eric, CB, Wake Forest, 2006-08 King, Kenny, RB, Oklahoma, 1979 Kinney, Erron, TE, Florida, 2000-06 Kinney, George, DE, Wylie, 1965 Kirk, Ernest, DE, Howard Payne, 1977 Kline, Josh, G, Kent State, 2016-17	12 37 10 32 40 72 28 93 41 98 98 78 94 22 50 8 50 5 62 83/87 8 94 77 58 94 20 31/26 68	Loveall, Calvin, CB, Idaho, 1988 Lowry, Calvin, S, Penn State, 2006-07 Luck, Oliver, QB, West Virginia, 1982-86 Lumpkin, Ron, CB, Arizona State, 1975 Lundy, Dennis, RB, Northwestern, 1995 Lutui, Deuce, G, Southern California, 2012 Lyday, Allen, S, Nebraska, 1984-87 Lyles, Robert, LB, Texas Christian, 1984-90 Lynch, Corey, S, Appalachian State, 2013 Lyons, Pratt, DT/DE, Troy State (Ala.), 1997-98 Madsen, Lynn, DE, Washington, 1986 Maggs, Don, T/G, Tulane, 1986-92 Mahelona, Jesse, DT, Tennessee, 2006-07 Majors, Joe, DB, Florida State, 1960 Malast, Kevin, LB, Rutgers, 2011-12 Manning, Archie, QB, Mississippi, 1982-83 Maples, Bobby, C, Baylor, 1965-70 Marcol, Chester, K, Hillsdale, 1980 Marcontell, Ed, G, Lamar Tech, 1967 Mariani, Marc, WR, Montana, 2010-13, 2016 Mariota, Marcus, QB, Oregon, 2015-17 Marks, Sen'Derrick, DT, Auburn, 2009-12 Marshall, Rich, DT, Stephen F. Austin, 1967-68 Marshall, Wilber, LB, Florida, 1993 Martin, Charles, DT, Livingston, 1987 Martin, Emanuel, CB, Alabama State, 1993 Martin, Markelle, S, Oklahoma State, 2012-13 Martin, Matt, T, Kansas State, 2002-03
31 55 22 90 59 62 58 73/72 71 4 34 71 27 86 18 6 50/52 50 27 41 57 46 95 30 30 88 89 79 64 72	Kaesviharn, Kevin, S, Augustana (S.D.), 2009 Kafentzis, Kurt, S, Hawaii*, 1987 Kassell, Brad, LB, N. Texas State, 2002-05 Kay, Bill, CB, Purdue, 1981-83 Kearse, Jevon, DE, Florida, 1999-2003, 2008-09 Keglar, Stanford, LB, Purdue, 2008-09 Kellemeyer, Doug, G, Brigham Young*, 1987 Kelley, Mike, C/G, Notre Dame, 1985-87 Kelly, Bob, DT, New Mexico State, 1961-64 Kelly, Dennis, T, Purdue, 2016-17 Kempf, Florian, K, Pennsylvania, 1982-84 Kendall, Chuck, S, UCLA, 1960 Kennard, Ken, DE, Angelo State, 1977-83 Kennedy, Mike, DB, Toledo, 1984 Kent, Joey, WR, Tennessee, 1997-99 Kerbow, Randy, WR, Rice, 1963-64 Kern, Brett, P, Toledo, 2009-17 Kidd, Billy, C, Houston, 1987 Killens, Terry, LB, Penn State, 1996-2000 Kinard, Terry, S, Clemson, 1990 Kinderman, Keith, RB, Florida State, 1965 Kiner, Steve, LB, Tennessee, 1974-78 King, Claude, RB, Houston, 1961 King, David, DE, Oklahoma, 2017 King, Eric, CB, Wake Forest, 2006-08 King, Kenny, RB, Oklahoma, 1979 Kinney, Erron, TE, Florida, 2000-06 Kinney, George, DE, Wylle, 1965 Kirk, Ernest, DE, Howard Payne, 1977 Kline, Josh, G, Kent State, 2016-17 Klotz, Jack, T, Penn State, 1964	12 37 10 32 40 72 28 93 41 98 98 78 94 22 50 8 50 5 62 83/87 8 94 77 58 94 20 31/26	Loveall, Calvin, CB, Idaho, 1988 Lowry, Calvin, S, Penn State, 2006-07 Luck, Oliver, QB, West Virginia, 1982-86 Lumpkin, Ron, CB, Arizona State, 1975 Lundy, Dennis, RB, Northwestern, 1995 Lutui, Deuce, G, Southern California, 2012 Lyday, Allen, S, Nebraska, 1984-87 Lyles, Robert, LB, Texas Christian, 1984-90 Lynch, Corey, S, Appalachian State, 2013 Lyons, Pratt, DT/DE, Troy State (Ala.), 1997-98 Madsen, Lynn, DE, Washington, 1986 Maggs, Don, T/G, Tulane, 1986-92 Mahelona, Jesse, DT, Tennessee, 2006-07 Majors, Joe, DB, Florida State, 1960 Malast, Kevin, LB, Rutgers, 2011-12 Manning, Archie, QB, Mississippi, 1982-83 Maples, Bobby, C, Baylor, 1965-70 Marcol, Chester, K, Hillsdale, 1980 Marcontell, Ed, G, Lamar Tech, 1967 Mariani, Marc, WR, Montana, 2010-13, 2016 Mariota, Marcus, QB, Oregon, 2015-17 Marks, Sen'Derrick, DT, Auburn, 2009-12 Marshall, Rich, DT, Stephen F. Austin, 1967-68 Marshall, Wilber, LB, Florida, 1993 Martin, Charles, DT, Livingston, 1987 Martin, Emanuel, CB, Alabama State, 1993 Martin, Markelle, S, Oklahoma State, 2012-13
31 55 22 90 59 62 58 73/72 71 4 34 71 27 86 18 6 50/52 50 27 41 57 46 95 30 30 88 89 79 64 72 97	Kaesviharn, Kevin, S, Augustana (S.D.), 2009 Kafentzis, Kurt, S, Hawaii*, 1987 Kassell, Brad, LB, N. Texas State, 2002-05 Kay, Bill, CB, Purdue, 1981-83 Kearse, Jevon, DE, Florida, 1999-2003, 2008-09 Keglar, Stanford, LB, Purdue, 2008-09 Kellemeyer, Doug, G, Brigham Young*, 1987 Kelley, Mike, C/G, Notre Dame, 1985-87 Kelly, Bob, DT, New Mexico State, 1961-64 Kelly, Dennis, T, Purdue, 2016-17 Kempf, Florian, K, Pennsylvania, 1982-84 Kendall, Chuck, S, UCLA, 1960 Kennard, Ken, DE, Angelo State, 1977-83 Kennedy, Mike, DB, Toledo, 1984 Kent, Joey, WR, Tennessee, 1997-99 Kerbow, Randy, WR, Rice, 1963-64 Kern, Brett, P, Toledo, 2009-17 Kidd, Billy, C, Houston, 1987 Killens, Terry, LB, Penn State, 1996-2000 Kinard, Terry, S, Clemson, 1990 Kinderman, Keith, RB, Florida State, 1965 Kiner, Steve, LB, Tennessee, 1974-78 King, Claude, RB, Houston, 1961 King, David, DE, Oklahoma, 2017 King, Eric, CB, Wake Forest, 2006-08 King, Kenny, RB, Oklahoma, 1979 Kinney, Erron, TE, Florida, 2000-06 Kinney, George, DE, Wylie, 1965 Kirk, Ernest, DE, Howard Payne, 1977 Kline, Josh, G, Kent State, 2016-17 Klotz, Jack, T, Penn State, 1964 Klug, Karl, DT, lowa, 2011-17	12 37 10 32 40 72 28 93 41 98 98 78 94 22 50 8 50 5 62 83/87 8 94 77 58 94 20 31/26 68	Loveall, Calvin, CB, Idaho, 1988 Lowry, Calvin, S, Penn State, 2006-07 Luck, Oliver, QB, West Virginia, 1982-86 Lumpkin, Ron, CB, Arizona State, 1975 Lundy, Dennis, RB, Northwestern, 1995 Lutui, Deuce, G, Southern California, 2012 Lyday, Allen, S, Nebraska, 1984-87 Lyles, Robert, LB, Texas Christian, 1984-90 Lynch, Corey, S, Appalachian State, 2013 Lyons, Pratt, DT/DE, Troy State (Ala.), 1997-98 Madsen, Lynn, DE, Washington, 1986 Maggs, Don, T/G, Tulane, 1986-92 Mahelona, Jesse, DT, Tennessee, 2006-07 Majors, Joe, DB, Florida State, 1960 Malast, Kevin, LB, Rutgers, 2011-12 Manning, Archie, QB, Mississippi, 1982-83 Maples, Bobby, C, Baylor, 1965-70 Marcol, Chester, K, Hillsdale, 1980 Marcontell, Ed, G, Lamar Tech, 1967 Mariani, Marc, WR, Montana, 2010-13, 2016 Mariota, Marcus, QB, Oregon, 2015-17 Marks, Sen'Derrick, DT, Auburn, 2009-12 Marshall, Rich, DT, Stephen F. Austin, 1967-68 Marshall, Wilber, LB, Florida, 1993 Martin, Charles, DT, Livingston, 1987 Martin, Emanuel, CB, Alabama State, 1993 Martin, Markelle, S, Oklahoma State, 2012-13 Martin, Matt, T, Kansas State, 2002-03
31 55 22 90 59 62 58 73/72 71 4 34 71 27 86 18 6 50/52 50 27 41 57 46 95 30 30 88 89 79 64 72 97 21	Kaesviharn, Kevin, S, Augustana (S.D.), 2009 Kafentzis, Kurt, S, Hawaii*, 1987 Kassell, Brad, LB, N. Texas State, 2002-05 Kay, Bill, CB, Purdue, 1981-83 Kearse, Jevon, DE, Florida, 1999-2003, 2008-09 Keglar, Stanford, LB, Purdue, 2008-09 Kellemeyer, Doug, G, Brigham Young*, 1987 Kelley, Mike, C/G, Notre Dame, 1985-87 Kelly, Bob, DT, New Mexico State, 1961-64 Kelly, Dennis, T, Purdue, 2016-17 Kempf, Florian, K, Pennsylvania, 1982-84 Kendall, Chuck, S, UCLA, 1960 Kennard, Ken, DE, Angelo State, 1977-83 Kennedy, Mike, DB, Toledo, 1984 Kent, Joey, WR, Tennessee, 1997-99 Kerbow, Randy, WR, Rice, 1963-64 Kern, Brett, P, Toledo, 2009-17 Kidd, Billy, C, Houston, 1987 Killens, Terry, LB, Penn State, 1996-2000 Kinard, Terry, S, Clemson, 1990 Kinderman, Keith, RB, Florida State, 1965 Kiner, Steve, LB, Tennessee, 1974-78 King, Claude, RB, Houston, 1961 King, David, DE, Oklahoma, 2017 King, Eric, CB, Wake Forest, 2006-08 King, Kenny, RB, Oklahoma, 1979 Kinney, Erron, TE, Florida, 2000-06 Kinney, George, DE, Wylie, 1965 Kirk, Ernest, DE, Howard Payne, 1977 Kline, Josh, G, Kent State, 2016-17 Klotz, Jack, T, Penn State, 1964 Klug, Karl, DT, Iowa, 2011-17 Knight, Leander, S, Montclair State, 1990	12 37 10 32 40 72 28 93 41 98 98 98 98 50 5 62 83/87 8 94 77 58 94 77 58 94 20 31/26 68 93 56/51	Loveall, Calvin, CB, Idaho, 1988 Lowry, Calvin, S, Penn State, 2006-07 Luck, Oliver, QB, West Virginia, 1982-86 Lumpkin, Ron, CB, Arizona State, 1975 Lundy, Dennis, RB, Northwestern, 1995 Lutui, Deuce, G, Southern California, 2012 Lyday, Allen, S, Nebraska, 1984-87 Lyles, Robert, LB, Texas Christian, 1984-90 Lynch, Corey, S, Appalachian State, 2013 Lyons, Pratt, DT/DE, Troy State (Ala.), 1997-98 Madsen, Lynn, DE, Washington, 1986 Maggs, Don, T/G, Tulane, 1986-92 Mahelona, Jesse, DT, Tennessee, 2006-07 Majors, Joe, DB, Florida State, 1960 Malast, Kevin, LB, Rutgers, 2011-12 Manning, Archie, QB, Mississippi, 1982-83 Maples, Bobby, C, Baylor, 1965-70 Marcol, Chester, K, Hillsdale, 1980 Marcontell, Ed, G, Lamar Tech, 1967 Mariani, Marc, WR, Montana, 2010-13, 2016 Mariota, Marcus, QB, Oregon, 2015-17 Marks, Sen'Derrick, DT, Auburn, 2009-12 Marshall, Rich, DT, Stephen F. Austin, 1967-68 Marshall, Rich, DT, Stephen F. Austin, 1967-68 Marshall, Rich, DT, Livingston, 1987 Martin, Charles, DT, Livingston, 1987 Martin, Emanuel, CB, Alabama State, 1993 Martin, Markelle, S, Oklahoma State, 2012-13 Martin, Mike, DL, Michigan, 2012-15 Marts, Lonnie, LB, Tulane, 1997-98
31 55 22 90 59 62 58 73/72 71 4 34 71 27 86 18 6 50/52 50 27 41 57 46 95 30 30 88 89 79 64 72 97 21 25	Kaesviharn, Kevin, S, Augustana (S.D.), 2009 Kafentzis, Kurt, S, Hawaii*, 1987 Kassell, Brad, LB, N. Texas State, 2002-05 Kay, Bill, CB, Purdue, 1981-83 Kearse, Jevon, DE, Florida, 1999-2003, 2008-09 Keglar, Stanford, LB, Purdue, 2008-09 Kellemeyer, Doug, G, Brigham Young*, 1987 Kelley, Mike, C/G, Notre Dame, 1985-87 Kelly, Bob, DT, New Mexico State, 1961-64 Kelly, Dennis, T, Purdue, 2016-17 Kempf, Florian, K, Pennsylvania, 1982-84 Kendall, Chuck, S, UCLA, 1960 Kennard, Ken, DE, Angelo State, 1977-83 Kennedy, Mike, DB, Toledo, 1984 Kent, Joey, WR, Tennessee, 1997-99 Kerbow, Randy, WR, Rice, 1963-64 Kern, Brett, P, Toledo, 2009-17 Kidd, Billy, C, Houston, 1987 Killens, Terry, LB, Penn State, 1996-2000 Kinard, Terry, S, Clemson, 1990 Kinderman, Keith, RB, Florida State, 1965 Kiner, Steve, LB, Tennessee, 1974-78 King, Claude, RB, Houston, 1961 King, David, DE, Oklahoma, 2017 King, Eric, CB, Wake Forest, 2006-08 King, Kenny, RB, Oklahoma, 1979 Kinney, Erron, TE, Florida, 2000-06 Kinney, George, DE, Wylie, 1965 Kirk, Ernest, DE, Howard Payne, 1977 Kline, Josh, G, Kent State, 2016-17 Klotz, Jack, T, Penn State, 1964 Klug, Karl, DT, Iowa, 2011-17 Knight, Leander, S, Montclair State, 1990 Knoff, Kurt, DB, Kansas, 1977-78	12 37 10 32 40 72 28 93 41 98 98 78 94 22 50 8 50 5 62 83/87 8 94 77 58 94 20 31/26 68 93 56/51 82/85	Loveall, Calvin, CB, Idaho, 1988 Lowry, Calvin, S, Penn State, 2006-07 Luck, Oliver, QB, West Virginia, 1982-86 Lumpkin, Ron, CB, Arizona State, 1975 Lundy, Dennis, RB, Northwestern, 1995 Lutui, Deuce, G, Southern California, 2012 Lyday, Allen, S, Nebraska, 1984-87 Lyles, Robert, LB, Texas Christian, 1984-90 Lynch, Corey, S, Appalachian State, 2013 Lyons, Pratt, DT/DE, Troy State (Ala.), 1997-98 Madsen, Lynn, DE, Washington, 1986 Maggs, Don, T/G, Tulane, 1986-92 Mahelona, Jesse, DT, Tennessee, 2006-07 Majors, Joe, DB, Florida State, 1960 Malast, Kevin, LB, Rutgers, 2011-12 Manning, Archie, QB, Mississippi, 1982-83 Maples, Bobby, C, Baylor, 1965-70 Marcol, Chester, K, Hillsdale, 1980 Marcontell, Ed, G, Lamar Tech, 1967 Mariani, Marc, WR, Montana, 2010-13, 2016 Mariota, Marcus, QB, Oregon, 2015-17 Marks, Sen'Derrick, DT, Auburn, 2009-12 Marshall, Rich, DT, Stephen F. Austin, 1967-68 Marshall, Wilber, LB, Florida, 1993 Martin, Charles, DT, Livingston, 1987 Martin, Emanuel, CB, Alabama State, 1993 Martin, Matkelle, S, Oklahoma State, 2012-13 Martin, Matt, T, Kansas State, 2002-03 Martin, Mike, DL, Michigan, 2012-15 Marts, Lonnie, LB, Tulane, 1997-98 Mason, Derrick, WR, Michigan State, 1997-2004
31 55 22 90 59 62 58 73/72 71 4 34 71 27 86 18 6 50/52 50 27 41 57 46 95 30 30 88 89 79 64 72 97 21	Kaesviharn, Kevin, S, Augustana (S.D.), 2009 Kafentzis, Kurt, S, Hawaii*, 1987 Kassell, Brad, LB, N. Texas State, 2002-05 Kay, Bill, CB, Purdue, 1981-83 Kearse, Jevon, DE, Florida, 1999-2003, 2008-09 Keglar, Stanford, LB, Purdue, 2008-09 Kellemeyer, Doug, G, Brigham Young*, 1987 Kelley, Mike, C/G, Notre Dame, 1985-87 Kelly, Bob, DT, New Mexico State, 1961-64 Kelly, Dennis, T, Purdue, 2016-17 Kempf, Florian, K, Pennsylvania, 1982-84 Kendall, Chuck, S, UCLA, 1960 Kennard, Ken, DE, Angelo State, 1977-83 Kennedy, Mike, DB, Toledo, 1984 Kent, Joey, WR, Tennessee, 1997-99 Kerbow, Randy, WR, Rice, 1963-64 Kern, Brett, P, Toledo, 2009-17 Kidd, Billy, C, Houston, 1987 Killens, Terry, LB, Penn State, 1996-2000 Kinard, Terry, S, Clemson, 1990 Kinderman, Keith, RB, Florida State, 1965 Kiner, Steve, LB, Tennessee, 1974-78 King, Claude, RB, Houston, 1961 King, David, DE, Oklahoma, 2017 King, Eric, CB, Wake Forest, 2006-08 King, Kenny, RB, Oklahoma, 1979 Kinney, Erron, TE, Florida, 2000-06 Kinney, George, DE, Wylie, 1965 Kirk, Ernest, DE, Howard Payne, 1977 Kline, Josh, G, Kent State, 2016-17 Klotz, Jack, T, Penn State, 1964 Klug, Karl, DT, Iowa, 2011-17 Knight, Leander, S, Montclair State, 1990	12 37 10 32 40 72 28 93 41 98 98 98 98 50 5 62 83/87 8 94 77 58 94 77 58 94 20 31/26 68 93 56/51	Loveall, Calvin, CB, Idaho, 1988 Lowry, Calvin, S, Penn State, 2006-07 Luck, Oliver, QB, West Virginia, 1982-86 Lumpkin, Ron, CB, Arizona State, 1975 Lundy, Dennis, RB, Northwestern, 1995 Lutui, Deuce, G, Southern California, 2012 Lyday, Allen, S, Nebraska, 1984-87 Lyles, Robert, LB, Texas Christian, 1984-90 Lynch, Corey, S, Appalachian State, 2013 Lyons, Pratt, DT/DE, Troy State (Ala.), 1997-98 Madsen, Lynn, DE, Washington, 1986 Maggs, Don, T/G, Tulane, 1986-92 Mahelona, Jesse, DT, Tennessee, 2006-07 Majors, Joe, DB, Florida State, 1960 Malast, Kevin, LB, Rutgers, 2011-12 Manning, Archie, QB, Mississippi, 1982-83 Maples, Bobby, C, Baylor, 1965-70 Marcol, Chester, K, Hillsdale, 1980 Marcontell, Ed, G, Lamar Tech, 1967 Mariani, Marc, WR, Montana, 2010-13, 2016 Mariota, Marcus, QB, Oregon, 2015-17 Marks, Sen'Derrick, DT, Auburn, 2009-12 Marshall, Rich, DT, Stephen F. Austin, 1967-68 Marshall, Wilber, LB, Florida, 1993 Martin, Charles, DT, Livingston, 1987 Martin, Emanuel, CB, Alabama State, 1993 Martin, Markelle, S, Oklahoma State, 2012-13 Martin, Matk, T, Kansas State, 2002-03 Martin, Mike, DL, Michigan, 2012-15 Marts, Lonnie, LB, Tulane, 1997-98

76	Mathews, Jason, T, Texas A&M, 1998-2004	22	Moore, Zeke, CB, Lincoln, 1967-77
74	Matthews, Bruce, G/C/T, Southern California, 1983-2001	76	Moran, Eric, T, Washington, 1984-86
60/61	Matthews, Kevin, C, Texas A&M, 2010-13	90/91	Morgan, Derrick, DE/OLB, Georgia Tech, 2010-17
18	Matthews, Rishard, WR, Nevada, 2016-17	67	Morgan, Karl, DT, UCLA, 1986
11	Matthews, Steve, QB, Memphis State, 1998	30	Moriarty, Larry, FB, Notre Dame, 1983-86
66	Matias, Josue, G/T, Florida State, 2016	6	Moroski, Mike, QB, California-Davis, 1985
78	Matuszak, John, DT, Tampa, 1973	28	Morris, Aric, S, Michigan State, 2000-02
55	Mauck, Carl, C, Southern Illinois, 1975-81	50	Morris, Dennit, LB, Oklahoma, 1960-61
8	Mauck, Matt, QB, Louisiana State, 2005	78	Morrison, Ron, T, New Mexico, 1960
68	Mawae, Kevin, C, Louisiana State, 2006-09	11	Moseley, Mark, K, Stephen F. Austin, 1971-72
42	Maxwell, Tommy, S, Texas A&M, 1974	84	Moss, Randy, WR, Marshall, 2010
77	Mayes, Ben, DT, Drake, 1969	83	Moulds, Eric, WR, Mississippi State, 2007
80	Mayo, Ron, TE, Morgan State, 1973	53	Mount, Deiontrez, LB, Louisville, 2015
86	Mays, Damon, WR, Missouri, 1992-93	29	Mouton, Ryan, CB, Hawaii, 2009-12
81	McAddley, Jason, WR, Alabama, 2004	87	Mrosko, Bob, TE, Penn State, 1989
16/10	McBride, Tre, WR, William & Mary, 2015-16	28	Muhammad, Khalfani, RB, California, 2017
23	McCain, Brice, CB, Utah, 2016-17	89	Mulligan, Matthew, TE, Maine, 2014
60	McCanless, Jim, G, Clemson, 1960	80	Mullins, Eric, WR, Stanford, 1984-85
78	McCants, Keith, DE, Alabama, 1993-94	63	Munchak, Mike, G, Penn State, 1982-93
86/19	McCareins, Justin, WR, Northern Illinois, 2001-03, 2008	50	Murdock, Guy, C, Michigan, 1972
52	McCarthy, Colin, LB, Miami, 2011-14	15	Murdock, O.J., WR, Fort Hays State, 2011
89	McCloskey, Mike, TE, Penn State, 1983-85	56	Murphy, Mike, LB, S.W. Missouri State, 1979
22	McCluster, Dexter, RB, Mississippi, 2014-15	29	Murray, DeMarco, RB, Oklahoma, 2016-17
71	McCollum, Bubba, DT, Kentucky, 1974	77	Musgrove, Spain, DT, Utah State, 1970
59	McConnell, Brian, LB, Michigan, 1973	32	Myers, Bobby, S, Wisconsin, 2000-02
30	McCourty, Jason, CB, Rutgers, 2009-16		
28	McCullough, George, CB, Baylor, 1997-99		<u>N</u>
62	McDaniel, Wahoo, LB, Oklahoma, 1960	57	Nande, Terna, LB, Miami (Ohio), 2006
84	McDole, Ron, DE, Nebraska, 1962	14	Naponic, Bob, QB, Illinois, 1970
31	McDonald, Keith, WR, San Jose State*, 1987	42	Nash, Damien, RB, Missouri, 2005
25	McDowell, Bubba, S, Miami (Fla.), 1989-94	48	Natkin, Brian, TE, Texas El-Paso, 2001
64	McFadin, Bud, DT, Texas, 1964-65	41	Neal, Lorenzo, FB, Fresno State, 1999-00
42	McGarrahan, Scott, S, New Mexico, 2003-04	6	Nedney, Joe, K, San Jose State, 2001-04
95	McGhee, Kanavis, DE, Colorado, 1995	46	Neighbors, Connor, FB, Louisiana State, 2015
87	McKeehan, James, TE, Texas A&M, 1995-97	75	Neil, Kenny, DE, Iowa State*, 1987
81	McLeod, Bob, TE, Abilene Christian, 1961-65	22	Nelson, Benny, S, Alabama, 1964
26	McMillian, Audray, CB, Houston, 1985-87	83	Nery, Ron, DE, Kansas State, 1963
9	McNair, Steve, QB, Alcorn State, 1995-2005	26/27	Newsom, Tony, CB, Stephen F. Austin, 1987
37/48	McNair, Todd, RB/FB, Temple, 1994-95	46	Nicholson, Oliver, LB, Texas Southern, 1975
89	McNeil, Gerald, WR, Baylor, 1990	23	Nickey, Donnie, S, Ohio State, 2003-10
86	McNeil, Clifton, WR, Grambling, 1973	14	Nielsen, Gifford, QB, Brigham Young, 1978-83
6	McPherson, Don, QB, Syracuse, 1990	14	Nix, Kent, QB, Texas Christian, 1972
72	McQuistan, Pat, G/T, Weber State, 2013	64	Norgard, Erik, C/G, Colorado, 1990-98
51	McRath, Gerald, LB, Southern Mississippi, 2009-12	43	Norton, Jim, S, Idaho, 1960-68
26	Meadows, Darryl, DB, Toledo, 1983-84	93	Nunley, Jeremy, DE, Alabama, 1994-95
91	Meads, Johnny, LB, Nicholls State, 1984-92		
84	Meier, Shad, TE, Kansas State, 2001-04		0
74/75	Meredith, Dudley, DT, Lamar Tech, 1963, 1968	E4	Ochi Vieter Ol B. Stony Brook 2017
79	Meredith, Jamon, T, South Carolina, 2014-15	51	Ochi, Victor, OLB, Stony Brook, 2017
29/12/19		98	Odom, Antwan, DE, Alabama, 2004-07
7 54	Mettenberger, Zach, QB, Louisiana State, 2014-15 Meyer, John, LB, Notre Dame, 1966-67	52 14	Odom, Sammy, LB, N.W. Louisiana, 1964 O'Donnell, Neil, QB, Maryland, 1999-03
			Oher, Michael, T. Mississippi, 2014
77 76	Michael, Rich, T, Ohio State, 1960-66 Mikolas, Doug, NT, Portland State, 1988	72 23	Okotcha, Bennett, CB, Texas-San Antonio, 2016
76 84	Miller, Bill, DT, New Mexico Highlands, 1962	23 37	Olerich, Dave, LB, San Francisco, 1971
66	Miller, Clay, T, Michigan*, 1987	37 39	Oliver, Hubert, FB, Arizona, 1986
71		69	
4	Miller, Fred, T, Baylor, 2000-04 Miller, Josh, P, Arizona, 2007-08	75	Olsen, Eric, G/C, Notre Dame, 2014 Olson, Benji, G, Washington, 1998-2007
62	Miller, Ralph, G, Alabama State, 1972-73	45	Onesti, Larry, LB, Northwestern, 1962-65
48/35/55		98	· · · · · · · · · · · · · · · · · · ·
46/35/55	Mills, John Henry, TE/LB, Wake Forest, 1993-96 Milstead, Charles, QB, Texas A&M, 1960-61	96 26	Orakpo, Brian, LB, Texas, 2015-17 Orlando, Bo, S, West Virginia, 1990-94
89	Miotke, Frank, WR, Grand Valley State, 1991	26 85	Orr, Jonathan, WR, Wisconsin, 2006
30	Mitchell, Donald, CB, Southern Methodist, 1999-2002	67	Otto, Bob, DE, Idaho State*, 1987
41	Mitchell, Leroy, CB, Texas Southern, 1969-70	66	Otto, Mike, T, Purdue, 2007-13
97	Mix, Bryant, DT, Alcorn State, 1996-97	40	Ours, Wes, FB, West Virginia, 2001
56	Moch, Dontay, OLB, Nevada, 2014	71	Owens, Joe, DE, Alcorn State, 1976
94	Montgomery, Glenn, DT, Houston, 1989-95	' '	5.15116, 000, DE, Alloont Olato, 1970
9	Montgomery, Greg, P, Michigan State, 1988-93		D
24	Montgomery, Mike, WR, Kansas State, 1974		<u>P</u>
1	Moon, Warren, QB, Washington, 1984-93	62	Page, Craig, C, Georgia Tech, 1999
42	Mooney, Collin, FB, Army, 2012-13	5	Palmer, Jordan, QB, Texas-El Paso, 2014
32	Moore, Ricky, FB, Alabama*, 1987	50	Palmer, Nate, LB, Illinois State, 2016-17
		74	Parker, Willie, DT, Arkansas AM&N, 1967-70

20	Parks, Billy, WR, Cal State-Long Beach, 1973-75	30	Rieves, Charles, LB, Houston, 1964
83	Parks, Dave, WR, Texas Tech, 1973	37/28	Riggs, Cody, CB, Notre Dame, 2015-16
89	Parks, Jeff, TE, Auburn, 1986-87	53	Riley, Avon, LB, UCLA, 1981-86
30	Parrish, Bernie, CB, Florida, 1966	46/35	Riley, Curtis, CB, Fresno State, 2015-17
18	Parsley, Cliff, P, Oklahoma State, 1977-82	21	Ringer, Javon, RB, Michigan State, 2009-12
7	Pastorini, Dan, QB, Santa Clara, 1971-79	16	Ritchey, James, QB, Stephen F. Austin, 1996
33	Payton, Jarrett, RB, Miami (Fla.), 2005	85	Roaches, Carl, KR, Texas A&M, 1980-84
79	Patu, Saul, DT, Oregon, 2001	46/80	Roan, Michael, TE, Wisconsin, 1995-99
44	Peacock, Johnny, S, Houston, 1969-70	90	Roberson, James, DE, Florida State, 1996-98
35	Pearman, Alvin, RB, Virginia, 2009	56	Roberts, Guy, LB, Maryland, 1972-75
10	Pease, Brent, QB, Montana, 1987-88	68	Roberts, Tim, DT, Southern Mississippi, 1992-94
72	Peguese, Willis, DE, Miami (Fla.), 1990-92	73	Robertson, Bob, T, Illinois, 1968
32	Pellerin, Micah, DB, Hampton, 2013	31	Robertson, Marcus, S, Iowa State, 1991-2000
52	Pennison, Jay, C, Nicholls State, 1986-90	50/55	Robinson, Eddie, LB, Alabama State, 1992-95, 1998-2001
64	Perkins, Willis, G, Texas Southern, 1961, 1963	18	Robinson, Paul, RB, Arizona, 1972-73
32	Perry, Vernon, S, Jackson State, 1979-82	37	Robinson, Rafael, S, Wisconsin, 1996
56	Perlo, Phil, G, Maryland, 1960	82	Roby, Courtney, WR, Indiana, 2005-06
69	Petersmark, Brett, C, Eastern Michigan*, 1987	7	Roby, Reggie, P, Iowa, 1996-97
85	Petrowski, Jamie, TE, Indiana State, 2007	34	Rodgers, Willie, RB, Kentucky State, 1972-75
67	Petrus, Mitch, G, Arkansas, 2012	61	Rodriguez, Joel, C, Miami (Fla.), 2005
77	Pettyjohn, Barry, T, Pittsburgh, 1987	21	Rolle, Samari, CB, Florida State, 1998-2004
35	Phenix, Perry, S, Southern Mississippi, 1998-2001	55	Romano, Jim, C, Penn State, 1984-86
58	Phillips, Shaun, OLB, Purdue, 2014	71	Roos, Michael, T, Eastern Washington, 2005-14
61	Phillips, Wes, T, Lenoir Rhyne, 1979	58	Rossovich, Tim, LB, Southern California, 1976
86	Pickens, Carl, WR, Tennessee, 2000	33/30	Rozier, Mike, RB, Nebraska, 1985-90
61	Pilgrim, Evan, G, Brigham Young, 1998	87	Rucker, Conrad, TE, Southern, 1978-79
69/71	Piller, Zach, G, Florida, 1999-2006	77	Rudolph, Council, DE, Kentucky State, 1972
20	Pinkett, Allen, RB, Notre Dame, 1986-91	69	Runyan, Jon, T, Michigan, 1996-99
92	Pitoitua, Ropati, DE, Washington State, 2013-15	55	
			Rushing, Marion, LB, Southern Illinois, 1968
53	Pitts, Hugh, C, Texas Christian, 1960	86/85	Russell, Derek, WR, Arkansas, 1995-97
31	Pollard, Bernard, S, Purdue, 2013-14	55	Ruud, Barrett, LB, Nebraska, 2011
88	Poole, Bob, TE, Clemson, 1966-67	26	Ryan, Logan, CB, Rutgers, 2017
39	Poole, Larry, RB, Kent State, 1978		
38	Poole, Tyrone, CB, Fort Valley State, 2008		0
44	Porter, Daryl, S, Boston College, 2001		<u>S</u>
61	Portis, Marico, G, Alabama, 2004	95	Salave'a, Joe, DT, Arizona, 1998-2001
01	Fortis, Marico, G. Alabama, 2004	70	0-1 H T O-1 D11 4000 00
0	Boot Dialeia DD Hauston 4074	73	Salem, Harvey, T, Cal-Berkeley, 1983-86
2	Post, Dickie, RB, Houston, 1971		
73	Poutasi, Jeremiah, G/T, Utah, 2015	91/73	Sampson, Greg, DE/T, Stanford, 1972-78
		91/73 81/18	Sampson, Greg, DE/T, Stanford, 1972-78 Sanders, Chris, WR, Ohio State, 1995-2002
73	Poutasi, Jeremiah, G/T, Utah, 2015	91/73 81/18 73	Sampson, Greg, DE/T, Stanford, 1972-78 Sanders, Chris, WR, Ohio State, 1995-2002 Sanderson, Scott, T, Washington State, 1997-2000
73 14	Poutasi, Jeremiah, G/T, Utah, 2015 Preston, Michael, WR, Heidelberg, 2012-13	91/73 81/18 73 40	Sampson, Greg, DE/T, Stanford, 1972-78 Sanders, Chris, WR, Ohio State, 1995-2002 Sanderson, Scott, T, Washington State, 1997-2000 Sandy, Justin, S, Northern Iowa, 2004-05
73 14 84	Poutasi, Jeremiah, G/T, Utah, 2015 Preston, Michael, WR, Heidelberg, 2012-13 Preston, Roell, WR, Mississippi, 1999	91/73 81/18 73 40 20	Sampson, Greg, DE/T, Stanford, 1972-78 Sanders, Chris, WR, Ohio State, 1995-2002 Sanderson, Scott, T, Washington State, 1997-2000 Sandy, Justin, S, Northern Iowa, 2004-05 Sankey, Bishop, RB, Washington, 2014-15
73 14 84	Poutasi, Jeremiah, G/T, Utah, 2015 Preston, Michael, WR, Heidelberg, 2012-13 Preston, Roell, WR, Mississippi, 1999	91/73 81/18 73 40 20 64	Sampson, Greg, DE/T, Stanford, 1972-78 Sanders, Chris, WR, Ohio State, 1995-2002 Sanderson, Scott, T, Washington State, 1997-2000 Sandy, Justin, S, Northern Iowa, 2004-05 Sankey, Bishop, RB, Washington, 2014-15 Saul, Ron, G, Michigan State, 1970-75
73 14 84	Poutasi, Jeremiah, G/T, Utah, 2015 Preston, Michael, WR, Heidelberg, 2012-13 Preston, Roell, WR, Mississippi, 1999 Pritchard, Ron, LB, Arizona State, 1969-72	91/73 81/18 73 40 20	Sampson, Greg, DE/T, Stanford, 1972-78 Sanders, Chris, WR, Ohio State, 1995-2002 Sanderson, Scott, T, Washington State, 1997-2000 Sandy, Justin, S, Northern Iowa, 2004-05 Sankey, Bishop, RB, Washington, 2014-15 Saul, Ron, G, Michigan State, 1970-75 Savage, Josh, DE, Utah, 2006
73 14 84	Poutasi, Jeremiah, G/T, Utah, 2015 Preston, Michael, WR, Heidelberg, 2012-13 Preston, Roell, WR, Mississippi, 1999	91/73 81/18 73 40 20 64	Sampson, Greg, DE/T, Stanford, 1972-78 Sanders, Chris, WR, Ohio State, 1995-2002 Sanderson, Scott, T, Washington State, 1997-2000 Sandy, Justin, S, Northern Iowa, 2004-05 Sankey, Bishop, RB, Washington, 2014-15 Saul, Ron, G, Michigan State, 1970-75
73 14 84 58	Poutasi, Jeremiah, G/T, Utah, 2015 Preston, Michael, WR, Heidelberg, 2012-13 Preston, Roell, WR, Mississippi, 1999 Pritchard, Ron, LB, Arizona State, 1969-72	91/73 81/18 73 40 20 64 95 81	Sampson, Greg, DE/T, Stanford, 1972-78 Sanders, Chris, WR, Ohio State, 1995-2002 Sanderson, Scott, T, Washington State, 1997-2000 Sandy, Justin, S, Northern Iowa, 2004-05 Sankey, Bishop, RB, Washington, 2014-15 Saul, Ron, G, Michigan State, 1970-75 Savage, Josh, DE, Utah, 2006 Sawyer, John, TE, Southern Mississippi, 1975-76
73 14 84 58	Poutasi, Jeremiah, G/T, Utah, 2015 Preston, Michael, WR, Heidelberg, 2012-13 Preston, Roell, WR, Mississippi, 1999 Pritchard, Ron, LB, Arizona State, 1969-72 Queen, Jeff, TE, Morgan State, 1974	91/73 81/18 73 40 20 64 95 81	Sampson, Greg, DE/T, Stanford, 1972-78 Sanders, Chris, WR, Ohio State, 1995-2002 Sanderson, Scott, T, Washington State, 1997-2000 Sandy, Justin, S, Northern Iowa, 2004-05 Sankey, Bishop, RB, Washington, 2014-15 Saul, Ron, G, Michigan State, 1970-75 Savage, Josh, DE, Utah, 2006 Sawyer, John, TE, Southern Mississippi, 1975-76 Scaife, Bo, TE, Texas, 2005-10
73 14 84 58	Poutasi, Jeremiah, G/T, Utah, 2015 Preston, Michael, WR, Heidelberg, 2012-13 Preston, Roell, WR, Mississippi, 1999 Pritchard, Ron, LB, Arizona State, 1969-72	91/73 81/18 73 40 20 64 95 81 80 57	Sampson, Greg, DE/T, Stanford, 1972-78 Sanders, Chris, WR, Ohio State, 1995-2002 Sanderson, Scott, T, Washington State, 1997-2000 Sandy, Justin, S, Northern Iowa, 2004-05 Sankey, Bishop, RB, Washington, 2014-15 Saul, Ron, G, Michigan State, 1970-75 Savage, Josh, DE, Utah, 2006 Sawyer, John, TE, Southern Mississippi, 1975-76 Scaife, Bo, TE, Texas, 2005-10 Scanlon, Rich, LB, Syracuse, 2007
73 14 84 58	Poutasi, Jeremiah, G/T, Utah, 2015 Preston, Michael, WR, Heidelberg, 2012-13 Preston, Roell, WR, Mississippi, 1999 Pritchard, Ron, LB, Arizona State, 1969-72 Queen, Jeff, TE, Morgan State, 1974 Quinn, Steve, C, Notre Dame, 1968	91/73 81/18 73 40 20 64 95 81 80 57 81	Sampson, Greg, DE/T, Stanford, 1972-78 Sanders, Chris, WR, Ohio State, 1995-2002 Sanderson, Scott, T, Washington State, 1997-2000 Sandy, Justin, S, Northern Iowa, 2004-05 Sankey, Bishop, RB, Washington, 2014-15 Saul, Ron, G, Michigan State, 1970-75 Savage, Josh, DE, Utah, 2006 Sawyer, John, TE, Southern Mississippi, 1975-76 Scaife, Bo, TE, Texas, 2005-10 Scanlon, Rich, LB, Syracuse, 2007 Schifino, Jake, WR, Akron, 2002-04
73 14 84 58	Poutasi, Jeremiah, G/T, Utah, 2015 Preston, Michael, WR, Heidelberg, 2012-13 Preston, Roell, WR, Mississippi, 1999 Pritchard, Ron, LB, Arizona State, 1969-72 Queen, Jeff, TE, Morgan State, 1974	91/73 81/18 73 40 20 64 95 81 80 57 81 35	Sampson, Greg, DE/T, Stanford, 1972-78 Sanders, Chris, WR, Ohio State, 1995-2002 Sanderson, Scott, T, Washington State, 1997-2000 Sandy, Justin, S, Northern Iowa, 2004-05 Sankey, Bishop, RB, Washington, 2014-15 Saul, Ron, G, Michigan State, 1970-75 Savage, Josh, DE, Utah, 2006 Sawyer, John, TE, Southern Mississippi, 1975-76 Scaife, Bo, TE, Texas, 2005-10 Scanlon, Rich, LB, Syracuse, 2007 Schifino, Jake, WR, Akron, 2002-04 Schillinger, Shann, S, Montana, 2013
73 14 84 58 46 54	Poutasi, Jeremiah, G/T, Utah, 2015 Preston, Michael, WR, Heidelberg, 2012-13 Preston, Roell, WR, Mississippi, 1999 Pritchard, Ron, LB, Arizona State, 1969-72 Queen, Jeff, TE, Morgan State, 1974 Quinn, Steve, C, Notre Dame, 1968	91/73 81/18 73 40 20 64 95 81 80 57 81 35 52	Sampson, Greg, DE/T, Stanford, 1972-78 Sanders, Chris, WR, Ohio State, 1995-2002 Sanderson, Scott, T, Washington State, 1997-2000 Sandy, Justin, S, Northern Iowa, 2004-05 Sankey, Bishop, RB, Washington, 2014-15 Saul, Ron, G, Michigan State, 1970-75 Savage, Josh, DE, Utah, 2006 Sawyer, John, TE, Southern Mississippi, 1975-76 Scaife, Bo, TE, Texas, 2005-10 Scanlon, Rich, LB, Syracuse, 2007 Schifino, Jake, WR, Akron, 2002-04 Schillinger, Shann, S, Montana, 2013 Schmidt, Bob, C, Minnesota, 1961-63
73 14 84 58 46 54	Poutasi, Jeremiah, G/T, Utah, 2015 Preston, Michael, WR, Heidelberg, 2012-13 Preston, Roell, WR, Mississippi, 1999 Pritchard, Ron, LB, Arizona State, 1969-72 Queen, Jeff, TE, Morgan State, 1974 Quinn, Steve, C, Notre Dame, 1968 Ramsey, Patrick, QB, Tulane, 2009	91/73 81/18 73 40 20 64 95 81 80 57 81 35 52 95	Sampson, Greg, DE/T, Stanford, 1972-78 Sanders, Chris, WR, Ohio State, 1995-2002 Sanderson, Scott, T, Washington State, 1997-2000 Sandy, Justin, S, Northern Iowa, 2004-05 Sankey, Bishop, RB, Washington, 2014-15 Saul, Ron, G, Michigan State, 1970-75 Savage, Josh, DE, Utah, 2006 Sawyer, John, TE, Southern Mississippi, 1975-76 Scaife, Bo, TE, Texas, 2005-10 Scanlon, Rich, LB, Syracuse, 2007 Schiffino, Jake, WR, Akron, 2002-04 Schillinger, Shann, S, Montana, 2013 Schmidt, Bob, C, Minnesota, 1961-63 Schobel, Bo, DE, Texas Christian, 2004-05
73 14 84 58 46 54	Poutasi, Jeremiah, G/T, Utah, 2015 Preston, Michael, WR, Heidelberg, 2012-13 Preston, Roell, WR, Mississippi, 1999 Pritchard, Ron, LB, Arizona State, 1969-72 Queen, Jeff, TE, Morgan State, 1974 Quinn, Steve, C, Notre Dame, 1968 Ramsey, Patrick, QB, Tulane, 2009 Randall, Marcus, S, Louisiana State, 2005	91/73 81/18 73 40 20 64 95 81 80 57 81 35 52 95 39	Sampson, Greg, DE/T, Stanford, 1972-78 Sanders, Chris, WR, Ohio State, 1995-2002 Sanderson, Scott, T, Washington State, 1997-2000 Sandy, Justin, S, Northern Iowa, 2004-05 Sankey, Bishop, RB, Washington, 2014-15 Saul, Ron, G, Michigan State, 1970-75 Savage, Josh, DE, Utah, 2006 Sawyer, John, TE, Southern Mississippi, 1975-76 Scaife, Bo, TE, Texas, 2005-10 Scanlon, Rich, LB, Syracuse, 2007 Schiffino, Jake, WR, Akron, 2002-04 Schillinger, Shann, S, Montana, 2013 Schmidt, Bob, C, Minnesota, 1961-63 Schobel, Bo, DE, Texas Christian, 2004-05 Schommer, Nick, S, North Dakota State, 2010
73 14 84 58 46 54 11 31 68	Poutasi, Jeremiah, G/T, Utah, 2015 Preston, Michael, WR, Heidelberg, 2012-13 Preston, Roell, WR, Mississippi, 1999 Pritchard, Ron, LB, Arizona State, 1969-72 Queen, Jeff, TE, Morgan State, 1974 Quinn, Steve, C, Notre Dame, 1968 Ramsey, Patrick, QB, Tulane, 2009 Randall, Marcus, S, Louisiana State, 2005 Randall, Tom, G, Iowa State, 1979	91/73 81/18 73 40 20 64 95 81 80 57 81 35 52 95	Sampson, Greg, DE/T, Stanford, 1972-78 Sanders, Chris, WR, Ohio State, 1995-2002 Sanderson, Scott, T, Washington State, 1997-2000 Sandy, Justin, S, Northern Iowa, 2004-05 Sankey, Bishop, RB, Washington, 2014-15 Saul, Ron, G, Michigan State, 1970-75 Savage, Josh, DE, Utah, 2006 Sawyer, John, TE, Southern Mississippi, 1975-76 Scaife, Bo, TE, Texas, 2005-10 Scanlon, Rich, LB, Syracuse, 2007 Schiffino, Jake, WR, Akron, 2002-04 Schillinger, Shann, S, Montana, 2013 Schmidt, Bob, C, Minnesota, 1961-63 Schobel, Bo, DE, Texas Christian, 2004-05
73 14 84 58 46 54 11 31 68 21	Poutasi, Jeremiah, G/T, Utah, 2015 Preston, Michael, WR, Heidelberg, 2012-13 Preston, Roell, WR, Mississippi, 1999 Pritchard, Ron, LB, Arizona State, 1969-72 Queen, Jeff, TE, Morgan State, 1974 Quinn, Steve, C, Notre Dame, 1968 Ramsey, Patrick, QB, Tulane, 2009 Randall, Marcus, S, Louisiana State, 2005 Randall, Tom, G, Iowa State, 1979 Randle, Tate, DB, Texas Tech, 1982	91/73 81/18 73 40 20 64 95 81 80 57 81 35 52 95 39	Sampson, Greg, DE/T, Stanford, 1972-78 Sanders, Chris, WR, Ohio State, 1995-2002 Sanderson, Scott, T, Washington State, 1997-2000 Sandy, Justin, S, Northern Iowa, 2004-05 Sankey, Bishop, RB, Washington, 2014-15 Saul, Ron, G, Michigan State, 1970-75 Savage, Josh, DE, Utah, 2006 Sawyer, John, TE, Southern Mississippi, 1975-76 Scaife, Bo, TE, Texas, 2005-10 Scanlon, Rich, LB, Syracuse, 2007 Schiffino, Jake, WR, Akron, 2002-04 Schillinger, Shann, S, Montana, 2013 Schmidt, Bob, C, Minnesota, 1961-63 Schobel, Bo, DE, Texas Christian, 2004-05 Schommer, Nick, S, North Dakota State, 2010
73 14 84 58 46 54 11 31 68 21 12	Poutasi, Jeremiah, G/T, Utah, 2015 Preston, Michael, WR, Heidelberg, 2012-13 Preston, Roell, WR, Mississippi, 1999 Pritchard, Ron, LB, Arizona State, 1969-72 Queen, Jeff, TE, Morgan State, 1974 Quinn, Steve, C, Notre Dame, 1968 Ramsey, Patrick, QB, Tulane, 2009 Randall, Marcus, S, Louisiana State, 2005 Randall, Tom, G, Iowa State, 1979 Randle, Tate, DB, Texas Tech, 1982 Ransom, Brian, QB, Tennessee State, 1983-84	91/73 81/18 73 40 20 64 95 81 80 57 81 35 52 95 39 62 31	Sampson, Greg, DE/T, Stanford, 1972-78 Sanders, Chris, WR, Ohio State, 1995-2002 Sanderson, Scott, T, Washington State, 1997-2000 Sandy, Justin, S, Northern Iowa, 2004-05 Sankey, Bishop, RB, Washington, 2014-15 Saul, Ron, G, Michigan State, 1970-75 Savage, Josh, DE, Utah, 2006 Sawyer, John, TE, Southern Mississippi, 1975-76 Scaife, Bo, TE, Texas, 2005-10 Scanlon, Rich, LB, Syracuse, 2007 Schiffino, Jake, WR, Akron, 2002-04 Schillinger, Shann, S, Montana, 2013 Schmidt, Bob, C, Minnesota, 1961-63 Schobel, Bo, DE, Texas Christian, 2004-05 Schommer, Nick, S, North Dakota State, 2010 Schuhmacher, John, G, Southern California, 78-85 Schulters, Lance, S, Hofstra, 2002-04
73 14 84 58 46 54 11 31 68 21 12 8	Poutasi, Jeremiah, G/T, Utah, 2015 Preston, Michael, WR, Heidelberg, 2012-13 Preston, Roell, WR, Mississippi, 1999 Pritchard, Ron, LB, Arizona State, 1969-72 Queen, Jeff, TE, Morgan State, 1974 Quinn, Steve, C, Notre Dame, 1968 Ramsey, Patrick, QB, Tulane, 2009 Randall, Marcus, S, Louisiana State, 2005 Randall, Tom, G, Iowa State, 1979 Randle, Tate, DB, Texas Tech, 1982 Ransom, Brian, QB, Tennessee State, 1983-84 Reaves, John, QB, Florida, 1981	91/73 81/18 73 40 20 64 95 81 80 57 81 35 52 95 39 62 31 75	Sampson, Greg, DE/T, Stanford, 1972-78 Sanders, Chris, WR, Ohio State, 1995-2002 Sanderson, Scott, T, Washington State, 1997-2000 Sandy, Justin, S, Northern Iowa, 2004-05 Sankey, Bishop, RB, Washington, 2014-15 Saul, Ron, G, Michigan State, 1970-75 Savage, Josh, DE, Utah, 2006 Sawyer, John, TE, Southern Mississippi, 1975-76 Scaife, Bo, TE, Texas, 2005-10 Scanlon, Rich, LB, Syracuse, 2007 Schifino, Jake, WR, Akron, 2002-04 Schillinger, Shann, S, Montana, 2013 Schmidt, Bob, C, Minnesota, 1961-63 Schobel, Bo, DE, Texas Christian, 2004-05 Schommer, Nick, S, North Dakota State, 2010 Schuhmacher, John, G, Southern California, 78-85 Schulters, Lance, S, Hofstra, 2002-04 Schultz, Bill, G, Southern California, 1994
73 14 84 58 46 54 11 31 68 21 12	Poutasi, Jeremiah, G/T, Utah, 2015 Preston, Michael, WR, Heidelberg, 2012-13 Preston, Roell, WR, Mississippi, 1999 Pritchard, Ron, LB, Arizona State, 1969-72 Queen, Jeff, TE, Morgan State, 1974 Quinn, Steve, C, Notre Dame, 1968 Ramsey, Patrick, QB, Tulane, 2009 Randall, Marcus, S, Louisiana State, 2005 Randall, Tom, G, Iowa State, 1979 Randle, Tate, DB, Texas Tech, 1982 Ransom, Brian, QB, Tennessee State, 1983-84	91/73 81/18 73 40 20 64 95 81 80 57 81 35 52 95 39 62 31 75 62	Sampson, Greg, DE/T, Stanford, 1972-78 Sanders, Chris, WR, Ohio State, 1995-2002 Sanderson, Scott, T, Washington State, 1997-2000 Sandy, Justin, S, Northern Iowa, 2004-05 Sankey, Bishop, RB, Washington, 2014-15 Saul, Ron, G, Michigan State, 1970-75 Savage, Josh, DE, Utah, 2006 Sawyer, John, TE, Southern Mississippi, 1975-76 Scaife, Bo, TE, Texas, 2005-10 Scanlon, Rich, LB, Syracuse, 2007 Schifino, Jake, WR, Akron, 2002-04 Schillinger, Shann, S, Montana, 2013 Schmidt, Bob, C, Minnesota, 1961-63 Schobel, Bo, DE, Texas Christian, 2004-05 Schommer, Nick, S, North Dakota State, 2010 Schuhmacher, John, G, Southern California, 78-85 Schulters, Lance, S, Hofstra, 2002-04 Schultz, Bill, G, Southern California, 1994 Schwenke, Brian, C, California, 2013-17
73 14 84 58 46 54 11 31 68 21 12 8	Poutasi, Jeremiah, G/T, Utah, 2015 Preston, Michael, WR, Heidelberg, 2012-13 Preston, Roell, WR, Mississippi, 1999 Pritchard, Ron, LB, Arizona State, 1969-72 Queen, Jeff, TE, Morgan State, 1974 Quinn, Steve, C, Notre Dame, 1968 Ramsey, Patrick, QB, Tulane, 2009 Randall, Marcus, S, Louisiana State, 2005 Randall, Tom, G, Iowa State, 1979 Randle, Tate, DB, Texas Tech, 1982 Ransom, Brian, QB, Tennessee State, 1983-84 Reaves, John, QB, Florida, 1981	91/73 81/18 73 40 20 64 95 81 80 57 81 35 52 95 39 62 31 75 62 78	Sampson, Greg, DE/T, Stanford, 1972-78 Sanders, Chris, WR, Ohio State, 1995-2002 Sanderson, Scott, T, Washington State, 1997-2000 Sandy, Justin, S, Northern Iowa, 2004-05 Sankey, Bishop, RB, Washington, 2014-15 Saul, Ron, G, Michigan State, 1970-75 Savage, Josh, DE, Utah, 2006 Sawyer, John, TE, Southern Mississippi, 1975-76 Scaife, Bo, TE, Texas, 2005-10 Scanlon, Rich, LB, Syracuse, 2007 Schifino, Jake, WR, Akron, 2002-04 Schillinger, Shann, S, Montana, 2013 Schobel, Bo, DE, Texas Christian, 2004-05 Schommer, Nick, S, North Dakota State, 2010 Schuhmacher, John, G, Southern California, 78-85 Schulters, Lance, S, Hofstra, 2002-04 Schultz, Bill, G, Southern California, 1994 Schwenke, Brian, C, California, 2013-17 Scott, DeQuincy, DE/DT, Southern Mississippi, 2006
73 14 84 58 46 54 11 31 68 21 12 8 89 66	Poutasi, Jeremiah, G/T, Utah, 2015 Preston, Michael, WR, Heidelberg, 2012-13 Preston, Roell, WR, Mississippi, 1999 Pritchard, Ron, LB, Arizona State, 1969-72 Queen, Jeff, TE, Morgan State, 1974 Quinn, Steve, C, Notre Dame, 1968 Ramsey, Patrick, QB, Tulane, 2009 Randall, Marcus, S, Louisiana State, 2005 Randall, Tom, G, Iowa State, 1979 Randle, Tate, DB, Texas Tech, 1982 Ransom, Brian, QB, Tennessee State, 1983-84 Reaves, John, QB, Florida, 1981 Reed, Alvin, TE, Prairie View, 1967-72 Reed, Leo, G, Colorado State, 1961	91/73 81/18 73 40 20 64 95 81 80 57 81 35 52 95 39 62 31 75 62 78 73	Sampson, Greg, DE/T, Stanford, 1972-78 Sanders, Chris, WR, Ohio State, 1995-2002 Sanderson, Scott, T, Washington State, 1997-2000 Sandy, Justin, S, Northern Iowa, 2004-05 Sankey, Bishop, RB, Washington, 2014-15 Saul, Ron, G, Michigan State, 1970-75 Savage, Josh, DE, Utah, 2006 Sawyer, John, TE, Southern Mississippi, 1975-76 Scaife, Bo, TE, Texas, 2005-10 Scanlon, Rich, LB, Syracuse, 2007 Schiflino, Jake, WR, Akron, 2002-04 Schillinger, Shann, S, Montana, 2013 Schmidt, Bob, C, Minnesota, 1961-63 Schobel, Bo, DE, Texas Christian, 2004-05 Schommer, Nick, S, North Dakota State, 2010 Schuhmacher, John, G, Southern California, 78-85 Schulters, Lance, S, Hofstra, 2002-04 Schultz, Bill, G, Southern California, 1994 Schwenke, Brian, C, California, 2013-17 Scott, DeQuincy, DE/DT, Southern Mississippi, 2006 Scott, Jake, G, Idaho, 2008-11
73 14 84 58 46 54 11 31 68 21 12 8 89 66 37/24	Poutasi, Jeremiah, G/T, Utah, 2015 Preston, Michael, WR, Heidelberg, 2012-13 Preston, Roell, WR, Mississippi, 1999 Pritchard, Ron, LB, Arizona State, 1969-72 Queen, Jeff, TE, Morgan State, 1974 Quinn, Steve, C, Notre Dame, 1968 Ramsey, Patrick, QB, Tulane, 2009 Randall, Marcus, S, Louisiana State, 2005 Randall, Tom, G, Iowa State, 1979 Randle, Tate, DB, Texas Tech, 1982 Ransom, Brian, QB, Tennessee State, 1983-84 Reaves, John, QB, Florida, 1981 Reed, Alvin, TE, Prairie View, 1967-72 Reed, Leo, G, Colorado State, 1961 Reed, Kalan, CB, Southern Mississippi, 2016-17	91/73 81/18 73 40 20 64 95 81 80 57 81 35 52 95 39 62 31 75 62 78 73 53	Sampson, Greg, DE/T, Stanford, 1972-78 Sanders, Chris, WR, Ohio State, 1995-2002 Sanderson, Scott, T, Washington State, 1997-2000 Sandy, Justin, S, Northern Iowa, 2004-05 Sankey, Bishop, RB, Washington, 2014-15 Saul, Ron, G, Michigan State, 1970-75 Savage, Josh, DE, Utah, 2006 Sawyer, John, TE, Southern Mississippi, 1975-76 Scaife, Bo, TE, Texas, 2005-10 Scanlon, Rich, LB, Syracuse, 2007 Schiflinger, Shann, S, Montana, 2013 Schmidt, Bob, C, Minnesota, 1961-63 Schobel, Bo, DE, Texas Christian, 2004-05 Schommer, Nick, S, North Dakota State, 2010 Schulters, Lance, S, Hofstra, 2002-04 Schultz, Bill, G, Southern California, 78-85 Schulters, Lance, S, Hofstra, 2002-04 Schultz, Bill, G, Southern California, 1994 Schwenke, Brian, C, California, 2013-17 Scott, DeQuincy, DE/DT, Southern Mississippi, 2006 Scott, Jake, G, Idaho, 2008-11 Seale, Eugene, LB, Lamar, 1987-92
73 14 84 58 46 54 11 31 68 21 12 8 89 66 37/24 60	Poutasi, Jeremiah, G/T, Utah, 2015 Preston, Michael, WR, Heidelberg, 2012-13 Preston, Roell, WR, Mississippi, 1999 Pritchard, Ron, LB, Arizona State, 1969-72 Queen, Jeff, TE, Morgan State, 1974 Quinn, Steve, C, Notre Dame, 1968 Ramsey, Patrick, QB, Tulane, 2009 Randall, Marcus, S, Louisiana State, 2005 Randall, Tom, G, Iowa State, 1979 Randle, Tate, DB, Texas Tech, 1982 Ransom, Brian, QB, Tennessee State, 1983-84 Reaves, John, QB, Florida, 1981 Reed, Alvin, TE, Prairie View, 1967-72 Reed, Leo, G, Colorado State, 1961 Reed, Kalan, CB, Southern Mississippi, 2016-17 Regner, Tom, G, Notre Dame, 1967-72	91/73 81/18 73 40 20 64 95 81 80 57 81 35 52 95 39 62 31 75 62 78 73 53 21	Sampson, Greg, DE/T, Stanford, 1972-78 Sanders, Chris, WR, Ohio State, 1995-2002 Sanderson, Scott, T, Washington State, 1997-2000 Sandy, Justin, S, Northern Iowa, 2004-05 Sankey, Bishop, RB, Washington, 2014-15 Saul, Ron, G, Michigan State, 1970-75 Savage, Josh, DE, Utah, 2006 Sawyer, John, TE, Southern Mississippi, 1975-76 Scaife, Bo, TE, Texas, 2005-10 Scanlon, Rich, LB, Syracuse, 2007 Schiflino, Jake, WR, Akron, 2002-04 Schillinger, Shann, S, Montana, 2013 Schmidt, Bob, C, Minnesota, 1961-63 Schobel, Bo, DE, Texas Christian, 2004-05 Schommer, Nick, S, North Dakota State, 2010 Schuhmacher, John, G, Southern California, 78-85 Schulters, Lance, S, Hofstra, 2002-04 Schultz, Bill, G, Southern California, 1994 Schwenke, Brian, C, California, 2013-17 Scott, DeQuincy, DE/DT, Southern Mississippi, 2006 Scott, Jake, G, Idaho, 2008-11
73 14 84 58 46 54 11 31 68 21 12 8 89 66 37/24 60 67	Poutasi, Jeremiah, G/T, Utah, 2015 Preston, Michael, WR, Heidelberg, 2012-13 Preston, Roell, WR, Mississippi, 1999 Pritchard, Ron, LB, Arizona State, 1969-72 Queen, Jeff, TE, Morgan State, 1974 Quinn, Steve, C, Notre Dame, 1968 Ramsey, Patrick, QB, Tulane, 2009 Randall, Marcus, S, Louisiana State, 2005 Randall, Tom, G, Iowa State, 1979 Randle, Tate, DB, Texas Tech, 1982 Ransom, Brian, QB, Tennessee State, 1983-84 Reaves, John, QB, Florida, 1981 Reed, Alvin, TE, Prairie View, 1967-72 Reed, Leo, G, Colorado State, 1961 Reed, Kalan, CB, Southern Mississippi, 2016-17 Regner, Tom, G, Notre Dame, 1967-72 Reid, Jim, T/G, Virginia, 1994-95	91/73 81/18 73 40 20 64 95 81 80 57 81 35 52 95 39 62 31 75 62 78 73 53	Sampson, Greg, DE/T, Stanford, 1972-78 Sanders, Chris, WR, Ohio State, 1995-2002 Sanderson, Scott, T, Washington State, 1997-2000 Sandy, Justin, S, Northern Iowa, 2004-05 Sankey, Bishop, RB, Washington, 2014-15 Saul, Ron, G, Michigan State, 1970-75 Savage, Josh, DE, Utah, 2006 Sawyer, John, TE, Southern Mississippi, 1975-76 Scaife, Bo, TE, Texas, 2005-10 Scanlon, Rich, LB, Syracuse, 2007 Schiflinger, Shann, S, Montana, 2013 Schmidt, Bob, C, Minnesota, 1961-63 Schobel, Bo, DE, Texas Christian, 2004-05 Schommer, Nick, S, North Dakota State, 2010 Schulters, Lance, S, Hofstra, 2002-04 Schultz, Bill, G, Southern California, 78-85 Schulters, Lance, S, Hofstra, 2002-04 Schultz, Bill, G, Southern California, 1994 Schwenke, Brian, C, California, 2013-17 Scott, DeQuincy, DE/DT, Southern Mississippi, 2006 Scott, Jake, G, Idaho, 2008-11 Seale, Eugene, LB, Lamar, 1987-92
73 14 84 58 46 54 11 31 68 21 12 8 89 66 37/24 60 67 64	Poutasi, Jeremiah, G/T, Utah, 2015 Preston, Michael, WR, Heidelberg, 2012-13 Preston, Roell, WR, Mississippi, 1999 Pritchard, Ron, LB, Arizona State, 1969-72 Queen, Jeff, TE, Morgan State, 1974 Quinn, Steve, C, Notre Dame, 1968 Ramsey, Patrick, QB, Tulane, 2009 Randall, Marcus, S, Louisiana State, 2005 Randall, Tom, G, Iowa State, 1979 Randle, Tate, DB, Texas Tech, 1982 Ransom, Brian, QB, Tennessee State, 1983-84 Reaves, John, QB, Florida, 1981 Reed, Alvin, TE, Prairie View, 1967-72 Reed, Leo, G, Colorado State, 1961 Reed, Kalan, CB, Southern Mississippi, 2016-17 Regner, Tom, G, Notre Dame, 1967-72 Reid, Jim, T/G, Virginia, 1994-95 Reihner, George, G, Penn State, 1977-80, '82	91/73 81/18 73 40 20 64 95 81 80 57 81 35 52 95 39 62 31 75 62 78 73 53 21	Sampson, Greg, DE/T, Stanford, 1972-78 Sanders, Chris, WR, Ohio State, 1995-2002 Sanderson, Scott, T, Washington State, 1997-2000 Sandy, Justin, S, Northern Iowa, 2004-05 Sankey, Bishop, RB, Washington, 2014-15 Saul, Ron, G, Michigan State, 1970-75 Savage, Josh, DE, Utah, 2006 Sawyer, John, TE, Southern Mississippi, 1975-76 Scaife, Bo, TE, Texas, 2005-10 Scanlon, Rich, LB, Syracuse, 2007 Schiflinger, Shann, S, Montana, 2013 Schmidt, Bob, C, Minnesota, 1961-63 Schobel, Bo, DE, Texas Christian, 2004-05 Schommer, Nick, S, North Dakota State, 2010 Schuhmacher, John, G, Southern California, 78-85 Schulters, Lance, S, Hofstra, 2002-04 Schultz, Bill, G, Southern California, 1994 Schwenke, Brian, C, California, 2013-17 Scott, DeQuincy, DE/DT, Southern Mississippi, 2006 Scott, Jake, G, Idaho, 2008-11 Seale, Eugene, LB, Lamar, 1987-92 Searcy, Da'Norris, S, North Carolina, 2015-17 Sensabaugh, Coty, CB, Clemson, 2012-15
73 14 84 58 46 54 11 31 68 21 12 8 89 66 37/24 60 67 64 37	Poutasi, Jeremiah, G/T, Utah, 2015 Preston, Michael, WR, Heidelberg, 2012-13 Preston, Roell, WR, Mississippi, 1999 Pritchard, Ron, LB, Arizona State, 1969-72 Queen, Jeff, TE, Morgan State, 1974 Quinn, Steve, C, Notre Dame, 1968 Ramsey, Patrick, QB, Tulane, 2009 Randall, Marcus, S, Louisiana State, 2005 Randall, Tom, G, Iowa State, 1979 Randle, Tate, DB, Texas Tech, 1982 Ransom, Brian, QB, Tennessee State, 1983-84 Reaves, John, QB, Florida, 1981 Reed, Alvin, TE, Prairie View, 1967-72 Reed, Leo, G, Colorado State, 1961 Reed, Kalan, CB, Southern Mississippi, 2016-17 Regner, Tom, G, Notre Dame, 1967-72 Reid, Jim, T/G, Virginia, 1994-95 Reihner, George, G, Penn State, 1977-80, '82 Reinfeldt, Mike, S, Wisconsin-Milwaukee, 1976-83	91/73 81/18 73 40 20 64 95 81 80 57 81 35 52 95 39 62 31 75 62 78 73 53 21 24 37/45	Sampson, Greg, DE/T, Stanford, 1972-78 Sanders, Chris, WR, Ohio State, 1995-2002 Sanderson, Scott, T, Washington State, 1997-2000 Sandy, Justin, S, Northern Iowa, 2004-05 Sankey, Bishop, RB, Washington, 2014-15 Saul, Ron, G, Michigan State, 1970-75 Savage, Josh, DE, Utah, 2006 Sawyer, John, TE, Southern Mississippi, 1975-76 Scaife, Bo, TE, Texas, 2005-10 Scanlon, Rich, LB, Syracuse, 2007 Schiflinger, Shann, S, Montana, 2013 Schmidt, Bob, C, Minnesota, 1961-63 Schobel, Bo, DE, Texas Christian, 2004-05 Schommer, Nick, S, North Dakota State, 2010 Schuhmacher, John, G, Southern California, 78-85 Schulters, Lance, S, Hofstra, 2002-04 Schultz, Bill, G, Southern California, 1994 Schwenke, Brian, C, California, 2013-17 Scott, DeQuincy, DE/DT, Southern Mississippi, 2006 Scott, Jake, G, Idaho, 2008-11 Seale, Eugene, LB, Lamar, 1987-92 Searcy, Da'Norris, S, North Carolina, 2015-17 Sensabaugh, Coty, CB, Clemson, 2012-15 Severson, Jeff, S, Cal State-Long Beach, 1973-74
73 14 84 58 46 54 11 31 68 21 12 8 89 66 37/24 60 67 64 37 82	Poutasi, Jeremiah, G/T, Utah, 2015 Preston, Michael, WR, Heidelberg, 2012-13 Preston, Roell, WR, Mississippi, 1999 Pritchard, Ron, LB, Arizona State, 1969-72 Queen, Jeff, TE, Morgan State, 1974 Quinn, Steve, C, Notre Dame, 1968 Ramsey, Patrick, QB, Tulane, 2009 Randall, Marcus, S, Louisiana State, 2005 Randall, Tom, G, Iowa State, 1979 Randle, Tate, DB, Texas Tech, 1982 Ransom, Brian, QB, Tennessee State, 1983-84 Reaves, John, QB, Florida, 1981 Reed, Alvin, TE, Prairie View, 1967-72 Reed, Leo, G, Colorado State, 1961 Reed, Kalan, CB, Southern Mississippi, 2016-17 Regner, Tom, G, Notre Dame, 1967-72 Reid, Jim, T/G, Virginia, 1994-95 Reihner, George, G, Penn State, 1977-80, '82 Reinfeldt, Mike, S, Wisconsin-Milwaukee, 1976-83 Renfro, Mike, WR, Texas Christian, 1978-83	91/73 81/18 73 40 20 64 95 81 80 57 81 35 52 95 39 62 31 75 62 78 73 53 21 24 37/45	Sampson, Greg, DE/T, Stanford, 1972-78 Sanders, Chris, WR, Ohio State, 1995-2002 Sanderson, Scott, T, Washington State, 1997-2000 Sandy, Justin, S, Northern Iowa, 2004-05 Sankey, Bishop, RB, Washington, 2014-15 Saul, Ron, G, Michigan State, 1970-75 Savage, Josh, DE, Utah, 2006 Sawyer, John, TE, Southern Mississippi, 1975-76 Scaife, Bo, TE, Texas, 2005-10 Scanlon, Rich, LB, Syracuse, 2007 Schiffino, Jake, WR, Akron, 2002-04 Schillinger, Shann, S, Montana, 2013 Schmidt, Bob, C, Minnesota, 1961-63 Schobel, Bo, DE, Texas Christian, 2004-05 Schommer, Nick, S, North Dakota State, 2010 Schuhmacher, John, G, Southern California, 78-85 Schulters, Lance, S, Hofstra, 2002-04 Schultz, Bill, G, Southern California, 1994 Schwenke, Brian, C, California, 2013-17 Scott, DeQuincy, DE/DT, Southern Mississippi, 2006 Scott, Jake, G, Idaho, 2008-11 Seale, Eugene, LB, Lamar, 1987-92 Searcy, Da'Norris, S, North Carolina, 2015-17 Sensabaugh, Coty, CB, Clemson, 2012-15 Severson, Jeff, S, Cal State-Long Beach, 1973-74 Sharpe, Tajaé, WR, Massachusetts, 2016-17
73 14 84 58 46 54 11 31 68 21 12 8 89 66 37/24 60 67 64 37 82 25	Poutasi, Jeremiah, G/T, Utah, 2015 Preston, Michael, WR, Heidelberg, 2012-13 Preston, Roell, WR, Mississippi, 1999 Pritchard, Ron, LB, Arizona State, 1969-72 Queen, Jeff, TE, Morgan State, 1974 Quinn, Steve, C, Notre Dame, 1968 Ramsey, Patrick, QB, Tulane, 2009 Randall, Marcus, S, Louisiana State, 2005 Randall, Tom, G, Iowa State, 1979 Randle, Tate, DB, Texas Tech, 1982 Ransom, Brian, QB, Tennessee State, 1983-84 Reaves, John, QB, Florida, 1981 Reed, Alvin, TE, Prairie View, 1967-72 Reed, Leo, G, Colorado State, 1961 Reed, Kalan, CB, Southern Mississippi, 2016-17 Regner, Tom, G, Notre Dame, 1967-72 Reid, Jim, T/G, Virginia, 1994-95 Reihner, George, G, Penn State, 1977-80, '82 Reinfeldt, Mike, S, Wisconsin-Milwaukee, 1976-83	91/73 81/18 73 40 20 64 95 81 80 57 81 35 52 95 39 62 31 75 62 78 73 53 21 24 37/45 19 59	Sampson, Greg, DE/T, Stanford, 1972-78 Sanders, Chris, WR, Ohio State, 1995-2002 Sanderson, Scott, T, Washington State, 1997-2000 Sandy, Justin, S, Northern Iowa, 2004-05 Sankey, Bishop, RB, Washington, 2014-15 Saul, Ron, G, Michigan State, 1970-75 Savage, Josh, DE, Utah, 2006 Sawyer, John, TE, Southern Mississippi, 1975-76 Scaife, Bo, TE, Texas, 2005-10 Scanlon, Rich, LB, Syracuse, 2007 Schiffino, Jake, WR, Akron, 2002-04 Schillinger, Shann, S, Montana, 2013 Schmidt, Bob, C, Minnesota, 1961-63 Schobel, Bo, DE, Texas Christian, 2004-05 Schommer, Nick, S, North Dakota State, 2010 Schuhmacher, John, G, Southern California, 78-85 Schulters, Lance, S, Hofstra, 2002-04 Schultz, Bill, G, Southern California, 1994 Schwenke, Brian, C, California, 2013-17 Scott, DeQuincy, DE/DT, Southern Mississippi, 2006 Scott, Jake, G, Idaho, 2008-11 Seale, Eugene, LB, Lamar, 1987-92 Searcy, Da'Norris, S, North Carolina, 2015-17 Sensabaugh, Coty, CB, Clemson, 2012-15 Severson, Jeff, S, Cal State-Long Beach, 1973-74 Sharpe, Tajaé, WR, Massachusetts, 2016-17 Shaw, Tim, LB, Penn State, 2010-12
73 14 84 58 46 54 11 31 68 21 12 8 89 66 37/24 60 67 64 37 82	Poutasi, Jeremiah, G/T, Utah, 2015 Preston, Michael, WR, Heidelberg, 2012-13 Preston, Roell, WR, Mississippi, 1999 Pritchard, Ron, LB, Arizona State, 1969-72 Queen, Jeff, TE, Morgan State, 1974 Quinn, Steve, C, Notre Dame, 1968 Ramsey, Patrick, QB, Tulane, 2009 Randall, Marcus, S, Louisiana State, 2005 Randall, Tom, G, Iowa State, 1979 Randle, Tate, DB, Texas Tech, 1982 Ransom, Brian, QB, Tennessee State, 1983-84 Reaves, John, QB, Florida, 1981 Reed, Alvin, TE, Prairie View, 1967-72 Reed, Leo, G, Colorado State, 1961 Reed, Kalan, CB, Southern Mississippi, 2016-17 Regner, Tom, G, Notre Dame, 1967-72 Reid, Jim, T/G, Virginia, 1994-95 Reihner, George, G, Penn State, 1977-80, '82 Reinfeldt, Mike, S, Wisconsin-Milwaukee, 1976-83 Renfro, Mike, WR, Texas Christian, 1978-83	91/73 81/18 73 40 20 64 95 81 80 57 81 35 52 95 39 62 31 75 62 78 73 53 21 24 37/45 19 59 96	Sampson, Greg, DE/T, Stanford, 1972-78 Sanders, Chris, WR, Ohio State, 1995-2002 Sanderson, Scott, T, Washington State, 1997-2000 Sandy, Justin, S, Northern Iowa, 2004-05 Sankey, Bishop, RB, Washington, 2014-15 Saul, Ron, G, Michigan State, 1970-75 Savage, Josh, DE, Utah, 2006 Sawyer, John, TE, Southern Mississippi, 1975-76 Scaife, Bo, TE, Texas, 2005-10 Scanlon, Rich, LB, Syracuse, 2007 Schiffino, Jake, WR, Akron, 2002-04 Schillinger, Shann, S, Montana, 2013 Schmidt, Bob, C, Minnesota, 1961-63 Schobel, Bo, DE, Texas Christian, 2004-05 Schommer, Nick, S, North Dakota State, 2010 Schuhmacher, John, G, Southern California, 78-85 Schulters, Lance, S, Hofstra, 2002-04 Schultz, Bill, G, Southern California, 1994 Schwenke, Brian, C, California, 2013-17 Scott, DeQuincy, DE/DT, Southern Mississippi, 2006 Scott, Jake, G, Idaho, 2008-11 Seale, Eugene, LB, Lamar, 1987-92 Searcy, Da'Norris, S, North Carolina, 2015-17 Sensabaugh, Coty, CB, Clemson, 2012-15 Severson, Jeff, S, Cal State-Long Beach, 1973-74 Sharpe, Tajaé, WR, Massachusetts, 2016-17 Shaw, Tim, LB, Penn State, 2010-12 Sheppard, Malcolm, DT, Arkansas, 2010-11
73 14 84 58 46 54 11 31 68 21 12 8 89 66 37/24 60 67 64 37 82 25 51	Poutasi, Jeremiah, G/T, Utah, 2015 Preston, Michael, WR, Heidelberg, 2012-13 Preston, Roell, WR, Mississippi, 1999 Pritchard, Ron, LB, Arizona State, 1969-72 Queen, Jeff, TE, Morgan State, 1974 Quinn, Steve, C, Notre Dame, 1968 Ramsey, Patrick, QB, Tulane, 2009 Randall, Marcus, S, Louisiana State, 2005 Randall, Tom, G, Iowa State, 1979 Randle, Tate, DB, Texas Tech, 1982 Ransom, Brian, QB, Tennessee State, 1983-84 Reaves, John, QB, Florida, 1981 Reed, Alvin, TE, Prairie View, 1967-72 Reed, Leo, G, Colorado State, 1961 Reed, Kalan, CB, Southern Mississippi, 2016-17 Regner, Tom, G, Notre Dame, 1967-72 Reid, Jim, T/G, Virginia, 1994-95 Reihner, George, G, Penn State, 1977-80, '82 Reinfeldt, Mike, S, Wisconsin-Milwaukee, 1976-83 Renfro, Mike, WR, Texas Christian, 1978-83 Reynaud, Darius, RB/KR/PR, West Virginia, 2012-13 Reynolds, Robert, LB, Ohio State, 2004-06	91/73 81/18 73 40 20 64 95 81 80 57 81 35 52 95 39 62 31 75 62 78 73 53 21 24 37/45 19 59 96 80	Sampson, Greg, DE/T, Stanford, 1972-78 Sanders, Chris, WR, Ohio State, 1995-2002 Sanderson, Scott, T, Washington State, 1997-2000 Sandy, Justin, S, Northern Iowa, 2004-05 Sankey, Bishop, RB, Washington, 2014-15 Saul, Ron, G, Michigan State, 1970-75 Savage, Josh, DE, Utah, 2006 Sawyer, John, TE, Southern Mississippi, 1975-76 Scaife, Bo, TE, Texas, 2005-10 Scanlon, Rich, LB, Syracuse, 2007 Schiffino, Jake, WR, Akron, 2002-04 Schillinger, Shann, S, Montana, 2013 Schmidt, Bob, C, Minnesota, 1961-63 Schobel, Bo, DE, Texas Christian, 2004-05 Schommer, Nick, S, North Dakota State, 2010 Schuhmacher, John, G, Southern California, 78-85 Schulters, Lance, S, Hofstra, 2002-04 Schultz, Bill, G, Southern California, 1994 Schwenke, Brian, C, California, 2013-17 Scott, DeQuincy, DE/DT, Southern Mississippi, 2006 Scott, Jake, G, Idaho, 2008-11 Seale, Eugene, LB, Lamar, 1987-92 Searcy, Da'Norris, S, North Carolina, 2015-17 Sensabaugh, Coty, CB, Clemson, 2012-15 Severson, Jeff, S, Cal State-Long Beach, 1973-74 Sharpe, Tajaé, WR, Massachusetts, 2016-17 Shaw, Tim, LB, Penn State, 2010-12 Sheppard, Malcolm, DT, Arkansas, 2010-11 Shiancoe, Visanthe, TE, Morgan State, 2013
73 14 84 58 46 54 11 31 68 21 12 8 89 66 37/24 60 67 64 37 82 25 51 17	Poutasi, Jeremiah, G/T, Utah, 2015 Preston, Michael, WR, Heidelberg, 2012-13 Preston, Roell, WR, Mississippi, 1999 Pritchard, Ron, LB, Arizona State, 1969-72 Queen, Jeff, TE, Morgan State, 1974 Quinn, Steve, C, Notre Dame, 1968 Ramsey, Patrick, QB, Tulane, 2009 Randall, Marcus, S, Louisiana State, 2005 Randall, Tom, G, Iowa State, 1979 Randle, Tate, DB, Texas Tech, 1982 Ransom, Brian, QB, Tennessee State, 1983-84 Reaves, John, QB, Florida, 1981 Reed, Alvin, TE, Prairie View, 1967-72 Reed, Leo, G, Colorado State, 1961 Reed, Kalan, CB, Southern Mississippi, 2016-17 Regner, Tom, G, Notre Dame, 1967-72 Reid, Jim, T/G, Virginia, 1994-95 Reihner, George, G, Penn State, 1977-80, '82 Reinfeldt, Mike, S, Wisconsin-Milwaukee, 1976-83 Renfro, Mike, WR, Texas Christian, 1978-83 Reynaud, Darius, RB/KR/PR, West Virginia, 2012-13 Reynolds, Robert, LB, Ohio State, 2004-06 Rhome, Jerry, QB, Tulsa, 1970	91/73 81/18 73 40 20 64 95 81 80 57 81 35 52 95 39 62 31 75 62 78 73 53 21 24 37/45 19 59 80 74	Sampson, Greg, DE/T, Stanford, 1972-78 Sanders, Chris, WR, Ohio State, 1995-2002 Sanderson, Scott, T, Washington State, 1997-2000 Sandy, Justin, S, Northern Iowa, 2004-05 Sankey, Bishop, RB, Washington, 2014-15 Saul, Ron, G, Michigan State, 1970-75 Savage, Josh, DE, Utah, 2006 Sawyer, John, TE, Southern Mississippi, 1975-76 Scaife, Bo, TE, Texas, 2005-10 Scanlon, Rich, LB, Syracuse, 2007 Schiffino, Jake, WR, Akron, 2002-04 Schillinger, Shann, S, Montana, 2013 Schmidt, Bob, C, Minnesota, 1961-63 Schobel, Bo, DE, Texas Christian, 2004-05 Schommer, Nick, S, North Dakota State, 2010 Schuhmacher, John, G, Southern California, 78-85 Schulters, Lance, S, Hofstra, 2002-04 Schultz, Bill, G, Southern California, 1994 Schwenke, Brian, C, California, 2013-17 Scott, DeQuincy, DE/DT, Southern Mississippi, 2006 Scott, Jake, G, Idaho, 2008-11 Seale, Eugene, LB, Lamar, 1987-92 Searcy, Da'Norris, S, North Carolina, 2015-17 Sensabaugh, Coty, CB, Clemson, 2012-15 Severson, Jeff, S, Cal State-Long Beach, 1973-74 Sharpe, Tajaé, WR, Massachusetts, 2016-17 Shaw, Tim, LB, Penn State, 2010-12 Sheppard, Malcolm, DT, Arkansas, 2010-11 Shiancoe, Visanthe, TE, Morgan State, 2013 Shirkey, George, DT, Stephen F. Austin, 1960-61
73 14 84 58 46 54 11 31 68 21 12 8 89 66 37/24 60 67 64 37 82 25 51 17 80	Poutasi, Jeremiah, G/T, Utah, 2015 Preston, Michael, WR, Heidelberg, 2012-13 Preston, Roell, WR, Mississippi, 1999 Pritchard, Ron, LB, Arizona State, 1969-72 Queen, Jeff, TE, Morgan State, 1974 Quinn, Steve, C, Notre Dame, 1968 Ramsey, Patrick, QB, Tulane, 2009 Randall, Marcus, S, Louisiana State, 2005 Randall, Tom, G, Iowa State, 1979 Randle, Tate, DB, Texas Tech, 1982 Ransom, Brian, QB, Tennessee State, 1983-84 Reaves, John, QB, Florida, 1981 Reed, Alvin, TE, Prairie View, 1967-72 Reed, Leo, G, Colorado State, 1961 Reed, Kalan, CB, Southern Mississippi, 2016-17 Regner, Tom, G, Notre Dame, 1967-72 Reid, Jim, T/G, Virginia, 1994-95 Reihner, George, G, Penn State, 1977-80, '82 Reinfeldt, Mike, S, Wisconsin-Milwaukee, 1976-83 Renfro, Mike, WR, Texas Christian, 1978-83 Reynaud, Darius, RB/KR/PR, West Virginia, 2012-13 Reynolds, Robert, LB, Ohio State, 2004-06 Rhome, Jerry, QB, Tulsa, 1970 Rice, Andy, DT, Texas Southern, 1967	91/73 81/18 73 40 20 64 95 81 80 57 81 35 52 95 39 62 31 75 62 78 73 53 21 24 37/45 19 59 96 80	Sampson, Greg, DE/T, Stanford, 1972-78 Sanders, Chris, WR, Ohio State, 1995-2002 Sanderson, Scott, T, Washington State, 1997-2000 Sandy, Justin, S, Northern Iowa, 2004-05 Sankey, Bishop, RB, Washington, 2014-15 Saul, Ron, G, Michigan State, 1970-75 Savage, Josh, DE, Utah, 2006 Sawyer, John, TE, Southern Mississippi, 1975-76 Scaife, Bo, TE, Texas, 2005-10 Scanlon, Rich, LB, Syracuse, 2007 Schiffino, Jake, WR, Akron, 2002-04 Schillinger, Shann, S, Montana, 2013 Schmidt, Bob, C, Minnesota, 1961-63 Schobel, Bo, DE, Texas Christian, 2004-05 Schommer, Nick, S, North Dakota State, 2010 Schuhmacher, John, G, Southern California, 78-85 Schulters, Lance, S, Hofstra, 2002-04 Schultz, Bill, G, Southern California, 1994 Schwenke, Brian, C, California, 2013-17 Scott, DeQuincy, DE/DT, Southern Mississippi, 2006 Scott, Jake, G, Idaho, 2008-11 Seale, Eugene, LB, Lamar, 1987-92 Searcy, Da'Norris, S, North Carolina, 2015-17 Sensabaugh, Coty, CB, Clemson, 2012-15 Severson, Jeff, S, Cal State-Long Beach, 1973-74 Sharpe, Tajaé, WR, Massachusetts, 2016-17 Shaw, Tim, LB, Penn State, 2010-12 Sheppard, Malcolm, DT, Arkansas, 2010-11 Shiancoe, Visanthe, TE, Morgan State, 2013 Shirkey, George, DT, Stephen F. Austin, 1960-61 Sidney, Dainon, CB, Alabama Birmingham, 1998-2002
73 14 84 58 46 54 11 31 68 21 12 8 89 66 37/24 60 67 64 37 82 25 51 17 80 85	Poutasi, Jeremiah, G/T, Utah, 2015 Preston, Michael, WR, Heidelberg, 2012-13 Preston, Roell, WR, Mississippi, 1999 Pritchard, Ron, LB, Arizona State, 1969-72 Queen, Jeff, TE, Morgan State, 1974 Quinn, Steve, C, Notre Dame, 1968 Ramsey, Patrick, QB, Tulane, 2009 Randall, Marcus, S, Louisiana State, 2005 Randall, Tom, G, Iowa State, 1979 Randle, Tate, DB, Texas Tech, 1982 Ransom, Brian, QB, Tennessee State, 1983-84 Reaves, John, QB, Florida, 1981 Reed, Alvin, TE, Prairie View, 1967-72 Reed, Leo, G, Colorado State, 1961 Reed, Kalan, CB, Southern Mississippi, 2016-17 Regner, Tom, G, Notre Dame, 1967-72 Reid, Jim, T/G, Virginia, 1994-95 Reihner, George, G, Penn State, 1977-80, '82 Reinfeldt, Mike, S, Wisconsin-Milwaukee, 1976-83 Renfro, Mike, WR, Texas Christian, 1978-83 Reynolds, Robert, LB, Ohio State, 2004-06 Rhome, Jerry, QB, Tulsa, 1970 Rice, Andy, DT, Texas Southern, 1967 Rice, Floyd, LB, Alcorn A&M, 1971-73	91/73 81/18 73 40 20 64 95 81 80 57 81 35 52 95 39 62 31 75 62 78 73 53 21 24 37/45 19 59 80 74	Sampson, Greg, DE/T, Stanford, 1972-78 Sanders, Chris, WR, Ohio State, 1995-2002 Sanderson, Scott, T, Washington State, 1997-2000 Sandy, Justin, S, Northern Iowa, 2004-05 Sankey, Bishop, RB, Washington, 2014-15 Saul, Ron, G, Michigan State, 1970-75 Savage, Josh, DE, Utah, 2006 Sawyer, John, TE, Southern Mississippi, 1975-76 Scaife, Bo, TE, Texas, 2005-10 Scanlon, Rich, LB, Syracuse, 2007 Schiffino, Jake, WR, Akron, 2002-04 Schillinger, Shann, S, Montana, 2013 Schmidt, Bob, C, Minnesota, 1961-63 Schobel, Bo, DE, Texas Christian, 2004-05 Schommer, Nick, S, North Dakota State, 2010 Schuhmacher, John, G, Southern California, 78-85 Schulters, Lance, S, Hofstra, 2002-04 Schultz, Bill, G, Southern California, 1994 Schwenke, Brian, C, California, 2013-17 Scott, DeQuincy, DE/DT, Southern Mississippi, 2006 Scott, Jake, G, Idaho, 2008-11 Seale, Eugene, LB, Lamar, 1987-92 Searcy, Da'Norris, S, North Carolina, 2015-17 Sensabaugh, Coty, CB, Clemson, 2012-15 Severson, Jeff, S, Cal State-Long Beach, 1973-74 Sharpe, Tajaé, WR, Massachusetts, 2016-17 Shaw, Tim, LB, Penn State, 2010-12 Sheppard, Malcolm, DT, Arkansas, 2010-11 Shiancoe, Visanthe, TE, Morgan State, 2013 Shirkey, George, DT, Stephen F. Austin, 1960-61
73 14 84 58 46 54 11 31 68 21 12 8 89 66 37/24 60 67 64 37 82 25 51 17 80 85 72	Poutasi, Jeremiah, G/T, Utah, 2015 Preston, Michael, WR, Heidelberg, 2012-13 Preston, Roell, WR, Mississippi, 1999 Pritchard, Ron, LB, Arizona State, 1969-72 Queen, Jeff, TE, Morgan State, 1974 Quinn, Steve, C, Notre Dame, 1968 Ramsey, Patrick, QB, Tulane, 2009 Randall, Marcus, S, Louisiana State, 2005 Randall, Tom, G, Iowa State, 1979 Randle, Tate, DB, Texas Tech, 1982 Ransom, Brian, QB, Tennessee State, 1983-84 Reaves, John, QB, Florida, 1981 Reed, Alvin, TE, Prairie View, 1967-72 Reed, Leo, G, Colorado State, 1961 Reed, Kalan, CB, Southern Mississippi, 2016-17 Regner, Tom, G, Notre Dame, 1967-72 Reid, Jim, T/G, Virginia, 1994-95 Reihner, George, G, Penn State, 1977-80, '82 Reinfeldt, Mike, S, Wisconsin-Milwaukee, 1976-83 Renfro, Mike, WR, Texas Christian, 1978-83 Reynaud, Darius, RB/KR/PR, West Virginia, 2012-13 Reynolds, Robert, LB, Ohio State, 2004-06 Rhome, Jerry, QB, Tulsa, 1970 Rice, Andy, DT, Texas Southern, 1967 Rice, Floyd, LB, Alcorn A&M, 1971-73 Rice, George, DT, Louisiana State, 1966-70	91/73 81/18 73 40 20 64 95 81 80 57 81 35 52 95 39 62 31 75 62 78 73 53 21 24 37/45 19 59 80 74 37	Sampson, Greg, DE/T, Stanford, 1972-78 Sanders, Chris, WR, Ohio State, 1995-2002 Sanderson, Scott, T, Washington State, 1997-2000 Sandy, Justin, S, Northern Iowa, 2004-05 Sankey, Bishop, RB, Washington, 2014-15 Saul, Ron, G, Michigan State, 1970-75 Savage, Josh, DE, Utah, 2006 Sawyer, John, TE, Southern Mississippi, 1975-76 Scaife, Bo, TE, Texas, 2005-10 Scanlon, Rich, LB, Syracuse, 2007 Schiffino, Jake, WR, Akron, 2002-04 Schillinger, Shann, S, Montana, 2013 Schmidt, Bob, C, Minnesota, 1961-63 Schobel, Bo, DE, Texas Christian, 2004-05 Schommer, Nick, S, North Dakota State, 2010 Schuhmacher, John, G, Southern California, 78-85 Schulters, Lance, S, Hofstra, 2002-04 Schultz, Bill, G, Southern California, 1994 Schwenke, Brian, C, California, 2013-17 Scott, DeQuincy, DE/DT, Southern Mississippi, 2006 Scott, Jake, G, Idaho, 2008-11 Seale, Eugene, LB, Lamar, 1987-92 Searcy, Da'Norris, S, North Carolina, 2015-17 Sensabaugh, Coty, CB, Clemson, 2012-15 Severson, Jeff, S, Cal State-Long Beach, 1973-74 Sharpe, Tajaé, WR, Massachusetts, 2016-17 Shaw, Tim, LB, Penn State, 2010-12 Sheppard, Malcolm, DT, Arkansas, 2010-11 Shiancoe, Visanthe, TE, Morgan State, 2013 Shirkey, George, DT, Stephen F. Austin, 1960-61 Sidney, Dainon, CB, Alabama Birmingham, 1998-2002
73 14 84 58 46 54 11 31 68 21 12 8 89 66 37/24 60 67 64 37 82 25 51 17 80 85 72 7	Poutasi, Jeremiah, G/T, Utah, 2015 Preston, Michael, WR, Heidelberg, 2012-13 Preston, Roell, WR, Mississippi, 1999 Pritchard, Ron, LB, Arizona State, 1969-72 Queen, Jeff, TE, Morgan State, 1974 Quinn, Steve, C, Notre Dame, 1968 Ramsey, Patrick, QB, Tulane, 2009 Randall, Marcus, S, Louisiana State, 2005 Randall, Tom, G, Iowa State, 1979 Randle, Tate, DB, Texas Tech, 1982 Ransom, Brian, QB, Tennessee State, 1983-84 Reaves, John, QB, Florida, 1981 Reed, Alvin, TE, Prairie View, 1967-72 Reed, Leo, G, Colorado State, 1961 Reed, Kalan, CB, Southern Mississippi, 2016-17 Regner, Tom, G, Notre Dame, 1967-72 Reid, Jim, T/G, Virginia, 1994-95 Reihner, George, G, Penn State, 1977-80, '82 Reinfeldt, Mike, S, Wisconsin-Milwaukee, 1976-83 Renfro, Mike, WR, Texas Christian, 1978-83 Reynaud, Darius, RB/KR/PR, West Virginia, 2012-13 Reynolds, Robert, LB, Ohio State, 2004-06 Rhome, Jerry, QB, Tulsa, 1970 Rice, Andy, DT, Texas Southern, 1967 Rice, Floyd, LB, Alcorn A&M, 1971-73 Rice, George, DT, Louisiana State, 1966-70 Richardson, Bucky, QB, Texas A&M, 1992-94	91/73 81/18 73 40 20 64 95 81 80 57 81 35 52 95 39 62 31 75 62 78 73 53 21 24 37/45 19 59 80 74 37 51 80	Sampson, Greg, DE/T, Stanford, 1972-78 Sanders, Chris, WR, Ohio State, 1995-2002 Sanderson, Scott, T, Washington State, 1997-2000 Sandy, Justin, S, Northern Iowa, 2004-05 Sankey, Bishop, RB, Washington, 2014-15 Saul, Ron, G, Michigan State, 1970-75 Savage, Josh, DE, Utah, 2006 Sawyer, John, TE, Southern Mississippi, 1975-76 Scaife, Bo, TE, Texas, 2005-10 Scanlon, Rich, LB, Syracuse, 2007 Schifino, Jake, WR, Akron, 2002-04 Schillinger, Shann, S, Montana, 2013 Schmidt, Bob, C, Minnesota, 1961-63 Schobel, Bo, DE, Texas Christian, 2004-05 Schommer, Nick, S, North Dakota State, 2010 Schuhmacher, John, G, Southern California, 78-85 Schulters, Lance, S, Hofstra, 2002-04 Schultz, Bill, G, Southern California, 1994 Schwenke, Brian, C, California, 2013-17 Scott, DeQuincy, DE/DT, Southern Mississippi, 2006 Scott, Jake, G, Idaho, 2008-11 Seale, Eugene, LB, Lamar, 1987-92 Searcy, Da'Norris, S, North Carolina, 2015-17 Sensabaugh, Coty, CB, Clemson, 2012-15 Severson, Jeff, S, Cal State-Long Beach, 1973-74 Sharpe, Tajaé, WR, Massachusetts, 2016-17 Shaw, Tim, LB, Penn State, 2010-12 Sheppard, Malcolm, DT, Arkansas, 2010-11 Shiancoe, Visanthe, TE, Morgan State, 2013 Shirkey, George, DT, Stephen F. Austin, 1960-61 Sidney, Dainon, CB, Alabama Birmingham, 1998-2002 Simerson, John, G, Purdue, 1960 Simms, Chris, QB, Texas, 2008, 2010
73 14 84 58 46 54 11 31 68 21 12 8 89 66 37/24 60 67 64 37 82 25 51 17 80 85 72 7 24	Poutasi, Jeremiah, G/T, Utah, 2015 Preston, Michael, WR, Heidelberg, 2012-13 Preston, Roell, WR, Mississippi, 1999 Pritchard, Ron, LB, Arizona State, 1969-72 Queen, Jeff, TE, Morgan State, 1974 Quinn, Steve, C, Notre Dame, 1968 Ramsey, Patrick, QB, Tulane, 2009 Randall, Marcus, S, Louisiana State, 2005 Randall, Tom, G, Iowa State, 1979 Randle, Tate, DB, Texas Tech, 1982 Ransom, Brian, QB, Tennessee State, 1983-84 Reaves, John, QB, Florida, 1981 Reed, Alvin, TE, Prairie View, 1967-72 Reed, Leo, G, Colorado State, 1961 Reed, Kalan, CB, Southern Mississippi, 2016-17 Regner, Tom, G, Notre Dame, 1967-72 Reid, Jim, T/G, Virginia, 1994-95 Reihner, George, G, Penn State, 1977-80, '82 Reinfeldt, Mike, S, Wisconsin-Milwaukee, 1976-83 Renfro, Mike, WR, Texas Christian, 1978-83 Reynoud, Darius, RB/KR/PR, West Virginia, 2012-13 Reynolds, Robert, LB, Ohio State, 2004-06 Rhome, Jerry, QB, Tulsa, 1970 Rice, Andy, DT, Texas Southern, 1967 Rice, Floyd, LB, Alcorn A&M, 1971-73 Rice, George, DT, Louisiana State, 1966-70 Richardson, Bucky, QB, Texas A&M, 1992-94 Richardson, Mike, RB, Southern Methodist, 1969-71	91/73 81/18 73 40 20 64 95 81 80 57 81 35 52 95 39 62 31 75 62 78 73 53 21 24 37/45 19 59 80 74 37 51 80 80 80 80 80 80 80 80 80 80 80 80 80	Sampson, Greg, DE/T, Stanford, 1972-78 Sanders, Chris, WR, Ohio State, 1995-2002 Sanderson, Scott, T, Washington State, 1997-2000 Sandy, Justin, S, Northern Iowa, 2004-05 Sankey, Bishop, RB, Washington, 2014-15 Saul, Ron, G, Michigan State, 1970-75 Savage, Josh, DE, Utah, 2006 Sawyer, John, TE, Southern Mississippi, 1975-76 Scaife, Bo, TE, Texas, 2005-10 Scanlon, Rich, LB, Syracuse, 2007 Schifino, Jake, WR, Akron, 2002-04 Schillinger, Shann, S, Montana, 2013 Schobel, Bo, DE, Texas Christian, 2004-05 Schommer, Nick, S, North Dakota State, 2010 Schuhmacher, John, G, Southern California, 78-85 Schulters, Lance, S, Hofstra, 2002-04 Schultz, Bill, G, Southern California, 1994 Schwenke, Brian, C, California, 2013-17 Scott, DeQuincy, DE/DT, Southern Mississippi, 2006 Scott, Jake, G, Idaho, 2008-11 Seale, Eugene, LB, Lamar, 1987-92 Searcy, Da'Norris, S, North Carolina, 2015-17 Sensabaugh, Coty, CB, Clemson, 2012-15 Severson, Jeff, S, Cal State-Long Beach, 1973-74 Sharpe, Tajaé, WR, Massachusetts, 2016-17 Shaw, Tim, LB, Penn State, 2010-12 Sheppard, Malcolm, DT, Arkansas, 2010-11 Shiancoe, Visanthe, TE, Morgan State, 2013 Shirkey, George, DT, Stephen F. Austin, 1960-61 Sidney, Dainon, CB, Alabama Birmingham, 1998-2002 Simerson, John, G, Purdue, 1960 Simms, Chris, QB, Texas, 2008, 2010 Simon, Corey, DT, Florida State, 2007
73 14 84 58 46 54 11 31 68 21 12 8 89 66 37/24 60 67 64 37 82 25 51 17 80 85 72 7	Poutasi, Jeremiah, G/T, Utah, 2015 Preston, Michael, WR, Heidelberg, 2012-13 Preston, Roell, WR, Mississippi, 1999 Pritchard, Ron, LB, Arizona State, 1969-72 Queen, Jeff, TE, Morgan State, 1974 Quinn, Steve, C, Notre Dame, 1968 Ramsey, Patrick, QB, Tulane, 2009 Randall, Marcus, S, Louisiana State, 2005 Randall, Tom, G, Iowa State, 1979 Randle, Tate, DB, Texas Tech, 1982 Ransom, Brian, QB, Tennessee State, 1983-84 Reaves, John, QB, Florida, 1981 Reed, Alvin, TE, Prairie View, 1967-72 Reed, Leo, G, Colorado State, 1961 Reed, Kalan, CB, Southern Mississippi, 2016-17 Regner, Tom, G, Notre Dame, 1967-72 Reid, Jim, T/G, Virginia, 1994-95 Reihner, George, G, Penn State, 1977-80, '82 Reinfeldt, Mike, S, Wisconsin-Milwaukee, 1976-83 Renfro, Mike, WR, Texas Christian, 1978-83 Reynaud, Darius, RB/KR/PR, West Virginia, 2012-13 Reynolds, Robert, LB, Ohio State, 2004-06 Rhome, Jerry, QB, Tulsa, 1970 Rice, Andy, DT, Texas Southern, 1967 Rice, Floyd, LB, Alcorn A&M, 1971-73 Rice, George, DT, Louisiana State, 1966-70 Richardson, Bucky, QB, Texas A&M, 1992-94	91/73 81/18 73 40 20 64 95 81 80 57 81 35 52 95 39 62 31 75 62 78 73 53 21 24 37/45 19 59 80 74 37 51 80	Sampson, Greg, DE/T, Stanford, 1972-78 Sanders, Chris, WR, Ohio State, 1995-2002 Sanderson, Scott, T, Washington State, 1997-2000 Sandy, Justin, S, Northern Iowa, 2004-05 Sankey, Bishop, RB, Washington, 2014-15 Saul, Ron, G, Michigan State, 1970-75 Savage, Josh, DE, Utah, 2006 Sawyer, John, TE, Southern Mississippi, 1975-76 Scaife, Bo, TE, Texas, 2005-10 Scanlon, Rich, LB, Syracuse, 2007 Schifino, Jake, WR, Akron, 2002-04 Schillinger, Shann, S, Montana, 2013 Schmidt, Bob, C, Minnesota, 1961-63 Schobel, Bo, DE, Texas Christian, 2004-05 Schommer, Nick, S, North Dakota State, 2010 Schuhmacher, John, G, Southern California, 78-85 Schulters, Lance, S, Hofstra, 2002-04 Schultz, Bill, G, Southern California, 1994 Schwenke, Brian, C, California, 2013-17 Scott, DeQuincy, DE/DT, Southern Mississippi, 2006 Scott, Jake, G, Idaho, 2008-11 Seale, Eugene, LB, Lamar, 1987-92 Searcy, Da'Norris, S, North Carolina, 2015-17 Sensabaugh, Coty, CB, Clemson, 2012-15 Severson, Jeff, S, Cal State-Long Beach, 1973-74 Sharpe, Tajaé, WR, Massachusetts, 2016-17 Shaw, Tim, LB, Penn State, 2010-12 Sheppard, Malcolm, DT, Arkansas, 2010-11 Shiancoe, Visanthe, TE, Morgan State, 2013 Shirkey, George, DT, Stephen F. Austin, 1960-61 Sidney, Dainon, CB, Alabama Birmingham, 1998-2002 Simerson, John, G, Purdue, 1960 Simms, Chris, QB, Texas, 2008, 2010

36	Sims, LeShaun, CB, Southern Utah, 2016-17	40	Sutton, Mickey, S, Auburn, 1966
59 90	Sirmon, Peter, LB, Oregon, 2000-06 Skaugstad, Daryle, DT, California-Berkeley, 1981-82	93 76	Sutton, Mike, DE, Louisiana State, 1998 Svitek, Will, T, Stanford, 2014
8	Skelton, John, QB, Fordham, 2013	64	Swatland, Dick, G, Notre Dame, 1968
10	Slack, Reggie, QB, Auburn, 1990-91		
89/84	Slaughter, Webster, WR, San Diego State, 1992-94		т
41	Sledge, Leroy, RB, Bakersfield J.C., 1971	61	Talamini, Bob, G, Kentucky, 1960-67
27	Small, Donovan, S, Minnesota*, 1987	11	Tanney, Alex, QB, Monmouth, 2015-17
18 39	Small, O.J., WR, Florida, 2005 Smiley, Tom, RB, Lamar Tech, 1970	80	Tasker, Steve, WR, Northwestern, 1985-86
54	Smith, AI, LB, Utah State, 1987-96	28	Tatum, Jack, DB, Ohio State, 1980
25	Smith, Anthony, S, Syracuse, 2011	41	Tavai, J.R., LB, Southern California, 2015
32	Smith, Antowain, RB, Houston, 2004	42 87	Taylor, Altie, RB, Utah State, 1976 Taylor, Lionel, WR, New Mexico Highlands, 1967-68
23	Smith, Bob, S, Miami (Ohio), 1968	70/77	Taylor, Malcolm, DE, Tennessee State, 1982-83, '86
77	Smith, Bubba, DE, Michigan State, 1975-76	13	Taylor, Taywan, WR, Western Kentucky, 2017
32 87	Smith, Dave, RB, Ripon, 1960-64 Smith, Dave, WR, Indiana (Pa.), 1972	71	Teeter, Mike, DE, Michigan, 1993-94
20	Smith, D'Joun, CB, Florida Atlantic, 2016	82	Thigpen, Yancey, WR, Winston-Salem State, 1998-2000
99	Smith, Doug, DT, Auburn, 1985-92	28	Thomas, Bill, RB, Boston College, 1973
81	Smith, Jonnu, TE, Florida International, 2017	36 89	Thomas, Dee, CB, Nicholls State, 1990 Thomas, Earl, WR/TE, Houston, 1976
54	Smith, Larry, LB, Kentucky*, 1987	35	Thomas, Jemea, DB, Georgia Tech, 2014
98/96	Smith, Robaire, DT, Michigan State, 2000-03, 2006	94	Thomas, Juqua, DE, Oklahoma State, 2001-04
11 93	Smith, Rusty, QB, Florida Atlantic, 2010-13 Smith, Shaun, DT, South Carolina, 2011	74	Thomas, Lee, DE, Jackson State, 1975
77	Smith, Sid, C, Southern California, 1974	20	Thomas, Rodney, RB, Texas A&M, 1995-98
83	Smith, Tim, WR, Nebraska, 1980-86	16	Thomas, Sloan, WR, Texas, 2005
70/85	Smith, Tody, DE, Southern California, 1973-76	70 28	Thomas, Stan, T, Texas, 1993-95 Thomaselli, Rich, RB, West Virginia-Wesleyan, 1981-82
33	Smith, Tye, CB, Towson, 2017	28	Thompson, Emmuel, CB, Texas A&I*, 1987
72	Sochia, Brian, DT, N.W. Oklahoma, 1983-85	28/37	Thompson, Lamont, S, Washington State, 2003-06
90	Solomon, Scott, DE, Rice, 2012	84	Thompson, Taylor, TE, Southern Methodist, 2012-14
29 60/67	Sowells, Rich, DB, Alcorn State, 1977 Spain, Quinton, G, West Virginia, 2015-17	51	Thompson, Ted, LB, Southern Methodist, 1975-84
92	Spears, Anthony, DE, Portland State, 1989	50	Thornton, David, LB, North Carolina, 2006-10
24	Spence, Julian, S, Huston-Tillotson, 1960-61	80	Thornton, James, TE, Cal State-Fullerton, 1995 Thornton, John DT, West Virginia, 1999, 2003
55	Spence, Sean, LB, Miami (Fla.), 2016	78 18	Thornton, John, DT, West Virginia, 1999-2002 Thurman, Andrae, WR, Southern Oregon, 2005
60	Spencer, Chris, G/C, Mississippi, 2013-14	58	Thweatt, Byron, LB, Virginia, 2001
56	Spencer, Cody, LB, North Texas, 2004-05	78	Tilleman, Mike, DT, Montana, 1971-72
32 12	Spikes, Jack, RB/K, Texas Christian, 1965 Stabler, Ken, QB, Alabama, 1980-81	33/32	Tillman, Spencer, RB , Oklahoma, 1987-88, 1992-94
39/24	Stafford, Daimion, S, Nebraska, 2013-16	47	Tobin, Bill, RB, Missouri, 1963
59	Stallings, Dennis, LB, Illinois, 1997-98	44	Tolar, Charles, RB, N.W. Louisiana, 1960-66
57	Stamer, Josh, LB, South Dakota, 2008	42 11	Tolbert, Jim, CB, Lincoln, 1972 Tolliver, Billy Joe, QB, Texas Tech, 1994
57	Staples, Justin, LB, Illinois, 2014-16	49	Toone, Spencer, LB, Utah, 2006
90	Starks, Randy, DT, Maryland, 2004-07	76	Towns, Morris, T, Missouri, 1977-83
69 70	Steinfeld, AI, G/T, C.W. Post, 1983 Steinkuhler, Dean, G/T, Nebraska, 1984-91	47	Trammell, Allen, S, Florida, 1966
27	Stemrick, Greg, CB, Colorado State, 1975-82	79	Trask, Orville, DT, Rice, 1960-61
67	Stensrud, Mike, DT, Iowa State, 1979-85	41	Trawick, Brynden, S, Troy, 2017
53	Stepnoski, Mark, C, Pittsburgh, 1995-98	79 86/84	Tretola, Sebastian, G, Arkansas, 2016 Troupe, Ben, TE, Florida, 2004-07
88	Stevens, Craig, TE, California, 2008-15	10	Trull, Don, QB, Baylor, 1964-69
76	Stewart, David, T, Mississippi State, 2005-13	98	Tuatagaloa, Natu, DT/DE, California, 1995
81 26	Stewart, Josh, WR, Oklahoma State, 2014 Stewart, Rayna, S/CB, Northern Arizona, 1996-97	20	Tullis, Willie, DB, Troy State, 1981-84
68	Stingily, Byron, T, Louisville, 2011-14	55	Tulloch, Stephen, LB, N.C. State, 2006-10
70	Stith, Carel, DT, Nebraska, 1967-69	95	Turner, Dwain, DT, Rice*, 1987
88	Stocker, Luke, TE, Tennessee, 2017	59 86	Turner, Rob, C/G, New Mexico, 2013 Turzilli, Andrew, WR, Rutgers, 2015
69	Stoepel, Terry, T, Tulsa, 1970	00	ruizini, Andrew, Wix, Kuigers, 2013
36	Stone, Donnie, RB, Arkansas, 1966		U
68 74	Stotter, Rich, LB, Houston, 1968 Strahan, Arthur, DE, Texas Southern, 1965	56	Underwood, Olen, LB, Texas, 1966-70
53/56	Stringer, Art, LB, Ball State, 1977-81	30	Oliderwood, Oleli, Lb, Texas, 1900-70
4	Strong, Jasper, WR, Illinois, 1995		V
68/76/75	Stroth, Vince, G, Brigham Young, 1987-88	45	Valentine, Ira, RB, Texas A&M, 1987
98	Studaway, Mark, DE, Tennessee, 1984	93	Vanden Bosch, Kyle, DE, Nebraska, 2005-09
68	Studdard, Les, C, Texas, 1983	73	Vanoy, Vernon, DT, Kansas, 1973
62 8/4	Sturm, Jerry, C, Illinois, 1971 Succop, Ryan, K, South Carolina, 2014-17	99	Veal, Demetrin, DT, Tennessee, 2007
22	Suci, Bob, S, Michigan State, 1962	71/75	Veasey, Craig, DT/DE, Houston, 1992-93, 1995
76	Suggs, Walt, T, Mississippi State, 1962-71	61	Velasco, Fernando, C/G, Georgia, 2009-12
7/8	Sullivan, Kent, P, California-Lutheran, 1991, 1993	88 20	Verhulst, Chris, TE, Chico State, 1988-89 Verner, Alterraun, CB, UCLA, 2010-13
8	Superick, Steve, P, West Virginia*, 1987	20 96	Vickerson, Kevin, DT, Michigan State, 2007-09
89	Supernaw, Phillip, TE, Ouachita Baptist, 2015-17	34	Viltz, Theo, CB, Southern California, 1966

ALL-TIME PLAYER ROSTER

FO	Verel David I.D. Courth Caroline* 1007
50	Vogel, Paul, LB, South Carolina*, 1987
31	Voight, Mike, RB, North Carolina, 1977
12/7	Volek, Billy, QB, Fresno State, 2000-06
12/1	Voick, Dilly, QD, 1 103110 Otato, 2000 00
	\/\
	<u>W</u>
36	Waddell, Michael, CB, North Carolina, 2004-06
19	Wade, Bobby, WR, Arizona, 2005-06
53	Wainscott, Lloyd, LB, Texas, 1969-70
93	Walden, Erik, OLB, Middle Tennessee State, 2017
	Walker, Delanie, TE, Central Missouri, 2013-17
82	
25	Walker, Denard, CB, Louisiana State, 1997-2000
96	Walker, Gary, DT, Auburn, 1995-98
29	Walker, Joe, S, Nebraska, 2001
77	Walker, Rod, DT, Troy State, 2000
15	Walker, Wayne, K, N.W. Louisiana, 1968
52	Wallace, Aaron, OLB, UCLA, 2016-17
89	Wallace, Cooper, TE, Auburn, 2006
35	Wallace, Ray, FB, Purdue, 1986-87
64	Wallner, Fred, G, Notre Dame, 1960
86/82/84	Walls, Herkie, WR, Texas, 1983-85
32	Walsh, Ward, RB, Colorado, 1971-72
87	Walter, Kevin, WR, Eastern Michigan, 2013
83	Walters, Joey, WR, Clemson, 1987
77	Walton, Sam, T, East Texas State, 1971
	Wand, Seth, T, N.W. Missouri State, 2006
64	
70	Warmack, Chance, G, Alabama, 2013-16
26/29	Washington, Leon, RB, Florida State, 2013-14
	Washington, Nate, WR, Tiffin, 2009-14
85	
53/59	Washington, Ted, LB, Mississippi Valley, 1973-82
23	Washington, Vic, RB, Wyoming, 1974
57	Watson, Ed, LB, Grambling, 1969
38	Webb, B.W., CB, William & Mary, 2015
90	Webster, George, LB, Michigan State, 1967-72
3	Weeden, Brandon, QB, Oklahoma State, 2017
14	Weems, Eric, WR, Bethune-Cookman, 2017
86	Wegener, Bucky, DT, Missouri, 1962-63
28	Weger, Mike, S, Bowling Green, 1976-77
20	Weir, Sammy, WR, Arkansas State, 1965
88	Wellman, Gary, WR, Southern California, 1991-94
56	Wells, Ray, LB, Arizona, 2003
70	Wells, Robert, T, J.C. Smith, 1972
41	Wells, Terence, RB, Southern Mississippi, 1974
35	West, Terrance, RB, Towson, 2015
63	Wharton, Hogan, G, Houston, 1960-63
33	White, Bob, RB, Ohio State, 1960
79	White, Jim, DE, Colorado State, 1974-75
86	White, John, TE, Texas Southern, 1960-61
25	White, LenDale, RB, Southern California, 2006-09
44	White, Lorenzo, RB, Michigan State, 1988-94
79	White, Marcus, DT, Murray State, 2005
29	White, Robert, CB, Lamar*, 1987
12	Whitehurst, Charlie, QB, Clemson, 2014-15
79	Whitley, Wilson, DT, Houston, 1983
38	Whittington, C.L., FS, Prairie View, 1974-78
63	Wilkerson, Doug, G, North Carolina Central, 1970
42	Williams, Armon, S/LB, Arizona, 1997
41	Williams, Cary, CB, Washburn, 2008-09
17	Williams, Damian, WR, Southern California, 2010-13
73	Williams, David, T, Florida, 1989-95
69	Williams, Doug, T/G, Texas A&M, 1986-88
87	
	Williams, Jamie, TE, Nebraska, 1984-88
97	Williams, Lee, DE, Bethune-Cookman, 1991-93
78	Williams, Maxie, G, S.E. Louisiana, 1965
18	Williams, Mike, WR, Southern California, 2007
86	Williams, Oliver, WR, Illinois*, 1987
11	Williams, Paul, WR, Fresno State, 2007-08
68	Williams, Ralph, G, Southern, 1982
35	Williams, Richard, RB, Memphis State, 1984
86	Williams, Roydell, WR, Tulane, 2005-07
49	Williams, Sam, CB, New Mexico Highlands, 1976
96	Williams, Sylvester, NT, North Carolina, 2017
25	Williams, Tank, S, Stanford, 2002-05

78	Williams, Todd, G/T, Florida State, 2003-05
54	Williamson, Avery, LB, Kentucky, 2014-17
10	Williamson, Lee, QB, Presbyterian (SC), 1994
44	Willis, Fred, RB, Boston College, 1972-77
21	Wilson, George, S, Arkansas, 2013-14
33	Wilson, J.C., DB, Pittsburgh, 1978-83
82	Wilson, Sheddrick, WR, Louisiana State, 1996
45	Wilson, Tim, RB/TE, Maryland, 1977-82
35	Wilson, Tracy, S, Northern Illinois, 2012
8	Wilson, Tyler, QB, Arkansas, 2013
95	Wimbley, Kamerion, DE/OLB, Florida State, 2012-14
52	Winborn, Jamie, LB, Vanderbilt, 2009-10
79	Winkler, Ulrich, DE, None, 2008
22	Wisener, Gary, CB, Baylor, 1961
88	Witcher, Albert, S, Baylor, 1960
92	Witherspoon, Will, LB, Georgia, 2010-12
12	Witkowski, John, QB, Columbia, 1986-87
67	Wittenborn, John, G, S.E. Missouri, 1964-68
96	Woods, AI, NT, Louisiana State, 2014-16
75	Woods, Antwaun, NT, Southern California, 2016
80	Woods, Glenn, DT, Prairie View, 1969
49	Woods, LeVar, LB, Iowa, 2006-07
42	Woods, Robert, WR, Grambling, 1978
59	Woodyard, Wesley, LB, Kentucky, 2014-17
26	Woolfolk, Andre, CB, Oklahoma, 2003-06
40	Woolfolk, Butch, RB, Michigan, 1985-86
36	Wooten, Khalid, CB, Nevada, 2013-14
52	Wortham, Barron, LB, Texas El-Paso, 1994-99
29/25	Wreh-Wilson, Blidi, CB, Connecticut, 2013-15
17	Wright, Elmo, WR, Houston, 1975
13	Wright, Kendall, WR, Baylor, 2012-16
37	Wright, Thomas, S, Michigan State, 2003
41	Wyatt, Alvin, CB, Bethune-Cookman, 1973
89	Wycheck, Frank, TE, Maryland, 1995-2003
19	Wylie, Devon, WR, Fresno State, 2013
79	Wynn, Jarius, DE, Georgia, 2012
	V
	<u>Y</u>

Yamini, Bashir, WR, Iowa, 2000 84 Yarno, George, C/G, Washington State, 1989 66 Yeats, James, TE, Florida, 1960 80 68 Young, Almon, G, Bethune-Cookman*, 1987 56/63 Young, Bob, G, Howad Payne, 1971, 1980 Young, James, DE, Texas Southern, 1977-79 Young, Robert, DE, Mississippi State, 1996 77 99

Zaeske, Paul, WR, North Park, 1969-70 87 Zendejas, Tony, K, Nevada-Reno, 1985-90

Young, Vince, QB, Texas, 2006-10

^{*} Played in replacement games only

ALL-TIME JERSEY NUMBERS

(* Played in replacement games only)

00

Ken Burrough, WR, Texas Southern, 1971-81

1

Warren Moon, QB, Washington, 1984-93 Gary Anderson, K, Syracuse, 2003-04

2

Dickie Post, RB, Houston, 1971 Skip Butler, K, Texas-Arlington, 1972-77 Rob Bironas, K, Georgia Southern, 2005-13

3

Roy Gerela, K, New Mexico State, 1969-70 Al Del Greco, K, Auburn, 1991-2000 Reggie Hodges, P, Ball State, 2009 Brandon Weeden, QB, Oklahoma State, 2017

4

David Beverly, P, Auburn, 1974 Florian Kempf, K, Pennsylvania, 1982-84 Jasper Strong, WR, Illinois, 1995 Josh Miller, P, Arizona, 2007-08 Ryan Fitzpatrick, QB, Harvard, 2013 Ryan Succop, K, South Carolina, 2015-17

<u>5</u>

Chester Marcol, K, Hillsdale, 1980 Kerry Collins, QB, Penn State, 2006-10 Jordan Palmer, QB, Texas-El Paso, 2014

6

John James, P, Florida, 1982-84 Mike Moroski, QB, California-Davis, 1985 Don McPherson, QB, Syracuse, 1990 Ian Howfield, K, Tennessee, 1991 Mike Elkins, QB, Wake Forest, 1992 Joe Nedney, K, San Jose State, 2001-04 Brett Kern, P, Toledo, 2009-17

7

Dan Pastorini, QB, Santa Clara, 1971-79 Tony Zendejas, K, Nevada-Reno, 1985-90 Kent Sullivan, P, California-Lutheran, 1991 Bucky Richardson, QB, Texas A&M, 1992-94 Reggie Roby, P, Iowa, 1996-97 Billy Volek, QB, Fresno State, 2002-06 Chris Simms, QB, Texas, 2010 Zach Mettenberger, QB, Louisiana State, 2014-15

8

Ed Baker, QB, Lafayette, 1972
John Reaves, QB, Florida, 1981
Archie Manning, QB, Mississippi, 1982-83
Joe Cooper, K, Cal-Berkeley, 1984
Jeff Gossett, P, Eastern Illinois, 1987
Steve Superick, P, West Virginia*, 1987
Teddy Garcia, K, N.E. Louisiana, 1990
Kent Sullivan, P, California-Lutheran, 1993
Aaron Elling, K, Wyoming, 2004
Matt Mauck, QB, Louisiana State, 2005
Chris Simms, QB, Texas, 2008
Matt Hasselbeck, QB, Boston College, 2011-12
John Skelton, QB, Fordham, 2013
Tyler Wilson, QB, Arkansas, 2013

Ryan Succop, K, South Carolina, 2014 Marcus Mariota, QB, Oregon, 2015-17

9

John Dietrich, K, Ball State*, 1987 Greg Montgomery, P, Michigan State, 1988-93 Steve McNair, QB, Alcorn State, 1995-2005

10

Don Trull, QB, Baylor, 1964-69 Lynn Dickey, QB, Kansas State, 1971-75 Craig Bradshaw, QB, Utah State, 1980 Oliver Luck, QB, West Virginia, 1982-86 Brent Pease, QB, Montana, 1987-88 Reggie Slack, QB, Auburn, 1990-91 Lee Williamson, QB, Presbyterian (SC), 1994 Vince Young, QB, Texas, 2006-10 Jake Locker, QB, Washington, 2011-14 Tre McBride, WR, William & Mary, 2016

11

Buddy Humphrey, QB, Baylor, 1966 Pete Beathard, QB, Southern California, 1967-69 Spike Jones, P, Georgia, 1970 Mark Moseley, K, Stephen F. Austin, 1971-72 Dave Green, P, Ohio, 1973 James Foote, QB, Delaware Valley, 1974 Tom Duniven, QB, Texas Tech, 1977-78 Harold Bailey, WR, Oklahoma State, 1981 Lee Johnson, P, Brigham Young, 1985-87 Billy Joe Tolliver, QB, Texas Tech, 1994 Steve Matthews, QB, Memphis State, 1998 Paul Williams, WR, Fresno State, 2007-08 Patrick Ramsey, QB, Tulane, 2009 Rusty Smith, QB, Florida Atlantic, 2010-13 T.J. Graham, WR, North Carolina State, 2014 Alex Tanney, QB, Monmouth, 2015-17

12

Charles Milstead, QB, Texas A&M, 1960-61
Bob Davis, QB, Virginia, 1967-69
Charley Johnson, QB, New Mexico State, 1970-71
George Amundson, RB, Iowa State, 1973-74
Guido Merkens, DB/WR, Sam Houston State, 1979
Ken Stabler, QB, Alabama, 1980-81
Brian Ransom, QB, Tennessee State, 1983-84
John Witkowski, QB, Columbia, 1986-87
Calvin Loveall, CB, Idaho, 1988
Chris Chandler, QB, Washington, 1995-96
Billy Volek, QB, Fresno State, 2000-01
Doug Johnson, QB, Florida, 2004
Justin Gage, WR, Missouri, 2007-10
Charlie Whitehurst, QB, Clemson, 2014-15

13

Alvin Haymond, S, Southern, 1973 James Foote, QB, Delaware Valley, 1976 Kevin Daft, QB, California-Davis, 1999 Jason Gesser, QB, Washington State, 2003 Stafon Johnson, RB, Southern California, 2010 Kendall Wright, WR, Baylor, 2012-16 Taywan Taylor, WR, Western Kentucky, 2017

14

Billy Anderson, QB, Tulsa, 1967 Bob Naponic, QB, Illinois, 1970 Kent Nix, QB, Texas Christian, 1972 Gifford Nielsen, QB, Brigham Young, 1978-83 Cody Carlson, QB, Baylor, 1987-94 Neil O'Donnell, QB, Maryland, 1999-03 Michael Preston, WR, Heidelberg, 2012-13 Damaris Johnson, WR, Tulsa, 2015 Eric Weems, WR, Bethune-Cookman, 2017

<u>15</u>

Jacky Lee, QB, Cincinnati, 1960-63, 1966-67 Wayne Walker, K, N.W. Louisiana, 1968 Al Johnson, S, Cincinnati, 1972-78 Craig Hentrich, P/K, Notre Dame, 1998-2009 O.J. Murdock, WR, Fort Hays State, 2011 Justin Hunter, WR, Tennessee, 2013-15 Darius Jennings, WR, Virginia, 2017

16

George Blanda, QB, Kentucky, 1960-66 Kelly Cochrane, QB, Miami (Fla.), 1972 Toni Fritsch, K, None, 1977-81 Rich Camarillo, P, Washington, 1994-95 James Ritchey, QB, Stephen F. Austin, 1996 Sloan Thomas, WR, Texas, 2005 Tre McBride, WR, William & Mary, 2015 Matt Cassel, QB, Southern California, 2016-17

17

Jerry Rhome, QB, Tulsa, 1970
Braden Beck, K, Stanford, 1971
Elmo Wright, WR, Houston, 1975
Reggie Brown, WR, Alabama State, 1993
Will Furrer, QB, Virginia Tech, 1995
Dave Krieg, QB, Milton (Wisc.), 1997-98
Chris Coleman, WR, N.C. State, 2000
Chris Davis, WR, Florida State, 2007-09
Damian Williams, WR, Southern California, 2010-13
Kris Durham, WR, Georgia, 2014
Dorial Green-Beckham, WR, Oklahoma, 2015

18

Randy Kerbow, WR, Rice, 1963-64 Charlie Joiner, WR, Grambling, 1970-72 Paul Robinson, RB, Arizona, 1972-73 Cliff Parsley, P, Oklahoma State, 1977-82 Chris Sanders, WR, Ohio State, 2002 O.J. Small, WR, Florida, 2005 Andrae Thurman, WR, Southern Oregon, 2005 Mike Williams, WR, Southern California, 2007 Kenny Britt, WR, Rutgers, 2009-13 Rishard Matthews, WR, Nevada, 2016-17

<u>19</u>

Willie Alexander, CB, Alcorn A&M, 1971-79
Guido Merkens, DB/WR, Sam Houston State, 1980
Quintin Jones, S, Pittsburgh, 1989-90
Drew Bennett, WR, UCLA, 2001
Bobby Wade, WR, Arizona, 2005-06
Justin McCareins, WR, Northern Illinois, 2008
Dominique Edison, WR, Stephen F. Austin, 2009
Devon Wylie, WR, Fresno State, 2013
Tajaé Sharpe, WR, Massachusetts, 2016-17

20

Billy Cannon, RB, Louisiana State, 1960-63 Sammy Weir, WR, Arkansas State, 1965 Dick Compton, WR, McMurray, 1965 Miller Farr, CB, Wichita State, 1967-69 Rhett Dawson, WR, Florida State, 1972 Billy Parks, WR, Cal State-Long Beach, 1973-75

ALL-TIME JERSEY NUMBERS

Bill Currier, DB, South Carolina, 1977-79
Willie Tullis, DB, Troy State, 1981-84
Allen Pinkett, RB, Notre Dame, 1986-91
Emanuel Martin, CB, Alabama State, 1993
Rodney Thomas, RB, Texas A&M, 1995-98
Mike Green, RB, Houston, 2000-02
Mike Echols, CB, Wisconsin, 2003-04
Travis Henry, RB, Tennessee, 2005-06
Nick Harper, CB, Fort Valley State, 2007-09
Alterraun Verner, CB, UCLA, 2010-13
Bishop Sankey, RB, Washington, 2014-15
Perrish Cox, CB Okalahoma State, 2016
D'Joun Smith, CB, Florida Atlantic, 2016

21

Ken Hall, RB, Texas A&M, 1960-61 Bobby Brezina, RB, Houston, 1963 Pete Johns, S, Tulane, 1967-68 John Douglas, CB, Texas Southern, 1969 John Hadl, QB, Kansas, 1976-77 Charles Jefferson, DB, McNeese State, 1979-80 Tate Randle, DB, Texas Tech, 1982 Derrick Hatchett, CB, Texas, 1983 Bo Eason, S, California-Davis, 1984-86 Craig Birdsong, S, North Texas State, 1987 Bo Eason, S, California-Davis, 1987 Tracey Eaton, S, Portland State, 1988-89 Leander Knight, S, Montclair State, 1990 Jerry Gray, CB, Texas, 1992 Mel Gray, KR/WR, Pudue, 1995-97 Samari Rolle, CB, Florida State, 1998-2004 Reynaldo Hill, CB Florida, 2005-08 Javon Ringer, RB, Michigan State, 2009-12 George Wilson, S, Arkansas, 2013-14 Da'Norris Searcy, S, North Carolina, 2015-17

<u>22</u>

Don Brown, RB, Houston, 1960 Joe Majors, DB, Florida State, 1960 Gary Wisener, CB, Baylor, 1961 Bob Suci, S, Michigan State, 1962 Benny Nelson, S, Alabama, 1964 B.W. Cheeks, RB, Texas Southern, 1965 Zeke Moore, CB, Lincoln, 1967-77 Bill Kay, CB, Purdue, 1981-83 Larry Griffin, DB, North Carolina, 1986 Kenny Johnson, S, Mississippi State, 1986-89 Herbie Anderson, CB, Texas A&I, 1991 Tony Brown, CB, Fresno State, 1992-93 Tomur Barnes, CB, North Texas, 1994-96 Mike Archie, RB, Penn State, 1997-98 Andre Dyson, CB, Utah, 2001-04 Vincent Fuller, S, Virginia Tech, 2005-10 Jackie Battle, RB, Houston, 2013 Dexter McCluster, RB, Mississippi, 2014-15 Derrick Henry, RB, Alabama, 2016-17

23

Bobby Jancik, S, Lamar Tech, 1962-67 Bob Smith, S, Miami (Ohio), 1968 Jerry LeVias, WR, Southern Methodist, 1969-70 Vic Washington, RB, Wyoming, 1974 Tom Dempsey, K, Palomar J.C., 1977 Greg Hill, CB, Oklahoma State, 1983 Richard Johnson, CB, Wisconsin, 1985-92 Blaine Bishop, S, Ball State, 1993-2001 Donnie Nickey, S, Ohio State, 2003-10 Jamie Harper, RB, Clemson, 2011-12 Shonn Greene, RB, Iowa, 2013-14 David Cobb, RB, Minnesota, 2015 Brice McCain, CB, Utah, 2016-17

24

Julian Spence, S, Huston-Tillotson, 1960-61
Mike Richardson, RB, Southern Methodist, 1969-71
Mike Montgomery, WR, Kansas State, 1974
Steve Brown, CB, Oregon, 1983-87
Charles Clinton, CB, San Jose State*, 1987
Steve Brown, CB, Oregon, 1988-90
Steve Jackson, CB, Purdue, 1991-99
Tony Beckham, CB, Wisconsin-Stout, 2002-05
Chris Hope, S, Florida State, 2006-11
Coty Sensabaugh, CB, Clemson, 2012-15
Daimion Stafford, S, Nebraska, 2016
Kalan Reed, CB, Southern Mississippi, 2017

<u>25</u>

Gene Jones, CB, Rice, 1961 Ode Burrell, RB, Mississippi State, 1964-69 John Charles, S, Purdue, 1971-74 Kurt Knoff, DB, Kansas, 1977-78 Keith Bostic, S, Michigan, 1983-88 Bubba McDowell, S, Miami (Fla.), 1989-94 Torey Hunter, CB, Washington State, 1995 Denard Walker, CB, Louisiana State, 1997-2000 DeRon Jenkins, CB, Tennessee, 2001 Tank Williams, S, Stanford, 2002-05 LenDale White, RB, Southern California, 2006-09 Anthony Smith, S, Syracuse, 2011 Darius Reynaud, RB/KR/PR, West Virginia, 2012-13 Blidi Wreh-Wilson, CB, Connecticut, 2014-15 Rashad Johnson, S, Alabama, 2016 Adoree' Jackson, CB, Southern California, 2017

<u> 26</u>

Lawrence Elkins, WR, Baylor, 1965-68 Larry Eaglin, CB, Stephen F. Austin, 1973 Rob Carpenter, RB, Miami (Ohio), 1977-81 Darryl Meadows, DB, Toledo, 1983-84 Audray McMillian, CB, Houston, 1985-87 Tony Newsom, CB, Stephen F. Austin*, 1987 Bo Orlando, S, West Virginia, 1990-94 Chuck Cecil, S. Arizona, 1995 Rayna Stewart, S/CB, Northern Arizona, 1996-97 Spencer George, RB, Rice, 1998-99 Andre Woolfolk, CB, Oklahoma, 2003-06 Tuff Harris, DB, Montana, 2008 Kevin Kaesviharn, S, Augustana (S.D.), 2009 Jordan Babineaux, S, Southern Arkansas, 2011-12 Markelle Martin, S, Oklahoma State, 2013 Leon Washington, RB, Florida State, 2013 Antonio Andrews, RB, Western Kentucky, 2014-16 Logan Ryan, CB, Rutgers, 2017

<u>27</u>

Freddy Glick, S, Colorado State, 1961-66 Glen Bass, WR, East Carolina, 1967-68 Joe Blahak, S, Nebraska, 1973 Greg Stemrick, CB, Colorado State, 1975-82 Mike Kennedy, DB, Toledo, 1984 Sonny Brown, S, Oklahoma, 1987 Donovan Small, S, Minnesota*, 1987 Tony Newsom, CB, Stephen F. Austin, 1987 Quintin Jones, S, Pittsburgh, 1988-89 Terry Kinard, S, Clemson, 1990 Terry Hoage, S, Georgia, 1993 Odie Harris, S/CB, Sam Houston State, 1995 Eddie George, RB, Ohio State, 1996-2003

28

Charles Frazier, WR, Texas Southern, 1962-68 Andy Hopkins, RB, Stephen F. Austin, 1971 Bill Thomas, RB, Boston College, 1973 Mike Weger, S, Bowling Green, 1976-77 Jack Tatum, DB, Ohio State, 1980 Rich Thomaselli, RB, West Virginia-Wesleyan, 1981-82

Allen Lyday, S, Nebraska, 1984-87
Emmuel Thompson, CB, Texas A&I*, 1987
Cris Dishman, CB, Purdue, 1988-96
George McCullough, CB, Baylor, 1997-99
Aric Morris, S, Michigan State, 2000-02
Dwone Hicks, RB, Middle Tennessee State, 2003
Lamont Thompson, S, Washington State, 2004-06
Chris Barclay, RB, Wake Forest, 2007
Chidi Iwuoma, CB, California, 2007
Chris Johnson, RB, East Carolina, 2008-13
Marqueston Huff, DB, Wyoming, 2014-15
Cody Riggs, CB, Notre Dame, 2016
Khalfani Muhammad, RB, California, 2017

29

Ken Houston, S, Prairie View, 1967-72 Leonard Fairley, S, Alcorn A&M, 1974 Willie Germany, S, Morgan State, 1975 Rich Sowells, DB, Alcorn State, 1977 Guido Merkens, DB/WR, Sam Houston State, 1978 Patrick Allen, CB, Utah State, 1985-87 Robert White, CB, Lamar*, 1987 Patrick Allen, CB, Utah State, 1988-90 Darryll Lewis, CB, Arizona, 1991-98 Joe Walker, S. Nebraska, 2001 Rich Coady, S, Texas A&M, 2002 Chris Brown, RB, Colorado, 2003-07 Chris Carr, DB, Boise State, 2008 Ryan Mouton, CB, Hawaii, 2009-12 Blidi Wreh-Wilson, CB, Connecticut, 2013 Leon Washington, RB, Florida State, 2014 Perrish Cox, CB, Oklahoma State, 2015 DeMarco Murray, RB. Oklahoma, 2016-17

30

Mike Dukes, LB, Clemson, 1960-63 Charles Rieves, LB, Houston, 1964 Bernie Parrish, CB, Florida, 1966 Hoyle Granger, RB, Mississippi State, 1972 Don Hardeman, RB, Texas A&I, 1975-77 Kenny King, RB, Oklahoma, 1979 Larry Moriarty, FB, Notre Dame, 1983-86 Mike Rozier, RB, Nebraska, 1987 Herman Hunter, RB, Tennessee State*, 1987 Mike Rozier, RB, Nebraska, 1988-90 Victor Jones, RB, Louisiana State, 1991 Mike Davis, CB, Cincinnati, 1994 Anthony Dorsett, CB, Pittsburgh, 1996-97 Donald Mitchell, CB, Southern Methodist, 1999-2002 Rich Gardner, CB, Penn State, 2004-05 Eric King, CB, Wake Forest, 2006-08 Jason McCourty, CB, Rutgers, 2009-16

<u>31</u>

Doug Cline, LB, Clemson, 1960-66 Mike Voight, RB, North Carolina, 1977 Brian Duncan, RB, Southern Methodist, 1978 Gary Allen, RB, Hawaii, 1982 Jeff Donaldson, S, Colorado, 1984-87 Larry Joyner, S, Minnesota*, 1987 Kurt Kafentzis, S, Hawaii*, 1987

ALL-TIME JERSEY NUMBERS

Keith McDonald, WR, San Jose State*, 1987 Jeff Donaldson, S, Colorado, 1988-89 Quintin Jones, S, Pittsburgh, 1990 Marcus Robertson, S, Iowa State, 1991-2000 Lance Schulters, S, Hofstra, 2002-04 Marcus Randall, S, Louisiana State, 2005 Cortland Finnegan, CB, Samford, 2006-11 Markelle Martin, S, Oklahoma State, 2012 Bernard Pollard, S, Purdue, 2013-14 Josh Aubrey, S, Stephen F. Austin, 2015 Kevin Byard, S, Middle Tennessee State, 2016-17

<u>32</u>

Dave Smith, RB, Ripon, 1960-64 Jack Spikes, RB/K, Texas Christian, 1965 Hoyle Granger, RB, Mississippi State, 1966-70 Ward Walsh, RB, Colorado, 1971-72 Ron Lumpkin, CB, Arizona State, 1975 Vernon Perry, S. Jackson State, 1979-82 Stan Edwards, RB, Michigan, 1984-86 Alonzo Highsmith, FB, Miami (Fla.), 1987 Ricky Moore, FB, Alabama*, 1987 Alonzo Highsmith, FB, Miami (Fla.), 1988-89 Spencer Tillman, RB, Oklahoma, 1992-94 Mike Archie, RB, Penn State, 1996 Tomur Barnes, CB, North Texas, 1997 Bobby Myers, S, Wisconsin, 2000-02 Antowain Smith, RB, Houston, 2004 Pacman Jones, CB, West Virginia, 2005-06 Robert Johnson, S, Utah, 2010-12 Micah Pellerin, DB, Hampton, 2013 Brandon Harris, CB, Miami (Fla.), 2014-15 David Fluellen, RB, Toledo, 2016-17

<u>33</u>

Bob White, RB, Ohio State, 1960 John Guzik, LB, Pittsburgh, 1961 Gene Babb, LB, Austin College, 1962-63 W.K. Hicks, CB, Texas Southern, 1964-69 Benny Johnson, CB, J.C. Smith, 1970-73 Mark Cotney, S, Cameron State, 1975 Joe Dawkins, RB, Wisconsin, 1976 J.C. Wilson, DB, Pittsburgh, 1978-83 Mike Rozier, RB, Nebraska, 1985-86 Spencer Tillman, RB, Oklahoma, 1987-88 Billy Bell, CB, Lamar, 1989 Gary Brown, RB, Penn State, 1991-95 Ronnie Harmon, RB, Iowa, 1996-97 Anthony Dorsett, CB, Pittsburgh, 1998-99 Michael Booker, CB, Nebraska, 2000-01 Greg Comella, FB, Stanford, 2002 Ray Jackson, RB, Cincinnati, 2003 Jarrett Payton, RB, Miami (Fla.), 2005 Michael Griffin, S, Texas, 2007-15 Tye Smith, CB, Towson, 2017

<u>34</u>

Chuck Kendall, S, UCLA, 1960
Jack Laraway, LB, Purdue, 1961
Dalton Hoffman, RB, Baylor, 1964-65
Theo Viltz, CB, Southern California, 1966
Joe Dawkins, RB, Wisconsin, 1970-71
Willie Rodgers, RB, Kentucky State, 1972-75
Earl Campbell, RB, Texas, 1978-84

35

Bo Dickenson, RB, Southern Mississippi, 1963 John H. Johnson, RB, Arizona State, 1966 Woody Campbell, RB, Northwestern, 1967-71

Stan Edwards, RB, Michigan, 1982-83 Richard Williams, RB, Memphis State, 1984 Ray Wallace, FB, Purdue, 1986-87 Eric Cobble, RB, S.W. Texas State*, 1987 John Henry Mills, TE/LB, Wake Forest, 1995 Marion Butts, RB, Florida State, 1995 Spencer George, RB, Rice, 1997 Perry Phenix, S, Southern Mississippi, 1998-2001 Robert Holcombe, RB, Illinois, 2002-04 Quinton Ganther, RB, Utah, 2006-08 Alvin Pearman, RB, Virginia, 2009 Chris Hawkins, CB, Louisiana State, 2011 Tracy Wilson, S, Northern Illinois, 2012 Shann Schillinger, S, Montana, 2013 Jemea Thomas, DB, Georgia Tech, 2014 Terrance West, RB, Towson, 2015 Curtis Riley, DB, Fresno State, 2016-17

36

Donnie Stone, RB, Arkansas, 1966
Roy Hopkins, RB, Texas Southern, 1967-71
Bob Gresham, RB, West Virginia, 1973-74
Robert Holmes, RB, Southern, 1975
Carter Hartwig, DB, Southern California, 1979-84
Chuck Banks, FB, West Virginia Tech, 1987
Dee Thomas, CB, Nicholls State, 1990
Melvin Aldridge, S, Murray State, 1993
Mike Echols, CB, Wisconsin, 2002
Michael Waddell, CB, North Carolina, 2004-06
Rafael Little, RB, Kentucky, 2008
Jamar Love, CB, Arkansas, 2009
Darren Evans, Virginia Tech, 2012
Khalid Wooten, CB, Nevada, 2013-14
LeShaun Sims, CB, Southern Utah, 2016-17

<u>37</u>

Charlie Hennigan, WR, N.W. Louisiana, 1960 Ron Botchan, LB, Occidental, 1961 Jess Lewis, LB, Oregon State, 1970 Dave Olerich, LB, San Francisco, 1971 Jeff Severson, S, Cal State-Long Beach, 1973 Mike Reinfeldt, S, Wisconsin-Milwaukee, 1976-83 Rod Kush, S. Nebraska-Omaha, 1985-86 Victor Jones, RB, Louisiana State, 1990 Todd McNair, RB/FB, Temple, 1994 Rafael Robinson, S. Wisconsin, 1996 Dainon Sidney, CB, Alabama Birmingham, 1998-2002 Thomas Wright, S, Michigan State, 2003 Lamont Thompson, S, Washington State, 2003 Calvin Lowry, S, Penn State, 2006-07 Rod Hood, CB, Auburn, 2009-10 Tommie Campbell, CB, California (Pa.), 2011-13 Cody Riggs, CB, Notre Dame, 2015 Kalan Reed, CB, Southern Mississippi, 2016 Johnathan Cyprien, S, Florida International, 2017

38

Rich Johnson, RB, Illinois, 1969
C.L. Whittington, FS, Prairie View, 1974-78
Willie Joyner, RB, Maryland, 1984
Domingo Bryant, S, Texas A&M, 1987
Mark Gehring, TE, Eastern Washington*, 1987
Domingo Bryant, S, Texas A&M, 1988
Mike Dumas, S, Indiana, 1991-93
Dan Alexander, RB/FB, Nebraska, 2001
Jason Hebert, S, Rice, 2002
Tyrone Poole, CB, Fort Valley State, 2008
Pete Ittersagen, CB, Wheaton, 2010
Al Afalava, S, Oregon State, 2012
Brandon Ghee, CB, Wake Forest, 2014

B.W. Webb, CB, William & Mary, 2015

39

Tom Smiley, RB, Lamar Tech, 1970 Robert Holmes, RB, Southern, 1971-72 Larry Poole, RB, Kent State, 1978 Adger Armstrong, RB, Texas A&M, 1980-82 Hubert Oliver, FB, Arizona, 1986 Andrew Jackson, RB, Iowa State, 1987 Lee Cole, CB, Arizona State, 1996 Nick Schommer, S, North Dakota State, 2010 Daimion Stafford, S, Nebraska, 2013-15

40

Tony Banfield, CB, Oklahoma State, 1960-65 Mickey Sutton, S, Auburn, 1966 Charlie Joiner, WR, Grambling, 1969 Lewis Jolley, RB, North Carolina, 1972-73 Donnie Craft, RB, Louisville, 1982-83 Butch Woolfolk, RB, Michigan, 1985-86 Dennis Lundy, RB, Northwestern, 1995 Wes Ours, FB, West Virginia, 2001 Justin Sandy, S, Northern Iowa, 2004-05 Jeremy Cain, FB/LS, Massachusetts, 2007 Yannik Cudjoe-Virgil, LB, Maryland, 2015

41

Mark Johnston, CB, Northwestern, 1960-63
Keith Kinderman, RB, Florida State, 1965
Larry Carwell, CB, Iowa State, 1967-68
Leroy Mitchell, CB, Texas Southern, 1969-70
Leroy Sledge, RB, Bakersfield J.C., 1971
Alvin Wyatt, CB, Bethune-Cookman, 1973
Terence Wells, RB, Southern Mississippi, 1974
Sean Jackson, RB, Florida State, 1994
Lorenzo Neal, FB, Fresno State, 1999-2000
Kelly Herndon, CB, Toledo, 2007
Cary Williams, CB, Washburn, 2008-09
Corey Lynch, S, Appalachian State, 2013
J.R. Tavai, LB, Southern California, 2015
Brynden Trawick, S, Troy, 2017

<u>42</u>

Sid Blanks, RB, Texas A&I, 1964-68
Jim Tolbert, CB, Lincoln, 1972
Tommy Maxwell, S, Texas A&M, 1974
Altie Taylor, RB, Utah State, 1976
Robert Woods, WR, Grambling, 1978
Boobie Clark, RB, Bethune-Cookman, 1979-80
Steve Avery, FB, Northern Michigan, 1989
Armon Williams, S/LB, Arizona, 1997
Skip Hicks, RB, UCLA, 2001
Scott McGarrahan, S, New Mexico, 2003-04
Damien Nash, RB, Missouri, 2005
Chris Henry, RB, Arizona, 2007-09
Collin Mooney, FB, Army, 2012-13
Dorin Dickerson, TE, Pittsburgh, 2015

<u>43</u>

Jim Norton, S, Idaho, 1960-68

44

Charles Tolar, RB, N.W. Louisiana, 1960-66 Johnny Peacock, S, Houston, 1969-70 Fred Willis, RB, Boston College, 1972-77 Lorenzo White, RB, Michigan State, 1988-94 Steve Hendrickson, HB/F, California, 1995 Daryl Porter, S, Boston College, 2001

ALL-TIME JERSEY NUMBERS

Troy Fleming, FB, Tennessee, 2004-05 Quinn Johnson, FB, Louisiana State, 2011 Jackie Battle, RB, Houston, 2014 Josh Carraway, OLB, Texas Christian, 2017

45

Larry Onesti, LB, Northwestern, 1962-65 Jeff Severson, S, Cal State-Long Beach, 1974 Tim Wilson, RB/TE, Maryland, 1977-82 Ira Valentine, RB, Texas A&M, 1987 Tracy Johnson, FB, Clemson, 1989 John Simon, RB, Louisiana Tech, 2002 Ahmard Hall, FB, Texas, 2006-11 Quinn Johnson, FB, Louisiana State, 2012-13 Jalston Fowler, FB, Alabama, 2015-17

46

Claude King, RB, Houston, 1961 Bob Jackson, RB, New Mexico State, 1964 Paul Guidry, LB, McNeese State, 1973 Jeff Queen, TE, Morgan State, 1974 Oliver Nicholson, LB, Texas Southern, 1975 Michael Roan, TE, Wisconsin, 1995 Connor Neighbors, FB, Louisiana State, 2015 Curtis Riley, CB, Fresno State, 2015

47

Bobby Gordon, S, Tennessee, 1960 Bill Tobin, RB, Missouri, 1963 Pete Jaquess, CB, New Mexico, 1964-65 Allen Trammell, S, Florida, 1966 Ronnie Coleman, RB, Alabama A&M, 1974-81 Le'Shai Maston, RB, Baylor, 1993-94 Ben Hartsock, TE, Ohio State, 2006 Valentino Blake, CB, Texas El Paso, 2016

<u>48</u>

Bob Atkins, S, Grambling, 1970-75 John Henry Mills, TE/LB, Wake Forest, 1993-94 Todd McNair, RB/FB, Temple, 1995 Brian Natkin, TE, Texas El-Paso, 2001 Casey Cramer, TE, Dartmouth, 2006-08 Beau Brinkley, LS, Missouri, 2012-17

49

Dick Cunningham, LB, Arkansas, 1973 Mike Barber, TE, Louisiana Tech, 1976 Sam Williams, CB, New Mexico Highlands, 1976 Arrike James, TE, Delta State, 1987 Roderick Lewis, TE, Arizona, 1994-97 Chad Hayes, TE, Maine, 2002 Spencer Toone, LB, Utah, 2006 LeVar Woods, LB, Iowa, 2006-07

<u>50</u>

Dennit Morris, LB, Oklahoma, 1960-61
Bobby Maples, C, Baylor, 1965-70
Guy Murdock, C, Michigan, 1972
Bill Curry, C, Georgia Tech, 1973
Duane Benson, LB, Hamline, 1975-76
Daryl Hunt, LB, Oklahoma, 1979-84
Kirk Dodge, LB, Nevada-Las Vegas, 1986
Billy Kidd, C, Houston, 1987
Paul Vogel, LB, South Carolina*, 1987
Eddie Robinson, LB, Alabama State, 1992-95
Terry Killens, LB, Penn State, 1996-2000
Rocky Boiman, LB, Notre Dame, 2002-05
David Thornton, LB, North Carolina, 2006-10

Kevin Malast, LB, Rutgers, 2011-12 Zaviar Gooden, LB, Missouri, 2013-14 Nate Palmer, LB Illinois State, 2016-17

51

John Simerson, G, Purdue, 1960
Ron Caveness, LB, Arkansas, 1966-68
Calvin Hunt, C, Baylor, 1972
Ron Lou, C, Arizona State, 1973
Ted Thompson, LB, Southern Methodist, 1975-84
Eric Fairs, LB, Memphis State, 1986-91
Micheal Barrow, LB, Miami (Fla.), 1993
Lemanski Hall, LB, Alabama, 1994-97
Lonnie Marts, LB, Tulane, 1998
Greg Favors, LB, Mississippi State, 1999-2001
Robert Reynolds, LB, Ohio State, 2004-06
Jorge Cordova, LB, Nevada, 2007
Gerald McRath, LB, Southern Mississippi, 2009-12
David Bass, LB, Missouri Western State, 2015-16
Victor Ochi, OLB, Stony Brook, 2017

<u>52</u>

Bob Schmidt, C, Minnesota, 1961-63 Sammy Odom, LB, N.W. Louisiana, 1964 Garland Boyette, LB, Grambling, 1966-72 Calvin Hunt, C, Baylor, 1973 Duane Benson, LB, Hamline, 1974 Robert Brazile, LB, Jackson State, 1975-84 Jay Pennison, C, Nicholls State, 1986 Billy Kidd, C, Houston*, 1987 Jay Pennison, C, Nicholls State, 1987-90 Barron Wortham, LB, Texas El-Paso, 1994-99 Justin Ena, LB, Brigham Young, 2004 Colby Bockwoldt, LB, Brigham Young, 2006 Rvan Fowler, LB, Duke, 2007-08 Jamie Winborn, LB, Vanderbilt, 2009-10 Colin McCarthy, LB, Miami, 2011-14 Steve Johnson, LB, Kansas, 2015 Aaron Wallace, LB, UCLA, 2016-17

53

Hugh Pitts, C, Texas Christian, 1960 Jerry Fowler, G. N.W. Louisiana, 1964 John Carrell, LB, Texas Tech, 1966 Lloyd Wainscott, LB, Texas, 1969-70 Ted Washington, LB, Mississippi Valley, 1973 Fred Hoaglin, C, Pittsburgh, 1974-75 Ron Lou, C, Arizona State, 1976 Art Stringer, LB, Ball State, 1977-79 Thomas Henderson, LB, Langston, 1980 Avon Riley, LB, UCLA, 1981-86 Eugene Seale, LB, Lamar, 1987 Thad Jefferson, LB, Hawaii*, 1987 Eugene Seale, LB, Lamar, 1988-92 Brett Faryniarz, LB, San Diego State, 1994 Mark Stepnoski, C, Pittsburgh, 1995-98 Keith Bulluck, LB, Syracuse, 2000-09 Rennie Curran, LB, Georgia, 2010 Zac Diles, LB, Kansas State, 2012 Moise Fokou, LB, Maryland, 2013 Quentin Groves, LB, Auburn, 2014 Deiontrez Mount, LB, Louisville, 2015 Daren Bates, LB, Auburn, 2017

<u>54</u>

John Meyer, LB, Notre Dame, 1966-67 Steve Quinn, C, Notre Dame, 1968 Claude Harvey, LB, Prairie View, 1971 Gregg Bingham, LB, Purdue, 1973-84 Al Smith, LB, Utah State, 1987 Larry Smith, LB, Kentucky*, 1987 Al Smith, LB, Utah State, 1988-96 Phil Glover, LB, Utah, 1999 Rocky Calmus, LB, Oklahoma, 2002-04 Eugene Amano, C/G, S.E. Missouri State, 2005-12 Zac Diles, LB, Kansas State, 2013 Avery Williamson, LB, Kentucky, 2014-17

<u>55</u>

John Frongillo, C, Baylor, 1962-66
Marion Rushing, LB, Southern Illinois, 1968
Richard Lewis, LB, Portland State, 1972
Ralph Cindrich, LB, Pittsburgh, 1973-74
Carl Mauck, C, Southern Illinois, 1975-81
Jim Romano, C, Penn State, 1984-86
John Flannery, G/C, Syracuse, 1991-94
John Henry Mills, TE/LB, Wake Forest, 1995-96
Eddie Robinson, LB, Alabama State, 1998-2001
Brad Kassell, LB, N. Texas State, 2002-05
Stephen Tulloch, LB, N.C. State, 2006-10
Barrett Ruud, LB, Nebraska, 2011
Zach Brown, LB, North Carolina, 2012-15
Sean Spence, LB, Miami (Fla.), 2016
Jayon Brown, LB, UCLA, 2017

<u>56</u>

Phil Perlo, G, Maryland, 1960 Wayne Frazier, C, Auburn, 1965 Olen Underwood, LB, Texas, 1966-70 Bob Young, G, Howad Payne, 1971 Guy Roberts, LB, Maryland, 1972-75 Dennis Havig, G, Colorado, 1976 Mike Murphy, LB, S.W. Missouri State, 1979 Art Stringer, LB, Ball State, 1980-81 Robert Abraham, LB, N.C. State, 1982-87 Toby Caston, LB, Louisiana State, 1988 Scott Kozak, LB, Oregon, 1989-93 Micheal Barrow, LB, Miami (Fla.), 1994-96 Lonnie Marts, LB, Tulane, 1997 Randall Godfrey, LB, Georgia, 2000-02 Ray Wells, LB, Arizona, 2003 Cody Spencer, LB, North Texas, 2004-05 Jon Dorenbos, LS, Texas El-Paso, 2006 Colin Allred, LB, Baylor, 2007-10 Akeem Ayers, LB, UCLA, 2011-14 Dontay Moch, OLB, Nevada, 2014

<u>57</u>

George Belotti, C, Southern California, 1960-61 Ed Watson, LB, Grambling, 1969 Richard Cheek, G, Auburn, 1972 Sam Gruneisen, C, Villanova, 1973 Steve Kiner, LB, Tennessee, 1974-78 John Corker, LB, Oklahoma State, 1980-82 Tim Joiner, LB, Louisiana State, 1983-84 Walter Johnson, LB, Louisiana Tech, 1987 Byron Johnson, LB, Baylor*, 1987 Walter Johnson, LB, Louisiana Tech, 1988 Lenoy Jones, LB, Texas Christian, 1996-98 Frank Chamberlin, LB, Boston College, 2000-02 Jordan Kramer, LB, Idaho, 2003-04 Jon Dorenbos, LS, Texas El-Paso, 2005 Terna Nande, LB, Miami (Ohio), 2006 Rich Scanlon, LB, Syracuse, 2007 Josh Stamer, LB, South Dakota, 2008 Patrick Bailey, LB, Duke, 2010-13 James Anderson, LB, Virginia Tech, 2014 Justin Staples, LB, Illinois, 2014-16

ALL-TIME JERSEY NUMBERS

58

Pete Barnes, LB, Southern, 1967-68 Ron Pritchard, LB, Arizona State, 1969-72 Marvin Davis, LB, Southern, 1974 Ralph Cindrich, LB, Pittsburgh, 1975 Tim Rossovich, LB, Southern California, 1976 David Carter, C. Western Kentucky, 1977-84 Mike Kelley, C/G, Notre Dame, 1985-87 John Brantley, LB, Georgia, 1989 Joe Bowden, LB, Oklahoma, 1992 Wilber Marshall, LB, Florida, 1993 Joe Bowden, LB, Oklahoma, 1995-99 Byron Thweatt, LB, Virginia, 2001 Ken Amato, LS, Montana State, 2003-11 Xavier Adibi, LB, Virginia Tech, 2012 Shaun Phillips, OLB, Purdue, 2014 Kaelin Burnett, LB, Nevada, 2014

<u>59</u>

Phil Croyle, LB, Cal-Berkeley, 1971-73 Brian McConnell, LB, Michigan, 1973 Ted Washington, LB, Mississippi Valley, 1974-82 John Grimsley, LB, Kentucky, 1984-87 Scott Fox, LB, Austin Peay*, 1987 John Grimsley, LB, Kentucky, 1988-90 Joe Bowden, LB, Oklahoma, 1993-94 James Logan, LB, Memphis, 1995 Dennis Stallings, LB, Illinois, 1997-98 Doug Colman, LB, Nebraska, 1999 Peter Sirmon, LB, Oregon, 2000-06 Gilbert Gardner, LB, Purdue, 2007 Stanford Keglar, LB, Purdue, 2008-09 Tim Shaw, LB, Penn State, 2010-12 Rob Turner, C/G, New Mexico, 2013 Wesley Woodyard, LB, Kentucky, 2014-17

60

Jim McCanless, G, Clemson, 1960 Buzz Guy, G, Duke, 1961 Tom Regner, G, Notre Dame, 1967-72 Al Jenkins, G, Morris Brown, 1973 Ed Fisher, G, Arizona State, 1975-82 Hicham El-Mashtoub, C, Arizona, 1995-96 Kevin Long, C, Florida State, 1998-2001 Aaron Graham, C, Nebraska, 2002 Jacob Bell, G/T, Miami (Ohio), 2004-07 Kevin Matthews, C, Texas A&M, 2010-12 Chris Spencer, G/C, Mississippi, 2013-14 Quinton Spain, G, West Virginia, 2015 Ben Jones, C, Georgia, 2016-17

<u>61</u>

Bob Talamini, G, Kentucky, 1960-67
Hank Autry, C, Southern Mississippi, 1969-70
Walter Highsmith, T, Florida A&M, 1972
Harris Jones, G, J.C. Smith, 1973-74
Larry Harris, G, Oklahoma State, 1978
Wes Phillips, T, Lenoir Rhyne, 1979
Purvis Hunt, G/T, Mississippi State, 1995-96
Evan Pilgrim, G, Brigham Young, 1998
Barry Hall, OT, Middle Tennessee State, 2001
Marico Portis, G, Alabama, 2004
Joel Rodriguez, C, Miami (Fla.), 2005
Fernando Velasco, C/G, Georgia, 2009-12
Kevin Matthews, C, Texas A&M, 2013
Gabe Ikard, C, Oklahoma, 2014
Corey Levin, G/C, Chattanooga, 2017

62

Wahoo McDaniel, LB, Oklahoma, 1960
Dick Frey, G, Texas A&M, 1961
Jim Hayes, DT, Jackson State, 1965-66
Ed Marcontell, G, Lamar Tech, 1967
Jim LeMoine, G, Utah State, 1968-69
Ken Grant, G, Howard Payne, 1970
Jerry Sturm, C, Illinois, 1971
Ralph Miller, G, Alabama State, 1972-73
John Schuhmacher, G, Southern Califomia, 1978-85
Jerrell Franklin, G, Southern*, 1987
Doug Kellemeyer, G, Brigham Young*, 1987
Craig Page, C, Georgia Tech, 1999
Kyle DeVan, C/G, Oregon State, 2012
Brian Schwenke, C, California, 2013-17

63

Hogan Wharton, G, Houston, 1960-63 Doug Wilkerson, G, North Carolina Central, 1970 Levert Carr, T, No. Central State, 1972-73 Ronnie Carroll, G/DT, Sam Houston State, 1974-75 Steve Baumgartner, DE, Purdue, 1977-79 Bob Young, G, Howad Payne, 1980 Mike Munchak, G, Penn State, 1982-93

64

Fred Wallner, G, Notre Dame, 1960
Willis Perkins, G, Texas Southern, 1961, 1963
Bud McFadin, DT, Texas, 1964-65
Dick Swatland, G, Notre Dame, 1968
Ron Saul, G, Michigan State, 1970-75
George Reihner, G, Penn State, 1977-80, 1982
Joe Dixon, DT, Tulsa, 1987
Erik Norgard, C/G, Colorado, 1990-98
Gennaro DiNapoli, G, Virginia Tech, 2002
Eugene Amano, C/G, S.E. Missouri State, 2004
Seth Wand, T, N.W. Missouri State, 2006
Leroy Harris, G/C, N.C. State, 2007-12
Josh Kline, G, Kent State, 2016-17

<u>65</u>

Gary Greaves, DE, Miami (Fla.), 1960 Elvin Bethea, DE, North Carolina A&T, 1968-83

<u>66</u>

Leo Reed, G, Colorado State, 1961 Sonny Bishop, G, Fresno State, 1964-69 Tom Funchess, T, Jackson State, 1971-73 Greg Davidson, C, North Texas, 1980-82 Pat Howell, G, Southern California, 1983-85 Clay Miller, T, Michigan*, 1987 George Yarno, C/G, Washington State, 1989 Doug Dawson, G, Texas, 1990-93 Jason Layman, T/G, Tennessee, 1996-99 Gennaro DiNapoli, G, Virginia Tech, 2000-01 Mike Otto, T, Purdue, 2007-13 Josue Matias, G/T, Florida State, 2016

67

John Wittenborn, G, S.E. Missouri, 1964-68
Mike Fanucci, DE, Arizona State, 1973
Jimmy Dean, DE, Texas A&M, 1978
Mike Stensrud, DT, Iowa State, 1979-85
Karl Morgan, DT, UCLA, 1986
Bob Otto, DE, Idaho State*, 1987
Jim Reid, T/G, Virginia, 1994-95
Tom Ackerman, G, Eastern Washington, 2002-03
Mitch Petrus, G, Arkansas, 2012

Andy Levitre, G, Oregon State, 2013-14 Quinton Spain, G, West Virginia, 2016-17

<u>68</u>

Tom Goode, C, Mississippi State, 1963-65 Rich Stotter, LB, Houston, 1968 Brian Goodman, G, UCLA, 1973-74 Al Burton, DE, Bethune-Cookman, 1976 Tom Randall, G, Iowa State, 1979 Ralph Williams, G, Southern, 1982 Les Studdard, C, Texas, 1983 Mike Golic, DT, Notre Dame, 1985-87 Vince Stroth, G, Brigham Young, 1987 Almon Young, G, Bethune-Cookman*, 1987 Tim Roberts, DT, Southern Mississippi, 1992-94 Matt Martin, T, Kansas State, 2002-03 Kevin Mawae, C, Louisiana State, 2006-09 Byron Stingily, T, Louisville, 2011-14

69

Tom Goode, C, Mississippi State, 1962
Terry Stoepel, T, Tulsa, 1970
Solomon Freelon, G, Grambling, 1972-74
Andy Dorris, DE, New Mexico State, 1977-81
Al Steinfeld, G/T, C.W. Post, 1983
Doug Williams, T/G, Texas A&M, 1986-87
Brett Petersmark, C, Eastern Michigan*, 1987
Doug Williams, T/G, Texas A&M, 1988
Jon Runyan, T, Michigan, 1996-99
Zach Piller, G, Florida, 2000-2006
Zach Clayton, DT, Auburn, 2011
Eric Olsen, G/C, Notre Dame, 2014
Andy Gallik, C/G, Boston College, 2015

70

Al Jamison, T, Colgate, 1960-62 Scott Appleton, DT, Texas, 1964-66 Carel Stith, DT, Nebraska, 1967-69 Jim Harvey, G, Mississippi, 1972 Robert Wells, T, J.C. Smith, 1972 Tody Smith, DE, Southern California, 1973 Ed Fisher, G, Arizona State, 1974 Conway Hayman, G. Delaware, 1975-80 Malcolm Taylor, DE, Tennessee State, 1982-83 Dean Steinkuhler, G/T, Nebraska, 1984-91 Stan Thomas, T, Texas, 1993-95 Mark Hatfield, T, Bishop's (Que.), 1995 Adam Haayer, OT, Minnesota, 2001 Daniel Loper, OT, Texas Tech, 2005-08 Troy Kropog, OL, Tulane, 2009-10, 2012 Daniel Baldridge, T, Marshall, 2012 Chance Warmack, G, Alabama, 2013-16

<u>71</u>

Pete Davidson, WR, Citadel, 1960 Stanley Faulkner, T, Texas, 1964 Willie Jones, DE, Kansas State, 1967 Tom Domres, DT, Wisconsin, 1968-71 Bubba McCollum, DT, Kentucky, 1974 Todd Simonsen, T, South Dakota State, 1976 Joe Owens, DE, Alcorn State, 1976 Ken Kennard, DE, Angelo State, 1977-83 Richard Byrd, DT, Southern Mississippi, 1985-89 Craig Veasey, DT/DE, Houston, 1992 Mike Teeter, DE, Michigan, 1993-94 Craig Veasey, DT/DE, Houston, 1995 Melvin Hayes, T, Mississippi State, 1996-97 Zach Piller, G, Florida, 1999 Fred Miller, T, Baylor, 2000-04

ALL-TIME JERSEY NUMBERS

Michael Roos, T, Eastern Washington, 2005-14 Dennis Kelly, T, Purdue, 2016-17

72

Jerry Helluin, DT, Tulane, 1960
Bob Kelly, DT, New Mexico State, 1962
Dan Lanphear, DE, Wisconsin, 1962
Jack Klotz, T, Penn State, 1964
George Rice, DT, Louisiana State, 1966-70
Kevin Hunt, T, Doane (Neb.), 1973-77
Mark Koncar, T, Colorado, 1982
Brian Sochia, DT, N.W. Oklahoma, 1983-85
Kent Hill, G, Georgia Tech, 1986-87
Willis Peguese, DE, Miami (Fla.), 1990-92
Brad Hopkins, T, Illinois, 1993-2005
Hall Davis, DE, Louisiana-Lafayette, 2010
Deuce Lutui, G, Southern California, 2012
Pat McQuistan, G/T, Weber State, 2013
Michael Oher, T, Mississippi, 2014

73

Dan Lanphear, DE, Wisconsin, 1960 Bob Kelly, DT, New Mexico State, 1961 Bill Herchman, DT, Texas Tech, 1962 Bob Kelly, DT, New Mexico State, 1963-64 Norman Evans, T, Texas Christian, 1965 George Allen, DT, West Texas State, 1966-67 Bob Robertson, T, Illinois, 1968 Leo Brooks, DT, Texas-Austin, 1970-72 Vernon Vanoy, DT, Kansas, 1973 Greg Sampson, T, Stanford, 1973-78 Harvey Salem, T, Cal-Berkeley, 1983-86 John Davis, G/C, Georgia Tech, 1987-88 David Williams, T, Florida, 1989-95 Scott Sanderson, T. Washington State, 1997-2000 Justin Geisinger, C/G, Vanderbilt, 2006 Jake Scott, G, Idaho, 2008-11 Steve Hutchinson, G, Michigan, 2012 Jeremiah Poutasi, G/T, Utah, 2015

74

George Shirkey, DT, Stephen F. Austin, 1960-61 Dudley Meredith, DT, Lamar Tech, 1963 Arthur Strahan, DE, Texas Southern, 1965 Willie Parker, DT, Arkansas AM&N, 1967-70 Gene Ferguson, T, Norfolk State, 1971-72 Lee Thomas, DE, Jackson State, 1975 Leon Gray, OT, Jackson State, 1979-81 Bruce Matthews, G/C/T, Southern California, 1983-2001

<u>75</u>

Don Floyd, DE, Texas Christian, 1960-68
Dudley Meredith, DT, Lamar Tech, 1968
Elbert Drungo, T, Tennessee State, 1969-77
Jesse Baker, DE, Jacksonville State (Ala.), 1979-87
Kenny Neil, DE, Iowa State*, 1987
Vince Stroth, G, Brigham Young, 1988
Craig Veasey, DT/DE, Houston, 1993
Bill Schultz, G, Southern California, 1994
Irv Eatman, T, UCLA, 1995-96
Benji Olson, G, Washington, 1998-2007
Jovan Haye, DT, Vanderbilt, 2009-10
Keyunta Dawson, DE, Texas Tech, 2012-13
Terren Jones, T, Alabama State, 2014
Antwaun Woods, NT, Southern California, 2016

76

Dalva Allen, DE, Houston, 1960

Walt Suggs, T, Mississippi State, 1962-71
Al Cowlings, LB, Southern California, 1973-74
Morris Towns, T, Missouri, 1977-83
Eric Moran, T, Washington, 1984-86
Vince Stroth, G, Brigham Young, 1987
Doug Mikolas, NT, Portland State, 1988
Jeff Alm, DT, Notre Dame, 1990-93
Jason Mathews, T, Texas A&M, 1998-2004
David Stewart, T, Mississippi State, 2005-13
Will Svitek, T, Stanford, 2014
Byron Bell, OL, New Mexico, 2015-16

77

Rich Michael, T, Ohio State, 1960-66 Rich Marshall, DT, Stephen F. Austin, 1967-68 Ben Maves, DT, Drake, 1969 Spain Musgrove, DT, Utah State, 1970 Sam Walton, T, East Texas State, 1971 Council Rudolph, DE, Kentucky State, 1972 Sid Smith, C, Southern California, 1974 Bubba Smith, DE, Michigan State, 1975-76 James Young, DE, Texas Southern, 1977-79 Angelo Fields, T, Michigan State, 1980-81 Doug France, T, Ohio State, 1983-84 Malcolm Taylor, DE, Tennessee State, 1986 Barry Pettyjohn, T, Pittsburgh, 1987 Scott Boucher, G, N.E. Louisiana*, 1987 Bruce Davis, T, UCLA, 1987-89 Kevin Donnalley, T/G, North Carolina, 1991-97 Rod Walker, DT, Troy State, 2000 Justin Hartwig, G, Kansas, 2002-05 Sean Conover, DE, Bucknell, 2006-07 Ryan Durand, G, Syracuse, 2010, 2012 Taylor Lewan, T, Michigan, 2014-17

<u>78</u>

Ron Morrison, T, New Mexico, 1960
Byron Beams, DT, Notre Dame, 1961
Ed Culpepper, DT, Alabama, 1962-63
Maxie Williams, G, S.E. Louisiana, 1965
Glen Ray Hines, T, Arkansas, 1966-70
Mike Tilleman, DT, Montana, 1971-72
John Matuszak, DT, Tampa, 1973
Curley Culp, DT, Arizona State, 1974-80
Nick Eyre, T, Brigham Young, 1981
Jerome Foster, DE, Ohio State, 1983-84
Don Maggs, T/G, Tulane, 1986-92
Keith McCants, DE, Alabama, 1993-94
Anthony Cook, DE/DT, South Carolina State, 1995-98

John Thornton, DT, West Virginia, 1999-2002 Todd Williams, G/T, Florida State, 2003-05 DeQuincy Scott, DE/DT, Southem Mississippi, 2006 Jacob Ford, DE, Central Arkansas, 2007-10 Leger Douzable, DE, Central Florida, 2012 Joe Looney, C, Wake Forest, 2015 Jack Conklin, T, Michigan State, 2016-17

<u>79</u>

Orville Trask, DT, Rice, 1960-61
Pat Holmes, DE, Texas Tech, 1966-72
Jim White, DE, Colorado State, 1974-75
Ernest Kirk, DE, Howard Payne, 1977
Wilson Whitley, DT, Houston, 1983
Bryan Caldwell, DE, Arizona State, 1984
Ray Childress, DL, Texas A&M, 1985-95
Saul Patu, DT, Oregon, 2001
Kevin Aldridge, DE/DT, Southern Methodist, 2002
Marcus White, DT, Murray State, 2005
Ulrich Winkler, DE, None, 2008

Kareem Brown, DL, Miami (Fla.), 2010 Pannel Egboh, DE, Stanford, 2012 Jarius Wynn, DE, Georgia, 2012 Jamon Meredith, T, South Carolina, 2014-15 Sebastian Tretola, G, Arkansas, 2016

<u>80</u>

James Yeats, TE, Florida, 1960 Dalva Allen, DE, Houston, 1961 Gary Cutsinger, DE, Oklahoma State, 1962-67 Andy Rice, DT, Texas Southern, 1967 Gary Cutsinger, DE, Oklahoma State, 1968 Glenn Woods, DT, Prairie View, 1969 Ron Mayo, TE, Morgan State, 1973 John Little, DT, Oklahoma State, 1975-76 Harold Bailey, WR, Oklahoma State, 1982-83 Eric Mullins, WR, Stanford, 1984-85 Steve Tasker, WR, Northwestern, 1985-86 Curtis Duncan, WR, Northwestern, 1987 Leonard Harris, WR, Texas Tech*, 1987 Curtis Duncan, WR, Northwestern, 1988-93 Haywood Jeffires, WR, N.C. State, 1994 James Thornton, TE, Cal State-Fullerton, 1995 Michael Roan, TE, Wisconsin, 1996-99 Chris Coleman, WR, N.C. State, 2001 Darrell Hill, WR, Northern Illinois, 2002-04 Bo Scaife, TE, Texas, 2005-10 Visanthe Shiancoe, TE, Morgan State, 2013 Derek Hagan, WR, Arizona State, 2014 Anthony Fasano, TE, Notre Dame, 2015-16

81

Bob McLeod, TE, Abilene Christian, 1961-65 Jim Beirne, WR, Purdue, 1968-73 John Sawver, TE. Southern Mississippi, 1975-76 Johnnie Dirden, WR, Sam Houston, 1978 Jeff Groth, WR, Bowling Green, 1979-80 Steve Bryant, WR, Purdue, 1982-84 Ernest Givins, WR, Louisville, 1986-94 Chris Sanders, WR, Ohio State, 1995-2001 Jake Schifino, WR, Akron, 2002-04 Jason McAddley, WR, Alabama, 2004 Brandon Jones, WR, Oklahoma, 2005-08 Kevin Curtis, WR, Utah State, 2011 Brandon Barden, TE, Vanderbilt, 2012-13 Josh Stewart, WR, Oklahoma State, 2014 Rico Richardson, WR, Jackson State, 2015 Jonnu Smith, TE, Florida International, 2017

82

John Carson, TE, Georgia, 1960 Ed Husmann, DT, Nebraska, 1961-65 Ron Billingsley, DT, Wyoming, 1971-72 Mack Alston, TE, Maryland State, 1974-76 Gary Garrison, WR, San Diego State, 1977 Mike Renfro, WR, Texas Christian, 1978-83 Herkie Walls, WR, Texas, 1984 Willie Drewrey, WR, West Virginia, 1985-88 Tony Jones, WR, Texas, 1990-91 Mario Bailey, WR, Washington, 1992 Travis Hannah, WR, Southern California, 1993-95 Sheddrick Wilson, WR. Louisiana State, 1996 Derrick Mason, WR, Michigan State, 1997 Yancey Thigpen, WR, Winston-Salem State, 1998-2000 Eddie Berlin, WR, Northern Iowa, 2001-04 Courtney Roby, WR, Indiana, 2005-06

Biren Ealy, WR, Houston, 2007 Donnie Avery, WR, Houston, 2011 Delanie Walker, TE, Central Missouri, 2013-17

ALL-TIME JERSEY NUMBERS

83

Ron Nery, DE, Kansas State, 1963 Willie Frazier, TE, Arkansas A&M, 1964-65, 1971 Bruce Bergey, DT, UCLA, 1971 Dave Parks, WR, Texas Tech, 1973 Jerry Broadnax, TE, Southern, 1974 Willie Frazier, TE, Arkansas A&M, 1975 Melvin Baker, WR, Texas Southern, 1976 Warren Anderson, WR, West Virginia State, 1978 Tim Smith, WR, Nebraska, 1980-86 Joey Walters, WR, Clemson, 1987 Leonard Harris, WR, Texas Tech, 1988-93 Tony Jones, WR, Texas, 1993 Malcolm Floyd (Seabron), WR, Fresno State, 1994-96 Isaac Byrd, WR, Kansas, 1997-99 Mike Leach, TE, William & Mary, 2000-01 Drew Bennett, WR, UCLA, 2002-06 Eric Moulds, WR, Mississippi State, 2007 Alge Crumpler, TE, North Carolina, 2008-09 Marc Mariani, WR, Montana, 2010-13 Rico Richardson, WR, Jackson State, 2014 Harry Douglas, WR, Louisville, 2015-17

<u>84</u>

Jack Atchason, TE, Western Illinois, 1960 Ron McDole, DE, Nebraska, 1962 Bill Miller, DT, New Mexico Highlands, 1962 Ray Jacobs, DT, Howard Payne, 1963 Johnny Baker, LB, Mississippi State, 1963-66 Donnie Davis, TE, Southern, 1970 Mack Alston, TE, Maryland State, 1973 Billy Johnson, WR/KR, Widener, 1974-80 Mike Holston, WR, Morgan State, 1981-84 Herkie Walls, WR, Texas, 1985 Haywood Jeffires, WR, N.C. State, 1987-93 Webster Slaughter, WR, San Diego State, 1994 Haywood Jeffires, WR, N.C. State, 1995 Willie Davis, WR, Central Arkansas, 1997-98 Roell Preston, WR, Mississippi, 1999 Larry Brown, TE, Georgia, 1999-2000 Bashir Yamini, WR, Iowa, 2000 Chris Jackson, WR, Washington State, 2000 Shad Meier, TE, Kansas State, 2001-04 Ben Troupe, TE, Florida, 2005-07 Dwayne Blakley, TE, Missouri, 2008 Mark Jones, WR, Tennessee, 2009 Randy Moss, WR, Marshall, 2010 Taylor Thompson, TE, Southern Methodist, 2012-14 Corey Davis, WR, Western Michigan, 2017

85

Danny Brabham, LB, Arkansas, 1963-67 Floyd Rice, LB, Alcorn A&M, 1971-73 Tody Smith, DE, Southern California, 1974-76 Richard Ellender, WR, McNeese State, 1979 Carl Roaches, KR, Texas A&M, 1980-84 Drew Hill, WR, Georgia Tech, 1985-87 Chris Darrington, WR, Weber State*, 1987 Drew Hill, WR, Georgia Tech, 1988-91 Willie Drewrey, WR, West Virginia, 1993 Pat Carter, TE, Florida State, 1994 Derek Russell, WR, Arkansas, 1996-97 Derrick Mason, WR, Michigan State, 1998-2004 Gregg Guenther, TE, Southern California, 2005 Jonathan Orr, WR, Wisconsin, 2006 Jamie Petrowski, TE, Indiana State, 2007 Nate Washington, WR, Tiffin, 2009-14 Chase Coffman, TE, Missouri, 2015

<u>86</u>

John White, TE, Texas Southern, 1960-61 Bucky Wegener, DT, Missouri, 1962-63 Stan Fanning, DE, Idaho, 1964 Robert Evans, E, Texas A&M, 1965 Monte Ledbetter, WR, N.W. Louisiana, 1967 Mac Haik, WR, Mississippi, 1968-71 Clifton McNeil, WR, Grambling, 1973 Nat Hawkins, WR, Nevada-Las Vegas, 1975 Mike Barber, TE, Louisiana Tech, 1977-81 Walt Arnold, TE, New Mexico, 1982 Herkie Walls, WR, Texas, 1983 Mike Akiu, WR, Hawaii, 1985-86 Oliver Williams, WR, Illinois*, 1987 Kenny Jackson, WR, Penn State, 1989 Alex Johnson, WR, Miami (Fla.), 1991 Corey Harris, WR, Vanderbilt, 1992 Damon Mays, WR, Missouri, 1992-93 Derek Russell, WR, Arkansas, 1995 Willie Davis, WR, Central Arkansas, 1996 Joey Kent, WR, Tennessee, 1997-99 Carl Pickens, WR, Tennessee, 2000 Justin McCareins, WR, Northern Illinois, 2001-03 Ben Troupe, TE, Florida, 2004 Roydell Williams, WR, Tulane, 2005-07 Daniel Graham, TE, Colorado, 2011 Chase Coffman, TE, Missouri, 2014 Andrew Turzilli, WR, Rutgers, 2015

<u>87</u>

Charlie Hennigan, WR, N.W. Louisiana, 1961-66 Lionel Taylor, WR, New Mexico Highlands, 1967-68 Paul Zaeske, WR, North Park, 1969-70 Linzy Cole, WR, Texas Christian, 1971 Jim Butler, TE, Tulsa, 1972 Dave Smith, WR, Indiana (Pa.), 1972 Eddie Hinton, WR, Oklahoma, 1973 Emmett Edwards, WR, Kansas, 1975 Al Darby, WR, Florida, 1976 Conrad Rucker, TE, Southern, 1978-79 Dave Casper, TE, Notre Dame, 1980-83 Walt Arnold, TE, New Mexico, 1983 Jamie Williams, TE, Nebraska, 1984-87 Scott Eccles, TE, E. New Mexico*, 1987 Jamie Williams, TE, Nebraska, 1988 Bob Mrosko, TE, Penn State, 1989 Pat Coleman, WR, Mississippi, 1990-94 James McKeehan, TE, Texas A&M, 1995-97 Kevin Dyson, WR, Utah, 1998-2002 Tyrone Calico, WR, Middle Tennessee State, 2003-05

David Givens, WR, Notre Dame, 2006-07 Lavelle Hawkins, WR, California, 2008-12 Kevin Walter, WR, Eastern Michigan, 2013 Brett Brackett, TE, Penn State, 2014 Marc Mariani, WR, Montana, 2016 Eric Decker, WR, Minnesota, 2017

88

Albert Witcher, S, Baylor, 1960
Willard Dewveall, TE, Southern Methodist, 1961-64
Bob Poole, TE, Clemson, 1966-67
Ed Carrington, TE, Virginia, 1969
Claude Harvey, LB, Prairie View, 1970
Allen Aldridge, DE, Prairie View, 1972
Jim Beirne, WR, Purdue, 1975-76
Jimmie Giles, TE, Alcorn, 1977
Rich Caster, WR, Jackson State, 1978-80
Billy Brooks, WR, Oklahoma, 1981
Chris Dressel, TE, Stanford, 1983-86

Mitch Daum, TE, Wyoming, 1987
Chris Verhulst, TE, Chico State, 1988-89
Bernard Ford, WR, Central Florida, 1990
Gary Wellman, WR, Southern California, 1991-94
Jackie Harris, TE, N.E. Louisiana, 1998-99
Erron Kinney, TE, Florida, 2000-06
Ben Hartsock, TE, Ohio State, 2007
Craig Stevens, TE, California, 2008-15
Jace Amaro, TE, Texas Tech, 2016
Luke Stocker, TE, Tennessee, 2017

<u>89</u>

Bill Groman, WR, Heidelberg, 1960-62 Dobie Craig, WR, Howard Payne, 1964 George Kinney, DE, Wylie, 1965 Bill Groman, WR, Heidelberg, 1966 Alvin Reed, TE, Prairie View, 1967-72 Earl Thomas, WR/TE, Houston, 1976 Eddie Foster, WR, Houston 1977-78 Mike McCloskey, TE, Penn State, 1983-85 Jeff Parks, TE, Auburn, 1986-87 Gerald McNeil, WR, Baylor, 1990 Frank Miotke, WR, Grand Valley State, 1991 Webster Slaughter, WR, San Diego State, 1992-93 Reggie Brown, WR, Alabama State, 1994 Frank Wycheck, TE, Maryland, 1995-2003 Cooper Wallace, TE, Auburn, 2006 Jared Cook, TE, South Carolina, 2009-12 Richard Gordon, TE, Miami (Fla.), 2014 Matthew Mulligan, TE, Maine, 2014 Phillip Supernaw, TE, Ouachita Baptist, 2015-17

<u>90</u>

George Webster, LB, Michigan State, 1967-72
Daryle Skaugstad, DT, California-Berkeley, 1981-82
Bob Hamm, DE, Nevada-Reno, 1983-84
Toby Caston, LB, Louisiana State, 1987
Ezra Johnson, DE, Morris Brown, 1990-91
Kenny Davidson, DE, Louisiana State, 1994-95
James Roberson, DE, Florida State, 1996-98
Jevon Kearse, DE, Florida, 1999-2003
Randy Starks, DT, Maryland, 2004-07
Jevon Kearse, DE, Florida, 2008-09
Marcus Howard, DE, Georgia, 2010
Derrick Morgan, DE/OLB, Georgia Tech, 2010-11
Scott Solomon, DE, Rice, 2012
Antonio Johnson, DT, Mississippi State, 2013
DaQuan Jones, DL, Penn State, 2014-17

91

Greg Sampson, T, Stanford, 1972-73 Johnny Meads, LB, Nicholls State, 1984-92 Josh Evans, DT, Alabama Birmingham, 1995-99, 2001

Albert Haynesworth, DT, Tennessee, 2002 Anthony Dunn, DE, Northern Colorado, 2003 Travis LaBoy, DE, Hawaii, 2004-07 Jason Jones, DT, Eastern Michigan, 2008-11 Derrick Morgan, DE/OLB, Georgia Tech, 2012-17

92

Tom Briehl, LB, Stanford, 1985-87 Anthony Spears, DE, Portland State, 1989 Henry Ford, DE, Arkansas, 1994-2002 Albert Haynesworth, DT, Tennessee, 2003-08 Will Witherspoon, LB, Georgia, 2010-12 Ropati Pitoitua, DE, Washington State, 2013-15 Mehdi Abdesmad, DE, Boston College, 2016 Kevin Dodd, OLB, Clemson, 2017

ALL-TIME JERSEY NUMBERS

93

Robert Lyles, LB, Texas Christian, 1984-90 Rick Graf, LB, Wisconsin, 1991-92 Jeremy Nunley, DE, Alabama, 1994-95 Mike Halapin, DT, Pittsburgh, 1996-97 Mike Sutton, DE, Louisiana State, 1998 Byron Frisch, DE, Brigham Young, 2000 Kevin Carter, DE, Florida, 2001-04 Kyle Vanden Bosch, DE, Nebraska, 2005-09 Jason Babin, DE, Western Michigan, 2010 Shaun Smith, DT, South Carolina, 2011 Mike Martin, DL, Michigan, 2012-15 Kevin Dodd, OLB, Clemson, 2016 Erik Walden, OLB, Middle Tennessee State, 2017

94

Frank Bush, LB, N.C. State, 1985-86 Charles Martin, DT, Livingston, 1987 Eric Larkin, T, Miami (Fla.)*, 1987 Glenn Montgomery, DT, Houston, 1989-95 Kendrick Burton, DE, Alabama, 1996 Mike Frederick, DE, Virginia, 1999 Juqua Thomas, DE, Oklahoma State, 2001-04 Jesse Mahelona, DT, Tennessee, 2006-07 Bryce Fisher, DE, Air Force, 2007 Sen'Derrick Marks, DT, Auburn, 2009-12 Sammie Hill, DT/NT, Stillman, 2013-15 Austin Johnson, DL, Penn State, 2016-17

95

Allen Aldridge, DE, Prairie View, 1971 William Fuller, DE, North Carolina, 1986-87 Dwain Turner, DT, Rice*, 1987 William Fuller, DE, North Carolina, 1988-93 Kanavis McGhee, DE, Colorado, 1995 Joe Salave'a, DT, Arizona, 1998-2001 Bo Schobel, DE, Texas Christian, 2004-05 Josh Savage, DE, Utah, 2006 William Hayes, DE, Winston-Salem State, 2008-11 Kamerion Wimbley, DE/OLB, Florida State, 2012-14 Angelo Blackson, DE, Auburn, 2015-16 David King, DE, Oklahoma, 2017

<u>96</u>

Sean Jones, DE, Northeastern, 1988-93
Gary Walker, DT, Auburn, 1995-98
Mike Jones, DT/DE, N.C. State, 1999
Keith Embray, DE, Utah, 2000-01
James Atkins, DT, Virginia Union, 2002-03
Jared Clauss, DT, Iowa, 2004-05
Robaire Smith, DT, Michigan State, 2006
Antonio Johnson, DT, Mississippi State, 2007
Corey Simon, DT, Florida State, 2007
Kevin Vickerson, DT, Michigan State, 2007-09
Amon Gordon, DT, Stanford, 2010
Malcolm Sheppard, DT, Arkansas, 2010-11
DaJohn Harris, DT, Southern California, 2012
Al Woods, NT, Louisiana State, 2014-16
Sylvester Williams, NT, North Carolina, 2017

97

Mike Johnson, DE, Illinois, 1984-85 Robert Banks, DE, Notre Dame, 1988 Lee Williams, DE, Bethune-Cookman, 1991-93 Bryant Mix, DT, Alcorn State, 1996-97 Jason Fisk, DT, Stanford, 1999-2001 Carlos Hall, DE, Arkansas, 2002-04 Tony Brown, DT, Memphis, 2006-10 Karl Klug, DT, Iowa, 2011-17

98

Mark Studaway, DE, Tennessee, 1984 Lynn Madsen, DE, Washington, 1986 Rayford Cooks, DE, North Texas State*, 1987 Natu Tuatagaloa, DT/DE, California, 1995 Pratt Lyons, DT/DE, Troy State (Ala.), 1997-98 Robaire Smith, DT, Michigan State, 2000-03 Antwan Odom, DE, Alabama, 2004-07 Dave Ball, DE, UCLA, 2008-12 Lavar Edwards, DE, Louisiana State, 2013 Brian Orakpo, LB, Texas, 2015-17

<u>99</u>

Ernie Ladd, DT, Grambling, 1966
Doug Smith, DT, Auburn, 1985-92
Robert Young, DE, Mississippi State, 1996
Kenny Holmes, DE, Miami (Fla.), 1997-2000
Kris Kocurek, DT, Texas Tech, 2001-02
Rien Long, DT, Washington State, 2003-06
Demetrin Veal, DT, Tennessee, 2007
Amon Gordon, DT, Stanford, 2008
Eric Bakhtiari, DE, San Diego, 2009
Marques Douglas, DT, Howard, 2010
Jurrell Casey, DT, Southern California, 2011-17

* Played in replacement games only



Eddie George and Frank Wycheck celebrate the team's victory in the 1999 AFC Championship Game.

ALL-TIME PRACTICE SQUAD PLAYERS

(Bold denotes pro	moted to active roste	r) Florine, Ron Jones, Lenoy		T LB	Ford, Willie Hayes, Chad		DB TE
	4000	Roberson, James		DE	Hebert, Jason		S
	<u>1989</u>	Running, Mitch		WR	Kassell, Brad		LB
Bell, Billy	СВ	Sanders, Chris		TE	Malano, Mike		C
Brantley, John	LB	Sanders, Chins		16	· ·		T
Hartlieb, Chuck	QB				Martin, Matt		
Norgard, Erik	С		<u> 1997</u>		Newson, Kendall		WR
Orlando, Bo	S	Adams, Louis		LB	O'Leary, Dan		TE
Rogers, Tracy	LB	George, Spencer		RB	White, Greg		DE
Spears, Anthony	DE	McCullough, Geor	rao	CB	Whiting, Teag		G
Spears, Antiliony	DE	9 .	ge				
		Mustafa, Isaiah		WR		2003	
	<u>1990</u>	Scharf, Tim		LB 	5	<u>2003</u>	
Banes, Joey	Т	Washington, T.J.		Т	Blakley, Dwayne		TE
Coleman, Pat	WR				Drumm, Brandon		FB
Friberg, Keith	LB/DE		<u>1998</u>		Dunn, Anthony		DT
•	T	Dradley Josh	1330	TE	Franklin, Brad		CB
Hough, Scott		Bradley, Josh		TE	Freeman, Rober'		CB
Lloyd, Doug	RB	George, Spencer		RB	Fryzel, Jimmy		WR
Muecke, Tom	QB	Gilbert, Lonnie		G	Harden, Cedric		DT
Slack, Reggie	QB	Jackson, Brad		LB	Jackson, Ray		RB
Snyder, Brent	QB	McElmurry, Blaine		S	Kramer, Jordan		
		Priester, Raymond		RB	,		LB
	1001	Sprotte, Jimmy		LB	Lewis, Jermaine		WR
	<u>1991</u>	Sutton, Mike		DE	Lowe, Omare		DB
Anderson, Herbie	СВ	Ward, Chris		DE	Portis, Marico		G
Johnson, Ezra	DE	waiu, Cillis		DL	Powell, Jamal		CB
Rocker, David	DT				Reid, Gabe		TE
Slack, Reggie	QB		<u> 1999</u>		Smith, Steve		CB
Thomas, Scott	T	Brown, Larry		TE	Walker, Marquise		WR
Wellman, Gary	WR	Bryant, Aaron		TE	vvalitor, marquiso		****
Weilinaii, Gary	VVIX			DE			
		Embray, Keith				2004	
	<u>1992</u>	Gould, Garett		FB	Cramer, Casey		TE
Bailey, Mario	WR	Jones, Chris		LB	Danielsen, Lane		WR
Brown, Reggie	WR	Page, Craig		С	Devoe, Todd		WR
Campbell, Joe	RB	Rafferty, lan		G	Herring, Isaac		T
		Roberts, Cleve		T			DE
Davis, Anthony	LB	Walker, Rod		DT	Johnson, Shawn		
Gisler, Mike	G	Ware, Brad		S	Kramer, Jordan		LB
Gray, Terry	G	,		•	LeJeune, Norman		S
Green, Anthony	WR		0000		McCoy, Derek		WR
Mays, Damon	WR		<u>2000</u>		Payton, Jarrett		RB
Pharms, Charles	S	Coleman, Chris		WR	Portis, Marico		G
		Dearth, James		TE	Sandy, Justin		S
	4000	Gavadza, Jason		TE	Spencer, Cody		LB
	<u>1993</u>	Jackson, Chris		WR	Swaggert, Brent		Т
Aldridge, Melvin	S	Koch, Aaron		G	onaggon, z.o		•
Benton, Gerald	WR	Leach, Mike		TE		0005	
Martin, Emanuel	СВ	McCullough, Andy		WR		<u>2005</u>	
Maston, Le'Shai	RB	Page, Craig		C	Anderson, Jason		WR
Neal, Jeff	G/T	0 ,			Bergeron, David		LB
Truitt, Leroy	T T	Rafferty, lan		G	Douglas, Robert		FB
Williams, James	DB	Walker, Rod		DT	Harris, Antoine		DB
•		Yamini, Bashir		WR	Leverette, Otis		DE
Williamson, Lee	QB				Mauck, Matt		QB
			<u>2001</u>		Newberry, Jared		LB
	<u>1994</u>	Alexander Den	<u> 2001</u>	DD			
Bailey, Mario	WR	Alexander, Dan		RB	Payton, Jarrett		RB
Barnes, Tomur	CB	Arp, Donovan		DT	Randall, Marcus		S
		Chambers, Derrick		DT	Rodriguez, Joel		С
Hall, Lemanski	LB	Combs, Derek		RB	Sandy, Justin		S
Jennings, Willie	DT	Costa, Dave		G	Small, O.J.		WR
Williamson, Lee	QB	Kocurek, Kris		DT	Thomas, Sloan		WR
		Natkin, Brian		TE	Thurman, Andrae		WR
	<u>1995</u>	Patu, Saul		DT	White, Marcus		DT
Duarres Observice		Taylor, Chris		WR			
Brown, Charlie	RB	Thomas, Tarlos		T		0000	
Evans, Josh	DT	Thweatt, Byron		LB		<u> 2006</u>	
Harden, Linc	LB				Conover, Sean		DE
Logan, James	LB	White, Reggie		RB	Ganther, Quinton		RB
Lundy, Dennis	RB				Geisinger, Justin		G
Richardson, C.J.	S		<u>2002</u>		Harris, Antoine		СВ
Strong, Jasper	WR	Aldridge, Kevin		DE	Matua, Fred		G
· .		Atkins, James		DT	Mauck, Matt		QB
	1006	Branch, Bruce		CB	Nande, Terna		LB
	<u>1996</u>	· · · · · · · · · · · · · · · · · · ·			· ·		
Cole, Lee	СВ	Fletcher, Bryan		TE	Petrowski, Jamie		TE

П	П	I-T	П.	Vī	Е	П	п	П		7	r		R	П	П	П	П	п	T	П	74	A	4	П	•
А	17	741	ш	М	E.	r	к	А	u		L	ы	(u	u	1	ľ	r	L	H		٠	-1	ī١	2

Ross, Richie	WR	Ittersagen, Pete	СВ	Sorensen, Brad	QB
•		0 /	_	The state of the s	
Snell, Isaac	G	Matthews, Kevin	C	Staples, Justin	LB
Toone, Spencer	LB	Rolle, Myron	S	Sutton, Chaz	LB
Wallace, Cooper	TE	Trahan, Patrick	LB	Tanney, Alex	QB
200	7			2015	
<u>200</u>		20	<u>)11</u>	<u>2015</u>	
Allred, Colin	LB	Donaldson, Herb	RB	Ankrah, Jason	OLB
Birdine, Larry	DE	*	G	Aubrey, Josh	S
Cain, Jeremy	LB/FB	Durand, Ryan		Cudjoe-Virgill, Yannik	OLB
Campbell, Kurt	LB	Egboh, Pannel	DE	Farrell, Dillon	C/G
•	CB	Graham, Cameron	TE	Fluellen, David	RB
Cole, Marquice		Johnson, Robert	S	•	
Ealy, Biren	WR	Kirkendoll, James	WR	Greene, Kevin	TE
Ganther, Quinton	RB	Kropog, Troy	T	Harwell, Nick	WR
Martin, Ingle	QB	Preston, Michael	WR	Kafka, Mike	QB
Matua, Fred	G	'		Lutman, Gavin	WR
Murphy, Jason	С	Wheatley, Terrence	СВ	Matias, Josue	G
Otto, Mike	Ť			McBride, Tre	WR
Pakulak, Glenn	P	20	<u>)12</u>	Pierce-Brewster, Markus	LB
The state of the s					
Petrowski, Jamie	TE	Alexander, Alvester	RB	Poehls, Will	T
Snell, Isaac	G	Barden, Brandon	TE	Renner, Bryn	QB
Vickerson, Kevin	DT	Borel, Diondre	WR	Richardson, Rico	WR
Wallace, Cooper	TE	Clayton, Zach	DT	Richardson, Shaquille	CB
Winkler, Ulrich	DE	Creer, Lennon	RB	Staples, Justin	LB
- ,		DeGeare, Chris	G	Tavai, J.R.	OLB
		Evans, Darren	RB	Webb, B.W.	CB
<u>200</u>	<u>8</u>				-
Bennett, Charles	DE	Gibson, Thaddeus	DE	Westbrook, Tevin	TE
Datish, Doug	C/G	Hazelton, Vidal	WR		
Davis, Tanard	CB	Horn, Tyler	С	2016	
,		Mohamed, Mike	LB		DE
Ealy, Biren	WR	Mooney, Collin	FB	Abdesmad, Mehdi	DE
Gordon, Amon	DT	Preston, Michael	WR	Barton, Karim	G
Harris, Tuff	DB	Tuimaunei, Suaesi	S	Brown, Kourtnei	OLB
Johnson, Antonio	DT	Webb, Martell	TE	Cunningham, Jerome	TE
Jones, Derrick	DT			Fluellen, David	RB
Martin, Ingle	QB	Wilson, Tracy	S	Krause, Jonathan	WR
Mulligan, Matthew	TE			Leslie, Jordan	WR
•	C	20	<u>)13</u>	Marz, Tyler	T
Murphy, Jason					
Parsons, Preston	QB	Adams, Jeff	T	Maye, K.J.	WR
Petrowski, Jamie	TE	Anunoby, Chigbo	DT	McBride, Tre	WR
Velasco, Fernando	C/G	Baker, George	СВ	McKinnon, Jeremiah	CB
Williams, Cary	СВ	Charles, Stefan	DT	Patrick, Ronald	С
•		Copeland, Brandon	LB	Reed, Kalan	СВ
200	0	Gaskins, Kendall	RB	Riggs, Cody	СВ
<u>200</u>		Horn, Tyler	C/G	Riley, Curtis	DB
Bakhtiari, Eric	DE	1 ' '	G G		СВ
Ball, Lance	RB	Johnson, Oscar		Smith, D'Joun	
Booty, John David	QB	Kearse, Frank	DT	Staples, Justin	LB
Brown, Kareem	DL	Netter, Al	Т	Tanney, Alex	QB
		Ojomo, Adewale	DE	Tavai, J.R.	OLB
Durand, Ryan	G	Preston, Michael	WR	Woods, Antwaun	NT
Edison, Dominique	WR	Ross, Rashad	WR	,	
Ferguson II, Rodney	RB	Schiltz, Adam	TE	004=	
King, Mitch	DT		QB	<u>2017</u>	
Morris, Phillip	WR	Smith, Rusty		Board, C.J.	WR
Rivera, Mike	LB	Taufa'Asau, Kurt	DT	Carraway, Josh	OLB
Schommer, Nick	S	Willard, Jonathan	LB	Cunningham, Jerome	TE
Trapasso, A.J.	P	Wooten, Khalid	СВ	Durden, Kenneth	CB
•		Wylie, Devon	WR	· ·	
Velasco, Fernando	C/G			Ferguson, Tyler	QB
Williams, Cary	СВ		34.4	Jennings, Darius	WR
Williams, Paul	WR	<u> </u>	<u>)14</u>	Johnson, Denzel	S
		Anderson, Ri'Shard	СВ	Marz, Tyler	Т
201	0	Andrews, Antonio	RB	Maxey, Johnny	DE
<u>201</u>		Anunoby, Chigbo	DL	Moore, Steven	Т
Butler, Carson	TE	Askew, Nate	LB	Muhammad, Khalfani	RB
Corcoran, Jack	FB	Brackett, Brett	TE	Pascal, Zach	WR
Davis, Hall	DE			*	
Donaldson, Herb	RB	Charles, Orson	TE	Seaton, Brad	T
Durand, Ryan	G	Copeland, Brandon	OLB	Semisch, Tim	TE
Edison, Dominique	WR	McCray, Justin	G	Warmsley, Julius	DE
•		Moch, Dontay	OLB	Washington Jr., Tony	OLB
Egboh, Pannel	DE	Moye, Derek	WR	Wichmann, Cody	OL
Gamble, Joel	FB/TE	Poehls, Will	T	Woods, Antwaun	NT
Geer, Riar	TE	Richardson, Rico	WR	,,,,,,,,,,,,,,,,,,,,,,,,,,,,,,,,,,,,,,,	
Hansen, Jeff	G			(Pold denotes premated to	active rectar
Hawkins, Chris	CB	Seastrunk, Lache	RB	(Bold denotes promoted to	active roster)
	-	Smallwood, Yawin	LB	1	

ALL-TIME NFL EUROPA PLAYERS

(Bold denotes played on Titans active roster)

McCullough, George Mustafa, Isaiah Ritchey, James Williams, Armon	998 CB WR QB S	Barcelona Barcelona Barcelona Barcelona
Byrd, Israel Sutton, Mike	999 CB DE	Berlin Rhein
Daft, Kevin Glover, Phil Ware, Brad	000 QB LB S	Scotland Scotland Barcelona
Brown, Demario Coleman, Chris Davis, Wade Green, Mike	001 RB WR CB RB	Rhein Amsterdam Berlin Barcelona

	2002	
Carson, Elliott	TE	Scotland
Cooper, Rafael	RB	Amsterdam
Daft, Kevin	QB	Amsterdam
Rafferty, Ian	G	Amsterdam
Raynock, Chase	T	Amsterdam
Snelling, Robbie	TE	Barcelona
Thomas, Mark	TE	Rhein
Witczak, Jason	K	Rhein
Aldridge, Kevin Hayes, Chad	2003 DE TE	Barcelona Berlin
Blakley, Dwayne	2004	Rhein
Branch, Mario	TE	Amsterdam
Jackson, Ray	T	Berlin
Smith, Steve	RB	Cologne
Washburn, Brady	CB	Amsterdam
Wright, Thomas	T	Scotland

Herrell, Ben LeJeune, Norman Massey, Sam Payton, Jarrett Smith, Joe Strong, Derrick Swaggert, Brent	2005 T S CB RB RB DE T	Amsterdam Amsterdam Berlin Amsterdam Rhein Rhein Cologne
Anderson, Jason Erickson, Mike Newberry, Jared Rodriquez, Joel Sandy, Justin Small, O.J.	2006 WR G LB C S WR	Frankfurt Berlin Frankfurt Berlin Frankfurt Amsterdam
Adibi, Nathaniel Douglas, Cody Pakulak, Glenn Petrowski, Jamie Ross, Richie	2007 DE G P TE WR	Hamburg Cologne Amsterdam Frankfurt Amsterdam

ALL-TIME STARTING QUARTERBACK SUMMARY (REGULAR SEASON)

Quarterback	Seasons	Wins	Losses	Ties	Pct.
George Blanda	1960-66	44	38	0	.537
Jacky Lee	1960-67	4	5	1	.450
Don Trull	1964-69	4	9	2	.333
Buddy Humphrey	1966	0	1	0	.000
Pete Beathard	1967-69	15	11	0	.577
Bob Davis	1967-69	3	2	1	.583
Charley Johnson	1970-71	3	11	0	.214
Jerry Rhome	1970	0	3	0	.000
John Hadl	1970	0	0	1	.500
Dan Pastorini	1971-79	53	55	0	.491
Lynn Dickey	1971-74	2	7	1	.250
Kent Nix	1972	0	1	0	.000
John Hadl	1976-77	1	5	0	.167
Gifford Nielsen	1978-83	3	11	0	.214
Ken Stabler	1980-81	16	12	0	.571
John Reaves	1981	1	1	0	.500
Archie Manning	1982-83	0	8	0	.000
Oliver Luck	1982-86	3	6	0	.333
Warren Moon	1984-93	70	69	0	.504

ı	Quarterback	Seasons	Wins	Losses	Ties	Pct.
	Brent Pease	1987-88	2	1	0	.667
	Cody Carlson	1987-94	11	8	0	.579
	Billy Joe Tolliver	1994	0	7	0	.000
	Bucky Richardson	1992-94	1	3	0	.250
	Chris Chandler	1995-96	11	14	0	.440
	Steve McNair	1995-05	76	55	0	.580
	Neil O'Donnell	1999-03	6	2	0	.750
	Billy Volek	2000-06	3	7	0	.300
	Matt Mauck	2005	0	1	0	.000
	Vince Young	2006-10	30	17	0	.638
	Kerry Collins	2006-10	15	17	0	.469
	Rusty Smith	2010-11	0	1	0	.000
	Matt Hasselbeck	2011-12	11	10	0	.524
	Jake Locker	2011-14	9	14	0	.391
	Ryan Fitzpatrick	2013	3	6	0	.333
	Charlie Whitehurst	2014	1	4	0	.200
	Zach Mettenberger	2014-15	0	10	0	.000
	Marcus Mariota	2015-17	20	22	0	.476
	Matt Cassel	2016-17	1	1	0	.500



YEAR-BY-YEAR STARTING QUARTERBACKS

2017 (9	9-7)		
Date	W-L	Opponent	Starter
Sept. 10	L	Oakland	Mariota
Sept. 17	W	Jacksonville	Mariota
Sept. 24	W	Seattle	Mariota
Oct. 1	L	Houston	Mariota
Oct. 8	L	Miami	Cassel
Oct. 16	W	Indianapolis	Mariota
Oct. 22	W	Cleveland	Mariota
Nov. 5	W	Baltimore	Mariota
Nov. 12	W	Cincinnati	Mariota
Nov. 16	L	Pittsburgh	Mariota
Nov. 26	W	Indianapolis	Mariota
Dec. 3	W	Houston	Mariota
Dec. 10	L	Arizona	Mariota
Dec. 17	L	San Francisco	Mariota
Dec. 24	L	Los Angeles Rams	Mariota
Dec. 31	W	Jacksonville	Mariota
Wild Car	rd		
Jan. 6	W	Kansas City	Mariota
Division	al		

<u>Jan. 13</u> <u>L</u> <u>New England</u> **Mariota (9-6, 1-1), Cassel (0-1)**

2016 (9-7)

_0.0(0.)				
Date	W-L	Opponent	Starter	
Sept. 11	L	Minnesota	Mariota	
Sept. 18	W	at Detroit	Mariota	
Sept. 25	L	Oakland	Mariota	
Oct. 2	L	at Houston	Mariota	
Oct. 9	W	at Miami	Mariota	
Oct. 16	W	Cleveland	Mariota	
Oct. 23	L	Indianapolis	Mariota	
Oct. 27	W	Jacksonville	Mariota	
Nov. 6	L	at San Diego	Mariota	
Nov. 13	W	Green Bay	Mariota	
Nov. 20	L	at Indianapolis	Mariota	
Nov. 27	W	at Chicago	Mariota	
Dec. 11	W	Denver	Mariota	
Dec. 18	W	at Kansas City	Mariota	
Dec. 24	L	at Jacksonville	Mariota	
Jan. 1	W	Houston	Cassel	

Mariota

Mariota (8-7), Cassel (1-0)

2015 (3-13)

2013 (3-13)				
Date	W-L	Opponent	Starter	
Sept. 13	W	at Tampa Bay	Mariota	
Sept. 20	L	at Cleveland	Mariota	
Sept. 27	L	Indianapolis	Mariota	
Oct. 11	L	Buffalo	Mariota	
Oct. 18	L	Miami	Mariota	
Oct. 25	L	Atlanta	Mettenberger	
Nov. 1	L	at Houston	Mettenberger	
Nov. 8	W	at New Orleans	Mariota	
Nov. 15	L	Carolina	Mariota	
Nov. 19	L	at Jacksonville	Mariota	
Nov. 29	L	Oakland	Mariota	
Dec. 6	W	Jacksonville	Mariota	
Dec. 13	L	at N.Y. Jets	Mariota	
Dec. 20	L	at New England	Mariota	
Dec. 27	L	Houston	Mettenberger	
Jan. 3	L	at Indianapolis	Mettenberger	

Mariota (3-9), Mettenberger (0-4)

2014 (2-14)

2017 (2 17)					
Date	W-L	Opponent	Starter		
Sept. 7	W	at Kansas City	Locker		
Sept. 14	L	Dallas	Locker		
Sept. 21	L	at Cincinnati	Locker		
Sept 28	- 1	at Indianapolis	Whitehurst		

Oct. 5	L	Cleveland	Locker	
Oct. 12	W	Jacksonville	Whitehurst	
Oct. 19	L	at Washington	Whitehurst	
Oct. 26	L	Houston	Mettenberger	
Nov. 9	L	at Baltimore	Mettenberger	
Nov. 17	L	Pittsburgh	Mettenberger	
Nov. 23	L	at Philadelphia	Mettenberger	
Nov. 30	L	at Houston	Mettenberger	
Dec. 7	L	N.Y. Giants	Mettenberger	
Dec. 14	L	N.Y. Jets	Locker	
Dec. 18	L	at Jacksonville	Whitehurst	
Dec. 28	L	Indianapolis	Whitehurst	
Locker (1-4). Whitehurst (1-4). Mettenberger				

Locker (1-4), Whitehurst (1-4), Mettenberger (0-6)

2013 (7-9)

Date	W-L	Opponent	Starter
Sept. 8	W	at Pittsburgh	Locker
Sept. 15	L	at Houston	Locker
Sept. 22	W	San Diego	Locker
Sept. 29	W	N.Y. Jets	Locker
Oct. 6	L	Kansas City	Fitzpatrick
Oct. 13	L	at Seattle	Fitzpatrick
Oct. 20	L	San Francisco	Locker
Nov. 3	W	at St. Louis	Locker
Nov. 10	L	Jacksonville	Locker
Nov. 14	L	Indianapolis	Fitzpatrick
Nov. 24	W	at Oakland	Fitzpatrick
Dec. 1	L	at Indianapolis	Fitzpatrick
Dec. 8	L	at Denver	Fitzpatrick
Dec. 15	L	Arizona	Fitzpatrick
Dec. 22	W	at Jacksonville	Fitzpatrick
Dec. 29	W	Houston	Fitzpatrick

Locker (4-3), Fitzpatrick (3-6)

2012 (6-10)

Date	W-L	Opponent	Starter
Sept. 9	L	New England	Locker
Sept. 16	L	at San Diego	Locker
Sept. 23	W	Detroit	Locker
Sept. 30	L	at Houston	Locker
Oct. 7	L	at Minnesota	Hasselbeck
Oct. 11	W	Pittsburgh	Hasselbeck
Oct. 21	W	at Buffalo	Hasselbeck
Oct. 28	L	Indianapolis	Hasselbeck
Nov. 4	L	Chicago	Hasselbeck
Nov. 11	W	at Miami	Locker
Nov. 25	L	at Jacksonville	Locker
Dec. 2	L	Houston	Locker
Dec. 9	L	at Indianapolis	Locker
Dec. 17	W	N.Y. Jets	Locker
Dec. 23	L	at Green Bay	Locker
Dec. 30	W	Jacksonville	Locker
Locker (1_7\	Haccolbook (2-3)	

Locker (4-7), Hasselbeck (2-3)

2011 (9-7)

,					
Date	W-L	Opponent	Starter		
Sept. 11	L	at Jacksonville	Hasselbeck		
Sept. 18	W	Baltimore	Hasselbeck		
Sept. 25	W	Denver	Hasselbeck		
Oct. 2	W	at Cleveland	Hasselbeck		
Oct. 9	L	at Pittsburgh	Hasselbeck		
Oct. 23	L	Houston	Hasselbeck		
Oct. 30	W	Indianapolis	Hasselbeck		
Nov. 6	L	Cincinnati	Hasselbeck		
Nov. 13	W	at Carolina	Hasselbeck		
Nov. 20	L	at Atlanta	Hasselbeck		
Nov. 27	W	Tampa Bay	Hasselbeck		
Dec. 4	W	at Buffalo	Hasselbeck		
Dec. 11	L	New Orleans	Hasselbeck		
Dec. 18	- 1	at Indianapolis	Hasselbeck		

Dec. 24	W	Jacksonville	Hasselbeck		
Jan. 1	W	at Houston	Hasselbeck		
Hasselbeck (9-7)					

2010 (6-10)

Date	W-L	Opponent	Starter	
Sept. 12	W	Oakland	Young	
Sept. 19	L	Pittsburgh	Young	
Sept. 26	W	at N.Y. Giants	Young	
Oct. 3	L	Denver	Young	
Oct. 10	W	at Dallas	Young	
Oct. 18	W	at Jacksonville	Young	
Oct. 24	W	Philadelphia	Collins	
Oct. 31	L	at San Diego	Young	
Nov. 14	L	at Miami	Collins	
Nov. 21	L	Washington	Young	
Nov. 28	L	at Houston	Smith	
Dec. 5	L	Jacksonville	Collins	
Dec. 9	L	Indianapolis	Collins	
Dec. 19	W	Houston	Collins	
Dec. 26	L	at Kansas City	Collins	
Jan. 2	L	at Indianapolis	Collins	
Voung (4-4) Colline (2-5) Smith (0-1)				

Young (4-4), Collins (2-5), Smith (0-1)

2009 (8-8)

Date	W-L	Opponent	Starter
Sept. 10	L	at Pittsburgh	Collins
Sept. 20	L	Houston	Collins
Sept. 27	L	at N.Y. Jets	Collins
Oct. 4	L	at Jacksonville	Collins
Oct. 11	L	Indianapolis	Collins
Oct. 18	L	at New England	Collins
Nov. 1	W	Jacksonville	Young
Nov. 8	W	at San Francisco	Young
Nov. 15	W	Buffalo	Young
Nov. 23	W	at Houston	Young
Nov. 29	W	Arizona	Young
Dec. 6	L	at Indianapolis	Young
Dec. 13	W	St. Louis	Young
Dec. 20	W	Miami	Young
Dec. 25	L	San Diego	Young
<u>Jan. 3</u>	W	at Seattle	Young

Young (8-2), Collins (0-6)

2008 (13-3)

Date	W-L	Opponent	Starter	
Sept. 7	W	Jacksonville	Young	
Sept. 14	W	at Cincinnati	Collins	
Sept. 21	W	Houston	Collins	
Sept. 28	W	Minnesota	Collins	
Oct. 5	W	at Baltimore	Collins	
Oct. 19	W	at Kansas City	Collins	
Oct. 27	W	Indianapolis	Collins	
Nov. 2	W	Green Bay	Collins	
Nov. 9	W	at Chicago	Collins	
Nov. 16	W	at Jacksonville	Collins	
Nov. 23	L	N.Y. Jets	Collins	
Nov. 27	W	at Detroit	Collins	
Dec. 7	W	Cleveland	Collins	
Dec. 14	L	at Houston	Collins	
Dec. 21	W	Pittsburgh	Collins	
Dec. 28	L	at Indianapolis	Collins	
Divisional				
Jan. 10	L(P)	Baltimore	Collins	
Young (1-0), C	ollins (12-3, 0-1)		

2007 (10-6)

2007 (10-0)					
Date	W-L	Opponent	Starter		
Sept. 9	W	at Jacksonville	Young		
Sept. 16	L	Indianapolis	Young		
Sept. 24	W	at New Orleans	Young		

YEAR-BY-YEAR STARTING QUARTERBACKS

Oct. 7	W	Atlanta	Young
Oct. 14	L	at Tampa Bay	Young
Oct. 21	W	at Houston	Collins
Oct. 28	W	Oakland	Young
Nov. 4	W	Carolina	Young
Nov. 11	L	Jacksonville	Young
Nov. 19	L	at Denver	Young
Nov. 25	L	at Cincinnati	Young
Dec. 2	W	Houston	Young
Dec. 9	L	San Diego	Young
Dec. 16	W	at Kansas City	Young
Dec. 23	W	N.Y. Jets	Young
Dec. 30	W	at Indianapolis	Young
Wild Ca	rd		
Jan. 6	L (P)	at San Diego	Young

Young (9-6, 0-1), Collins (1-0)

2006 (8-8)

Date	W-L	Opponent	Starter
Sept. 10	L	N.Y. Jets	Collins
Sept. 17	L	at San Diego	Collins
Sept. 24	L	at Miami	Collins
Oct. 1	L	Dallas	Young
Oct. 8	L	at Indianapolis	Young
Oct. 15	W	at Washington	Young
Oct. 29	W	Houston	Young
Nov. 5	L	at Jacksonville	Young
Nov. 12	L	Baltimore	Young
Nov. 19	W	at Philadelphia	Young
Nov. 26	W	N.Y. Giants	Young
Dec. 3	W	Indianapolis	Young
Dec. 10	W	at Houston	Young
Dec. 17	W	Jacksonville	Young
Dec. 24	W	at Buffalo	Young
Dec. 31	L	New England	Young
Va /) E) (Callina (0.2)	

Young (8-5), Collins (0-3)

2005 (4-12)

(·,		
Date	W-L	Opponent	Starter
Sept. 11	L	at Pittsburgh	McNair
Sept. 18	W	Baltimore	McNair
Sept. 25	L	at St. Louis	McNair
Oct. 2	L	Indianapolis	McNair
Oct. 9	W	at Houston	McNair
Oct. 16	L	Cincinnati	McNair
Oct. 23	L	at Arizona	Volek
Oct. 30	L	Oakland	McNair
Nov. 6	L	at Cleveland	McNair
Nov. 20	L	Jacksonville	McNair
Nov. 27	W	San Francisco	McNair
Dec. 4	L	at Indianapolis	McNair
Dec. 11	W	Houston	McNair
Dec. 18	L	Seattle	McNair
Dec. 24	L	at Miami	McNair
Jan. 1	L	at Jacksonville	Mauck
B4 - B1 - 1 - 7	4 401	M-1-1- (0.4) M	- I- (0 4)

McNair (4-10), Volek (0-1), Mauck (0-1)

2004 (5-11)

Date	W-L	Opponent	Starter
Sept.11	W	at Miami	McNair
Sept.19	L	Indianapolis	McNair
Sept. 26	L	Jacksonville	McNair
Oct. 3	L	at San Diego	Volek
Oct. 11	W	at Green Bay	McNair
Oct. 17	L	Houston	McNair
Oct. 24	L	at Minnesota	McNair
Oct. 31	W	Cincinnati	Volek
Nov. 14	L	Chicago	Volek
Nov. 21	W	at Jacksonville	McNair
Nov. 28	L	at Houston	McNair
Dec. 5	L	at Indianapolis	Volek

Valak (2	C) N/	ablair (2 E)		
Jan. 2	W	Detroit	Volek	
Dec. 25	L	Denver	Volek	
Dec. 19	L	at Oakland	Volek	
Dec. 13	L	Kansas City	Volek	

Volek (2-6), McNair (3-5)

2003 (12-4)

2003 (,		
Date	W-L	Opponent	Starter
Sept. 7	W	Oakland	McNair
Sept. 14	L	at Indianapolis	McNair
Sept. 21	W	New Orleans	McNair
Sept. 28	W	at Pittsburgh	McNair
Oct. 5	L	at New England	McNair
Oct. 12	W	Houston	McNair
Oct. 19	W	at Carolina	McNair
Oct. 26	W	at Jacksonville	McNair
Nov. 9	W	Miami	McNair
Nov. 16	W	Jacksonville	McNair
Nov. 23	W	at Atlanta	McNair
Dec. 1	L	at N.Y. Jets	McNair
Dec. 7	L	at Indianapolis	McNair
Dec. 14	W	Buffalo	Volek
Dec. 21	W	at Houston	McNair
Dec. 28	W	Tampa Bay	O'Donnell
Wild Car	rd		
Jan. 3	W (P)	at Baltimore	McNair
Division	al		
Jan. 10	L(P)	at New England	McNair
McNair (10-4,	1-1), Volek (1-0),	O'Donnell (1-0)

2002 (11-5)

	2002 (11.0)				
Date	W-L	Opponent	Starter		
Sept. 8	W	Philadelphia	McNair		
Sept. 15	L	at Dallas	McNair		
Sept. 22	L	Cleveland	McNair		
Sept. 28	L	at Oakland	McNair		
Oct. 6	L	Washington	McNair		
Oct. 13	W	Jacksonville	McNair		
Oct. 27	W	at Cincinnati	McNair		
Nov. 3	W	at Indianapolis	McNair		
Nov. 10	W	Houston	McNair		
Nov. 17	W	Pittsburgh	McNair		
Nov. 24	L	at Baltimore	McNair		
Dec. 1	W	at N.Y. Giants	McNair		
Dec. 8	W	Indianapolis	McNair		
Dec. 16	W	New England	McNair		
Dec. 22	W	at Jacksonville	McNair		
Dec. 29	W	at Houston	McNair		
Divisional					
Jan. 11	W (P)	Pittsburgh	McNair		
AFC Ch	AFC Championship				
Jan. 19	L(P)	at Oakland	McNair		
McNair (11-5, 1-1)					

2001 (7-9)

2001 (7-3)				
Date	W-L	Opponent	Starter	
Sept. 9	L	Miami	McNair	
Sept. 23	L	at Jacksonville	O'Donnell	
Oct. 7	L	at Baltimore	McNair	
Oct. 14	W	Tampa Bay	McNair	
Oct. 21	W	at Detroit	McNair	
Oct. 29	L	at Pittsburgh	McNair	
Nov. 4	W	Jacksonville	McNair	
Nov. 12	L	Baltimore	McNair	
Nov. 18	W	at Cincinnati	McNair	
Nov. 25	L	Pittsburgh	McNair	
Dec. 2	W	at Cleveland	McNair	
Dec. 9	L	at Minnesota	McNair	
Dec. 16	W	Green Bay	McNair	
Dec. 22	W	at Oakland	McNair	
Dec. 30	L	Cleveland	McNair	

Jan. 6 L Cincinnati McNair (7-8), O'Donnell (0-1) McNair

2000 (13-3)

Date	W-L	Opponent	Starter			
Sept. 3	L	at Buffalo	McNair			
Sept. 10	W	Kansas City	McNair			
Sept. 24	W	at Pittsburgh	O'Donnell			
Oct. 1	W	N.Y. Giants	McNair			
Oct. 8	W	at Cincinnati	McNair			
Oct. 16	W	Jacksonville	McNair			
Oct. 22	W	at Baltimore	McNair			
Oct. 30	W	at Washington	McNair			
Nov. 5	W	Pittsburgh	McNair			
Nov. 12	L	Baltimore	McNair			
Nov. 19	W	Cleveland	McNair			
Nov. 26	L	at Jacksonville	McNair			
Dec. 3	W	at Philadelphia	McNair			
Dec. 10	W	Cincinnati	McNair			
Dec. 17	W	at Cleveland	McNair			
Dec. 25	W	Dallas	McNair			
Divisional						
Jan. 7	L (P)	Baltimore	McNair			
McNair (12-3, 0-1), O'Donnell (1-0)						

1999 (13-3)

Date	W-L	Opponent	Starter		
Sept. 12	W	Cincinnati	McNair		
Sept. 19	W	Cleveland	O'Donnell		
Sept. 26	W	at Jacksonville	O'Donnell		
Oct. 3	L	at San Francisco	O'Donnell		
Oct. 10	W	Baltimore	O'Donnell		
Oct. 17	W	at New Orleans	O'Donnell		
Oct. 31	W	St. Louis	McNair		
Nov. 7	L	at Miami	McNair		
Nov. 14	W	at Cincinnati	McNair		
Nov. 21	W	Pittsburgh	McNair		
Nov. 28	W	at Cleveland	McNair		
Dec. 5	L	at Baltimore	McNair		
Dec. 9	W	Oakland	McNair		
Dec. 19	W	Atlanta	McNair		
Dec. 26	W	Jacksonville	McNair		
Jan. 2	W	at Pittsburgh	McNair		
Wild Card					
Jan. 8	W (P)	Buffalo	McNair		
Divisional					
Jan. 16	W (P)	at Indianapolis	McNair		
AFC Championship					
Jan. 23	W (P)	at Jacksonville	McNair		
Super Bowl XXXIV					
		St. Louis	McNair		
McNair (9-2, 3-1), O'Donnell (4-1)					

McNair (9-2, 3-1), O'Donnell (4-1)

1998 (8-8)

Date	W-L	Opponent	Starter
Sept. 6	W	at Cincinnati	McNair
Sept. 13	L	San Diego	McNair
Sept. 20	L	at New England	McNair
Sept. 27	L	Jacksonville	McNair
Oct. 11	W	at Baltimore	McNair
Oct. 18	W	Cincinnati	McNair
Oct. 25	L	Chicago	McNair
Nov. 1	W	at Pittsburgh	McNair
Nov. 8	W	at Tampa Bay	McNair
Nov. 15	W	Pittsburgh	McNair
Nov. 22	L	N.Y. Jets	McNair
Nov. 29	L	at Seattle	McNair
Dec. 6	W	Baltimore	McNair
Dec. 13	W	at Jacksonville	McNair
Dec. 20	L	at Green Bay	McNair
Dec. 26	L	Minnesota	McNair

YEAR-BY-YEAR STARTING QUARTERBACKS

McNair (8-8)

1997 (8-8)

Date	W-L	Opponent	Starter
Aug. 31	W	Oakland	McNair
Sept. 7	L	at Miami	McNair
Sept. 21	L	Baltimore	McNair
Sept. 28	L	at Pittsburgh	McNair
Oct. 5	L	at Seattle	McNair
Oct. 12	W	Cincinnati	McNair
Oct. 19	W	Washington	McNair
Oct. 26	W	at Arizona	McNair
Nov. 2	L	Jacksonville	McNair
Nov. 9	W	N.Y. Giants	McNair
Nov. 16	L	at Jacksonville	McNair
Nov. 23	W	Buffalo	McNair
Nov. 27	W	at Dallas	McNair
Dec. 4	L	at Cincinnati	McNair
Dec. 14	L	at Baltimore	McNair
Dec. 21	W	Pittsburgh	McNair

McNair (8-8)

1996 (8-8)

, 0,		
W-L	Opponent	Starter
L	Kansas City	Chandler
W	at Jacksonville	Chandler
W	Baltimore	Chandler
L	at Pittsburgh	Chandler
W	at Cincinnati	Chandler
W	at Atlanta	Chandler
W	Pittsburgh	Chandler
L	San Francisco	Chandler
L	at Seattle	McNair
W	at New Orleans	Chandler
L	Miami	Chandler
L	Carolina	Chandler
W	N.Y. Jets	McNair
L	Jacksonville	McNair
L	Cincinnati	Chandler
W	at Baltimore	McNair
	W W L W L L W L L L L L	W-L Opponent L Kansas City W at Jacksonville W Baltimore L at Pittsburgh W at Cincinnati W at Atlanta W Pittsburgh L San Francisco L at Seattle W at New Orleans L Miami L Carolina W N.Y. Jets L Jacksonville L Cincinnati

Chandler (6-6), McNair (2-2)

1995 (7-9)

Date	W-L	Opponent	Starter	
Sept. 3	W	at Jacksonville	Chandler	
Sept. 10	L	Pittsburgh	Chandler	
Sept. 17	L	Cleveland	Furrer	
Sept. 24	W	at Cincinnati	Chandler	
Oct. 1	L	Jacksonville	Chandler	
Oct. 8	L	at Minnesota	Chandler	
Oct. 22	L	at Chicago	Chandler	
Oct. 29	W	Tampa Bay	Chandler	
Nov. 5	W	at Cleveland	Chandler	
Nov. 12	L	Cincinnati	Chandler	
Nov. 19	L	at Kansas City	Chandler	
Nov. 26	W	Denver	Chandler	
Dec. 3	L	at Pittsburgh	Chandler	
Dec. 10	L	Detroit	Chandler	
Dec. 17	W	N.Y. Jets	McNair	
Dec. 24	W	Buffalo	McNair	
Chandler (5-8), McNair (2-0), Furrer (0-1)				

1994 (2-14)

Date	W-L	Opponent	Starter
Sept. 4	L	at Indianapolis	Carlson
Sept. 11	L	at Dallas	Richardson
Sept. 18	L	Buffalo	Richardson
Sept. 25	W	Cincinnati	Carlson
Oct. 3	L	at Pittsburgh	Carlson
Oct. 13	L	Cleveland	Richardson
Oct. 24	L	at Philadelphia	Carlson

	/a =\		(1.0)
Dec. 24	W	N.Y. Jets	Richardson
Dec. 18	L	at Kansas City	Tolliver
Dec. 11	L	Seattle	Tolliver
Dec. 4	L	Arizona	Tolliver
Nov. 27	L	at Cleveland	Tolliver
Nov. 21	L	N.Y. Giants	Tolliver
Nov. 13	L	at Cincinnati	Tolliver
Nov. 6	L	Pittsburgh	Carlson
Oct. 30	L	at L.A. Raiders	Tolliver

Tolliver (0-7), Carlson (1-4), Richardson (1-3)

1993 (12-4)

Date	W-L	Opponent	Starter	
Sept. 5	L	at New Orleans	Moon	
Sept. 12	W	Kansas City	Moon	
Sept. 19	L	at San Diego	Moon	
Sept. 26	L	L.A. Rams	Moon	
Oct. 11	L	at Buffalo	Moon	
Oct. 17	W	at New England	Carlson	
Oct. 24	W	Cincinnati	Moon	
Nov. 7	W	Seattle	Moon	
Nov. 14	W	at Cincinnati	Moon	
Nov. 21	W	at Cleveland	Moon	
Nov. 28	W	Pittsburgh	Moon	
Dec. 5	W	Atlanta	Moon	
Dec. 12	W	Cleveland	Moon	
Dec. 19	W	at Pittsburgh	Moon	
Dec. 25	W	at San Francisco	Moon	
Jan. 2	W	N.Y. Jets	Carlson	
Divisional				
Jan. 16	L (P)	Kansas City	Moon	

Moon (10-4, 0-1), Carlson (2-0)

1992 (10-6)

1332 (10-0,		
Date	W-L	Opponent	Starter
Sept. 6	L	Pittsburgh	Moon
Sept. 13	W	at Indianapolis	Moon
Sept. 20	W	Kansas City	Moon
Sept. 27	W	San Diego	Moon
Oct. 11	W	at Cincinnati	Moon
Oct. 18	L	at Denver	Moon
Oct. 25	W	Cincinnati	Moon
Nov. 1	L	at Pittsburgh	Moon
Nov. 8	L	Cleveland	Moon
Nov. 15	W	at Minnesota	Moon
Nov. 22	L	at Miami	Carlson
Nov. 26	W	at Detroit	Carlson
Dec. 7	W	Chicago	Carlson
Dec. 13	L	Green Bay	Carlson
Dec. 20	W	at Cleveland	Carlson
Dec. 27	W	Buffalo	Carlson
Wild Ca	rd		
<u>Jan. 3</u>	L (P)	at Buffalo	Moon

Moon (6-4, 0-1), Carlson (4-2)

1991 (11-5)

1001(110)			
Date	W-L	Opponent	Starter
Sept. 1	W	L.A. Raiders	Moon
Sept. 8	W	at Cincinnati	Moon
Sept. 16	W	Kansas City	Moon
Sept. 22	L	at New England	Moon
Oct. 6	W	Denver	Moon
Oct. 13	W	at N.Y. Jets	Moon
Oct. 20	W	at Miami	Moon
Oct. 27	W	Cincinnati	Moon
Nov. 3	L	at Washington	Moon
Nov. 10	W	Dallas	Moon
Nov. 17	W	Cleveland	Moon
Nov. 24	L	at Pittsburgh	Moon
Dec. 2	L	Philadelphia	Moon
Dec. 8	W	Pittsburgh	Moon

Dec. 15	W	at Cleveland	Moon			
Dec. 21	L	at N.Y. Giants	Moon			
Wild Cal	Wild Card					
Dec. 29	W (P)	N.Y. Jets	Moon			
Divisional						
Jan. 4	L (P)	at Denver	Moon			
Moon (11-5, 1-1)						

1990 (9-7)

Date	W-L	Opponent	Starter	
Sept. 9	L	at Atlanta	Moon	
Sept. 16	L	at Pittsburgh	Moon	
Sept. 23	W	Indianapolis	Moon	
Sept. 30	W	at San Diego	Moon	
Oct. 7	L	San Francisco	Moon	
Oct. 14	W	Cincinnati	Moon	
Oct. 21	W	New Orleans	Moon	
Oct. 28	L	N.Y. Jets	Moon	
Nov. 4	L	at L.A. Rams	Moon	
Nov. 18	W	at Cleveland	Moon	
Nov. 25	W	Buffalo	Moon	
Dec. 2	L	at Seattle	Moon	
Dec. 9	W	Cleveland	Moon	
Dec. 16	W	at Kansas City	Moon	
Dec. 23	L	at Cincinnati	Moon	
Dec. 30	W	Pittsburgh	Carlson	
Wild Card				
Jan. 6	L (P)	at Cincinnati	Carlson	
Moon (8-7) Carlson (1-0, 0-1)				

Moon (8-7), Carlson (1-0, 0-1)

1989 (9-7)

Date	W-L	Opponent	Starter	
Sept. 10	L	at Minnesota	Moon	
Sept. 17	W	at San Diego	Moon	
Sept. 24	L	Buffalo	Moon	
Oct. 1	W	Miami	Moon	
Oct. 8	L	at New England	Moon	
Oct. 15	W	at Chicago	Moon	
Oct. 22	W	Pittsburgh	Moon	
Oct. 29	L	at Cleveland	Moon	
Nov. 5	W	Detroit	Moon	
Nov. 13	W	Cincinnati	Moon	
Nov. 19	W	L.A. Raiders	Moon	
Nov. 26	L	at Kansas City	Moon	
Dec. 3	W	at Pittsburgh	Moon	
Dec. 10	W	Tampa Bay	Moon	
Dec. 17	L	at Cincinnati	Moon	
Dec. 23	L	Cleveland	Moon	
Wild Card				
Dec. 31	L(P)	Pittsburgh	Moon	
Moon (9-7, 0-1)				

1988 (10-6)

	,		
Date	W-L	Opponent	Starter
Sept. 4	W	at Indianapolis	Moon
Sept. 11	W	L.A. Raiders	Carlson
Sept. 18	L	at N.Y. Jets	Carlson
Sept. 25	W	New England	Carlson
Oct. 2	L	at Philadelphia	Carlson
Oct. 9	W	Kansas City	Carlson
Oct. 16	W	at Pittsburgh	Moon
Oct. 23	L	at Cincinnati	Moon
Oct. 30	W	Washington	Moon
Nov. 7	W	Cleveland	Moon
Nov. 13	L	at Seattle	Moon
Nov. 20	W	Phoenix	Moon
Nov. 24	W	at Dallas	Moon
Dec. 4	L	Pittsburgh	Moon
Dec. 11	W	Cincinnati	Moon
Dec. 18	L	at Cleveland	Moon
Wild Ca	rd		
Dec. 24	W (P)	at Cleveland	Moon

YEAR-BY-YEAR STARTING QUARTERBACKS

Divisio	nal			
Jan. 1	L (P)	at Buffalo	Moon	
Moon (7-4, 1-1), Carlson (3-	2)	

1987 (9-6)

Date	W-L	Opponent	Starter	
Sept. 13	W	L.A. Rams	Moon	
Sept. 20	L	at Buffalo	Moon	
Oct. 4	W	at Denver	Pease	
Oct. 11	W	at Cleveland	Pease	
Oct. 18	L	New England	Pease	
Oct. 25	W	Atlanta	Moon	
Nov. 1	W	at Cincinnati	Moon	
Nov. 8	L	at San Francisco	Moon	
Nov. 15	W	at Pittsburgh	Moon	
Nov. 22	L	Cleveland	Moon	
Nov. 29	L	at Indianapolis	Moon	
Dec. 6	W	San Diego	Moon	
Dec. 13	L	at New Orleans	Moon	
Dec. 20	W	Pittsburgh	Moon	
Dec. 27	W	Cincinnati	Moon	
Wild Card				
Jan. 3	W (P)	Seattle	Moon	
Divisional				
Jan. 10	L (P)	at Denver	Moon	
Moon (7-5, 1-1), Pease (2-1)				

1986 (5-11)

Date	W-L	Opponent	Starter
Sept. 7	W	at Green Bay	Moon
Sept. 14	L	Cleveland	Moon
Sept. 21	L	at Kansas City	Moon
Sept. 28	L	Pittsburgh	Moon
Oct. 5	L	at Detroit	Moon
Oct. 12	L	Chicago	Moon
Oct. 19	L	at Cincinnati	Moon
Oct. 26	L	L.A. Raiders	Moon
Nov. 2	L	at Miami	Moon
Nov. 9	W	Cincinnati	Moon
Nov. 16	L	at Pittsburgh	Moon
Nov. 23	W	Indianapolis	Moon
Nov. 30	L	at Cleveland	Moon
Dec. 7	L	at San Diego	Luck
Dec. 14	W	Minnesota	Moon
Dec. 21	W	Buffalo	Moon

Moon (5-10), Luck (0-1)

1985 (5-11)

Date	W-L	Opponent	Starter	
Sept. 8	W	Miami	Moon	
Sept. 15	L	at Washington	Moon	
Sept. 22	L	at Pittsburgh	Moon	
Sept. 29	L	Dallas	Moon	
Oct. 6	L	at Denver	Moon	
Oct. 13	L	Cleveland	Moon	
Oct. 20	W	Cincinnati	Moon	
Oct. 27	W	at St. Louis	Moon	
Nov. 3	W	Kansas City	Moon	
Nov. 10	L	at Buffalo	Moon	
Nov. 17	L	Pittsburgh	Moon	
Nov. 24	W	San Diego	Luck	
Dec. 1	L	at Cincinnati	Luck	
Dec. 8	L	N.Y. Giants	Moon	
Dec. 15	L	at Cleveland	Moon	
Dec. 22	L	at Indianapolis	Moon	
Moon (4-10), Luck (1-1)				

1984 (3-13)

1004 (0.10)					
Date	W-L	Opponent	Starter		
Sept. 2	L	L.A. Raiders	Moon		
Sept. 9	- 1	Indianapolis	Moon		

Sept. 16	L	at San Diego	ivioon		
Sept. 23	L	at Atlanta	Moon		
Sept. 30	L	New Orleans	Moon		
Oct. 7	L	at Cincinnati	Moon		
Oct. 14	L	at Miami	Moon		
Oct. 21	L	San Francisco	Moon		
Oct. 28	L	Cincinnati	Moon		
Nov. 4	L	at Pittsburgh	Moon		
Nov. 11	W	at Kansas City	Moon		
Nov. 18	W	N.Y. Jets	Moon		
Nov. 25	L	at Cleveland	Moon		
Dec. 2	W	Pittsburgh	Moon		
Dec. 9	L	at L.A. Rams	Moon		
Dec. 16	L	Cleveland	Moon		
M (0.40)					

Moon (3-13)

1983 (2-14)

Date	W-L	Opponent	Starter
Sept. 4	L	Green Bay	Manning
Sept. 11	L	at L.A. Raiders	Manning
Sept. 18	L	Pittsburgh	Manning
Sept. 25	L	at Buffalo	Nielsen
Oct. 2	L	at Pittsburgh	Nielsen
Oct. 9	L	Denver	Nielsen
Oct. 16	L	at Minnesota	Nielsen
Oct. 23	L	Kansas City	Nielsen
Oct. 30	L	at Cleveland	Nielsen
Nov. 6	L	Cincinnati	Nielsen
Nov. 13	W	Detroit	Luck
Nov. 20	L	at Cincinnati	Luck
Nov. 27	L	at Tampa Bay	Luck
Dec. 4	L	Miami	Luck
Dec. 11	W	Cleveland	Luck
Dec. 18	L	at Baltimore	Luck
Nielsen (0-7), Luck (2-4), Manning (0-3)			

1982 (1-8)

1302 (1	-0 <i>)</i>		
Date	W-L	Opponent	Starter
Sept. 12	L	at Cincinnati	Nielsen
Sept. 19	W	Seattle	Nielsen
Nov. 21	L	Pittsburgh	Nielsen
Nov. 28	L	at New England	Manning
Dec. 5	L	at N.Y. Giants	Manning
Dec. 13	L	Dallas	Manning
Dec. 19	L	at Philadelphia	Manning
Dec. 26	L	Cleveland	Manning
Jan. 2	L	Cincinnati	Nielsen

Nielsen (1-3), Manning (0-5)

1981 (7-9)

1901(1	-9)		
Date	W-L	Opponent	Starter
Sept. 6	W	at L.A. Rams	Stabler
Sept. 13	W	at Cleveland	Stabler
Sept. 20	L	Miami	Stabler
Sept. 27	L	at N.Y. Jets	Stabler
Oct. 4	W	Cincinnati	Stabler
Oct. 11	W	Seattle	Stabler
Oct. 18	L	at New England	Stabler
Oct. 26	L	at Pittsburgh	Stabler
Nov. 1	L	at Cincinnati	Stabler
Nov. 8	W	Oakland	Reaves
Nov. 15	L	at Kansas City	Reaves
Nov. 22	L	New Orleans	Stabler
Nov. 29	L	Atlanta	Stabler
Dec. 3	W	Cleveland	Stabler
Dec. 13	L	at San Francisco	Nielsen
Dec. 20	W	Pittsburgh	Nielsen

Stabler (5-7), Reaves (1-1), Nielsen (1-1)

1980 (11-5)

Date	W-L	Opponent	Starter		
Sept. 7	L	at Pittsburgh	Stabler		
Sept.15	W	at Cleveland	Stabler		
Sept. 21	W	Baltimore	Stabler		
Sept. 28	W	at Cincinnati	Stabler		
Oct. 5	L	Seattle	Stabler		
Oct. 12	L	at Kansas City	Stabler		
Oct. 19	W	Tampa Bay	Stabler		
Oct. 26	W	Cincinnati	Stabler		
Nov. 2	W	at Denver	Stabler		
Nov. 10	W	New England	Stabler		
Nov. 16	W	at Chicago	Stabler		
Nov. 23	L	at N.Y. Jets	Stabler		
Nov. 30	L	Cleveland	Stabler		
Dec. 4	W	Pittsburgh	Stabler		
Dec. 14	W	at Green Bay	Stabler		
Dec. 21	W	Minnesota	Stabler		
Wild Card					
Dec. 28	L(P)	at Oakland	Stabler		
Stabler (11-5, 0-1)					

1979 (11-5)

Date	W-L	Opponent	Starter		
Sept. 2	W	at Washington	Pastorini		
Sept. 9	L	at Pittsburgh	Pastorini		
Sept. 16	W	Kansas City	Nielsen		
Sept. 23	W	at Cincinnati	Pastorini		
Sept. 30	W	Cleveland	Pastorini		
Oct. 7	L	St. Louis	Pastorini		
Oct. 14	W	at Baltimore	Pastorini		
Oct. 21	L	at Seattle	Pastorini		
Oct. 28	W	N.Y. Jets	Pastorini		
Nov. 5	W	at Miami	Pastorini		
Nov. 11	W	Oakland	Pastorini		
Nov. 18	W	Cincinnati	Pastorini		
Nov. 22	W	at Dallas	Pastorini		
Dec. 2	L	at Cleveland	Pastorini		
Dec. 10	W	Pittsburgh	Pastorini		
Dec. 16	L	Philadelphia	Pastorini		
Wild Ca	rd				
Dec. 23	W (P)	Denver	Pastorini		
Divisional					
Dec. 29	W (P)	at San Diego	Nielsen		
AFC Championship					
Jan. 6	L(P)	at Pittsburgh	Pastorini		
Pastorini (10-5, 1-1), Nielsen (1-0, 1-0)					

1978 (10-6)

1970 (10-0)				
Date	W-L	Opponent	Starter	
Sept. 3	L	at Atlanta	Pastorini	
Sept. 10	W	at Kansas City	Pastorini	
Sept. 17	W	San Francisco	Pastorini	
Sept. 24	L	L.A. Rams	Pastorini	
Oct. 1	W	at Cleveland	Pastorini	
Oct. 8	L	at Oakland	Pastorini	
Oct. 15	W	Buffalo	Pastorini	
Oct. 23	W	at Pittsburgh	Pastorini	
Oct. 29	L	at Cincinnati	Pastorini	
Nov. 5	W	Cleveland	Pastorini	
Nov. 12	W	at New England	Pastorini	
Nov. 20	W	Miami	Pastorini	
Nov. 26	W	Cincinnati	Pastorini	
Dec. 3	L	Pittsburgh	Pastorini	
Dec. 10	W	at New Orleans	Pastorini	
Dec. 17	L	San Diego	Pastorini	
Wild Card				
Dec. 24	W (P)	at Miami	Pastorini	
Division	al			
Dec. 31	W (P)	at New England	Pastorini	

YEAR-BY-YEAR STARTING QUARTERBACKS

AFC Championship

Jan. 7	L (P)	at Pittsburgh	Pastorini
Pastori	ni (10-0	6, 2-1)	

1977 (8-6)

Date	W-L	Opponent	Starter
Sept. 18	W	N.Y. Jets	Pastorini
Sept. 25	W	at Green Bay	Pastorini
Oct. 2	L	at Miami	Pastorini
Oct. 9	W	Pittsburgh	Pastorini
Oct. 16	L	Cleveland	Hadl
Oct. 23	L	at Pittsburgh	Pastorini
Oct. 30	L	at Cincinnati	Hadl
Nov. 6	W	Chicago	Pastorini
Nov. 13	L	at Oakland	Pastorini
Nov. 20	W	at Seattle	Pastorini
Nov. 27	W	Kansas City	Pastorini
Dec. 4	L	Denver	Pastorini
Dec. 11	W	at Cleveland	Pastorini
Dec. 18	W	Cincinnati	Pastorini

Pastorini (8-4), Hadl (0-2)

1976 (5-9)

(/			
Date	W-L	Opponent	Starter
Sept. 12	W	Tampa Bay	Pastorini
Sept. 19	W	at Buffalo	Pastorini
Sept. 26	L	Oakland	Pastorini
Oct. 3	W	at New Orleans	Pastorini
Oct. 10	W	Denver	Pastorini
Oct. 17	L	at San Diego	Pastorini
Oct. 24	L	Cincinnati	Pastorini
Nov. 1	L	at Baltimore	Pastorini
Nov. 7	L	Cleveland	Pastorini
Nov. 14	L	at Cincinnati	Hadl
Nov. 21	L	at Pittsburgh	Hadl
Nov. 28	W	Atlanta	Hadl
Dec. 5	L	at Cleveland	Hadl
Dec. 11	L	Pittsburgh	Pastorini
D = = 1 = = 1-	: /4 0	11- 11 (4 6)	

Pastorini (4-6), Hadl (1-3)

1975 (10-4)

Date	W-L	Opponent	Starter
Sept. 21	W	at New England	Pastorini
Sept. 28	W	San Diego	Pastorini
Oct. 5	L	Cincinnati	Pastorini
Oct. 12	W	at Cleveland	Pastorini
Oct. 19	W	Washington	Pastorini
Oct. 26	W	Detroit	Pastorini
Nov. 2	W	at Kansas City	Pastorini
Nov. 9	L	at Pittsburgh	Pastorini
Nov. 16	W	Miami	Pastorini
Nov. 24	L	Pittsburgh	Pastorini
Nov. 30	L	at Cincinnati	Pastorini
Dec. 7	W	at San Francisco	Pastorini
Dec. 14	W	at Oakland	Pastorini
Dec. 21	W	Cleveland	Pastorini

Pastorini (10-4)

1974 (7-7)

Date	W-L	Opponent	Starter
Sept. 15	W	San Diego	Dickey
Sept. 22	L	at Cleveland	Dickey
Sept. 29	L	Kansas City	Dickey
Oct. 6	L	Pittsburgh	Dickey
Oct. 13	L	at Minnesota	Pastorini
Oct. 20	L	St. Louis	Pastorini
Oct. 27	W	at Cincinnati	Pastorini
Nov. 3	W	at N.Y. Jets	Pastorini
Nov. 10	W	at Buffalo	Pastorini
Nov. 17	W	Cincinnati	Pastorini
Nov. 24	L	Dallas	Pastorini

Dec. 1	W	at Pittsburgh	Pastorini	
Dec. 8	L	at Denver	Pastorini	
Dec. 15	W	Cleveland	Pastorini	
Pastorini (6-4), Dickey (1-3)				

1973 (1-13)

Date	W-L	Opponent	Starter	
Sept. 16	L	at N.Y. Giants	Pastorini	
Sept. 23	L	at Cincinnati	Pastorini	
Sept. 30	L	Pittsburgh	Pastorini	
Oct. 7	L	L.A. Rams	Pastorini	
Oct. 14	L	Denver	Pastorini	
Oct. 21	L	at Cleveland	Pastorini	
Oct. 28	L	at Chicago	Pastorini	
Nov. 4	W	at Baltimore	Dickey	
Nov. 11	L	Cleveland	Dickey	
Nov. 18	L	at Kansas City	Dickey	
Nov. 25	L	New England	Dickey	
Dec. 2	L	Oakland	Pastorini	
Dec. 9	L	at Pittsburgh	Pastorini	
Dec. 16	L	Cincinnati	Pastorini	
D(

Pastorini (0-10), Dickey (1-3)

1972 (1-13)

Date	W-L	Opponent	Starter
Sept. 17	L	at Denver	Pastorini
Sept. 24	L	at Miami	Pastorini
Oct. 1	W	N.Y. Jets	Pastorini
Oct. 9	L	Oakland	Pastorini
Oct. 15	L	at Pittsburgh	Pastorini
Oct. 22	L	Cleveland	Pastorini
Oct. 29	L	at Cincinnati	Pastorini
Nov. 5	L	at Cleveland	Pastorini
Nov. 12	L	Philadelphia	Pastorini
Nov. 19	L	Green Bay	Pastorini
Nov. 26	L	at San Diego	Pastorini
Dec. 3	L	at Atlanta	Pastorini
Dec. 10	L	Pittsburgh	Pastorini
Dec. 17	L	Cincinnati	Nix

Pastorini (1-12), Nix (0-1)

1971 (4-9-1)

1971 (4-9-1)				
Date	W-L	Opponent	Starter	
Sept. 19	L	at Cleveland	Johnson	
Sept. 26	L	Kansas City	Johnson	
Oct. 3	Τ	New Orleans	Dickey	
Oct. 10	L	at Washington	Johnson	
Oct. 17	L	Detroit	Pastorini	
Oct. 24	L	at Pittsburgh	Pastorini	
Oct. 31	W	Cincinnati	Pastorini	
Nov. 7	L	at New England	Pastorini	
Nov. 14	L	at Oakland	Dickey	
Nov. 21	L	at Cincinnati	Pastorini	
Nov. 28	L	Cleveland	Johnson	
Dec. 5	W	Pittsburgh	Pastorini	
Dec. 12	W	at Buffalo	Pastorini	
Dec. 19	W	San Diego	Pastorini	

Johnson (0-4), Pastorini (4-4), Dickey (0-1-1)

1970 (3-10-1)

Date	W-L	Opponent	Starter
Sept. 20	W	at Pittsburgh	Johnson
Sept. 27	L	Miami	Johnson
Oct. 4	W	at Cincinnati	Johnson
Oct. 11	L	Baltimore	Johnson
Oct. 18	L	Pittsburgh	Johnson
Oct. 25	Τ	at San Diego	Hadl
Nov. 1	L	at St. Louis	Rhome
Nov. 8	L	at Kansas City	Johnson
Nov. 15	L	San Francisco	Johnson
Nov 22	- 1	at Claveland	lohnson

Nov. 29	W	Denver	Johnson
Dec. 7	L	Cleveland	Johnson
Dec. 13	L	Cincinnati	Rhome
Dec. 20	L	at Dallas	Rhome
Johnson (3-7), Rhome (0-3), Hadl (0-0-1)			

1969 (6-6-2)

Date	W-L	Opponent	Starter		
Sept.14	L	at Oakland	Beathard		
Sept. 21	W	at Buffalo	Beathard		
Sept. 28	W	Miami	Beathard		
Oct. 5	W	Buffalo	Beathard		
Oct. 12	L	at Kansas City	Beathard		
Oct. 20	L	at N.Y. Jets	Beathard		
Oct. 26	W	Denver	Beathard		
Nov. 2	L	at Boston	Beathard		
Nov. 9	Т	Cincinnati	Trull		
Nov. 16	Τ	at Denver	Trull		
Nov. 23	W	at Miami	Beathard		
Nov. 27	L	San Diego	Beathard		
Dec. 6	L	N.Y. Jets	Trull		
Dec. 14	W	Boston	Beathard		
Playoff					
Dec. 21	L (P)	at Oakland	Beathard		
Reathar	Beathard (6-5, 0-1), Trull (0-1-2)				

Beathard (6-5, 0-1), Trull (0-1-2)

1968 (7-7)

Date	W-L	Opponent	Starter
Sept. 9	L	Kansas City	Beathard
Sept. 14	W	at Miami	Beathard
Sept. 21	L	at San Diego	Beathard
Sept. 29	L	Oakland	Beathard
Oct. 6	L	Miami	Davis
Oct. 13	W	at Boston	Davis
Oct. 20	L	N.Y. Jets	Davis
Oct. 27	W	at Buffalo	Trull
Nov. 3	W	at Cincinnati	Trull
Nov. 10	L	at N.Y. Jets	Trull
Nov. 17	W	Denver	Beathard
Nov. 28	L	at Kansas City	Beathard
Dec. 7	W	Buffalo	Beathard
Dec. 15	W	Boston	Trull

Beathard (3-4), Trull (3-1), Davis (1-2)

1967 (9-4-1)

Date	W-L	Opponent	Starter				
Sept. 9 L		Kansas City	Lee				
Sept. 17	W	at Buffalo	Lee				
Sept. 24	L	at San Diego	Lee				
Oct. 1	W	Denver	Davis				
Oct. 15	Т	at N.Y. Jets	Davis				
Oct. 22	W	at Kansas City	Beathard				
Oct.29	W	Buffalo	Beathard				
Nov. 5	L	at Boston	Beathard				
Nov. 12	W	at Denver	Beathard				
Nov. 26	W	Boston	Beathard				
Dec. 3	W	Miami	Beathard				
Dec. 10	L	Oakland	Beathard				
Dec. 16	W	San Diego	Beathard				
Dec. 23	W	at Miami	Beathard				
AFL Cha	AFL Championship						
Dec. 31	L (P)	at Oakland	Beathard				
Beathard (7-2, 0-1), Lee (1-2), Davis (1-0-1)							

1966 (3-11)

Date	W-L	Opponent	Starter
Sept. 3	W	Denver	Blanda
Sept. 10	W	Oakland	Blanda
Sept. 18	L	at N.Y. Jets	Blanda
Sept. 25	L	at Buffalo	Blanda
Oct. 2	L	at Denver	Blanda

YEAR-BY-YEAR STARTING QUARTERBACKS

Oct. 16	W	N.Y. Jets	Blanda
Oct. 23	L	Miami	Blanda
Oct. 30	L	at Kansas City	Blanda
Nov. 6	L	at Oakland	Trull
Nov. 13	L	at Boston	Trull
Nov. 20	L	Buffalo	Trull
Dec. 4	L	San Diego	Trull
Dec. 11	L	Boston	Humphrey
Dec. 18	L	at Miami	Trull

Blanda (3-5), Trull (0-5), Humphrey (0-1)

1965 (4-10)

Date	W-L	Opponent	Starter		
Sept. 12	W	N.Y. Jets	Blanda		
Sept. 19	W	Boston	Blanda		
Sept. 26	L	at Oakland	Blanda		
Oct. 3	L	at San Diego	Blanda		
Oct. 17	L	at Denver	Blanda		
Oct. 24	W	Kansas City	Trull		
Oct. 31	W	at Buffalo Oakland	Trull		
Nov. 7	L		Blanda		
Nov. 14	L	Denver	Blanda		
Nov. 21	L	at N.Y. Jets	Blanda		
Nov. 28	L	at Kansas City	Blanda		
		Buffalo	Blanda		
		San Diego	Trull		
Dec. 18	L	at Boston	Blanda		
Blanda (2-9), Trull (2-1)					

1964 (4-10)

Date	W-L	Opponent	Starter		
Sept. 12	L	at San Diego	Blanda		
Sept. 19	W	Oakland	Blanda		
Sept. 27	W	at Denver	Blanda		
Oct. 4	L	at Kansas City	Blanda		
Oct. 11	L	Buffalo	Blanda		
Oct. 17	L	at N.Y. Jets	Blanda		
Oct. 25	L	San Diego	Blanda		
Nov. 1	L	at Buffalo	Blanda		
Nov. 6	L	at Boston	Blanda		
Nov. 15	L	at Oakland	Blanda		
Nov. 22	L	Kansas City	Trull		
Nov. 29	L	Boston	Blanda		

Dec. 13	 N.Y. Jets Denver	Blanda Blanda
Blanda (Biarida	

1963 (6-8)

Date W-L		Opponent	Starter		
Sept. 7	L	Oakland	Blanda		
Sept. 14	W	Denver	Blanda		
Sept. 22	L	at N.Y. Jets	Blanda		
Sept. 28	W	Buffalo	Blanda		
Oct. 6	L	Kansas City	Blanda		
Oct. 13	W	Denver	Blanda		
Oct. 20	W	Buffalo	Blanda		
Oct. 27	W	Kansas City	Blanda		
Nov. 1	L	at Boston	Blanda		
Nov. 10	W	N.Y. Jets	Blanda		
Dec. 1	L	at San Diego	Blanda		
Dec. 8	L	Boston	Blanda		
Dec. 15	L	San Diego	Lee		
Dec. 22	L	at Oakland	Blanda		

Blanda (6-7), Lee (0-1)

1962 (11-3)

\	-,					
Date	W-L	Opponent	Starter			
Sept. 9	W	at Buffalo	Blanda			
Sept. 16	L	at Boston	Blanda			
Sept. 23	W	at San Diego	Blanda			
Oct. 7	W	Buffalo	Blanda			
Oct. 14	W	N.Y. Titans	Blanda			
Oct. 21	L	at Denver	Blanda			
Oct. 28	L	Dallas	Blanda			
Nov. 4 W		at Dallas	Blanda			
Nov. 11	W	at Oakland	Blanda			
Nov. 18	W	Boston	Blanda			
Nov. 25	W	San Diego	Blanda			
Dec. 2	W	Denver	Blanda			
Dec. 9	W	Oakland	Blanda			
Dec. 15	W	at N.Y. Titans	Blanda			
AFL Cha	AFL Championship					
Dec. 23	L(P)	Dallas	Blanda			
Blanda (11-3, 0-1)						

1961 (10-3-1)

	Date	W-L	Opponent	Starter				
Sept. 9 W		W	Oakland	Blanda				
	Sept. 24	L	at San Diego	Blanda				
	Oct. 1	L	at Dallas	Blanda				
	Oct. 8	L	Buffalo	Lee				
	Oct. 13	Т	at Boston	Lee				
	Oct. 22	W	Dallas	Lee				
	Oct. 29	W	at Buffalo	Blanda				
	Nov. 5	W	at Denver	Blanda				
	Nov. 12 W		Boston	Blanda				
Nov. 19 W Nov. 26 W		W	N.Y. Titans	Blanda				
		W	Denver	Blanda				
	Dec. 3	W	San Diego	Blanda				
	Dec. 10	W	at N.Y. Titans	Blanda				
	Dec. 17	W	at Oakland	Blanda				
	AFL Championship							
Dec. 24 W (P)			at San Diego	Blanda				
	Blanda (9-2, 1-0), Lee (1-1-1)							

1960 (10-4)

Date	W-L	Opponent	Starter				
Sept. 11 W		at Oakland	Blanda				
Sept. 18	W	L.A. Chargers	Blanda				
Sept. 25	L	Oakland	Blanda				
Oct. 9	W	N.Y. Titans	Blanda				
Oct. 16	W	Dallas	Blanda				
Oct. 23	W	at N.Y. Titans	Blanda				
Oct. 30	L	at Buffalo	Blanda				
Nov. 6	W	at Denver	Blanda				
Nov. 13	L	at L.A. Chargers	Blanda				
Nov. 20	W	Denver	Lee				
Nov. 25	W	at Boston	Lee				
Dec. 4	L	at Dallas	Lee				
Dec. 11	W	Buffalo	Blanda				
Dec. 18	W	Boston	Blanda				
AFL Cha	AFL Championship						
<u>Jan. 1</u>	W (P)	L.A. Chargers	Blanda				
Blanda	Blanda (8-3, 1-0), Lee (2-1)						



Steve McNair's 76 wins as a starting quarterback are more than any other player in franchise history.

ALL-TIME ALL-PRO SELECTIONS

AFL ALL-PRO

1960 George Blanda, QB (Honorable Mention, UPI)

Billy Cannon, RB (Second Team, UPI, OF)

Mike Dukes, LB (First Team, UPI)

Don Floyd, DE (Honorable Mention, UPI)

Bill Groman, E (First Team, UPI, OF)

Charlie Hennigan, RB (Honorable Mention, UPI)

Al Jamison, T (First Team, AP, Second Team OF)

Mark Johnston, S (First Team, AP, Second Team, UPI, OF)

Rich Michael, T (First Team, UPI, OF)

Dennit Morris, LB (Second Team OF, Honorable Mention, UPI)

Jim Norton, S (Honorable Mention, UPI)

Hugh Pitts, LB (Honorable Mention, UPI)

Dave Smith, (First Team, AP, UPI, OF)

Julian Spence, CB (First Team, UPI)

Orville Trask, DT (Second Team, UPI, OF) Fred Wallner, T (Honorable Mention, UPI)

1961 Tony Banfield, CB (First Team, AP, UPI, OF, SN, Second Team, NY)

George Blanda, QB (First Team, AP, UPI, OF, SN, NY)

Billy Cannon, HB (First Team, AP, UPI, OF, SN, NY)

Don Floyd, DE (First Team, OF)

Bill Groman, E (First Team, AP, SN, Second Team, UPI, NY)

Charlie Hennigan, E (First Team, AP, UPI, OF, SN, NY)

Ed Husmann, DT (Second Team, UPI, NY)

Al Jamison, T (First Team, AP, UPI, OF, SN, NY)

Mark Johnston, S (First Team, NY)

Jim Norton, S (Second Team, UPI, NY)

Bob Schmidt, C (Second Team, OF)

Bob Talamini, G (Second Team, OF, UPI)

Charley Tolar, FB (Second Team, UPI, OF)

1962 Tony Banfield, CB, (First Team, AP, UPI, OF)

George Blanda, QB (Second Team, AP, UPI)

Doug Cline, OLB (Second Team, AP UPI)

Don Floyd, DE (First Team, AP, UPI, OF)

Charlie Hennigan, E (First Team, AP, UPI, OF)

Ed Husmann, DT (First Team AP, UPI)

Al Jamison, T (First Team, AP, UPI)

Jim Norton, S (First Team, UPI, Second Team, AP)

Bob Schmidt, C (Second Team, AP, UPI)

Bob Talamini, G (First Team UPI, OF) Charley Tolar, FB (Second Team, AP, UPI)

1963 Tony Banfield, CB (First Team, AP, UPI, OF, PF)

George Blanda, QB (Second Team, AP, NY)

Doug Cline, OLB (Second Team, AP, NY, UPI) Don Floyd, DE (Second Team, NY)

Fred Glick, S (First Team, AP, UPI, OF, NEA, NY)

Charlie Hennigan, E (Second Team, NEA, NY, Honorable Mention, AP)

Ed Husmann, DT (Second Team, UPI)

Bobby Jancik, S (Second Team, NY, Honorable Mention, AP, UPI)

Rich Michael, T (Honorable Mention, UPI)

Bob Schmidt, C (Second Team, UPI, NEA)

Bob Talamini, G (First Team, AP, OF, NEA, NY, Second Team, UPI)

Hogan Wharton, G (Honorable Mention, AP)

1964 Sonny Bishop, T (Second Team, UPI)

Sid Blanks, T (Second Team, UPI)

Don Floyd, DE (Second Team, UPI)

Fred Glick, S (First Team, OF, Second Team, NEA)

Charlie Hennigan, E (First Team, AP, UPI, NEA, OF, NY)

Pete Jaquess, CB (Second Team, AP)

Bob Talamini, G (First Team, NEA, OF, Second Team, AP, UPI, NY)

1965 Sonny Bishop, G (Second Team, NY)

Ode Burrell, RB (Second Team, NY)

Willie Frazier, TE (First Team, AP, UPI, OF, NEA, NY)

W.K. Hicks, CB (Second Team, AP, UPI, NY)

Bob Talamini, G (First Team, AP, UPI, OF, NY)

1966 Johnny Baker, OLB (Second Team, NEA)

George Blanda, K (Second Team, NY)

Walter Suggs, T (Second Team, UPI, NEA)

Bob Talamini, G (First Team, OF, Second Team, UPI, NEA, NY)

1967 Miller Farr, CB (First Team, AP, UPI, NEA, SN, FN, NY, DE)

LEGEND

AP-**Associated Press**

CP-College & Pro Football Newsweekly

DMN -**Dallas Morning News**

DB -Dick Butkus Football Network

DE -**Detroit News**

DH -Don Heinrich (Pro Football Scouts)

DP -Diet Pepsi Rookie Rookie of the Year

DZ -Paul Zimmerman (N.Y. Post, 1969 -78; Sports III., 1979-present)

FD-Football Digest

FI -NFL Films

FN -Football News

FO-Gordon Forbes, USA Today

FW-Pro Football Weekly

FX -Larry Fox, N.Y. Daily News

GN -Gannett News Service

HF-Pro Football Hall of Fame

JT -Joe Theismann

NA-The National

NBC -NBC Sports.com

NEA -Newspaper Enterprise Association

NY -New York Daily News

OA-Bob Oates, L.A. Times

OF -Official AFL Team

PF-Pro Football Digest

PK -Peter King, Sports Illust.

RS-Pamela Robbins Scott

SI -Sports Illustrated

SN-The Sporting News

TP-Topps All-Pro Team

UPI -United Press International

USA -**USA Today**

WA -Pro Football Writers of America

Hoyle Granger, RB (Second Team, AP, UPI, NEA)

Pat Holmes, DE (First Team, AP, UPI, NEA, FN, DE, Second Team, SN. NY)

Bobby Maples, C (Second Team, AP, UPI, NY)

Jim Norton, S (First Team, FN, DE, Second Team, AP, UPI, NY) Walter Suggs, T (First Team, SN, FN, Second Team, AP, UPI, NEA) Bob Talamini, G (First Team, AP, UPI, NEA, SN, FN, DE)

George Webster, OL (First Team, AP, UPI, NEA, SN, FN, NY, DE)

1968 Miller Farr, CB (First Team, PF, AP, UPI, NEA, SN, FN, NY, FW) Hoyle Granger, RB (Second Team, FN)

Ken Houston, S (Second Team, SN, NEA)

Alvin Reed, TE (First Team, SN, FN, NY, Second Team, AP, UPI) Walter Suggs, T (First Team, SN, Second Team, AP, UPI, NEA, FN) George Webster, OLB (First Team, PF, WA, AP, UPI, NEA, SN, FN, NY, FW)

1969 Elvin Bethea, DE (Second Team, UPI)

Sonny Bishop, G (Second Team, SN, Honorable Mention, UPI) Garland Boyette, MLB (Honorable Mention, UPI)

Miller Farr, CB (First Team, SN, Second Team, AP, UPI, NEA, NY,

Hoyle Granger, RB (Second Team, SI, Honorable Mention, UPI, PF) Ken Houston, S (First Team, NY, SI, Second Team, AP, UPI, SN,

ALL-TIME ALL-PRO SELECTIONS

FN)

Alvin Reed, TE (First Team, SN, Second Team, AP, UPI, NEA, NY, SI, PF)

Tom Regner, G (Honorable Mention, UPI)

George Webster, OLB (First Team, WA, AP, UPI, NEA, SN, NY, SI, PF, Second Team, HF, NEA)

Walter Suggs, T (Second Team, AP, UPI, NEA, NY)

NFL ALL-PRO

1970 Ken Houston, S (Second Team, NEA)

1971 Ken Houston, S (First Team, DZ, TP, FW, Second Team, WA, NEA, FN)

1972 Ken Houston, S (Second Team, WA, NEA)

1973 Elvin Bethea, DE (Second Team, NEA)

1975 Elvin Bethea, DE (First Team, FN, CP, Second Team, AP, NEA) Robert Brazile, OLB (First Team, DZ) Curley Culp, DT (First Team, AP, WA, NEA, NY, FW) Billy Johnson, KR (First Tean, FW, Second Team, FN)

1976 Robert Brazile, OLB (First Team, WA, FN, NY, Second Team, AP)

1977 Robert Brazile, OLB (First Team, NEA, Second Team, AP) Ken Burrough, WR (Second Team, AP, NEA) Curley Culp, DT (Second Team, NEA) Billy Johnson, KR (First Team, AP, WA, TP, NY, FX, CP, RS, FW)

1978 Elvin Bethea, DE (Second Team, NEA) Robert Brazile, OLB (First Team, AP, WA, NEA, CP, FW) Earl Campbell, RB (First Team, AP, WA, NEA, CP, DZ, NY, FX, FW) Curley Culp, DT (Second Team, AP, NEA)

1979 Elvin Bethea, DE (Second Team, AP)

Robert Brazile, OLB (First Team, AP, FW, NEA, WA)
Earl Campbell, RB (First Team, AP, SN, FW, NEA, WA)
Curly Culp, DT (Second Team, AP)
Toni Fritsch, PK (First Team, AP, WA, NEA, DZ)

Leon Gray, T (First Team, AP, WA, NEA, CP, FW)

Vernon Perry, S (First Team, DZ)

Mike Reinfeldt, S (First Team, AP, WA, NEA, CP, NY, FX, FW)

1980 Gregg Bingham, ILB (First Team, FX)

Robert Brazile, OLB (First Team, WA, NEA, SN, CP, FD, FX, FW, Second Team, AP)

Earl Campbell, RB (First Team, AP, WA, NEA, SN, CP, FD, DZ, NY, FX, FW) $\label{eq:campbell}$

Leon Gray, T (First Team, AP, WA, SN, FD, FW, Second Team, NEA)

Bob Young, G (First Team, FD)

1981 Gregg Bingham, ILB (Honorable Mention, DH) Robert Brazile, OLB (Second Team, AP, DH) Earl Campbell, RB (First Team, CP, Second Team, DH) Dave Casper, TE (Honorable Mention, DH) Vernon Perry, S (First Team, CP, Honorable Mention, DH)

1982 Earl Campbell, RB (Honorable Mention, DH)
Dave Casper, TE (Honorable Mention, OA)

1983 Earl Campbell, RB (Honorable Mention, DH) Mike Munchak, G (Second Team, NEA)

1984 Mike Munchak, G (Second Team, NEA, DH)

1985 Bo Eason, S (Second Team, NEA)

Bruce Matthews, T (Honorable Mention, DH)

Mike Munchak, T (First Team, FD, Second Team, AP, NEA, DH)

1986 Bruce Matthews, T (Third Team, GN)

1987 Keith Bostic, S (First Team, NEA, FD, FI, Second Team, AP, DH) Ray Childress, DE (Honorable Mention, DH)

Ernest Givins, WR (Honorable Mention, DH)

Warren Moon, QB (Honorable Mention, DH)

Mike Munchak, G (First Team, AP, WA, NEA, SN, FO, FD, TP, DH) Mike Rozier, RB (Honorable Mention, DH)

1988 Patrick Allen, CB (Honorable Mention, AP)

Keith Bostic, S (Honorable Mention, AP)

Ray Childress, DE (Second Team, AP, NEA, CP, FD, Honorable Mention, DH)

Jeff Donaldson, S (Second Team, CP, Honorable Mention, AP, DH) Drew Hill, WR (First Team, DH, Honorable Mention, AP)

Bruce Matthews, G (First Team, AP, WA, SN, FD, FO, DZ, DH, FW, Second Team, NEA, CP)

Warren Moon, QB (Honorable Mention, DH)

Mike Munchak, G (First Team, WA, NEA, FO, FW, Second Team, AP)

1989 Ray Childress, DE (Second Team, AP, Honorable Mention, DH) Bruce Matthews, G (First Team, AP, SN, DZ, FD, FI, FW, Second Team, NEA, CP)

Greg Montgomery, P (First Team, NEA, Honorable Mention, DH) Warren Moon, QB (Honorable Mention, DH)

Mike Munchak, G (First Team, NEA, FO, Second Team, AP) Eugene Seale, ST (First Team, FW)

1990 Ray Childress, DE (First Team, WA, CP, FO, DZ, SN, DH, Second Team, AP, NEA, NA, Honorable Mention, PK)

Ernest Givins, WR (Second Team, AP, Honorable Mention, DH, PK) Drew Hill, WR (Honorable Mention, AP, DH)

Haywood Jeffires, WR (Second Team, CP, NA, Honorable Mention, DH)

Richard Johnson, CB (Second Team, CP, Honorable Mention, AP) Terry Kinard, S (Honorable Mention, AP)

Bruce Matthews, G (First Team, AP, WA, NEA, CP, FO, SN, FI, DH, FW, Second Team, PK)

Bubba McDowell, S (Honorable Mention, AP, DH)

Greg Montgomery, P (Honorable Mention, AP, DH)

Warren Moon, QB (First Team, SN, FI, Second Team, AP, DH, Honorable Mention, FD, PK)

Mike Munchak, G (Second Team, AP, DH)

1991 Ray Childress, DT (First Team, NEA, CP, FO, FD, FI, DH, Honorable Mention, AP)

Cris Dishman, CB (First Team, AP, FO, FD, FI, DH, FW, Second Team, CP)

William Fuller, DE (Honorable Mention, AP, DH)

Haywood Jeffires, WR (First Team, AP, WA, FD, FI, Second Team, NEA, CP, DH)

Bruce Matthews, C (First Team, NEA, FD, FI, FW, Second Team, AP, CP)

Bubba McDowell, S (Second Team, AP, CP, DH)

Warren Moon, QB (Honorable Mention, AP, DH)

Mike Munchak, G (First Team, AP, WA, FW, CP, FD, Second Team, NEA, Honorable Mention, DH)

ream, NEA, Honorable Mention, DH)

Bo Orlando, S (Honorable Mention, AP)

Al Smith, MLB (First Team, WA, FW, Second Team, CP, DH, Honorable Mention, AP)

1992 Ray Childress, DT (First Team, AP, WA, NEA, CP, FO, DZ, FI, JT) Cris Dishman, S (Honorable Mention, AP)

William Fuller, DE (Honorable Mention, AP, JT)

Ernest Givins, WR (Honorable Mention, JT)

Haywood Jeffires, WR (Honorable Mention, AP, JT)

Bruce Matthews, C (First Team, AP, WA, NEA, SN, FD, JT, Second Team, CP)

Bubba McDowell, S (First Team, JT, Honorable Mention, AP)

Greg Montgomery, P (Honorable Mention, AP, JT)

Mike Munchak, G (Second Team, AP, CP, JT)

Al Smith, MLB (First Team, AP, FD, Second Team, NEA, CP, FO, Honorable Mention, JT)

Lorenzo White, RB (Honorable Mention, AP, JT)

1993 Ray Childress, DT (First Team, FO, Second Team, AP, CP, FD, Honorable Mention, JT)

Al Del Greco, K (Second Team, FD, Honorable Mention, AP)

Cris Dishman, CB (Honorable Mention, AP, JT)

Sean Jones, DE (Honorable Mention, AP, JT)

Bruce Matthews, C (First Team, WA, SN, CP, FD, FI, Second Team, AP)

Greg Montgomery, P (First Team, AP, WA, SN, CP, FD, FI, Honorable Mention, JT)

Warren Moon, QB (Honorable Mention, AP, JT)

Mike Munchak, G (First Team, FD, FI, Second Team, AP, CP)

Bo Orlando, S (Honorable Mention, AP)

Marcus Robertson, S (First Team, AP, SN, JT, Second Team, CP) Webster Slaughter, WR (Honorable Mention, AP)

Al Smith, MLB (Honorable Mention, AP)

1994 Rich Camarillo, P (Honorable Mention, AP)

Bruce Matthews, C (Honorable Mention, AP)

1995 Michael Barrow, MLB (First Team, DZ)

ALL-TIME ALL-PRO SELECTIONS

Blaine Bishop, S (First Team, DZ, Second Team, FD, Honorable Mention, AP)

Darryll Lewis, CB (First Team, FD, TJ, Honorable Mention, AP) Bruce Matthews, G (Second Team, BM, Honorable Mention, AP) Mark Stepnoski, C (Honorable Mention, AP)

1996 Blaine Bishop, S (Honorable Mention, AP) Al Del Greco, K (Honorable Mention, AP) Cris Dishman, CB (Honorable Mention, AP)

Mel Gray, KR (Honorable Mention, AP)

Bruce Matthews, G, (First Team, DB, Second Team, AP, FD) John Henry Mills, ST (Second Team, FI)

Mark Stepnoski, C (Second Team, AP, FD) 1997 Blaine Bishop, S (Honorable Mention, AP)

Brad Hopkins, T (First Team, DZ, Honorable Mention, AP) Bruce Matthews, G (Honorable Mention, AP) Marcus Robertson, S (First Team, DZ, Honorable Mention, AP)

Craig Hentrich, P (First Team, AP, WA, CP, SN, FD, USA) Bruce Matthews, G (First Team, AP, WA, SN, USA, Second Team,

Frank Wycheck, TE (First Team, DZ, Second Team, CP, FD)

1999 Eddie George, RB (Second Team, AP, CP, FD) Jevon Kearse, DE (First Team, AP, DZ, CP, SN, FD, FW, WA) Bruce Matthews, G (First Team, AP, FD, FW, WA)

Jon Runyan, T (Second Team, AP, FD) 2000 Blaine Bishop, S (First Team, FD, Second Team, AP)

> Keith Bulluck, ST (Second Team, FD) Eddie George, RB (First Team, AP, CP, FD, FW, WA)

Jevon Kearse, DE (First Team, FO)

Derrick Mason, KR (First Team, AP, CP, DZ, FO, FW, SN, WA, Second Team, FD)

Bruce Matthews, G (First Team, AP, FW, SN, FD, WA) Samari Rolle, CB (First Team, AP, CP, FD, FW, SN, WA)

2001 Frank Wycheck, TE (Second Team, AP)

2002 Keith Bulluck, LB (Second Team, AP)

2003 Keith Bulluck, LB (First Team, AP, DZ, FW, WA, PK) Steve McNair, QB (Second Team, AP, FD, First Team, DZ) Craig Hentrich, P (First Team, PD)

2004 Keith Bulluck, LB (First Team, DZ)

2007 Albert Haynesworth, DT (First Team, AP, DZ, FW, WA) Rob Bironas, K (First Team, AP, SN, SI)

2008 Albert Haynesworth, DT (First Team, AP, SN, SI, NBC, DMN) Cortland Finnegan, CB (First Team, AP, SN, SI, NBC, DMN) Kevin Mawae, C (First Team, AP, NBC) Michael Roos, OT (First Team, AP, SN, SI, DMN) David Stewart, OT (Second Team, AP)

2009 Tony Brown, DT (SI) Chris Johnson, RB (First Team, AP, SN, SI, FW/WA)

Michael Roos, OT (First Team, DMN, Second Team, AP)

2010 Michael Griffin, S (Second Team, AP)

2011 Michael Roos, OT (First Team, SN)

2013 Jurrell Casey, DT (Second Team, AP)

Alterraun Verner, CB (First Team, SI, Second Team, AP)

2016 Jack Conklin, T (First Team, AP)

2017 Kevin Byard, S (First Team, AP, WA)

Brett Kern, P (First Team, SN, Second Team, AP) Taylor Lewan, T (First Team, SN)

ALL-AFC

1970 Elvin Bethea, DE (Honorable Mention, UPI) Glen Ray Hines, T (Honorable Mention, UPI) Ken Houston, S (First Team, FW, Second Team, UPI) Jerry LeVias, WR (Honorable Mention, UPI) Zeke Moore, CB (Honorable Mention, UPI) Ron Pritchard, OLB (Second Team, UPI) Alvin Reed, TE (First Team, UPI, FW) Walter Suggs, T (Honorable Mention, UPI)

1971 Elvin Bethea, DE (First Team, FW, Second Team, UPI) Ken Houston, S (First Team, UPI, SN, FW) Ron Pritchard, OLB (Second Team, UPI)

1972 Elvin Bethea, DE (First Team, SN, Second Team, UPI) Ken Houston, S (Second Team, UPI)

Guy Murdock, C (All-Rookie) Mike Tilleman, DT (Honorable Mention, UPI)

1973 Gregg Bingham, LB (All-Rookie) Elvin Bethea, DE (Second Team, UPI) John Matuszak, DT (All-Rookie)

1974 Elvin Bethea, DE (First Team, FW, TP, Second Team, UPI) Gregg Bingham, MLB (Honorable Mention, UPI) Ken Burrough, WR (Honorable Mention, UPI)

1975 Elvin Bethea, DE (First Team, NY) Robert Brazile, OLB (Second Team, UPI, All-Rookie) Curley Culp, DT (First Team, AP, UPI, SN, FW, NY, TP) Billy Johnson, KR (First Team, FW, TP)

1976 Elvin Bethea, DE (Honorable Mention, UPI) Robert Brazile, OLB (First Team, UPI, SN, FW, NY, TP, PB) Curley Culp, DT (First Team, SN, FW, TP, PB, Second Team, UPI)

1977 Elvin Bethea, DE (Honorable Mention, UPI) Robert Brazile, OLB (Second Team, UPI) Ken Burrough, WR (Second Team, UPI) Rob Carpenter, RB (All-Rookie)

Curley Culp, DT (First Team, FW, Honorable Mention, UPI)

Bill Currier, DB (All-Rookie)

Billy Johnson, KR (First Team, FW, NY)

George Reihner, G (All-Rookie)

1978 Elvin Bethea, DE (First Team, UPI, FW, NY, FX) Robert Brazile, OLB (First Team, UPI, SN, FW, FX, TP) Earl Campbell, RB (First Team, UPI, SN, FW, NY, FX, TP, All-Rook-

Curley Culp, DT (Second Team, UPI) Greg Sampson, T (Second Team, UPI)

1979 Jesse Baker, DE (All-Rookie) Robert Brazile, OLB (First, UPI, SN, FW)

Earl Campbell, RB (First Team, UPI, SN, FW, NY, FX, TP)

Curley Culp, DT (Second Team, UPI)

Toni Fritsch, PK (First Team, UPI, SN, FW, NY, FX, TP)

Leon Gray, T (First Team, UPI, SN, FW) Carl Mauck, C (Second Team, UPI) Vernon Perry, S (All-Rookie)

Mike Reinfeldt, S (First Team, UPI, SN, FW, NY, FX, TP)

1980 Gregg Bingham, ILB (First Team, FX)

Robert Brazile, OLB (First Team, UPI, FW, NY, FX, TP, PB) Earl Campbell, RB (First Team, UPI, FW, NY, FX, TP, PB)

Leon Gray, T (First Team, UPI, FW, TP)

Carl Mauck, C (First Team, FX, Honorable Mention, UPI)

Vernon Perry, S (Second Team, UPI) Mike Reinfeldt, S (Second Team, UPI) Carl Roaches, KR (All-Rookie) Greg Stemrick, CB (Second Team, UPI)

1981 Robert Brazile, OLB (First Team, TP, Second Team, UPI) Earl Campbell, RB (First Team, FX, NY, Second Team, UPI)

Leon Gray, T (Second Team, UPI) Vernon Perry, S (First Team, FX) Carl Roaches, KR (First Team, FW, TP)

1982 Robert Brazile, OLB (First Team, UPI)

1983 Steve Brown, CB (All-Rookie) Bruce Matthews, T (All-Rookie)

Harvey Salem, T (All-Rookie) Tim Smith, WR (First Team, FW)

Brian Sochia, DT (All-Rookie)

1984 Warren Moon (All-Rookie)

Mike Munchak, G (First Team, FW, Second Team, UPI) Dean Steinkuhler, T (All-Rookie)

1985 Ray Childress, DE (All-Rookie, WA) Mike Munchak, G (First Team, FN, Second Team, FN, UPI)

1986 Ray Childress, DE (First Team, FN) Ernest Givins, WR (All-Rookie, FW, WA)

1987 Keith Bostic, S (First Team, UPI, FW) Mike Munchak, G (First Team, UPI, FW, FN) Mike Rozier, RB (Second Team, UPI)

1988 Ray Childress, DE (First Team, UPI, FW) Drew Hill, WR (Second Team, UPI) Bruce Matthews, G (First Team, UPI, FW, FN) Warren Moon, QB (Second Team, UPI)

History Tennessee Titans 2018 Media Guide

ALL-TIME ALL-PRO SELECTIONS

Mike Munchak, G (First Team, FW, Second Team, UPI) Eugene Seale, ST (First Team, FW)

1989 Ray Childress, DE (Second Team, UPI) John Grimsley, ILB (Second Team, UPI) Bruce Matthews, G (First Team, UPI, FW, FN) Bubba McDowell, CB (All-Rookie, FW, WA) Greg Montgomery, P (First Team, UPI, FW) Warren Moon, QB (First Team, UPI, FN) Mike Munchak, G (First Team, UPI, FW) Tony Zendejas, K (Second Team, UPI)

1990 Ray Childress, DT (First Team, FN, Second Team, UPI) Ernest Givins, WR (First Team, UPI) Drew Hill, WR (First Team, FN, Second Team, UPI) Bruce Matthews, G (First Team, UPI, FW, FN) Warren Moon, QB (First Team, UPI, FW, FN) Mike Munchak, G (First Team, FN, Second Team, UPI)

1991 Ray Childress, DT (First Team, UPI, FW) Cris Dishman, CB (First Team, UPI, FW, FN) John Flannery, G/C (All-Rookie, FW, WA) William Fuller, DE (First Team, UPI, FW, FN) Haywood Jeffires, WR (First Team, UPI, FW, FN) Bruce Matthews, C (First Team, FW) Mike Munchak, G (First Team, UPI, FW, FN) Al Smith, (First Team, UPI, FW, FN)

1992 Ray Childress, DT (First Team, FW) Haywood Jeffires, WR (First Team, UPI, FW, FN) Bruce Matthews, C (First Team, UPI, FW, FN) Greg Montgomery, P (First Team, UPI) Mike Munchak, G (First Team, UPI, FW, FN) Eddie Robinson, LB (All-Rookie, FW, WA) Al Smith, MLB (First Team, FW, FN)

1993 Ray Childress, DT (First Team, UPI, FW, FN) Brad Hopkins, T (All-Rookie, FW, WA) Bruce Matthews, C (First Team, UPI, FW, FN) Greg Montgomery, P (First Team, UPI, FW, FN) Mike Munchak, G (First Team, UPI, FW, FN)

1995 Blaine Bishop, S (First Team, UPI, FW, FN) Darryll Lewis, CB (First Team, FN, Second Team, UPI) Bruce Matthews, G (First Team, UPI, FW, FN) Marcus Robertson, S (First Team, UPI, FW) Chris Sanders, WR (All-Rookie, FW, WA) Gary Walker, DT (All-Rookie, FW, WA)

1996 Blaine Bishop, S (Second Team, UPI) Al Del Greco, K (Second Team, UPI) Eddie George, RB (Second Team, UPI, All-Rookie, FW, WA) Bruce Matthews, G (First Team, UPI, FW, FN) John Henry Mills, ST (First Team, FW) Mark Stepnoski, C (Second Team, UPI) 1997 Kenny Holmes, DE (All-Rookie, FW, WA) Bruce Matthews, G (First Team, FW, FN)

1998 Craig Hentrich, P (First Team, FW, FN) Kevin Long, C (All-Rookie, FW, WA) Bruce Matthews, G (First Team, FW, FN)

1999 Eddie George, RB (First Team, FW) Jevon Kearse, DE (First Team, FW, FN, All-Rookie, FW, WA) Bruce Matthews, G (First Team, FW, FN) John Thornton, DT (All-Rookie, FW, WA)

2000 Blaine Bishop, S (First Team, FN) Eddie George, RB (First Team, FN, FW) Brad Hopkins, T (First Team, FW) Derrick Mason, KR (First Team, FN, FW), PR (First Team, FW) Bruce Matthews, G (First Team, FN, FW) Samari Rolle, CB (First Team, FW, FN) 2002 Jeff Fisher (Coach of the Year, FD)

Steve McNair, QB (First Team, SI) (3rd in MVP voting, AP) Carlos Hall, DE (All-Rookie, FW, WA) Keith Bulluck, LB (First Team, FW, FD) (Second Team All-Pro, AP) Lance Schulters, S (First Team, FW) Kevin Carter, DE (Second Team, FD)

2003 Keith Bulluck, LB (First Team, FW) Craig Hentrich, P (First Team, FW) 2004 Jacob Bell, G (All-Rookie, FW, WA)

2005 Pacman Jones, CB/PR/KR (All-Rookie, CP, FW, WA)

2006 Vince Young, QB (All-Rookie, PF, WA) 2007 Kevin Mawae, C (First Team, PK) 2008 Cortland Finnegan, CB (First Team, WA)

Chris Johnson, RB (First Team, WA, All-Rookie, FW, WA, SN) Kevin Mawae, C (First Team, WA)

2009 Chris Johnson, RB (First Team, WA)

2010 Marc Mariani, PR/KR (All-Rookie, FW, WA, SN)

2013 Jurrell Casey, DT (First Team, WA) 2016 DeMarco Murray, RB (First Team, WA) Kevin Byard, S (First Team, WA)

Brett Kern, P (First Team, WA)



Punter Brett Kern was named second-team AP All-Pro and earned his first career Pro Bowl invitation in 2017.

ALL-TIME HONORS

•	r of individual Pro Bowls selected in		Miller Farr, CB (3)		William Fuller, DE (1)
parenthe	esis)		Glen Ray Hines, T (2)		Haywood Jeffires, WR (1)
	LL CTARC		Ken Houston, S (2) Jerry LeVias, WR (1)		Bruce Matthews, C (4) Warren Moon, QB (4)
1961	LL-STARS		Zeke Moore, CB (1)		Mike Munchak, G (7)
1901	Tony Banfield, CB (1) George Blanda, QB (1)		Alvin Reed, TE (2)		Al Smith, MLB (1)
	Billy Cannon, HB (1)		George Webster, LB (3)	1992	Ray Childress, DT (4)
	Don Floyd, DE (1)				Curtis Duncan, WR (1)
	Charlie Hennigan, E (1)	AFC P	RO BOWL		Ernest Givins, WR (2)
	Ed Husmann, DT (1)	1970	Ken Houston, S (3)		Haywood Jeffires, WR (2) Bruce Matthews, C (5)
	Al Jamison, T (1)	4074	Zeke Moore, CB (2)		Warren Moon, QB (5)
	Mark Johnston, S (1) Bob McLeod, E (1)	1971	Elvin Bethea, DE (2) Ken Houston, S (4)		Mike Munchak, G (8)
	Dennit Morris, LB (1)	1972	Elvin Bethea, DE (3)		Al Smith, MLB (2)
	Bob Schmidt, C (1)		Ken Houston, S (5)		Lorenzo White, RB (1)
	Charley Tolar, FB (1)	1973	Elvin Bethea, DE (4)	1993	Ray Childress, DT (5)
1962	Tony Banfield, CB (2)	1974	Elvin Bethea, DE (5)		Haywood Jeffires, WR (3) Sean Jones, DE (1)
	George Blanda, QB (2) Willard Dewveall, E (1)	1975	Elvin Bethea, DE (6) Ken Burrough, WR (1)		Bruce Matthews, C (6)
	Don Floyd, DE (2)		Curley Culp, DT (1)		Greg Montgomery, P (1)
	Fred Glick, S (1)		Billy Johnson, KR (1)		Warren Moon, QB (6)
	Charlie Hennigan, E (2)		Dan Pastorini, QB (1)		Mike Munchak, G (9)
	Ed Husmann, DT (2)	1976	Robert Brazile, OLB (1)	1994	Webster Slaughter, WR (2,1) Bruce Matthews, C (7)
	Al Jamison, T (2)	4077	Curley Culp, DT (2)	1994	Blaine Bishop, S (1)
	Rich Michael, T (1) Jim Norton, S (1)	1977	Robert Brazile, OLB (2) Ken Burrough, WR (2)	1000	Darryll Lewis, CB (1)
	Bob Schmidt, C (2)		Curley Culp, DT (3)		Bruce Matthews, C (8)
	Bob Talamini, G (1)		Billy Johnson, KR (2)		Mark Stepnoski, C (4, 1)
	Charley Tolar, FB (2)	1978	Elvin Bethea, DE (7)	1996	Blaine Bishop, S (2)
1963	Tony Banfield, CB (3)		Robert Brazile, OLB (3)		Bruce Matthews, G (9) John Henry Mills, ST (1)
	George Blanda, QB (3)		Earl Campbell, RB (1)		Mark Stepnoski, C (5, 2)
	Fred Glick, S (2) Charlie Hennigan, E (3)	1979	Curley Culp, DT (4) Elvin Bethea, DE (8)	1997	Blaine Bishop, S (3)
	Ed Husmann, DT (3)	10.0	Robert Brazile, OLB (4)		Eddie George, RB (1)
	Rich Michael, T (2)		Earl Campbell, RB (2)		Bruce Matthews, G (10)
	Jim Norton, S (2)		Toni Fritsch, K (1)	1998	Eddie George, RB (2)
	Bob Schmidt, C (3)		Leon Gray, T (1)		Craig Hentrich, P (1) Bruce Matthews, G (11)
1964	Bob Talamini, G (2) Sid Blanks, RB (1)	1980	Mike Reinfeldt, S (1) Robert Brazile, OLB (5)		Frank Wycheck, TE (1)
1304	Don Floyd, DE (3)	1300	Dave Casper, TE (1)	1999	Eddie George, RB (3)
	Fred Glick, S (3)		Earl Campbell. RB (3)		Jevon Kearse, DE (1)
	Charlie Hennigan, E (4)		Greg Stemrick, CB (1)		Frank Wycheck, TE (2)
	Pete Jaquess, CB (1)	1981	Robert Brazile, OLB (6)	2000	Bruce Matthews, G (12) Blaine Bishop, S (4)
1965	Bob Talamini, G (3) Ode Burrell, RB (2)		Earl Campbell, RB (4) Leon Gray, T (2)	2000	Eddie George, RB (4)
1903	Willie Frazier, TE (1)		Carl Roaches, KR (1)		Brad Hopkins, T (1)
	Charlie Hennigan, E (5)	1982	Robert Brazile, OLB (7)		Jevon Kearse, DE (2)
	Bob Talamini, G (4)	1983	Earl Campbell, RB (5)		Derrick Mason, KR (1)
1966	Charles Frazier, E (1)	1984	Mike Munchak, G (1)		Bruce Matthews, G (13) Steve McNair, QB (1)
	W.K. Hicks, CB (1)	1985	Mike Munchak, G (2) Keith Bostic, S (1)		Samari Rolle, CB (1)
1967	Bob Talamini, G (5) Woody Campbell, RB (1)	1987	Mike Munchak, G (3)		Frank Wycheck, TE (3)
1007	Miller Farr, CB (1)		Mike Rozier, RB (1)	2001	Bruce Matthews, G (14)
	Hoyle Granger, RB (1)	1988	Keith Bostic, S (2)		Jevon Kearse, DE (3)
	Pat Holmes, DE (1)		Ray Childress, DE (1)	2002	Kevin Carter, DE (2, 1)
	Jim Norton, S (3)		John Grimsley, ILB (1)	2003	Steve McNair, QB (2) Keith Bulluck, LB (1)
	Walter Suggs, T (1) Bob Talamini, G (6)		Drew Hill, WR (1) Bruce Matthews, G (1)		Brad Hopkins, OT (2)
	George Webster, LB (1)		Warren Moon, QB (1)		Craig Hentrich, P (2)
1968	Sonny Bishop, G (1)		Mike Munchak, G (4)		Derrick Mason, WR (2)
	Garland Boyette, MLB (1)		Mike Rozier, RB (2)	2005	Steve McNair, QB (3)
	Miller Farr, CB (2)	1989	Bruce Matthews, G (2)	2006	Kyle Vanden Bosch, DE (1) Vince Young, QB (1)
	Hoyle Granger, RB (2)		Warren Moon, QB (2)	2007	Rob Bironas, K (1)
	Glen Ray Hines, T (1) Pat Holmes, DE (2)	1990	Mike Munchak, G (5) Ray Childress, DT (2)		Albert Haynesworth, DT (1)
	Bobby Maples, C (1)	.550	Ernest Givins, WR (1)		Kyle Vanden Bosch, DE (2)
	Alvin Reed, TE (1)		Drew Hill, WR (2)	2008	Cortland Finnegan, CB (1)
	Walter Suggs, T (2)		Bruce Matthews, G (3)		Albert Haynesworth, DT (2)
4000	George Webster, LB (2)		Warren Moon, QB (3)		Kevin Mawae, C (7, 1) Chris Hope, S (1)
1969	Jim Beirne, WR (1) Elvin Bethea, DE (1)	1991	Mike Munchak, G (6) Ray Childress, DT (3)		Chris Johnson, RB (1)
	Garland Boyette, MLB (2)	1991	Cris Dishman, CB (1)		Michael Roos, OT (1)
		1	· · · · · · · · · · · · · · · · ·	l e	, ,

ALL-TIME HONORS

Kerry Collins, QB (2, 1) Michael Griffin, S (1) 2009 Chris Johnson, RB (2) Kevin Mawae, C (8, 2) Kyle Vanden Bosch, DE (3) Vince Young, QB (2) Jason Babin, DE (1) 2010 Michael Griffin, S (2) Chris Johnson, RB (3) Marc Mariani, KR/PR (1) Alterraun Verner, CB (1) 2013 2015 Jurrell Casey, DT (1) Delanie Walker, TE (1) 2016 DT Jurrell Casey (2) T Taylor Lewan (1) RB DeMarco Murray (3, 1) OLB Brian Orakpo (4, 1) TE Delanie Walker (2) S Kevin Byard (1) 2017 DT Jurrell Casey (3) P Brett Kern (1) T Taylor Lewan (2) ST Brynden Trawick (1) TE Delanie Walker (3)

ASSOCIATED PRESS NFL MVP

1979 Earl Campbell, RB2003 Steve McNair, QB

BERT BELL TROPHY

(NFL Most Valuable Player presented by Philadelphia Maxwell Club)

1979 Earl Campbell, RB

BERT BELL ROOKIE OF YEAR

(NFL Rookie Most Valuable Player presented by Philadelphia Maxwell Club) 1996 Eddie George, RB

AFL PLAYER OF YEAR

1961 George Blanda, QB (UPI, SN) 1967 George Blanda, QB (SN)

AFL DEFENSIVE ROOKIE OF YEAR

1967 George Webster, LB (SN)

NFL PLAYER OF THE YEAR

1978 Earl Campbell, RB (NEA, WA, FD, NY)
1979 Earl Campbell, RB (NEA, WA)
1980 Earl Campbell, RB (NEA, NY, CP)
2003 Steve McNair, QB (DZ)

NFL OFFENSIVE PLAYER OF YEAR

1978 Earl Campbell, RB (AP)
 1979 Earl Campbell, RB (AP, FW)
 1980 Earl Campbell, RB (AP)
 1990 Warren Moon, QB (AP)
 2009 Chris Johnson, RB (AP)

NFL DEFENSIVE PLAYER OF YEAR

1975 Curley Culp, DT (NEA)1979 Jesse Baker, DT (FW)

NFL ROOKIE OF YEAR

1978 Earl Campbell, RB (AP)
 1979 Jesse Baker, DT (FW)
 1996 Eddie George, RB (SN, FW, SI)
 2006 Vince Young, QB (SI, DP)

NFL OFFENSIVE ROOKIE OF YEAR 1978 Farl Campbell RB (FW)

1978 Earl Campbell, RB (FW)
 1996 Eddie George, RB (AP, FW, FD, CP)
 2006 Vince Young, QB (AP, PF, WA)

NFL DEFENSIVE ROOKIE OF YEAR

1975 Robert Brazile, LB (AP) 1979 Jesse Baker, DT (FW)

1999 Jevon Kearse, DE (AP, FN, FW, CP, FD)

AFC PLAYER OF YEAR

1978 Earl Campbell, RB (SN, NY)2000 Eddie George, RB (FN)

AFC OFFENSIVE PLAYER OF YEAR

1978 Earl Campbell, RB (UPI, KC)1990 Warren Moon, QB (UPI)

AFC DEFENSIVE PLAYER OF YEAR

1975 Robert Brazile, LB (SN) 1979 Jesse Baker, DT (FW) Mike Reinfeldt, S (KC)

DIET PEPSI ROOKIE OF YEAR

2006 Vince Young, QB

ED BLOCK COURAGE AWARD

(nominee from each NFL team for courage in battling injuries)

1984 Bob Hamm 1985 Pat Howell Dean Steinkuhler 1986 1987 Kent Hill 1988 Alonzo Highsmith 1989 Doug Smith 1990 Mike Munchak 1991 Bubba McDowell 1992 Warren Moon Curtis Duncan 1993 1994 Marcus Robertson

1995 Barron Wortham
1996 Blaine Bishop
1997 Bruce Matthews
1998 Steve Jackson
1999 Steve McNair
2000 Kenny Holmes
2001 Kevin Dyson

2002 Eddie George 2003 Kevin Carter 2004 Keith Bulluck

2005 Tank Williams2006 Brandon Jones2007 David Thornton

2007 David Thornto 2008 Chris Hope 2009 Kevin Mawae

2010 Will Witherspoon 2011 Derrick Morgan

2012 Kenny Britt
2013 David Stewart

2014 Michael Griffin2015 Craig Stevens2016 Jason McCourty

2017 Karl Klug

TITANS MAN OF THE YEAR

(nominee from each NFL team for Walter Payton NFL Man of the Year)

1996 Marcus Robertson1997 Al Del Greco1998 Al Del Greco

1999 **Chris Sanders** 2000 Kenny Holmes 2001 Jason Fisk 2002 Kevin Carter 2003 Kevin Carter 2004 Kevin Carter 2005 Steve McNair 2006 Keith Bulluck Keith Bulluck 2007 2008 **David Thornton** 2009 Kyle Vanden Bosch 2010 Cortland Finnegan Cortland Finnegan 2011 2012 Jared Cook 2013 Delanie Walker 2014 Jason McCourty 2015 Delanie Walker 2016 Jurrell Casey 2017 Wesley Woodyard

NFL PLAYER OF WEEK

1984 Larry Moriarty, RB, Week 11 (AFC Offensive)
1985 Steve Brown, CB, Week 1 (AFC Defensive)

Bo Eason, S, Week 12 (AFC Defensive)

1987 Eugene Seale, LB, Week 4 (AFC Defensive)

1988 Ray Childress, DT, Week 1 (AFC Defensive)

Allen Pinkett, RB, Week 4 (AFC Offensive) Drew Hill, WR, Week 9

Drew Hill, WR, Week 9 (AFC Offensive) Warren Moon, QB, Week 6

(AFC Offensive)

1990 Warren Moon, QB, Week 6

1989

(AFC Offensive)

Johnny Meads, LB, Week 7

(AFC Defensive)

Warren Moon, QB, Week 11 (AFC Offensive)

Lorenzo White, RB, Week 12 (AFC Offensive)

Warren Moon, QB, Week 15 (AFC Offensive) Cody Carlson, QB, Week 17

(AFC Offensive)
Lamar Lathon, LB, Week 2

1991 Lamar Lathon, LB, Week 2 (AFC Defensive)

Ernest Givins, WR, Week 6 (AFC Ofensive)

Haywood Jeffires, WR, Week 7 (AFC Offensive)

Warren Moon, QB, Week 12 (AFC Offensive)

Ray Childress, DT, Week 15 (AFC Defensive)

William Fuller, DE, Week 16 (AFC Defensive)

1992 Cody Carlson, QB, Week 13

(AFC Offensive)
Lorenzo White, RB, Week 16

(AFC Offensive)
Ray Childress, DT, Week 17

(AFC Defensive)

1993 Marcus Robertson, S, Week 2 (AFC Defensive)

Greg Montgomery, P, Week 7 (AFC Special Teams)

Warren Moon, QB, Week 8

ALL-TIME HONORS

	(AFC Offensive)	2002	Carlos Hall, DE, Week 1	2014	Jurrell Casey, DT, Week 6
	Gary Brown, RB, Week 11		(AFC Defensive)		(AFC Defensive)
	(AFC Offensive)		Steve McNair, QB, Week 9	2015	Marcus Mariota, QB, Week 1, 9
	Marcus Robertson, S, Week 12		(AFC Offensive)	2046	(AFC Offensive)
	(AFC Defensive) William Fuller, DE, Week 13		Frank Wycheck, TE, Divisional (NFL Offensive)	2016	Marcus Mariota, QB, Week 10 (AFC Offensive)
	(AFC Defensive)	2003	Craig Hentrich, P, Week 1		Ryan Succop, K, Week 15
	Steve Jackson, CB, Week 14		(AFC Special Teams)		(AFC Special Teams)
	(AFC Defensive)		Rocky Boiman, LB, Week 4	2017	Ryan Succop, K, Week 6
	Gary Brown, RB, Week 16		(AFC Defensive)		(AFC Special Teams)
	(AFC Offensive) Blaine Bishop, S, Week 17		Jevon Kearse, DE, Week 7 (AFC Defensive)		Kevin Byard, S, Week 7, 17 (AFC Defense)
	(AFC Defensive)		Justin McCareins, WR, Week 12		(Al O Deletise)
	Ray Childress, DT, Week 18		(AFC Special Teams)	NFL.CO	OM ALL-HEART
	(AFC Defensive)		Craig Hentrich, P, Week 16		R OF WEEK
1995	Chris Chandler, QB, Week 4		(AFC Special Teams)	2000	Eddie George, RB, Week 6
	(AFC Offensive) John Henry Mills, LB, Week 4		Gary Anderson, K, Week 17 (AFC Special Teams)		Bruce Matthews, G, Week 7
	(AFC Special Teams)		Gary Anderson, K, Wild Card		
	Cris Dishman, CB, Week 9		(AFC Special Teams)		AYER OF MONTH
	(AFC Defensive)	2004	Chris Brown, RB, Week 5	1988	Drew Hill, WR, September
1996	Eddie George, RB, Week 2	2005	(AFC Offensive)	1990	(AFC Offensive) Warren Moon, QB, November
	(AFC Offensive) Mel Gray, KR, Week 6	2005	Pacman Jones, CB, Week 14 (AFC Special Teams)	1000	(AFC Offensive)
	(AFC Defensive)	2006	Vince Young, QB, Week 16	1991	Cris Dishman, CB, October
1997	Eddie George, RB, Week 1		(AFC Offensive)		(AFC Defensive)
	(AFC Offensive)		Casey Cramer, TE, Week 6	1992	Lorenzo White, RB, December
	M. Robertson, FS, Week 14		(AFC Special Teams)	1993	(AFC Offensive) Gary Brown, RB, November
1998	(AFC Defensive) Blaine Bishop, SS, Week 6		Rob Bironas, K, Week 13 (AFC Special Teams)	1333	(AFC Offensive)
1990	(AFC Defensive)	2007	Chris Brown, RB, Week 1		Al Del Greco, K, November
	Mike Archie, RB, Week 7		(AFC Offensive)		(AFC Special Teams)
	(AFC Special Teams)		Keith Bulluck, LB, Week 3		Cris Dishman, CB, December
	Eddie George, RB, Week 10		(AFC Defensive)	1996	(AFC Defensive) Al Del Greco, K, October
	(AFC Offensive) Craig Hentrich, P, Week 10		Kyle Vanden Bosch, DE, Week 16 (AFC Defensive)	1000	(AFC Special Teams)
	(AFC Special Teams)		Rob Bironas, K, Week 7	1998	Craig Hentrich, P, November
1999	Al Del Greco, K, Divisional		(AFC Special Teams)		(AFC Special Teams)
	(AFC Special Teams)		Rob Bironas, K, Week 17	1999	Jevon Kearse, DE, December
	Steve McNair, QB, Week 8, 16,	0000	(AFC Special Teams)	2000	(AFC Defensive) Derrick Mason, KR/PR, October
	AFC Champ. (AFC Offensive)	2008	Cortland Finnegan, Week 1 (AFC Defensive)	2000	(AFC Special Teams)
	Derrick Mason, WR/KR,		Keith Bulluck, LB, Week 2	2002	Steve McNair, QB, December
	Week 12, AFC Champ.		(AFC Special Teams)		(AFC Offensive)
	(AFC Special Teams)		Craig Hentrich, P, Week 10	2003	Steve McNair, QB, October
	Eddie Robinson, LB, Week 14		(AFC Special Teams)	2007	(AFC Offensive) Rob Bironas, K, October
	(AFC Defensive) Kevin Dyson, Frank Wycheck,		Chris Hope, S, Week 8 (AFC Defensive)	2001	(AFC Special Teams)
	Wild Card	2009	Chris Johnson, RB, Week 8	2008	Albert Haynesworth, DT, September
	(AFC Special Teams)		(AFC Offensive)		(AFC Defensive)
2000	Derrick Mason, KR/PR, Week 4		Vince Young, QB, Week 12	2009	Chris Johnson, RB, November (AFC Offensive)
	(AFC Special Teams) Randall Godfrey, LB, Week 8, 17		(AFC Offensive) Keith Bulluck, LB, Week 14	2010	Michael Griffin, S, October
	(AFC Defensive)		(AFC Defensive)		(AFC Defensive)
	Samari Rolle, CB, Week 9	2010	Chris Johnson, RB, Week 5	2012	Darius Reynaud, KR/PR, September
	(AFC Defensive)		(AFC Offensive)	2046	(AFC Special Teams)
	Al Del Greco, K, Week 14		Marc Mariani, KR/PR, Week 11	2016	Marcus Mariota, QB, November (AFC Offensive)
	(AFC Special Teams) Eddie Robinson, LB, Week 14	2011	(AFC Special Teams) Marc Mariani, KR/PR, Week 10	2017	Ryan Succop, K, September
	(AFC Defensive)	2011	(AFC Special Teams)	-	(AFC Special Teams)
	Eddie George, RB, Week 16		Chris Johnson, RB, Week 12		
	(AFC Offensive)		(AFC Offensive)		AIR PLAYER OF WEEK
2001	Joe Nedney, K, Week 5		Colin McCarthy, LB, Week 13	2003	Steve McNair, QB, Week 6
	(AFC Special Teams) Joe Nedney, K, Week 6	2012	(AFC Defensive) Darius Reynaud, KR/PR, Week 3	2004 2015	Billy Volek, QB, Week 14 Marcus Mariota, QB, Week 9
	(AFC Special Teams)	2012	(AFC Special Teams)	2016	Marcus Mariota, QB, Week 10
	Steve McNair, QB, Week 8		Chris Johnson, RB, Week 7		· · · · · · · · · · · · · · · · · · ·
	(AFC Offensive)		(AFC Offensive)	FEDEX	GROUND PLAYER OF WEEK
	Derrick Mason, WR, Week 10 (AFC Special Teams)		Darius Reynaud, KR/PR, Week 17 (AFC Special Teams)	2004	Chris Brown, RB, Week 5
	Steve McNair, QB, Week 12	2013	Alterraun Verner, CB, Week 4	2007 2009	Chris Brown, RB, Week 1 Chris Johnson, RB, Week 8
	(AFC Offensive)		(AFC Defensive)	2009	Chris Johnson, RB, Week 8 Chris Johnson, RB, Week 12
	•	1	•	ı	

			ALL-TIME HONORS		
2012	Chris Johnson, RB, Week 7	1993	Brad Hopkins. T	TFAM	CAPTAINS (SINCE 2007)
2013	Chris Johnson, RB, Week 9	1995	Chris Sanders, WR	2007	Vince Young, QB (offense)
2016	DeMarco Murray, RB, Week 10		Gary Walker, DT		Kevin Mawae, C (offense)
		1996	Eddie George, RB		Keith Bulluck, LB (defense)
FEDE	X GROUND PLAYER OF YEAR	1997	Kenny Holmes, DE		Kyle Vanden Bosch, DE (defense)
2009	Chris Johnson, RB	1998	Kevin Long, C		Craig Hentrich, P (special teams)
	·	1999	Jevon Kearse, DE	2008	Vince Young, QB (offense)
NFL F	ROOKIE OF MONTH		John Thornton, DT		Kevin Mawae, C (offense)
1996	Eddie George, RB, Sept.	2002	Carlos Hall, DE		Keith Bulluck, LB (defense)
1999	Jevon Kearse, DE, Sept., Nov., Dec.	2004	Jacob Bell, G		Kyle Vanden Bosch, DE (defense)
2008	Chris Johnson, RB, Sept.	2005 2006	Pacman Jones, CB/PR/KR Vince Young, QB		Craig Hentrich, P (special teams)
2015	Marcus Mariota, QB, Sept.	2008	Chris Johnson, RB	2009	Kerry Collins, QB (offense)
		2010	Marc Mariani, PR/KR		Kyle Vanden Bosch, DE (defense)
PFPS	NEL ROOKIE OF THE WEEK	2014	Taylor Lewan, T		Craig Hentrich, P (special teams)
2006	Vince Young, QB, Week 12	2016	Jack Conklin, T	2010	Donnie Nickey, S (special teams) Vince Young, QB (offense)
	Vince Young, QB, Week 13		odok comani, r	2010	Ahmard Hall, FB (offense)
	Vince Young, QB, Week 14	PRO I	BOWL PLAYER OF GAME		Stephen Tulloch, LB (defense)
	Vince Young, QB, Week 16	1976	Billy Johnson, PR		Donnie Nickey, S (special teams)
2008	Chris Johnson, RB, Week 7	2017	Delanie Walker, TE (Offensive MVP)	2011	Matt Hasselbeck, QB (offense)
	Chris Johnson, RB, Week 9	20.7	Bolarile Walker, TE (Offeriolive WVT)		Cortland Finnegan, CB (defense)
2011	Colin McCarthy, LB, Week 13	NEI 7	5th ANNIVERSARY TEAM		Tim Shaw, LB (special teams)
2015	Marcus Mariota, QB, Week 1	141 L /	Ken Houston, S	2012	Jake Locker, QB (offense)
			Billy Johnson, PR		Steve Hutchinson, G (offense)
AFC (OFFENSIVE ROOKIE OF YEAR		Billy confident, i TC		Jason McCourty, CB (defense)
1996	Eddie George, RB (PF, FD, CP)	ΔEI Δ	LL-TIME TEAM		Colin McCarthy, LB (defense)
2006	Vince Young, QB (AP, PF, WA)	~! _ ~	George Blanda, K (First Team)		Tim Shaw, LB (special teams)
			Miller Farr, CB (Second Team)	2013	Jake Locker, QB (offense)
AFC I	DEFENSIVE ROOKIE OF YEAR		Charlie Hennigan, WR (Second Team)		Michael Roos, T (offense)
1999	Jevon Kearse, DE (AP, PFW, FN,		Bob Talamini, G (Second Team)		Nate Washington, WR (offense)
	CPFW)		George Webster, LB (First Team)		Jason McCourty, CB (defense)
			,		Bernard Pollard, S (defense) Patrick Bailey, LB (special teams)
AFL A	ALL-ROOKIE	NEIA	LL-DECADE TEAM	2014	Jake Locker, QB (offense)
1967	George Webster, LB	1970s	Robert Brazile, LB (Second Team)	2014	Nate Washington, WR (offense)
		13703	Earl Campbell, RB (Second Team)		Jurrell Casey, DT (defense)
NFL A	ALL-ROOKIE		Ken Houston, S (First Team)		Wesley Woodyard, LB (defense)
1972	Guy Murdock, C		Billy Johnson, KR (Second Team)		George Wilson, S (special teams)
1973	Gregg Bingham, LB	1980s	Billy Johnson, PR (First Team)	2015	Taylor Lewan, T (offense)
	John Matuszak, DT		Mike Munchak, G (Second Team)		Delanie Walker, TE (offense)
1975	Robert Brazile, LB	1990s	Mel Gray, PR & KR (Second Team)		Jurrell Casey, DT (defense)
1977	Rob Carpenter, RB		Bruce Matthews, G (First Team)		Marcus Mariota, QB (offense)
	Bill Currier, DB		Mark Stepnoski, C (Second Team)		Dexter McCluster, RB (offense)
1978	George Reihner, G Earl Campbell, RB	2000s	Kevin Mawae, C (First Team)		Jason McCourty, CB (defense)
1979	Jesse Baker, DT				Brian Orakpo, OLB (defense)
1919	Vernon Perry, S	PRO F	FOOTBALL HALL OF FAME	2046	Wesley Woodyard, LB (special teams)
1980	Carl Roaches, KR	ALL-7	IME TEAM	2016	Marcus Mariota, QB (offense) Delanie Walker, TE (offense)
1983	Steve Brown, CB		Bruce Matthews, G		Jurrell Casey, DT (defense)
	Bruce Matthews, T		George Blanda, K		Brian Orakpo, OLB (defense)
	Harvey Salem, T				Daimion Stafford, S (special teams)
	Brian Sochia, DT	NFL A	LUMNI		Wesley Woodyard, LB (special teams)
1984	Warren Moon, QB	1999	Jevon Kearse, DE	2017	Marcus Mariota, QB (offense)
	Dean Steinkuhler, T		(Pass Rusher of the Year)		Delanie Walker, TE (offense)
1985	Ray Childress, DT	2000	Bruce Matthews, G		Jurrell Casey, DT (defense)
1986	Ernest Givins, WR	(Offensi	ve Lineman of the Year)		Brian Orakpo, OLB (defense)
1989	Bubba McDowell, S				Tim Shaw, Alumni (special teams)

Tim Shaw, Alumni (special teams) Wesley Woodyard, LB (special teams)

1991

1992

John Flannery, C

Eddie Robinson, LB

FRANCHISE PRO FOOTBALL HALL OF FAMERS





GEORGE BLANDA

QUARTERBACK/KICKER • 6'2" • 215 lbs • COLLEGE: KENTUCKY NFL SEASONS: 26 • YEARS WITH OILERS: 7 (1960-66) HOMETOWN: YOUNGWOOD, PA. • BORN: SEPT. 27, 1927 GAMES PLAYED: 340 • HALL OF FAME INDUCTION: 1981



George Blanda, who came out of retirement with the emergence of the American Football League in 1960, was the offensive catalyst for the explosive Oiler squads of the early 1960s. He played quarterback and handled the placekicking chores in Columbia blue for seven of his NFL-record 26 seasons in the league. Blanda was the team's leading passer and scorer in each of those seven seasons and still owns franchise records for most extra points (299), most touchdown passes in a season (36) and most touchdown passes in a game (7). He is also third in points scored with 596. The 36 scoring tosses stood as an NFL record for an astounding 23 years. Blanda's NFL career records included most games

(340), most points (2,002) and most extra points (943). He also passed for 236 touchdowns. Blanda captained the Oilers to two consecutive AFL titles in 1960 and 1961, earning AFL Player of the Year honors in 1961. Blanda's career was divided into three distinct parts, 10 years with the Chicago Bears, seven seasons with the Houston Oilers and nine years with the Oakland Raiders. In 1970, he became the oldest quarterback to play in a title game. He was just a month shy of his 49th birthday when he retired before the 1976 season. Blanda passed away at age 83 on Sept. 27, 2010.





			Р	ASSING					RU	ISHING		
Year	Team	GP	Att	Cmp	Yds	TD	Int	Rating	Att	Yds	Avg	TD
1949-58	Chicago	116	988	445	5,936	48	70	51.3	91	312	3.4	5
1960-66	Houston	98	2,784	1,347	19,149	165	189	73.8	41	28	-0.6	4
1967-75	Oakland	126	235	119	1,835	23	18	69.4	3	4	1.3	0
Totals		340	4,007	1,911	26,920	236	277	60.6	135	344	2.5	9
			K	ICKING								
Year	Team	GP	FG	FGA	Pct.	PATs	Pts					
1949-58	Chicago	116	82	201	40.8	247	541					
1960-66	Houston	98	91	187	48.6	301	598					
1967-75	Oakland	126	162	249	65.1	395	863					
Totals		340	335	637	52.6	943	2,002					

FRANCHISE PRO FOOTBALL HALL OF FAMERS






KEN HOUSTON

SAFETY • 6'3" • 197 lbs • COLLEGE: PRAIRIE VIEW A&M NFL SEASONS: 14 • YEARS WITH OILERS: 6 (1967-72) HOMETOWN: LUFKIN, TEXAS • BORN: NOV. 12, 1944 GAMES PLAYED: 196 • HALL OF FAME INDUCTION: 1986



Considered one of the best safeties in football history, Ken Houston picked off 49 passes (898 yards), recovered 21 fumbles and scored 12 touchdowns over his 14-season NFL career, earning Pro Bowl honors 12 consecutive times (1968-69 AFL, 1970-79 NFL). Houston returned an NFL-record nine interceptions for a touchdown in his six seasons as an Oiler. Four of those scores came in 1971, tying an NFL record. He returned two in one game against San Diego in the 1971 season finale, which also ties an NFL mark. His other three touchdowns came on a punt return, a fumble return and a blocked field goal return. Houston also holds the Oilers record for most career interception return yards with 650. With a long, fluid stride, Houston had excellent speed and quickness. His 6-3, 197-pound frame made him an ideal pass defender. Yet his lean, muscular body helped him to become a punishing tackler. Originally a ninth-round draft choice out of

Prairie View A&M, Houston earned a starter's role by the third game of his rookie season. Two weeks later in a game against the New York Jets, he scored two touchdowns, one on a 71-yard blocked field goal attempt, and the other on a 43-yard interception return. After excelling for six years with the Oilers, Ken was traded to the Redskins for five veteran players in 1973. The Redskins once referred to Houston as "pro football's most underrated superstar," but his capabilities were widely recognized. He won all-league acclaim with the Oilers in 1969 and 1971, and then was either All-Pro or All-NFC with the Redskins every year from 1973 to 1979. He was selected for either the AFL All-Star game or the AFC-NFC Pro Bowl 12 straight seasons from 1968 through 1979. He played in 183 consecutive games before suffering a broken arm against the New York Giants Nov. 25, 1979.





		KEN	HOUS1	ion's C	AREER S	STATIST	ics	
Year	Team	G	Int	Yds	Avg	TD	FR	TD
1967-72	Houston	84	25	650	26.0	9	11	1
1973-80	Washington	112	24	248	10.3	0	10	0
Totals		196	49	898	18.3	9	21	1

Additional Career Statistics: Punt Returns: 51 returns for 333 yards, 1 TD; Kickoff Returns: 3 returns for 80 yards

FRANCHISE PRO FOOTBALL HALL OF FAMERS

34



EARL CAMPBELL


RUNNING BACK • 5'11" • 232 lbs • COLLEGE: TEXAS NFL SEASONS: 8 • YEARS WITH OILERS: 7 (1978-84) HOMETOWN: TYLER, TEXAS • BORN: MARCH 29, 1955 GAMES PLAYED: 115 • HALL OF FAME INDUCTION: 1991



Earl Campbell, a 5-11, 232-pound ball-carrying dynamo from the University of Texas, joined the Houston Oilers as the first player taken in the 1978 National Football League Draft. The first player to earn All-Southwest Conference honors four years, Campbell was a consensus All-America and the Heisman Trophy winner in 1977. Campbell took the NFL by storm from the outset. In 1978, he was named the NFL's Most Valuable Player, All-Pro, and Rookie of the Year. He won the league rushing championship with a club-record 1,450 yards and was named to the AFC Pro Bowl squad. It was more of the same the next two years with NFL rushing titles, MVP honors, and consensus All-Pro acclaim each season. He followed his rookie campaign with 1,697 yards in 1979, but his finest year came in 1980 when he rushed for 1,934 yards, which at the time was second only to 0. J. Simpson's 2,003 yards gained in 1973. That year, Campbell gained over 200 yards in four games. In 1981, he won his fourth straight AFC rushing title with 1.376 vards. A sensational runner, Campbell was picked for the Pro Bowl five of his first six NFL seasons (1978-81, 1983). In his eightyear career, which finished in New Orleans, Campbell rushed 2,187 times

for 9,407 yards, and 74 touchdowns, retiring as the NFL's seventh all-time leading rusher. He also gained 806 yards on 121 receptions to bring his career combined net yards total to 10,213. He set Oilers records for most career yards (8,574), most career attempts (1,979), most touchdown runs (73) and most consecutive games with a rushing touchdown (5). His most famous performance came in a Monday night game against Miami in his rookie season. That night, he rushed for 199 yards and four touchdowns to lead the Oilers to a spectacular 35-30 victory. In spite of the constant pounding he took from opposing defenders, Earl missed only six games out of 115 because of injuries. Midway into his seventh season, he was traded by the Oilers to the New Orleans Saints for a first-round draft pick. He played a season and a half with the Saints before retiring after the 1985 campaign. Campbell is one of just four people officially designated a Texas Legend by the Texas State Legislature. The others are Davy Crockett, Sam Houston and Stephen F. Austin. Campbell was the only designee of the 20th century.





			EARL C	AMPBEL	L'S CA	REER S	TATISTIC	S				
			R	USHING				RE	CEIVING			
Years	Team	G	Att	Yds	Avg	TD	Rec	Yds	Avg	Lg	TD	
1978-84	Houston	91	1,979	8,574	4.3	73	115	718	6.2	66	0	
1984-85	New Orleans	24	208	833	4.0	1	6	88	14.7	39	0	
Totals		115	2,187	9,407	4.3	74	121	806	6.7	66	0	

Additional Career Statistics: Passing: 1 for 3 for 57 yards, 1 TD, 1 Int

FRANCHISE PRO FOOTBALL HALL OF FAMERS

18




CHARLIE JOINER


WIDE RECEIVER • 5'11" • 188 lbs • COLLEGE: GRAMBLING NFL SEASONS: 18 • YEARS WITH OILERS: 4 (1969-72) HOMETOWN: MANY, LA. • BORN: OCT. 14, 1947 GAMES PLAYED: 239 • HALL OF FAME INDUCTION: 1996



Charlie Joiner played 18 seasons in the NFL, including his first four with the Houston Oilers. One of the league's most prolific receivers, he amassed 750 career receptions for 12,146 yards and 65 touchdowns, ranking as the league's leading receiver of all-time when he retired at the age of 39 in 1986. His 18 seasons played were longer than any other wide receiver in history at the time of his retirement. The Oilers originally targeted Joiner for the defensive backfield when they picked the 5-11, 180-pounder from Grambling in the fourth round of the 1969 AFL-NFL Draft. Joiner played briefly on defense and the kickoff return team but soon became established as a premier pass catcher. Joiner caught 82 of his 750 career passes as an Oiler, totaling 1,480 yards and 12 touchdowns. He paced the squad with 681 yards and seven touchdown grabs in 1971. In his fourth season in 1972, Houston sent him to the Cincinnati Bengals in a four-player swap. Four years later in 1976, he was traded to San Diego. With the Chargers, Joiner blossomed into super-stardom. He and quarterback Dan Fouts

formed a lethal pass-catch team that accounted for the preponderance of his 586 receptions as a Charger. During his 11 years in San Diego, Joiner caught 50 or more passes seven times and had 70 or more receptions three seasons. Injuries cut into his playing time at the beginning, but in a 193-game span over his final 13 seasons, Joiner missed only one game. He was an All-NFL pick in 1980 and a Pro Bowl choice three times. In the 1980 AFC title game, he led the Chargers with six receptions for 130 yards and two touchdowns. Blessed with excellent speed and tantalizing moves, Joiner averaged 16.2 yards per catch and accounted for 12,146 yards and 65 touchdowns. When he was inducted into the Pro Football Hall of Fame in 1996, Joiner ranked fifth in receptions and sixth in receiving yardage on the NFL's all-time list. Joiner was once described by San Francisco 49ers coaching great Bill Walsh as "the most intelligent, the smartest, the most calculating receiver the game has ever known."





CHARLIE JOINER'S CAREER STATISTICS

			R	ECEIVING		
Years	Team	G	Rec	Yds	Avg	TD
1969-72	Houston	48	106	1,919	18.1	14
1972-75	Cincinnati	39	82	1,463	17.8	6
1976-86	San Diego	152	562	8,764	15.6	45
Totals		239	750	12,146	16.2	65

Additional Career Statistics: Passing: 0-1; Rushing: 8 rushes for 22 yards; Kickoff Returns: 10 returns for 94 yards

FRANCHISE PRO FOOTBALL HALL OF FAMERS





MIKE MUNCHAK

GUARD • 6'3" • 281 lbs • COLLEGE: PENN STATE

NFL SEASONS: 12 • YEARS WITH OILERS: 12 (1982-93)

HOMETOWN: SCRANTON, PA. • BORN: MARCH 5, 1960

GAMES PLAYED: 159 • HALL OF FAME INDUCTION: 2001



Mike Munchak was the eighth player overall and the first offensive lineman chosen in the 1982 National Football League draft. Selected by the Oilers, the former Penn State standout was an immediate success with the Houston club, earning the starting left guard spot in his first training camp. The 6-3, 281-pound lineman wasted little time establishing himself as one of the premier guards in the NFL. In 1984, in just his third year in the league, he was named to the first of seven All-AFC teams. That same year he received the first of nine Pro Bowl invitations. Not coincidentally, the Oilers' on-the-field successes increased as Munchak's development and experience increased. From their dismal 1-8 record in the strike-shortened 1982 season, the Oilers improved nearly every year that Munchak played. Along the way, the team advanced to the playoffs seven consecutive years (1987-1993) and captured the 1991 and 1993 AFC Central Divisional crowns. Munchak was a devastating blocker and considered the key to an offensive line that kept the Oilers at or near the top of the NFL's offensive statistical categories. In 1988 he led the Oilers' offensive line that gave

up just 24 quarterback sacks which was third in the NFL. It was also the fewest sacks allowed by the team in 10 seasons. The following season the offensive line held opponents to no sacks in six games. In 1991, the Oilers offensive line finished second in the AFC and fourth in the NFL in the fewest quarterback sacks allowed. Behind the Munchak-led line, Houston led the NFL in total offense in 1990 and passing offense in 1990 and 1991. The Oilers finished second in points scored in 1990 and second in total offense in 1991. Equally effective as a run blocker, Munchak led the Oilers offensive charge in 1993 as the team finished fourth in the NFL in both average gain per rushing play (4.4) and average gain per offensive play (5.3). Although he suffered from chronic knee problems, Munchak played in 159 regular season games. His 12 seasons with the Oilers tied him for second longest in the franchise's history at the time of his retirement. He became the first player inducted into the Hall of Fame who played his entire career with the Oilers. Long-time teammate Bruce Matthews presented Munchak for induction.





MIKE MUNCHAK'S CAREER STATISTICS

Career Games Played/Started (Playoffs): 1982: 4/3, 1983: 16/16, 1984: 16/16, 1985: 16/16, 1986: 6/6, 1987: 12/12 (2/2), 1988: 16/16 (2/2), 1989: 16/16 (1/1), 1990: 16/16 (1/1), 1991: 13/13 (2/2), 1992: 15/14 (1/1), 1993: 13/12 (1/1) Totals: 159/156 (10/10)

Additional Statistics: 1 TD (1-yard fumble recovery vs. Cleveland, 9/14/86)

FRANCHISE PRO FOOTBALL HALL OF FAMERS






ELVIN BETHEA

DEFENSIVE END • 6'2" • 260 lbs • COLLEGE: NORTH CAROLINA A&T NFL SEASONS: 16 • YEARS WITH OILERS: 16 (1968-83) HOMETOWN: TRENTON, N.J. • BORN: MARCH 1, 1946 GAMES PLAYED: 210 • HALL OF FAME INDUCTION: 2003



Defensive end Elvin Bethea, an eight-time Pro Bowl selection during his outstanding career with the Houston Oilers, was named to the five-man class of the 2003 Pro Football Hall of Fame that included running back Marcus Allen, guard Joe DeLamielleure, wide receiver James Lofton, and coach Hank Stram. A third-round draft pick in 1968 (77th player overall) Bethea played in 210 games over 16 seasons, never missing a game until breaking his arm on Nov. 13, 1977. He was considered a "steal" in a draft class that produced three future Hall of Fame players in Larry Csonka, Art Shell, and Ron Yary. When he retired, he held three team records relating to career service: most seasons (16), most career regular season games played (210), and most consecutive regular season games played (135). Having led the team in sacks in six seasons, Bethea's unofficial 105-career sack total still ranks first in franchise history, including his team-best 17 sacks in 1973. He recorded four sacks and a fumble recovery in his best single game performance against San Diego in 1976. He played in eight playoff games and posted 691 career tackles. Bethea also played in eight

Pro Bowls (1970, 1972-1976, 1979, 1980) and earned All-Pro second-team honors in 1973, 1975, 1978, and 1979. More than just a pass rusher, Bethea was also effective against the run. Eventhough 1974 was the first year such statistics were compiled by the Oilers, his 691 career tackles, are still among the best in franchise history, even excluding the first six years of his career. "When people ask me who the best guy I ever played against was I always tell them Elvin Bethea and Lyle Alzado because both of them were complete ballplayers," said Art Shell, Hall of Fame member of the Oakland Raiders. "Elvin was one of the quickest guys I've ever been around. We always had to double-team him. There were times when I was supposed to block him when he would get by me so quick. And then Gene Upshaw was supposed to pick him up and he also got by him so quick that we would get back to the huddle and Upshaw would say, 'Did you see that?' and I'd say, 'Yeah, I saw that. He just beat the heck out of me too!' Elvin was just a great player."





		3	LVIN BET	'HEA'S C	AREER S	STATIST	rics	
Years	Team	GP	Tackles	Sacks	FR	Int	Yds	TD
1968-83	Houston	210	691	105.0	16	0	0	1
Totals		210	691	105.0	16	0	0	1

Additional Career Statistics: Safeties - 2, Fumble Return for TD - 1

FRANCHISE PRO FOOTBALL HALL OF FAMERS

5



WARREN MOON

QUARTERBACK • 6'3" • 212 lbs • COLLEGE: WASHINGTON NFL SEASONS: 17 • YEARS WITH OILERS: 10 (1984-93) HOMETOWN: LOS ANGELES, CALIF. • BORN: NOVEMBER 18, 1956 GAMES PLAYED: 208 • HALL OF FAME INDUCTION: 2006



Warren Moon, the fourth leading passer in NFL history, was inducted into the 2006 class of the Pro Football Hall of Fame. Moon played 10 years (1984-93) with the Oilers/Titans organization and holds the franchise records for passing yards (33,685) and touchdowns (196), while leading the Oilers to seven consecutive playoff appearances from 1987-93. During a 17-year NFL career, Moon played for the Houston Oilers, Minnesota Vikings, Seattle Seahawks and Kansas City Chiefs and amassed 49,325 passing yards, 291 touchdowns and 102 wins. He earned nine Pro Bowl invitations (tied for the most by a quarterback with John Elway and Dan Marino), posted nine 3,000 yard seasons, 49 300-yard games and led his team to nine playoff appearances. His eight consecutive playoff berths matched a feat accomplished by Terry Bradshaw and Joe Montana. At the time of his retirement, he held the single-season passing yardage record for three different franchises: Oilers (4,367 in 1991), Vikings (4,364 in 1994) and Seahawks (3,678 in 1997). Moon tallied many accomplishments during his Oiler career. His finest season came in 1990, throwing for 4,689 yards (363 for 584) and 33 touchdowns in only 15 games. He earned AP

NFL Offensive Player of the Year for his efforts and his third of nine Pro Bowl invitations. Against Kansas City in 1990, Moon threw for 527 yards, which ranks as the second highest single-game total in NFL history (Norm Van Brocklin, 554 yards in 1951). In 1991, he surpassed the previous season's yardage total with 4,690 yards and became just the third player (Marino, Fouts) in NFL history to produce consecutive 4,000 yard passing seasons. Moon joined the Oilers and the NFL in 1984, after six seasons in the Canadian Football League, where he led his team to five Grey Cups (League Champions). In the CFL, Moon threw for 21,228 yards and 144 touchdowns. Moon was driven to play in the CFL after drawing little interest from the NFL as a starting quarterback following his senior season at the University of Washington. Moon became the first African-American quarterback to be inducted into the Pro Football Hall of Fame and his legacy as a minority quarterback cannot be underestimated. At the time of his arrival in the NFL only two black quarterbacks had been significant starters for their NFL teams (Shack Harris, Rams; Doug Williams, Tampa Bav).





			WA	RREN N	MOON'S C	AREER	STAT	ISTICS				
					PASSING				R	USHING		
Year	Team	G	Att	Comp	Yds	TD	Int	Rating	Att	Yds	Avg	TD
1978-83	Edmonton	96	2,382	1,369	21,228	144	77	93.8	330	1,700	5.2	16
1984-1993	Houston	141	4,546	2,632	33,685	196	166	80.3	439	1,461	3.3	21
1994-96	Minnesota	39	1,454	882	10,102	58	42	80.0	69	143	2.1	0
1997-98	Seattle	25	786	458	5,310	36	24	80.2	33	50	1.5	1
1999-00	Kansas City	3	37	16	228	1	1	59.8	2	2	1	0
CFL Totals	}	96	2,382	1,369	21,228	144	77	93.8	330	1,700	5.2	16
NFL Totals	}	208	6,823	3,988	49,325	291	233	80.9	543	1,736	3.2	22
Career Tot	als	304	9,205	4,157	70,553	435	310	87.4	873	3,436	4.2	38

FRANCHISE PRO FOOTBALL HALL OF FAMERS

7/4]



BRUCE MATTHEWS

GUARD/TACKLE/CENTER • 6'5" • 305 lbs • COLLEGE: USC NFL SEASONS: 19 • YEARS WITH OILERS: 19 (1983-2001) HOMETOWN: ARCADIA, CALIF. • BORN: AUGUST 8, 1961 GAMES PLAYED: 296 • HALL OF FAME INDUCTION: 2007



Arguably one of the best offensive linemen to ever play the game, Bruce Matthews became the first Tennessee Titan to be inducted into the Pro Football Hall of Fame. At the time of his retirement, Matthews played in more NFL games (296) than any non-kicker in the league's history. Longevity and durability were his hallmarks, but that coupled with his unparalleled play, earning a league record 14 consecutive Pro Bowl (9 at guard and 6 at center) selections (tied with Merlin Olsen) and seven times named AP All-Pro, made him one of the all-time greats. He rose to the challenges presented to him in starting at every position on the offensive line during his NFL career (87 C, 99 LG, 67 RG, 22 RT, 17 LT). He becomes the first Hall of Fame offensive lineman to play significant time at all five offensive line positions. A constant for the Oilers/Titans franchise, Matthews started in a team record 229 consecutive games (streak started at Indianapolis, Nov. 29, 1987) and never missed a game because of injury. His 19 seasons also are a team record and he ranks second in NFL history for years with one team behind Jackie Slater, who spent 20 seasons with the Rams. Matthews and G Randall McDaniel (Vikings) were the only two NFL players to play in every game during the decade of the 90's. Matthews was a part of nearly one-half of the franchise's first 42-years of history and helped the team win 146 games, make the playoffs

nine times, earn the only three AFC Central titles in team history, earn an AFC Championship and the franchise's only Super Bowl appearance. He blocked for 15 quarterbacks and 27 running backs, including five different 1,000-yard rushers (Earl Campbell, Mike Rozier, Lorenzo White, Gary Brown and Eddie George). During his career, he played in offenses that produced nine 1,000-yard rushing seasons and eight 3,000-yard passers. Additionally, he played in 42 different stadiums during his NFL career. During his career, Matthews blocked on a line that helped produce 65 100-yard rushing performances and 48 300-yard passing performances. Originally drafted by the Houston Oilers in the first round (ninth overall) of the 1983 NFL Draft, Matthews earned All-America honors at the University of Southern California. Matthews and his brother, Clay, each played 19 NFL seasons and the duo set an NFL record for games played by a pair of brothers with 574 games. Clay Matthews played in 278 games during his NFL career. Matthews had his number 74 iersev retired by the team and was inducted into the organization's Hall of Fame during a December, 2002 ceremony. Matthews joined a 2007 Hall of Fame class that included Dallas Cowboys WR Michael Irvin, Buffalo Bills RB Thurman Thomas, Detroit Lions TE Charlie Sanders, Cleveland Browns G Gene Hickerson, and St. Louis CB Roger Wehrli.





BRUCE MATTHEWS' CAREER STATISTICS

Career Games Played/Started (Playoffs): 1983: 16/15, 1984: 16/16, 1985: 16/16, 1986: 16/16, 1987: 8/5 (2/2), 1988: 16/16 (2/2), 1989: 16/16 (1/1), 1990: 16/16 (1/1), 1991: 16/16 (2/2), 1992: 16/16 (1/1), 1993: 16/16 (1/1), 1994:16/16, 1995: 16/16, 1996: 16/16, 1997: 16/16, 1998: 16/16, 1999: 16/16 (4/4), 2000: 16/16 (1/1), 2001: 16/16, **Totals: 296/292 (15/15)**

Career Starts Breakdown by Position: 1983, RG 15; 1984, C 9, RG 1, RT 6; 1985, RT 16; 1986, LT 16; 1987, RG 5; 1988, RG 16; 1989, RG 15, C 1; 1990, RG 15, C 1; 1991, C 16; 1992, C 16; 1993, C 16; 1994, C 15, LT 1; 1995, LG 16; 1996, LG 16; 1997, LG 16; 1998, LG 16; 1999, LG 12, C 4; 2000, LG 16; 2001, LG 7, C 9; Totals: 87 C, 99 LG, 67 RG, 22 RT, 17 LT

FRANCHISE PRO FOOTBALL HALL OF FAMERS

78



CURLEY CULP

DEFENSIVE TACKLE • 6'2" • 265 lbs • COLLEGE: ARIZONA STATE NFL SEASONS: 14 • YEARS WITH OILERS: 7 (1974-1980) HOMETOWN: YUMA, ARIZ. • BORN: MARCH 10, 1946 GAMES PLAYED: 179 • HALL OF FAME INDUCTION: 2013



Curley Culp was voted into the Pro Football Hall of Fame in 2013. A sixtime Pro Bowl selection, Culp played in 179 games during his NFL career with the Kansas City Chiefs (1968-1974), Houston Oilers (1974-1980) and Detroit Lions (1980-81). He was considered the prototypical nose tackle and helped pioneer the 3-4 defense. Hailing from Arizona State, where he was an All-American in both football and wrestling, Culp was selected in the second round of the 1968 NFL Draft by the Denver Broncos, who intended to use him as an offensive guard. However, his brief stint in Denver ended when he was traded to the Chiefs, who inserted him permanently on the defensive side. In 1969, the Chiefs won Super Bowl IV, and Culp was an instrumental member of one of the league's top defenses. He helped the Chiefs defeat the Oakland Raiders in the AFL Championship Game and the Minnesota Vikings in the Super Bowl. In 1974, during his seventh campaign in Kansas City, Culp was traded to the Oilers along with a first-round draft pick (used to select Robert Brazile) in exchange for John Matuszak. The move paid almost immediate dividends for the Oilers, who previously suffered through 1-13 records in both 1972 and 1973. In 1975, Culp's first full season in Houston, he helped the Oilers to a record of 10-4,

the first winning mark for the club in eight years. With Culp anchoring the defense, the Oilers finished with the AFC's top-ranked run defense (third in the NFL). Individually, Culp produced arguably the finest season of his career, recording 11.5 sacks and earning NFL Defensive Player honors by the Newspaper Enterprise Association. Culp continued as a leader of the Oilers defense that culminated in back-to-back appearances in the AFC championship games in 1978 and 1979. He was named to one AFL All-Star Game and five Pro Bowls during his career. Culp also was picked as a first-team All-Pro in 1975 and a second-team selection in 1971, 1977, 1978, and 1979. He was selected first- or second-team All-AFC five times. "Curley Culp was perhaps the strongest man I ever lined up against," said Raiders Hall of Fame center Jim Otto. Culp used his strong wrestling background to create havoc for opposing guards and centers. He was the 1968 NCAA heavyweight wrestling champion and was named to the U.S. Olympic wrestling team that year. Culp joined a 2013 Hall of Fame class that included offensive linemen Larry Allen and Jonathan Ogden, wide receiver Cris Carter, coach Bill Parcells, linebacker Dave Robinson and defensive lineman Warren Sapp.





Years	Team	GP
1968-74	Kansas City	82
1974-80	Houston	92

 1980-81
 Detroit
 5

 Totals
 179

CURLEY CULP'S CAREER STATISTICS

FRANCHISE PRO FOOTBALL HALL OF FAMERS






ROBERT BRAZILE

LINEBACKER • 6'4" • 241 lbs • COLLEGE: JACKSON STATE NFL SEASONS: 10 • YEARS WITH OILERS: 10 (1975-1984) HOMETOWN: MOBILE, ALA. • BORN: FEB. 7, 1953 GAMES PLAYED: 147 • HALL OF FAME INDUCTION: 2018



Robert Brazile was elected into the Pro Football Hall of Fame in 2018. As a rookie in 1975, he made an instant impact as he helped Houston notch the franchise's first winning season in eight years with a 10-4 record. He went on to win Defensive Rookie of the Year in 1975. With his speed, strength, tackling and coverage ability, Brazile helped revolutionize the outside linebacker position in a 3-4 defense. Nicknamed 'Dr. Doom,' Brazile started all 147 regular season games during his career and made seven postseason starts, including back-to-back AFC Championship Games (1978-79). He recorded nine tackles and one fumble recovery in the 1978 AFC Championship game. He was elected to seven career Pro

Bowls and named All-Pro for five consecutive seasons (1976-80). Brazile registered a career-best 185 tackles in 1978 on his way to helping the Oilers secure three consecutive 10-win seasons and three consecutive playoff berths (1987-80). His career statistics include 13 interceptions, 14 fumble recoveries and 6.5 sacks in both 1976 and 1980. Brazile was named to the NFL's All-Decade Team of the 1970s.





		ROE	BERT BR	AZILE'S (CAREER	STATIS	STICS	
Years	Team	GP	Tackles	Sacks	FR	Int	Yds	TD
1975-84	Houston	147	1,281	48.0	14	13	201	0
Totals		147	1,281	48.0	14	13	201	0

RETIRED JERSEY NUMBERS

In the history of the Oilers/Titans franchise, only six players have had the distinction of having their jersey number retired — **Jim Norton** (No. 43), **Elvin Bethea** (No. 65), **Earl Campbell** (No. 34), **Mike Munchak** (No. 63), **Bruce Matthews** (No. 74), and **Warren Moon** (No. 1).



Jim Norton played nine seasons for the Oilers (1960-68) as a safety and as a punter, establishing team records at both positions. As a rookie from the University of Idaho, Norton was a member of the Oilers' 1960 AFL Championship team. A four-time league all-star, he holds the club record for most interceptions in a career with 45. Also an accomplished punter, Norton was tops in club history with 519 career punts for a 42.3-yard career average and a long kick of 79 yards (11/22/64 vs. Kansas City).



Elvin Bethea joined the Oilers in 1968 after an outstanding career at North Carolina A&T. He started at defensive end in the 1968 season opener and didn't miss a game until breaking his arm in November 1977. That streak of 135 consecutive games played stands third in team history. An eight-time Pro Bowler (1970, 1972-76, 1978-80), Bethea ranks second for most seasons played (16, 1968-83), while his 210 games played (1968-83) also stands second behind Bruce Matthews. Bethea led the team

in sacks six times, including a career-best mark of 17 in 1973. The Oilers honored him with an "Elvin Bethea Appreciation Night" on Aug. 4, 1983. He became the sixth player in franchise history to be inducted into the Pro Football Hall of Fame on Aug. 3, 2003.



Earl Campbell, the franchise's second leading rusher and a member of the Pro Football Hall of Fame, was honored by having his number retired at ceremonies on Aug. 13, 1987. He set a single-season club record with a league-leading 1,450 yards his rookie season. Campbell followed that performance with 1,697 yards in 1979 and an astounding 1,934 yards in 1980. Both those totals led the NFL and the latter was second only to O.J. Simpson's 2,003 yards in 1973. Campbell was selected to five Pro Bowls

(1978-81, 1983) and retired as the NFL's seventh all-time leading rusher (9,407). He ranks second in franchise history in career rushing yards (8,574) and attempts (1,979), first in touchdown runs (73) and first in most consecutive games with a rushing touchdown (5).



Mike Munchak joined the Oilers as a first-round draft pick in 1982 out of Penn State. He was the first offensive lineman selected in the draft and the eighth overall selection. Munchak won the starting left guard position as a rookie and went on to play in 12 campaigns (1982-93) and 159 games (156 starts) for the Oilers. He is tied for third on the team's all-time list for seasons played and ranks fifth in games played. Munchak became a fixture on an offensive line that helped the Oilers to seven consecutive

playoff appearances (1987-93). One of the premier guards in the National Football League, Munchak was selected to NFL's "Team of the Decade" for the 1980s and was chosen in 1989 to Oilers' 30th Anniversary "Dream Team." He ranks second in club annals with nine Pro Bowl selections, seven as a starter. Munchak announced his retirement on July 21, 1994, and on the same day, K.S. "Bud" Adams, Jr,. announced that jersey No. 63 would be retired on "Mike Munchak Appreciation Day" on Nov. 6, 1994.



Bruce Matthews played in more games (296) than any non-kicker in NFL history. Longevity and durability were his hallmark. And that, coupled with his unparalleled play, in which he tied a league record with 14 Pro Bowl selections (tied with Merlin Olsen) and earned All-Pro honors six times, made him one of the all-time greats. He rose to the challenges presented to him in playing every position on the offensive line during his NFL career (87 at center, 99 at left guard, 67 at right guard, 22 at right tackle,

and 17 at left tackle). His number was retired during a halftime ceremony in Nashville on Dec. 8, 2002.



Warren Moon, the fourth leading passer in NFL history, played 10 years (1984-93) with the organization and holds the franchise records for passing yards (33,685) and touchdowns (196), while leading the Oilers to seven consecutive playoff appearances from 1987-93. Moon's finest season came in 1990, throwing for 4,689 yards (363-for-584) and 33 touchdowns in only 15 games and becoming the third player in NFL history to produce consecutive 4,000-yard passing seasons. He earned AP NFL Offensive

Player of the Year for his efforts and his third Pro Bowl berth. His jersey was retired in a halftime ceremony in Nashville on Oct. 1, 2006.

TITANS/OILERS HALL OF FAME

In recognition of the 40th season of the Houston Oilers/Tennessee Titans organization in 1999, the team's late owner K.S. "Bud" Adams, Jr. created an official team Hall of Fame, featuring players and staff from the past, while creating a special place for Titans stars of the future to be recognized. To date, 13 individuals have been named to the franchise's Hall of Fame:

NAME	POSITION	YEARS WITH FRANCHISE	INDUCTED
K.S. "Bud" Adams, Jr.	Team Owner/Founder	1959-2013	Sept. 7, 2008
Elvin Bethea	Defensive End	1968-83	Dec. 9, 1999
George Blanda	Quarterback/Kicker	1960-66	Dec. 9, 1999
Earl Campbell	Running Back	1978-84	Dec. 9, 1999
Eddie George	Running Back	1996-2003	Oct. 27, 2008
Mike Holovak	General Manager	1981-99	Dec. 9, 1999
Ken Houston	Safety	1967-72	Dec. 9, 1999
Bruce Matthews	Offensive Lineman	1983-2002	Dec. 8, 2002
Steve McNair	Quarterback	1995-2005	Oct. 27, 2008
Warren Moon	Quarterback	1984-93	Oct. 1, 2006
Mike Munchak	Guard	1982-93	Dec. 9, 1999
Jim Norton	Safety/Punter	1960-68	Dec. 9, 1999
Frank Wycheck	Tight End	1995-2003	Oct. 27, 2008

OILERS LOGO HISTORY

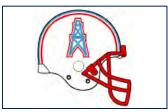
The original Oilers helmet, circa 1960, was blue with a white stripe down the middle. The oil derrick logo was also white. Although the derrick itself remained, many subtle changes were made to the helmets over the years. In 1964, two red stripes were added to the white striping on top of the helmet. Two years later, the helmet color was changed to silver with red and blue striping. The derrick, meanwhile, was changed to blue with a red outline and white background. In 1972, the helmet color was switched back to blue with red and white striping, while the derrick was changed to white with a red outline. Three years later, the helmet color was changed to its familiar white with red and blue striping. The derrick was then switched to blue with a red outline. The helmets boasted a gray facemask. In 1981, the facemask was switched to red. In 1997, the Oilers added the Tennessee logo to the back of their helmet upon their relocation to Nashville. In 1999, the franchise unveiled a new logo as the team was renamed the Tennessee Titans.













The original Houston Oilers helmet from 1960-65 was blue with a white stripe down the middle.















1960-1965, 1994 Throwback Games (Red stripe added in 1964)



1975-1980



1966-1970



1981-1998



1971 (Additional silver stripe was used for some games; gap between the blue and red stripe pictured)



1999-2017



1972-1974



2018

STADIUM HISTORY

JEPPESEN STADIUM — Houston



Years Played 1960-64 **Record** 26-11

First Game. 9/18/60 — Oilers 38, Los Angeles Chargers 28 (20,156)

Last Game 12/20/64 — Oilers 34, Denver 15 (15.839)

Highlights: Oilers capture inaugural AFL Championship with a 24-16 win over the San Diego Chargers at Jeppesen Stadium (1/1/61)...Oilers defend that title the following year with a 10-3 win at San Diego...Jeppesen record crowd of 37,981 watches Dallas nip Oilers 20-17 in overtime in the 1962 AFL Championship Game (12/23/62).

RICE STADIUM — Houston



Years Played 1965-67 Record 11-10

First Game. 9/12/65 — Oilers 27, New York Jets 21 (52,680) Last Game 12/16/67 — Oilers 24, San Diego 17 (19,870)

Highlights: Oilers wallop Denver 45-7 (9/3/66), setting an AFL record by not

allowing a Broncos first down...after four straight losing seasons, Oilers clinch Eastern Division title with 24-17 win over Chargers (12/17/67)...in 1967, Oilers become first team to go from last in the division to first in one season.

ASTRODOME — Houston



Years Played 1968-96 **Record** 116-105-2

First Game. 9/9/68 — Kansas City 26, Oilers 21 (45,083) Last Game 12/15/96 — Cincinnati 21, Oilers 13 (15,131)

Highlights: Astrodome was the first domed stadium in the NFL...Oilers 3-2 in playoff games at Astrodome...Oilers appeared in 16 "Monday Night Football" telecasts, going 10-6...in 1980 season finale against Minnesota (12/21/80), Earl Campbell sets NFL record with his fourth 200-yard rushing game of the season... Campbell finishes with 1,934 yards, then the second-highest total in league history...Oilers set team record for points in a game with 58-14 drubbing of Cleveland (12/9/90)...Oilers beat Steelers 31-6 to win first-ever undisputed AFC Central Division title (12/8/91)...Oilers win club-record 11th consecutive game with 24-0 win over the New York Jets (1/2/94)...three former Oilers — Elvin Bethea (No. 65), Campbell (No. 34) and Mike Munchak (No. 63) — have their numbers retired.

LIBERTY BOWL — Memphis



Year Played 1997 **Record** 6-2

First Game. 8/31/97 — Oilers 24, Oakland 21, OT (30,171) Last Game 12/21/97 — Oilers 16, Pittsburgh 6 (50,677)

Highlights: The Oilers played their first season in Tennessee at the Liberty Bowl in Memphis...Eddie George ties a franchise record with 216 yards rushing as the Tennessee Oilers win their inaugural game in Tennessee, a 24-21 overtime win over Oakland in Memphis...Oilers close out season with 16-6 win over divisionwinner Pittsburgh.

DUDLEY FIELD (VANDERBILT STADIUM) — Nashville



Year Played.....1998 Record......3-5

First Game......9/13/98 — San Diego 13, Oilers 7 (41,089) **Last Game......** 12/26/98 — Minnesota 26, Oilers 16 (41,121)

Highlights: Frank Wycheck catches pass from Steve McNair to score club's first touchdown in Nashville (9/13)...Oilers pummel Cincinnati 44-14 for first win in Nashville (10/18)...Al Del Greco kicks game-winning field goal to secure season sweep of Pittsburgh (11/15).

NISSAN STADIUM — Nashville



Years Played 1999-Present

Record 85-67 (regular season) 2-2 (playoffs)

First Game. 9/12/99 — Tennessee 36, Cincinnati 35 (65,272)

Highlights: At Nissan Stadium, the Tennessee Titans have recorded a 87-69 home record (combined regular season and playoffs through 2017), including an undefeated 9-0 home mark in 1999. Adelphia Coliseum, as the stadium was first named, opened its doors in the national spotlight with a preseason victory over the Atlanta Falcons on Aug. 27, 1999. Tennessee opened the regular season with a come-from-behind 36-35 victory over Cincinnati. But the most memorable victory of the season came in a 22-16 Wild Card victory over Buffalo on Jan. 8, 2000. In that game, Kevin Dyson fielded a lateral pass from Frank Wycheck with 16 seconds left and raced 75 yards down the sideline for the winning score. That play, which propelled Tennessee into an AFC Divisional showdown at Indianapolis the following week, was immediately dubbed "The Music City Miracle" and will go down as one of the most memorable moments in NFL history. The Titans won 12 consecutive games to open their new stadium, breaking the NFL record. The Coliseum's name was changed to LP Field in 2006. On June 25, 2015. Nissan and the Titans announced a 20-year stadium naming rights agreement.

History Tennessee Titans 2018 Media Guide

HISTORICAL HIGHLIGHTS

Click HERE for 1959-94 highlights at www.titansonline.com.

1995

January 5 - Oilers announce that Jeff Fisher will remain as head coach, officially becoming the 15th head coach in franchise history.

January 17 - As his first hire, Fisher brings in Jerry Rhome under the title of Offensive Coordinator.

March 3 - The Oilers jump into the free-agent pool and sign the NFL's all-time leading kickoff returner, Mel Gray. Gray joins the Oilers after successful stints with the Detroit Lions and New Orleans Saints.

March 7 - The team announces five-year contract with KHTV/Channel 39 to broadcast Oilers' preseason games. The pact reunites the team and KHTV, which carried Oilers preseason action in '89.


March 23 - Houston lures in one of the most coveted unrestricted free agents by signing C Mark Stepnoski from the Dallas Cowboys.

March 28 - The Oilers sign veteran QB Chris Chandler from the Rams.

April 22 - With the third overall choice in the draft, Houston selects Alcorn State QB Steve McNair.

July 25 - QB Steve McNair signs contract at press conference held at Oilers' training

August 11 - Tennessee newspaper reports that Nashville Mayor Phil Bredesen is meeting with Oiler officials. Nashville is willing to build new stadium if it will attract a professional team. K.S. "Bud" Adams, Jr. and Bredesen execute an agreement that gives the City of Nashville a 70-day exclusive negotiating period with the Houston Oilers to build a stadium and relocate the team.



The Oilers draft McNair in 1995.

August 19 - Oilers-Chargers preseason game is canceled by NFL after field is deemed unplayable for safety reasons.

September 3 - The Oilers travel to Jacksonville and defeat the Jaguars 10-3 in the expansion team's inaugural game.

September 24 - QB Chris Chandler connects on 23 of 26 passes for 352 yards and four touchdowns, leading Oilers to a 38-28 win over the Bengals at Riverfront Stadium. Chandler's 88.46 completion percentage misses the NFL record by one completion. Chandler, who hooked up with rookie WR Chris Sanders on touchdown passes of 58 and 46 yards, is named AFC Offensive Player of the Week.

November 2 - Oilers' long-time equipment assistant Bill "Mojo" Lackey passes away after a massive stroke.

November 5 - Oilers win 37-10 over Browns and dedicate game to "Mojo" and his family. The win marks the Oilers' largest margin of victory at Cleveland since a 40-10 decision on Oct. 12, 1975.

November 12 - K.S. "Bud" Adams, Jr. and the Oilers announce the establishment of the Bill "Mojo" Lackey Memorial Award, which would be given to the player, coach or front office staff member that best exemplifies the qualities of the former equipment assistant. A \$10,000 check is given to the winner to be awarded to charity in his or her name.

November 16 - K.S. "Bud" Adams, Jr. and Nashville Mayor Phil Bredesen sign a relocation agreement to move the Oilers to Tennessee.

December 14 - G Bruce Matthews, S Blaine Bishop, CB Darryll Lewis and C Mark Stepnoski are selected to the Pro Bowl. Matthews sets the Oiler mark for consecutive selections with his eighth consecutive Pro Bowl

December 17 - Paul "Hoss" Noska, equipment assistant, is honored with the first Bill "Mojo" Lackey Memorial Award.

1996

March 26 - Oilers sign veteran WR Willie Davis from the Kansas City

April 20 - After trading down in the first round (from 9th to 17th) to acquire extra picks from Oakland, General Manager Floyd Reese and Head Coach Jeff Fisher execute a trade with the Seattle Seahawks to move back up to the 14th spot in the 1996 draft to select Heisman Trophy winner

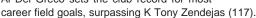
Eddie George from Ohio State. Sent to the Seahawks in the trade was DT Glenn Montgomery.

April 30 - The National Football League approves the team's relocation to Nashville in a special owners' meeting held in Atlanta, Ga.

May 3 - Adding more weapons to the offense, the Oilers agree to terms with RB Ronnie Harmon from the San Diego Chargers.

May 7 - Voters of Davidson County in Nashville, Tenn., overwhelmingly approve a referendum held to decide on the use of public funding for a new downtown stadium. George speaks with the media after

October 20 - With a 22-yard field goal, K being drafted 14th overall in 1996. Al Del Greco sets the club record for most



October 27 - Del Greco kicks the longest field goal in team history with a 56-yarder at the end of the first half versus the 49ers.

November 17 - In a clash with the Miami Dolphins, G Bruce Matthews becomes the Oilers' all-time leader in games played with his 211th contest, breaking Elvin Bethea's mark of 210. Matthews would go on to also set the team marks for most consecutive games played and started.

December 12 - G Bruce Matthews, S Blaine Bishop, C Mark Stepnoski and ST player John Henry Mills are selected to the Pro Bowl. Matthews extends the Oiler mark for consecutive selections (9) and ties G Mike Munchak for most overall selections (9).

December 15 – Oilers play their final game in Houston with a 21-13 loss to the Cincinnati Bengals in the Astrodome.

December 22 - RB Eddie George finishes the 1996 season with 1,368 yards rushing en route to Rookie of the Year accolades. In addition, George's ground totals were only 82 yards shy of RB Earl Campbell's rookie record of 1,450. On this day, George would also help the Oilers to a 24-21 win over the Baltimore Ravens for a franchise-best 6-2 road record.



January 1 - The team promotes linebackers coach Gregg Williams to defensive coordinator.

January 3 - After relieving Jerry Rhome of his duties, the Oilers make wide receivers coach Les Steckel the team's offensive coordinator/quarterbacks coach.

McNAIR AND GEORGE

First round draft picks in consecutive years, QB Steve McNair (drafted in 1995) and RB Eddie George (drafted in 1996) became the centerpieces of a team that advanced to the playoffs in four of five years (1999, 2000, 2002, 2003). From 1997, McNair's first season as a starter, until Eddie George's final season as a Titan in 2003, the two combined to pull the franchise to new heights, including the team's first Super Bowl appearance (XXXIV). The duo started in the same backfield 107 times during their seven seasons together and posted a 67-40 record (.626 winning percentage) in those games, and 5-4 in postseason. The 2003 season would be memorable for both as McNair was named Co-MVP of the NFL, becoming only the franchise's second player to garner the honor (Campbell in 1979) and George became the franchise's all-time leading rusher, passing Earl Campbell and becoming only the 17th running back to reach 10,000 career rushing yards. Each player personified toughness with legendary stories told of McNair returning from injuries to lead his team to victory and George never missing a start in his eight year franchise career - 128 games which represented the most consecutive starts in NFL history for a running back to start a career.



HISTORICAL HIGHLIGHTS

February 24 – Oilers trade QB Chris Chandler to the Atlanta Falcons for two 1997 draft choices (4th and 6th).

May 3 – City of Nashville holds ground-breaking ceremonies for the team's downtown stadium.

May 8 – After formulating an agreement earlier with Harris County (Houston), K.S. "Bud" Adams, Jr. and Astrodome USA owner Drayton McLane, Jr. reach a settlement for the final year of Oilers' lease at the Astrodome. Under appointed mediator Alice Oliver Parrott, the two sides clear the biggest step in the team's ability to play games in Tennessee for the 1997 season.

June 5 – Oilers reach agreement with Memphis Sports Authority, clearing the way for the team to play its games in the Liberty Bowl.

June 12 – Oilers hold press conference in Nashville to formally announce the club's intention to play the 1997 season in Tennessee, and introduce an inaugural patch and logo which merges the Oilers traditional "Oil derrick" with the Tennessee state flag.

July 18 – Oilers players report to Tennessee State University for their first training camp in the state of Tennessee. Also, Oilers sign DE Kenny Holmes, 1997 first-round selection, to a four-year contract.

July 19 – Oilers sign GM Floyd Reese to a four-year extension running through 2001 season.

August 2 - Oilers play first preseason game of 1997 season at Liberty Bowl in Memphis, falling to the New Orleans Saints 21-12.

August 9 – Oilers play their first ever game at Vanderbilt Stadium, an 18-12 preseason loss to the Washington Redskins.

August 15 – Oilers move into their temporary training facility in Bellevue.

August 23 – Oilers promote Don MacLachlan to Executive Vice President of Marketing, Broadcasting, and Ticketing.

August 27 - Oilers sign free agent SS Blaine Bishop.

August 31 – Oilers open their inaugural season in the state of Tennessee with a 24-21 overtime win over the Oakland Raiders at Liberty Bowl. RB Eddie George ties Billy Cannon's franchise record for rushing yards in a game with 216 yards on 35 carries. With the game-winning field goal in overtime, K Al Del Greco becomes the Oilers all-time points leader, surpassing George Blanda's total of 596 points.



George posts a record game against Oakland in the 1997 regular season opener.

October 27 - In their first-ever trip to Arizona, the Oilers defeat the Cardinals 41-14.

November 27 – Oilers defeat Dallas 27-14 on Thanksgiving Day in front of a national-television audience. It marked the first regular season game in Texas for the Oilers since their move to Tennessee.

December 11 – G Bruce Matthews, RB Eddie George, and SS Blaine Bishop are selected to the Pro Bowl. Matthews extends the mark for consecutive selections (10) and surpasses G Mike Munchak for most overall selections (9).

December 14 – Oilers fall to the Baltimore Ravens 21-19 in the final game at Baltimore's Memorial Stadium. It marked the second time the Oilers closed the stadium, because on Dec. 18, 1983, the Oilers played at the Baltimore Colts in what would be their final game in Baltimore.

December 21 – Oilers close their inaugural season in Tennessee with an 8-8 record after a 16-6 win over Pittsburgh in Memphis.

HOUSTON OILERS TO TENNESSEE TITANS

After trying unsuccessfully for many years to construct a deal with the city of Houston for a new football or multi-use stadium, Oilers owner K.S. "Bud" Adams, Jr. decided that moving his franchise to another city might be the only solution left to keep the team financially competitive. In the spring of 1995, research was completed and several cities were identified as desirable for relocation and at the top of the list was Nashville, Tenn. In the summer of 1995, Adams contacted Nashville's mayor, Phil Bredesen, to see if the city would be interested in having the team relocate to the region. A 70-day exclusive negotiating period was agreed to and in November the two had signed a relocation agreement that would bring the Oilers to Nashville. In April of 1996, the NFL approved the team's relocation and on May 7th, the voters of Davidson County approved a referendum on using public funding for the new downtown stadium. Dec. 15, 1996 would mark the Oilers final home game at the Astrodome in Houston - a 21-13 loss to Cincinnati in front of 15,131 fans. In May of 1997, the team reached a settlement with the Astrodome that let them escape the final year of the contract and allowing the team to play the 1997 season in Tennessee. With the new stadium in Nashville still two years from completion, the team decided to play at Memphis' Liberty Bowl until the stadium was complete. The Tennessee Oilers opened their inaugural season in the state of Tennessee with a 24-21 overtime win over the Oakland Raiders at the Liberty Bowl in front only 30,000 fans. The Oilers struggled with low attendance throughout the 1997 season and by March of 1998, the Oilers reached an agreement to play the 1998 season at Vanderbilt Stadium in Nashville. Crowds at Vanderbilt Stadium were an improvement from the previous year, but the team could only muster a 3-5 home mark. During the 1998 season, Adams announced the Oilers name would be retired and the team would be renamed the Titans as they entered their new stadium for the 1999 season. In April of 1999, the team unveiled their new Titans uniforms and in August the team played its first game at the new Adelphia Coliseum (in 2002 Adelphia's name is removed and in 2006 it is named LP Field). The 1999 season ends with the franchise's first Super Bowl berth in the team's 40-year history. A total of 20 players endured the entire odyssey of playing in Houston in 1996, Memphis in 1997, Vanderbilt in 1998 and LP Field in 1999.



Adams presents Mayor Bredesen with an official team jersey.

1998

February 14 – Oilers agree to terms with free agent WR Yancey Thigpen from Pittsburgh.

February 19 – Oilers agree to terms with free agent P/K Craig Hentrich from Green Bay.

February 24 – Oilers reach agreement with Shelby County Sports Authority and Memphis Park Commission to be released from the final year of their lease at the Liberty Bowl.

HISTORICAL HIGHLIGHTS

March 4 – Oilers and Vanderbilt University reach tentative agreement for the Oilers to play at Vanderbilt Stadium for the 1998 season.

March 11 – Oilers agree to terms with free agent TE Jackie Harris from Tampa Bay.

April 16 – A tornado rips through Nashville, damaging three cranes and 10 portable trailers at the Oilers East Bank Stadium construction site.

April 18 – In the franchise's first draft as the Tennessee Oilers, the club selects WR Kevin Dyson from Utah with its first-round selection (16th overall) in the NFL Draft.

April 23 – Oilers finalize deal to play at Vanderbilt Stadium for the 1998 season.

May 15 – Oilers finalize deal to acquire land in MetroCenter for a permanent practice facility to be finished in the summer of 1999.

May 28 – Oilers reach agreement with Tennessee State University to hold the Oilers 1998 Training Camp on TSU's campus. It marks the first time in club history that the Oilers have had consecutive training camps outside the state of Texas.

July 29 – Owner K.S. "Bud" Adams, Jr., listens to the Tennesssee fans and announces that he will change the name of the team. An advisory council is later formed to research names and a "Guess the Name" contest is introduced to fans to gain additional feedback.

Oct. 18 - Oilers win first home game in Nashville, a 44-14 victory over Cincinnati.

Oct. 29 – Former Oiler and nine-time Pro Bowl Guard Mike Munchak is announced among 76 nominees for the Pro Football Hall of Fame.

Sept. 12 – Oilers play first regular season home game in Nashville vs. San Diego Chargers.

Nov. 4 - First Oilers coach, Lou Rymkus, passes away at 78.

Nov. 14 – Oilers owner K.S. "Bud" Adams, Jr., announces that the Oilers will become the "Tennessee Titans" beginning in 1999. "We wanted a new nickname to reflect strength, leadership and other heroic qualities," Adams said.

Dec. 22 – Oilers owner K.S. "Bud" Adams, Jr., unveils new Tennessee Titans logo and colors, featuring the fire of the Titans and exemplifying power, strength, knowledge and excellence. "I feel we have developed a logo that fans throughout the state of Tennessee and around the country will embrace for years to come," Adams said.

Dec. 26 – Oilers era comes to end against Minnesota Vikings.



Adams announces team name change to the Titans.

1999

January 1 – G Bruce Matthews and P Craig Hentrich earn All-Pro honors. **February 8** – G Bruce Matthews, P Craig Hentrich, RB Eddie George & TE Frank Wycheck represent AFC in Pro Bowl.

February 26 - Steve Walters (WR's) and Jim Washburn (DL) added to coaching staff.

April 13 – Titans unveil new uniforms and helmets before packed crowd at the new stadium.



George, Wycheck, Hentrich and Bishop model the Titans new uniforms.

April 17 – Titans make Florida DE Jevon Kearse their first selection in the 1999 NFL Draft.

May 3 – Veteran players tour stadium and practice facilty. Mr. Adams presents pair of tickets to each stadium worker in appreciation of their hard work.

May 3 – George Henshaw promoted to Assistant Head Coach/Running game. Jim Schwartz added to staff as Defensive Assistant/Quality Control Coach.

May 8 - Final auditions determine first ever Titans cheerleading squad.

May 13 - 11-time Pro Bowl offensive lineman Bruce Matthews re-signs with team.

May 14 - Stadium lights turned on for 100-hour test.

May 17 – Titans announce that 1999 training camp will be held at Baptist Sports Park in Bellevue.

May 18 - Stadium sod is laid down.

July 8 - Adelphia Coliseum name and logo are unveiled at a downtown ceremony.

July 23 – Titans name former Minnesota Senior Vice President Jeff Diamond President and Chief Operating Officer, and agree to terms with former Pittsburgh Pro Bowl quarterback Neil O'Donnell.

July 27 – The Titans sign their first-round draft selection, Florida DE Jevon Kearse, to a multi-year contract.

August 15 – The Tennessee franchise plays its first preseason game under the name Titans, a 22-20 loss at Kansas City. The game is the first in franchise history played in a uniform other than the Oilers.

August 27 – Titans defeat Atlanta, 17-3, in the first preseason game at Adelphia Coliseum.

September 2 – Owner K.S. "Bud" Adams, Jr. and his wife, Nancy, announce the creation of the Tennessee Titans Foundation, an organization established to serve the charitable interests of the state of Tennessee by providing financial support and other resources to non-profit organizations, enriching and strengthening communities throughout the state. Adams donates \$500,000 to start the foundation.

September 5 – Cornerback Darryll Lewis, the team leader in interceptions in each of the past five seasons, is released.



Faith Hill sings at inaugural game of the new stadium.

September 12 - Al Del Greco kicks a

33-yard field goal to lift the Titans to a 36-35 win over Cincinnati in the first regular season game and victory at Adelphia Coliseum. The win, in front of 65,272 fans, is the team's first as the Titans, and quarterback Steve McNair passes for a career-high 341 yards in the victory.

September 26 – The team wins its first road contest as the Titans, a 20-19 victory at Jacksonville sealed by a Samari Rolle interception in the end zone with under a minute remaining.

October 31 – Steve McNair returns after missing five games because of a back injury to lead the Titans to defeat the previously-unbeaten St. Louis Rams, 24-21 at Adelphia Coliseum. McNair is named Miller Lite NFL Player of the Week for his performance in the victory.

December 19 - Tennessee clinches the franchise's first playoff berth since 1993 with a 30-17 win over Atlanta at Adelphia Coliseum.

December 22 – G Bruce Matthews, RB Eddie George, DE Jevon Kearse and TE Frank Wycheck are named to the AFC team for the Pro Bowl. Matthews extends his franchise records for consecutive and overall selections (12), and Kearse becomes the first rookie defensive end selected to the Pro Bowl in AFC history and the first in the NFL since 1978. December 26 – Tennessee defeats Jacksonville for the fourth consecutive time, a 41-14 victory in which Steve McNair throws five touchdown passes. McNair earns his first AFC Offensive Player of the Week and his second Miller Lite NFL Player of the Week honor this season for his efforts. The win completes the first unbeaten home regular season in club history.

HISTORICAL HIGHLIGHTS

2000

January 8 – In a play known as the "Music City Miracle," Kevin Dyson returns a Frank Wycheck lateral on a kickoff return 75 yards for a touchdown, lifting the Titans to a 22-16 victory in the AFC Wild Card playoff game over the Buffalo Bills. The improbable play, which occurred with just 16 seconds remaining in the game, gives the franchise its first playoff win in Tennessee in addition to its first since 1993.

January 16 – Eddie George rushes for 162 yards, including a 68-yard touchdown run, as the Titans defeat the Indianapolis Colts, 19-16, in an AFC Divisional Playoff game at the RCA Dome.

January 23 - The Titans beat Jacksonville



Dyson races down the sideline in the Music City Miracle.

for the third time of the season and fifth consecutive time, using 23 secondhalf points en route to a 33-14 win at Alltel Stadium in Jacksonville. Steve McNair runs for two touchdowns and Derrick Mason returns a kickoff 80 yards in the win. The win sends Tennessee to its first Super Bowl in franchise history and its first AFC/AFL Championship since 1961.



Del Greco, Wycheck and Hentrich pose with the AFC Championship trophy.

January 30 – The Titans fall short in their quest to win Super Bowl XXXIV, as Kevin Dyson is stopped one yard short of the end zone on the final play of the game in a 23-16 St. Louis Rams victory.



The Titans battle the Rams at Super Bowl XXXIV in Atlanta.

February 16 – The Titans sign unrestricted free agents LB Randall Godfrey (Dallas) and T Fred Miller (St. Louis).

March 7 - Mike Heimerdinger is named offensive coordinator, replacing Les Steckel.

March 13 – Craig Johnson (quality control/offense) and Ronnie Vinklarek (quality control/defense) are added to the coaching staff, while Jim Schwartz is promoted to linebackers coach.

June 15 - The Titans extend the contract of Head Coach Jeff Fisher and

HOME SWEET HOME

The newly-named Tennessee Titans opened their new stadium, Adelphia Coliseum (later to be named LP Field) with the regular season opener on Sept. 12, 1999 against the Cincinnati Bengals. The back and forth game would end with the Titans hanging on for a 36-35 win. The win would start a historic streak of 12 consecutive wins to open the new stadium. The 12 consecutive wins were the most in the modern era for a new stadium (Texas Stadium, 9 wins in 1971) and one short of the all-time record by the Buffalo Americans in 1920. The Titans first loss in their new home would come against the Baltimore Ravens on Nov. 12, 2000. The winning streak actually began in the spring of 1998, when a devastating tornado ripped through Nashville, but only gave a glancing blow to the under construction stadium and sparing it from destruction.

expand his title to Executive Vice President.

July 19 - The Titans extend the contract of RB Eddie George.

August 14 – The Titans host Monday Night Football for the first time since moving to Tennessee. A sell-out crowd of 68,072 at Adelphia Coliseum watch the Titans defeat St. Louis, 30-3, in a preseason Super Bowl XXXIV rematch.

October 16 – The Titans host their first regular season Monday Night Football game at Adelphia Coliseum, a 27-13 victory over the Jacksonville Jaguars.

November 12 – Tennessee's NFL record of 12 consecutive victories to open a new stadium ends in a 24-23 loss to the Baltimore Ravens.

December 14 – S Blaine Bishop, RB Eddie George, T Brad Hopkins, DE Jevon Kearse, KR Derrick Mason, G Bruce Matthews, CB Samari Rolle and TE Frank Wycheck are named to the AFC team for the Pro Bowl. QB Steve McNair is added as an alternate, giving the Titans nine players on the Pro Bowl roster, the most for the franchise since nine players were selected in 1992.

December 17 – At Cleveland, Bruce Matthews passes brother Clay on NFL games played list at 279 games. Both are honored in pre-game ceremony. **December 25** – The Titans clinch the AFC Central Division Championship with a 31-0 victory against the Dallas Cowboys, earning a 13-3 record for the second-consecutive season and home-field advantage throughout the playoffs. The defensive unit finishes the season ranked first overall in the NFL.

2001

January 7 – Baltimore defeats the Titans, 24-10, in an AFC Divisional Playoff game at Adelphia Coliseum.

February 1 – Defensive coordinator Gregg Williams is hired as head coach of the Buffalo Bills.

February 2 – Jim Schwartz is promoted to defensive coordinator.

February 6 – Gunther Cunningham, former Kansas City Chiefs head coach, is named assistant head coach defense/linebackers.

February 22 - Everett Withers is named defensive backs coach.

March 2 - The Titans re-sign unrestricted free agent WR/KR Derrick Mason, who set an NFL record in 2000 with 2,690 all-purpose yards.

March 7 – The Titans agree to terms with unrestricted free agent K Joe Nedney from the Carolina Panthers.

March 8 – Former Pro Bowl safety Chuck Cecil is hired as defensive quality control coach.

March 28 – The Titans agree to trade their first pick (29th overall) in the 2001 NFL Draft to the St. Louis Rams for defensive end Kevin Carter.

April 21 – The Titans select DB Andre Dyson with their first selection (2nd round/60th overall) in the 2001 NFL Draft.

May 22 – The NFL announces its plans to realign divisions beginning in 2002, placing the Titans in the new AFC South with the Jacksonville Jaguars, Indianapolis Colts and expansion Houston Texans.

August 4 – Mike Munchak, Titans offensive line coach and former Houston Oilers guard, is inducted in the Pro Football Hall of Fame after being selected for enshrinement on Jan. 27.

HISTORICAL HIGHLIGHTS

September 25 – Former Nashville Kats (Arena Football League) Head Coach Pat Sperduto is hired as director of arena football league operations.

October 7 – Starting at center in Baltimore, Bruce Matthews plays in his 283rd NFL game and surpasses Jim Marshall for first place on league's all-time list for games played among non-kickers.

December 30 – Eddie George records a season-high 130 yards rushing against Cleveland, marking the 30th 100-yard game of his career. Additionally, George becomes the first RB in franchise history to post 200 career pass receptions.

2002

January 2 – Bruce Matthews is named to his 14th consecutive Pro Bowl, tying him with Merlin Olsen for the most Pro Bowl selections in league history. Jevon Kearse also is selected for the third consecutive year.

April 5 – The team begins its fifth annual Tennessee Titans Caravan. With 16 players plus staff participating, Titans Caravan V goes on to make 64 stops, including 27 schools, in Tennessee, Kentucky and Alabama over a two-week period.

April 20 – The Titans select DT Albert Haynesworth with their first pick (15th overall) in the 2002 NFL Draft.

April 30 – Titans owner K.S. "Bud" Adams announces that he has purchased an expansion Arena Football League team that will begin play in Nashville in 2004. The team will keep the name of the previous AFL team that played in Nashville, the Nashville Kats.

May 15 – The Titans reach an agreement with Citadel Communications to move the Titans' flagship radio station to Nashville's 103 WKDF (103.3 FM).

May 30 – Craig Johnson is promoted to quarterbacks coach. Ned James is hired as offensive assistant.

June 4 – The Titans reach a tentative agreement with Adelphia Business Solutions to have Adelphia's name removed from the coliseum, pending court approval.

July 15 – Offensive lineman Bruce Matthews officially announces his NFL retirement from the offices of Titans owner K.S. "Bud" Adams, Jr., in Houston, Tex.

September 7 – Titans owner Bud Adams unveils his team's PSL Founder's Club display at Coliseum.

December 1 – RB Eddie George becomes franchise's all-time leading rusher, passing Earl Campbell, in victory at New York Giants.

December 8 – Former Titans/Oilers offensive lineman Bruce Matthews is inducted into Titans' Hall of Fame and has his jersey retired during special halftime ceremony during Colts game.

December 22 – Titans clinch inaugural AFC South Division with 28-10 victory at Jacksonville.

December 29 – Titans go undefeated in inaugural AFC South division with 13-3 victory at Houston, securing a first-round bye in playoffs. The Titans become NFL's third team to advance to playoffs after starting their season 1-4

2003

January 1 – QB Steve McNair finishes third in league MVP voting behind Rich Gannon and Brett Favre.

January 11 – Titans defeat Steelers 34-31 in bruising AFC Divisional Playoff Game.

January 19 – Titans play in franchise's fourth AFC Championship Game, but fall short at Oakland, 41-24.

January 25 – Former Houston Oilers DE Elvin Bethea named to the Pro Football Hall of Fame's 2003 class.

February 3 – Head coach Jeff Fisher coaches the AFC to a 45-20 victory in Pro Bowl.

February 7 – Titans president Jeff Diamond signs a new one-year contract.

April 26 – Titans select CB Andre Woolfolk with their first pick (28th overall) in the 2003 NFL Draft.



Nedney's field goal beats Steelers.

June 25 – Head coach Jeff Fisher agrees to terms on a long-term contract extension.

December 7 – Frank Wycheck becomes the fourth tight end in NFL history to record 500 career receptions in Tennessee's 29-27 loss at home to Indianapolis.

December 7 – WR Derrick Mason catches six passes for 64 yards at home vs. Indianapolis to record his third consecutive 1,000-yard receiving season.

December 18 – The NFL announces that four Titans are going to the 2004 Pro Bowl – QB Steve McNair (named the starter), along with LB Keith Bulluck, WR Derrick Mason, and P Craig Hentrich. OT Brad Hopkins would later be named to the Pro Bowl as a reserve.

December 21 – QB Steve McNair leads a miraculous comeback at Houston, throwing the game-winning touchdown to Drew Bennett with 17 seconds left in Tennessee's 27-24 victory on the road. In the process, McNair surpasses 3,000 passing yards for the season, joining Warren Moon as only the second QB in franchise history to do so four times.

December 28 – Recently re-signed QB Neil O'Donnell starts following injuries to Steve McNair and Billy Volek. He threw for 232 yards and a pair of touchdowns in Tennessee's season-ending 33-13 victory over the defending Super Bowl Champion Tampa Bay Buccaneers. It marked O'Donnell's last NFL game as he would announce his retirement following the season. Eddie George becomes the 17th running back in NFL history to record 10,000 rushing yards in the team's victory over the Bucs. George rushes for 87 yards to push him over the 1,000-yard rushing mark for the seventh time in his eight NFL seasons. It marked the final regular season game and the final home game for George as a Titan.



George salutes the fans following his final home game as a Titan.

2004

January 2 – QB Steve McNair named NFL's co-MVP along with Colts QB Peyton Manning. Each player receives 16 votes from a national panel of 50 journalists.

January 3 – Titans defeat Ravens 20-17 in AFC Wild Card Playoff Game in Baltimore. January 10 – Titans fall at New England in AFC Divisional Playoff Game, the coldest playoff game in franchise history (four degrees, minus 10 wind chill).

January 11 – K Gary Anderson, the NFL's all-time leading scorer (2,346 points), announces his retirement after 22 seasons. January 20 – Titans owner K.S. "Bud" Adams re-assumes team president role after Jeff Diamond's contract expires.

January 23 – TE Frank Wycheck announces



McNair is named NFL co-MVP in 2003.

his retirement from the NFL after 11 seasons in the league.

HISTORICAL HIGHLIGHTS



Wycheck, the fourth tight end in NFL history to record 500 receptions, announces his retirement.

April 24 – Titans select a league-high 13 players in the 2004 NFL Draft, including three players in the second round (the team traded its first-round pick) – TE Ben Troupe, DE Travis LaBoy and DE Antwan Odom.

July 22 - Titans release RB Eddie George.

September 11 – The Titans season opener at Miami is played on Saturday instead of Sunday due to impending Hurricane Ivan. Titans running back Chris Brown rushes for 100 yards in his first NFL start en route to the team's 17-7 victory.

October 11 – On Monday Night Football, Steve McNair quarterbacks the Titans to a 48-27 victory over Green Bay to give him 71 career wins as a starter, surpassing Warren Moon's previous franchise record of 70 victories. The 48 points set a Lambeau Field record for a visiting team. Also in the game, running back Chris Brown carries 27 times for 148 yards and two touchdowns, joining Stump Mitchell (St. Louis Cardinals) and Don Calhoun (New England Patriots) to become the third player in NFL history to gain 100 or more rushing yards in four of his first five NFL starts.

December 13 – Running back Chris Brown totals 91 yards against Kansas City to become the franchise's eighth player to eclipse 1,000 season rushing yards. He finishes the season with 1,067 yards on 220 carries.

December 19 – Titans quarterback Billy Volek becomes fourth quarterback in NFL history to pass for 400 or more yards in two consecutive games after passing for 426 yards against Kansas City (12/13) and 492 yards at Oakland (12/19). The 918-yard total is the second-best two-game total in NFL history behind Phil Simms' record of 945 yards (1985).

2005

January 28 – The Arena Football League's Nashville Kats begin play under owner K.S. "Bud" Adams, Jr., winning 47-38 at the Columbus Destroyers. February 9 – University of Southern California assistant Norm Chow is hired as Titans offensive coordinator after a 32-year career in college football.

February 21 – Titans part ways with six veterans – K Joe Nedney, DE Kevin Carter, CB Samari Rolle, RB/FB Robert Holcombe, T Fred Miller and WR Derrick Mason – due to salary cap concerns.

April 23 – Titans select West Virginia cornerback Adam "Pacman" Jones with the sixth overall pick in the 2005 NFL Draft.

May 6 – Titans owner K.S. "Bud" Adams, Jr. pledges \$600,000 over three years for scholarship program that provides money for college for one student-athlete from every high school in Tennessee.

September 6 – Through his foundation, quarterback Steve McNair organizes a relief drive for victims of Hurricane Katrina. Titans fans respond in droves, arriving at LP Field to fill over 20 tractor trailers worth of goods to be sent to the Gulf Coast region.

September 18 – Titans General Manager Floyd Reese becomes the first GM in team history to record 100 wins as the Titans defeat the Ravens by a score of 25-10.

October 9 – Head Coach Jeff Fisher becomes the 34th coach in NFL history and the first in franchise history to notch 100 wins as the Titans win at Houston by a score of 34-20. Also in the game, quarterback Steve McNair became the 49th player in NFL history and second player in franchise history to reach 25,000 career passing yards.

2006

February 12 – Titans defensive end Kyle Vanden Bosch plays in his first career Pro Bowl. In his first season with the Titans, Vanden Bosch finished fourth in the NFL with 12.5 sacks, the most by a team member since 1999.

February 24 – K.S. "Bud" Adams, Jr. is inducted into the Tennessee Sports Hall of Fame.

March 13-15 – After a delay to the start of the NFL year due to collective bargaining talks between the league and the NFL Players Association, the Titans strike quickly in the initial days of free agency. They agree to terms with four veteran unrestricted free agents – linebacker David Thornton (Indianapolis), wide receiver David



Vanden Bosch posts one of his 12.5 sacks in 2005.

Givens (New England), center Kevin Mawae (N.Y. Jets) and safety Chris Hope (Pittsburgh) – within a three day span.

April 29 – Titans select quarterback Vince Young out of the University of Texas with the third overall pick in the 2006 NFL Draft.

June 6 – Titans and Louisiana Pacific Corporation reach an agreement on a new naming rights sponsorship that calls for the team's home stadium to be named LP Field. LP obtains the naming rights for 10 years.

June 9 – Titans trade quarterback Steve McNair to the Baltimore Ravens in exchange for a fourth-round draft choice in 2007.

June 14 – Offensive tackle Brad Hopkins announces his retirement from the NFL. Hopkins retires after playing in 194 games, the third-most in franchise history at the time (Matthews, Bethea). His 188 starts were the second-most in team history for an offensive lineman (Matthews).

July 29 - Titans sign first-round pick, QB Vince Young.

August 26 – Steve Underwood promoted to Senior Executive Vice President/Chief Operating Officer.

September 3 – Titans bring back Robaire Smith after the defensive tackle was waived by Houston.

August 5 – Former Houston Oilers QB Warren Moon is inducted into the Pro Football Hall of Fame.

November 26 – Trailing 21-0 entering the fourth quarter, Vince Young leads the Titans to 24 unanswered points, posting the largest comeback by a rookie QB in NFL history. Rob Bironas' 49-yard field goal caps the stunning victory over the Giants at LP Field.

December 3 – Rob Bironas kicks franchiselong 60-yard field goal to beat the Colts, 20-17, at LP Field. The 60-yarder tied Steve Cox and Morten Andersen for the fourth-longest field goal in NFL history.

December 10 – Vince Young returns to his hometown and runs for a 39-yard touchdown in overtime to defeat the Texans, 26-20, at Reliant Stadium.

December 31 – Titans exercise 2007 option on head coach Jeff Fisher's contract.



Bironas celebrates following his 60yard goal against the Colts.

2007

January 3 – Vince Young named the Associated Press Offensive Rookie of the Year.

January 5 – After 13 seasons at the helm, Floyd Reese resigns as general manager of the Titans.

February 1 - Vince Young named Diet Pepsi NFL Rookie of the Year.

February 3 – Former offensive lineman Bruce Matthews becomes the first franchise player that wore the Titans uniform to be voted into the Pro Football Hall of Fame.

February 10 – Vince Young becomes the first rookie quarterback in NFL history to play in the Pro Bowl.

HISTORICAL HIGHLIGHTS

February 12 – Titans name former Oilers safety Mike Reinfeldt the team's new General Manager.

February 28 – Vincent Marino hired from NFL office as Senior Director of Football Administration.

April 10 - NFL suspends Adam "Pacman" Jones for 2007 season.

April 23 - Titans hire Lake Dawson as Director of Pro Personnel.

April 28 – Titans select Texas DB Michael Griffin with the 19th overall pick in the NFL Draft.

May 3 – Titans announce they will conduct 2007 training camp at Baptist Sports Park.

August 4 - Bruce Matthews inducted into Pro Football Hall of Fame.

August 4 – NFL Commissioner Roger Gooddell visits Titans training camp. **September 24** – Keith Bulluck intercepts a career-high three passes as the Titans cruise to a 31-14 victory at New Orleans on Monday Night Football.



Bulluck intercepts three passes against the Saints on Monday Night Football.

October 21 – Rob Bironas kicks an NFL-record eight field goals, including a game-winning 29-yarder, as the Titans defeat the Houston Texans 38-36 at Reliant Stadium.

December 30 – Titans win last three regular season games, including a 16-10 victory at Indianapolis in the season finale to clinch the AFC's final playoff spot and the team's first postseason berth since 2003.

2008

January 6 – Vince Young becomes the youngest quarterback in franchise history to start in playoffs as the Titans fall 17-6 at San Diego in an AFC Wild Card game.

January 15 - Titans release offensive coordinator Norm Chow of his duties.

January 17 – Titans hire Mike Heimerdinger as offensive coordinator.

February 10 – Albert Haynesworth, Kyle Vanden Bosch and Rob Bironas play in Pro Bowl.

February 20 - Titans use franchise tag on DT Albert Haynesworth.

February 27 - Titans agree to terms with WR Justin Gage to long-term contract

March 6 - Titans sign former Eagles DE Jevon Kearse as unrestricted free agent.

March 12 – Titans sign former Jets WR Justin McCareins as an unrestricted free agent.

March 27 - Veteran guard Benji Olson announces retirement after 10

April 5 - Titans unveil new logo to celebrate team's 10th anniversary.

April 17 - Titans hold press conference honoring retirement of former franchise QB Steve McNair.

April 26 – Titans select East Carolina RB Chris Johnson with first pick (24th overall) in NFL Draft.

April 26 – Titans trade CB Pacman Jones to Dallas Cowboys for fourth-round draft pick and additional considerations (resulted in 4th-round pick in 2009 from Titans to Cowboys).

July 25 – The Titans reach a one-year contract agreement with franchised free agent defensive tackle Albert Haynesworth.

September 7 - On the same day Titans owner K.S. "Bud" Adams, Jr. is added to the Titans/Oilers Hall of Fame, he unveils a Titans/Oilers Ring

of Honor at LP Field during the season opener against Jacksonville. The initial members of the Ring of Honor include Adams, Elvin Bethea, George Blanda, Earl Campbell, Mike Holovak, Ken Houston, Mike Munchak, Jim Norton, Warren Moon and Bruce Matthews.

September 21 – Cornerback Cortland Finnegan sets a club record with a 99-yard INT return for a TD in a win against the Houston Texans.

September 28 – A 30-17 victory over the Minnesota Vikings at LP Field gives the Titans four consecutive wins to open the season for the first time in franchise history.

October 19 – In a 34-10 victory at Kansas City, the Titans set a franchise rushing record with 332 rushing yards, including 168 yards by Chris Johnson and 149 yards by LenDale White.

October 27 – At halftime of a Monday night game against the Colts at LP Field, the Titans induct Steve McNair, Eddie George and Frank Wycheck to the Titans/Oilers Hall of Fame and the Ring of Honor.

November 2 – On a day in which the Titans win in overtime against the Green Bay Packers, the club celebrates its 100th consecutive sellout at LP Field, including every preseason, regular season and playoff game from the time the stadium opened in 1999.

November 16 – With a 24-14 win at Jacksonville, the Titans win their 10th consecutive game to open the 2008 season and their 13th consecutive regular season game dating back to the last three regular season games of 2007.

November 27 – At Detroit on Thanksgiving, the Titans defeat the Lions 47-10, the team's seventh-highest margin of victory of all-time and Detroit's highest margin of defeat on Thanksgiving.

December 7 – The Titans clinch the AFC South title with a 28-9 victory over the Cleveland Browns at LP Field. It is the ninth division crown in club history.

December 16 – Six Titans are selected to the Pro Bowl – center Kevin Mawae, left tackle Michael Roos, running back Chris



Kearse celebrates the Titans' 10-0 start after defeating the Jaguars.

Johnson, defensive tackle Albert Haynesworth, safety Chris Hope and cornerback Cortland Finnegan. Additionally, quarterback Kerry Collins and safety Michael Griffin are named to the roster at a later date as alternates. **December 31** – The Titans defeat the Pittsburgh Steelers 31-14 to secure home-field advantage throughout the AFC Playoffs and tie the franchise record for most regular season wins (13).

2009

February 1 – Nancy Adams, co-owner, vice chairman of the board and wife of K.S. "Bud" Adams, Jr., passes away in Houston at the age of 84.

February 12 – Chuck Cecil is elevated from secondary coach to defensive coordinator, replacing Jim Schwartz, who was hired as head coach by the Detroit Lions.

February 27 – The Titans re-sign unrestricted free agent quarterback Kerry Collins.

April 1 – The Titans unveil a new logo to celebrate the club's 50th season, incorporating the Oilers' oil derrick logo with the fireball logo and the number 50.

March 2 – The Titans sign unrestricted free agent wide receiver Nate Washington from the Pittsburgh Steelers.

April 25 – The Titans select Rutgers WR Kenny Britt with the 24th overall selection in the 2009 NFL Draft, the first of 11 Titans draft choices.

July 4 - Former Titans quarterback Steve McNair is shot and killed in Nashville.

July 8-9 – The Titans open LP Field to the public for fans to pay their respects to Steve McNair. On July 9, a memorial service is held at Mt. Zion Baptist Church in Whites Creek, Tenn.

July 11 – After a funeral service at Reed Green Coliseum in Hattiesburg, Miss., Steve McNair's body is laid to rest at Griffith Cemetery, approximately 20 miles from his home in Mt. Olive, Miss.

August 3 - The Titans celebrate the 50th anniversary (Aug. 3, 1959) of

HISTORICAL HIGHLIGHTS

K.S. "Bud" Adams, Jr.'s announcement of Houston's entry in the American Football League.

August 6 – The Titans announce that they will wear a "9" helmet sticker during the season to honor the late Steve McNair. The sticker appears on the back of the helmet and remains in place throughout the entire 2009 season.

August 9 – In a 21-18 Hall of Fame Game victory over the Buffalo Bills in Canton, Ohio, the Titans debut their 50th anniversary "legacy" uniforms. They wear the uniforms a total of four times in 2009.

September 10 – The Titans open the season with a 13-10 overtime loss at Pittsburgh in the NFL's Thursday night season opener.

October 18 – The Titans suffer the worst loss in franchise history at New England, losing 59-0 in their sixth consecutive loss to open the season. After a bye the next week, they win five consecutive games and finish at 8-8, becoming the only team in NFL history to win more than six games after starting the season at 0-6.

November 1 – At LP Field, Chris Johnson rushes for 228 yards in a victory over the Jacksonville Jaguars to set a new franchise single-game rushing record.



Johnson rushes for a franchise single-game rushing mark of 228 yards.

November 29 – Quarterback Vince Young leads a 99-yard drive in the final minutes of a game against the Arizona Cardinals to give the Titans a 20-17 win at LP Field. Young connects with rookie wide receiver Kenny Britt on a 10-yard touchdown pass as time expires.

2010

January 3 – With a 134-yard rushing performance in the season finale at Seattle, running back Chris Johnson becomes the sixth player in NFL history to reach 2,000 rushing yards in a season. Totaling 2,006 yards on 358 carries, he joined Eric Dickerson, Jamal Lewis, Barry Sanders, Terrell Davis and O.J. Simpson as the only players to accomplish the feat. He also set a new team single-season rushing record (Earl Campbell), and he became the NFL's new single-season leader in total yards from scrimmage (2,509), surpassing Marshall Faulk's former record. The Titans defeat the Seahawks 17-13.



Johnson poses with offensive players and coaches after becoming just the sixth player in NFL history to reach 2,000 yards rushing in a season.

January 13 – Running back Chris Johnson is named Associated Press NFL Offensive Player of the Year.

February 18 – The Titans' all-time leading punter, Craig Hentrich, announces his NFL retirement.

April 22 – The Titans select Georgia Tech defensive end Derrick Morgan with the 16th overall pick in the NFL Draft.

October 24 – The Titans open the season with a 5-2 start after defeating the Philadelphia Eagles 37-19. Wide receiver Kenny Britt amasses the fifth-most receiving yards in franchise history with 225 yards on a careerhigh seven receptions with three touchdowns.



Kenny Britt hauled in three touchdown catches against the Eagles in 2010.

November 21 – Marc Mariani returns a punt 87 yards for a touchdown against the Washington Redskins becoming just the second Titans/Oilers player to record a punt return and a kickoff return for touchdowns in the same regular season.

2011

January 21 – The Titans release defensive coordinator Chuck Cecil of his duties.

January 28 – The Titans and head coach Jeff Fisher agree to part ways.

 $\begin{tabular}{ll} \textbf{February 7} - \textbf{The Titans name Mike Munchak the 16th head coach in franchise history.} \end{tabular}$

February 8 – The Titans release offensive coordinator Mike Heimerdinger of his duties.

February 12 - The Titans hire Jerry Gray as defensive coordinator.

February 15 - The Titans hire Chris Palmer as offensive coordinator.

March 4 – The Collective Bargaining Agreement between the NFL and the Players Association expires.

March 11 – NFL players are locked out of team facilities due to the collective bargaining stalemate between the clubs and NFL Players Association.

April 28 – The Titans select Washington quarterback Jake Locker with the eighth overall pick in the NFL Draft.

July 25 - The lockout ends after a new CBA is reached.

July 28 - The Titans terminate quarterback Vince Young's contract.

July 29 – On the day players report to training camp, the Titans sign unrestricted free agent quarterback Matt Hasselbeck. In total, within a week of the lockout ending, the Titans sign contracts with nine draft choices, 14 rookie free agents, three restricted free agents and eight unrestricted free agents.

September 1 – The Titans and Chris Johnson agree to terms on a new, multi-year contract, ending the running back's holdout.

September 18 – Mike Munchak notches his first victory as a head coach as the Titans defeat the Baltimore Ravens 26-13 at LP Field.

October 19 - The Titans and Nashville Mayor Karl Dean announce proposed renovation plans for LP Field, including much larger and sharper video screens, a greatly enhanced sound system, elevators to provide service for upper deck seat holders, and general improvements to LP

HISTORICAL HIGHLIGHTS

Field infrastructure. The team announces that the improvements would not require new revenues, but instead will be covered by user fees already being collected.

December 7 – Metro Council approves a bond issuance of up to \$28 million to finance renovations at LP Field.

2012

January 1 – With a 23-22 victory in the season finale at Houston, the franchise records its 400th all-time win in the regular season and playoffs, all under the ownership of K.S. "Bud" Adams, Jr. In the victory, Matt Hasselbeck eclipses 3,500 passing yards on the season and Nate Washington reaches the 1,000-yard receiving mark. Additionally, Chris Johnson records 1,000 rushing yards for the fourth consecutive season.

January 18 – The Titans elevate Mike Reinfeldt to senior executive vice president/chief operating officer and Ruston Webster to executive vice president/general manager. Lake Dawson is promoted to vice president of player personnel.

February 4 – Titans Owner K.S. "Bud" Adams, Jr. is named the first winner of the NFL's Salute To Service Award. Adams is recognized at the NFL Honors event for his outstanding efforts in supporting U.S. service members and veterans.

March 5 – The Titans use the franchise tag on safety Michael Griffin, who was scheduled to become an unrestricted free agent on March 13.

March 19 - The Titans sign free agent guard Steve Hutchinson.

April 26 – The Titans select Baylor wide receiver Kendall Wright with the 20th overall pick in the 2012 NFL Draft.

June 19 – The Titans reach an agreement with franchise player Michael Griffin on a long-term contract.

July 30 – Wide receiver O.J. Murdock is found dead in Tampa, Fla., of a self-inflicted wound.

August 3 – Former Titans linebacker Keith Bulluck announces his retirement from the NFL during a press conference at Baptist Sports Park.



Keith Bulluck announced his retirement on Aug. 3, 2012.

September 9 – Quarterback Jake Locker records his first career NFL start, as the Titans fall to the Patriots 34-13 in the season opener.

September 23 – In a 44-41 overtime victory over the Detroit Lions, the Titans become the first team in NFL history to score five touchdowns of 60 yards or longer in a game, reaching the end zone on a punt return by Tommie Campbell, a kickoff return by Darius Reynaud, a fumble return by Alterraun Verner and touchdown receptions by Jared Cook and Nate Washington. Locker passes for 378 yards in his first career win as a starter. October 21 – Matt Hasselbeck leads a late game-winning drive for the second consecutive week, connecting with Nate Washington on a touchdown pass with 1:03 remaining in the fourth quarter. In the 35-34 win, Chris Johnson also rushes for 195 yards.

November 26 - The Titans dismiss offensive coordinator Chris Palmer

and name quarterbacks coach Dowell Loggains as the new offensive coordinator.

December 17 – In a 14-10 victory over the New York Jets on *Monday Night Football*, Chris Johnson sets a franchise record with a 94-yard touchdown run.



Chris Johnson's 94-yard touchdown run against the Jets in 2012 set a franchise record.

December 30 – The Titans defeat the Jacksonville Jaguars 38-20 and become the first team in NFL history with two punt return touchdowns (both by Darius Reynaud) and two interception return touchdowns (both by Zach Brown) in the same game. They also become only the second team in NFL history with four total return touchdowns in a game.

December 31 – Mike Reinfeldt is dismissed as senior executive vice president/chief operating officer.

2013

February 2 – Former Oilers defensive tackle Curley Culp is selected for enshrinement in the Pro Football Hall of Fame.

February 7 – The Titans add Gregg Williams to the coaching staff as senior assistant/defense.

March 14 - The Titans sign tight end Delanie Walker as an unrestricted free agent from the San Francisco 49ers.

April 1 - Former Oilers head coach Jack Pardee passes away.

April 25 – The Titans select Alabama guard Chance Warmack with the 10th overall pick in the 2013 NFL Draft.

July 11 – Titans team headquarters is renamed Saint Thomas Sports Park after Saint Thomas Hospital announces it is renaming its Baptist Hospital properties.

October 18 - Former Oilers head coach Bum Phillips passes away.

October 21 – At his home in Houston, Titans Founder, Owner, Chariman of the Board, President and CEO K.S. "Bud" Adams, Jr. passes away from natural causes at the age of 90. Called a "pioneer and innovator" by NFL Commissioner Roger Goodell upon his death, Adams was in his 54th year leading the organization.

 $\mbox{{\bf October}}$ 28 - K.S. "Bud" Adams, Jr. is entombed at Forest Park Westheimer Cemetery in Houston.

October 29 – The Titans announce Tommy Smith will be team president and chief executive officer; Susie Adams Smith and Amy Adams Hunt will serve as co-chairpersons; and Kenneth Adams IV will join the Titans board as a director.

2014

January 4 – The Titans and head coach Mike Munchak agree to part ways. January 13 – San Diego Chargers offensive coordinator and former Arizona Cardinals head coach Ken Whisenhunt is hired as the 17th head coach in Titans/Oilers history.

April 4 – The Titans release running back Chris Johnson.

May 8 - The Titans select Michigan tackle Taylor Lewan with the 11th

HISTORICAL HIGHLIGHTS

overall pick in the 2014 NFL Draft.

2015

March 20 – President and CEO Tommy Smith announces he is retiring from that role. The Titans begin the search process for a new team CEO/president and install Steve Underwood as interim president.

April 30 – The Titans select Oregon quarterback Marcus Mariota with the second overall pick in the 2015 NFL Draft.



Heisman Trophy winner Marcus Mariota was drafted with the second-overall pick in the 2015 NFL Draft.

June 25 – The Titans and Nissan announce a 20-year agreement to rename the team's home venue Nissan Stadium.

September 1 – Following a bout with cancer, 85-year-old Titans scout C.O. Brocato dies. Brocato spent 40 years with the organization after joining the club in 1975.

September 13 – Quarterback Marcus Mariota makes his regular season debut, completing 13 of 15 passes for 209 yards with four touchdowns and no interceptions (158.3 passer rating). He becomes the second rookie in NFL history to throw four touchdown passes in a season opener, joining Fran Tarkenton (1961).

November 3 – The Titans relieve head coach Ken Whisenhunt of his duties and name assistant head coach/tight ends Mike Mularkey as interim head coach for the remainder of the season.

2016

January 4 – The Titans relieve general manager Ruston Webster of his duties. Steve Underwood is named as the team's president and chief executive officer on a permanent basis, with the interim tag removed from his title.

January 14 – The Titans hire Tampa Bay Buccaneers director of player personnel Jon Robinson as general manager.

January 16 – Mike Mularkey is named as the 18th head coach in franchise history, taking over the role after serving the final nine games of 2015 as the interim head coach.

April 14 – Two weeks prior to the 2016 NFL Draft, the Titans trade the first overall pick to the Los Angeles Rams. The Titans also deal a fourth-round pick and a sixth-round pick in the deal. In exchange, the Titans receive a first-round pick (15th overall), a pair of second-round picks and a third-round pick in 2016, plus the Rams' 2017 first- and third-rounders.

December 20 – Running back DeMarco Murray, tight end Delanie Walker, tackle Taylor Lewan, outside linebacker Brian Orakpo and defensive tackle Jurrell Casey are named to the Pro Bowl, giving the Titans five or more Pro

Bowl selections for the first time since 2008.

2017

January 5 – Jon Robinson is promoted to executive vice president/general manager.

April 27 – The Titans select wide receiver Corey Davis (fifth overall) and cornerback Adoree' Jackson (18th overall) in the first round of the 2017 NFL Draft, marking the first time the team makes two picks in the first round since 1987.

December 19 – Defensive tackle Jurrell Casey, punter Brett Kern and tackle Taylor Lewan are named to the Pro Bowl. Safety Kevin Byard, special teamer Brynden Trawick and tight end Delanie Walker are later named to the squad, giving the Titans five or more Pro Bowl selections in consecutive seasons.

December 31 – The Titans clinch their 22nd playoff berth in franchise history with a 15-10 victory over the Jacksonville Jaguars in the regular season finale at Nissan Stadium.

2018

January 6 – The Titans open the NFL postseason with a 22-21 win over the Kansas City Chiefs at Arrowhead Stadium, giving the franchise its first postseason win since Jan. 3, 2004. After the Titans trailed 21-3 at the start of the second half, their victory tied for the second-largest comeback by a road team in NFL playoff history.



Derrick Henry's 191 scrimmage yards at Kansas City set a new postseason record for the franchise.

January 15 – The Titans and head coach Mike Mularkey agree to part ways.

January 20 – Houston Texans defensive coordinator Mike Vrabel is hired as the 19th head coach in Titans/Oilers history.

February 3 – Former Oilers outside linebacker Robert Brazile is elected to the Pro Football Hall of Fame (inducted Aug. 4, 2018).

April 4 – In downtown Nashville, the Titans unveil new uniforms in front of an estimated audience of 15,000-20,000 fans. The event marked the first significant uniform alterations for the club since 1999.

May 23 – In Atlanta at the annual Spring League Meeting, the NFL announces that the 2019 NFL Draft will take place in Nashville.

HOME/AWAY WIN-LOSS RECORDS

6					
6 1 0 .857 6 1 0 .857 6 1 0 .857 6 1 0 .857 6 1 0 .857 6 1 0 .857 6 1 0 .857 6 1 0 .857 6 1 0 .857 6 1 0 .857 6 1 0 .857 7 1 0 .875					
6 1 0 .857 6 1 0 .857 6 1 0 .857 4 3 0 .571 3 4 0 .429 3 4 0 .429 3 4 0 .429 5 2 0 .714 3 4 0 .429 4 2 1 .643 1 6 0 .143 3 3 1 .500 1 6 0 .143 0 7 0 .000 3 4 0 .429 5 2 0 .714 3 4 0 .429 5 2 0 .714 3 4 0 .429 5 2 0 .714 3 4 0 .429 5 2 0 .714 3 4 0 .429 5 2 0 .714 5 3 0 .625 6 2 0 .750	Year	W	L	T	Pct.
6 1 0 .857 4 3 0 .571 3 4 0 .429 3 4 0 .429 5 2 0 .714 3 4 0 .429 4 2 1 .643 1 6 0 .143 3 3 1 .500 1 6 0 .143 0 7 0 .000 3 4 0 .429 5 2 0 .714 3 4 0 .429 5 2 0 .750 6 2 0 .750 6 2 0 .750 6 2 0 .750 6 2 0 .750 4 4 0 .500 5 2 0 .750 </td <td>1960</td> <td>6</td> <td>1</td> <td>0</td> <td>.857</td>	1960	6	1	0	.857
4 3 0 .571 3 4 0 .429 3 4 0 .429 5 2 0 .714 3 4 0 .429 4 2 1 .643 1 6 0 .143 3 3 1 .500 1 6 0 .143 0 7 0 .000 3 4 0 .429 5 2 0 .714 3 4 0 .429 5 2 0 .750 6 2 0 .750 6 2 0 .750 6 2 0 .750 6 2 0 .750 6 2 0 .750 4 4 0 .500 4 4 0 .500 5 2 0 .750 6 2 0	1961	6	1	0	.857
3 4 0 .429 3 4 0 .429 5 2 0 .714 3 4 0 .429 4 2 1 .643 1 6 0 .143 3 3 1 .500 1 6 0 .143 0 7 0 .000 3 4 0 .429 5 2 0 .714 3 4 0 .429 5 2 0 .750 6 2 0 .750 6 2 0 .750 6 2 0 .750 6 2 0 .750 6 2 0 .750 4 4 0 .500 4 4 0 .500 4 4 0 .500 5 2 0 .750 7 1 0	1962	6	1	0	.857
3 4 0 .429 5 2 0 .714 3 4 0 .429 4 2 1 .643 1 6 0 .143 3 3 1 .500 1 6 0 .143 0 7 0 .000 3 4 0 .429 5 2 0 .714 3 4 0 .429 5 2 0 .750 6 2 0 .750 6 2 0 .750 6 2 0 .750 5 3 0 .625 1 4 0 .200 2 6 0 .250 4 4 0 .500 4 4 0 .500 4 4 0 .500 5 2 0 .750 7 1 0	1963	4	3	0	.571
3 4 0 .429 5 2 0 .714 3 4 0 .429 4 2 1 .643 1 6 0 .143 3 3 1 .500 1 6 0 .143 0 7 0 .000 3 4 0 .429 5 2 0 .714 3 4 0 .429 5 2 0 .750 6 2 0 .750 6 2 0 .750 6 2 0 .750 5 3 0 .625 1 4 0 .200 2 6 0 .250 4 4 0 .500 4 4 0 .500 5 2 0 .750 </td <td>1964</td> <td>3</td> <td>4</td> <td>0</td> <td>.429</td>	1964	3	4	0	.429
5 2 0 .714 3 4 0 .429 4 2 1 .643 1 6 0 .143 3 3 1 .500 1 6 0 .143 0 7 0 .000 3 4 0 .429 5 2 0 .714 3 4 0 .429 5 2 0 .750 6 2 0 .750 6 2 0 .750 6 2 0 .750 6 2 0 .750 6 2 0 .750 6 2 0 .750 4 4 0 .500 4 4 0 .500 4 4 0 .500 7 1 0 .875 </td <td>1965</td> <td>3</td> <td>4</td> <td>0</td> <td>.429</td>	1965	3	4	0	.429
3 4 0 .429 4 2 1 .643 1 6 0 .143 3 3 1 .500 1 6 0 .143 0 7 0 .000 3 4 0 .429 5 2 0 .714 3 4 0 .429 5 2 0 .750 6 2 0 .750 6 2 0 .750 5 3 0 .625 1 4 0 .200 2 6 0 .250 4 4 0 .500 4 4 0 .500 5 2 0 .750 6 2 0 .750 7 1 0 .875 6 2 0 .750 7 1 0 .875 5 3 0	1966	3	4	0	.429
4 2 1 .643 1 6 0 .143 3 3 1 .500 1 6 0 .143 0 7 0 .000 3 4 0 .429 5 2 0 .714 3 4 0 .429 5 2 0 .750 6 2 0 .750 6 2 0 .750 5 3 0 .625 1 4 0 .200 2 6 0 .250 2 6 0 .250 4 4 0 .500 5 2 0 .750 4 4 0 .500 5 2 0 .750 7 1 0 .875 5 3 0 .625 </td <td>1967</td> <td>5</td> <td>2</td> <td>0</td> <td>.714</td>	1967	5	2	0	.714
1 6 0 .143 3 3 1 .500 1 6 0 .143 0 7 0 .000 3 4 0 .429 5 2 0 .714 3 4 0 .429 5 2 0 .750 6 2 0 .750 6 2 0 .750 5 3 0 .625 1 4 0 .200 2 6 0 .250 2 6 0 .250 4 4 0 .500 4 4 0 .500 5 2 0 .750 6 2 0 .750 7 1 0 .875 6 2 0 .750 7 1 0 .875 5 3 0 .625 7 1 0	1968	3	4	0	.429
3 3 1 .500 1 6 0 .143 0 7 0 .000 3 4 0 .429 5 2 0 .714 3 4 0 .429 5 2 0 .750 6 2 0 .750 6 2 0 .750 5 3 0 .625 1 4 0 .200 2 6 0 .250 2 6 0 .250 4 4 0 .500 4 4 0 .500 5 2 0 .750 6 2 0 .750 7 1 0 .875 5 3 0 .625 7 1 0 .875 5 3 0 .625 7 1 0 .875 5 3 0	1969	4	2	1	.643
1 6 0 .143 0 7 0 .000 3 4 0 .429 5 2 0 .714 3 4 0 .429 5 2 0 .750 6 2 0 .750 6 2 0 .750 5 3 0 .625 1 4 0 .200 2 6 0 .250 2 6 0 .250 2 6 0 .250 4 4 0 .500 5 2 0 .750 4 4 0 .500 5 2 0 .750 7 1 0 .875 5 3 0 .625 7 1 0 .875 5 3 0 .250 3 5 0 .250 3 5 0	1970	1	6	0	.143
1 6 0 .143 0 7 0 .000 3 4 0 .429 5 2 0 .714 3 4 0 .429 5 2 0 .750 6 2 0 .750 6 2 0 .750 5 3 0 .625 1 4 0 .200 2 6 0 .250 2 6 0 .250 2 6 0 .250 4 4 0 .500 5 2 0 .750 4 4 0 .500 5 2 0 .750 7 1 0 .875 5 3 0 .625 7 1 0 .875 5 3 0 .250 3 5 0 .250 3 5 0	1971	3	3	1	.500
0 7 0 .000 3 4 0 .429 5 2 0 .714 3 4 0 .429 5 2 0 .750 5 3 0 .625 6 2 0 .750 5 3 0 .625 1 4 0 .200 2 6 0 .250 2 6 0 .250 2 6 0 .250 4 4 0 .500 5 2 0 .744 7 1 0 .875 6 2 0 .750 7 1 0 .875 5 3 0 .625 7 1 0 .875 5 3 0 .3250 3 5 0 .250 3 5 0 .375 8 0	1972				
3 4 0 .429 5 2 0 .714 3 4 0 .429 5 2 0 .750 6 2 0 .750 5 3 0 .625 6 2 0 .750 5 3 0 .625 1 4 0 .200 2 6 0 .250 2 6 0 .250 4 4 0 .500 4 4 0 .500 5 2 0 .750 6 2 0 .750 7 1 0 .875 5 3 0 .625 7 1 0 .875 5 3 0 .625 7 1 0 .875 2 6 0 .250 3 5 0 .375 8 0 0	1973				
5 2 0 .714 3 4 0 .429 5 2 0 .714 5 3 0 .625 6 2 0 .750 5 3 0 .625 1 4 0 .200 2 6 0 .250 2 6 0 .250 4 4 0 .500 4 4 0 .500 5 2 0 .714 7 1 0 .875 6 2 0 .750 7 1 0 .875 5 3 0 .625 7 1 0 .875 5 3 0 .250 3 5 0 .250 3 5 0 .250 3 5 0 .275 3 5 0 .375 8 0 0	1973				
3 4 0 .429 5 2 0 .714 5 3 0 .625 6 2 0 .750 5 3 0 .625 1 4 0 .200 2 6 0 .250 2 6 0 .250 4 4 0 .500 4 4 0 .500 5 2 0 .714 7 1 0 .875 6 2 0 .750 7 1 0 .875 5 3 0 .625 7 1 0 .875 5 3 0 .625 7 1 0 .875 2 6 0 .250 3 5 0 .375 8 0 0 1.000 7 1 0 .875 3 5					
5 2 0 .714 5 3 0 .625 6 2 0 .750 5 3 0 .625 1 4 0 .200 2 6 0 .250 2 6 0 .250 4 4 0 .500 4 4 0 .500 5 2 0 .714 7 1 0 .875 6 2 0 .750 7 1 0 .875 5 3 0 .625 7 1 0 .875 5 3 0 .625 7 1 0 .875 2 6 0 .250 3 5 0 .375 8 0 0 1.000 7 1 0 .875 3 5 0 .375 4 4	1975				
5 3 0 .625 6 2 0 .750 6 2 0 .750 5 3 0 .625 1 4 0 .200 2 6 0 .250 2 6 0 .250 4 4 0 .500 4 4 0 .500 5 2 0 .714 7 1 0 .875 6 2 0 .750 7 1 0 .875 5 3 0 .625 7 1 0 .875 2 6 0 .250 3 5 0 .375 2 6 0 .250 3 5 0 .375 8 0 0 1.000 7 1 0 .875<	1976				
6 2 0 .750 6 2 0 .750 5 3 0 .625 1 4 0 .200 2 6 0 .250 2 6 0 .250 4 4 0 .500 4 4 0 .500 5 2 0 .714 7 1 0 .875 6 2 0 .750 7 1 0 .875 5 3 0 .625 7 1 0 .875 2 6 0 .250 3 5 0 .375 2 6 0 .250 3 5 0 .375 8 0 0 1.000 7 1 0 .875 3 5 0 .375<	1977				
6 2 0 .750 5 3 0 .625 1 4 0 .200 2 6 0 .250 2 6 0 .250 4 4 0 .500 4 4 0 .500 5 2 0 .714 7 1 0 .875 6 2 0 .750 7 1 0 .875 5 3 0 .625 7 1 0 .875 5 3 0 .625 7 1 0 .875 2 6 0 .250 3 5 0 .375 8 0 0 1.000 7 1 0 .875 3 5 0 .375 6 2 0 .750 7 1 0 .875 3 5	1978				
5 3 0 .625 1 4 0 .200 2 6 0 .250 2 6 0 .250 4 4 0 .500 4 4 0 .500 5 2 0 .714 7 1 0 .875 6 2 0 .750 7 1 0 .875 5 3 0 .625 7 1 0 .875 5 3 0 .625 7 1 0 .875 2 6 0 .250 3 5 0 .375 8 0 0 1.000 7 1 0 .875 3 5 0 .375 6 2 0 .750 7 1 0 .875 3 5 0 .375 4 4	1979				
1 4 0 .200 2 6 0 .250 4 4 0 .500 4 4 0 .500 5 2 0 .714 7 1 0 .875 6 2 0 .750 7 1 0 .875 5 3 0 .625 7 1 0 .875 2 6 0 .250 3 5 0 .375 2 6 0 .250 3 5 0 .375 8 0 0 1.000 7 1 0 .875 3 5 0 .375 8 0 0 1.000 7 1 0 .875 3 5 0 .375 6 2 0 .750 7 1 0 .875 2 6 <td< td=""><td>1980</td><td>6</td><td></td><td>0</td><td></td></td<>	1980	6		0	
2 6 0 .250 2 6 0 .250 4 4 0 .500 4 4 0 .500 5 2 0 .714 7 1 0 .875 6 2 0 .750 6 2 0 .750 7 1 0 .875 5 3 0 .625 7 1 0 .875 2 6 0 .250 3 5 0 .375 2 6 0 .250 6 2 0 .750 3 5 0 .375 8 0 0 1.000 7 1 0 .875 3 5 0 .375 8 0 0 1.000 7 1 0 .875 3 5 0 .375 6 2 0 .750 7 1 0 .875 3 5 0 .375 8 0 0 .375 8 0 0 .375 8 0 0 .375 8 0 0 .375 6 2 0 .750 7 1 0 .875 3 5 0 .375 6 2 0 .750 7 1 0 .875 5 3 0 .375 6 2 0 .750 7 1 0 .875 5 3 0 .625 7 1 0 .875 5 3 0 .625 7 1 0 .875 5 3 0 .625 7 1 0 .875 5 3 0 .625 7 1 0 .875 5 3 0 .625 7 1 0 .875 5 3 0 .625 7 1 0 .875 5 3 0 .625 7 1 0 .875 5 3 0 .625 7 1 0 .875 5 3 0 .625 7 1 0 .875 5 3 0 .625 7 1 0 .875 5 3 0 .625 7 1 0 .875 5 3 0 .625 6 2 0 .750	1981	5	3	0	.625
2 6 0 .250 4 4 0 .500 5 2 0 .714 7 1 0 .875 6 2 0 .750 7 1 0 .875 5 3 0 .625 7 1 0 .875 2 6 0 .250 3 5 0 .375 2 6 0 .250 6 2 0 .750 3 5 0 .375 8 0 0 1.000 7 1 0 .875 3 5 0 .375 6 2 0 .750 7 1 0 .875 3 5 0 .375 4 4 0 .500 5 3 0 .625 7 1 0 .875 4 4	1982	1	4	0	.200
4 4 0 .500 4 4 0 .500 5 2 0 .714 7 1 0 .875 6 2 0 .750 7 1 0 .875 5 3 0 .625 7 1 0 .875 2 6 0 .250 3 5 0 .375 2 6 0 .250 6 2 0 .750 3 5 0 .375 8 0 0 1.000 7 1 0 .875 3 5 0 .375 6 2 0 .750 7 1 0 .875 3 5 0 .375 4 4 0 .500 5 3 0 .625 7 1 0 .875 5 3	1983	2	6	0	.250
4 4 0 .500 5 2 0 .714 7 1 0 .875 6 2 0 .750 7 1 0 .875 5 3 0 .625 7 1 0 .875 2 6 0 .250 3 5 0 .375 2 6 0 .250 6 2 0 .750 3 5 0 .375 8 0 0 1.000 7 1 0 .875 3 5 0 .375 6 2 0 .750 7 1 0 .875 2 6 0 .250 3 5 0 .375 4 4 0 .500 5 3 0 .625 7 1 0 .875 5 3	1984	2	6	0	.250
5 2 0 .714 7 1 0 .875 6 2 0 .750 7 1 0 .875 5 3 0 .625 7 1 0 .875 2 6 0 .250 3 5 0 .375 2 6 0 .250 6 2 0 .750 3 5 0 .375 8 0 0 1.000 7 1 0 .875 3 5 0 .375 6 2 0 .750 7 1 0 .875 2 6 0 .250 3 5 0 .375 4 4 0 .500 5 3 0 .625 7 1 0 .875 5 3 0 .625 7 1	1985	4	4	0	.500
7 1 0 .875 6 2 0 .750 6 2 0 .750 7 1 0 .875 5 3 0 .625 7 1 0 .875 2 6 0 .250 3 5 0 .375 2 6 0 .250 6 2 0 .750 3 5 0 .375 8 0 0 1.000 7 1 0 .875 3 5 0 .375 6 2 0 .750 7 1 0 .875 2 6 0 .250 3 5 0 .375 4 4 0 .500 5 3 0 .625 7 1 0 .875 5 3 0 .625 7 1	1986	4	4	0	.500
7 1 0 .875 6 2 0 .750 6 2 0 .750 7 1 0 .875 5 3 0 .625 7 1 0 .875 2 6 0 .250 3 5 0 .375 2 6 0 .250 6 2 0 .750 3 5 0 .375 8 0 0 1.000 7 1 0 .875 3 5 0 .375 6 2 0 .750 7 1 0 .875 2 6 0 .250 3 5 0 .375 4 4 0 .500 5 3 0 .625 7 1 0 .875 5 3 0 .625 7 1	1987	5	2	0	.714
6 2 0 .750 6 2 0 .750 7 1 0 .875 5 3 0 .625 7 1 0 .875 2 6 0 .250 3 5 0 .375 2 6 0 .250 6 2 0 .750 3 5 0 .375 8 0 0 1.000 7 1 0 .875 3 5 0 .375 8 0 0 1.000 7 1 0 .875 3 5 0 .375 6 2 0 .750 7 1 0 .875 2 6 0 .250 3 5 0 .375 6 2 0 .750 7 1 0 .875 2 6 0 .250 3 5 0 .375 4 4 0 .500 5 3 0 .625 7 1 0 .875 5 3 0 .625 7 1 0 .875 5 3 0 .625 4 4 0 .500 3 5 0 .375 1 7 0 .125 1 7 0 .125 5 3 0 .625 6 2 0 .750	1988				
6 2 0 .750 7 1 0 .875 5 3 0 .625 7 1 0 .875 2 6 0 .250 3 5 0 .375 2 6 0 .250 6 2 0 .750 3 5 0 .375 8 0 0 1.000 7 1 0 .875 3 5 0 .375 8 0 0 .750 7 1 0 .875 3 5 0 .375 6 2 0 .750 7 1 0 .875 2 6 0 .250 3 5 0 .375 6 2 0 .750 7 1 0 .875 2 6 0 .250 3 5 0 .375 4 4 0 .500 5 3 0 .625 7 1 0 .875 5 3 0 .625 7 1 0 .875 5 3 0 .625 4 4 0 .500 3 5 0 .375 5 3 0 .625 4 4 0 .500 3 5 0 .375 5 3 0 .625 4 4 0 .500 3 5 0 .375 5 3 0 .625 4 7 0 .125 5 3 0 .625 6 2 0 .750	1989				
7 1 0 .875 5 3 0 .625 7 1 0 .875 2 6 0 .250 3 5 0 .375 2 6 0 .250 6 2 0 .750 3 5 0 .375 8 0 0 1.000 7 1 0 .875 3 5 0 .375 6 2 0 .750 7 1 0 .875 2 6 0 .250 7 1 0 .875 2 6 0 .250 3 5 0 .375 6 2 0 .750 7 1 0 .875 2 6 0 .250 3 5 0 .375 4 4 0 .500 5 3 0 .625 7 1 0 .875 5 3 0 .625 7 1 0 .875 5 3 0 .625 4 4 0 .500 3 5 0 .375 5 3 0 .625 4 4 0 .500 3 5 0 .375 5 3 0 .625 4 1 7 0 .125 5 3 0 .625 6 2 0 .750	1990				
5 3 0 .625 7 1 0 .875 2 6 0 .250 3 5 0 .375 2 6 0 .250 6 2 0 .750 3 5 0 .375 8 0 0 1.000 7 1 0 .875 3 5 0 .375 6 2 0 .750 7 1 0 .875 2 6 0 .250 3 5 0 .375 4 4 0 .500 5 3 0 .625 7 1 0 .875 5 3 0 .625 3 5 0 .375 5 3 0 .625 4 4 0 .500 3 5 0 .375 5 3					
7 1 0 .875 2 6 0 .250 3 5 0 .375 2 6 0 .250 6 2 0 .750 3 5 0 .375 8 0 0 1.000 7 1 0 .875 3 5 0 .375 6 2 0 .750 7 1 0 .875 2 6 0 .250 3 5 0 .375 4 4 0 .500 5 3 0 .625 7 1 0 .875 5 3 0 .625 7 1 0 .375 5 3 0 .625 4 4 0 .500 3 5 0 .375 5 3 0 .625 4 4 0 .500 3 5 0 .375 5 3 0 .625 4 4 0 .500 3 5 0 .375 5 3 0 .625 4 7 0 .125 5 3 0 .625 6 2 0 .750	1991				
2 6 0 .250 3 5 0 .375 2 6 0 .250 6 2 0 .750 3 5 0 .375 8 0 0 1.000 7 1 0 .875 3 5 0 .375 6 2 0 .750 7 1 0 .875 2 6 0 .250 3 5 0 .375 4 4 0 .500 5 3 0 .625 7 1 0 .875 5 3 0 .625 7 1 0 .375 5 3 0 .625 4 4 0 .500 3 5 0 .375 5 3 0 .625 4 4 0 .500 3 5 0 .375 5 3 0 .625 4 1 7 0 .125 1 7 0 .125 5 3 0 .625 6 2 0 .750	1992				
3 5 0 .375 2 6 0 .250 6 2 0 .750 3 5 0 .375 8 0 0 1.000 7 1 0 .875 3 5 0 .375 6 2 0 .750 7 1 0 .875 2 6 0 .250 3 5 0 .375 4 4 0 .500 5 3 0 .625 7 1 0 .875 5 3 0 .625 3 5 0 .375 5 3 0 .625 4 4 0 .500 3 5 0 .375 1 7 0 .125 1 7 0 .125 1 7 0 .125 5 3	1993				
2 6 0 .250 6 2 0 .750 3 5 0 .375 8 0 0 1.000 7 1 0 .875 3 5 0 .375 6 2 0 .750 7 1 0 .875 2 6 0 .250 3 5 0 .375 4 4 0 .500 5 3 0 .625 7 1 0 .875 5 3 0 .625 4 4 0 .500 3 5 0 .375 5 3 0 .625 4 4 0 .500 3 5 0 .375 5 3 0 .625 4 4 0 .500 3 5 0 .375 5 3 0 .625 4 7 0 .125 5 3 0 .625 6 2 0 .750	1994				
6 2 0 .750 3 5 0 .375 8 0 0 1.000 7 1 0 .875 3 5 0 .375 6 2 0 .750 7 1 0 .875 2 6 0 .250 3 5 0 .375 4 4 0 .500 5 3 0 .625 7 1 0 .875 5 3 0 .625 4 4 0 .500 3 5 0 .375 5 3 0 .625 4 4 0 .500 3 5 0 .375 5 3 0 .625 4 1 7 0 .125 1 7 0 .125 5 3 0 .625 6 2 0 .750	1995				
3 5 0 .375 8 0 0 1.000 7 1 0 .875 3 5 0 .375 6 2 0 .750 7 1 0 .875 2 6 0 .250 3 5 0 .375 4 4 0 .500 5 3 0 .625 7 1 0 .875 5 3 0 .625 4 4 0 .500 3 5 0 .375 5 3 0 .625 4 4 0 .500 3 5 0 .375 1 7 0 .125 1 7 0 .125 5 3 0 .625 6 2 0 .750	1996	2	6	0	.250
8 0 0 1.000 1 7 1 0 .875 2 3 5 0 .375 2 6 2 0 .750 2 7 1 0 .875 2 2 6 0 .250 2 3 5 0 .375 2 4 4 0 .500 2 5 3 0 .625 2 7 1 0 .875 2 5 3 0 .625 2 3 5 0 .375 2 4 4 0 .500 2 3 5 0 .375 2 4 4 0 .500 2 3 5 0 .375 2 1 7 0 .125 2 1 7	1997	6	2	0	.750
7 1 0 .875 2000 3 5 0 .375 2001 6 2 0 .750 2002 7 1 0 .875 2003 2 6 0 .250 2004 3 5 0 .375 2005 4 4 0 .500 2006 5 3 0 .625 2007 7 1 0 .875 2008 5 3 0 .625 2009 3 5 0 .375 2010 5 3 0 .625 2011 4 4 0 .500 2012 3 5 0 .375 2013 1 7 0 .125 2014 1 7 0 .125 2015 5 3 0 .625 2016	1998	3	5	0	.375
3 5 0 .375 2001 6 2 0 .750 2002 7 1 0 .875 2003 2 6 0 .250 2004 3 5 0 .375 2005 4 4 0 .500 2006 5 3 0 .625 2007 7 1 0 .875 2008 5 3 0 .625 2009 3 5 0 .375 2010 5 3 0 .625 2011 4 4 0 .500 2012 3 5 0 .375 2013 1 7 0 .125 2014 1 7 0 .125 2015 5 3 0 .625 2016 6 2 0 .750 2017 <td>1999</td> <td>8</td> <td>0</td> <td>0</td> <td>1.000</td>	1999	8	0	0	1.000
6 2 0 .750 2002 7 1 0 .875 2003 2 6 0 .250 2004 3 5 0 .375 2005 4 4 0 .500 2006 5 3 0 .625 2007 7 1 0 .875 2008 5 3 0 .625 2009 3 5 0 .375 2010 5 3 0 .625 2011 4 4 0 .500 2012 3 5 0 .375 2013 1 7 0 .125 2014 1 7 0 .125 2014 1 7 0 .625 2016 5 3 0 .625 2016 6 2 0 .750 2017	2000	7	1	0	.875
6 2 0 .750 2002 7 1 0 .875 2003 2 6 0 .250 2004 3 5 0 .375 2005 4 4 0 .500 2006 5 3 0 .625 2007 7 1 0 .875 2008 5 3 0 .625 2019 3 5 0 .375 2010 5 3 0 .625 2011 4 4 0 .500 2012 3 5 0 .375 2013 1 7 0 .125 2014 1 7 0 .125 2014 1 7 0 .625 2016 5 3 0 .625 2016 6 2 0 .750 2017	2001	3	5	0	.375
7 1 0 .875 2003 2 6 0 .250 2004 3 5 0 .375 2005 4 4 0 .500 2006 5 3 0 .625 2007 7 1 0 .875 2008 5 3 0 .625 2010 5 3 0 .625 2011 4 4 0 .500 2012 3 5 0 .375 2013 1 7 0 .125 2014 1 7 0 .125 2015 5 3 0 .625 2016 6 2 0 .750 2017	2002				
2 6 0 .250 2004 3 5 0 .375 2005 4 4 0 .500 2006 5 3 0 .625 2007 7 1 0 .875 2008 5 3 0 .625 2009 3 5 0 .375 2010 5 3 0 .625 2011 4 4 0 .500 2012 3 5 0 .375 2013 1 7 0 .125 2014 1 7 0 .125 2015 5 3 0 .625 2016 6 2 0 .750 2017	2003				
3 5 0 .375 2005 4 4 0 .500 2006 5 3 0 .625 2007 7 1 0 .875 2008 5 3 0 .625 2009 3 5 0 .375 2010 5 3 0 .625 2011 4 4 0 .500 2012 3 5 0 .375 2013 1 7 0 .125 2014 1 7 0 .125 2015 5 3 0 .625 2016 6 2 0 .750 2017	2004				
4 4 0 .500 2006 5 3 0 .625 2007 7 1 0 .875 2008 5 3 0 .625 2009 3 5 0 .375 2010 5 3 0 .625 2011 4 4 0 .500 2012 3 5 0 .375 2013 1 7 0 .125 2014 1 7 0 .125 2015 5 3 0 .625 2016 6 2 0 .750 2017					
5 3 0 .625 2007 7 1 0 .875 2008 5 3 0 .625 2009 3 5 0 .375 2010 5 3 0 .625 2011 4 4 0 .500 2012 3 5 0 .375 2013 1 7 0 .125 2014 1 7 0 .125 2015 5 3 0 .625 2016 6 2 0 .750 2017	2005				
7 1 0 .875 2008 5 3 0 .625 2009 3 5 0 .375 2010 5 3 0 .625 2011 4 4 0 .500 2012 3 5 0 .375 2013 1 7 0 .125 2014 1 7 0 .125 2015 5 3 0 .625 2016 6 2 0 .750 2017	2006				
5 3 0 .625 2009 3 5 0 .375 2010 5 3 0 .625 2011 4 4 0 .500 2012 3 5 0 .375 2013 1 7 0 .125 2014 1 7 0 .125 2015 5 3 0 .625 2016 6 2 0 .750 2017	2007				
3 5 0 .375 2010 5 3 0 .625 2011 4 4 0 .500 2012 3 5 0 .375 2013 1 7 0 .125 2014 1 7 0 .125 2015 5 3 0 .625 2016 6 2 0 .750 2017	2008				
5 3 0 .625 2011 4 4 0 .500 2012 3 5 0 .375 2013 1 7 0 .125 2014 1 7 0 .125 2015 5 3 0 .625 2016 6 2 0 .750 2017	2009	5	3	0	.625
4 4 0 .500 2012 3 5 0 .375 2013 1 7 0 .125 2014 1 7 0 .125 2015 5 3 0 .625 2016 6 2 0 .750 2017	2010	3	5	0	.375
3 5 0 .375 2013 1 7 0 .125 2014 1 7 0 .125 2015 5 3 0 .625 2016 6 2 0 .750 2017	2011	5	3	0	.625
3 5 0 .375 2013 1 7 0 .125 2014 1 7 0 .125 2015 5 3 0 .625 2016 6 2 0 .750 2017	2012	4	4	0	.500
1 7 0 .125 2014 1 7 0 .125 2015 5 3 0 .625 2016 6 2 0 .750 2017	2013	3	5		
1 7 0 .125 2015 5 3 0 .625 2016 6 2 0 .750 2017	2014				
5 3 0 .625 2016 6 2 0 .750 2017	2015				
6 2 0 .750 2017	2016				
	2017				
s: 243 197 2 .552 Totals: 179 2					
	Totals:	243	19/	2	.552

Totals: 422 456 6 .481

MONTH-BY-MONTH WIN-LOSS RECORDS

YEAR	AUG.	SEPT.	ост.	NOV.	DEC.	JAN.	TOTAL
1960	0-0	2-1	3-1	3-1	2-1	0-0	10-4
1961	0-0	1-1	2-2-1	4-0	3-0	0-0	10-3-1
1962	0-0	2-1	2-2	4-0	3-0	0-0	11-3
1963	0-0	2-2	3-1	1-2	0-3	0-0	6-8
1964	0-0	2-1	0-4	0-5	2-0	0-0	4-10
1965	0-0	2-1	2-2	0-4	0-3	0-0	4-10
1966	0-0	2-2	1-3	0-3	0-3	0-0	3-11
1967	0-0	1-2	3-0-1	2-1	3-1	0-0	9-4-1
1968	0-0	1-3	2-2	2-2	2-0	0-0	7-7
1969	0-0	2-1	2-2	1-2-2	1-1	0-0	6-6-2
1970	0-0	1-1	1-2-1	1-4	0-3	0-0	3-10-1
1971	0-0	0-2	1-3-1	0-4	3-0	0-0	4-9-1
1972	0-0	0-2	1-4	0-4	0-3	0-0	1-13
1973	0-0	0-3	0-4	1-3	0-3	0-0	1-13
1974	0-0	1-2	1-3	3-1	2-1	0-0	7-7
1975	0-0	2-0	3-1	2-3	3-0	0-0	10-4
1976	0-0	2-1	2-2	1-4	0-2	0-0	5-9
1977	0-0	2-0	1-4	3-1	2-1	0-0	8-6
1978	0-0	2-2	3-2	4-0	1-2	0-0	10-6
1979	0-0	4-1	2-2	4-0	1-2	0-0	11-5
1980	0-0	3-1	2-2	3-2	3-0	0-0	11-5
1981	0-0	2-2	2-2	1-4	2-1	0-0	7-9
1982	0-0	1-1	0-0	0-2	0-4	0-1	1-8
1983	0-0	0-4	0-5	1-3	1-2	0-0	2-14
1984	0-0	0-5	0-4	2-2	1-2	0-0	3-13
1985	0-0	1-3	2-2	2-2	0-4	0-0	5-11
1986	0-0	1-3	0-4	2-3	2-1	0-0	5-11
1987	0-0	1-1	3-1	2-3	3-1	0-0	9-6
1988	0-0	3-1	3-2	3-1	1-2	0-0	10-6
1989	0-0	1-2	3-2	3-1	2-2	0-0	9-7
1990	0-0	2-2	2-2	2-1	3-2	0-0	9-7
1991	0-0	3-1	4-0	2-2	2-2	0-0	11-5
1992	0-0	3-1	2-1	2-3	3-1	0-0	10-6
1993	0-0	1-3	2-1	4-0	4-0	1-0	12-4
1994	0-0	1-3	0-4	0-4	1-3	0-0	2-14
1995	0-0	2-2	1-3	2-2	2-2	0-0	7-9
1996	0-0	2-2	3-1	1-3	2-2	0-0	8-8
1997	1-0	0-3	3-1	3-2	1-2	0-0	8-8
1998	0-0	1-3	2-1	3-2	2-2	0-0	8-8
1999	0-0	3-0	3-1	3-1	3-1	1-0	13-3
2000	0-0	2-1	5-0	2-2	4-0	0-0	13-3
2001	0-0	0-2	2-2	2-2	3-2	0-1	7-9
2002	0-0	1-3	2-1	3-1	5-0	0-0	11-5
2003	0-0	3-1	3-1	3-0	3-2	0-0	12-4
2004	0-0	1-2	2-3	1-2	0-4	1-0	5-11
2005	0-0	1-2	1-4	1-2	1-3	0-1	4-12
2006	0-0	0-3	2-2	2-2	4-1	0-0	8-8
2007	0-0	2-1	3-1	1-3	4-1	0-0	10-6
2008	0-0	4-0	3-0	4-1	2-2	0-0	13-3
2009	0-0	0-3	0-3	5-0	2-2	1-0	8-8
2010	0-0	2-1	3-2	0-3	1-3	0-1	6-10
2011	0-0	2-1	2-2	2-2	2-2	1-0	9-7
2012	0-0	1-3	2-2	1-2	2-3	0-0	6-10
2013	0-0	3-1	0-3	2-2	2-3	0-0	7-9
2014	0-0	1-3	1-3	0-4	0-4	0-0	2-14
2015	0-0	1-2	0-3	1-4	1-3	0-1	3-13
2016	0-0	1-2	3-2	2-2	2-1	1-0	9-7
2017	0-0	2-1	2-2	3-1	2-3	0-0	9-7
TOTALS	1-0	89-104	108-121-4	112-122-2	106-104	6-5	422-456-6

SITUATIONAL REGULAR SEASON WIN-LOSS RECORD

VS. AFC TEAMS

Total: 330-365-5 Home: 199-153-1 Away: 131-212-4

VS. AFC SOUTH TEAMS

Total: 44-52-0 Home: 25-23-0 Away 19-29-0

VS. AFC NORTH/CENTRAL TEAMS

Total: 118-127-1 Home: 65-58-1 Away: 53-69-0

VS. AFC EAST TEAMS

Total: 88-84-2 Home: 51-31-0 Away: 37-53-2

VS. AFC WEST TEAMS

Total: 82-102-2 Home: 56-42-0 Away: 26-60-2

VS. NFC TEAMS

Total: 89-91-1 Home: 46-45-1 Away: 43-46-0

VS. NFC SOUTH TEAMS

Total: 11-5-0 Home: 5-3-0 Away: 6-2-0

VS. NFC NORTH/CENTRAL TEAMS

Total: 32-24-0 Home: 18-11-0 Away: 14-13-0

VS. NFC EAST TEAMS

Total: 24-31-0 Home: 11-16-0 Away: 13-15-0

VS. NFC WEST TEAMS

Total: 22-31-1 Home: 12-15-1 Away: 10-16-0

MONDAY NIGHT FOOTBALL

Total: 22-17-0 Home: 14-9-0 Away: 8-8-0

WEEK AFTER MNF

Total: 17-22-0 Home: 11-8-0 Away: 6-14-0

SUNDAY NIGHT FOOTBALL

Total: 11-9-0 (ESPN 8-6; TNT 2-2; NBC 1-1) Home: 8-4-0

Away: 3-5-0

THURSDAY NIGHT FOOTBALL

Total: 5-8-0 (ABC 2-0; ESPN 1-1; TNT 0-1; NBC

0-2*; NFLN 2-5*) Home: 5-3-0 Away: 0-5-0

*11/16/17 at Pittsburgh was broadcasted on both

NBC and NFLN.

FRIDAY NIGHT FOOTBALL

Total: 0-1-0 (NFLN 0-1)

Home: 0-1-0 Away: 0-0-0

SATURDAY NIGHT FOOTBALL

Total: 1-2-0 (ABC 1-0, ESPN 0-2)

Home: 0-2-0 Away 1-0-0

OVERTIME

Total: 18-21-0 Home: 11-11-0 Away 7-10-0

SEASON OPENERS

Total: 30-28-0 Home: 15-12-0 Away: 15-16-0

DOMES

Total: 135-134-2

Astrodome (Houston): 113-103-2 Cowboys Stadium (Dallas): 1-0-0 Edward Jones Dome (St. Louis): 0-1-0

Ford Field (Detroit): 2-0-0 Georgia Dome (Atlanta): 2-1-0 Kingdome (Seattle): 1-6-0

Lucas Oil Stadium (closed) (Indianapolis): 0-8-0

Metrodome (Minneapolis): 1-6-0 NRG Stadium (closed) (Houston): 5-5-0 RCA Dome (Indianapolis): 4-7-0 Silverdome (Detroit): 2-1-0 Superdome (New Orleans): 6-2-0

PRIMETIME RESULTS

FRANCHISE RECORD IN PRIMETIME GAMES

Day	Overall	Pct.	Home	Road
Monday Night	22-17	.564	14-9	8-8
Thursday Night	5-8	.385	5-3	0-5
Friday Night	0-1	.000	0-1	0-0
Saturday Night	1-2	.333	0-2	1-0
Sunday Night	11-9	.550	8-4	3-5
Totals	39-37	.513	27-19	12-18

PRIMETIME GAMES BY DATE

Year	Date	Opponent	Score	W/L
1970	Mon., Dec. 7	CLEVELAND (ABC)	10-21	L
1972	Mon., Oct. 9	OAKLAND (ABC)	0-34	L
1975	Mon., Nov. 24	PITTSBURGH (ABC)	9-32	L
1976	Mon., Nov. 1	at Baltimore (ABC)	14-38	L
1978	Mon., Oct. 23	at Pittsburgh (ABC)	24-17	W
1978	Mon., Nov. 20	MIAMI (ABC)	35-30	W
1979	Mon., Nov. 5	at Miami (ABC)	9-6	W
1979	Mon., Dec. 10	PITTSBURGH (ABC)	20-17	W
1980	Mon., Sept. 15	at Cleveland (ABC)	16-7	W

1980	Mon., Nov. 10	NEW ENGLAND (ABC)	38-34	W
1980	Thur., Dec. 4	PITTSBURGH (ABC)	6-0	W
1981	Mon., Oct. 26	at Pittsburgh (ABC)	13-26	L
1981	Thur., Dec. 3	CLEVELAND (ABC)	17-13	W
1982	Mon., Dec. 13	DALLAS (ABC)	7-37	L
1988	Sun., Oct. 30	WASHINGTON (ESPN)	41-17	W
1988	Mon., Nov. 7	CLEVELAND (ABC)	24-17	W
1988	Sun., Dec. 4	PITTSBURGH (ESPN)	34-37	L
1989	Mon., Nov. 13	CINCINNATI (ABC)	26-24	W
1989	Sat., Dec. 23	CLEVELAND (ESPN)	20-24	L
1990	Sun., Sept. 16	at Pittsburgh (TNT)	9-20	L
1990	Mon., Nov. 26	BUFFALO (ABC)	27-24	W
1990	Sun., Dec. 30	PITTSBURGH (ESPN)	34-14	W
1991	Sun., Sept. 8	at Cincinnati (TNT)	30-7	W
1991	Mon., Sept. 16	KANSAS CITY (ABC)	17-7	W
1991	Sun., Nov. 17	CLEVELAND (ESPN)	28-24	W
1991	Mon., Dec. 2	PHILADELPHIA (ABC)	6-13	L
1992	Mon., Dec. 7	CHICAGO (ABC)	24-7	W
1992	Sun., Dec. 13	GREEN BAY (ESPN)	14-16	L
1992	Sun., Dec. 27	BUFFALO (ESPN)	27-3	W
1993	Sun., Sept. 5	at New Orleans (TNT)	21-33	L
1993	Mon., Oct. 11	at Buffalo (ABC)	7-35	L

	PRIMETIME RESULTS											
1993	Sun., Nov. 28	PITTSBURGH (ESPN)	23-3	W	2001	Dec. 22	at Oakland (ABC)	13-10	W			
1994	Sun., Jan. 2	N.Y. JETS (ESPN)	24-0	W	2004	Dec. 25	DENVER (ESPN)	16-37	Ľ			
1994	Mon., Oct. 3	at Pittsburgh (ABC)	14-30	Ĺ			(,					
1994	Thurs., Oct. 13	CLEVELAND (TNT)	8-11	L	Sunday	y Night Games (11-9)					
1994	Mon., Oct. 24	at Philadelphia (ABC)	6-21	L	1988	Oct. 30	WASHINGTON (ESPN)	41-17	W			
1994	Mon., Nov. 21	N.Y. GIANTS (ABC)	10-13	L	1988	Dec. 4	PITTSBURGH (ESPN)	34-37	L			
1995	Sun., Nov. 19	at Kansas City (ESPN)	13-20	L	1990	Sept. 16	at Pittsburgh (TNT)	9-20	L			
1996	Sun., Oct. 6	at Cincinnati (TNT)	30-27	W*	1990	Dec. 30	PITTSBURGH (ESPN)	34-14	W			
1997	Thurs., Dec. 4	at Cincinnati (ESPN)	14-41	L	1991	Sept. 8	at Cincinnati (TNT)	30-7	W			
1998	Sun., Nov. 8	at Tampa Bay (ESPN)	31-22	W	1991	Nov. 17	CLEVELAND (ESPN)	28-24	W			
1999 1999	Sun., Nov. 7 Thurs., Dec. 9	at Miami (ESPN)	0-17 21-14	L W	1992 1992	Dec. 13 Dec. 27	GREEN BAY (ESPN)	14-16 27-3	L W			
2000	Sun., Sept. 3	OAKLAND (ESPN) at Buffalo (ESPN)	13-16	L VV	1992	Sept. 5	BUFFALO (ESPN) at New Orleans (TNT)	21-33	L VV			
2000	Mon., Oct. 16	JACKSONVILLE (ABC)	27-13	W	1993	Nov. 28	PITTSBURGH (ESPN)	23-3	W			
2000	Mon., Oct. 30	at Washington (ABC)	27-21	W	1994	Jan. 2	N.Y. JETS (ESPN)	24-0	W			
2000	Mon, Dec. 25	DALLAS (ABC)	31-0	W	1995	Nov. 19	at Kansas City (ESPN)	13-20	L			
2001	Sun, Sept. 9	MIAMI (ESPN)	23-31	L	1996	Oct. 6	at Cincinnati (TNT)	30-27	W*			
2001	Mon., Oct. 29	at Pittsburgh (ABC)	7-34	L	1998	Nov. 8	at Tampa Bay (ESPN)	31-22	W			
2001	Mon., Nov. 12	BALTIMORE (ABC)	10-16	L	1999	Nov. 7	at Miami (ESPN)	0-17	L			
2001	Sat., Dec. 22	at Oakland (ABC)	13-10	W	2000	Sept. 3	at Buffalo (ESPN)	13-16	L			
2002	Mon., Dec. 16	NEW ENGLAND (ABC)	24-7	W	2001	Sept. 9	MIAMI (ESPN)	23-31	L			
2003	Sun., Sept. 7	OAKLAND (ESPN)	25-20	W	2003	Sept. 7	OAKLAND (ESPN)	25-20	W			
2003 2004	Mon., Dec. 1 Mon., Oct. 11	at New York Jets (ABC) at Green Bay (ABC)	17-24 48-27	L W	2007 2009	Dec. 30 Oct. 11	at Indianapolis (NBC) INDIANAPOLIS (NBC)	16-10 9-31	W L			
2004	Mon., Dec. 13	KANSAS CITY (ABC)	38-49	L	2009	Oct. 11	INDIANAFOLIS (NBC)	9-31				
2004	Sat., Dec. 25	DENVER (ESPN)	16-37	L	Monda	y Night Football	(22-17)					
2007	Mon., Sept. 24	at New Orleans (ESPN)	31-14	W	1970	Dec. 7	CLEVELAND (ABC)	10-21	L			
2007	Mon., Nov. 19	at Denver (ESPN)	20-34	L	1972	Oct. 9	OAKLAND (ABC)	0-34	L			
2007	Sun., Dec. 30	at Indianapolis (NBC)	16-10	W	1975	Nov. 24	PITTSBURĞH (ÁBC)	9-32	L			
2008	Mon., Oct. 27	INDIANAPOLIS (ESPN)	31-21	W	1976	Nov. 1	at Baltimore (ABC)	14-38	L			
2009	Thurs., Sept. 10	at Pittsburgh (NBC)	10-13	L*	1978	Oct. 23	at Pittsburgh (ABC)	24-17	W			
2009	Sun., Oct. 11	INDIANAPOLIS (NBC)	9-31	L	1978	Nov. 20	MIAMI (ABC)	35-30	W			
2009	Mon., Nov. 23	at Houston (ESPN)	20-17	W	1979	Nov. 5	at Miami (ABC)	9-6	W			
2009 2010	Fri., Dec. 25 Mon., Oct. 18	SAN DIEGO (NFLN)	17-42 30-3	L W	1979 1980	Dec. 10	PITTSBURGH (ABC)	20-17 16-7	W			
2010	Thurs., Dec. 9	at Jacksonville (ESPN) INDIANAPOLIS (NFLN)	30-3 28-30	VV L	1980	Sept. 15 Nov. 10	at Cleveland (ABC) NEW ENGLAND (ABC)	38-34	W			
2010	Thurs., Oct. 11	PITTSBURGH (NFLN)	26-23	W	1980	Oct. 26	at Pittsburgh (ABC)	13-26	L			
2012	Mon., Dec. 17	N.Y. JETS (ESPN)	14-10	W	1982	Dec. 13	DALLAS (ABC)	7-37	Ĺ			
2013	Thurs., Nov. 14	INDIANAPOLIS (NFLN)	27-30	Ĺ	1988	Nov. 7	CLEVELAND (ABC)	24-17	W			
2014	Mon., Nov. 17	PITTSBURGH (ESPN)	24-27	L	1989	Nov. 13	CINCINNATI (ABC)	26-24	W			
2014	Thurs., Dec. 18	at Jacksonville (NFLN)	13-21	L	1990	Nov. 26	BUFFALO (ABC)	27-24	W			
2015	Thurs., Nov. 19	at Jacksonville (NFLN)	13-19	L	1991	Sept. 16	KANSAS CITY (ABC)	17-7	W			
2016	Thurs., Oct. 27	JACKSONVILLE (NFLN)	36-22	W	1991	Dec. 2	PHILADELPHIA (ABC)	6-13	L			
2017	Mon., Oct. 16	INDIANAPOLIS (ESPN)	36-22	W	1992	Dec. 7	CHICAGO (ABC)	24-7	W			
2017	Thurs., Nov. 16	at Pittsburgh (NBC/NFLN)	17-40	L	1993	Oct. 11	at Buffalo (ABC)	7-35	L			
		V DAV OF WEEK			1994 1994	Oct. 3 Oct. 24	at Pittsburgh (ABC) at Philadelphia (ABC)	14-30 6-21	L L			
	В	Y DAY OF WEEK			1994	Nov. 21	N.Y. GIANTS (ABC)	10-13	Ĺ			
					2000	Oct. 16	JACKSONVILLE (ABC)	27-13	W			
	ay Night Games (5		0.0	10/	2000	Oct. 30	at Washington (ABC)	27-21	W			
1980	Dec. 4 Dec. 3	PITTSBURGH (ABC)	6-0 17-13	W	2000	Dec. 25	DALLAS (ABC)	31-0	W			
1981 1994	Oct. 13	CLEVELAND (ABC) CLEVELAND (TNT)	17-13 8-11	W L	2001	Oct. 29	at Pittsburgh (ABC)	7-34	L			
1994	Dec. 4	at Cincinnati (ESPN)	14-41	L	2001	Nov. 12	BALTIMORE (ABC)	10-16	L			
1999	Dec. 9	OAKLAND (ESPN)	21-14	W	2002	Dec. 16	NEW ENGLAND (ABC)	24-7	W			
2009	Sept. 10	at Pittsburgh (NBC)	10-13	L*	2003	Dec. 1	at New York Jets (ABC)	17-24	L			
2010	Dec. 9	INDIANAPOLIS (NFLN)	28-30	L	2004	Oct. 11	at Green Bay (ABC)	48-27	W			
2012	Oct. 11	PITTSBURGH (NFLN)	26-23	W	2004 2007	Dec. 13 Sept. 24	KANSAS CITY (ABC)	38-49	L W			
2013	Nov. 14	INDIANAPOLIS (NFLN)	27-30	L	2007	Nov. 19	at New Orleans (ESPN) at Denver (ESPN)	31-14 20-34	L VV			
2014	Dec. 18	at Jacksonville (NFLN)	13-21	L	2007	Oct. 27	INDIANAPOLIS (ESPN)	31-21	W			
2015	Nov. 19	at Jacksonville (NFLN)	13-19	L	2009	Nov. 23	at Houston (ESPN)	20-17	W			
2016	Oct. 27	JACKSONVILLE (NFLN)	36-22	W	2010	Oct. 18	at Jacksonville (ESPN)	30-3	W			
2017	Nov. 16	at Pittsburgh (NBC/NFLN)	17-40	L	2012	Dec. 17	N.Y. JETS (ESPN)	14-10	W			
Friday N	Night Games (0-1)				2014	Nov. 17	PITTSBURGH (ESPN)	24-27	L			
2009	Dec. 25	SAN DIEGO (NFLN)	17-42	L	2017	Oct. 16	INDIANAPOLIS (ESPN)	36-22	W			
_,,,,	: - ·			-	* • • • • • • • • • • • • • • • • • • •	i						
	y Night Games (1-				* Overti	iiie						
1989	Dec. 23	CLEVELAND (ESPN)	20-24	L								

OVERTIME HISTORY

OVERTIME WIN-LOSS TOTALS

Won/Loss Record: 19-24 (12-13 home, 7-11 road) **Coin Toss Record:** 18-25 (12-14 home, 6-11 road)

Record when winning coin toss: 11-7 Record when losing coin toss: 8-17

From 1960–1969, the Oilers were members of the American Football League, which did not have overtime in regular season games. The National Football League did not institute overtime in regular season games until 1974.

In 2010, overtime rules were amended for the postseason to a modified sudden death format, guaranteeing at least one possession for each club if the receiving team fails to score a touchdown on its first overtime possession. In 2012, the format was adopted for regular season games as well.

OVERTIME CAPSULES

*December 23, 1962 - DALLAS 20, at Houston 17: Texans win the toss but elect to kick. Each team gets three cracks at winning the game in the first overtime before K Tommy Brooker's championship-winning 25-yard field goal at 12:06 of the second OT.

October 30, 1977 - at CINCINNATI 13, Houston 10: Bengals win the toss. QB Ken Anderson's 17-yard completion to WR Billy Brooks is the long play prior to K Chris Bahr's winning 22-yard field goal at 5:51 of OT.

September 23, 1979 - HOUSTON 30, at Cincinnati 27: Oilers win the toss. On opening series, Bengals force Cliff Parsley punt. Cincinnati drives to Oilers' 14-yard line, but K Chris Bahr misses a 32-yard field goal attempt. Houston again has to punt on its ensuing series. The Oiler defense then forces a punt by the Bengals' Pat McInally. Houston takes over on the Cincinnati 42. RB Earl Campbell's I5-yard run is the long play prior to K Toni Fritsch's winning 29-yard field goal at 14:28 of OT.

October 28, 1979 - at HOUSTON 27, N.Y. Jets 24: Oilers win the toss. QB Dan Pastorini's 22-yard completion to FB Rob Carpenter is the long play as Oilers drive 58 yards. K Toni Fritsch kicks the winning 35-yard field goal at 5:10 of OT.

November 23, 1980 - at N.Y. JETS 31, Houston 28: Jets win the toss. A personal foul on Houston's Guido Merkens on the kickoff gives New York possession at the Jets' 40-yard line. QB Richard Todd's 17-yard screen pass to RB Bobby Harper is the long play prior to K Pat Leahy's winning 38-yard field goal at 3:58 of OT.

September 4, 1983 - GREEN BAY 41, at Houston 38: Packers win the toss. RB Eddie Lee Ivery's 12-yard run is the long play as Packers drive 59 yards. K Jan Stenerud kicks the winning 42-yard field goal at 5:55 of OT.

October 23, 1983 - KANSAS CITY 13, at Houston 10: Chiefs win the toss. QB Bill Kenney's 20-yard completion to WR Stephone Paige is the long play as Chiefs drive 60 yards. K Nick Lowery kicks the winning 41-yard field goal at 7:41 of OT.

October 30, 1983 - at CLEVELAND 25, Houston 19: Oilers win the toss. Browns' defense forces a John James punt. Houston defense does the same to Cleveland as Jeff Gossett punts on ensuing series. Oiler QB Gifford Nielsen's pass is intercepted by Cleveland S Mike Whitwell and returned 15 yards to the Houston 20-yard line. On the next play, RB Boyce Green scores a touchdown on a 20-yard run at 6:34 of OT.

December 2, 1984 - at HOUSTON 23, Pittsburgh 20: Oilers win the toss. QB Warren Moon's 19-yard completion to WR Steve Bryant is the long play as Oilers drive 63 yards. K Joe Cooper kicks the winning 30-yard field goal at 5:53 of OT.

September 28, 1986 - PITTSBURGH 22, at Houston 16: Oilers win the toss. Steelers' defense forces a Lee Johnson punt that is returned 41 yards

to the Oilers' 15-yard line by Pittsburgh's Rick Woods. Two plays later, RB Walter Abercrombie runs three yards for winning touchdown at 2:35 of OT.

November 30, 1986 - at CLEVELAND I3, Houston 10: Oilers win the toss but elect to kickoff (18-25 MPH winds). Oilers' defense forces a Jeff Gossett punt. QB Oliver Luck, replacing an injured Warren Moon, leads the Oilers to the Cleveland 31-yard line, but then is intercepted by CB Frank Minnifield at the Browns' 21. Again Houston's defense puts the Browns in a punting situation. Once again, Minnifield picks off a Luck pass, returning it to the Oilers' 37. FB Kevin Mack's seven-yard run and QB Bernie Kosar's seven-yard pass to WR Brian Brennan are the long plays prior to K Mark Moseley's winning 29-yard field goal at 14:44 of OT.

**January 3, 1988 - at HOUSTON 23, Seattle 20: Seahawks win the toss. Oilers' defense forces a Ruben Rodriguez punt. QB Warren Moon's 15-yard pass to WR Drew Hill is the long play as the Oilers drive 61 yards. K Tony Zendejas kicks the winning 42-yard field goal at 8:05 of OT.

September 4, 1988 - HOUSTON 17, at Indianapolis 14: Colts win the toss. On the opening series, QB Gary Hogeboom completes a screen pass to RB Eric Dickerson, but Oiler LB John Grimsley forces a fumble which is recovered by LB Robert Lyles on the Colts' 42-yard line. QB Cody Carlson, subbing for injured Warren Moon, completes a 21-yard pass to WR Ernest Givins for the long play prior to K Tony Zendejas' 35-yard field goal at 3:51 of OT.

September 24, 1989 - BUFFALO 47, at Houston 41: Oilers win the toss. Houston takes over on its own 19-yard line and advances to the Buffalo 20 thanks to QB Warren Moon's 32-yard completion to FB Alonzo Highsmith, plus a 17-yard run by Moon and an 11-yarder by Highsmith. K Tony Zendejas attempts a 37-yard field goal, but it is wide left. The Bills assume possession on their own 20 and move 80 yards in seven plays. A 21-yard QB Jim Kelly-to-TE Pete Metzelaars pass precedes the game-winning 28-yard TD catch by WR Andre Reed at 8:42 of OT.

**December 31, 1989 - PITTSBURGH 26, at Houston 23: Steelers win the toss. Oilers' defense forces a Harry Newsome punt as Houston takes over on its own 45-yard line. Oiler RB Lorenzo White fumbles on the first play as CB Rod Woodson recovers for the Steelers on the Houston 46. RB Merril Hoge's 11-yard run helps Pittsburgh advance to the Oiler 33 before Gary Anderson kicks a 50-yard field goal (his 4th of the game) to win the game at 3:26 of OT.

December 2, 1990 - at SEATTLE 13, Houston 10: Seahawks win the toss. Oilers' defense forces a Rick Donnelly punt as Houston takes over on its own 23-yard line. Oiler WR Bernard Ford fumbles on the first play as LB David Wyman recovers for the Seahawks on the Houston 27. Seattle FB John L. Williams rushes twice for a total of three yards before Norm Johnson kicks a 42-yard field goal to win the game at 4:25 of OT.

November 3, 1991 - at WASHINGTON 16, Houston 13: Redskins win the toss. Oilers' defense forces a Kelly Goodburn punt as Houston takes over on its own 31-yard line. Oiler QB Warren Moon is intercepted on the second play by CB Darrell Green with Washington taking over on Houston's 33. RB Earnest Byner carries three times for a total of nine yards before Chip Lohmiller kicks a 41-yard field goal to win the game at 4:01 of OT.

November 10, 1991 - at HOUSTON 26, Dallas 23: Oilers win the toss. Cowboys' defense forces a Greg Montgomery punt as Dallas takes over on its own 24-yard line. The Cowboys move to the Oiler 24-yard line where they have a first down following a Houston holding penalty. Dallas RB Emmitt Smith gains seven yards but fumbles after a hit by LB Lamar Lathon, with Oiler S Bo Orlando recovering at the Houston 15. The Oilers then embark on an 11-play, 80-yard drive in which QB Warren Moon completes all seven of his passes for 70 yards. On second down, K Al Del Greco kicks a 23-yard field goal at 14:31 of OT.

September 20, 1992 - at HOUSTON 23, Kansas City 20: Chiefs win the toss. On the third play of OT, Kansas City WR J.J. Birden fumbles after a hit by Houston CB Cris Dishman with DT Doug Smith recovering the ball at the Chief's 23-yard line. Oiler RB Lorenzo White runs once for two yards before K AI Del Greco boots the game-winning 39-yard field goal at 1:55 of OT.

OVERTIME HISTORY

**January 3, 1993 - at BUFFALO 41, Houston 38: Oilers win the toss. On third-and-three from Houston's 27-yard line, QB Warren Moon is intercepted by Buffalo CB Nate Odomes, who returns the ball to the Oiler 35. On the return, Houston WR Haywood Jeffires is penalized for a face mask infraction, which moves the ball to the Oilers' 20. After a pair of Kenneth Davis runs net six yards, K Steve Christie kicks a 32-yard field goal to win the game at 3:06 of OT.

November 6, 1994 - PITTSBURGH 12, at Houston 9: Steelers win the toss. Both teams exchange five punts before the Oilers gain possession on their 12-yard line with 4:30 left in the extra period. On the first play from scrimmage, RB Gary Brown scoots up the middle for 8 yards before being hit by CB Rod Woodson. He fumbles and the Steelers take over at the Oilers 22-yard line. Two plays later, K Gary Anderson hits from 40 yards out for the winning score at 3:36 of OT.

October 8, 1995 - at MINNESOTA 23, Houston 17: Vikings win the toss. The Vikings move the ball to their 38-yard line but are forced to punt. Minnesota P Mike Saxon then pins the Oilers in at their 8-yard line with a 54-yard boot. On his third carry of overtime, RB Rodney Thomas scampers 27 yards to give the Oilers a first down at their 35. QB Will Furrer, who replaced Chris Chandler after he injured his shoulder while being sacked on the Oilers' last offensive series in the fourth quarter, is intercepted on his second pass attempt by CB Dewayne Washington (25-yard return). RB Robert Smith takes his third consecutive carry of OT 20 yards for the winning score with 7:10 gone in the extra stanza.

October 6, 1996 - HOUSTON 30, at Cincinnati 27: Bengals win the toss. The Bengals go three-and-out and are forced to punt, giving the Oilers the ball inside their own 20-yard line. On second down at the Oilers' 16-yard line, QB Chris Chandler connects with WR Willie Davis on a 37-yard pass to move into Cincinnati territory. Six plays later, K Al Del Greco hits from 49 yards out for the winning score at 4:22 of OT.

August 31, 1997 - at TENNESSEE 24, Oakland 21: Oilers win the toss. Oilers go three-and-out and are forced to punt, giving the Raiders the ball at their own 33-yard line. The Raiders also go three-and-out and punt the ball to the Oilers. Tennessee takes over the ball at its own 35-yard line. On second-and-eight, QB Steve McNair connects with Frank Wycheck for 21 yards to the Raiders 42-yard line. Again on second down, McNair finds Wycheck, this time for 10 yards to the Raiders 32-yard line. On the next play, McNair scrambles for an 11-yard gain. RB Eddie George gains six yards before Al Del Greco hits the game-winner from 33 yards away with 8:03 left on the clock in overtime. The win is the Oilers first since relocating to Tennessee from Houston.

September 7, 1997 - at MIAMI 16, Tennessee 13: Dolphins win the toss. The Oilers kick to Dolphin return man Irving Spikes, who returns the kickoff 48 yards to the Oilers 45-yard line. On second down, Dan Marino hits RB Bernie Parmalee for a 16-yard gain. Again on second down, Marino connects with Fred Barnett for a 9-yard gain. On the play, Oiler DB Tomur Barnes was flagged for an unnecessary roughness penalty which moved the ball to the Oilers 11-yard line. On the next play, Olindo Mare knocks home a 29-yard field goal with 12:45 remaining in overtime.

September 10, 2000 - at TENNESSEE 17, Kansas City 14: Titans win the toss. The Chiefs kick to Derrick Mason, who returns the kick 28 yards to the Tennessee 29-yard line. A face mask penalty moves the ball to the 34-yard line. On third-and-eight, QB Neil O'Donnell passes to Kevin Dyson for 27 yards. A 26-yard pass to Frank Wycheck on the next play is negated by a holding penalty. Eddie George then rushes 29 yards to the Kansas City 18-yard line. On the next play, Al Del Greco kicks a 36-yard field goal with 12:02 remaining in overtime.

October 14, 2001 - at TENNESSEE 31, Tampa Bay 28: Buccaneers win the toss. Tennessee's defense forces a punt. Tampa Bay kicks to Joe Walker, who returns the kick eight yards to Tampa Bay's 46. Steve McNair passes to Drew Bennett for 14 yards. Eddie George rushes for one yard. McNair pass is incomplete to Kevin Dyson. George rushes up middle for minus one yard. Joe Nedney kicks a 49-yard field goal with 13:08 remaining in overtime.

September 22, 2002 - CLEVELAND 31, at Tennessee 28: Browns win the toss. Joe Nedney kicks ball into end zone for touchback. Jamel White rushes for six yards to Cleveland 26. Tim Couch passes to Jamel White for -1 yard to Cleveland 25. Couch passes for 10 yards to Quincy Morgan to Cleveland 35. White rushes off-tackle for 12 yards to Cleveland 47. Couch passes to Andre Davis for 31 yards to Tennessee 22. White rushes off tackle for five yards, then off left guard for two yards to Tennessee 15. Phil Dawson kicks a 33-yard field goal with 10:51 remaining in overtime.

December 1, 2002 - TENNESSEE 32, at N.Y. Giants 29: Giants win toss. Joe Nedney kicks off to Delvin Joyce, who returns the kickoff 38 yards to the New York 40. Kerry Collins passes to Ron Dixon for 14 yards to Tennessee 46. Tiki Barber rushes around the left side for two yards to Tennessee 44. Collins passes for 12 yards to Tennessee 32, but offensive pass interference is called on Amani Toomer, placing ball at New York 46. Collins passes incomplete to Barber. Collins sacked by Carlos Hall at New York 46. Matt Allen punts 34 yards to Tennessee 20. Steve McNair passes for 12 yards to Drew Bennett to Tennessee 32. McNair passes incomplete to Derrick Mason. McNair passes 23 yards to John Simon to New York 45. McNair passes 12 yards to Mason to New York 33. Robert Holcombe runs off right guard for 14 yards to New York 19. Holcombe rushes off left guard for minus 1 yard. Joe Nedney kicks 38-yard field goal with 10:00 remaining in overtime.

***January 11, 2003 - at TENNESSEE 34, Pittsburgh 31: Titans win the toss. Jeff Reed kicks off to John Simon, who returns kickoff 21 yards to Tennessee 31. Steve McNair passes incomplete to Robert Holcombe. McNair passes for 31 yards to Justin McCareins to Pittsburgh 38. McNair passes for 22 yards to Justin McCareins to Pittsburgh 16. Holcombe rushes up the middle for three yards to Pittsburgh 13. Joe Nedney connects on 31-yard field goal, but Pittsburgh calls timeout just before ball is snapped, so play does not count. Nedney then misses 31-yard field goal wide-right, but Dewayne Washington is flagged for roughing the kicker. Nedney makes good on 26-yard field goal with 12:49 remaining in overtime.

November 14, 2004 - CHICAGO 19, at Tennessee 17: Bears win the toss and control the ball at their own 26-yard line. They advance to the Chicago 48 before punting to the Tennessee 9. Billy Volek, who started at quarterback for an injured Steve McNair (sternum), throws an incomplete pass and then is sacked for a four-yard loss. On third down, Volek is sacked in the end zone by Adewale Ogunleye and fumbles. The ball is recovered in the end zone by Titans right tackle Fred Miller, who is tackled in the end zone for a safety. It is the first overtime game to end in a safety since Nov. 5, 1989, when Minnesota beat the L.A. Rams, 23-21.

December 10, 2006 - TENNESSEE 26, at Houston 20: Titans win the toss. Kris Brown kicks off to Pacman Jones, who returns it 36 yards to Tennessee's 43. Travis Henry rushes for one yard to Tennessee 44. Vince Young passes incomplete to Drew Bennett, but Houston is penalized for defensive holding, giving Titans a first down at the Tennessee 49. Chris Brown rushes up the middle for 16 yards to Houston's 35-yard line. Chris Brown is stopped for no gain, but Tennessee is penalized for offensive holding, moving ball to Houston's 45. Chris Brown rushes for five yards to Houston's 40. Vince Young passes to Ahmard Hall for one yard to Houston's 39. On 3rd-and-14, Vince Young drops back, then scrambles up the middle 39 yards for the game-winning touchdown with 11:24 remaining in overtime.

December 9, 2007 – SAN DIEGO 23, at Tennessee 17: Chargers win the toss. Rob Bironas kicks off into end zone for touchback. Chargers drive to their own 47-yard line. M. Scifres punts 51 yards to Tennessee 2. LenDale White carries for 3 and 5 yards, but an incompletion on third down forces a punt. Craig Hentrich punts 57 yards to San Diego 38. After consecutive Tomlinson carries, Rivers passes for 11 yards to Antonio Gates to Tennessee 31. Tomlinson runs three yards to Tennessee 28. Rivers passes for 12 yards to Vincent Jackson to Tennessee 16. Tomlinson runs for gamewinning 16-yard touchdown with 7:35 remaining in overtime.

November 2, 2008 – at TENNESSEE 19, Green Bay 16: Tennessee wins the toss. Mason Crosby kicks off to Chris Carr, who returns the kickoff 23 yards to the Tennessee 22. On third-and-six from the Tennessee 26, Kerry Collins passes to Chris Johnson for 16 yards. Johnson then gains 14 yards on a carry. On third-and-four from the Green Bay 38, LenDale White rushes

OVERTIME HISTORY

for seven yards. After consecutive rushes by Johnson of five and three yards to the Green Bay 23, Rob Bironas kicks a game-winning 41-yard field goal on third down.

September 9, 2009 – at PITTSBURGH 13, Tennessee 10: Pittsburgh wins the toss. Rob Bironas kicks off to Stefan Logan, who returns the kick to the 24-yard line. The Steelers pick up first downs on an 11-yard reception by Hines Ward and a two-yard run by Mewelde Moore. On third-and-one at the Tennessee 48-yard line, quarterback Ben Roethlisberger completes an 11-yard pass to Santonio Holmes. From the Tennessee 37, Roethlisberger finds Mike Wallace for a 22-yard reception. Jeff Reed makes a 33-yard field goal to win the game with 10:28 on the clock.

December 20, 2009 – at TENNESSEE 27, Miami 24: Miami wins the toss. After a 23-yard kickoff return by Ted Ginn, quarterback Chad Henne finds fullback Lousaka Polite for a four-yard completion. A pass attempt on second down falls incomplete. On third-and-six from the Miami 27, Henne's pass intended for Davone Bess is intercepted by Titans safety Michael Griffin at the Miami 45. A three-yard return is followed by a 15-yard unnecessary roughness penalty on Miami receiver Greg Camarillo. After three running plays by the Titans netting minus-one yard, Rob Bironas kicks a 46-yard field goal to win the game.

November 21, 2010 – WASHINGTON 19, at Tennessee 16: Tennessee wins the toss. Graham Gano kicks off to Marc Mariani, who returns the ball 30 yards to the 33-yard line. After a 15-yard run by Chris Johnson, Johnson is stopped for no gain, and Rusty Smith throws two incomplete passes. Brett Kern punts to Brandon Banks, who calls for fair catch at the 13-yard line. Donovan McNabb completes a 26-yard pass to Chris Cooley. On second-and-22 from the 27, McNabb is intercepted by Alterraun Verner. However, the pass is ruled incomplete after a replay review, and an unnecessary roughness penalty on Tennessee's Jason Babin is enforced, providing a first down at the 42. A roughing the passer penalty is called on Will Witherspoon. McNabb completes a 10-yard pass to Santana Moss. On second-and-nine from the Tennessee 30, Verner is called for illegal contact. Four plays later, Gano wins the game on a 43-yard field goal with 8:17 remaining in overtime.

September 23, 2012 – at TENNESSEE 44, Detroit 41: Tennessee wins the coin toss in the franchise's first overtime under the modified overtime format. From the 20-yard line, Jake Locker completes a 24-yard pass to tight end Craig Stevens. On third-and-16 from the Tennessee 38-yard line, a defensive holding penalty gives the Titans another first down. Another 24-yard reception by Stevens was reversed upon replay review, but an unnecessary roughness penalty against Detroit on the same play put the ball at Detroit's 29-yard line. After receptions of 13 and seven yards by Damian Williams, Rob Bironas makes a 26-yard field goal. On Detroit's ensuing possession, Shaun Hill completes passes of 17 yards to tight end Brandon Pettigrew and 26 yards to receiver Calvin Johnson. A nine-yard run by Joique Bell resulted in a first down at the Tennessee 16-yard line. But on fourth-and-one from the seven-yard line, Hill was stuffed for a one-yard loss on a quarterback sneak.

October 28, 2012 – INDIANAPOLIS 19, at Tennessee 13: Indianapolis wins the toss. After a touchback on Rob Bironas' kickoff, Colts running back Donald Brown takes a handoff on six consecutive plays (first carry nullified by a Titans penalty), gaining 35 total yards. Andrew Luck then completes a 20-yard pass to wide receiver Reggie Wayne. Finally, on second-and-10 from the Tennessee 16-yard line, Luck completes a short pass to running back Vick Ballard, who dives to the front left pylon for a touchdown. A replay review upholds the ruling on the field.

September 15, 2013 – at HOUSTON 30, Tennessee 24: Houston wins the toss. Keshawn Martin returns Rob Bironas' kickoff to the Houston 22-yard-line, followed by an 18-yard completion from Matt Schaub to tight end Garrett Graham. Arian Foster rushes for five yards and 16 yards on consecutive carries, and Ben Tate carries for 13 yards on the following play. Three plays later, Schaub finds rookie receiver DeAndre Hopkins for a 26-yard pass, setting up first-and-goal on the one-yard line. On third down, Schaub and Hopkins connect again, this time for the game-winning, three-yard touchdown pass. A replay review upholds the touchdown call.

December 15, 2013 – ARIZONA 37, at Tennessee 34: After the Titans score 17 points in the final four minutes of regulation to force overtime, they win the coin toss to begin overtime. On the second play from scrimmage in the extra period, Ryan Fitzpatrick completes a 33-yard pass to receiver Nate Washington. However, on the next play, Fitzpatrick's pass is intercepted by cornerback Antoine Cason at the Arizona 30-yard line. The Cardinals then drive 31 yards, including 22 total rushing yards by Rashard Mendenhall and a nine-yard pass from Carson Palmer to tight end Jim Dray. On third-and-12 from the 33-yard line, Jay Feely makes the game-winning, 41-yard field goal.

November 8, 2015 – TENNESSEE 34, at New Orleans 28: Tennessee wins the coin toss. From the 20-yard line, Marcus Mariota completes a 14-yard pass to Dorial Green-Beckham, which is followed by a 15-yard run by Antonio Andrews. Mariota connects with tight end Craig Stevens for a 24-yard gain, and then, on third-and-two from the 17-yard line, Green-Beckham records a nine-yard catch. On second-and-goal from the five-yard line, Mariota finds tight end Anthony Fasano in the end zone for the franchise's first game-winning touchdown pass in overtime.

October 22, 2017 – TENNESSEE 12, at Cleveland 9: The Browns win the coin toss and Cleveland goes three-and-out on their first possesssion. The Titans take over at their own 36-yard line and pick up a first down before punting. The Tennessee defense forces another three-and-out punctuated by a 12-yard sack of Cody Kessler by Brian Orakpo and Derrick Morgan on third-and-eight. Marcus Mariota connects with Rishard Matthews for an eight-yard gain on third-and-three setting up Ryan Succop's 47-yard gamewinning field goal just after the two-minute warning.

- * AFL Championship Game
- ** Wild Card Playoff Game
- *** AFC Divisional Playoff Game

HOTTEST/COLDEST GAMES

FIVE HOTTEST GAMES

DATE	OPPONENT	SCORE	WEATHER
9/11/83	at L.A. Raiders	6-20 (L)	96°, clear
9/9/90	at Atlanta	27-47 (L)	94°, partly cloudy
10/7/62	BUFFALO	17-14 (W)	93°, showers
9/14/65	N.Y. JETS	27-21 (W)	93°, sunny
10/6/63	at Kansas City	7-28 (L)	92°, sunny

13 COLDEST GAMES

DATE	OPPONENT	SCORE	WEATHER
12/18/16	at Kansas City	19-17 (W)	1°, clear (-9° wind chill)
*1/10/04	at New England	14-17 (L)	4°, clear (-10° wind chill)
12/11/77	at Cleveland	19-15 (W)	7°, clear (-7° wind chill)
12/17/89	at Cincinnati	7-61 (L)	9°, overcast (0° wind chill)
12/8/13	at Denver	28-51 (L)	18°, clear (11° wind chill)
12/26/10	at Kansas City	14-34 (L)	19°, cloudy (10° wind chill)
12/17/00	at Cleveland	24-0 (W)	20°, snow (-10° wind chill)
12/14/80	at Green Bay	22-3 (W)	20°, clear (9° wind chill)
*1/6/80	at Pittsburgh	13-27 (L)	22°, part. cloudy (12° wind chill)
12/15/85	at Cleveland	21-28 (L)	22°, overcast (-7° wind chill)
12/18/88	at Cleveland	23-28 (L)	22°, overcast (0° wind chill)
12/16/07	at Kansas City	26-17 (W)	22°, clear (14° wind chill)
12/31/17	vs. Jacksonville	15-10 (W)	23°, clear, (16° wind chill)
* Playoff g	ame		

ALL-TIME OFFENSIVE YARDS AND RANKINGS

Year	Total Plays	First Downs	Rush Yards (Rank)	Net Pass Yards (Rank)	Total Yards (Rank)	Total Points
1960	930	262	1,565 (3)	3,371 (1)	4,936 (1)	379
1961	964	293	1,896 (2)	4,392 (1)	6,288 (1)	513
1962	943	266	1,742 (4)	3,229 (2)	4,971 (2)	387
1963	870	254	1,210 (7)	3,222 (1)	4,432 (4)	302
1964	942	284	1,347 (7)	3,527 (2)	4,874 (4)	310
1965	905	227	1,178 (7)	2,813 (2)	3,991 (5)	298
1966	926	246	1,515 (5)	2,897 (4)	4,412 (7)	335
1967	828	207	2,122 (1)	1,381 (9)	3,503 (8)	258
1968	905	240	1,804 (4)	2,548 (4)	4,352 (5)	303
1969	965	256	1,706 (5)	2,825 (2)	4,531 (4)	278
1970	922	232	1,556 (19)	2,506 (7)	4,062 (10)	217
1971	815	201	1,106 (26)	2,409 (6)	3,515 (22)	251
1972	817	183	1,518 (23)	1,673 (23)	3,191 (26)	164
1973	840	193	1,388 (26)	1,919 (16)	3,307 (24)	199
1974	817	200	1,361 (26)	1,977 (20)	3,338 (24)	236
1975	900	234	2,068 (12)	1,869 (23)	3,937 (19)	293
1976	878	199	1,498 (27)	2,072 (15)	3,570 (24)	222
1977	879	228	1,989 (14)	1,875 (17)	3,864 (18)	299
1978	993	276	2,476 (6)	2,338 (18)	4,814 (16)	283
1979	1,034	268	2,571 (4)	2,256 (25)	4,827 (22)	362
1980	1,063	329	2,635 (2)	3,007 (17)	5,642 (4)	295
1981	947	241	1,734 (23)	2,777 (23)	4,511 (27)	281
1982	551	138	799 (26)	1,574 (19)	2,373 (28)	136
1983	1,033	295	1,998 (18)	2,902 (23)	4,900 (24)	288
1984	969	284	1,656 (23)	3,228 (17)	4,884 (23)	240
1985	998	270	1,570 (25)	3,082 (19)	4,652 (24)	284
1986	1,089	299	1,700 (19)	3,449 (13)	5,149 (16)	274
1987	998	294	1,923 (14)	3,300 (7)	5,223 (8)	345
1988	1,010	308	2,249 (4t)	2,956 (22)	5,205 (14)	424
1989	1,028	327	1,928 (12)	3,499 (10)	5,427 (9)	365
1990	1,006	376	1,417 (24)	4,805 (1)	6,222 (1)	405
1991	1,022	353	1,366 (23)	4,621 (1)	5,987 (2)	386
1992	958	339	1,626 (18)	4,029 (1)	5,655 (3)	352
1993	1,066	330	1,792 (12)	3,866 (3)	5,658 (3)	368
1994	1,036	278	1,682 (12)	2,799 (25)	4,481 (26)	226
1995	1,046	295	1,664 (18)	3,241 (19)	4,905 (23)	348
1996	972	287	1,950 (6)	3,098 (21)	5,048 (18)	345
1997	993	288	2,414 (3)	2,505 (29)	4,919 (18)	333
1998	1,016	308	1,970 (9)	3,291 (15)	5,261 (9)	330
1999	1,011	294	1,811 (13)	3,479 (13t)	5,290 (13)	392
2000	1,036	299	2,084 (7)	3,266 (16)	5,350 (14)	346
2001 2002	1,026 1,032	288 312	1,794 (12)	3,558 (8t)	5,352 (8) 5,272 (17)	336 367
2002	1,032	312	1,952 (11) 1,623 (26)	3,320 (20) 3,878 (5)	5,272 (17) 5,501 (8)	435
2003	1,013	308	1,871 (14)	3,616 (10)	5,487 (11)	344
2004	1,033	279	1,525 (23)	3,597 (9)	5,122 (17)	299
2006	945	261	2,214 (5)	2,596 (30)	4,810 (27)	324
2007	1,037	306	2,109 (5)	2,878 (27)	4,987 (21)	301
2007	973	268	2,109 (3)	2,819 (27)	5,018 (21)	375
2009	990	288	2,592 (2)	3,031 (23)	5,623 (12)	354
2010	907	252	1,727 (17)	3,107 (25)	4,834 (27)	356
2011	984	281	1,438 (31)	3,923 (12)	5,361 (17)	325
2012	957	260	1,687 (21)	3,323 (22)	5,010 (26)	330
2012	1,032	311	1,894 (14)	3,496 (21)	5,390 (22)	362
2014	919	258	1,447 (26)	3,412 (22)	4,859 (29)	254
2015	976	298	1,485 (25)	3,503 (25t)	4,988 (30)	299
2016	1,008	322	2,187 (3)	3,541 (25)	5,728 (11)	381
2017	974	290	1,833 (15)	3,191 (23)	5,024 (23)	334
			, (/	, - ()	,	

ALL-TIME DEFENSIVE YARDS AND RANKINGS

Year	Total Plays	First Downs	Rush Yards (Rank)	Net Pass Yards (Rank)	Total Yards (Rank)	Total Points
1960	995	282	1,027 (2)	3,874 (8)	4,901 (6)	285
1961	899	235	1,634 (6)	2,391 (2)	4,025 (2)	242
1962	880	217	1,569 (3)	2,561 (2)	4,130 (2)	270
1963	873	256	1,710 (7)	2,606 (3)	4,316 (6)	372
1964	896	267	1,961 (7)	3,280 (6)	5,241 (8)	355
1965	946	271	2,683 (8)	2,470 (2)	5,153 (8)	429
1966	881	244	1,833 (7)	3,162 (8)	4,995 (9)	396
1967	910	233	1,637 (7)	2,418 (3)	4,055 (4)	199
1968	854	198	1,704 (4)	1,671 (1)	3,375 (1)	248
1969	833	183	1,556 (5)	2,217 (2)	3,773 (2)	279
1970	840	227	1,793 (17)	2,605 (24)	4,398 (25)	352
1971	880	237	1,723 (11)	2,072 (10)	3,795 (9)	330
1972	894	263	2,591 (25)	2,143 (11)	4,734 (23)	380
1973	929	274	2,410 (23)	2,237 (20)	4,647 (24)	447
1974	919	268	2,050 (19)	2,375 (20)	4,425 (22)	282
1975	952	264	1,680 (3)	2,457 (17)	4,137 (11)	226
1976	935	226	2,072 (16)	1,915 (8)	3,987 (10)	273
1977	933	247	1,815 (10)	2,142 (20)	3,957 (14)	230
1978	1,021	292	2,072 (9)	2,842 (24)	4,914 (17t)	298
1979	1,038	304	2,225 (17)	2,765 (14)	4,990 (13)	331
1980	932	259	1,811 (8)	2,801 (4)	4,612 (5)	251
1981	1,084	325	2,411 (24)	3,315 (17)	5,726 (24)	355
1982	613	187	1,225 (23)	2,213 (25)	3,438 (28)	245
1983	1,031	332	2,787 (28)	2,845 (4)	5,632 (22)	460
1984	1,075	345	2,789 (28)	3,179 (11)	5,968 (27)	437
1985	1,091	356	2,814 (28)	3,341 (18)	6,155 (27)	412
1986	1,054	285	2,035 (20)	2,999 (8)	5,034 (13)	329
1987	976	287	1,848 (17)	3,145 (17)	4,993 (17)	349
1988	985	304	1,592 (4)	3,266 (13)	4,858 (8)	365
1989	940	314	1,669 (9)	3,542 (17)	5,211 (13)	412
1990	890	279	1,575 (8)	3,060 (14)	4,635 (11)	307
1991	984	280	1,540 (6)	3,208 (14)	4,748 (9)	251
1992	907	254	1,634 (9)	2,577 (3)	4,211 (3)	258
1993	1,003	289	1,273 (1)	3,601 (23)	4,874 (14)	238
1994	971	275	2,120 (28)	2,795 (2)	4,915 (9)	352
1995	983	267	1,526 (8)	3,125 (3)	4,651 (5)	324
1996	956	271	1,385 (2)	3,225 (13)	4,610 (6)	319
1997	992	292	1,573 (4)	3,658 (27)	5,231 (22)	310
1998	955	279	1,610 (9t)	3,511 (20)	5,121 (16)	320
1999	994	300	1,550 (10)	3,695 (25)	5,245 (17)	324
2000	908	215	1,390 (3)	2,423 (1)	3,813 (1)	191
2001	996	300	1,431 (5)	4,084 (31)	5,515 (25)	388
2002	974	297	1,424 (2)	3,540 (25)	4,964 (10)	324
2003	926	275	1,295 (1)	3,606 (30)	4,901 (12)	324
2004	977	318	1,917 (18)	3,807 (26)	5,724 (27)	439
2005	960	294	1,894 (22)	3,216 (17)	5,110 (19)	421
2006	1,062	329	2,313 (30)	3,602 (27)	5,915 (32)	400
2007	978	268	1,478 (5)	3,187 (10)	4,665 (5)	297
2008	1,022	276	1,502 (6)	3,196 (9)	4,698 (7)	234
2009	1,038	323	1,711 (10t)	4,139 (31)	5,850 (28)	402
2010	1,139	356	1,851 (20)	4,032 (29)	5,883 (26)	339
2011	1,080	324	2,053 (24)	3,629 (14)	5,682 (T-18)	317
2012	1,086	358	2,035 (24)	3,964 (26)	5,999 (27)	471
2013	1,027	329	1,795 (20)	3,612 (11)	5,407 (14)	381
2014	1,099	357	2,195 (31)	3,773 (15)	5,968 (27)	438
2015	1,003	317	1,797 (18)	3,678 (7)	5,475 (12)	423
2016	1,031	324	1,413 (2)	4,307 (30)	5,720 (20)	378
2017	1,046	323	1,420 (4)	3,828 (25)	5,248 (13)	356

2017 ATTENDANCE

2017 PRESEASON

Home

Carolina Panthers 61,159 Chicago Bears 61,868 Total: 123,027

<u>Away</u>

@ New York Jets 77.562 @ Kansas City Chiefs 60,213 Total: 137,775

2017 REGULAR SEASON

Home

Oakland Raiders 69,089 Seattle Seahawks 69,127 Indianapolis Colts 63,888 **Baltimore Ravens** 67,322 67,432 Cincinnati Bengals Houston Texans 62,758 Los Angeles Rams 60,097 Jacksonville Jaguars 65,501 Regular Season Total: 525,214 Regular Season Average: 65,652

<u>Away</u>	
@ Jacksonville Jaguars	61,709
@ Houston Texans	71,804
@ Miami Dolphins	65,135
@ Cleveland Browns	59,061
@ Pittsburgh Steelers	60,703
@ Indianapolis Colts	62,207
@ Arizona Cardinals	64,153
@ San Francisco 49ers	70,133
Regular Season Total:	514,905
Regular Season Average:	64,363

2017 POSTSEASON

<u>Away</u>

@ Kansas City Chiefs 73,319 @ New England Patriots 65,878 Postseason Total: 139,197 Postseason Average: 69,599

Total Attendance (22 games) – 1,440,118 Average – 65,460 Regular Season Total (16 games) - 1,040,119 Average - 65,007 Nissan Stadium Game Totals (10 games) - 648,241 . Average - 64,824



ATTENDANCE RECORDS

Total Combined Regular Season

1,115,265 (2010 – 16 games) 1,098,921 (2007 – 16 games) 1,097,073 (2006 - 16 games) 1,097,039 (2000 - 16 games) 1,096,866 (2014 - 16 games) 1,089,472 (2001 - 16 games) 1,088,061 (2008 - 16 games) 1,087,279 (2003 - 16 games) 1,086,095 (2009 - 16 games) 1,077,697 (2011 - 16 games) 1,070,701 (2012 - 16 games) 1,059,178 (2005 – 16 games) 1,057,807 (2013 - 16 games) 1,051,730 (2004 - 16 games) 1,050,989 (2002 - 16 games) 1,045,359 (2015 – 16 games) 1,040,119 (2017 – 16 games) 1,016,507 (2016 - 16 games)

Total Home Regular Season

553,192 (2005 - 8 games) 553,144 (2006-2014, 8 games per season) 551,210 (2004 - 8 games) 550,472 (2003 - 8 games) 550,437 (2002 - 8 games) 550,393 (2001 - 8 games) 547,524 (2000 - 8 games) 528,890 (1999 - 8 games) 525,214 (2017 - 8 games) 517,273 (2016 - 8 games) 498,435 (2015 - 8 games) 482,726 (1991 - 8 games)

Regular Season Home Game

69,149 - eight games in 2005

Away Game

90,616 (at Dallas, 2010) 88,550 (at Washington, 2006)

Postseason Game

80,023 (at Buffalo, 1989)

Largest Nissan Stadium Attendance

69,149 - eight games in 2005

Largest Vanderbilt Stadium Attendance

41,121 (vs. Minnesota, 1998)

Largest Liberty Bowl Att. (Memphis)

50,677 (vs. Pittsburgh, 1997)

Largest Astrodome Att. (Houston)

64,934 (vs. Pittsburgh, 1992) 64,184 (vs. Kansas City, 1994)**

Largest Rice Stadium Att. (Houston)

52,580 (vs. N.Y. Jets, 1965) 36,375 (vs. Oakland, 1967)

Largest Jeppesen Stadium Att. (Houston)

37,981 (vs. Dallas Texans, 1962)* 37,854 (vs. San Diego, 1961)

*AFC Wild Card Game

**AFC Divisional Playoff

***AFL Championship Game

ALL-TIME ATTENDANCE TOTALS

	YEARLY TOTALS			HOME TOTALS				AWAY TOTALS			
Year	Attendance	Games	Average	Year	Attendance	Games	Average	Year	Attendance	Games	Average
1960	272,940	14	19,496	1960	140,136	7	20,019	1960	132,804	7	18,972
1961	316,379	14	22,599	1961	195,024	7	27,861	1961	121,355	7	17,336
1962	295,108	14	21,079	1962	200,285	7	28,612	1962	94,823	7	13,546
1963	337,235	14	24,088	1963	163,372	7	23,339	1963	173,863	7	24,838
1964	327,284	14	23,377	1964	141,777	7	20,254	1964	185,507	7	26,501
1965	450,249	14	32,161	1965	240,857	7	34,408	1965	209,392	7	29,913
1966	411,555	14	29,397	1966	177,896	7	25,414	1966	233,659	7	33,380
1967	447,385	14	31,956	1967	185,129	7	26,447	1967	262,256	7	37,465
1968	569,255	14	40,661	1968	283,383	7	40,483	1968	285,872	7	40,839
1969	599,862	14	42,847	1969	309,420	7	44,203	<u>1969</u>	290,442	7	41,492
1970	659,432	14	47,102	1970	294,425	7	42,061	1970	365,007	7	52,144
1971	658,611	14	47,044	1971	289,954	7	41,422	1971	368,657	7	52,665
1972	684,790	14	48,914	1972 1973	285,851	7 7	40,836	1972 1973	398,939	7 7	56,991
1973 1974	593,244 614,609	14 14	42,375 43,901	1973	219,386 237,403	7 7	31,341 33,915	1973	373,858 377,206	7 7	53,408 53,887
1974	718,775	14	51,341	1974	336,458	7 7	48,065	1974	382,317	7 7	54,617
1975	713,217	14	50,944	1975	331,895	7	47,414	1975	381,322	7	54,475
1977	713,217	14	51,524	1977	345,820	7	49,403	1977	375,514	7	53,645
1978	872,727	16	54,545	1978	411,652	8	51,457	1978	461,075	8	57,634
1979	855,514	16	53,470	1979	396.580	8	49,573	1979	458,934	8	57,367
1980	898,625	16	56,164	1980	398,699	8	49,837	1980	499,926	8	62,491
1981	845,112	16	52,280	1981	355,259	8	44,407	1981	489,853	8	61,232
1982	402,513	9	44,724	1982	200,340	5	40,068	1982	202,173	4	50,543
1983	707,215	16	44,201	1983	321,440	8	40,180	1983	385,775	8	48,222
1984	707,644	16	44,228	1984	323,533	8	40,442	1984	384,111	8	48,014
1985	734,041	16	45,878	1985	329,445	8	41,181	1985	404,596	8	50,575
1986	693,294	16	43,331	1986	303,786	8	37,973	1986	389,508	8	48,689
1987	685,703	15	45,714	1987	259,875	7	37,125	1987	425,828	8	53,229
1988	845,396	16	52,838	1988	365,981	8	45,748	1988	479,415	8	59,927
1989	889,424	16	55,589	1989	451,027	8	56,378	1989	438,397	8	54,800
1990	917,819	16	57,364	1990	449,275	8	56,159	1990	468,544	8	58,568
1991	921,346	16	57,584	1991	482,726	8	60,341	1991	438,620	8	54,828
1992	965,366	16	60,335	1992	479,428	8	59,928	1992	485,938	8	60,743
1993	944,071	16	59,004	1993	452,522	8	56,565	1993	491,549	8	61,444
1994	822,738	16	51,421	1994	353,514	8	44,189	1994	469,224	8	58,653
1995	764,253	16	47,766	1995	288,860	8	36,108	1995	475,393	8	59,424
1996	604,633	16	37,790	1996	254,600	8	31,825	1996	350,033	8	43,754
1997	683,765	16	42,735	1997	224,757	8	28,095	1997	459,008	8	57,376
1998	791,806 1,017,727	16 16	49,487	1998 1999	299,555 528,890	8	37,444 66 111	1998	492,251 488,837	8 8	61,531 61,105
1999 2000	1,017,727	<u>16</u> 16	63,608	2000	547,524	8	66,111	<u>1999</u> 2000			68,689
2000	1,097,039 1,089,472	16	68,565 68,092	2000	550,393	8 8	68,441 68,799	2000	549,515 539,079	8 8	67,385
2001	1,050,989	16	65,687	2001	550,437	8	68,805	2001	500,552	8	62,569
2003	1,087,279	16	67,955	2002	550,472	8	68,809	2002	536,807	8	67,101
2004	1,051,730	16	65,733	2004	551,210	8	68,901	2004	500,520	8	62,565
2005	1,059,178	16	66,199	2005	553,192	8	69,149	2005	505,986	8	63,248
2006	1,097,073	16	68,567	2006	553,144	8	69,143	2006	543,929	8	67,991
2007	1,098,921	16	68,683	2007	553,144	8	69,143	2007	545,777	8	68,222
2008	1,088,061	16	68,004	2008	553,144	8	69,143	2008	534,917	8	66,865
2009	1,086,095	16	67,881	2009	553,144	8	69,143	2009	532,951	8	66,619
2010	1,115,265	16	69,704	2010	553,144	8	69,143	2010	562,121	8	70,265
2011	1,077,697	16	67,356	2011	553,144	8	69,143	2011	524,553	8	65,569
2012	1,070,701	16	66,919	2012	553,144	8	69,143	2012	517,557	8	64,695
2013	1,057,807	16	66,113	2013	553,144	8	69,143	2013	504,663	8	63,083
2014	1,096,866	16	68,554	2014	553,144	8	69,143	2014	543,722	8	67,965
2015	1,045,359	16	65,335	2015	498,435	8	62,304	2015	546,924	8	68,366
2016	1,016,507	16	63,532	2016	517,273	8	63,532	2016	499,234	8	62,404
2017	1,040,119	16	65,007	2017	525,214	8	65,652	2017	514,905	8	64,363
Totals	46,388,154	884	52,475	Totals	22,232,661	442	50,300	Totals	24,155,493	442	54,650



PLAYOFF HISTORY

FRANCHISE PLAYOFF GAME HISTORY

SEASON/DATE	DAY	ROUND	OPPONENT	SITE	RESULT	SCC TITANS	ORE OPP.
		ome, 4-3 road, First Plac			- KLOOL!		<u> </u>
01/01/61	Sunday	AFL Championship	LA CHARGERS	Houston (Jeppesen Stadium)	W	24	16
1961 (10-3-1 regul 12/24/61	ar season, 6-1 Sunday	home, 4-2-1 road, First AFL Championship	Place AFL East, Hea at San Diego	d Coaches 5 games Lou Rymkus, 9 g San Diego (Balboa Stadium)	james Wall W	l y Lemm) 10	3
	•		· ·	oach Frank "Pop" Ivy) Houston (Jeppesen Stadium)	L (2 OT)	17	20
	•	nome, 4-2-1 road, First P AFL Championship		, ,,	L L	7	40
	•			Head Coach Wally Lemm) Oakland (Alameda County Coliseum)	L	7	56
1978 (10-6 regular 12/24/78	•			lead Coach O.A. "Bum" Phillips) Miami (Orange Bowl)	W	17	9
12/31/78	Sunday	Divisional	at New England	New England (Schaefer Stadium)	W	31	14
01/07/79	Sunday	Conference	at Pittsburgh	Pittsburgh (Three Rivers Stadium)	L	5	34
1979 (11-5 regular 12/23/79	season, 6-2 h	ome, 5-3 road, Second F Wild Card	Place AFC Central, H	ead Coach O.A. "Bum" Phillips) Houston (Astrodome)	W	13	7
12/29/79	Saturday	Divisional	at San Diego	San Diego (San Diego Stadium)	W	17	14
01/06/80	Sunday	Conference	at Pittsburgh	Pittsburgh (Three Rivers Stadium)	L	13	27
1980 (11-5 regular 12/28/80	season, 6-2 h	ome, 5-3 road, Tied First Wild Card	t Place AFC Central, at Oakland	Head Coach O.A. "Bum" Phillips) Oakland (Alameda County Coliseum)	L	7	27
1987 (9-6 regular s	season, 5-2 ho Sunday	me, 4-4 road, Second Pl Wild Card	ace AFC Central, He	ead Coach Jerry Glanville) Houston (Astrodome)	W (OT)	23	20
01/10/88	Sunday	Divisional	at Denver	Denver (Mile High Stadium)	L	10	34
1988 (10-6 regular	season, 7-1 h	ome, 3-5 road, Tied Sec	ond Place AFC Cent	ral, Head Coach Jerry Glanville)			
12/24/88	Saturday	Wild Card	at Cleveland	Cleveland (Cleveland Stadium)	W	24	23
01/01/89	Sunday	Divisional	at Buffalo	Buffalo (Rich Stadium)	L	10	17
12/31/89	Sunday	Wild Card	PITTSBURGH	Al, Head Coach Jerry Glanville) Houston (Astrodome)	L (OT)	23	26
01/06/91	Sunday	Wild Card	at Cincinnati	Head Coach Jack Pardee) Cincinnati (Riverfront Stadium)	L	14	41
1991 (11-5 regular 12/29/91	season, 7-1 he Sunday	ome, 4-4 road, First Plac Wild Card	ce AFC Central, Head NY JETS	d Coach Jack Pardee) Houston (Astrodome)	W	17	10
01/04/92	Saturday	Divisional	at Denver	Denver (Mile High Stadium)	L	24	26
01/03/93	Sunday	Wild Card	at Buffalo	lead Coach Jack Pardee) Buffalo (Rich Stadium)	L (OT)	38	41
1993 (12-4 regular 01/16/94	season, 7-1 h Sunday	ome, 5-3 road, First Plac Divisional	ce AFC Central, Head KANSAS CITY	d Coach Jack Pardee) Houston (Astrodome)	L	20	28
				lead Coach Jeff Fisher) Tennessee (LP Field)	10/	22	16
01/08/00 01/16/00	Saturday Sunday	Wild Card Divisional	BUFFALO at Indianapolis	Indianapolis (RCA Dome)	W	22 19	16 16
01/23/00	Sunday	Conference	at Jacksonville	Jacksonville (Alltel Stadium)	W	33	14
01/30/00	Sunday	Super Bowl XXXIV	ST. LOUIS	Atlanta (Georgia Dome)	L	16	23
2000 (13-3 regular 01/07/01	season, 7-1 h	ome, 6-2 road, First Place Divisional	ce AFC Central, Head BALTIMORE	d Coach Jeff Fisher) Tennessee (LP Field)	L	10	24
	,	ome, 5-3 road, First Place		, ,	W (OT)	34	31
01/11/03	Sunday	Conference	at Oakland	Oakland (Network Associates Coliseum)	` '	24	41
	•			ad Coach Jeff Fisher)	_		
01/03/04	Saturday	Wild Card	at Baltimore	Baltimore (M&T Bank Stadium)	W	20	17
01/10/04	Saturday	Divisional	at New England	New England (Gillette Stadium)	L	14	17
2007 (10-6 regular 01/06/08	season, 5-3 h Sunday	ome, 5-3 road, Third Pla Wild Card	ce AFC South, Head at San Diego	l Coach Jeff Fisher) San Diego (Qualcomm Stadium)	L	6	17
2008 (13-3 regular 01/10/09	season, 7-1 h	ome, 6-2 road, First Plac Divisional	ce AFC South, Head BALTIMORE	Coach Jeff Fisher) Tennessee (LP Field)	L	10	13
2017 (9-7 regular 9 01/06/18	season, 6-2 ho Saturday	me, 3-5 road, Second Pl Wild Card	ace AFC South, Hea at Kansas City	d Coach Mike Mularkey) Kansas City (Arrowhead Stadium)	W	22	21
01/13/18	Saturday	Divisional	at New England	New England (Gillette Stadium)	L	14	35

All-Time Playoff Record: 15-20 (6-5 home, 9-14 road, 0-1 neutral site)

ALL-TIME PLAYOFF LEADERS

CAREER RUSHING YARDS							
Player	Games	Att	Yds	Avg	TD		
 Eddie George 	9	206	776	3.8	5		
Earl Campbell	6	135	420	3.1	4		
Steve McNair	9	54	349	6.5	6		
Lorenzo White	7	76	264	3.5	1		
Allen Pinkett	6	47	219	4.7	1		
Derrick Henry	2	35	184	5.3	1		
Tim Wilson	7	54	174	3.2	0		
8. Alonzo Highsmith	5	26	149	5.7	0		
Mike Rozier	4	48	147	3.1	2		
10. Billy Cannon	3	44	135	3.1	0		
Rob Carpenter	4	39	135	3.5	0		

CAREER RECEPTIONS

Player	Games	Att	Yds	Avg	TD
 Ernest Givins 	10	60	774	12.9	8
2. Haywood Jeffires	8	41	513	12.5	3
Drew Hill	8	38	513	13.5	1
4. Frank Wycheck	9	37	313	8.5	1
Curtis Duncan	9	34	274	8.1	2
Derrick Mason	9	29	312	10.8	1
Tim Wilson	7	24	202	8.4	1
Eddie George	9	23	149	6.5	0
Mike Barber	7	16	329	20.6	2
10. Rob Carpenter	4	15	98	6.5	0

CAREER PASSING YARDS

Plaver	Games	Att	Cmp	Pct	Yds	TD	Int	Rate
riayei	Gailles	All	Cilip	FUL	1 45	עו	IIIL	Rate
 Warren Moon 	9	351	230	65.5	2578	15	12	87.3
Steve McNair	9	282	166	58.9	1591	6	9	68.4
Dan Pastorini	5	116	71	61.2	954	4	8	70.1
4. George Blanda	3	117	57	48.7	722	5	10	47.0
5. Marcus Mario	t a 2	68	41	60.3	459	4	1	93.9
6. Pete Beathard	2	81	33	40.7	351	2	4	41.7
Kerry Collins	1	42	26	61.9	281	0	1	71.6
Ken Stabler	1	26	15	57.7	243	0	2	57.1
9. Cody Carlson	2	33	16	48.5	165	2	1	70.9
10. Vince Young	1	29	16	55.2	138	0	1	53.5
11. Gifford Nielsen	4	24	13	54.2	129	1	2	48.8

CAREER SCORING

Player	Games	TD	PAT	FG	Total	
 Al Del Greco 	9	0	21	14	63	
Ernest Givins	10	8	0	0	48	
Steve McNair	9	6	0	0	36	
Tony Zendejas	5	0	9	9	36	
Toni Fritsch	7	0	11	8	35	
Eddie George	5	5	0	0	30	
Earl Campbell	4	4	0	0	24	
Haywood Jeffires	8	3	0	0	18	
George Blanda	3	0	6	3	15	
Joe Nedney	2	0	6	3	15	

CAREER FIELD GOALS

0							
Player	Games	Made	Att	Pct	Lg		
 Al Del Greco 	9	14	22	63.6	53		
Tony Zendejas	5	9	14	64.3	49		
Toni Fritsch	7	8	10	80.0	35		
Rob Bironas	2	3	5	60.0	44		
George Blanda	3	3	6	50.0	46		
Joe Nedney	2	3	4	75.0	42		
7 Gary Anderson	2	2	3	66.7	46		

CAREER PUNTING AVERAGE

ı	- 7 11 11							
	Player	Games	Punt	Yds	Avg	TB	In20	Lg
	1. Brett Kern	2	10	447	44.7	0	4	62
	Greg Montgomery	/ 8	27	1149	42.6	3	4	59
	Ode Burrell	1	11	455	41.4	-	-	57
	Craig Hentrich	11	51	2090	41.0	4	17	66
	Cliff Parsley	7	40	1607	40.2	-	-	56
	Jeff Gossett	2	6	239	39.8	0	1	57
	7. Jim Norton	4	18	707	39.3	-	-	53
	Charlie Milstead	1	5	170	34.0	-	-	43

CAREER KICKOFF RETURN YARDS

Player	Games	No	Yds	Avg	TD
 Derrick Mason 	9	17	492	28.9	1
Bobby Jancik	2	9	239	26.6	0
Allen Pinkett	8	13	221	17.0	0
John Simon	2	9	201	22.3	0
Justin McCareins	4	8	148	18.5	0
Adoree' Jacksor	າ 2	6	126	21.0	0
Johnnie Dirden	2	5	109	21.8	0
Lorenzo White	7	7	108	15.4	0
Robert Woods	3	5	104	20.8	0
10. Ode Burrell	2	4	89	22.3	0
11. Zeke Moore	1	3	87	29.0	0

CAREER INTERCEPTIONS

Pla	ayer	Games	No	Yds	Avg	TD	
1.	Vernon Perry	4	6	75	12.5	1	
2.	Gregg Bingham	5	3	38	12.7	0	
	Bubba McDowell	6	3	90	30.0	1	
	Mike Reinfeldt	5	3	35	11.7	0	
5.	Richard Johnson	4	2	25	12.5	0	
	Samari Rolle	9	2	17	8.5	0	
	Greg Stemrick	5	2	0	0.0	0	
0	(20 players tind u	ith and inte	oroontion				

8. (20 players tied with one interception)

CAREER SACKS (SINCE 1970)

Player	No
Elvin Bethea	5.0
Andy Dorris	5.0
Jason Fisk	3.5
William Fuller	3.0
levon Kearse	3.0

CAREER TACKLES (SINCE 1974)

Pla	No	
1.	Al Smith	55
2.	Keith Bulluck	48
3.	Gregg Bingham	45
4.	John Grimsley	41

INDIVIDUAL PLAYOFF RECORDS: SERVICE

Most Games, Head Coach

5

- Jeff Fisher, 1999-08 11
- 7 O.A. "Bum" Phillips, 1978-80
- 5 Jerry Glanville, 1987-89
 - Jack Pardee, 1990-93

Most Games Won, Head Coach

- 5 Jeff Fisher, 1999-08
- 4 O.A. "Bum" Phillips, 1978-80
- 2 Jerry Glanville, 1987-89

Most Games Lost, Head Coach

- Jeff Fisher, 1999-08 6
- 4 Jack Pardee, 1990-93 3
- Jerry Glanville, 1987-89
- 3 O.A. "Bum" Phillips, 1978-80

INDIVIDUAL PLAYOFF RECORDS: SCORING

POINTS

Most Points, Career

- Al Del Greco, (21 PAT, 14 FG) 63
- Ernest Givins, (8 TD) 48
- Steve McNair, (6 TD) 36
- 35 Toni Fritsch, (11 PAT, 8 FG)
- 33 Tony Zendejas, (9 PAT, 8 FG)

Most Points, Game

- 13 Al Del Greco, @ Indianapolis, 1/16/00
- 12 Mike Barber, @ New England, 12/31/78
- 12 Allen Pinkett, @ Cleveland, 12/24/88
- Ernest Givins, vs. Pittsburgh, 12 12/31/89
- 12 Ernest Givins, @ Cincinnati, 1/6/91
- Ernest Givins, vs. NY Jets, 12/29/91 12
- Haywood Jeffires, @ Buffalo, 1/3/93 12
- 12 Steve McNair, @ Jacksonville, 1/23/00
- Steve McNair. @ Oakland, 1/19/03 12
- 12 Corey Davis, @ New England 1/13/18

Most Points, Opponent, Game

- 18 Andre Reed, @ Buffalo, 1/3/93
- George Blanda, @ Oakland, 16 12/31/67
- 14 Gary Anderson, vs. Pittsburgh,
- 12 James White, @ New England, 1/13/18

TOTAL TOUCHDOWNS

Most Touchdowns, Career

- Ernest Givins, (8 receiving) 8
- 6 Steve McNair, (6 rushing)
- 5 Eddie George, (5 rushing)
- 4 Earl Campbell, (4 rushing)
 - Haywood Jeffires, (3 receiving)

Most Touchdowns, Game

3

- Mike Barber, @ New England, 2 12/31/78
- 2 Allen Pinkett, @ Cleveland, 12/24/88
- Ernest Givins, vs. Pittsburgh, 2 12/31/89
- Ernest Givins, @ Cincinnati, 1/6/91 2
- Ernest Givins, vs. NY Jets, 12/29/93 2
- 2 Haywood Jeffires, @ Buffalo, 1/3/93
- 2 Steve McNair, @ Jacksonville, 1/23/00
- 2 Eddie George, vs. St. Louis, 1/30/00

- 2 Steve McNair, @ Oakland, 1/19/03
- 2 Corey Davis, @ New England, 1/13/18

Most Touchdowns, Opponent, Game

Andre Reed, @ Buffalo, 1/3/91 3

Most Consecutive Games Scoring Touchdown

- 3 Ernest Givins, 1989-91
- 3 Eddie George, 1999-02 2
 - 6 times, last by Steve McNair, 2002

POINTS AFTER TOUCHDOWN

Most Attempts, Career

- Al Del Greco, 1991-93, 99-00 21
- 11 Toni Fritsch, 1979-80
- 9 Tony Zendejas, 1987-89

Most Attempts, Game

- Al Del Greco, @ Buffalo, 1/3/93 5
- 4 Toni Fritsch, @ New England, 12/31/78
- Al Del Greco, @ Jacksonville, 4
- 4 Joe Nedney, vs. Pittsburgh, 1/11/03

Most Made, Career

- Al Del Greco, 1991-93, 99-00 21
- 11 Toni Fritsch, 1978-80
- 9 Tony Zendejas, 1987-89

Most Made, Game

- Al Del Greco, @ Buffalo, 1/3/93
- 4 Al Del Greco, @ Indianapolis, 1/16/00
- Toni Fritsch, @ New England, 4 12/31/78
- 4 Al Del Greco, @ Jacksonville, 1/23/00
- 4 Joe Nedney, vs. Pittsburgh, 1/11/03

Most Made, Opponent, Game

- George Blanda, @ Oakland, 8 12/21/69
- 5 Jim Breech, @ Cincinnati, 1/6/91
- Steve Christie, @ Buffalo, 1/3/93 5
- Sebastian Janikowski, @ Oakland, 5 1/19/03

Most Made, No Misses, Career

- 21 Al Del Greco, 1991-93, 99-00
- 11 Toni Fritsch, 1978-80
- 9 Tony Zendejas, 1987-89

FIELD GOALS

Most Attempted, Career

- 22 Al Del Greco, 1991-93, 99-00
- Tony Zendejas, 1987-89 14
- 9 Toni Fritsch, 1978-80

Most Attempted, Game

- 5 Tony Zendejas, vs. Seattle, 1/3/89
- 4 Al Del Greco, @ Indianapolis, 1/16/00
- Al Del Greco, vs. Baltimore, 1/7/01 4
- 4 Tony Zendejas, vs. Pittsburgh, 12/31/88
- Jeff Reed, vs. Pittsburgh, 1/11/03 4

Most Attempted, Opponent, Game

- Jeff Wilkins, vs. St. Louis, 1/30/00 4
 - Roy Gerela, @ Pittsburgh, 1/7/79
- 4 Gary Anderson, vs. Pittsburgh,

Most Made, Career

4

- 14 Al Del Greco, 1991-93, 99-00
- 9 Tony Zendejas, 1987-89
- 7 Toni Fritsch, 1978-80

Most Made, Game

- Al Del Greco, @ Indianapolis, 4 1/16/00
- Al Del Greco, vs. Buffalo, 1/8/00 3
- 3 Tony Zendejas, vs Seattle, 1/3/88
- 3 Tony Zendejas, vs Pittsburgh, 12/31/89

Most Made, Opponent, Game

- Roy Gerela, @ Pittsburgh, 1/7/79
- 3 Mike Vanderjagt, @ Indianapolis,
- Jeff Wilkins, vs. St. Louis, 1/30/00 3
- 3 Ben Agajanian, vs. LA Chargers, 1/1/61
- 3 Matt Bahr. @ Cleveland, 12/24/88
- 3 Jeff Reed, vs. Pittsburgh, 1/11/03

Most Consecutive Games Made

- Al Del Greco, 1991-93, 99-00
- 6 Toni Fritsch, 1978-80 5 Tony Zendejas, 1987-89

Longest Field Goal

- 53 Al Del Greco, vs. NY Jets, 12/29/91
- 49 Al Del Greco, @ Indianapolis,
- 49 Tony Zendejas, vs. Seattle, 1/3/88
- Tony Zendejas, @ Cleveland, 49 12/24/88

Playoff History Tennessee Titans 2018 Media Guide

Al Del Greco, vs. Kansas City, 49 1/16/94

Ryan Succop, @ Kansas City, 49 1/6/18

Highest Field Goal Percentage (5 attempts)

77.8 Toni Fritsch, 6 games (7-9) 64.3 Tony Zendejas, 5 games (9-14) 63.6 Al Del Greco, 9 games (14-22)

SAFETIES

Most, Career

Jevon Kearse, 1999 1 Ted Washington, 1979 1

Most, Game

Jevon Kearse, vs. Buffalo, 1/8/00 1 1 Ted Washington, @ Pittsburgh, 1/7/79

INDIVIDUAL PLAYOFF RECORDS: RUSHING

RUSHING ATTEMPTS

Most Attempts, Career

Eddie George, 9 games 206 135 Earl Campbell, 8 games 76 Lorenzo White, 7 games 54 Steve McNair, 9 games

Most Attempts, Game

Eddie George, vs. Buffalo, 1/8/00 28 Eddie George, vs. St. Louis, 1/30/00

27 Earl Campbell, @ New England, 12/31/78

Earl Campbell, @ Oakland, 27

12/23/80 27 Eddie George, vs. Baltimore, 1/7/01

Eddie George, @ Baltimore, 1/3/04 25

23 Derrick Henry, @ Kansas City, 1/6/18

RUSHING YARDS

Most Yards Gained, Career

Eddie George, 9 games 776 420 Earl Campbell, 8 games 349 Steve McNair, 9 games Lorenzo White, 7 games 264 219 Allen Pinkett, 6 games 184 Derrick Henry, 2 games

Most Yards Gained, Game

162 Eddie George, @ Indianapolis,

Derrick Henry, @ Kansas City, 156 1/6/18

118 Earl Campbell, @ New England, 12/31/78

106 Eddie George, vs. Buffalo, 1/8/00

Longest Run From Scrimmage

Eddie George, @ Indianapolis, 1/16/00

51 Steve McNair. @ Jacksonville.

Earl Campbell, @ New England, 35 12/31/78

35 Derrick Henry, @ Kansas City, 1/6/18

Highest Average Gain, Career (40 carries)

Steve McNair, 9 games (54-349) 6.46 Allen Pinkett, 6 games (47-219) 4.66 3.77 Eddie George, 9 games (206-776) 3.47 Lorenzo White, 5 games (76-264)

Earl Campbell, 8 games (135-420) 3.11

Highest Average Gain, Game (10 carries)

Derrick Henry vs. Kansas City, 1/6/18 (23-156)

6.5 Chris Johnson, vs. Baltimore, 1/10/09 (11-72)

Eddie George, @ Indianapolis, 6.23 1/16/00 (26-162)

4.37 Earl Campbell, @ New England, 12/31/78 (27-118)

RUSHING TOUCHDOWNS

Most Touchdowns, Career

Steve McNair, 9 games 5 Eddie George, 9 games Earl Campbell, 8 games 4 2 Mike Rozier, 4 games

Most Touchdowns, Game

Eddie George, vs. St. Louis, 1/30/00

2 Steve McNair, @ Jacksonville, 1/23/00

2 Steve McNair, @ Oakland, 1/19/03 1

19 times, last by Derrick Henry @ Kansas City, 1/6/18

Most Consecutive Games Rushing for TD's

3 Eddie George, 1999-02

2 Chris Brown, 2004

2 Steve McNair, 2002

2 Earl Campbell, 1978

INDIVIDUAL PLAYOFF RECORDS: PASSING

PASSER RATING

Passer Rating, Career (min. 100 attempts)

Warren Moon, 9 games 87.3 72.3 Dan Pastorini, 5 games 68.4 Steve McNair, 9 games

PASS ATTEMPTS

Most Passes Attempted, Career

Warren Moon, 9 games 351 282 Steve McNair, 9 games George Blanda, 3 games 117 116 Dan Pastorini, 5 games

Most Passes Attempted, Game

Warren Moon, @ Buffalo, 1/3/93 50 Warren Moon, vs. Pittsburgh, 48 12/31/89

46 George Blanda, vs. Dallas Texans, 12/23/62

46 Pete Beathard, @ Oakland, 12/21/69

Steve McNair, vs. Baltimore, 1/7/01 46

PASS COMPLETIONS

Most Completions, Career

Warren Moon, 9 games 230 Steve McNair, 9 games 166 71 Dan Pastorini, 5 games 57 George Blanda, 3 games

Most Completions, Game

Warren Moon, @ Buffalo, 1/3/93 36 32 Warren Moon, vs. Kansas City, 1/16/94

29 Warren Moon, vs. Pittsburgh, 12/31/89

COMPLETION PERCENTAGE

Highest Completion Percentage, Career (100 att)

65.5 Warren Moon, 9 games 61.2 Dan Pastorini, 5 games 58.9 Steve McNair, 9 games

Highest Completion Percentage, Game (10 att)

Dan Pastorini, @ New England, 80.0 12/31/78 (12-15)

75.0 Warren Moon, @ Denver, 1/4/92

74.4 Warren Moon, vs. Kansas City, 1/16/94 (32-43)

PASSING YARDS

Most Yards Gained, Career

2,578 Warren Moon, 9 games 1,591 Steve McNair, 9 games 954 Dan Pastorini, 5 games 722 George Blanda, 3 games

Most Yards Gained, Game

12/31/89

Warren Moon, @ Buffalo, 1/3/93 371 338 Steve McNair, vs. Pittsburgh, 325 Warren Moon, @ Denver, 1/4/92 315 Warren Moon, vs. Pittsburgh,

Most Games, 300 or More Yards Passing, Career

4 Warren Moon, 9 games

Most Consec. Games, 300 or More Yards Passing

3 Warren Moon, 1991-93

Longest Pass Completion

- 88t George Blanda (to Billy Cannon), vs. LA Chargers, 1/1/61
- 71t Dan Pastorini (to Ken Burrough), @ N.E., 12/31/78
- 55 Dan Pastorini (to Mike Barber), @ Miami, 12/24/78
- 49t Steve McNair (to Justin McCareins), @ Balt., 1/3/04

Highest Average Gain, Career (100 attempts)

8.22	Dan Pastorini, 5 games (116-954)
7.31	Warren Moon, 9 games (351-2578)
6.17	George Blanda, 3 games (117-722)

Highest Average Gain, Game (20 attempts)

- 10.55 Dan Pastorini, @ New England, 12/31/78
- 9.03 Warren Moon, @ Denver, 1/4/92
- 8.53 Warren Moon, vs. Seattle, 1/3/88

TOUCHDOWN PASSES

Most Touchdown Passes, Career

- Warren Moon, 9 games Steve McNair, 9 games
- Steve McNair, 9 gamesGeorge Blanda, 3 games
- 4 Dan Pastorini, 5 games
- 4 Marcus Mariota, 2 games

Most Touchdown Passes, Game

- 4 Warren Moon, @ Buffalo, 1/3/93
- 3 George Blanda, vs. LA Chargers, 1/1/61
- 3 Dan Pastorini, @ New England, 12/31/78
- Warren Moon, @ Denver, 1/4/92

Most Consecutive Games Touchdown Pass

- 4 Steve McNair, 2002-03
- 4 Warren Moon, 1991-93
- 3 George Blanda, 1960-62
- 3 Warren Moon, 1987-88

PASSES HAD INTERCEPTED

Lowest Percentage, Passes Had Intercepted, Career (100 attempts)

- 3.19 Steve McNair, 9 games (282-9)
- 3.42 Warren Moon, 9 games (351-12)6.90 Dan Pastorini, 5 games (116-8)

8.54 George Blanda, 3 games (117-10)

Most Attempts Without Interception, Game

- Warren Moon, vs. Pittsburgh, 12/31/89
 - 37 Marcus Mariota, @ New England, 1/13/18
 - 36 Steve McNair, vs. St. Louis, 1/30/99
 36 Steve McNair, @ Oakland, 1/19/03
- 29 Dan Pastorini, @ Miami, 12/24/78

Most Passes Had Intercepted, Career

- Warren Moon, 9 gamesGeorge Blanda, 3 gamesSteve McNair, 9 games
- 8 Dan Pastorini, 5 games

Most Passes Had Intercepted, Game

- 5 George Blanda, @ San Diego, 12/25/61
- 5 George Blanda, vs. Dallas Texans, 12/23/62
- 5 Dan Pastorini, @ Pittsburgh, 1/7/79

INDIVIDUAL PLAYOFF RECORDS: RECEIVING

RECEPTIONS

Most Receptions, Career

- 60 Ernest Givins, 1987-9341 Haywood Jeffires, 1988-93
- 38 Drew Hill, 1987-91
- 29 Derrick Mason, 1997-03

Most Receptions, Game

- 11 Ernest Givins, vs. Pittsburgh, 12/31/89
- 10 Frank Wycheck, vs. Pittsburgh, 1/11/03
- 10 Justin Gage, vs. Baltimore, 1/10/09
- 9 Drew Hill, vs. NY Jets, 12/29/91
- 9 Ernest Givins, @ Buffalo, 1/3/93
- 9 Haywood Jeffires, vs. Kansas City, 1/16/94

Most Consecutive Games, Pass Receptions

- 8 Haywood Jeffires, 1988-93
- 7 Frank Wycheck, 1999-2002
- 6 Ernest Givins, 1989-93
- 6 Derrick Mason, 1999-2003

YARDS GAINED

Most Yards Gained, Career

- 774 Ernest Givins, 8 games
- 513 Drew Hill, 7 games
- 513 Haywood Jeffires, 7 games
- 312 Derrick Mason, 9 games

Most Yards Gained, Game

- 136 Ernest Givins, vs. Pittsburgh,
- 135 Justin Gage, vs. Baltimore, 1/10/09
- 128 Billy Cannon, vs. L.A., 1/1/61

- 123 Frank Wycheck, vs. Pittsburgh, 1/11/03
- 117 Ernest Givins, @ Buffalo, 1/3/93

Most Games, 100 or More Receiving Yards, Career

- 3 Ernest Givins
 - Ken Burrough
- 1 Mike Barber
- 1 Frank Wycheck

Most Consecutive Games, 100 or More Receiving Yards

2 Ernest Givins

Longest Reception

1

- 88t Billy Cannon, vs. LA Chargers, 1/1/61
- 71t Ken Burrough, @ Miami, 12/24/78
- 55 Mike Barber, @ New England, 12/31/78
- 49t Justin McCareins, @ Baltimore, 1/3/04

AVERAGE GAIN

Highest Average Gain, Career (14 receptions)

- 22.1 Mike Barber, (14-309)
- 13.5 Drew Hill, (38-513)
- 12.9 Ernest Givins, (60-774)

Highest Average Gain, Game (5 receptions)

- 18.6 Drew Hill, @ Denver, 1/10/88 (5-93)
- 18.5 Ernest Givins, @ Denver, 1/4/92 (6-111)
- 17.2 Ken Burrough, @ Miami, 12/24/78 (6-103)

14.2 Eric Decker, @ New England, 1/13/18 (6-85)

TOUCHDOWNS

Most Touchdowns, Career

- 8 Ernest Givins, 8 games
- 3 Haywood Jeffires, 7 games
- 2 Billy Cannon, 2 games
- 2 Mike Barber, 2 games
- 2 Curtis Duncan, 5 games
- 2 Corey Davis, 2 games

Most Touchdowns, Game

2 6 times, last by **Corey Davis** @ New England, 1/13/18

Most Consecutive Games with Touchdown Reception

- 3 Ernest Givins, 1989-91
- 2 Billy Cannon, 1960-61
- 2 Curtis Duncan, 1991-92
- 2 Haywood Jeffires, 1991-92

Playoff History Tennessee Titans 2018 Media Guide

INDIVIDUAL PLAYOFF RECORDS: INTERCEPTIONS

INTERCEPTIONS

Most Interceptions, Career

- 5 Vernon Perry, 4 games Mike Reinfeldt, 7 games 4 3 Bubba McDowell, 6 games
- 2 Samari Rolle, 9 games

Most Interceptions, Game

- Vernon Perry, @ San Diego, 12/29/79
- 2 Mike Reinfeldt, @ New England, 12/31/78
- 2 Bubba McDowell. vs. NY Jets. 12/29/91

INT. RETURN YARDS

Most Yards Gained, Career

90 Bubba McDowell, 6 games Vernon Perry, 4 games 75 35 Mike Reinfeldt, 7 games

Most Yards Gained, Game

Vernon Perry, @ Pittsburgh, 1/6/80 Bubba McDowell, @ Buffalo, 1/3/93 58t 32 Bubba McDowell, vs. NY Jets,

12/29/92

Longest Run

Vernon Perry, @ Pittsburgh, 1/6/80 75t 58t Bubba McDowell, @ Buffalo, 1/3/93 Bubba McDowell, vs. NY Jets, 31

12/29/92

INTERCEPTIONS FOR TDs

Most Touchdowns, Career

Vernon Perry, 1980 Bubba McDowell, 1993 1

Most Touchdowns, Game

Vernon Perry, @ Pittsburgh, 1/6/80 Bubba McDowell, @ Buffalo, 1/3/93

* NFL Record

INDIVIDUAL PLAYOFF RECORDS: PUNTING

PUNTS

Most Punts, Career

- Craig Hentrich, 11 games 51 31 Cliff Parsley, 7 games
- 27 Greg Montgomery, 8 games

Most Punts, Game

- Jim Norton, @ Oakland, 12/31/67 11
- Ode Burrell, @ Oakland, 12/21/69 11
- Craig Hentrich, vs. Buffalo, 1/8/00 7
- 7 Brett Kern, @ New England, 1/13/18
- 6 Cliff Parsley, @ New England, 12/31/78
- 6 Cliff Parsley, @ San Diego, 12/29/79
- 6 Greg Montgomery, @ Cincinnati,
- Craig Hentrich, @ Baltimore, 1/3/04 6

PUNTING YARDS

Longest Punt

- Craig Hentrich, vs. Baltimore, 66
- Craig Hentrich, @ Baltimore, 1/3/04 63
- 62 Brett Kern, @ New England, 1/13/18
- Greg Montgomery, vs. Kansas City, 59 1/6/94
- Ode Burrell, @ Oakland, 12/21/69 57
- Craig Hentrich, @ Indianapolis, 57 1/16/00
- 57 Brett Kern @ Kansas City, 1/6/18

Highest Average Yardage, Career (10 punts)

- 44.7 **Brett Kern** (10-447)
- Greg Montgomery (27-1149) 42.6
- Ode Burrell (11-465) 42.3

Highest Average Yardage, Game (5 punts)

- 52.0 Craig Hentrich, @ Indianapolis, 1/16/00, (5-260)
- Greg Montgomery, vs. Kansas City, 48.6 1/16/94 (5-243)
- Brett Kern, @ New England, 45.1 1/13/18 (7-316)
- 44.7 Craig Hentrich, @ Baltimore, 1/3/04 (6-268)
- 44.6 Greg Montgomery, @ Buffalo, 1/1/89

INDIVIDUAL PLAYOFF RECORDS: PUNT RETURNS

PUNT RETURNS

Most Punt Returns, Career

- 21 Derrick Mason, 9 games 9 Richard Ellender, 3 games 5 Kenny Johnson, 2 games
- 5 Robert Woods, 2 games

Most Punt Returns, Game

- Derrick Mason, @ Baltimore, 1/3/04 6
- 5 Derrick Mason, vs. Buffalo, 1/8/00
- 5 Richard Ellender, @ Denver, 12/23/79
- 4 Kenny Johnson, vs. Seattle, 1/3/88

PUNT RETURN YARDS

Most Yards Gained, Career

Derrick Mason, 9 games 173 75 Richard Ellender, 3 games 27 Kenny Johnson, 2 games 27 Bobby Gordon, 1 game

Most Yards Gained, Game

- 70 Derrick Mason, @ Baltimore, 1/3/04 Derrick Mason, @ Indianapolis, 49
 - 1/16/00
- Richard Ellender, @ Denver, 42 12/23/79
- 27 Bobby Gordon, vs. LA Chargers, 1/1/61
- 27 Kenny Johnson, vs. Seattle, 1/3/88

Longest Return

- Bobby Gordon, vs. LA Chargers, 27 1/1/61
- Richard Ellender, @ San Diego, 25 12/29/79
- 19 Derrick Mason, @ Indianapolis, 1/16/00
- 19 Gerald McNeil, @ Cincinnati, 1/6/91

Highest Average Gain, Career (5 returns)

- 8.3 Richard Ellender (9-75) 8.2 Derrick Mason (21-173)
- 5.4 Kenny Johnson (5-27)

Highest Average Gain, Game (3 returns)

- 16.3 Derrick Mason, @ Indianapolis, 1/16/00 (3-49)
- 11.7 Derrick Mason. @ Baltimore, 1/3/04 (6-70)
- 8.5 Richard Ellender, @ Denver, 12/23/79 (5-42)
- Kenny Johnson, vs. Seattle, 1/3/88 6.8 (4-27)

INDIVIDUAL PLAYOFF RECORDS: KICKOFF RETURNS

KICKOFF RETURNS

Most Kickoff Returns, Career

- Derrick Mason, 7 games
- Allen Pinkett, 8 games
 Bobby Jancik, 3 games
- 9 John Simon, 2 games
- 8 Justin McCareins, 4 games
- 7 Lorenzo White, 6 games

Most Kickoff Returns, Game

- 5 Derrick Mason, vs. St. Louis, 1/30/00
- 5 Bobby Jancik, vs. Dallas Texans, 12/23/62
- 5 John Simon, @ Oakland, 1/19/03
- 4 Adoree' Jackson, @ New England, 1/13/18

KICKOFF RETURN YARDS

Most Yards Gained, Career

492 Derrick Mason, 7 games
239 Bobby Jancik, 2 games
221 Allen Pinkett, 6 games

Most Yards Gained, Game

- 174 Derrick Mason, @ Jacksonville, 1/23/00
- 122 Derrick Mason, vs. St. Louis, 1/30/00
- 115 John Simon, @ Oakland, 1/19/03
- Bobby Jancik, @ Oakland, 12/31/67
- Adoree' Jackson, @ New England, 1/13/18

Longest Return

80t Derrick Mason, @ Jacksonville, 1/23/00

48 Bobby Jancik, vs. Dallas Texans, 12/23/62

47 Derrick Mason, @ Indianapolis, 1/16/00

Highest Average Gain, Career (5 returns)

- 28.9 Derrick Mason, 7 games
- 26.6 Bobby Jancik, 2 games
- 22.3 John Simon, 2 games
- 20.8 Robert Woods, 3 games

Highest Average Gain, Game (3 returns)

- 43.5 Derrick Mason, @ Jacksonville, 1/23/00 (4-174)
- 31.3 Derrick Mason, vs. Buffalo, 1/8/2000 (3-94)
- 29.0 Zeke Moore @ Oakland 12/31/67 (3-87)

TEAM PLAYOFF RECORDS: SCORING

TEAM POINTS

Most Points in a Game

- 38 @ Buffalo, 1/3/93 (Buffalo 41, Oilers
- 34 vs. Pittsburgh, 1/11/03 (Titans 34, Steelers 31, OT)
- 33 @ Jacksonville, 1/23/00 (Titans 33,
- 31 @ New England, 12/31/78 (Oilers 31, New England 14)

Most Points in a Game, Opponent

- 56 @ Oakland, 12/21/69 (Oakland 56, Oilers 7)
- 41 @ Buffalo, 1/3/93 (Buffalo 41, Oilers 38 OT)
- 41 @ Cincinnati, 1/6/91 (Cincinnati 41, Oilers 14)
- 41 @ Oakland, 1/19/03 (Raiders 41, Titans 24)

Fewest Points in a Game

- 5 @ Pittsburgh, 1/7/79 (Pittsburgh 34, Oilers 5)
- 6 @ San Diego, 1/6/08 (SD 17, Titans 6)
- 7 3 times, last @ Oakland, 12/28/80 (Oakland 27, Oilers 7)

Fewest Points in a Game, Opponent

- 3 @ San Diego, 12/24/61 (Oilers 10, San Diego 3)
- 7 vs. Denver, 12/23/79 (Oilers 13, Denver 7)
- 9 @ Miami, 12/24/78 (Oilers 17, Miami 9)

Most Decisive Win

- 19 @ Jacksonville, 1/23/00 (Titans 33, Jacksonville 14)
- 17 @ New England, 12/31/78 (Oilers 31, N.E. 14)
- 8 @ Miami, 12/24/78 (Oilers 17, Miami 9)
- 8 vs. LA Chargers, 1/1/61 (Oilers 24, LA Chargers 16)

Most Decisive Loss

- 49 @ Oakland, 12/21/69 (Oakland 56, Oilers 7)
- 33 @ Oakland, 12/31/67 (Oakland 40, Oilers 7)
- 29 @ Pittsburgh, 1/7/79 (Pittsburgh 34, Oilers 5)
- 21 @ New England, 1/13/18 (Patriots 35, Titans 14)

Most Points in a Game, Both Teams

- 79 @ Buffalo, 1/3/93 (Buffalo 41, Oilers 38 OT)
- 65 @ Oakland, 1/19/03 (Raiders 41, Titans 24)
- vs. Pittsburgh, 1/11/03 (Titans 34, Steelers 31)
- 63 @ Oakland, 12/21/69 (Oakland 56, Oilers 7)
- © Cincinnati, 1/6/91 (Cincinnati 41, Oilers 14)
- 49 @ New England, 1/13/18 (Patriots 35, Titans 14)

Most Points, Each Half

1st 28, @ Buffalo, 1/3/93 2nd 23, @ Jacksonville, 1/23/00

Most Points, Each Half, Opponent

1st 35, @ Oakland, 12/21/69 2nd 35, @ Buffalo, 1/3/93

Most Points, Each Quarter

1st 14, @ Denver, 1/4/92, vs. Pittsburgh, 1/11/03

2nd 21, @ Buffalo, 1/3/93

21, @ New England, 12/31/78 3rd 16, @ Jacksonville, 1/23/00

4th 14, vs Pittsburgh, 12/31/89

OT 3, vs. Pittsburgh, 1/11/03

Most Points, Each Quarter, Opponent

1st 28 @ Oakland, 12/21/69 2nd 21, @ New England, 1/13/18 3rd 28, @ Buffalo, 1/3/93

TEAM TOUCHDOWNS

21, vs Kansas City, 1/16/94

Most Touchdowns in a Game

4th

5 @ Buffalo, 1/3/93

Most Touchdowns in a Game, Opponent

8 @ Oakland, 12/21/69

Most Touchdowns in a Game, Both Teams

10 @ Buffalo, 1/3/93 (Buffalo 5, Oilers 5)

Fewest Touchdowns in a Game, Both Teams

1 @ San Diego, 12/21/61 (Oilers 1, San Diego 0)

TEAM PLAYOFF RECORDS: FIRST DOWNS

Most First Downs in a Game

- vs. Pittsburgh, 1/11/03 29
- 28 @ Oakland, 1/19/03
- 27 vs. St. Louis, 1/30/00
- 27 @ Buffalo, 1/3/93
- 27 vs. Seattle, 1/3/88

Most First Downs in a Game, Opponent

- @ New England, 1/13/18
- 26 @ Denver, 1/4/92
- 25 @ San Diego, 12/29/79
- 25 @ Oakland, 1/19/03
- @ Cincinnati, 1/6/91 24

Most First Downs in a Game, Both Teams

- @ Oakland, 1/19/03 (Titans 28, 53
- Raiders 25) 50 vs. St. Louis, 1/30/00 (Titans 27, St.
- Louis 23)
- 50 vs. Pittsburgh, 1/11/03 (Titans 29, Steelers 21)
- 49 @ Denver, 1/4/92 (Denver 26, Oilers
- 46 @ Buffalo, 1/3/93 (Oilers 27, Buffalo
- 46 @ New England, 1/13/18 (Patriots 35, Titans 14)

Fewest First Downs in a Game

- 10 @ Pittsburgh, 1/7/79 11 @ Pittsburgh, 1/6/80
- 11 @ Oakland, 12/31/67

Fewest First Downs in a Game, Opponent

- vs. Baltimore, 1/7/01 6
- vs. Baltimore, 1/10/09 9
- 11 vs. Seattle, 1/3/88
- @ Oakland, 12/28/80 12

Fewest First Downs in a Game, Both Teams

- @ Oakland, 12/31/67 (Oakland 18, 28 Oilers 10)
- 28 @ Baltimore, 1/3/04 (Titans 16, Ravens 12)
- 29 vs. Baltimore, 1/7/01 (Titans 23, Ravens 6)
- 29 vs. Buffalo, 1/8/00 (Titans 16, Bills

30 vs. Baltimore, 1/10/09 (Titans 21, Ravens 9)

Most First Downs in a Game, Rushing

vs. St. Louis, 1/30/00

Most First Downs in a Game, Rushing, Opponent

15 @ Cincinnati, 1/6/91

Most First Downs in a Game, Rushing, Both **Teams**

19 @ Cincinnati, 1/6/91 (Cincinnati 15, Oilers 4)

Fewest First Downs in a Game, Rushing

- @ Oakland, 12/21/69
- @ New England, 1/13/18 3

Fewest First Downs in a Game, Rushing, Opponent

- @ Baltimore, 1/3/04
- 1 vs. St. Louis, 1/30/00
 - vs. Seattle, 1/3/88

1

Fewest First Downs in a Game, Rushing, **Both Teams**

@ Oakland, 12/21/69 (Oakland 5, 6 Oilers 1)

Most First Downs in a Game, Passing

- 18 @ Buffalo, 1/3/93
- 18 vs. Pittsburgh, 12/31/89
- 18 vs. Seattle, 1/3/88
- 18 vs. Pittsburgh, 1/11/03

Most First Downs in a Game, Passing, Opponent

- 20 @ New England, 1/13/18
- 18 vs. St. Louis, 1/30/00
- 17 @ San Diego, 12/29/79

Most First Downs in a Game, Passing, Both Teams

- 31 vs. St. Louis, 1/30/00 (St. Louis 18, Titans 13)
- 31 @ Buffalo, 1/3/93 (Oilers 18, Buffalo

31 @ New England, 1/13/18 (Patriots 20, Titans 11)

Fewest First Downs in a Game, Passing

@ Pittsburgh, 1/7/79

Fewest First Downs in a Game, Passing, Opponent

- vs. Baltimore, 1/7/01 4
- 5 vs. Dallas Texans, 12/23/62
- 5 vs. Baltimore, 1/10/09

Fewest First Downs in a Game, Passing, **Both Teams**

- vs. Buffalo, 1/8/00 (Buffalo 6, Titans 11
- 11 @ Oakland, 12/31/67 (Oakland 6, Oilers 5)

Most First Downs in a Game, Penalty

- @ Oakland, 1/19/03 7
- 4 @ San Diego, 12/24/61

Most First Downs in a Game, Penalty, Opponent

- 5 vs. Pittsburgh, 1/11/03
- 4 vs. St. Louis, 1/30/00
- 4 @ Cleveland, 12/24/88
- 4 vs. Dallas Texans, 12/23/62

Most First Downs in a Game, Penalty, Both **Teams**

- 10 @ Oakland, 1/19/03 (Titans 7, Raid-
- 6 vs. St. Louis, 1/30/00 (St. Louis 4, Titans 2)
- 6 vs. Pittsburgh, 1/11/03 (Steelers 5,
- Titans 1) 5 @ Buffalo, 1/1/89 (Buffalo 3, Oilers
- 5 @ San Diego, 12/23/61 (Oilers 4, San Diego 1)

Fewest First Downs in a Game, Penalty, Both **Teams**

- 0 vs. Seattle, 1/3/88
- n @ Baltimore, 1/3/04

TEAM PLAYOFF RECORDS: NET YARDS GAINED RUSHING AND PASSING

Most Yards Gained in a Game

- 437 vs. Seattle, 1/3/88
- 430 vs. Pittsburgh, 1/11/03
- 429 @ Buffalo, 1/3/93
- 422 @ Denver, 1/4/92

Most Yards Gained in a Game, Opponent

- @ New England, 1/13/18 438
- 436 vs. St. Louis, 1/30/00
- 418 @ Denver, 1/4/92
- @ Oakland, 12/21/69 412
- Most Yards Gained in a Game, Both Teams
 - 840 @ Denver, 1/4/92 vs. St. Louis, 1/30/00

795 @ Buffalo, 1/3/93

803

- Fewest Yards Gained in a Game 142 @ Pittsburgh, 1/7/79
 - 146 @ Oakland, 12/31/67
 - 197 @ Oakland, 12/21/69

Fewest Yards Gained in a Game, Opponent

- 134 vs. Baltimore, 1/7/01
- 209 @ Miami, 12/24/78
- 211 vs. Baltimore, 1/10/09
- 216 vs. Denver, 12/23/79

Fewest Yards Gained in a Game, Both Teams

- 413 vs. Buffalo, 1/8/00
- 451 vs. Baltimore, 1/7/01 498 vs. Denver, 12/23/79
- 510 @ Oakland, 12/31/67

Playoff History Tennessee Titans 2018 Media Guide

TEAM PLAYOFF RECORDS: RUSHING

TEAM RUSHING ATTEMPTS

Most Rushing Attempts in a Game

@ New England, 12/31/78 50 vs. Seattle, 1/3/88

45 @ Miami, 12/24/78

Most Rushing Attempts in a Game, Opponent

vs. Dallas Texans, 12/23/62 @ Oakland, 12/31/67 48 47 @ Pittsburgh, 1/7/79

Fewest Rushing Attempts in a Game

13 @ Cincinnati, 1/6/91 16 @ New England, 1/13/18 @ Denver, 1/4/92 19 @ Oakland, 12/21/69 19

Fewest Rushing Attempts in a Game, Opponent

11 vs. Seattle, 1/3/88 13 vs. St. Louis. 1/30/00 @ Baltimore, 1/3/04 16 @ Kansas City, 1/6/18 16 17 @ Oakland, 1/19/03 19 @ San Diego, 12/29/79 @ San Diego, 12/24/61 19

TEAM RUSHING YARDS

Most Yards Gained in a Game Rushing

@ Kansas City, 1/6/18 202 197 @ Indianapolis, 1/16/00 vs. Seattle, 1/3/88 178

177 @ Jacksonville, 1/23/00 165 @ Baltimore, 1/3/04

Most Yards Gained in a Game Rushing, Opponent

263 @ Oakland, 12/31/67 199 vs. Dallas Texans, 12/23/62 187 @ Cincinnati, 1/6/91

Most Yards Gained in a Game Rushing, Both Teams

321 @ Jacksonville, 1/23/00 (Titans 177, Jaguars 144) @ Oakland, 12/31/67 (Oakland 263, 301

Oilers 38)

vs. Dallas Texans, 12/23/62 (Dallas 297 199, Oilers 98)

Fewest Yards Gained in a Game Rushing

24 @ Pittsburgh, 1/6/80 @ Oakland, 12/21/69 28 38 @ Oakland, 12/31/67 65 @ New England, 1/13/18

Fewest Yards Gained in a Game Rushing, Opponent

29 vs. St. Louis, 1/30/00 29 vs. Seattle, 1/3/88 49 vs. Baltimore, 1/7/01 50 vs. Baltimore, 1/10/09 54 @ Baltimore, 1/3/04 @ Denver, 1/10/88 61 @ Kansas City, 1/6/18 69

Fewest Yards Gained in a Game Rushing, **Both Teams**

110 vs. Kansas City, 1/16/94 (K.C. 71, Oilers 39)

134 @ Denver, 1/10/88 (Oilers 73, Den-

@ Oakland, 12/21/69 (Oakland 37, 138 Oilers 19)

Highest Average Gain in a Game

@ Kansas City, 1/6/18 6.5 6.0 @ Indianapolis, 1/16/00 @ Cincinnati, 1/6/91 5.2

Highest Average Gain in a Game, Opponent

vs. Jacksonville, 1/23/00 6.3 5.9 vs. Pittsburgh, 12/31/89

Lowest Average Gain in a Game

1.1 @ Pittsburgh, 1/6/80

Lowest Average Gain in a Game, Opponent

1.7 vs. Baltimore, 1/10/09 vs. Baltimore, 1/7/01 2.1 @ Denver, 1/10/88 2.1 2.1 @ San Diego, 1/6/08

TEAM PLAYOFF RECORDS: PASSING

TEAM PASSING ATTEMPTS

Most Passes Attempted in a Game

@ Buffalo, 1/3/93 50 47 vs. Baltimore, 1/7/01 @ Oakland, 12/21/69 46

vs. Dallas Texans, 12/23/62 46

Most Passes Attempted in a Game, Opponent

@ New England, 1/13/18 53 47 @ San Diego, 12/29/79 45 vs. St. Louis, 1/30/00 43 @ Indianapolis, 1/16/00

Most Passes Attempted in a Game, Both **Teams**

@ New England, 1/13/18 (Patriots 90 53, Titans 37)

87 vs. Pittsburgh, 1/11/03 (Titans 45, Steelers 42)

84 @ Buffalo, 1/3/93 (Oilers 50, Buffalo

81 vs. St. Louis, 1/30/00 (St. Louis 45, Titans 36) 81 vs. Kansas City, 1/16/94 (Oilers 43,

vs. Pittsburgh, 12/31/89 (Oilers 48, 81 Pitt 33)

Fewest Passes Attempted in a Game

@ New England, 12/31/78 15 19 @ San Diego, 12/29/79

22 vs. Denver, 12/23/79 23 @ Baltimore, 1/3/04

Fewest Passes Attempted in a Game, Opponent

14 vs. Dallas Texans, 12/23/62 vs. Baltimore, 1/7/01 17

19 @ Pittsburgh, 1/7/79 22 @ Oakland, 12/21/69

22 vs. Baltimore, 1/10/09

Fewest Passes Attempted in a Game, Both **Teams**

@ Pittsburgh, 1/7/79 (Oilers 26, 45 Pittsburgh 19)

vs. Buffalo, 1/8/00 (Titans 24, Buf-46

49 vs. Denver, 12/23/79 (Denver 27, Oilers 22)

TEAM PASS COMPLETIONS

Most Passes Completed in a Game

36 @ Buffalo, 1/3/93 32

vs. Kansas City, 1/16/94

29 vs. Pittsburgh, 12/31/89

Most Passes Completed in a Game, Opponent

@ New England, 1/13/18 35

29 @ Oakland, 1/19/03

25 @ San Diego, 12/29/79

24 vs. St. Louis, 1/30/00

24 @ Kansas City, 1/6/18

22 vs. Kansas City, 1/16/94

Most Passes Completed in a Game, Both **Teams**

57 @ Buffalo, 1/3/93 (Oilers 36, Buffalo 21)

57 @ New England, 1/13/18 (Patriots 35, Mariota 22)

vs. Kansas City, 1/16/94 (Oilers 32, 54 K.C. 22)

50 @ Oakland, 1/19/03 (Raiders 29, Titans 21)

vs. NY Jets, 12/29/91 (Oilers 28, NY 49 Jets 21)

Fewest Passes Completed in a Game 10

@ San Diego, 12/29/79

10 vs. Denver, 12/23/79

2 times, last @ Pittsburgh, 1/7/79 12

Fewest Passes Completed in a Game, Opponent

vs. Baltimore, 1/7/01 5

8 @ Oakland, 12/28/80

9 vs. Dallas Texans. 12/23/62

10 vs. Buffalo, 1/8/00

10 @ Oakland, 12/31/67

Fewest Passes Completed in a Game, Both Teams

23 vs. Buffalo, 1/8/00 (Titans 13, Buffalo 10)

23 @ Oakland, 12/28/80 (Oilers 15, Oakland 8)

23 @ Pittsburgh, 1/7/79 (Oilers 12, Pittsburgh 11)

24 vs. Denver, 12/23/79 (Denver 14, Oilers 10)

Highest Completion Percentage in a Game (20 attempts)

75.0 @ Denver, 1/4/92

Highest Completion Percentage in a Game, Opponent (20 att.)

72.7 @ Kansas City, 1/6/18 70.7 @ Oakland, 1/19/03 67.9 @ Cleveland, 12/24/88

Lowest Completion Percentage in a Game (20 attempts)

39.1 @ Oakland, 12/21/69

Lowest Completion Percentage in a Game, Opponent (20 att.)

34.5 @ Oakland, 12/28/80

TEAM PASSING YARDS

Most Yards Gained in a Game, Passing

347 @ Buffalo, 1/3/93
338 @ Pittsburgh, 1/11/03
325 vs. Denver, 1/4/92
315 vs. Pittsburgh, 12/31/89

Most Yards Gained in a Game, Passing, Opponent

407 vs. St. Louis, 1/30/00
349 @ San Diego, 12/29/79
337 @ New England, 1/13/18
317 vs. Denver, 12/23/79

Fewest Yards Gained in a Game, Passing

vs. Buffalo, 1/8/00@ Pittsburgh, 1/7/79@ Oakland, 12/31/67

Fewest Yards Gained in a Game, Passing, Opponent

38 vs. Dallas Texans, 12/23/62 96 vs. Buffalo, 1/8/00 101 @ Oakland, 12/31/67

Fewest Yards Gained in a Game, Passing, Both Teams

151 vs. Buffalo, 1/8/00 (Buffalo 96, Titans 55)

209 @ Oakland, 12/31/67 (Oilers 108, Oakland 101)

251 vs. Denver, 12/23/79 (Oilers 147, Denver 104)

TEAM PLAYOFF RECORDS: SACKS

Most Sacks in a Game

9 vs. Kansas City, 1/16/944 @ Kansas City, 1/6/18

Most Sacks in a Game, Opponent

8 @ New England, 1/13/18 6 vs. Denver, 12/23/79 6 vs. Dallas Texans, 12/23/62 6 @ San Diego, 12/24/61

Most Sacks in a Game, Both Teams

- vs. Kansas City, 1/16/94 (Oilers 9, Kansas City 2)
- 10 @ San Diego, 12/24/61 (Oilers 6, San Diego 4)
- 7 @ Pittsburgh, 1/7/79 (Oilers 5, Pittsburgh 2)
- 6 @ Kansas City, 1/6/18 (Titans 4, Chiefs 2)

Fewest Sacks in a Game, Both Teams

0 @ Denver, 1/4/92

TEAM PLAYOFF RECORDS: PUNTING

PUNTS

Most Punts in a Game

11 @ Oakland, 12/21/69 11 @ Oakland, 12/31/67 9 @ Oakland, 12/28/80

Most Punts in a Game, Opponent

9 @ Oakland, 12/28/80
8 vs. Baltimore, 1/10/09
8 @ Baltimore, 1/3/04
vs. Baltimore, 1/7/01

8 vs. Buffalo, 1/8/00

8 vs. Dallas Texans, 12/23/62 7 @ Indianapolis, 1/16/00 7 vs. Seattle, 1/3/88

Most Punts in a Game, Both Teams

18 @ Oakland, 12/28/80 (Oilers 9, Oakland 9)

16 @ Oakland, 12/21/69 (Oilers 11, Oakland 5)

vs. Buffalo, 1/8/00 (Buffalo 8, Titans

15 @ Oakland, 12/31/67 (Oilers 11, Oakland 4)

14 @ Baltimore, 1/3/04 (Titans 6, Ravens 8)

TEAM PUNTING AVERAGE

Highest Average Distance in a Game (minimum 4 Punts)

um 4 Punts) 53.3 vs. Baltimore, 1/10/09

52.0 @ Indianapolis, 1/16/0045.1 @ New England, 1/13/18

44.3 @ Baltimore, 1/3/0444.0 @ Oakland, 12/28/80

Highest Average Distance in a Game, Opponent (minimum 4 punts)

50.0 @ Kansas City, 1/6/18 48.8 @ Baltimore, 1/3/04

48.6 @ Indianapolis, 1/16/00 45.3 @ Jacksonville, 1/23/00

45.2 vs. Denver, 12/23/79

TEAM PLAYOFF RECORDS: INTERCEPTIONS

Most Interceptions in a Game

- @ San Diego, 12/24/61 6
- 5 @ Pittsburgh, 1/7/79
- 5 vs. Dallas Texans, 12/23/62

Most Interceptions in a Game, Opponent

- @ San Diego, 12/29/79
- @ San Diego, 12/24/61 4
- 3 5 times, last @ Baltimore, 1/3/04

Most Interceptions in a Game, Both Teams

- @ San Diego, 12/24/61 (Oilers 6, San Diego 4)
- 7 @ Pittsburgh, 1/7/79 (Oilers 5, Pittsburgh 2)
- 2 times, last @ San Diego, 12/29/79 6 (San Diego 5, Oilers 1)
- @ Baltimore, 1/3/04 (Titans 3, Ra-5 vens 2)

Fewest Interceptions in a Game

Eleven times, last @ New England, 1/13/18

Fewest Interceptions in a Game, Opponents

Ten times, last @ New England, 1/13/18

Fewest Interceptions in a Game, Both Teams

- Five times, last @ New England 0
- 1 7 times, last @ Kansas City, 1/6/18

TEAM PLAYOFF RECORDS: FUMBLES

TEAM FUMBLES

Most Fumbles in a Game

- vs. Kansas City, 1/16/94
- 6 @ Pittsburgh, 1/7/79
- 5 Four times, last vs. Baltimore, 1/10/09

Most Fumbles in a Game, Opponent

- @ Pittsburgh, 1/7/79 6
- 5 @ Jacksonville, 1/23/00
- 3 @ Denver, 1/4/92
- @ Oakland, 12/21/69 3
- @ Oakland, 1/19/03 3

Most Fumbles in a Game, Both Teams

@ Pittsburgh, 1/7/79 (Oilers 6, Pittsburgh 6)

- @ Jacksonville, 1/23/00 (Titans 5, 10 Jacksonville 5)
- 7 vs. Baltimore, 1/10/09 (Titans 5, Baltimore 2)
- vs. Kansas City, 1/16/94 (Oilers 7, 7 Kansas City 0)
- 7 vs. San Diego, 12/24/61 (Oilers 5, San Diego 2)

TEAM FUMBLES LOST

Most Fumbles Lost in a Game

- @ Pittsburgh, 1/7/79
- 3 @ Jacksonville, 1/23/00
- 2 9 times, last vs. Baltimore, 1/10/09

Most Fumbles Lost in a Game, Opponent

- @ Jacksonville, 1/23/00
- 3 @ Pittsburgh, 1/7/79

- 2 @ Miami, 12/24/78
- 2 vs. San Diego, 12/24/61

Most Fumbles Lost in a Game, Both Teams

- @ Pittsburgh, 1/7/79 (Oilers 4, Pitts-7 burgh 3)
- 7 @ Jacksonville, 1/23/00 (Jacksonville 4. Titans 3)
- 3 6 times, last @ Oakland, 1/19/03

TEAM PLAYOFF RECORDS: PENALTIES

PENALTIES

Most Penalties in a Game

- @ Denver, 1/4/92 13
- 12 vs. Baltimore, 1/10/09
- 11 @ Cleveland, 12/24/88
- 10 @ New England, 1/13/18

Most Penalties in a Game, Opponent

- @ Oakland, 12/28/80 14
- @ Oakland, 1/19/03 14
- 10 vs. Buffalo, 1/8/00
- @ San Diego, 12/24/61 10

Most Penalties in a Game, Both Teams

- @ Oakland, 12/28/80 (Oakland 14, 22 Oilers 8)
- 21 @ Oakland, 1/19/03 (Oakland 14, Titans 7)
- @ Cleveland, 12/24/88 (Oilers 11, 20 Cleveland 9)
- 20 vs. Baltimore, 1/10/09 (Titans 12, Baltimore 8)

Fewest Penalties in a Game

1

- vs. Buffalo, 1/8/00
- 2 @ Pittsburgh, 1/6/80
- 2 vs. Denver, 12/23/79
- 2 @ New England, 12/31/78

Fewest Penalties in a Game, Opponent

- @ Miami. 12/24/78
- @ New England, 1/10/04 2
- 3 vs. Seattle, 1/3/88
- vs. LA Chargers, 1/1/61

Fewest Penalties in a Game, Both Teams

- 6 @ Miami, 12/24/78 (Oilers 5, Miami
- 7 3 times, last vs. Seattle, 1/3/88 (Oilers 4, Seattle 3)

YARDS PENALIZED

Most Yards Penalized in a Game

118 @ Cleveland, 12/24/88 92 vs. Pittsburgh, 1/11/03

- 89 vs. Baltimore, 1/10/09
- 85 @ Denver, 1/4/92

Most Yards Penalized in a Game, Opponent

- @ Oakland, 1/19/03 127
- 106 @ San Diego, 12/24/61 100 @ Jacksonville, 1/23/00
- @ New England, 12/24/78 92

Most Yards Penalized in a Game, Both Teams

- @ Cleveland, 12/24/88 (Oilers 118, 193 Cleveland 75)
- 187 @ Oakland, 1/19/03 (Raiders 127, Titans 60)
- 174 @ San Diego, 12/24/61 (San Diego 106, Oilers 68)
- 2 times, last @ Denver, 1/4/92 (Oil-155 ers 85, Den. 70)

Fewest Yards Penalized in a Game

- @ Pittsburgh, 1/6/80 10
- vs. Buffalo, 1/8/00 12
- 19 vs. Denver, 12/23/79

Fewest Yards Penalized in a Game, Opponent

Miami, 12/24/78
New England, 1/10/04
Vs. LA Chargers, 1/1/61

20 vs. Seattle, 1/3/88

Fewest Yards Penalized in a Game, Both Teams

42 @ Miami, 12/24/78 (Oilers 37, Miami

5)

@ Pittsburgh, 1/6/80 (Pittsburgh 34, Oilers 10)

vs. Seattle, 1/3/88 (Oilers 25, Seattle 20)

BIG DAYS/PLAYOFFS (300 YDS PASSING, 100 YDS RUSHING, 100 YDS RECEIVING)

PASSING

371 Warren Moon @ Buffalo Jan. 3, 1993 (36 of 50) (27 of 44) 338 Steve McNair vs. Pittsburgh Jan. 11, 2003 325 Warren Moon @ Denver Jan. 4, 1992 (27 of 36) Warren Moon vs. Pittsburgh Dec. 31, 1989 (29 of 48) 315 306 Dan Pastorini @ Miami Dec. 24, 1978 (20 of 29) Warren Moon vs. Kansas City 306 Jan. 16, 1994 (32 of 43) 301 George Blanda vs. Los Angeles Jan. 1, 1961 (16 of 32)

RUSHING

162	Eddie George @ Indianapolis	Jan. 16, 2000	(26 carries)
156	Derrick Henry @ Kansas City	Jan. 6, 2018	(23 carries)
118	Earl Campbell @ New England	Dec. 31, 1978	(27 carries)
106	Eddie George vs. Buffalo	Jan. 8, 2000	(29 carries)

RECEIVING

136	Ernest Givins vs. Pittsburgh	Dec. 31, 1989	(11 receptions)
135	Justin Gage vs. Baltimore	Jan. 10, 2009	(10 receptions)
128	Billy Cannon vs. Los Angeles	Jan. 1, 1961	(3 receptions)
123	Frank Wycheck vs. Pittsburgh	Jan. 11, 2003	(10 receptions)
117	Ernest Givins @ Buffalo	Jan. 3, 1993	(9 receptions)
112	Mike Barber @ Miami	Dec. 24, 1978	(4 receptions)
111	Ernest Givins @ Denver	Jan. 4, 1992	(6 receptions)
103	Ken Burrough @ Miami	Dec. 24, 1978	(6 receptions)

CAREER 300-YARD PASSING PLAYOFF GAMES

No.	Player	W-L
4	Warren Moon	0-4
1	George Blanda	1-0
1	Dan Pastorini	1-0
1	Steve McNair	1-0

CAREER 100-YARD RUSHING PLAYOFF GAMES

No.	Player	W-L	
2	Eddie George	2-0	
1	Earl Campbell	1-0	
1	Derrick Henry	1-0	

CAREER 100-YARD RECEIVING PLAYOFF GAMES

No.	Player	W-L
3	Ernest Givins	0-3
1	Mike Barber	1-0
1	Ken Burrough	1-0
1	Billy Cannon	1-0
1	Justin Gage	0-1
1	Frank Wycheck	1-0

PLAYOFF GAME SUMMARIES

AFL CHAMPIONSHIP GAME – 1960 Houston 24, Los Angeles Chargers 16 January 1, 1961 • Jeppesen Stadium

One sensational play by rookie halfback Billy Cannon, the previous season's Heisman Trophy winner, was the difference, as the Houston Oilers defeated the Los Angeles Chargers 24-16 in the first AFL Championship game. The Chargers took the early lead on two field goals by Ben Agajanian, but QB George Blanda brought the Oilers back, throwing a 17-yard touchdown pass to Dave Smith and kicking an 18-yard field goal, which put Houston ahead 10-9 at halftime. The teams exchanged touchdowns in the third quarter, with Blanda throwing a seven-yard scoring pass to Bill Groman and Chargers halfback Paul Lowe pounding over from the 2. Protecting a one-point lead in the fourth quarter and facing a third-and-nine at the Houston 12, Blanda threw a short pass to Cannon, who broke a tackle and outran the Chargers' secondary to complete an 88-yard scoring play. In the final minute of the game, the Chargers drove down the field, reaching the Houston 22. However, the Oilers held on fourth down for the title.

Los Angeles 6 3 7 0 16 **Houston** 0 10 7 7 24

TEAM	SCORING PLAY	QTR-INTO
Chargers	Agajanian 38 yd. field goal	1-10:58
Chargers	Agajanian 22 yd. field goal	1-6:44
Oilers	Smith 17 yd. pass from Blanda (Blanda kick)	2-11:09
Oilers	Blanda 18 yd. field goal	2-5:15
Chargers	Agajanian 27 yd. field goal	2-0:09
Oilers	Groman 7 yd. pass from Blanda (Blanda kick)	3-N/A
Chargers	Lowe 2 yd. run (Agajanian, kick)	3-N/A
Oilers	Cannon 88 yd. pass from Blanda (Blanda kick)	4-N/A

Missed FG: N/A Attendance: 32,183

	Chargers	Oilers
First downs	21	17
Total yards	333	401
Rushing yards	162	100
Passing yards	171	301
Passes-compInt.	41-21-2	32-16-0
Punts-avg.	4-41.0	5-34.0
Punt return yards	2-42	0-0
Kickoff return yards	5-123	5-128
Fumbles-lost	2-0	0-0
Penalties-yards	3-15	4-54

RUSHING									
OILERS	Att	Yds	Lg	TD	CHARGERS	Att	Yds	Lg	TD
Cannon	18	50	NA	0	Lowe	21	165	NA	1
Smith	19	45	NA	0	Kemp	6	19	NA	0
Hall	3	5	NA	0	Ferguson	4	14	NA	0
					Ford	2	5	NA	0
TOTALS	40	100	NA	0	TOTALS	35	162	NA	1

PASSING									
OILERS	Att	Cmp	Yds	TD-I	CHARGERS	Att	Cmp	Yds	TD-I
Blanda	31	16	301	3-0	Kemp	41	21	171	0-2
Cannon	1	0	0	0-0	·				
TOTALS	32	16	301	3-0	TOTALS	41	21	171	0-2

RECEIVING									
OILERS	Rec	Yds	Lg	TD	CHARGERS	Rec	Yds	Lg	TD
Smith	5	52	NA	1	Norton	6	55	NA	0
Cannon	3	128	NA	1	Lowe	3	35	NA	0
Carson	1	13	NA	0	Womble	6	23	NA	0
Hennigan	4	71	NA	0	Kocourek	3	57	NA	0
Groman	3	37	NA	1	Ferguson	2	29	NA	0
					Flowers	1	6	NA	0
TOTALS	16	301	NA	3	TOTALS	21	171	NA	0

AFL CHAMPIONSHIP GAME – 1961 Houston 10, San Diego Chargers 3 Dec. 24, 1961 • Balboa Stadium

The Houston Oilers defeated the San Diego Chargers 10-3 to win their second consecutive AFL title. In a game marked by turnovers, Houston had seven and San Diego six. The only score of the first half came on a 46-yard field goal by George Blanda, which followed a nine-yard San Diego punt. In the third quarter, the Oilers put together the only sustained drive of the game, moving 80 yards. With a third-and-five at the San Diego 35, Blanda rolled to his right and found Billy Cannon open at the 17. Cannon jumped to make the catch, shrugged off a would-be tackler, and motored into the end zone for a touchdown that put Houston up 10-0. The Chargers scored early in the fourth quarter on a 12-yard field goal by George Blair, but they could not get on the scoreboard again.

San Diego 0	0	0	3	3
Houston 0	3	7	0	10

TEAM	SCORING PLAY	QTR
Oilers	Blanda 46 yd. field goal	2
Oilers	Cannon 35 yd. pass from Blanda (Blanda kick)	3
Chargers	Blair 12 vd. field goal	4

Missed FG: N/A Attendance: 29,556

OII EDS

	Chargers	Oilers
First downs	15	18
Total yards	482	416
Rushing yards	79	96
Passing yards	177	160
Passes-compInt.	31-17-4	41-18-6
Punts-avg.	6-33.3	4-41.5
Punt return yards	1-16	0-0
Kickoff return yards	2-50	0-0
Fumbles-lost	2-2	5-1
Penalties-yards	10-106	5-68
Field goals made-att	1-1	1-1

1	OILERS	Att	Yas	Lg	עו	CHARGERS	Att	Yas	Lg	עו		
	Cannon	15	48	22	0	Lincoln	3	7	4	0		
	Tolar	16	52	20	0	Lowe	5	30	12	0		
١	Blanda	2	4	1	0	Roberson	8	37	23	0		
١						Kemp	4	5	17	0		
	TOTALS	33	96	22	0	TOTALS	20	79	23	0		
١	PASSING											
١	OILERS	Att	Cmp	Yds	TD-I	CHARGERS	Att	Cmp	Yds	TD-I		
	Blanda	40	18	160	1-5	Kemp	32	17	226	0-4		
	Groman	1	0	0	0-1							
	TOTALS	41	18	160	1-6	TOTALS	32	17	226	0-4		
١												
١					RECE	IVING						
	OILERS	Rec	Yds	Lg	TD	CHARGERS	Rec	Yds	Lg	TD		
	Cannon	5	53	35	1	Lincoln	1	3	3	0		
١	Tolar	2	2	8	0	Roberson	1	11	11	0		
١	Groman	3	32	19	0	Kocourek	7	123	40	0		
	Hennigan	5	43	14	0	Norton	3	48	28	0		
١	Dewveall	2	10	11	0	Flowers	2	17	9	0		
	McLeod	1	20	20	0	Scarpitto	1	9	9	0		
						Hayes	1	5	5	0		
	TOTALS	18	160	35	1	TOTALS	17	226	40	0		

RUSHING

CHADGEDS

^{*} Some game summaries in this section from Total Football and NFL Record & Fact Book.

PLAYOFF GAME SUMMARIES

AFL CHAMPIONSHIP GAME – 1962 Dallas 20, Houston 17 (2 OT) Dec. 23, 1962 • Jeppesen Stadium

In what was at the time the longest game in the history of professional football, the Dallas Texans dethroned the two-time defending AFL champion Houston Oilers when Tommy Brooker kicked a 25-yard field goal after 2:54 of the sixth quarter, or 17:54 of sudden-death overtime. The Texans led 17-0 after two quarters, but the Oilers, tied it up with 17 second-half points. The overtime started with a potentially damaging gaffe by Dallas captain Abner Haynes, who had already scored twice, but who won the toss and then elected to 'kick to the clock'. What Haynes wanted was the strong wind behind his team, but, by saying kick first, it gave the Oilers the chance to decide which end to take, and they, needless to say, chose to have the wind behind them. As it turned out, it didn't matter. After an interception near the end of the first overtime period, the Texans took over. Two big plays by fullback Jack Spikes put the ball at the Houston 19, and, on fourth-and-nine, Brooker ended the contest.

 Dallas
 3
 14
 0
 0
 0
 3
 20

 Houston
 0
 0
 7
 10
 0
 0
 17

TEAM	SCORING PLAY	QTR-INTO
Dallas	Brooker 16 yd. field goal	1-4:21
Dallas	Haynes 28 yd. pass from Dawson (Brooker kick)	2-14:31
Dallas	Haynes 2 yd. run (Brooker, kick)	2-3:31
Houston	Dewveall 15 yd. pass from Blanda (Blanda kick)	3-11:51
Houston	Blanda 31 yd. field goal	4-11:09
Houston	Tolar 1 yd. run (Blanda kick)	4-5:51
Dallas	Brooker 25 yd. field goal	6-12:05

Attendance: 37,081

	Texans	Oilers
First downs	19	21
Total yards	287	359
Rushing yards	199	98
Passing yards	88	261
Passes-compInt.	14-9-0	46-23-5
Punts-avg.	8-31.2	3-39.3
Punt return yards	1-0	1-0
Kickoff return yards	4-86	5-139
Fumbles-lost	1-1	1-1
Penalties-yards	10-73	5-47
Field goals made-att	2-1	0-0

RUSHING										
OILERS	Att	Yds	Lg	TD	TEXANS	Att	Yds	Lg	TD	
Tolar	17	58	12	1	Spikes	11	77	33	0	
Cannon	11	37	7	0	McClinton	24	70	8	0	
Smith	2	3	4	0	Dawson	5	26	11	0	
					Haynes	14	26	14	0	
TOTALS	30	98	12	1	TOTALS	54	199	33	0	
PASSING										
OILERS	Att	Cmp	Yds	TD-I	TEXANS	Att	Cmp	Yds	TD-I	
Blanda	46	23	261	1-5	Dawson	14	9	88	1-0	
TOTALS	46	23	261	1-5	TOTALS	14	9	88	1-0	
				RECE	IVING					
OILERS	Rec	Yds	Lg	TD	TEXANS	Rec	Yds	Lg	TD	
Hennigan	3	37	19	0	Haynes	3	45	28	1	
Tolar	1	8	8	0	Spikes	2	24	14	0	
McLeod	5	70	21	0	Arbanas	2	21	12	0	
Cannon	6	54	21	0	Bishop	1	0	0	0	
Dewveall	6	95	24	1	McClinton	1	4	4	0	
Jamison	1	9	9	0						
Smith	1	6	6	0						
TOTALS	23	261	24	1	TOTALS	9	88	28	1	

AFL CHAMPIONSHIP GAME – 1967 Oakland 40, Houston 7 Dec. 31, 1967 • Alameda County Coliseum

Big plays before and after halftime broke open a tight game, as the Raiders won their first AFL title with a 40-7 victory against Houston. The Raiders led 10-0 in the final minutes of the half, the big play a 69-yard touchdown run by Hewritt Dixon. The Raiders lined up for a field goal attempt from the Houston 17, but instead quarterback Daryle Lamonica took the snap and threw to a wide open Dave Kocourek for a touchdown with 18 seconds remaining to build the lead to 17-0. The Oilers hoped for a big play to open the second half, and they got it, but it was in favor of the Raiders. Zeke Moore fumbled the kickoff and Oakland recovered deep in Houston territory, leading to Lamonica's one-yard quarterback sneak. In the next two quarters, George Blanda kicked three field goals, to give him 16 points for the day, and Lamonica threw a touchdown pass to Bill Miller.

 Oakland
 ...
 3
 14
 10
 13
 40

 Houston
 ...
 0
 0
 7
 7

TEAM	SCORING PLAY	QTR
Oakland	Blanda 37 yd. field goal	1
Oakland	Dixon 69 yd. run (Blanda kick)	2
Oakland	Kocourek 17 yd. pass from Lamonica (Blanda kick)	2
Oakland	Lamonica 1 yd. run (Blanda kick)	3
Oakland	Blanda 40 yd field goal	3
Oakland	Blanda 42 yd. field goal	4
Houston	Frazier 5 yd. pass from Beathard (Wittenborn kick)	4
Oakland	Blanda 36 yd. field goal	4
Oakland	Miller 12 yd. pass from Lamonica (Blanda kick)	4

Attendance: 53,330

	Raiders	Oilers
First downs	18	11
Total yards	364	146
Rushing yards	263	38
Passing yards	101	108
Passes-compInt.	26-10-0	35-15-1
Punts-avg.	4-44.3	11-38.6
Fumbles-lost	0-0	4-2
Penalties-yards	4-69	7-45

				RUS	HING					
OILERS	Att	Yds	Lg	TD	RAIDERS	Att	Yds	Lg	TD	
Granger	14	19	NA	0	Dixon	21	144	NA	1	
Campbell	6	15	NA	0	Banaszak	15	116	NA	0	
Blanks	1	6	6	0	Lamonica	5	22	NA	1	
Beathard	1	-2	-2	0	Hagberg	2	-1	NA	0	
TOTALS	22	38	NA	0	TOTALS	43	281	NA	2	
				PAS	SING					
OILERS	Att	Cmp	Yds	TD-I	RAIDERS	Att	Cmp	Yds	TD-I	
Beathard	35	15	142	1-1	Lamonica	24	10	111	2-0	
					Blanda	2	0	0	0-0	
TOTALS	35	15	142	1-1	TOTALS	26	10	111	2-0	
				RECE	IVING					
OILERS	Rec	Yds	Lg	TD	RAIDERS	Rec	Yds	Lg	TD	
Frazier	7	81	NA	1	Miller	3	32	NA	1	
Reed	4	60	NA	0	Cannon	2	31	NA	0	
Campbell	2	5	NA	0	Biletnikoff	2	19	NA	0	
Taylor	1	6	NA	0	Kocourek	1	17	17	1	
TOTALS	14	151	NA	1	TOTALS	8	99	17	2	

DITCHING

PLAYOFF GAME SUMMARIES

AFL PLAYOFF GAME – 1969 Oakland 56, Houston 7 Dec. 21, 1969 • Alameda County Coliseum

Oakland scored four touchdowns in 4:22 of the first quarter, as the Raiders jumped to a quick 28-0 lead on the way to a 56-7 victory over the Oilers. The key figure was quarterback Daryle Lamonica, who threw six touchdown passes. On their second possession, the Raiders moved 50 yards in five plays, with Lamonica throwing a 13-yard scoring pass to Fred Biletnikoff. On the first play after the kickoff, George Atkinson intercepted Pete Beathard's pass and returned it 57 yards for a score. The Oilers again lost the ball the first play after the kickoff, as Hoyle Granger fumbled and Carleton Oats recovered at the Houston 24. On first down, Lamonica hit Rod Sherman for a touchdown. Following the next kickoff, Houston again fumbled - this time by Beathard on the fourth play - and Tom Keating recovered. Again it took the Raiders one play to score, Lamonica finding Biletnikoff for the touchdown.

 Oakland
 ...
 25
 7
 14
 7
 56

 Houston
 ...
 0
 0
 7
 7

TEAM	SCORING PLAY	QTR-INTO
Raiders	Biletnikoff 13 yd. pass from Lamonica (Blanda kick)	1-6:33
Raiders	Atkinson 57 yd. interception return (Blanda kick)	1-7:26
Raiders	Sherman 24 yd. pass from Lamonica (Blanda kick)	1-8:32
Raiders	Biletnikoff 31yd. pass from Lamonica (Blanda kick)	1-10:55
Raiders	Smith 60 yd. pass from Lamonica (Blanda kick)	2-9:12
Raiders	Sherman 23 yd. pass from Lamonica (Blanda kick)	3-9:49
Raiders	Cannon 3 yd. pass from Lamonica (Blanda kick)	3-14:49
Oilers	Reed 8 yd. pass from Beathard (Gerela kick)	4-6:17
Raiders	Hubbard 4 yd. run (Blanda kick)	4-12:35

Missed FG: None Attendance: 53,539

	Raiders	Oilers
First downs	17	14
Total yards	412	197
Rushing yards	110	28
Passing yards	302	169
Passes-compInt.	22-14-3	46-18-3
Punts-avg.	5-42.0	11-41.4
Punt return yards	3-27	2-4
Kickoff return yards	2-64	7-130
Fumbles-lost	3-1	3-2
Penalties-yards	7-63	3-48

RUSHING											
OILERS	Att	Yds	Lg	TD	RAIDERS	Att	Yds	Lg	TD		
Granger	14	29	9	0	Dixon	13	48	17	0		
Campbell	1	0	0	0	Smith	8	3	3	0		
Levias	1	4	4	0	Hubbard	6	19	5	1		
Beathard	3	-5	3	0	Todd	8	31	30	0		
					Hagberg	2	9	5	0		
TOTALS	19	28	9	0	TOTALS	37	110	30	1		
	DACCINO										

PASSING										
OILERS	Att	Cmp	Yds	TD-I	RAIDERS	Att	Cmp	Yds	TD-I	
Beathard	46	18	209	1-3	Lamonica	17	13	276	6-1	
					Blanda	5	1	33	0-2	
TOTALS	46	18	209	1-3	TOTALS	22	14	309	6-3	

RECEIVING										
OILERS	Rec	Yds	Lg	TD	RAIDERS	Rec	Yds	Lg	TD	
Bierne	5	48	12	0	Biletnikoff	3	70	31	2	
Reed	7	81	18	1	Sherman	4	60	24	2	
Granger	3	31	24	0	Smith	4	103	60	1	
Haik	2	42	29	0	Todd	1	40	40	0	
Levias	1	7	7	0	Hubbard	1	33	33	0	
					Cannon	1	3	3	1	
TOTALS	18	209	29	1	TOTALS	14	309	60	6	

AFC WILD CARD GAME – 1978 Houston 17, Miami 9 Dec. 24, 1978 • Orange Bowl

The Oilers, making their first postseason appearance since 1969, advanced to the divisional playoffs on a brilliant passing performance by Dan Pastorini, who completed 20 of 29 passes for 306 yards and one touchdown. The two AFC wild card teams were locked in a 7-7 tie until midway through the fourth quarter. But Pastorini then completed all four of his passes in a 53-yard drive that set up Toni Fritsch's 35-yard field goal for a 10-7 lead with 7:25 left. One play after the ensuing kickoff, Gregg Bingham intercepted a Bob Griese pass and the Oilers drove 50 yards in 10 plays (9 on the ground) for Earl Campbell's clinching touchdown from the one-yard line. Griese completed 11 of 28 passes. Campbell, the NFL's leading rusher during regular season with 1,450 yards, gained 84 yards on 26 carries.

 Miami
 7
 0
 0
 2
 9

 Houston
 7
 0
 0
 10
 17

TEAM	SCORING PLAY	QTR-INTO
Dolphins	Tollman 13 yd. pass from Griese (Yepremian kick)	1-9:58
Oilers	Wilson 13 yd. pass from Pastorini (Fritsch kick)	1-14:57
Oilers	Fritsch 27 yd. field goal	4-5:18
Oilers	Campbell 1 yd. run (Fritsch kick)	4-5:10
Dolphins	Safety	4-14:49

Missed FG: Yepremian missed FG, Bokamper FG blocked

Attendance: 70,036

	Dolphins	Oilers
First downs	14	23
3rd-down conversion-att	5-12-42%	8-16-50%
Total yards	209	455
Rushing yards	91	165
Passing yards	118	290
Passes-compInt.	30-12-3	30-20-0
Punts-avg.	5-48.6	5-44.0
Punt return yards	1-24	3-11
Kickoff return yards	5-109	2-55
Fumbles-lost	2-2	3-1
Penalties-yards	1-5	5-37
Field goals made-att	0-1	1-2
Time of possession	24:17	35:43

l					RUS	HING				
0	ILERS	Att	Yds	Lg	TD	DOLPHINS	Att	Yds	Lg	TD
C	ampbell	26	84	20	1	Williams	13	41	9	0
٧	Vilson	14	76	21	0	Harris	9	43	9	0
С	coleman	1	2	2	0	Bulaich	2	0	0	0
Р	oole	1	12	12	0	Moore	1	7	7	0
Р	astorini	3	-9	-3	0					
Т	OTALS	45	165	21	1	TOTALS	25	91	9	0

PASSING									
OILERS	Att	Cmp	Yds	TD-I	DOLPHINS	Att	Cmp	Yds	TD-I
Pastorini	29	20	306	1-0	Griese	28	1	114	1-2
Barber	1	0	0	0-0	Strock	2	1	23	0-1
TOTALS	30	20	306	1-0	TOTALS	30	12	137	1-3
				DE05					

RECEIVING										
OILERS	Rec	Yds	Lg	TD	DOLPHINS	Rec	Yds	Lg	TD	
Wilson	5	40	13	1	Harris	4	42	19	0	
Caster	1	11	11	0	Williams	1	8	8	0	
Barber	4	112	55	0	Tillman	2	24	13	1	
Burrough	6	103	53	0	Harris	1	21	21	0	
Coleman	1	5	5	0	Bulaich	2	14	9	0	
Woods	2	22	16	0	Moore	2	28	23	0	
Campbell	1	13	13	0						
TOTALS	20	306	55	1	TOTALS	12	137	23	1	

INDIVIDUAL DEFENSE (press box stats)

OILERS – Leading Tackler: Currier 6-2-8, Kiner 5-3-8. Sacks: Washington 1, Bethea 1. Int.: Stemrick 1, Reinfeldt 1, Bingham 1. FR: Washington 1. **DOLPHINS** – Leading Tackler: Babb 7-4-11, Baumhower 8-3-11. Sacks: Bokamper

2. Int.: None. FR: Rhone 1.

PLAYOFF GAME SUMMARIES

AFC DIVISIONAL PLAYOFF GAME - 1978 Houston 31, New England 14 December 31, 1978 • Schaefer Stadium

Houston captured its second straight postseason road victory and advanced into its first AFC championship game with an impressive win over New England, the AFC East champion. Houston quarterback Dan Pastorini completed 10 of 13 passes for 184 yards and three touchdowns as the Oilers jumped to a 21-0 halftime lead. After a scoreless first period, Pastorini hit wide receiver Ken Burrough on a 71-yard touchdown pass and connected with tight end Mike Barber on 19- and 13-yard touchdown strikes. New England narrowed the gap to 24-14 early in the final quarter on two scoring passes- a 24-yard option toss from running back Andy Johnson to wide receiver Harold Jackson and another 24-yard pass from backup quarterback Tom Owen to tight end Russ Francis. Linebacker Gregg Bingham's 19-yard interception return to New England's 18-yard line with 5:07 remaining stopped the Patriots' rally and set up running back Earl Campbell's two-yard touchdown run three plays later.

New England 0 0 21 3 Houston 0

TEAM	SCORING PLAY	QTR-INTO
Oilers	Burrough 71 yd. pass from Pastorini (Fritsch kick)	2-1:35
Oilers	Barber 19 yd. pass from Pastorini (Fritsch kick)	2-8:12
Oilers	Barber 13 yd. pass from Pastorini (Fritsch kick)	2-14:35
Oilers	Fritsch 30 yd. field goal	3-7:56
Patriots	Jackson 24 yd. pass from Johnson (Posey kick)	3-14:43
Patriots	Francis 24 yd. pass from Owen (Posey kick)	4-5:43
Oilers	Campbell 2 yd. run (Fritsch kick)	4-11:19

Missed FG: Posey 43WR Attendance: 60,881

	Patriots	Oilers
First downs	15	21
3rd-down conversion-att	6-13-46%	11-17-65%
Total yards	263	344
Rushing yards	83	174
Passing yards	180	170
Passes-compInt.	35-16-3	15-12-1
Punts-avg.	4-43.3	5-34.8
Punt return yards	3-6	3-6
Kickoff return yards	5-136	3-53
Fumbles-lost	2-0	1-0
Penalties-yards	8-92	2-25
Field goals made-att	0-1	1-1
Time of possession	26:04	33:06

RU:	SH	IIN	G
TD		D	۸-

OILERS	Att	Yds	Lg	טו	PATRIOTS	Att	Yds	Lg	ΙD
Campbell	27	118	35	1	Cunningham	10	42	8	0
Wilson	14	26	8	0	Grogan	1	16	16	0
Coleman	7	19	12	0	Johnson	6	14	4	0
Duncan	2	7	5	0	Ivory	3	11	6	0
Poole	3	7	4	0					
Nielson	1	-3	-3	0					
TOTALS	54	174	35	1	TOTALS	20	83	16	0

PASSING OILERS Att Cmp Yds TD-I **PATRIOTS** Att Cmp Yds TD-I Pastorini 15 12 200 3-1 Grogan 12 3

38 0-2Owen 22 12 144 1-1 Johnson 24 1-0 **TOTALS** 15 12 200 3-1 **TOTALS** 35 16 206 2-3

RECEIVING

OILERS	Rec	Yds	Lg	TD	PATRIOTS	Rec	Yds	Lg	TD
Barber	5	83	22	2	Francis	8	101	24	1
Burrough	3	91	71	1	Cunningham	3	28	15	0
Carter	2	12	7	0	Morgan	2	37	19	0
Campbell	1	10	10	0	Johnson	2	16	11	0
Woods	1	4	4	0	Jackson	1	24	24	1
TOTALS	12	200	71	3	TOTALS	16	206	24	2

INDIVIDUAL DEFENSE (press box stats)

OILERS - Leading Tackler: Bingham 6-2-8. Sacks: Brazile 1, Washington 1, Bethea 1, Young 1. Int.: Reinfeldt 2, Bingham 1. FR: Pastorini 1.

PATRIOTS - Leading Tackler: Beaudoin 8-7-15. Sacks: Beaudoin 1.0, Bishop 1.0, Zabel 0.5. Int.: Fox 1. FR: Gray 1, Westbrook 1.

AFC CHAMPIONSHIP GAME - 1978 Pittsburgh 34, Houston 5 January 7, 1979 • Three Rivers Stadium

Playing in their first championship game since 1962, the Oilers were unable to unseat a strong Pittsburgh team, dropping a 34-5 contest at Three Rivers Stadium. The Steelers, striking through cold, steady rain for 31 first half points, won their third AFC championship in five years behind their usual solid defense and spectacular performances by Terry Bradshaw and Lynn Swann. Seventeen of the points, came during a 48-second span in the last minute of the half as Pittsburgh capitalized on two fumbles by Ronnie Coleman and one by Johnnie Dirden. Despite the playing conditions that contributed to a postseason record 12 fumbles, Bradshaw completed 11 of 19 passes for 200 yards and touchdowns to John Stallworth and Swann, who caught four passes for 98 yards. Both touchdown passes and one of Roy Gerela's two field goals made up the 17-point burst between 14:08 and 14:56 of the second quarter after Pittsburgh had built a 14-3 lead on scoring runs by Franco Harris and Rocky Bleier.

17 Pittsburgh. 14 3 Houston 0 3 2

TEAM	SCORING PLAY	QTR-INTO
Steelers	Harris 7 yd. run (Gerela kick)	1-4:58
Steelers	Bleier 17 yd.run (Gerela kick)	1-13:51
Oilers	Fritsch 19 yd. field goal	2-5:21
Steelers	Swan 29 yd. pass from Bradshaw (Gerela kick)	2-14:08
Steelers	Stallworth 17yd. pass from Bradshaw (Gerela kick)	2-14:27
Steelers	Gerela 37 yd. field goal	2-14:56
Steelers	Gerela 22 yd. field goal	3-7:14
Oilers	Washington safety	3-11:10

Missed FG: Gerela 40, 40 Attendance: 49.417

OILERS

OILERS

	Steelers	Oilers
First downs	21	10
3rd-down conversion-att	1-9-11%	1-11-9%
Total yards	379	142
Rushing yards	179	72
Passing yards	200	70
Passes-compInt.	19-11-2	26-12-5
Punts-avg.	1-53.0	6-39.5
Punt return yards	6-91	0-0
Kickoff return yards	2-36	8-179
Fumbles-lost	6-3	6-4
Penalties-yards	4-32	5-48
Field goals made-att	2-4	1-1
Time of possession	33:10	18:15

Att Yds

RUSHING TD STEELERS

Att Yds Lg TD

Att Cmp Yds TD-I

Campbell	22	62	11	0	Harris	20	51	9	1
Woods	1	9	9	0	Bleier	10	45	15	1
Coleman	1	-5	-5	0	Bradshaw	7	29	13	0
Wilson	2	6	4	0	Delophaine	3	28	23	0
					Thornton	3	22	14	0
					Moser	3	7	5	0
					Kruczek	1	-3	-3	0
TOTALS	26	72	11	0	TOTALS	47	179	23	2
				PAS	SING				

Att Cmp Yds TD-I STEELERS

	_			RECE	IVING	_			
TOTALS	26	12	96	0-5	TOTALS	19	11	200	2-2
					Kruczek	0	0	0	0-0
Pastorini	26	12	96	0-5	Bradshaw	19	11	200	2-2

OILLING	Nec	i uə	Ly	עו	SILLLENS	Nec	i us	Ly	עו
Caster	5	44	21	0	Swann	4	98	34	1
Wilson	5	33	8	0	Grossman	2	43	29	0
Coleman	1	15	15	0	Bleier	4	42	16	0
Campbell	1	4	4	0	Stallworth	1	17	17	1
TOTALS	12	96	21	0	TOTALS	11	200	34	2

INDIVIDUAL DEFENSE (press box stats)

OILERS - Leading Tackler: Knoff 9-1-10. Sacks: None. Int.: Knoff 1. FR: Pastorini 1. STEELERS - Leading Tackler: Lambert 15-5-20. Sacks: None. Int.: None. FR: Shell 1, Davis 1, Pinney 1.

Playoff History Tennessee Titans 2018 Media Guide

PLAYOFF GAME SUMMARIES

AFC WILD CARD PLAYOFF GAME - 1979 Houston 13, Denver 7 December 23, 1979 • Astrodome

The Oilers, playing a postseason game at home for the first time in 17 years, advanced to the divisional playoffs by shutting out the Broncos over the last three quarters of play. Denver marched 80 yards for a touchdown and a 7-3 lead on its first possession, but Earl Campbell's three-yard scoring run gave Houston a 10-7 halftime margin. Campbell and Oilers quarterback Dan Pastorini both missed second half action with groin injuries but Rob Carpenter and second year quarterback Gifford Nielsen played well in relief during their initial NFL playoff competition. Linebacker Gregg Bingham's 15-yard interception return set up Toni Fritsch's second field goal- a 20-yarder with 4:18 remaining to give Houston a 13-7 edge. The Oilers' defense, which recorded six sacks overall, held the Broncos on the final two series with Curley Culp's third-down sack and Vernon Perry's fourth-down pass deflection the key plays.

Denver 7 **Houston** 3 0 3 13

TEAM	SCORING PLAY	QTR-INTO
Oilers	Fritsch 31 yd. field goal	1-4:58
Broncos	Preston 7 yd. pass from Morton (Turner kick)	1-11:33
Oilers	Campbell 3 yd. run (Fritsch kick)	2-14:14
Oilers	Fritsch 20 yd. field goal	4-10:42

Missed FG: Steinfort 50 Attendance: 48.776

	Broncos	Oilers
First downs	17	15
3rd-down conversion-att	4-13-31%	7-17-40%
Total yards	216	282
Rushing yards	112	135
Passing yards	104	147
Passes-compInt.	27-14-1	22-10-2
Punts-avg.	5-45.2	5-43.2
Punt return yards	2-25	5-42
Kickoff return yards	4-83	1-26
Fumbles-lost	1-0	0-0
Penalties-yards	7-70	2-19
Field goals made-att	0-1	2-2
Time of possession	27:38	32:22

RUSHING									
OILERS	Att	Yds	Lg	TD	BRONCOS	Att	Yds	Lg	TD
Campbell	16	50	9	1	Armstrong	12	51	15	0
Wilson	8	21	5	0	Preston	9	24	7	0
Coleman	2	5	4	0	Jensen	4	5	3	0
Carpenter	16	59	9	0	Canada	4	29	13	0
					Upchurch	1	3	3	0
					Morton	2	0	0	0
TOTALS	42	135	9	1	TOTALS	32	112	15	0
				PAS	SING				
OILERS	Att	Cmp	Yds	TD-I	BRONCOS	Att	Cmp	Yds	TD-I
Pastorini	18	8	149	0-1	Morton	27	14	144	1-1
Nielsen	4	2	9	0-1					
TOTALS	22	10	158	0-2	TOTALS	27	14	144	1-1

RECEIVING									
OILERS	Rec	Yds	Lg	TD	BRONCOS	Rec	Yds	Lg	TD
Coleman	1	41	41	0	Armstrong	2	22	13	0
Carpenter	3	26	13	0	Egloff	1	17	17	0
Barber	1	31	31	0	Preston	4	40	12	1
Wilson	4	53	20	0	Moses	3	47	25	0
Campbell	1	7	7	0	Jensen	1	11	11	0
					Canada	1	4	4	0
					Odom	2	3	3	0
TOTALS	10	158	41	0	TOTALS	14	144	25	0

INDIVIDUAL DEFENSE (press box stats)

OILERS - Leading Tackler: Bingham 7-3-10. Sacks: Dorris 3, Culp 2, Kennard 1. Int.: Bingham 1. FR: None.

BRONCOS - Leading Tackler: Gradishar 12-1-13. Sacks: Chavous 1. Int.: Thompson 1. FR: None.

AFC DIVISIONAL PLAYOFF GAME - 1979 Houston 17, San Diego 14 December 29, 1979 • San Diego Stadium

The Oilers advanced into their second consecutive AFC Championship Game on the strength of an opportunistic defense and a near-flawless performance by the offensive unit. First-year strong safety Vernon Perry set up 10 of the Oilers' 17 points with a postseason game record of four interceptions in addition to a 57-yard blocked field goal return. Second-year quarterback Gifford Nielsen and third-year running back Rob Carpenter started for regulars Dan Pastorini and Earl Campbell, who were sidelined with groin injuries. The Oilers intercepted AFC passing leader Dan Fouts five times. Nielsen, making his first NFL postseason start, completed a 47-yard scoring pass to Mike Renfro with 12:55 elapsed in the third period to provide the winning margin.

San Diego 7 **Houston** 0 10

TEAM	SCORING PLAY	QTR-INTO
Chargers	C. Williams 1 yd. run (Wood kick)	1-10:11
Oilers	Fritsch 26 yd. field goal	2-10:58
Oilers	Clark 1 yd. run (Fritsch kick)	2-14:41
Chargers	Mitchell 8 yd. run (Wood kick)	3-1:52
Oilers	Renfro 47 yd. pass from Nielson (Fritsch kick)	3-12:55

Missed FG: Wood 26 blocked

Attendance: 51,192

	Chargers	Oilers
First downs	25	15
3rd-down conversion-att	7-13-54%	8-16-50%
Total yards	380	259
Rushing yards	19	40
Passing yards	317	111
Passes-compInt.	47-25-5	19-10-1
Punts-avg.	2-32.0	6-40.7
Punt return yards	2-25	1-25
Kickoff return yards	5-88	3-53
Fumbles-lost	0-0	0-0
Penalties-yards	6-30	5-45
Field goals made-att	0-1	1-1
Time of possession	29:54	30:06

RUSHING									
OILERS	Att	Yds	Lg	TD	CHARGERS	Att	Yds	Lg	TD
Wilson	11	39	14	0	Mitchell	8	33	8	1
Carpenter	18	67	11	0	Williams	11	30	8	1
Clark	9	30	11	1					
Nielsen	2	12	14	0					
TOTALS	40	148	14	1	TOTALS	19	63	8	2
				PAS	SING				
OILERS	Att	Cmp	Yds	TD-I	CHARGERS	Att	Cmp	Yds	TD-I
Nielsen	19	10	111	1-1	Fouts	47	25	333	0-5
TOTALS	19	10	111	1-1	TOTALS	47	25	333	0-5
				RECE	IVING				
OILERS	Rec	Yds	Lg	TD	CHARGERS	Rec	Yds	Lg	TD
Barber	1	12	12	0	Mitchell	4	26	9	0
Carpenter	4	23	7	0	McCrary	1	34	34	0
Wilson	3	16	10	0	Jefferson	4	70	21	0
Renfro	1	47	47	1	Williams	4	30	12	0
Coleman	1	13	13	0	Joiner	4	81	30	0
					Floyd	3	51	23	0
					Klein	5	41	16	0
TOTALS									
IUIALS	10	111	47	1	TOTALS	25	333	34	0

INDIVIDUAL DEFENSE (press box stats)

OILERS - Leading Tackler: Perry 6-2-8. Sacks: Bethea 1, Dorris 1. Int.: Perry 4, Wilson 1. FR: None.

CHARGERS - Leading Tackler: Johnson 4-6-10, Fuller 8-2-10. Sacks: None. Int.: Williams 1. FR: None.

PLAYOFF GAME SUMMARIES

AFC CHAMPIONSHIP GAME – 1979 Pittsburgh 27, Houston 13 January 6, 1980 • Three Rivers Stadium

The Steelers held the Oilers to only 24 rushing yards but were also aided by a controversial non-touchdown call to come away with a 27-13 win. Houston jumped to a 7-0 lead just 2:30 into the game when Vernon Perry returned an interception 75 yards for a touchdown. Then after both teams exchanged field goals, Terry Bradshaw completed two touchdown passes, a 16-yarder to tight end Billy Cunningham and a 20-yard score to wide receiver John Stallworth. With the Steelers leading 17-10, the controversial play occurred during the last seconds of the third quarter. Quarterback Dan Pastorini threw a pass to Mike Renfro at the back of the end zone, and Renfro appeared to have caught it for a touchdown with both feet in bounds before he fell out of the end zone. However, the officials ruled the pass incomplete. Although the Oilers protested, and replays would later show that it was inconclusive, they had to settle for a 23-yard field goal. The Steelers would then score 10 unanswered points in the fourth quarter to clinch the victory.

 Pittsburgh.
 3
 14
 0
 10
 27

 Houston
 7
 3
 0
 3
 13

TEAM	SCORING PLAY	QTR-INTO
Oilers	Perry 75 yd. interception return (Fritsch kick)	1-2:30
Steelers	Bahr 21 yd. field goal	1-11:05
Oilers	Fritsch 27 yd. field goal	2-0:48
Steelers	Cunningham16 yd. pass from Bradshaw (Bahr kick)	2-5:27
Steelers	Stallworth 20 yd. pass from Bradshaw (Bahr kick)	2-12:26
Oilers	Fritsch 23 yd. field goal	4-0:03
Steelers	Bahr 39 yd. field goal	4-5:10
Steelers	Bleier 4 yd. run (Bahr kick)	4-14:06

Missed FG: Bahr 40WL Attendance: 50.475

	Steelers	Oilers
First downs	22	11
3rd-down conversion-att	13-19-68%	3-11-27%
Total yards	358	227
Rushing yards	161	24
Passing yards	197	203
Passes-compInt.	30-18-1	29-20-1
Punts-avg.	3-51	4-30
Punt return yards	3-8	2-8
Kickoff return yards	4-82	6-64
Fumbles-lost	1-1	4-2
Penalties-yards	5-34	2-10
Field goals made-att	2-3	2-2
Time of possession	32:56	27:04

RUSHING									
OILERS	Att	Yds	Lg	TD	STEELERS	Att	Yds	Lg	TD
Campbell	17	15	7	0	Harris	21	85	13	0
Wilson	4	9	3	0	Bleier	13	52	8	1
Caster	1	0	0	0	Bradshaw	1	25	25	0
					Thornton	1	-1	-1	0
TOTALS	22	24	7	0	TOTALS	36	161	25	1
		_		PASS			_		
OILERS	Att	Cmp	Yds	TD-I	STEELERS	Att	Cmp	Yds	TD-I
Pastorini	28	19	203	0-1	Bradshaw	30	18	219	2-1
Nielsen	1	1	9	0-0					
TOTALS	29	20	212	0-1	TOTALS	30	18	219	2-1
				DECE	IV/INIO				
===	_			RECE		_			
OILERS	Rec	Yds	Lg	TD	STEELERS	Rec	Yds	Lg	TD
OILERS Wilson	Rec 7	Yds 60	Lg			Rec 3	Yds 52	Lg	TD
				TD	STEELERS				
Wilson	7	60	41	TD 0	STEELERS Stallworth	3	52	20	1
Wilson Coleman	7 2	60 46	41 32	TD 0 0	STEELERS Stallworth Swann	3 4	52 64	20 21	1 0
Wilson Coleman Carpenter	7 2 5	60 46 23	41 32 14	0 0 0	STEELERS Stallworth Swann Harris	3 4	52 64 50	20 21 15	1 0 0
Wilson Coleman Carpenter Renfro	7 2 5 3	60 46 23 52	41 32 14 19	0 0 0 0	STEELERS Stallworth Swann Harris Bleier	3 4 6	52 64 50 39	20 21 15 20	1 0 0 0
Wilson Coleman Carpenter Renfro Campbell	7 2 5 3 1	60 46 23 52 11	41 32 14 19 11	0 0 0 0 0	STEELERS Stallworth Swann Harris Bleier	3 4 6	52 64 50 39	20 21 15 20	1 0 0 0

INDIVIDUAL DEFENSE (press box stats)

OILERS – Leading Tackler: Stringer 11-2-13. Sacks: Bethea 1, Stensrud 1, Dorris 1. Int.: Perry 1. FR: Carter 1, Renfro 1.

STEELERS – Leading Tackler: Lambert 7-4-11. Sacks: Greenwood 1. Int.: Woodruff 1. FR: Shell 1, Blount 1.

AFC WILD CARD GAME – 1980 Oakland 27, Houston 7 December 28, 1980 • Alameda County Coliseum

The Raiders advanced to the divisional playoffs by shutting out the Oilers over the final three quarters. Oakland converted Earl Campbell's fumble on the first play of the game into Chris Bahr's 47-yard field goal, but Campbell came back to score on a one-yard plunge to give Houston a 7-3 lead. Jim Plunkett's one-yard touchdown pass to Todd Christensen early in the second quarter put the Raiders ahead to stay 10-7. Plunkett added another touchdown on a 44-yard pass to Arthur Whittington on the first play of the final period. Kenny King's 31-yard run set up Bahr's 37-yard field goal that gave Oakland a 20-7 edge. Lester Hayes added two interceptions to his NFL-leading 13 during the regular season. He picked off Ken Stabler's pass in the end zone to end a Houston scoring threat in the third period. In the fourth quarter Hayes' 20-yard interception return capped the Raiders' scoring.

 Oakland
3
 7
 0
 17
 27

 Houston
7
 0
 0
 0
 7

TEAM	SCORING PLAY	QTR-INTO
Raiders	Bahr 47 yd. field goal	1-1:45
Oilers	Campbell 1 yd. run (Fritsch kick)	1-13:15
Raiders	Christensen 1 yd. pass from Plunkett (Bahr kick)	2-9:25
Raiders	Whittington 44 yd. pass from Plunkett (Bahr kick)	4-0:07
Raiders	Bahr 37 yd. field goal	4-8:35
Raiders	Hayes 20 yd. interception return (Bahr kick)	4-9:31

Missed FG: Fritsch 45 short, 37 blocked

Attendance: N/A

	Raiders	Oilers
First downs	12	18
3rd-down conversion-att	3-15-20%	2-15-13%
Total yards	250	275
Rushing yards	111	97
Passing yards	139	178
Passes-compInt.	23-8-1	21-15-2
Punts-avg.	9-51.1	9-44.0
Punt return yards	6-29	7-84
Kickoff return yards	2-47	6-118
Fumbles-lost	2-0	1-1
Penalties-yards	14-91	8-64
Field goals made-att	2-2	0-2
Time of possession	27:56	32:04

RUSHING									
OILERS	Att	Yds	Lg	TD	RAIDERS	Att	Yds	Lg	TD
Campbell	27	91	14	1	King	13	55	27	0
Carpenter	5	9	4	0	Van Eeghen	14	46	9	0
Wilson	1	-3	-3	0	Whittington	5	11	7	0
					Jensen	2	0	0	0
					Plunkett	1	-1	-1	0
TOTALS	29	97	22	0	TOTALS	35	111	27	0
				DAS	SING				

OILERS	Att	Cmp	Yds	TD-I	RAIDERS	Att	Cmp	Yds	TD-I
Stabler	26	15	243	0-2	Plunkett	23	8	168	2-1
Campbell	1	0	0	0-0					
TOTALS	27	15	243	0-2	TOTALS	23	8	168	2-1
RECEIVING									

OILERS	Rec	Yds	۱a	TD	RAIDERS	Doo	Yds	La	TD
	Rec	rus	Lg			Rec	Tus	Ly	
Barber	4	83	33	0	Whittington	2	64	44	1
Renfro	3	69	39	0	Chester	2	12	10	0
Casper	3	31	12	0	King	1	37	37	0
Carpenter	3	26	14	0	Branch	1	33	33	0
Coleman	1	23	23	0	Van Eeghen	1	21	21	0
B. Johnson	1	11	11	0	Christensen	1	1	1	1
TOTALS	15	243	39	0	TOTALS	8	168	44	2

INDIVIDUAL DEFENSE (press box stats)

OILERS – Leading Tackler: Brazile 9-2-11. Sacks: Bethea 2.0, Bingham 1.0. Int.: Perry 1. FR: None.

RAIDERS – Leading Tackler: Kinlaw 8-2-10. Sacks: Davis 2.0, Hayes 2.0, Browning 1.0, Hendricks 1.0, Jones 1.0. Int.: Hayes 2. FR: McKinney 1, Davis 1.

PLAYOFF GAME SUMMARIES

AFC WILD CARD PLAYOFF GAME – 1987 Houston 23, Seattle 20 (OT) January 3, 1988 • Astrodome

Oilers kicker Tony Zendejas atoned for a fourth-quarter 29-yard field goal miss by converting a 42-yarder 8:05 into overtime to help Houston advance to the divisional playoffs for the first time since 1980. Quarterback Warren Moon completed 21 of 32 passes for 273 yards and one touchdown in his initial NFL playoff game. Drew Hill and Ernest Givins combined for 13 catches for 173 yards, including six for 71 on third downs. Wide receiver Willie Drewrey's first NFL touchdown catch, a 29-yarder, gave the Oilers a 20-13 lead in the third quarter. However, Seattle quarterback Dave Krieg hit wide receiver Steve Largent on a 12-yard scoring pass in the final 1:47 to tie the score and send the game into overtime. Houston held a 47:44 to 20:21 time-of-possession advantage over Seattle and outgained the Seahawks 437 yards to 250.

 Seattle
 ...
 ...
 ...
 ...
 ...
 ...
 ...
 ...
 ...
 ...
 ...
 ...
 ...
 ...
 ...
 ...
 ...
 ...
 ...
 ...
 ...
 ...
 ...
 ...
 ...
 ...
 ...
 ...
 ...
 ...
 ...
 ...
 ...
 ...
 ...
 ...
 ...
 ...
 ...
 ...
 ...
 ...
 ...
 ...
 ...
 ...
 ...
 ...
 ...
 ...
 ...
 ...
 ...
 ...
 ...
 ...
 ...
 ...
 ...
 ...
 ...
 ...
 ...
 ...
 ...
 ...
 ...
 ...
 ...
 ...
 ...
 ...
 ...
 ...
 ...
 ...
 ...
 ...
 ...
 ...
 ...
 ...
 ...
 ...
 ...
 ...
 ...
 ...
 ...
 ...
 ...
 ...
 ...
 ...
 ...
 ...
 ...
 ...
 ...
 ...
 ...
 ...
 ...
 ...
 ...
 <

TEAM	SCORING PLAY	QTR-INTO
Seahawks	Largent 20 yd. pass from Krieg (Johnson kick)	1-3:16
Oilers	Zendejas 47 yd. field goal	1-10:16
Oilers	Rozier 1 yd. run (Zendejas kick)	2-1:43
Oilers	Zendejas 49 yd. field goal	2-8:11
Seahawks	Johnson 33 yd. field goal	2-11:50
Seahawks	Johnson 41 yd. field goal	3-6:37
Oilers	Drewrey 29 yd. pass from Moon (Zendejas kick)	3-12:26
Seahawks	Largent 12 yd. pass from Krieg (Johnson kick)	4-14:34
Oilers	Zendejas 42 yd. field goal	5-8:05

Missed FG: Zendejas 52R, 29L Attendance: 49,622

	Seahawks Oilers			
First downs	11	27		
3rd-down conversion-att	2-12-16%	10-18-55%		
4th-down conversion-att	1-1-100%	0-0-0%		
Total yards	250	437		
Rushing yards	29	178		
Passing yards	221	259		
Passes-compInt.	39-16-0	32-21-1		
Punts-avg.	7-44.3	3-35.0		
Punt return yards	2-66	4-27		
Kickoff return yards	6-132	4-65		
Fumbles-lost	1-1	2-1		
Penalties-yards	3-20	4-25		
Field goals made-att	2-2	3-5		
Time of possession	20:21	47:44		

RUSHING								
Att	Yds	Lg	TD	SEAHAWKS	Att	Yds	Lg	TD
21	66	11	1	Williams	7	27	10	0
12	74	16	0	Morris	4	2	4	0
11	29	5	0					
4	-2	0	0					
2	11	9	0					
50	178	16	1	TOTALS	11	29	10	0
	21 12 11 4 2	21 66 12 74 11 29 4 -2 2 11	21 66 11 12 74 16 11 29 5 4 -2 0 2 11 9	Att Yds Lg TD 21 66 11 1 12 74 16 0 11 29 5 0 4 -2 0 0 2 11 9 0	21 66 11 1 Williams 12 74 16 0 Morris 11 29 5 0 4 -2 0 0 2 11 9 0	Att Yds Lg TD SEAHAWKS Att 21 66 11 1 Williams 7 12 74 16 0 Morris 4 11 29 5 0 0 4 -2 0 0 0 2 11 9 0 0	Att Yds Lg TD SEAHAWKS Att Yds 21 66 11 1 Williams 7 27 12 74 16 0 Morris 4 2 11 29 5 0 4 -2 0 0 -2 1 9 0 0 -2 0 0 -2 0 0 -2 0 0 0 -2 0 </td <td>Att Vds Lg TD SEAHAWKS Att Yds Lg 21 66 11 1 Williams 7 27 10 12 74 16 0 Morris 4 2 4 11 29 5 0</td>	Att Vds Lg TD SEAHAWKS Att Yds Lg 21 66 11 1 Williams 7 27 10 12 74 16 0 Morris 4 2 4 11 29 5 0

PASSING									
OILERS	Att	Cmp	Yds	TD-I	SEAHAWKS	Att	Cmp	Yds	TD-I
Moon	32	21	273	1-1	Krieg	38	16	237	2-0
					Williams	1	0	0	0-0
TOTALS	32	21	273	1-1	TOTALS	39	16	237	2-0

RECEIVING									
OILERS	Rec	Yds	Lg	TD	SEAHAWKS	Rec	Yds	Lg	TD
Rozier	1	7	7	0	Largent	7	132	33	2
Hill	6	84	15	0	Butler	3	73	32	0
Givins	7	89	19	0	Williams	2	5	3	0
Pinkett	1	3	3	0	Skansi	2	13	7	0
Highsmith	2	17	11	0	Morris	1	6	6	0
Drewrey	3	62	29	1	Tice	1	8	8	0
Wallace	1	11	11	0					
TOTALS	21	273	29	1	TOTALS	16	237	33	2

INDIVIDUAL DEFENSE (press box stats)

OILERS – Leading Tackler: Bostic 2-3-5. Sacks: Childress 1.0, Meads 0.5, Lyles 0.5. Int.: Brown 1. FR: Bostic 1, Fuller 1.

SEAHAWKS – Leading Tackler: Bosworth 9-8-17. Sacks: Gaines 1, Bryant 1. Int.: Jenkins 1. FR: Young 1.

AFC DIVISIONAL PLAYOFF GAME – 1987 Denver 34, Houston 10 January 10, 1988 • Mile High Stadium

John Elway passed for two touchdowns and ran for a third as the Broncos defeated the Oilers 34-10 to become the first AFC West team since the San Diego Chargers of 1980 and 1981 to play in consecutive AFC Championship Games. Denver capitalized on two Houston turnovers to take a 14-0 first quarter lead. Safety Steve Wilson recovered Warren Moon's lateral to Mike Rozier at the Oilers' 1-yard line to set up Gene Lang's one-yard run. Karl Mecklenburg's interception on Houston's next possession led to Elway's first touchdown pass, a 27-yarder to Clarence Kay. Kay also caught a one-yarder in the second quarter for the first two-touchdown game of his four-year career. Elway, who completed 14 of 25 passes for 259 yards, scored on a three-yard run with 4:23 remaining to seal the win.

TEAM	SCORING PLAY	QTR-INTO
Broncos	Lang 1 yd. run (Karlis kick)	1-6:19
Broncos	Kay 27 yd. pass from Elway (Karlis kick)	1-13:34
Broncos	Karlis 43 yd. field goal	2-3:20
Oilers	Zendejas 46 yd. field goal	2-9:03
Broncos	Kay 1 yd. pass from Elway (Karlis kick)	2-13:08
Broncos	Karlis 23 yd. field goal	3-2:29
Oilers	Givins 19 yd. pass from Moon (Zendejas kick)	4-6:38
Broncos	Elway 3 yd. run (Karlis kick)	4-10:33

Missed FG: None Attendance: 75,968

	Broncos	Oilers
First downs	19	20
3rd-down conversion-att	4-9-44%	8-16-50%
4th-down conversion-att	2-4-50%	1-1-100%
Total yards	316	337
Rushing yards	61	73
Passing yards	255	264
Passes-compInt.	25-14-1	43-24-2
Punts-avg.	2-46.0	3-44.7
Punt return yards	2-15	0-0
Kickoff return yards	2-28	3-62
Fumbles-lost	0-0	2-1
Penalties-yards	4-35	10-73
Field goals made-att	2-2	1-1
Time of possession	27:27	32:33

RUSHING									
OILERS	Att	Yds	Lg	TD	BRONCOS	Att	Yds	Lg	TD
Rozier	9	25	8	0	Winder	13	46	8	0
Pinkett	6	20	8	0	Sewell	5	9	5	0
Moon	5	15	7	0	Elway	4	8	4	1
Highsmith	5	13	11	0	Bell	2	7	5	0
Givins	1	0	0	0	Kubiak	2	-3	-1	0
					Lang	3	-6	1	1
TOTALS	26	73	11	0	TOTALS	29	61	8	2

				PAS	SING				
OILERS	Att	Cmp	Yds	TD-I	BRONCOS	Att	Cmp	Yds	TD-I
Moon	43	24	264	1-2	Elway	25	14	259	2-1
TOTALS	43	24	264	1-2	TOTALS	25	14	259	2-1
				RECE	IVING				
OILERS	Rec	Yds	Lg	TD	BRONCOS	Rec	Yds	Lg	TD
OILERS Hill	Rec 5	Yds 93	Lg 24	TD 0	Johnson	Rec 4	Yds 105	Lg 55	TD 0
Hill	5	93	24	0	Johnson	4	105	55	0
Hill Givins	5 6	93 84	24 19	0 1	Johnson Kay	4 3	105 57	55 29	0 2
Hill Givins Duncan	5 6 4	93 84 32	24 19 13	0 1 0	Johnson Kay Sewell	4 3 3	105 57 41	55 29 25	0 2 0

INDIVIDUAL DEFENSE (press box stats)

Nattiel

TOTALS

0

259

55

OILERS – Leading Tackler: Donaldson 7-1-8. Sacks: Martin 1. Int.: Allen 1. FR: None

6 0

24

6

5 5 0

24 264

BRONCOS – Leading Tackler: Dennison 6-2-8. Sacks: None. Int.: Haynes 1, Mecklenburg 1. FR: Wilson 1.

Rozier

Pinkett

TOTALS

PLAYOFF GAME SUMMARIES

AFC WILD CARD PLAYOFF GAME – 1988 Houston 24, Cleveland 23 December 24, 1988 • Cleveland Stadium

The Oilers advanced to the AFC divisional round of the playoffs for the second straight year with a 24-23 win over the Browns. Allen Pinkett scored two touchdowns within a 15-second span of the second quarter, and Warren Moon rallied Houston with 10 fourth-quarter points for the win. Moon's 14-yard scoring pass to Pinkett seven seconds into the second quarter capped a 17-play, 91-yard drive and gave Houston a 7-3 lead. Nose tackle Richard Byrd recovered Don Strock's fumble on the Browns' next play from scrimmage, and Pinkett scored one play later on a 16-yard run for a 14-9 halftime lead. Mike Pagel replaced the injured Strock and completed a 14-yard touchdown pass to Webster Slaughter late in the third quarter for Cleveland's last lead of the day 16-14. Moon directed a 76-yard drive capped by Lorenzo White's one-yard run as Houston regained the lead 21-16. Richard Johnson's interception on the Browns' next possession led to Tony Zendejas's game-winning 49-yard field goal with 1:54 to play.

 Cleveland
 3
 6
 7
 7
 23

 Houston
 7
 7
 0
 10
 24

TEAM	SCORING PLAY	QTR-INTO
Browns	Bahr 33 yd. field goal	1-5:17
Oilers	Pinkett 14 yd. pass from Moon (Zendejas kick)	2-0:07
Oilers	Pinkett 16 yd. run (Zendejas kick)	2-0:22
Browns	Bahr 26 yd. field goal	2-6:27
Browns	Bahr 28 yd. field goal	2-11:41
Brwns	Slaughter 14 yd. pass from Pagel (Bahr kick)	3-12:24
Oilers	White 1 yd. run (Zendejas kick)	4-2:35
Oilers	Zendejas 49 yd. field goal	4-13:06
Browns	Slaughter 2 yd. pass from Pagel (Bahr kick)	4-14:29

Missed FG: None Attendance: 74,977

	Browns	Oilers
First downs	19	19
3rd-down conversion-att	5-12-41%	8-14-57%
4th-down conversion-att	0-0-0%	0-0-0%
Total yards	260	334
Rushing yards	68	129
Passing yards	192	205
Passes-compInt.	28-19-1	26-16-3
Punts-avg.	3-35.3	3-37.7
Punt return yards	3-27	0-0
Kickoff return yards	3-75	5-72
Fumbles-lost	1-1	2-0
Penalties-yards	9-75	13-118
Field goals made-att	3-3	1-1
Time of possession	26:36	33:24

RUSHING									
OILERS	Att	Yds	Lg	TD	BROWNS	Att	Yds	Lg	TD
Pinkett	14	82	27	1	Mack	12	14	7	0
Highsmith	2	3	3	0	Byner	9	57	16	0
White	12	30	5	1	Strock	1	0	0	0
Moon	6	16	12	0	Pagel	1	-1	-1	0
Givins	1	-2	-2	0	Fonteno	3	-2	5	0
TOTALS	35	129	27	2	TOTALS	26	68	16	0

PASSING									
OILERS	Att	Cmp	Yds	TD-I	BROWNS	Att	Cmp	Yds	TD-I
Moon	26	16	213	1-3	Strock	3	2	13	0-0
					Pagel	25	17	179	2-1
TOTALS	26	16	213	1-3	TOTALS	28	19	192	2-1

RECEIVING									
OILERS	Rec	Yds	Lg	TD	BROWNS	Rec	Yds	Lg	TD
Pinkett	2	24	14	1	Mack	1	6	6	0
White	1	1	1	0	Slaughter	5	58	18	2
Hill	5	73	22	0	Byner	3	10	8	0
Highsmith	1	8	8	0	Langhorne	6	57	17	0
Duncan	2	33	18	0	Weathers	2	27	18	0
Jeffires	3	52	35	0	Brennan	2	34	25	0
Givins	1	8	8	0					
Williams	1	14	14	0					
TOTALS	16	213	35	1	TOTALS	19	192	25	2

INDIVIDUAL DEFENSE (press box stats)

OILERS – Leading Tackler: Allen 7-1-8. Sacks: None. Int.: Johnson 1. FR: Byrd 1. **BROWNS** – Leading Tackler: Golic 5-4-9. Sacks: Johnson 1.0. Int.: Wright 2, Harper 1. FR: None.

AFC DIVISIONAL PLAYOFF GAME – 1988 Buffalo 17, Houston 10 January 1, 1989 • Rich Stadium

Buffalo's special teams blocked a punt and a field goal, and the defense registered an interception and a fumble recovery in the fourth quarter, as the Bills advanced to their first-ever AFC Championship Game. Quarterback Jim Kelley completed a teamplayoff record 19 of 33 passes for 244 yards with one interception. Rookie running back Thurman Thomas led all rushers with 75 yards on seven carries, including an 11-yard touchdown run that gave Buffalo a 14-3 lead in the third quarter. Robb Riddick's one-yard scoring run followed a blocked punt by safety Leonard Smith. Safety Mark Kelso intercepted a Warren Moon pass on the Oilers' second play of the fourth quarter. Derrick Burroughs's fumble recovery on Houston's next possession helped Buffalo preserve the win in their first-ever playoff game at Rich Stadium.

Buffalo 0 7 7 3 17 **Houston** 0 3 0 7 10

TEAM	SCORING PLAY	QTR-INTO
Bills	Riddick 1 yd. run (Norwood kick)	2-4:25
Oilers	Zendejas 35 yd. field goal	2-10:28
Bills	Thomas 11 yd. run (Norwood kick)	3-12:02
Bills	Norwood 27 yd. field goal	4-3:25
Oilers	Rozier 1 yd. run (Zendejas kick)	4-9:48

Missed FG: Zendejas 37 blocked, 31WL, Norwood 50, 36WL

Attendance: 79,532

	Bills	Oilers
First downs	18	20
3rd-down conversion-att	3-14-21%	3-12-25%
4th-down conversion-att	0-2-0%	0-0-0%
Total yards	372	351
Rushing yards	135	125
Passing yards	237	226
Passes-compInt.	33-19-1	33-17-1
Punts-avg.	4-39.3	6-37.2
Punt return yards	4-56	1-6
Kickoff return yards	3-57	4-48
Fumbles-lost	1-0	5-2
Penalties-yards	8-57	8-60
Field goals made-att	1-3	1-3
Time of possession	28:53	31:07

1 o o . poodoo				_0.00	0				
				RUS	HING				
OILERS	Att	Yds	Lg	TD	BILLS	Att	Yds	Lg	TD
Highsmith	5	57	31	0	Thomas	7	75	40	1
Rozier	13	44	8	0	Mueller	7	24	14	0
Moon	5	11	5	0	Kelly	3	18	10	0
Pinkett	3	13	10	0	Riddick	9	12	5	1
					Reed	1	-1	-1	0
					Harmon	1	7	7	0
					Byrum	1	0	0	0
TOTALS	26	125	31	1	TOTALS	29	135	40	2
					SING				
OILERS		Cmp	Yds	TD-I	BILLS		Cmp		TD-I
Moon	33	17	240	0-1	Kelly	33	19	244	0-1
TOTALS	33	17	240	0-1	TOTALS	33	19	244	0-1
	_				IVING	_			
OILERS	Rec	Yds	Lg	TD	BILLS	Rec	Yds	Lg	TD
Hill	4	62	21	0	Reed	6	91	53	0
Highsmith	2	3	7	0	Metzelaars	1	7	7	0
Jeffires	5	78	27	0	Burkett	3	55	26	0
Givins	1	23	23	0	Johnson	3	31	18	0
Duncan	1	9	9	0	Harmon	5	58	17	0
Pinkett	2	21	15	0	Mueller	1	2	2	0
Harris	2	44	29	0					
TOTALS	17	240	29	0	TOTALS	19	244	53	0

INDIVIDUAL DEFENSE (press box stats)

OILERS – Leading Tackler: Brown 8-1-9, Grimsley 9-0-9. Sacks: Childress 1. Int.: Eaton 1. FR: Highsmith 1, Pinkett 1.

BILLS – Leading Tackler: Talley 7-0-7, Still 5-2-7. Sacks: Talley 1, Smith 1. Int.: Kelso 1. FR: Smith 1. Bennett 1.

PLAYOFF GAME SUMMARIES

AFC WILD CARD PLAYOFF GAME – 1989 Pittsburgh 26, Houston 23 (OT) December 31, 1989 • Astrodome

Gary Anderson kicked a 50-yard field goal 3:26 into overtime to cap Pittsburgh's 26-23 comeback win over the Oilers and earn its first playoff victory since 1984. The Steelers, despite being outgained by Houston 380 to 289 total yards, led the game for more than three quarters. Rookie running back Tim Worley converted a fourth-and-one play into a nine-yard touchdown run and Anderson kicked field goals of 25, 30, and 48 yards for a 16-9 fourth-quarter lead. Warren Moon tied the score with an 18-yard touchdown pass to Ernest Givins and gave the Oilers their only lead, 23-16, when he found Givins on a nine-yard scoring pass with six minutes to play. Pittsburgh's Buddy Brister countered with an 82-yard, 11-play drive capped by Merril Hoge's one-yard touchdown plunge with 46 seconds remaining. Anderson's extra point tied the score and sent the game into overtime. Rod Woodson recovered Lorenzo White's fumble on the Oilers' first play in overtime to set up Anderson's decisive field goal.

 Pittsburgh.
 .7
 3
 3
 10
 3
 26

 Houston
 .0
 6
 3
 14
 0
 23

TEAM	SCORING PLAY	QTR-INTO
Steelers	Worley 9 yd. run (Anderson kick)	1-12:07
Oilers	Zendejas 26 yd. field goal	2-5:53
Oilers	Zendejas 35 yd. field goal	2-8:50
Steelers	Anderson 25 yd. field goal	2-13:03
Oilers	Zendejas26 yd. field goal	3-3:30
Steelers	Anderson 30 yd. field goal	3-11:55
Steelers	Anderson 48 yd. field goal	4-0:30
Oilers	Givins 18 yd. pass from Moon (Zendejas kick)	4-5:46
Oilers	Givins 9 yd. pass from Moon (Zendejas kick)	4-8:58
Steelers	Hoge 2 yd. run (Anderson kick)	4-14:14
Steelers	Anderson 50 yd. field goal	5-3:26

Missed FG: Zendejas 55 Short Attendance: 58,306

Steelers Oilers First downs 22 3rd-down conversion-att 3-14-21% 8-18-44% 4th-down conversion-att 1-1-100% 0-0-0% Total yards 289 380 Rushing yards 177 65 Passing yards 112 315 33-15-0 48-29-0 Passes-comp.-Int. Punts-avg. 6-25.3 4-33.0 Punt return yards 2-20 1-0 Kickoff return yards 6-99 2-27 Fumbles-lost 1-1 3-1 Penalties-yards 5-40 8-45 Field goals made-att 4-4 3-4 Time of possession 27:42 35:44

RUSHING											
OILERS	Att	Yds	Lg	TD	STEELERS	Att	Yds	Lg	TD		
Highsmith	2	2	4	0	Hoge	17	100	49	1		
Rozier	5	12	3	0	Worley	11	54	12	1		
White	7	13	5	0	Brister	1	1	1	0		
Pinkett	8	26	6	0	Stone	1	22	22	0		
Moon	3	12	5	0							
TOTALS	25	65	6	0	TOTALS	30	177	49	2		

PASSING										
OILERS	Att	Cmp	Yds	TD-I	STEELERS	Att	Cmp	Yds	TD-I	
Moon	48	29	315	2-0	Brister	33	15	127	0-0	
TOTALS	48	29	315	2-0	TOTALS	33	15	127	0-0	

				DECE	IVING				
OILERS	Rec	Yds	Lg	TD	STEELERS	Rec	Yds	Lg	TD
Givins	11	136	30	2	Mularkey	3	40	20	0
Hill	6	98	32	0	Stock	1	7	7	0
Rozier	1	5	5	0	Worley	4	23	10	0
Jeffires	3	16	7	0	Hoge	3	26	17	0
Pinkett	3	24	12	0	Lipps	3	24	10	0
Duncan	2	15	9	0	Hill	1	7	7	0
Highsmith	3	21	11	0					
TOTALS	29	315	32	2	TOTALS	15	127	20	0

INDIVIDUAL DEFENSE (press box stats)

OILERS – Leading Tackler: Meads 6-4-10. Sacks: Fairs 1.0. Int.: None. FF: Brown 1. FR: McDowell 1, Moon 1, Pinkett 1.

STEELERS – Leading Tackler: Woodson 6-2-8, Lake 4-4-8. Sacks: None. Int.: None. FF: Woodson 1, Stone 1. FR: Woodson 1.

AFC WILD CARD PLAYOFF GAME – 1990 Cincinnati 41, Houston 14 January 6, 1991 • Riverfront Stadium

Boomer Esiason completed two touchdown passes and ran for a third in the Benglas' victory over the Oilers. Cincinnati built a 20-0 halftime lead as Ickey Woods ran one yard for a touchdown. Esiason flipped a two-yard scoring pass to Harold Green, and Jim Breech kicked two field goals (27 and 30 yards) in the first half. Cincinnati increased its lead to 34-0 in the third quarter when Eric Ball ran three yards for a touchdown and Esiason scored on a 10-yard keeper following James Francis's fumble recovery at Houston's 10-yard line. The Oilers scored on two touchdown passes from Cody Carlson to Ernest Givins (16 and 5 yards). Cincinnati held a 39:45 to 20:15 time-of-possession advantage.

 Cincinnati
 10
 10
 14
 7
 41

 Houston
 0
 0
 7
 7
 14

TEAM	SCORING PLAY	QTR-INTO
Bengals	Woods 1 yd. run (Breech kick)	1-6:24
Bengals	Breech 27 yd. field goal	1-13:50
Bengals	Green 2 yd. pass from Esiason (Breech kick)	2-5:42
Bengals	Breech 30 yd. field goal	2-14:17
Bengals	Ball 3 yd. run (Breech kick)	3-3:26
Bengals	Esiason10 yd. run (Breech kick)	3-3:51
Oilers	Givins 16 yd. pass from Carlson (Garcia kick)	3-9:45
Bengals	Kattus 9 yd. pass from Esiason (Breech kick)	4-0:51
Oilers	Givins 5 yd. pass from Carlson (Garcia kick)	4-8:01

Missed FG: None Attendance: 60,012

	Bengals	Oilers
First downs	24	13
3rd-down conversion-att	4-13-30%	2-9-22%
4th-down conversion-att	2-2-100%	0-0-0%
Total yards	349	226
Rushing yards	187	67
Passing yards	162	165
Passes-compInt.	25-15-1	33-16-1
Punts-avg.	3-45.0	6-42.6
Punt return yards	3-42	1-19
Kickoff return yards	3-58	6-114
Fumbles-lost	1-0	2-1
Penalties-yards	4-40	5-33
Field goals made-att	2-2	0-0
Time of possession	39:45	20:15

RUSHING										
OILERS	Att	Yds	Lg	TD	BENGALS	Att	Yds	Lg	TD	
White	4	2	5	0	Woods	6	11	4	1	
Carlson	4	22	12	0	Brooks	6	17	14	0	
Pinkett	5	43	16	0	Esiason	5	57	14	1	
					Ball	7	33	14	1	
					Green	11	55	12	0	
					Jennings	6	16	10	0	
					Wilhelm	3	-2	0	0	
TOTALS	13	67	16	0	TOTALS	44	187	14	3	

PASSING											
OILERS	Att	Cmp	Yds	TD-I	BENGALS	Att	Cmp	Yds	TD-I		
Carlson	33	16	165	2-1	Esiason	20	14	150	2-0		
					Wilhelm	5	1	12	0-0		
TOTALS	33	16	165	2-1	TOTALS	25	15	162	2-0		

RECEIVING												
OILERS	Rec	Yds	Lg	TD	BENGALS	Rec	Yds	Lg	TD			
White	1	5	5	0	Jennings	2	15	12	0			
Hill	1	5	5	0	Holman	2	51	46	0			
Jeffires	2	33	23	0	Woods	2	13	9	0			
Duncan	1	15	15	0	McGee	2	23	19	0			
Harris	4	37	17	0	Green	2	15	13	1			
Givins	6	60	16	2	Brown	2	14	9	0			
Pinkett	1	10	10	0	Kattus	2	19	10	1			
					Barber	1	12	12	0			
TOTALS	16	165	23	2	TOTALS	12	152	46	2			

INDIVIDUAL DEFENSE (press box stats)

OILERS – Leading Tackler: Kinard 8-4-12. Sacks: None. Int.: None. FF: None. FR:

BENGALS – Leading Tackler: Thomas 6-1-7. Sacks: None. Int.: Fulcher 1. FF: None. FR: Francis 1, Jennings 1.

PLAYOFF GAME SUMMARIES

AFC WILD CARD PLAYOFF GAME – 1991 Houston 17, N.Y. Jets 10 December 29, 1991 • Astrodome

Warren Moon threw a pair of touchdown passes to Ernest Givins and the Oilers' defense stopped the Jets inside Houston's 5-yard line twice in the second half to preserve the victory. The Oilers led 14-10 entering the third quarter, when the Jets took the second-half kickoff and consumed more than eight minutes while driving to the Houston 8-yard line. On third down, Ken O'Brien's pass was intercepted by safety Bubba McDowell at the 2. After Al Del Greco's 53-yard field goal put the Oilers ahead 17-10 early in the fourth quarter, New York drove to the Houston 3. But on third down, Al Smith stopped Brad Baxter for no gain. The Jets had one more chance after recovering Moon's fumble at the Oilers' 26 with 4:59 left in the game, but New York could not convert a first down. For Houston, Moon completed 28 of 40 passes for 271 yards, and Drew Hill had nine catches for 77 yards.

 New York
 ...
 0
 10
 0
 0
 10

 Houston
 ...
 7
 7
 0
 3
 17

TEAM	SCORING PLAY	QTR-INTO
Oilers	E. Givins 5 yd. pass from Moon (Del Greco kick)	1-9:16
Jets	A. Toon 10 yd. pass from O'Brien (Allegre kick)	2-2:44
Oilers	E. Givins 20 yd. pass from Moon (Del Greco kick)	2-11:04
Jets	Allegre 33 yd. field goal	2-14:56
Oilers	Del Greco 53 yd. field goal	4-1:31

Missed FG: Greco 46WR Attendance: 61,485

	Jets	Oilers
First downs	18	21
3rd-down conversion-att	6-12-50%	8-14-57%
4th-down conversion-att	0-2-0%	0-0-0%
Total yards	285	303
Rushing yards	71	71
Passing yards	214	232
Passes-compInt.	31-21-3	40-28-1
Punts-avg.	2-36	2-44.5
Punt return yards	0-0	0-0
Kickoff return yards	3-54	1-0
Fumbles-lost	0-0	3-1
Penalties-yards	5-45	8-55
Field goals made-att	1-1	1-2
Time of possession	26:20	33:40

RUSHING

OILERS	Att	Yds	Lg	TD	JETS	Att	Yds	Lg	TD
L. White	17	65	12	0	J. Hector	11	43	8	0
W. Moon	3	6	7	0	B. Baxter	5	14	5	0
					K. O'Brien	2	10	8	0
					F. McNeil	5	4	5	0
TOTALS	20	71	12	0	TOTALS	23	71	8	0

PASSING											
OILERS	Att	Cmp	Yds	TD-I	JETS	Att	Cmp	Yds	TD-I		
W. Moon	40	28	271	2-1	K. O'Brien	31	21	221	1-3		
TOTALS	40	28	271	2-1	TOTALS	31	21	221	1-3		

RECEIVING											
OILERS	Rec	Yds	Lg	TD	JETS	Rec	Yds	Lg	TD		
E. Givins	6	83	35	2	A. Toon	8	96	22	1		
D. Hill	9	77	20	0	R. Moore	4	70	31	0		
H. Jeffires	4	49	24	0	F. McNeil	4	23	10	0		
L. White	4	31	17	0	M. Boyer	3	20	11	0		
C. Duncan	4	24	8	0	T. Mathis	2	12	6	0		
L. Harris	1	7	7	0							
TOTALS	28	271	35	2	TOTALS	21	221	31	1		

INDIVIDUAL DEFENSE (press box stats)

OILERS – Leading Tackler: Lathon 4-7-11. Sacks: Williams 1. Int.: McDowell 2, Orlando 1. FF: None. FR: Moon 2.

JETS – Leading Tackler: Clifton 5-6-11, Stargell 8-3-11. Sacks: Lewis 2.0, Lageman 1.0, Young 1.0 . Int.: McMillan 1. FF: Young 1, Lageman 1. FR: Stargell 1.

AFC DIVISIONAL PLAYOFF GAME – 1991 Denver 26, Houston 24 January 4, 1992 • Mile High Stadium

David Treadwell's 28-yard field goal with 16 seconds remaining capped a dramatic 87-yard drive in the closing moments to lift the Broncos over the Oilers. Treadwell's winning kick came shortly after John Elway's 44-yard completion to Vance Johnson on fourth-and-10 from the Denver 35-yard line. Earlier on the drive, Elway scrambled seven yards for a first down on fourth-and-6 from the 28. And it was Elway's 22-yard completion to Michael Young that got the Broncos out of a hole at their own 2-yard line. Denver started the winning drive there with no time outs left after Houston's Greg Montgomery dropped his punt out of bounds with 2:07 left in the game. Warren Moon passed for three touchdowns as Houston built first half leads of 14-0 and 21-6. But the Broncos defense stiffened, allowing only a field goal in the second half.

TEAM	SCORING PLAY	QTR-INTO
Oilers	H. Jeffires 15 yd. pass from Moon (Del Greco kick)	1-1:46
Oilers	D. Hill 9 yd. pass frm Moon (Del Greco kick)	1-9:44
Broncos	V. Johnson 10 yd. pass from Elway (kick no good)	1-13:43
Oilers	C. Duncan 6 yd. pass from Moon (Del Greco kick)	2-4:05
Broncos	G. Lewis 1 yd. run (Treadwell kick)	2-14:21
Broncos	D. Treadwell 49 yd. field goal	3-13:02
Oilers	A. Del Greco 25 yd. field goal	4-1:35
Broncos	G. Lewis 1 yd. run (Treadwell kick)	4-8:07
Broncos	D. Treadwell 28 vd. field goal	4-14:44

Missed FG: Del Greco 33WR Attendance: 75,301

OII FRS

	Broncos	Oilers
First downs	26	23
3rd-down conversion-att	5-11-45%	5-8-63%
4th-down conversion-att	3-3-100%	0-0-0%
Total yards	418	422
Rushing yards	151	97
Passing yards	267	325
Passes-compInt.	34-20-1	36-27-1
Punts-avg.	2-40.5	1-44
Punt return yards	0-0	0-0
Kickoff return yards	4-88	6-82
Fumbles-lost	3-0	0-0
Penalties-yards	6-70	13-85
Field goals made-att	2-2	1-2
Time of possession	29:34	30:26

Att Yds

Ia TD

P	US	H	IN	C
ĸ	บอ	м	IN	(3

BRONCOS

Att Yds Ia TD

I	L. White	17	79	10	0	G. Green	17	59	14	0
I	W. Moon	2	18	15	0	J. Elway	6	39	15	0
I						R. Rivers	1	3	3	0
I						G. Lewis	3	2	1	2
I						S. Sewell	4	48	19	0
I	TOTALS	19	97	15	0	TOTALS	31	151	19	2
I										
I					PAS	SING				
١	OILERS	Att	Cmp	Yds	TD-I	BRONCOS	Att	Cmp	Yds	TD-I
1	14/ 84		07	005	0 4	1 [[]		40	057	

W. Moon	36	27	325	3-1	J. Elway	33	19	257	1-1
					S. Sewell	1	1	10	0-0
TOTALS	36	27	325	3-1	TOTALS	34	20	267	1-1

RECEIVING											
OILERS	Rec	Yds	Lg	TD	BRONCOS	Rec	Yds	Lg	TD		
H. Jeffires	7	99	49	1	C. Kay	1	8	8	0		
L. White	5	35	10	0	V. Johnson	5	78	44	1		
E. Givins	6	111	29	0	D. Russell	1	20	20	0		
D. Hill	2	21	12	1	S. Sharpe	3	20	7	0		
C. Duncan	6	40	11	1	M. Young	4	85	32	0		
T. Jones	1	19	19	0	R. Nattiel	2	27	23	0		
					S. Sewell	3	28	16	0		
					G. Green	1	1	1	0		
TOTALS	27	325	49	3	TOTALS	20	267	44	1		

INDIVIDUAL DEFENSE (press box stats)

OILERS – Leading Tackler: A. Smith 6-1-7, L. Lathon 6-1-7. Sacks: None. Int.: R. Johnson 1. FF: B. Orlando 1, A. Smith 1. FR: None.

BRONCOS – Leading Tackler: C. Dimry 9-0-9, M. Brooks 7-2-9. Sacks: None. Int.: S. Atwater 1. FF: None. FR: J. Davidson 1.

PLAYOFF GAME SUMMARIES

AFC WILD CARD PLAYOFF GAME – 1992 Buffalo 41, Houston 38 (OT) January 3, 1993 • Rich Stadium

Warren Moon threw for 220 yards and four touchdowns in the first half as Houston jumped out to a 28-3 lead. Early in the third quarter, Oilers defensive back Bubba McDowell intercepted Frank Reich's first pass of the second half and returned it 58 yards for a touchdown as the Oilers took a commanding 32-point lead, 35-3. Then, Buffalo started the comeback, advancing 50 yards to score on Davis' 1-yard touchdown run to cut the deficit to 35-10. After a recovered onside kick by the Bills which led to a touchdown, and a 26-yard touchdown pass to wide receiver Andre Reed, the lead was trimmed to 35-24. On the Oilers' ensuing possession, Bills safety Henry Jones intercepted a pass from Moon which led to another touchdown pass from Reich to Reed. Kicker Al Del Greco attempted a field goal to increase the Oilers' lead, but the snap was fumbled. The Bills then scored on a 17-yard touchdown pass, taking the lead 38-35 with three minutes remaining in the game. A last minute drive ending in a 26-yard field goal from Del Greco would send the game into overtime. Early in overtime, Bills defensive back Nate Odomes intercepted a pass from Moon, setting up Steve Christie's 32-yard game-winning field goal.

TEAM	SCORING PLAY	QTR-LEFT
Oilers	H. Jeffires 3 pass from W. Moon (A. Del Greco kick)	1-5:51
Bills	S. Christie 36 field goal	1-1:24
Oilers	W. Slaughter 7 pass from W. Moon (A. Del Greco kick)	2-8:59
Oilers	C. Duncan 26 pass from W. Moon (A. Del Greco kick)	2-4:09
Oilers	H. Jeffires 27 pass from W. Moon (A. Del Greco kick)	2-0:14
Oilers	B. McDowell 58 INT return (A. Del Greco kick)	3-13:19
Bills	K. Davis 1 run (D. Christie, kick)	3-8:52
Bills	D. Beebe 38 pass from F. Reich (D. Christie kick)	3-7:56
Bills	A. Reed 26 pass from F. Reich (D. Christie kick)	3-4:21
Bills	A. Reed 18 pass from F. Reich (D. Christie kick)	3-2:00
Bills	A. Reed 17 pass from F. Reich (D. Christie kick)	4-3:08
Oilers	A. Del Greco 26 field goal	4-0:12
Bills	D. Christie 32 field goal	5-11:54

Missed FG: None Attendance: 75,141

	Bills	Oilers
First downs	19	27
3rd-down conversion-att	8-15-53%	6-14-43%
4th-down conversion-att	2-3-67%	2-3-67%
Total yards	366	429
Rushing yards	98	82
Passing yards	268	347
Passes-compInt.	34-21-1	50-36-2
Punts-avg.	2-35	2-24.5
Punt return yards	0-0	1-7
Kickoff return yards	5-55	4-27
Fumbles-lost	0-0	2-0
Penalties-yards	4-30	4-30
Field goals made-att	2-2	1-1
Time of possession	25:27	37:39

RUSHING										
OILERS	Att	Yds	Lg	TD	BILLS	Att	Yds	Lg	TD	
W. Moon	2	7	5	0	T. Thomas	11	26	6	0	
L. White	19	75	14	0	K. Davis	13	68	35	1	
Montgomery	1	0	0	0	C. Gardner	1	5	5	0	
					F. Reich	1	-1	-1	0	
TOTALS	22	82	14	0	TOTALS	26	98	35	1	

				PAS	SING				
OILERS	Att	Cmp	Yds	TD-I	BILLS	Att	Cmp	Yds	TD-I
W. Moon	50	36	371	4-2	F. Reich	34	21	289	4-1
TOTALS	50	36	371	4-2	TOTALS	34	21	289	4-1

DECEMBE											
RECEIVING											
OILERS	Rec	Yds	Lg	TD	BILLS	Rec	Yds	Lg	TD		
C. Duncan	8	57	26	1	P. Metzelaars	3	43	2	0		
W. Slaughter	8	73	18	1	A. Reed	8	136	27	3		
H. Jeffires	8	98	32	2	T. Thomas	2	-3	1	0		
E. Givins	9	117	27	0	D.Beebe	4	64	38	1		
L. Harris	2	15	9	0	J. Lofton	2	24	18	0		
L. White	1	11	11	0	K. Davis	2	25	19	0		
TOTALS	36	371	32	4	TOTALS	21	289	38	4		

INDIVIDUAL DEFENSE (press box stats)

OILERS – Leading Tackler: A. Smith 4-3-7. Sacks: W. Fuller 2.0, S. Jones 1.0. Int.: B. McDowell 1. FF: None. FR: None.

BILLS – Leading Tackler: P. Hansen 10-0-10. Sacks: J. Wright 2.0, P. Hansen 1.0, D. Talley 1.0. Int.: H. Jones 1, N. Odomes 1. FF: D. Talley 1. FR: None.

AFC DIVISIONAL PLAYOFF GAME – 1993 Kansas City 28, Houston 20 January 16, 1994 • Astrodome

Joe Montana threw three second-half touchdown passes, including two just 54 seconds apart in the fourth quarter, to rally the Chiefs past the Oilers. Houston, which entered the game with an 11-game winning streak, jumped out to a 10-0 lead in the opening quarter and still led 13-7 after Al Del Greco's 43-yard field goal with 9:37 remaining in the fourth quarter. But Kansas City marched 71 yards in only 59 seconds, the key play a 38-yard pass interference penalty against Oilers cornerback Cris Dishman, to take the lead for the first time on Montana's 11-yard touchdown pass to J.J. Birden. On the next play from scrimmage, Chiefs linebacker Derrick Thomas sacked Warren Moon, forcing a fumble that defensive tackle Dan Saleaumua recovered at the Oilers' 12-yard line. On third down, Montana's 18-yard touchdown pass to Willie Davis put Kansas City ahead 21-13 with 7:44 left. Houston drove 80 yards to a touchdown to pull within one point with 3:45 to go, but Marcus Allen's 21-yard touchdown run at the 1:55 mark sealed the Oilers' fate.

Kansas City 0 0 7 21 28 **Houston** 10 0 0 10 20

TEAM	SCORING PLAY	QTR-LEFT
Oilers	A. Del Greco 49 field goal	1-11:10
Oilers	C. Brown 2 run (A. Del Greco kick)	1-1:59
Chiefs	K. Cash 7 pass from J. Montana (N. Lowery kick)	3-10:19
Oilers	A. Del Greco 43 field goal	4-9:37
Chiefs	J. Birden 11 pass from J. Montana (N. Lowery kick)	4-8:38
Chiefs	W. Davis 18 pass from J. Montana (N. Lowery kick)	4-7:44
Oilers	E. Givins 7 pass from W. Moon (A. Del Greco kick)	4-3:35
Chiefs	M. Allen 21 run (N. Lowery kick)	4-1:55

Missed FG: None Attendance: 64,011

	Chiefs	Oilers
First downs	18	19
3rd-down conversion-att	6-12-50%	7-15-47%
4th-down conversion-att	0-1-0%	0-1-0%
Total yards	354	277
Rushing yards	71	39
Passing yards	283	238
Passes-compInt.	38-22-2	43-32-1
Punts-avg.	3-45	5-48.6
Punt return yards	4-44	1-12
Kickoff return yards	2-38	3-50
Fumbles-lost	0-0	7-2
Penalties-yards	7-51	3-63
Field goals made-att	0-0	2-2
Time of possession	24:18	35:42

RUSHING											
OILERS	Att	Yds	Lg	TD	CHIEFS	Att	Yds	Lg	TD		
W. Moon	3	22	17	0	M. Allen	14	74	21	1		
G. Brown	11	17	5	1	D. Krieg	2	-2	-1	0		
					K. Anders	1	0	0	0		
					J. Montana	1	-1	-1	0		
TOTALS	14	39	17	1	TOTALS	18	71	21	1		

PASSING									
OILERS	Att	Cmp	Yds	TD-I	CHIEFS	Att	Cmp	Yds	TD-I
W. Moon	43	32	306	1-1	J. Montana	38	22	299	3-2
TOTALS	43	32	306	1-1	TOTALS	38	22	299	3-2

RECEIVING											
OILERS	Rec	Yds	Lg	TD	CHIEFS	Rec	Yds	Lg	TD		
H. Jeffires	9	88	28	0	J. Birden	6	60	14	1		
E. Givins	7	63	15	1	W. Davis	5	96	36	1		
G. Wellman	6	80	30	0	K. Cash	4	80	41	1		
C. Duncan	6	49	14	0	T. Barnett	2	24	14	0		
G. Brown	4	26	12	0	T. McNair	2	9	9	0		
					M. Allen	1	12	12	0		
					J. Hayes	1	9	9	0		
					F. Jones	1	9	9	0		
TOTALS	32	306	30	1	TOTALS	22	299	41	3		

INDIVIDUAL DEFENSE (press box stats)

OILERS – Leading Tackler: B. Orlando 8-2-10. Sacks: W. Fuller 1.0, L. Lathon 1.0 . Int.: S. Jackson 1, T. Hoage 1. FF: None. FR: None.

CHIEFS – Leading Tackler: A. Lewis 8-0-8, M. Bayless 6-2-8, C. Mincy 6-2-8. Sacks: A. Lewis 2.0, D. Thomas 2.0, B. Thompson 2.0, N. Smith 1.0, J. Phillips 1.0. Int.: C. Mincy 1. FF: None. FR: Saleaumua 1.

PLAYOFF GAME SUMMARIES

AFC WILD CARD PLAYOFF GAME – 1999 Tennessee 22, Buffalo 16 January 8, 2000 • Adelphia Coliseum

One of the most memorable finishes in NFL playoff history gave the Titans the frachise's first playoff win since 1991, a 22-16 stunner over the visiting Buffalo Bills. After Steve Christie kicked a 41-yard field goal to give Buffalo a 16-15 lead with 16 seconds remaining, Kevin Dyson returned a Frank Wycheck lateral on the ensuing kickoff 75 yards for a touchdown with three seconds left in the game. The play, quickly dubbed as the "Music City Miracle," gave Tennessee a 22-16 lead that turned into a victory after Buffalo's last-ditch hopes for a matching return touchdown were thwarted. Eddie George paced Tennessee's offense with a 29-carry, 106-yard performance. The victory, in front of a franchise-record crowd at Adelphia Coliseum, allowed the franchise to advance to the AFC Divisional Playoffs for the first time since 1993. The Titans took a 12-0 lead into intermission, but the Bills stormed back behind two touchdowns from Antowain Smith that gave Buffalo a 13-12 lead with 11:08 remaining. Al Del Greco's 36-yard field goal gave the Titans a 15-13 lead with 1:48 remaining, setting up the game's final dramatic moments.

TEAM	SCORING PLAY	QTR-LEFT
Titans	R. Johnson sacked by J. Kearse for safety	2-11:19
Titans	S. McNair 1 run (A. Del Greco kick)	2-7:55
Titans	A. Del Greco 40 field goal	2-0:00
Bills	A. Smith 4 run (S. Christie kick)	3-12:28
Bills	A. Smith 1 run (Two-pt. attempt failed)	4-11:08
Titans	A. Del Greco 36 field goal	4-1:48
Bills	S. Christie 41 field goal	4-0:16
Titans	K. Dyson 75 kickoff return (A. Del Greco kick)	4-0:03

Missed FG: A. Del Greco 43WL Attendance: 66,782

Time of possession

Bills Titans First downs 16 13 3rd-down conversion-att 5-13-38% 4-16-25% 4th-down conversion-att 0-0-0% 0-0-0% **Total Yards** 219 194 Rushing yards 139 123 Passing yards 96 55 Passes-comp.-Int. 22-10-0 24-13-0 Punts-avg. 8-38.5 7-41 Punt return yards 3-10 6-32 Kickoff return yards 4-73 5-192 Fumbles-lost 2-2 2-12 Penalties-yards 10-59 Field goals made-att 1-2 2-2

RUSHING										
TITANS	Att	Yds	Lg	TD	BILLS	Att	Yds	Lg	TD	
E. George	29	106	9	0	A. Smith	14	79	44	2	
S. McNair	6	19	10	1	J. Linton	5	25	12	0	
R. Thomas	4	14	13	0	T. Thomas	5	10	9	0	
					R. Johnson	3	9	4	0	
TOTALS	39	139	13	1	TOTALS	27	123	44	2	

35:06

24:54

PASSING										
TITANS	Att	Cmp	Yds	TD-I	BILLS	Att	Cmp	Yds	TD-I	
S. McNair	24	13	76	0-1	R. Johnson	22	10	131	0-0	
TOTALS	24	13	76	0-1	TOTALS	22	10	131	0-0	

RECEIVING										
TITANS	Rec	Yds	Lg	TD	BILLS	Rec	Yds	Lg	TD	
F. Wycheck	4	29	14	0	P. Price	5	62	15	0	
J. Harris	4	20	10	0	E. Moulds	3	62	37	0	
E. George	2	4	3	0	S. Gash	1	6	6	0	
C. Sanders	1	11	11	0	B. Collins	1	1	1	0	
Y. Thigpen	1	8	8	0						
K. Dyson	1	4	4	0						
TOTALS	13	76	14	0	TOTALS	10	131	37	0	

INDIVIDUAL DEFENSE (press box stats)

TITANS – Leading Tackler: B. Bishop 6-1-7. Sacks: J. Kearse 2.0, J. Fisk 1.0, S. Rolle 1.0, J. Evans 1.0, K. Holmes 1.0. Int.: None. FF: J. Kearse 1. FR: B. Wortham 1. **BILLS** – Leading Tackler: J. Holecek 10-3-13. Sacks: B. Smith 2.5, P. Hansen 0.5. Int.: A. Winfield 1. FF: K. Schulz 1. FR: P. Hansen 1.

AFC DIVISIONAL PLAYOFF GAME – 1999 Tennessee 19, Indianapolis 16 January 16, 2000 • RCA Dome

Eddie George ran for a franchise playoff-record 162 yards and a touchdown as the Tennessee Titans advanced to their first AFC Championship Game since 1979 with a 19-16 victory over the Indianapolis Colts at the RCA Dome. George's 68-yard touchdown run on the first drive of the third quarter gave the Titans the lead for good, and Tennessee's defense held rookie standout Edgerrin James to only 56 yards rushing on 20 carries. Al Del Greco set franchise post-season records for field goals in a game and a career, kicking two of his four field goals in each half to give him 11 for his career. Indiana native Blaine Bishop led the inspired Tennessee defense with 11 tackles and two passes defensed, and the defensive unit as a whole held Peyton Manning in check, with the second-year signal caller completing only 19 of 43 passes for 227 yards in the loss. The Colts pulled within three points with 1:51 remaining on Manning's 15-yard TD run, but Yancey Thigpen sealed Tennessee's victory by recovering Danny Kight's ensuing onside kick.

 Indianapolis
 3
 6
 0
 7
 16

 Tennessee
 ...
 0
 6
 7
 6
 19

TEAM	SCORING PLAY	QTR-LEFT
Colts	M. Vanderjagt 40 field goal	1-7:13
Titans	A. Del Greco 49 field goal	2-14:56
Colts	M. Vanderjagt 40 field goal	2-5:38
Titans	A. De IGreco 37 field goal	2-3:15
Colts	M.Vanderjagt 34 field goal	2-0:01
Titans	E. George 68 run (A. Del Greco kick)	3-13:19
Titans	A. Del Greco 25 field goal	4-12:57
Titans	A. Del Greco 43 fied goal	4-4:19
Colts	P. Manning 15 run (M. Vanderjagt kick)	4-1:51

Missed FG: None Attendance: 57,097

	Colts	Titans
First downs	19	13
3rd-down conversion-att	5-15-33%	3-14-21%
4th-down conversion-att	0-1-0%	0-0-0%
Total yards	305	309
Rushing yards	78	197
Passing yards	227	112
Passes-compInt.	43-19-0	24-13-0
Punts-avg.	7-48.6	5-52
Punt return yards	2-24	3-49
Kickoff return yards	6-87	2-47
Fumbles-lost	1-0	1-1
Penalties-yards	7-60	9-78
Field goals made-att	3-3	4-4
Time of possession	28:55	31:05

RUSHING												
TITANS	Att	Yds	Lg	TD	COLTS	Att	Yds	Lg	TD			
E. George	26	162	68	1	E. James	20	56	14	0			
S. McNair	7	35	29	0	P. Manning	2	22	15	1			
TOTALS	33	197	68	1	TOTALS	22	78	15	1			
	PASSING											

TITANS	Att	Cmp	Yds	TD-I	COLTS	Att	Cmp	Yds	TD-I
S. McNair	24	13	112	0-0	P. Manning	43	19	227	0-0
TOTALS	24	13	112	0-0	TOTALS	43	19	227	0-0
RECEIVING									
TITANS	Rec	Yds	Lg	TD	COLTS	Rec	Yds	Lg	TD
Y. Thigpen	3	19	7	0	M. Harrison	5	65	25	0
F. Wycheck	3	16	6	0	J. Pathon	5	44	13	0
F George	2	14	6	Λ	T Wilkins	1	55	23	Ω

11171110			-9		00=10				
Y. Thigpen	3	19	7	0	M. Harrison	5	65	25	0
F. Wycheck	3	16	6	0	J. Pathon	5	44	13	0
E. George	3	14	6	0	T. Wilkins	4	55	23	0
C. Sanders	2	38	26	0	K. Dilger	2	12	7	0
K. Dyson	2	25	15	0	E.G. Green	1	33	33	0
					M. Pollard	1	10	10	0
					E. James	1	8	8	0
TOTALS	13	112	26	0	TOTALS	19	227	33	0

INDIVIDUAL DEFENSE (press box stats)

TITANS – Leading Tackler: B. Bishop 6-1-7. Sacks: None . Int.: None. FF: D. Sidney 1. FR: None.

COLTS- Leading Tackler: M. Barber 9-1-10. Sacks: None. Int.: None. FF: None. FR: M. Thomas 1.

PLAYOFF GAME SUMMARIES

AFC CHAMPIONSHIP GAME – 1999 Tennessee 33, Jacksonville 14 January 23, 2000 • Alltel Stadium

The Titans advanced to the Super Bowl for the first time in franchise history by defeating the Jacksonville Jaguars for the third time in the same season, 33-14, at Alltel Stadium. Steve McNair ran for 91 yards and two second-half touchdowns, combining with Eddie George for 177 yards rushing on the afternoon. The Titans' defense turned in a dominant performance, forcing six Jacksonville turnovers, including two fumbles and two interceptions from Mark Brunell. Jacksonville led 14-7 on a 33-yard TD run by James Stewart. But the Titans then scored 26 unanswered points, including an Al Del Greco 34-yard field goal that cut the Jaguar lead to 14-10 at halftime. McNair scored on a 1-yard run with 9:24 remaining in the third quarter, and after Mark Brunell was dropped for a safety, Derrick Mason ran the ensuing free kick 80 yards for a touchdown. McNair scored his second touchdown of the game with seven minutes remaining, sealing the 33-14 outcome. The win gave the Titans their first AFC Championship since the AFL-NFL merger, and advanced them to Super Bowl XXXIV against St. Louis.

 Jacksonville
 7
 7
 0
 0
 14

 Tennessee
 ...
 7
 3
 16
 7
 33

TEAM	SCORING PLAY	QTR-LEFT
Jaguars	K. Brady 7 pass from M.Brunell(M. Hollis kick)	1-11:20
Titans	Y. Thigpen 9 pass from S. McNair (A. Del Greco kick)	1-5:30
Jaguars	J. Stewart 33 run (M. Hollis kick)	2-4:36
Titans	A. Del Greco 34 field goal	2-0:20
Titans	S. McNair 1 run (A. Del Greco kick)	3-9:24
Titans	M. Brunell sacked by J. Evans & J. Fisk for safety	3-5:13
Titans	D. Mason 80 kickoff return (A. Del Greco kick)	3-4:56
Titans	S. McNair 1 run (A. Del Greco kick)	4-6:59

Missed FG: None Attendance: 75,206

	Jaguars	Titans
First downs	20	17
3rd-down conversion-att	3-10-30%	3-10-30%
4th-down conversion-att	0-2-0%	0-0-0%
Total yards	360	289
Rushing yards	144	177
Passing yards	216	112
Passes-compInt.	38-19-2	23-14-1
Punts-avg.	3-45.3	5-39.8
Punt return yards	3-2	2-14
Kickoff return yards	6-80	4-174
Fumbles-lost	5-4	5-3
Penalties-yards	9-100	5-39
Field goals made-att	0-0	1-1
Time of possession	28:24	31:36

RUSHING									
TITANS	Att	Yds	Lg	TD	JAGUARS	Att	Yds	Lg	TD
S. McNair	9	91	51	2	F. Taylor	19	110	31	0
E. George	25	86	20	0	J. Stewart	3	35	33	1
_					M. Brunell	1	-1	-1	0
TOTALS	34	177	51	2	TOTALS	23	144	33	1

PASSING									
TITANS	Att	Cmp	Yds	TD-I	JAGUARS	Att	Cmp	Yds	TD-I
S. McNair	23	14	112	1-1	M. Brunell	38	19	226	1-2
TOTALS	23	14	112	1-1	TOTALS	38	19	226	1-2

RECEIVING									
TITANS	Rec	Yds	Lg	TD	JAGUARS	Rec	Yds	Lg	TD
J. Harris	3	33	15	0	K. McCardell	6	67	18	0
E. George	3	19	15	0	J. Smith	5	92	37	0
I. Byrd	2	19	11	0	K. Brady	5	44	17	1
Y. Thigpen	2	16	9	1	F. Taylor	2	16	9	0
F. Wycheck	2	12	8	0	D. Jones	1	7	7	0
K. Dyson	1	12	1	0					
L. Neal	1	1	1	0					
TOTALS	14	112	15	1	TOTALS	19	226	37	1

INDIVIDUAL DEFENSE (press box stats)

TITANS – Leading Tackler: E. Robinson 6-1-7. Sacks: B. Bishop 1.0, K. Holmes 1.0, J. Evans 0.5, J. Fisk 0.5. Int.: M. Robertson 1, D. Mitchell 1. FF: E. Robinson 2, B. Bishop 1, K. Holmes 1. FR: D. Walker 1, J. Kearse 1, J. Fisk 1.

JAGUARS– Leading Tackler: K. Hardy 6-4-10. Sacks: T. Brackens 1.0. Int.: F. Bryant 1. FF: T. Brackens 1, L Marts 1, K. Hardy 1. FR: L. Marts 1, T. Brackens 1.

SUPER BOWL XXXIV – 1999 St. Louis 23, Tennessee 16 January 30, 2000 • Georgia Dome

The Titans' magical season ended at the Georgia Dome, as receiver Kevin Dyson was stopped just short of the goal line on the game's last play by Rams linebacker Mike Jones in a 23-16 St. Louis victory. The play ended an inspired two-minute drive led by Steve McNair, who broke Super Bowl records for rushing yards by a quarterback in both one game and one play for the Titans. The Rams held a 9-0 lead at halftime, extending their lead to 16-0 on a nine yard TD reception by Torry Holt with 7:20 left in the third quarter. The Titans charged back on two touchdown runs by Eddie George, and tied the score at 16 on a 43-yard Al Del Greco field goal with 2:12 remaining. On the first play of the ensuing drive, Isaac Bruce broke free and scored on a 73-yard touchdown pass from Kurt Warner, giving the Rams a seven-point advantage. McNair then led a 12-play, 87-yard drive that culminated in the completion to Dyson. McNair's prolific day included 64 yards rushing. George, meanwhile, rushed for 95 yards to become the Titans' career playoff rushing leader.

TEAM SCORING PLAY	TR-LEFT
Rams J. Wilkins 27 yd. field goal	1-3:00
Rams J. Wilkins 29 yd. field goal	2-4:16
Rams J. Wilkins 28 yd. field goal	2-0:15
Rams T. Holt 9 yd. pass from K. Warner (J. Wilkins kick)	3-7:20
Titans E. George 1 yd. run (two-pt attempt failed)	3-0:14
Titans E. George 2 yd. run (A. Del Greco kick)	4-7:21
Titans Del Greco 43 yd. field goal	4-2:12
Rams I. Bruce 73 yd. pass from K. Warner(J. Wilkins kick)	4-1:54

Missed FG: J.Wilkins 34WR, A. Del Greco 47WL, 47B

Attendance: 72,625

S McNair

TOTALS

36

36

22 214

22 214

	Rams	Titans
First downs	23	27
3rd-down conversion-att	5-12-42%	6-13-46%
4th-down conversion-att	0-1-0%	1-1-100%
Total yards	436	367
Rushing yards	29	159
Passing yards	407	208
Passes-compInt.	45-24-0	36-22-0
Punts-avg.	2-38.2	3-43
Punt return yards	2-8	1-1
Kickoff return yards	4-55	5-122
Fumbles-lost	2-0	1-0
Penalties-yards	8-60	7-45
Field goals made-att	3-4	1-3
Time of possession	23:34	36:26

				RUS	HING				
TITANS	Att	Yds	Lg	TD	RAMS	Att	Yds	Lg	TD
E. George	28	95	13	2	M. Faulk	10	17	4	0
S. McNair	8	64	23	0	R. Holcombe	1	11	11	0
					K. Warner	1	1	1	0
					M. Horan	1	0	0	0
TOTALS	36	159	23	2	TOTALS	13	29	11	0
				PAS	SING				
TITANS	Att	Cmp	Yds	TD-I	RAMS	Att	Cmp	Yds	TD-I

0-0

0-0

K Warner

TOTALS

45

45

24 414

24 414

2-0

2-0

RECEIVING									
TITANS	Rec	Yds	Lg	TD	RAMS	Rec	Yds	Lg	TD
J. Harris	7	64	21	0	T. Holt	7	109	32	1
F. Wycheck	5	35	13	0	I. Bruce	6	162	73	1
K. Dyson	4	41	16	0	M. Faulk	5	90	52	0
E. George	2	35	32	0	A. Hakim	1	17	17	0
I. Byrd	2	21	21	0	E. Conwell	1	16	16	0
D. Mason	2	18	9	0	R. Proehl	1	11	11	0
					R. Williams	1	9	9	0
					R. Holcombe	1	1	1	0
					F. Miller	1	-1	-1	0
TOTALS	22	214	32	0	TOTALS	24	414	73	2

INDIVIDUAL DEFENSE (press box stats)

TITANS – Leading Tackler: B. Bishop 4-1-5, A. Dorsett 1-4-5. Sacks: J. Fisk 1.0. Int.: None. FF: None. FR: None.

RAMS—Leading Tackler: B. Jenkins 9-3-12. Sacks: K. Carter 1.0. Int.: None. FF: B. Jenkins 1. FR: None.

PLAYOFF GAME SUMMARIES

AFC DIVISIONAL PLAYOFF GAME – 2000 Baltimore 24, Tennessee 10 January 7, 2001 • Adelphia Coliseum

The Baltimore Ravens used big plays on defense and special teams to advance to the AFC Championship Game with a 24-10 victory over the Tennessee Titans at Adelphia Coliseum. Anthony Mitchell returned a blocked AI Del Greco field goal attempt 90 yards for a touchdown to break a 10-10 tie, and NFL Defensive Player of the Year Ray Lewis returned an interception 50 yards for a touchdown to seal Baltimore's win with 6:41 remaining in the fourth quarter. The Titans took control of the game early, as Eddie George capped off an opening drive that spanned 11 plays and 58 yards with a two-yard touchdown run. Regardless of the final score, it was a dominant performance by the Tennessee defense, as they held the Ravens to six first downs, 134 total yards, and only five completions by Baltimore quarterback Trent Dilfer. Offensively, the Titans dominated Baltimore in first downs (23 to 6), rushing yards (126 to 49) and passing yards (191 to 85), but Baltimore's big plays were ultimately too much to overcome. The loss ended the Titans' reign as AFC Champions and their season at 13-4.

TEAM	SCORING PLAY	QTR-LEFT
Titans	E. George 2 run (A. Del Greco kick)	1-7:43
Ravens	Ja. Lewis 1 run (M. Stover kick)	2-9:46
Titans	A. Del Greco 21 field goal	3-8:14
Ravens	M. Stover 38 field goal	3-3:05
Ravens	A. Mitchell 90 field goal return (M. Stover kick)	4-12:12
Ravens	R. Lewis 50 interception return (M. Stover kick)	4-6:41

Missed FG: A. Del Greco 45B, 31LU, 37B

Attendance: 68,527

	Ravens	Titans
First downs	6	23
3rd-down conversion-att	2-11-18%	5-16-31%
4th-down conversion-att	0-0-0%	0-2-0%
Total yards	134	317
Rushing yards	49	126
Passing yards	85	191
Passes-compInt.	17-5-0	47-25-1
Punts-avg.	8-27.6	5-37.8
Punt return yards	1-4	2-5
Kickoff return yards	3-69	4-55
Fumbles-lost	0-0	0-0
Penalties-yards	7-50	6-55
Field goals made-att	1-1	1-4
Time of possession	19:31	40:29

ROOTIINO										
TITANS	Att	Yds	Lg	TD	RAVENS	Att	Yds	Lg	TD	
E. George	27	91	15	1	Ja. Lewis	17	47	14	1	
S. McNair	5	31	11	0	T. Dilfer	4	1	4	0	
R. Thomas	1	4	4	0	Je. Lewis	1	1	1	0	
					S. Gash	1	0	0	0	
TOTALS	33	126	15	1	TOTALS	23	49	14	1	

RUSHING

PASSING											
TITANS	Att	Cmp	Yds	TD-I	RAVENS	Att	Cmp	Yds	TD-I		
S. McNair	46	24	176	0-1	T. Dilfer	16	5	117	0-0		
N. O'Donnell	1	1	19	0-0	T. Banks	1	0	0	0-0		
TOTALS	47	25	195	0-1	TOTALS	17	5	117	0-0		

RECEIVING										
TITANS	Rec	Yds	Lg	TD	RAVENS	Rec	Yds	Lg	TD	
E. George	8	5	10	0	Q. Ismail	3	53	33	0	
D. Mason	7	88	19	0	S. Sharpe	1	56	56	0	
F. Wycheck	5	31	13	0	B. Stokley	1	8	8	0	
Y. Thigpen	3	25	11	0						
E. Kinney	1	9	9	0						
S. McNair	1	-10	-10	0						
TOTALS	25	195	19	0	TOTALS	5	117	56	0	

INDIVIDUAL DEFENSE (press box stats)

TITANS – Leading Tackler: R. Godfrey 7-2-9. Sacks: R. Godfrey 1.0, J. Fisk 1.0, H. Ford 1.0. Int.: None. FF: None. FR: None.

RAVENS – Leading Tackler: R. Lewis 9-3-12. Sacks: S. Adams 1.0. Int.: R. Lewis 1. FF: None. FR: None.

AFC DIVISIONAL PLAYOFF GAME – 2002 Tennessee 34, Pittsburgh 31 (OT) January 11, 2003 • Adelphia Coliseum

Joe Nedney got a chance for redemption and made a 26-yard field goal 2:15 into overtime that gave the Titans a bruising 34-31 playoff victory over the Pittsburgh Steelers. The kick was the result of a penalty on the previous play by cornerback Dewayne Washington. He drew a 5-yard flag for running into Nedney, giving the kicker another chance after he hooked a 31-yard attempt wide right. Titans quarterback Steve McNair passed for 338 yards and two touchdowns in the game, while tight end Frank Wycheck set a career high with 123 yards on 10 receptions. The Titans scored the game's first 14 points on McNair and Eddie George runs before the Steelers responded with 20 unanswered points. Wycheck and Erron Kinney each caught touchdown passes in the second half. Nedney's game-winner gave the Titans their first victory in four playoff games against Pittsburgh and propelled them into the AFC Championship Game at Oakland.

 Pittsburgh.
 0
 13
 7
 11
 0
 31

 Tennessee
 14
 0
 14
 3
 3
 34

TEAM	SCORING PLAY	QTR-LEFT
Titans	S. McNair 8 run (J. Nedney kick)	1-11:01
Titans	E. George 1 run (J. Nedney kick)	1-0:17
Steelers	H. Ward 8 pass from T. Maddox (J. Reed kick)	2-9:29
Steelers	J. Reed 30 field goal	2-6:47
Steelers	J. Reed 39 field goal	2-0:00
Steelers	A. Zereoue 31 run (J. Reed kick)	3-14:37
Titans	F. Wycheck 7 pass from S.McNair (J. Nedney kick)	3-9:37
Titans	E. Kinney 2 pass frpm S. McNair (J. Nedney kick)	3-4:38
Steelers	H. Ward 21 pass from T. Maddox (H. Ward to P. Burress pass	4-10:09
Steelers	J. Reed 40 yd. field goal	4-8:30
Titans	J. Nedney 42 yd. field goal	4-5:40
Titans	J. Nedney 26 yd. field goal	5-12:45

Missed FG: J. Reed 44WL, J. Nedney 48WR

Attendance: 68,809

_ <u></u>	Steelers	Titans
First downs	21	29
3rd-down conversion-att	4-14-29%	12-18-67%
4th-down conversion-att	0-0-0%	1-1-100%
Total yards	324	430
Rushing yards	67	99
Passing yards	257	331
Passes-compInt.	42-21-1	45-27-2
Punts-avg.	6-31.8	4-28.8
Punt return yards	2-14	1-9
Kickoff return yards	6-138	7-116
Fumbles-lost	0-0	2-2
Penalties-yards	6-41	8-92
Field goals made-att	3-4	2-3
Time of possession	24:43	37:32

RUSHING **TITANS STEELERS** E. George 15 33 A. Zereoue 14 49 31 S. McNair 8 29 8 A. Randle El 11 11 0 D. Mason 2 20 16 0 J. Bettis 3 6 4 0 R. Holcombe 11 17 H. Ward 11 TOTALS 36 99 16 **TOTALS** 20 67

PASSING										
TITANS S. McNair	Att	Cmp	Yds	TD-I	STEELERS	Att	Cmp	Yds	TD-I	
S. McNair	44	27	338	2-2	T. Maddox	41	21	266	2-1	
N. O'Donnell	1	0	0	0-0	A. Randle El	1	0	0	0-0	
TOTALS	45	27	338	2-0	TOTALS	42	21	266	2-1	

DECEIVING

RECEIVING										
TITANS	Rec	Yds	Lg	TD	STEELERS	Rec	Yds	Lg	TD	
F. Wycheck	10	123	39	1	H. Ward	7	82	21	2	
D. Bennett	7	85	20	0	A. Randle El	4	53	30	0	
D. Mason	5	47	18	0	T. Mathis	3	40	22	0	
J. McCareins	2	53	31	0	P. Burress	2	62	40	0	
E. Kinney	2	20	18	1	D. Kreider	2	14	8	0	
R. Holcombe	1	10	10	0	A. Zereoue	2	10	6	0	
					C. Ma'afala	1	5	5	0	
TOTALS	27	338	39	2	TOTALS	21	266	40	2	

INDIVIDUAL DEFENSE (press box stats)

TITANS – Leading Tackler: K. Bulluck 5-4-9. Sacks: D. Mitchell 1.0 . Int.: S. Rolle 1. FF: None. FR: None.

STEELERS – Leading Tackler: L. Flowers 9-2-11, L. Foote 7-4-11. Sacks: K. Von Oelhoffen 1.0. Int.: D. Townsend 1, C. Scott 1. FF: C. Hampton 1. FR: L. Flowers 1, A. Smith 1.

PLAYOFF GAME SUMMARIES

AFC CHAMPIONSHIP GAME – 2002 Oakland 41, Tennessee 24 January 19, 2003 • Network Associates Stadium

The Raiders scored 14 unanswered points in the fourth quarter, closing out the Titans 41-24 to advance to Super Bowl XXXVII against Tampa Bay. Steve McNair's second rushing touchdown of the game pulled Tennessee within 27-24 at the end of the third quarter, but Rich Gannon scored on a 2-yard run and Zack Crockett added a 7-yard scoring run, ending a drive that consumed 6:29 on the clock late in the contest. The game's momentum changed before halftime when Oakland turned back-to-back fumbles by Tennessee into 10 points to close out the first half, taking a 24-17 lead at intermission. The Titans had scored 10 unanswered points to take their first lead of the game, 17-14, on McNair's 9-yard rushing touchdown. But a fumble by Robert Holcombe turned into a 1-yard touchdown pass from Gannon to Doug Jolley two plays later. Then John Simon fumbled the ensuing kickoff which Sebastian Janikowski turned into a 43-yard field goal as time expired at intermission.

TEAM	SCORING PLAY	QTR-LEFT
Raiders	J. Porter 3 pass from R. Gannon (S. Janikowski kick)	1-10:59
Titans	D. Bennett 33 pass from S. McNair (J. Nedney kick)	1-5:59
Raiders	C. Garner 12 pass from R. Gannon (S. Janikowski kick)	1-2:47
Titans	J. Nedney 29 field goal	2-12:39
Titans	S. McNair 9 run (J. Nedney kick)	2-2:47
Raiders	S. Jolley 1 pass from R. Gannon (S. Janikowski kick)	2-1:00
Raiders	S. Janikowski 43 field goal	2-0:00
Raiders	S. Janikowski 32 field goal	3-4:29
Titans	S. McNair 13 run (C. Hentrich kick)	3-0:31
Raiders	R. Gannon 2 run (S. Janikowski kick)	4-11:27
Raiders	Z. Crockett 7 run (S. Janikowski kick)	4-3:25

Missed FG: None Attendance: 62,544

	Raiders	Titans
First downs	25	28
3rd-down conversion-att	4-9-44%	6-12-50%
4th-down conversion-att	0-0-0%	0-2-0%
Total yards	375	312
Rushing yards	89	138
Passing yards	286	174
Passes-compInt.	41-29-0	36-21-0
Punts-avg.	3-40	3-32.0
Punt return yards	0-0	1-11
Kickoff return yards	5-143	7-131
Fumbles-lost	3-1	2-2
Penalties-yards	14-127	7-60
Field goals made-att	2-2	1-1
Time of possession	26:25	33:35

RUSHING										
TITANS	Att	Yds	Lg	TD	RAIDERS	Att	Yds	Lg	TD	
E. George	15	67	17	0	R. Gannon	8	41	14	1	
S. McNair	5	53	16	2	C. Garner	7	36	18	0	
R. Holcombe	9	24	7	0	Z. Crockett	1	7	7	1	
C. Hentrich	1	-6	-6	0	T. Wheatley	1	5	5	0	
TOTALS	30	138	17	2	TOTALS	17	89	18	2	

PASSING										
TITANS	Att	Cmp	Yds	TD-I	RAIDERS	Att	Cmp	Yds	TD-I	
S. McNair	36	21	194	1-0	R. Gannon	41	29	286	3-0	
TOTALS	36	21	194	1-0	TOTALS	41	29	286	3-0	

RECEIVING										
TITANS	Rec	Yds	Lg	TD	RAIDERS	Rec	Yds	Lg	TD	
D. Mason	5	41	14	0	T. Brown	9	73	14	0	
R. Holcombe	5	25	9	0	C. Garner	7	55	17	1	
F. Wycheck	4	41	18	0	J. Rice	5	79	29	0	
D. Bennett	3	58	33	1	J. Porter	4	52	31	1	
E. Kinney	2	15	14	0	D. Jolley	3	13	7	1	
E. George	1	9	9	0	J. Ritchie	1	14	14	0	
E. Berlin	1	5	5	0						
TOTALS	21	194	33	1	TOTALS	29	286	31	3	

INDIVIDUAL DEFENSE (press box stats)

TITANS – Leading Tackler: D. Mitchell 7-1-8. Sacks: None. Int.: None. FF: T. Williams 1, K. Carter 1. FR: S. Rolle 1.

RAIDERS – Leading Tackler: E. Barton 7-1-8, C. Woodson 5-3-8. Sacks: N. Harris 1, J. Parrella 1. Int.: None. FF: E. Barton 1. FR: A. Dorsett 1.

AFC WILD CARD PLAYOFF GAME – 2003 Tennessee 20, Baltimore 17 January 3, 2004 – M&T Bank Stadium

NFL career scoring leader Gary Anderson kicked a 46-yard field goal with 29 seconds left after a courageous effort by a limping Steve McNair, giving the Titans a 20-17 victory in the first-round AFC Wild Card playoff game. McNair, named the league's co-MVP just 24 hours before kickoff, engineered an eight-play, 35-yard drive to set up the winning kick, and Eddie George finished with 88 yards on 25 carries, despite playing with a dislocated shoulder in the second half. In the process, Tennessee snapped a five-game losing streak against the Ravens. The Titans held 2003 NFL rushing champion Jamal Lewis to a season-low 35 yards. The Titans got the better of Ravens line-backer Ray Lewis, the AP NFL Defensive Player of the Year. George ran repeatedly at him all game, dispelling any myth that Lewis owned the 1-on-1 battle. The Titans took a 14-10 lead in the third quarter when McNair threw a 49-yard touchdown pass to Justin McCareins. Tennessee took a 7-0 lead in the first quarter on Chris Brown's first career touchdown from six yards out. The Titans held Lewis to 12 yards rushing on seven carries in the first half and outgained Baltimore 108-15 in the first quarter.

 Tennessee
 7
 0
 7
 6
 20

 Baltimore
 7
 3
 0
 7
 17

SCORING PLAY	QTR-LEFT
C. Brown 6 run (G. Anderson kick)	1-8:54
W. Demps 56 interception return (M. Stover kick)	1-6:12
M. Stover 43 field goal	2-1:55
J. McCareins 49 pass from S. McNair (G. Anderson kick)	3-7:59
G. Anderson 45 field goal	4-9:13
T. Heap 35 pass from A. Wright (M. Stover kick)	4-4:30
G. Anderson 46 field goal	4-0:29
	C. Brown 6 run (G. Anderson kick) W. Demps 56 interception return (M. Stover kick) M. Stover 43 field goal J. McCareins 49 pass from S. McNair (G. Anderson kick) G. Anderson 45 field goal T. Heap 35 pass from A. Wright (M. Stover kick)

Missed FG: None Attendance: 69,452

	Ravens	Titans
First downs	12	16
3rd-down conversion-att	3-12-25%	6-15-40%
4th-down conversion-att	0-0-0%	0-0-0%
Total yards	255	324
Rushing yards	54	165
Passing yards	201	159
Passes-compInt.	37-20-2	23-14-3
Punts-avg.	8-48,8	6-44.7
Punt return yards	2-2	6-70
Kickoff return yards	4-79	4-61
Fumbles-lost	1-0	0-0
Penalties-yards	8-70	6-55
Field goals made-att	1-1	2-2
Time of possession	24:52	35:08

9

17 17

12

2 2 0

1

1

14 159

6 0

12

49

RUSHING										
TITANS	Att	Yds	Lg	TD	RAVENS	Att	Yds	Lg	TD	
E. George	25	88	13	0	J. Lewis	14	35	8	0	
C. Brown	11	61	16	1	A. Wright	2	19	11	0	
S. McNair	4	16	9	0						
TOTALS	40	165	16	1	TOTALS	16	54	11	0	
				PAS	SING					
TITANS	Att	Cmp	Yds	TD-I	RAVENS	Att	Cmp	Yds	TD-I	
S. McNair	23	14	159	1-3	A. Wright	37	20	214	1-2	
TOTALS	23	12	159	1-3	TOTALS	37	20	214	1-2	
				RECE	IVING					
TITANS	Rec	Yds	Lg	TD	RAVENS	Rec	Yds	Lg	TD	
D. Mason	3	28	12	0	T. Taylor	7	82	30	0	
J. McCareins	2	62	49	1	T. Heap	6	80	35	1	
F. Wycheck	2	17	14	0	C. Taylor	2	19	16	0	
E. Kinney	2	12	6	0	T. Jones	2	16	9	0	

INDIVIDUAL DEFENSE (press box stats)

J. Lewis

TOTALS

M. Robinson

4

13

35

1

20 214

TITANS – Leading Tackler: K. Bulluck 8-0-8. Sacks: A. Haynesworth 1.0, K. Carter 1. Int.: S. Rolle 1, A. Dyson 1. FF: None. FR: None.

RAVENS – Leading Tackler: R. Lewis 11-6-17. Sacks: None. Int.: W. Demps 1, C. McAlister 1, E. Reed 1. FF: None. FR: None.

0

0

E. George

D. Bennett

T Calico

C. Brown

TOTALS

PLAYOFF GAME SUMMARIES

AFC DIVISIONAL PLAYOFF GAME – 2003 New England 17, Tennessee 14 January 10, 2004 – Gillette Stadium

NFL co-MVP Steve McNair almost single-handedly took Tennessee downfield in the final minutes. But the man playing with a cracked bone spur in his left ankle saw his final pass fall in and out of the hands of Drew Bennett with 1:45 remaining in a 17-14 playoff loss to the eventual Super Bowl champion New England Patriots. The Titans (13-5) were trying to return to the AFC Championship for the third time in five seasons, and McNair nearly got them there. He tied the game with an 11-yard touchdown pass to Derrick Mason in the third quarter on a drive in which he was a perfect five of five for 59 yards. But the Titans came up just short on the final drive that included a pair of controversial calls against Tennessee. The game-time temperature at kickoff was four degrees with a wind-chill of minus 10. Winds were blowing at 10 mph. It marked the coldest game in both Patriots and Titans history. Rookie running back Chris Brown scored his second career touchdown — and second of the post-season — when he crossed the end zone from five yards out to tie the game at 7 in the first quarter.

Tennessee 7 0 7 0 14 **New England** 7 7 0 3 17

TEAM	SCORING PLAY	QTR-LEFT
Patriots	B. Johnson 41pass from T. Brady (A. Vinatieri kick)	1-10:59
Titans	C. Brown 5 run (G. Anderson kick)	1-7:31
Patriots	A. Smith 1 run (A. Vinatieri kick)	2-13:46
Titans	D. Mason 11 pass from S. McNair (G. Anderson kick)	3-4:14
Patriots	A. Vinatieri 46 yd. field goal	4-4:06

Missed FG: G. Anderson 31B, A. Vinatieri 44WL

Attendance: 68,436

	Patriots	Titans
First downs	18	16
3rd-down conversion-att	7-16-44%	7-13-54%
4th-down conversion-att	2-3-67%	0-1-0%
Total yards	297	284
Rushing yards	96	84
Passing yards	201	200
Passes-compInt.	41-21-0	26-18-1
Punts-avg.	4-27.0	4-34.0
Punt return yards	1-9	0-0
Kickoff return yards	3-48	4-92
Fumbles-lost	1-1	0-0
Penalties-yards	2-14	9-55
Field goals made-att	1-2	0-1
Time of possession	28:02	31:58

RUSHING										
TITANS	Att	Yds	Lg	TD	PATRIOTS	Att	Yds	Lg	TD	
E. George	16	48	9	0	A. Smith	16	69	17	1	
C. Brown	7	35	13	1	K. Faulk	5	22	8	0	
S. McNair	2	11	12	0	T. Brady	5	5	5	0	
F. Wycheck	1	-10	-10	0	L. Centers	1	0	0	0	
TOTALS	26	84	13	1	TOTALS	27	96	17	1	

PASSING										
TITANS	Att	Cmp	Yds	TD-I	PATRIOTS	Att	Cmp	Yds	TD-I	
S. McNair	26	18	210	1-1	T. Brady	41	21	201	1-0	
TOTALS	26	18	210	1-1	TOTALS	41	21	201	1-0	

RECEIVING									
TITANS	Rec	Yds	Lg	TD	PATRIOTS	Rec	Yds	Lg	TD
D. Mason	7	90	28	1	D. Givens	4	26	8	0
D. Bennett	3	48	24	0	C. Fauria	3	42	19	0
J. McCareins	2	21	11	0	K. Faulk	3	31	19	0
F. Wycheck	2	9	6	0	D. Branch	3	10	6	0
E. George	2	7	4	0	B. Johnson	2	55	41	1
T. Calico	1	30	30	0	T. Brown	2	11	7	0
E. Kinney	1	5	5	0	D. Ward	1	22	22	0
					L. Centers	1	4	4	0
					A. Smith	1	1	1	0
					D. Graham	1	-1	-1	0
TOTALS	18	210	30	1	TOTALS	21	201	41	1

INDIVIDUAL DEFENSE (press box stats)

TITANS – Leading Tackler: P. Sirmon 9-3-12. Sacks: None. Int.: None. FF: K. Carter 1. FR: C. Hall 1.

PATRIOTS – Leading Tackler: T. Bruschi 5-4-9. Sacks: W. McGinest 2.0, M. Vrabel 1.0. Int.: R. Harrison 1. FF: None. FR: None.

AFC WILD CARD – 2007 Chargers 17, Titans 6 January 6, 2008 – Qualcomm Stadium

A pair of Rob Bironas field goals and a defense that held San Diego to 94 first-half yards enabled the Titans to take a 6-0 halftime lead in their first playoff game in four years. But San Diego scored 17 unanswered points in the second half, exploding for 256 yards, in a 17-6 victory at Qualcomm Stadium. Running back LaDainian Tomlinson was held to 42 yards, but got to celebrate the first playoff victory in three tries in his brilliant career. The Titans bottled up Tomlinson, the two-time NFL rushing champion, and dared quarterback Philip Rivers to beat them. The second-year starter did just that, throwing a 25-yard touchdown pass to Vincent Jackson late in the third quarter that gave San Diego its first lead at 10-6. Tomlinson finally found the end zone midway through the fourth quarter on a fourth-down leap over the pile from inside the 1-yard line that survived a video replay. Tennessee's defense dominated in the first half, holding San Diego to just 10 total yards and without a first down in the first quarter.

TEAM	SCORING PLAY	QTR-LEFT
Titans	R. Bironas 30 field goal	1- 9:37
Titans	R. Bironas 44 field goal	2- 0:00
Chargers	N. Kaeding 20 field goal	3- 9:41
Chargers	V. Jackson 25 pass from P. Rivers (N. Kaeding kick)	3- 2:35
Chargers	L. Tomlinson 1 run (N. Kaeding kick)	4- 8:45

Missed FG: Kaeding, SD (45WR); Bironas, Tenn. (38WL)

Attendance: 65,640

	Titans	Chargers
First downs	15	17
3rd-down conversion-att	9-16-56%	8-15-53%
4th-down conversion-att	0-0-0%	1-1-100%
Total yards	248	350
Rushing yards	119	68
Passing yards	129	282
Passes-compInt.	29-16-1	30-19-1
Sacked-yards	3-9	1-10
Punts-avg.	5-39.6	4-40.8
Punt return yards	2-15	2-12
Kickoff return yards	4-71	2-40
Fumbles-lost	1-1	1-0
Penalties-yards	6-38	5-53
Field goals made-att	2-3	1-2
Time of possession	27:41	32:19

RUSHING											
TITANS	Att	Yds	Lg	TD	CHARGERS	Att	Yds	Lg	TD		
L. White	19	69	13	0	L. Tomlinson	21	42	12	1		
A. Hall	3	14	11	0	M. Turner	9	28	11	0		
C. Brown	4	13	5	0	P. Rivers	2	-2	-1	0		
V. Young	2	12	9	0							
C. Davis	1	11	11	0							
C. Henry	1	0	0	0							
TOTALS	30	119	13	0	TOTALS	32	68	12	1		

PASSING											
TITANS	Att	Cmp	Yds	TD-I	CHARGERS	Att	Cmp	Yds	TD-I		
V. Young	29	16	138	0-1	P. Rivers	30	19	292	1-1		
TOTALS	29	16	138	0-1	TOTALS	30	19	292	1-1		
RECEIVING											
TITANS	Rec	Yds	Lg	TD	CHARGERS	Rec	Yds	Lg	TD		
D. Trauna	2	4.4	26	_	C Chambara	-	101	20			

TITANS	Rec	Yds	Lg	TD	CHARGERS	Rec	Yds	Lg	TD
B. Troupe	3	44	26	0	C. Chambers	6	121	39	0
E. Moulds	3	18	10	0	V. Jackson	5	114	34	1
B. Hartsock	3	16	6	0	L. Tomlinson	3	19	9	0
B. Ealy	2	17	9	0	B. Manumaleuna	2	18	9	0
C. Davis	2	11	7	0	A. Gates	2	15	16	0
J. Gage	1	19	19	0	C. Davis	1	5	5	0
A. Hall	1	16	16	0					
L. White	1	-3	-3	0					
TOTALS	16	138	26	0	TOTALS	19	292	39	1

INDIVIDUAL DEFENSE

(Opponents - press box stats; Titans - coaching stats)

TITANS – Leading Tackler: K. Bulluck 10-8-2. Sacks: C. Finnegan 1-10. Int.: C. Finnegan 1. FF: C. Finnegan 1. FR: None.

CHARGERS – Leading Tackler: S. Phillips 10-9-1. Sacks: S. Merriman 1-4, J. Cesaire 1-3, L. Castillo 1-2. Int.: D. Florence 1. FF: S. Merriman 1. FR: S. Phillips 1.

PLAYOFF GAME SUMMARIES

AFC DIVISIONAL GAME - 2008 Titans 10, Ravens 13 Saturday, Jan. 10, 2009 • LP Field

Matt Stover connected on a 43-yard field goal with under a minute to play that proved to the difference as the Ravens defeated the Titans 13-10 in a Divisional Round playoff game at LP Field. Despite being outgained 391-211 in totals yards and gaining nine first downs to Tennessee's 21, Baltimore forced three turnovers, all as the Titans were driving inside the Ravens' 30-yard line. Receiver Justin Gage caught a career-high 10 balls for 135 yards, second in his career only to his 147-yard effort in Jacksonville earlier in the season. The Titans were held without a sack for the first time since Week 8. It marked only the third time all season that the Titans did not force a turnover. Defensively, Tennessee held a Baltimore rushing attack averaging four yards-per-carry to 50 yards on 30 carries. Chris Johnson rushed for 72 yards in the first quarter before leaving the game with an injured ankle.

 Baltimore
 7
 0
 0
 6
 13

 Tennessee
 7
 0
 0
 3
 10

TEAM	SCORING PLAY	QTR-LEFT
Titans	C. Johnson 8 run (R. Bironas kick)	1- 4:38
Ravens	D. Mason 48 pass from J. Flacco (M. Stover kick)	1- 1:20
Ravens	M. Stover 21 field goal	4-14:10
Titans	R. Bironas 27 field goal	4- 4:23
Ravens	M. Stover 43 field goal	4- 0:53

Missed FG: R. Bironas, Tenn. (51WL)

Attendance: 69,143

	Ravens	Titans
First downs	9	21
3rd-down conversion-att	3-13-23%	4-14-29%
4th-down conversion-att	0-0-0%	0-2-0%
Total yards	211	391
Rushing yards	50	116
Passing yards	161	275
Passes-compInt.	22-11-0	42-26-1
Sacked-yards	0-0	1-6
Punts-avg.	8-42.8	4-53.3
Punt return yards	1-29	3-8
Kickoff return yards	1-15	4-104
Fumbles-lost	0-0	5-2
Penalties-yards	8-40	12-89
Field goals made-att	2-2	1-2
Time of possession	25:53	34:07

R	USHI	NG
_	_	

RAVENS	Att	Yds	Lg	טו	IIIANS	Att	Yds	Lg	ΙD
W. McGahee	12	32	11	0	C. Johnson	11	72	32	1
L. McClain	12	12	8	0	L. White	15	45	12	0
J. Flacco	5	5	3	0	K. Collins	1	0	0	0
L. Neal	1	1	1	0	Q. Ganther	1	-1	-1	0
TOTALS	30	50	11	0	TOTALS	28	116	32	1

PASSING RAVENS **TITANS** Att Cmp Yd TD-I Att Cmp Yd TD-I J. Flacco 22 11 161 1-0 K. Collins 26 281 0-1 **TOTALS** 22 11 161 1-0 **TOTALS** 42 26 281 0-1

RECEIVING										
RAVENS	Rec	Yds	Lg	TD	TITANS	Rec	Yds	Lg	TD	
D. Mason	5	78	48	1	J. Gage	10	135	24	0	
M. Clayton	2	45	37	0	L. White	4	35	19	0	
T. Heap	1	23	23	0	B. Scaife	4	23	14	0	
L. Neal	1	7	7	0	J. McCareins	2	24	17	0	
D. Wilcox	1	4	4	0	B. Jones	2	16	11	0	
W. McGahee	1	4	4	0	 A. Crumpler 	2	9	7	0	
					C. Johnson	1	28	28	0	
					A. Hall	1	11	11	0	
TOTALS	11	161	48	1	TOTALS	26	281	28	0	

INDIVIDUAL DEFENSE

(Titans - Coaching Stats; Opponents - Press Box Stats)

TITANS – Leading Tacklers: Bulluck 8-5-3. Sacks: None. Int.: None. FF: None. FR: None.

RAVENS – Leading Tacklers: R. Lewis 11-8-3, B. Scott 11-9-2. Sacks: T. Suggs 1. Int.: S. Rolle 1. FF: Johnson 1, Leonhard 1, Lewis 1. FR: Leonhard 1, Washington 1.

PLAYOFF GAME SUMMARIES



Titans 22, Chiefs 21

Wild Card • Saturday, Jan. 6, 2018 • 3:35 p.m. CT • Arrowhead Stadium



GAME RECAP

In Week 1 of the 2017 playoffs, the Titans traveled to Kansas City to face the Chiefs on Wild Card weekend. Tennessee scored 19 unanswered points in the second half and did not allow the Chiefs to score in the third or fourth quarter, as the Titans won by a score of 22-21 and advanced to the Divisional Round.

Both the Chiefs and Titans punted on their opening possessions. On Kansas City's second possession, Chiefs QB Alex Smith drove his offense down the field with help by a 45-yard reception from Chiefs WR Tyreek Hill and a 27-yard reception from Chiefs TE Travis Kelce. On second-and-one from the Tennessee one-yard line, Chiefs RB Kareem Hunt ran up the middle for a one-yard touchdown and a 7-0 Chiefs lead. On the following Kansas City possession, the Chiefs doubled their lead as Smith hit Kelce for a 13-yard touchdown to put Kansas City up, 14-0.

With the Titans offense driving in the second quarter, QB Marcus Mariota had the ball on the Kansas City 21-yard line. On second-and-10, he threw an interception to Chiefs CB Marcus Peters who returned the pick for 28 yards. However, the Tennessee defense came up big as Kansas City couldn't capitalize and was forced to punt. As the Titans regained possession, Mariota connected with TE Delanie Walker for a 22-yard reception and WR Corey Davis for an 11-yard catch. The Titans entered field goal range and got on the board with a 49-yard kick, 14-3 Chiefs. Kansas City took the field and strung together a 79-yard scoring drive that culminated in a 14-yard touchdown pass from Smith to Chiefs WR Demarcus Robinson with three seconds left to play in the second quarter. Kansas City took a 21-3 lead into halftime.

On the Titans' first drive of the second half, Mariota led the offense into the red zone after he rushed for two first downs and RB **Derrick Henry** contributed both a 29-yard receiving and 12-yard rushing first down. On third-and-six from the Kansas City six-yard line, Mariota's pass was deflected by Chiefs CB **Darrelle Revis**, but it bounced back into Mariota's hands and he ran it in for a touchdown. Mariota became the first quarterback to catch a touchdown pass in a playoff game since the 1970 AFC-NFC merger, and he also became the first quarterback in league history to complete a touchdown pass to himself in the playoffs. Tennessee narrowed the Chiefs lead, 21-10.

The Titans had the ball at the Kansas City 35-yard line to start the fourth quarter, and on the second play Henry ran up the middle for a 35-yard touchdown. Tennessee attempted a two-point conversion but failed as they edged closer, 21-16 Kansas City. After forcing the Chiefs to punt, Tennessee regained possession and tacked on another score as Mariota hit WR Eric Decker for a 22-yard touchdown. The two-point conversion failed as Tennessee took the lead, 22-21.

Kansas City couldn't string together a comeback as the Titans came back from the second-largest deficit by a road team in NFL playoff history to win their first postseason contest in 14 years.

SCORING						
	1	2	3	4	Final	
Tennessee	0	3	7	12	22	
Kansas City	14	7	0	0	21	

TEAM	SCORING PLAY	TIME	
Chiefs	K.Hunt 1 yd. run (H.Butker kick)	1-7:37	
Chiefs	T.Kelce 13 yd. pass from A.Smith (H.Butker kick)	1-2:15	
Titans	R.Succop 49 yd. Field Goal	2-1:55	
Chiefs	D.Robinson 14 yd. pass from A.Smith (H.Butker kick)	2-0:03	
Titans	M.Mariota 6 yd. pass from M.Mariota (R.Succop kick)	3-6:31	
Titans	D.Henry 35 yd. run (pass failed)	4-14:08	
Titans	E.Decker 22 yd. pass from M.Mariota (pass failed)	4-6:06	
Titans	E.Decker 22 yd. pass from M.Mariota (pass failed)	4-6:06	

Missed FGs: H. Butker 48LU Attendance: 73,319 Time of Game: 3:14

Weather: 33° F, wind SE 10 mph Referee: Jeff Triplette



TEAM STATISTICS

	Titans	Chiefs
TOTAL FIRST DOWNS	23	19
THIRD DOWN EFFICIENCY	8-13-62%	4-11-36%
FOURTH DOWN EFFICIENCY	0-0-0%	0-1-0%
TOTAL NET YARDS	397	325
Plays - Avg.	64-6.2	53-6.1
NET YARDS RUSHING	202	69
Rushes - Avg.	31-6.5	16-4.3
NET YARDS PASSING	195	256
Sacks - Yards Lost	2-10	4-8
PASS ATT-COMP-INT	31-19-1	33-24-0
PUNTS - Avg.	3-43.7	5-50.0
PUNT RETURNS - Yards	3-18	2-8
KICKOFF RETURNS - Yards	3-55	4-83
INTERCEPTIONS - Yards	0-0	1-28
PENALTIES Number and Yards	8-50	8-68
FUMBLES - Lost	2-1	0-0
TOUCHDOWNS	3	3
FIELD GOALS Made-Attempts	1-1	0-1
RED ZONE EFFICIENCY	1-2-50%	3-3-100%
GOAL TO GO EFFICIENCY	1-1-100%	1-1-100%
SAFETIES	0	0
GIVEAWAYS	2	0
TAKEAWAYS	0	2
TIME OF POSSESSION	32:28	27:32

TITANS STARTERS						CHIEFS STARTERS					
OFFE	NSE	DEFENSE		OFF	OFFENSE			DEFENSE			
WR 1	8 R.Matthews	DE	94	A.Johnson	WR	10	T.Hill	LDE	95	C.Jones	
TE 8	2 D.Walker	DT	99	J.Casey	LT	72	E.Fisher	NT	96	B.Logan	
LT 7	7 T.Lewan	OLB	91	D.Morgan	LG	70	B.Witzmann	RDE	97	A.Bailey	
LG 6	7 Q.Spain	ILB	59	W.Woodyard	С	73	Z.Fulton	LOLB	50	J.Houston	
C 6	0 B.Jones	ILB	54	A.Williamson	RG	76	L.Duvernay-Tardi	fLILB	56	D.Johnson	
RG 6	4 J.Kline	OLB	98	B.Orakpo	RT	71	M.Schwartz	RILB	59	R.Ragland	
RT 7	8 J.Conklin	CB	25	A.Jackson	TE	87	T.Kelce	ROLE	351	F.Zombo	
TE 8	1 J.Smith	SS	37	J.Cyprien	WR	14	D.Robinson	LCB	22	M.Peters	
WR 8	4 C.Davis	FS	31	K.Byard	WR	12	A.Wilson	RCB	20	S.Nelson	
QB 8	M.Mariota	CB	26	L.Ryan	QB	11	A.Smith	S	38	R.Parker	
RB 2	2 D.Henry	СВ	33	T.Smith	RB	27	K.Hunt	S	49	D.Sorensen	

TITANS INDIVIDUAL STATISTICS

Rushing D.Henry M.Mariota Total		23 8 31	Yds 156 46 202	6.8 5.8 6.5		35 17 35	1 0 1
Passing	Att	Cmp		TD	Lg	IN	Rt
M. Mariota	31	19	205	2	29	1	88.8
Total	31	19	205	2	29	1	88.8
Danahalaa		NI.	V-I-	A			TD
Receiving		No	Yds	Avg		Lg	<u>TD</u>
D.Walker		6	74	12.3		22	0
C.Davis		4	35	8.8		13	0
D.Henry		2	35	17.5		29	0
E.Decker		2	21	10.5		22	1
J.Smith		2	15	7.5		10	0
R.Matthews		1	15	15.0		15	0
M.Mariota		1	6	6.0		6	1
T.Taylor		1	4	4.0		4	0
Total		19	205	10.8		29	2
Interceptions		No	Yds	Avg		Lg	TD
Total		0	0	-		-	0

Leading Tacklers (Coaching Totals)

J. Casey 8-4-4; W. Woodyard 8-4-4; D. Morgan 7-5-2

Sacks: B. Orakpo 1.5; D. Morgan 1; S. Williams 1; W. Woodyard 0.5 FF: None FR: None

CHIEFS INDIVIDUAL STATISTICS

Rushing		Att	Yds	Avg		Lg	TD
K.Hunt		11	42	3.8		16	1
T.Hill		1	14	14.0		14	0
A.Smith		4	13	3.3		11	0
Total		16	69	4.3		16	1
Passing	Att	Cmp	Yds	TD	Lg	IN	Rt
A. Smith	33	24	264	2	45	01	116.2
Total	33	24	264	2	45	01	16.2
Receiving		No	Yds	Avg		Lg	TD
T.Hill		7	87	12.4		45	0
T.Kelce		4	66	16.5		27	1
D.Robinson		4	57	14.3		15	1
K.Hunt		3	5	1.7		7	0
A.Wilson		2	26	13.0		18	0
D.Harris		2	22	11.0		13	0
C.West		2	1	0.5		3	0
Total		24	264	11.0		45	2
Interceptions		No	Yds	Avg		Lg	TD
M. Peters		1	28	28.0		28	0
Total		1	28	28.0		28	0

Leading Tacklers (Press Box Totals)

R. Ragland 9-5-4; D. Johnson 8-6-2; F. Zombo 7-3-4 $\,$

Sacks: J. Houston 1; D. Johnson 1 FF: K. Pierre-Louis 1 FR: None

Playoff History Tennessee Titans 2018 Media Guide

TITANS-PATRIOTS: GAME SUMMARY



Titans 14, Patriots 35

Divisional Round • Saturday, Jan. 13, 2018 • 8:15 p.m. ET • Gillette Stadium



In the AFC Divisional Playoff round of the 2017 season, the Titans traveled to New England to face the Patriots and were eliminated from postseason contention with a 35-14

The Titans defense forced New England to punt on both of the Patriots' first quarter possessions. On Tennessee's second possession of the game, the Titans drove efficiently down the field and constructed a 95-yard scoring drive. QB Marcus Mariota scrambled for two first downs, and connected with both TE Delanie Walker for a 36-yard pass and WR Rishard Matthews for an eight-yard third-down conversion pass. The drive resulted in Mariota hitting WR Corey Davis for a 15-yard touchdown as the Titans took an early 7-0 Titans lead.

In the second quarter, New England responded with three consecutive touchdown drives. Patriots RB James White scored on back-to-back possessions, first on a fiveyard touchdown pass from Patriots QB Tom Brady, and on the ensuing drive, White rushed into the endzone for a six-yard touchdown. The Patriots got ahead, 14-7. On New England's third possession of the second quarter, Brady led the Patriots on a 91-yard scoring drive that resulted in a four-yard touchdown pass to Patriots WR Chris Hogan. New England took a 21-7 lead heading into halftime.

In the third quarter, Patriots RB Brandon Bolden rushed in a two-yard touchdown as New England increased its lead, 28-7.

On the Patriots opening drive of the fourth quarter, Brady engineered a 90-yard drive that resulted in a four-yard touchdown pass to Patriots TE Rob Gronkowski. New England widened its lead, 35-7. Later in the fourth quarter, Tennessee put up its second score on a 16-play drive. Mariota connected with WR Eric Decker for two first downs and Matthews for one first down, before linking with Davis again for an 11-yard touchdown pass. The Titans doubled their points with Davis' second score of the game, 35-14 New England.

The Titans ultimately couldn't construct a comeback and were knocked out of postseason contention with a final score of 35-14.

SCORING						
	1	2	3	4	Final	
Tennessee	7	0	0	7	14	
New England	0	21	7	7	35	

TEAM	SCORING PLAY	TIME
Titans	C.Davis 15 yd. pass from M.Mariota (R.Succop kick)	1-1:14
Patriots	J.White 5 yd. pass from T.Brady (S.Gostkowski kick)	2-13:18
Patriots	J.White 6 yd. run (S.Gostkowski kick)	2-9:20
Patriots	C.Hogan 4 yd. pass from T.Brady (S.Gostkowski kick)	2-1:52
Patriots	B.Bolden 2 yd. run (S.Gostkowski kick)	3-4:02
Patriots	R.Gronkowski 4 yd. pass from T.Brady (S.Gostkowski kick)	4-10:22
Titans	C.Davis 11 yd. pass from M.Mariota (R.Succop kick)	4-1:55

Missed FGs: S. Gostkowski 53WL

Attendance: 65,878 Time of Game: 3:25

Weather: 24° F. wind NW 12 mph Referee: Ronald Torbert



TEAM STATISTICS

	Titans	Patriots
TOTAL FIRST DOWNS	15	31
THIRD DOWN EFFICIENCY	5-15-33%	11-17-65%
FOURTH DOWN EFFICIENCY	2-3-67%	0-0-0%
TOTAL NET YARDS	267	438
Plays - Avg.	61-4.4	80-5.5
NET YARDS RUSHING	65	101
Rushes - Avg.	16-4.1	27-3.7
NET YARDS PASSING	202	337
Sacks - Yards Lost	8-52	0-0
PASS ATT-COMP-INT	37-22-0	53-35-0
PUNTS - Avg.	7-45.1	4-42.3
PUNT RETURNS - Yards	1-0	3-27
KICKOFF RETURNS - Yards	4-83	1-27
INTERCEPTIONS - Yards	0-0	0-0
PENALTIES Number and Yards	10-62	4-37
FUMBLES - Lost	0-0	0-0
TOUCHDOWNS	2	5
FIELD GOALS Made-Attempts	0-0	0-1
RED ZONE EFFICIENCY	2-2-100%	5-5-100%
GOAL TO GO EFFICIENCY	0-0-0%	5-5-100%
SAFETIES	0	0
GIVEAWAYS	0	0
TAKEAWAYS	0	0
TIME OF POSSESSION	27:04	32:56

IIIANS STARTERS						PAIRIOIS STARTERS						
OFFENSE		DEFE	NSE		OFF	OFFENSE			DEFENSE			
ı	WR 1	18	R.Matthews	DT	96	S.Williams	WR	14	B.Cooks	LE	55	E.Lee
ı	TE 8	32	D.Walker	DT	99	J.Casey	LT	77	N.Solder	DT	93	L.Guy
ı	LT 7	77	T.Lewan	OLB	91	D.Morgan	LG	62	J.Thuney	DT	90	M.Brown
ı	LG 6	67	Q.Spain	ILB	59	W.Woodyard	С	60	D.Andrews	RE	98	T.Flowers
ı	C 6	60	B.Jones	ILB	54	A.Williamson	RG	69	S.Mason	LB	53	K.Van Noy
ı	RG 6	64	J.Kline	OLB	98	B.Orakpo	RT	68	L.Waddle	LB	52	E.Roberts
ı	RT 7	78	J.Conklin	CB	25	A.Jackson	TE	87	R.Gronkowsk	iRCB	24	S.Gilmore
ı	WR 8	34	C.Davis	SS	33	T.Smith	WR	15	C.Hogan	LCB	21	M.Butler
ı	WR 8	37	E.Decker	CB	26	L.Ryan	QB	12	T.Brady	DB	25	E.Rowe
ı	QB 8	3	M.Mariota	FS	31	K.Byard	RB	33	D.Lewis	S	32	D.McCourty
l	RB 2	22	D.Henry	S	37	J.Cyprien	WR	80	D.Amendola	S	23	P.Chung

KB 22 D.HE	riry		31	J.Cy	onen					
TITANS INDIVIDUAL STATISTICS										
Duching		. V.			۱	TD				
Rushing	At			vg	Lg	<u>TD</u>				
M.Mariota				.3	11	0				
D.Henry	1:		_	2.3	4	0				
Total	1	6 6	5 4	.1	11	0				
Passing	Att C	mp Y	ds TI) Lg	IN	Rt				
M. Mariota	37	22 2	254	2 36	0	98.3				
Total	37	22 2	254	2 36	0	98.3				
Receiving	N	o Yd	s A	vg	Lg	TD				
E.Decker		6 8	5 14	.2	22	0				
C.Davis		5 6	3 12	2.6	17	2				
D.Walker		3 4	9 16	5.3	36	0				
R.Matthews		3 2	7 9	0.0	12	0				
D.Henry		3 2	1 7	.0	14	0				
T.Taylor		1	5 5	5.0	5	0				
J.Smith		1	4 4	.0	4	0				
Total	2	2 25	4 11	.5	36	2				
Interceptions	N	o Yd	s A	vg	Lg	TD				
Total	-	0	0	-	-	0				
Leading Tackl	ers (C	oachin	a Tota	ıls)						
L. Rvan 11-9-2: K. Bvard 10-9-1: J. Casev 6-5-1										

Leading Tacklers (Coaching Totals)
I Rvan 11-9-2: K Byard 10-9-1: J Casey 6-5-

Sacks: None FF: None FR: None

Rushing	Att	Yds	Avg	Lg	TD
D.Lewis	15	62	4.1	10	0
B.Bolden	4	27	6.8	20	1
J.White	4	11	2.8	6	1
T.Brady	1	2	2.0	2	0
B.Hoyer	3	-1	-0.3	0	0
Total	27	101	3.7	20	2
Passing	Att Cmr	Yds	TD	Lg IN	Rt

PATRIOTS INDIVIDUAL STATISTICS

Passing	Att	Cmp	Yas	טו	Lg	IN	Rt
T. Brady	53	35	337	3	31	01	02.5
Total	53	35	337	3	31	01	02.5
Receiving		No	Yds	Avg		Lg	TD
D.Amendola		11	112	10.2		25	0
D. L. accorde		_	70	0.0		0.4	_

D.Amendola	11	112	10.2	25	(
D.Lewis	9	79	8.8	31	(
R.Gronkowski	6	81	13.5	27	1
J.White	4	29	7.3	14	1
B.Cooks	3	32	10.7	13	(
C.Hogan	1	4	4.0	4	1
J.Hollister	1	0	0.0	0	(
Total	35	337	9.6	31	3

Interceptions Yds 0 0 0

Leading Tacklers (Press Box Totals) E. Rowe 5-4-1; M. Flowers 4-4-0; M. Butler 4-4-0

Sacks: G. Grissom 2; D. Wise 2; A. Butler 1; R. Jean Francois 1; M. Flowers 1; T. Flowers 1 FF: None FR: None

TENNESSEE TITANS

2018 SEASON SCHEDULE-



AUG. 9 7:00 | WKRN

THURSDAY



AUG. 18

7:00 | WKRN



AUG. 25

3:00 | WKRN



AUG. 30

PRESEASON

7:00 | WKRN

THURSDAY



SEPT. 9

NOON | FOX



SEPT. 16

NOON | CBS



SEPT. 23

NOON | CBS



SEPT. 30

NOON | FOX



OCT. 7

NOON | CBS



3:25 | CBS



OCT. 21

8:30AM | CBS

LONDON



NOV. 5

7:15 | ESPN

MONDAY



NOV. 11

NOON | CBS



NOV. 18

NOON | CBS

DEC. 16

NOON | CBS



NOV. 26

7:15 | ESPN

MONDAY



DEC. 2

3:05 | CBS



DEC. 6

7:20 | FOX/NFLN

THURSDAY



DEC 22/23

TBA*



DEC. 30

NOON | CBS

HOME GAMES IN LIGHT BLUE | ALL TIMES CENTRAL TO BE ANNOUNCED AFTER WEEK 8

REGULAR SEASON