

ASCENSION SAINT THOMAS SPORTS PARK | 460 Great Circle Road | Nashville, TN 37228 | 615-565-4100 | TennesseeTitans.com | @Titans

ROBBIE BOHREN Vice President of Football Communications | DWIGHT SPRADLIN Director of Football Communications JARED PUFFER Associate Director of Football Communications | KAYLEE CONNORS Coordinator of Football Communications

JULY 24, 2023 FOR IMMEDIATE RELEASE

## **2023 TENNESSEE TITANS** TRAINING CAMP PREVIEW

NASHVILLE — Tennessee Titans players and coaches report to Ascension Saint Thomas Sports Park this week for the start of training camp. The first full-squad practice of camp is scheduled for 9:30 a.m. CDT on Wednesday, July 26.

An early-reporting group consisting of rookies, quarterbacks and injured players arrived at camp on Saturday, July 22, with their teammates set to join them on Tuesday, July 25, and practice for the first time the following day. A five-day acclimation period mandated by the NFL and NFL Players Association's collective bargaining agreement will be held at the start of training camp, which includes practices without full pads. The Titans' first fully-padded practice of camp will be permitted on Monday, July 31.

Titans head coach Mike Vrabel is set to lead his sixth training camp in Tennessee. Since being hired in 2018, the 2021 AP NFL Coach of the Year has directed the team to four winning records, three playoff appearances and two division titles.

Meanwhile, general manager Ran Carthon enters his first training camp with the Titans after being hired in January by Titans controlling owner Amy Adams Strunk. Carthon spent the past six seasons with the San Francisco 49ers, including the last two years as the team's director of player personnel. He joined the 49ers when head coach **Kyle Shanahan** and general manager John Lynch took over in 2017 and since then played a part in the team's three playoff appearances, two division titles and an NFC championship in 2019. Carthon's resumé also includes time with the Los Angeles Rams (2012-16) and Atlanta Falcons (2008-11). The former Florida Gator spent three years as a running back in the NFL, primarily with the Indianapolis Colts (2004-06).

As the franchise embarks on its 25th season as the Tennessee Titans, this will be the 24th training camp held at its current Ascension Saint Thomas Sports Park headquarters. The facility, which opened at the conclusion of training camp in 1999, is located in MetroCenter, just north of downtown Nashville. In 2022, a complete renovation and a 60,000-square-foot addition

This year, five training camp dates are open to the general public: July 29 and Aug. 1, 4, 10 and 22. However, all tickets—which are required for entry were made available earlier in July on a lottery basis, and none remain. No tickets will be available on site for walk-up guests.

The Titans will host additional invited guests on other practice days for the duration of training camp.

Camp information will be updated continuously at <u>TennesseeTitans.com</u>, the Titans mobile app and on all official team social channels.

## PRESEASON GAMES AND JOINT PRACTICES

The Titans are scheduled for three preseason contests this August, and once they open camp, they will have less than three weeks to prepare for the first one. They will travel to Chicago to face the Bears on Saturday, Aug. 12.

The following week they will trek to Minnesota for a pair of joint practices and a preseason clash with the Vikings. The teams will practice at Twin Cities Orthopedics Performance Center (Eagan, Minn.) on Aug. 16 and 17 before playing at U.S. Bank Stadium on Aug. 19.

The Titans close the preseason at Nissan Stadium against the New England Patriots, but not before they welcome the Patriots to Ascension Saint

Day	Date	Opponent	Kickoff	TV				
Sat	8/12	at Chicago	Noon	WKRN				
Sat	8/19	at Minnesota	7 p.m.	WKRN				
Fri	8/25	NEW ENGLAND	7:15 p.m.	WKRN				
REGULAR SEASON								
Day	Date	Opponent	Kickoff	TV				
Sun	9/10	at New Orleans	Noon	CBS				
Sun	9/17	L.A. CHARGERS	Noon	CBS				
Sun	9/24	at Cleveland	Noon	CBS				
Sun	10/1	CINCINNATI	Noon	FOX				
Sun	10/8	at Indianapolis	Noon*	CBS				
Sun	10/15	<b>BALTIMORE</b> (London)	8:30 a.m.	NFLN				
Sun	10/22	BYE						
Sun	10/29	ATLANTA	Noon*	CBS				
Thu	11/2	at Pittsburgh	7:15 p.m.	<b>Prime Video</b>				
Sun	11/12	at Tampa Bay	Noon*	CBS				
Sun	11/19	at Jacksonville	Noon*	CBS				
Sun	11/26	CAROLINA	Noon*	FOX				
Sun	12/3	INDIANAPOLIS	Noon*	CBS				
Mon	12/11	at Miami	7:15 p.m.*	ESPN				
Sun	12/17	HOUSTON	Noon*	CBS				
Sun	12/24	SEATTLE	Noon*	CBS				
Sun	12/31	at Houston	Noon*	FOX				
Sat/Sun	1/6-7	JACKSONVILLE	TBD	TBD				

Thomas Sports Park for joint practices on Aug. 22 and 23. The game kicks off at 7:15 p.m. on Friday night, Aug. 25. The Patriots last visited Nashville for training camp practices and a preseason game in 2019.

Following the Titans' preseason finale against the Patriots, they will have 16 days before launching their regular season on the road against the New Orleans Saints (Sept. 10).

#### **ROSTER COMPETITION**

At the beginning of camp, NFL teams are permitted to carry up to 90 players on the roster-or 91 in the case of clubs with an exemption from the league's international pathway program, including the Titans (tight end

## **KEY DATES**

July 22	Early training camp reporting day
July 25	All remaining players report to training camp; pre-camp press conference
July 26	First full-squad training camp practice at Ascension Saint Thomas Sports Park
August 3-6	Hall of Fame Weekend (Canton, Ohio)
August 12	First preseason game at Chicago
August 16-17	Titans and Minnesota Vikings combined practices in Eagan, Minn.
August 19	Second preseason game at Minnesota
August 22-23	Titans and New England Patriots combined practices at Ascension Saint Thomas Sports Park in Nashville
August 25	Third preseason game against New England at Nissan Stadium
August 29	Prior to 3 p.m. CT, clubs must reduce rosters to a maximum of 53 players on the active/inactive list
August 30	Clubs may establish practice squads of up to 16 players
September 10	First regular season game at New Orleans
September 17	First home game of 2023 against the Los Angeles Chargers

**Thomas Odukoya**). New this year, there will be only one NFL-mandated roster cutdown, and it will occur on Aug. 29, four days after the preseason matchup with the Patriots. All teams must reach the 53-player limit by then. Players placed on reserve lists such as reserve/injured, reserve/physically unable to perform, and reserve/non-football injury or illness do not count towards the 53-man active roster limit.

On Aug. 30, teams are permitted to establish practice squads with a maximum of 16 players.

#### **CONSTRUCTING THE 2023 TITANS**

Vrabel and Carthon will lead their respective staffs in crafting and managing a roster with several new faces. Most recently, the team signed veteran free agent wide receiver **DeAndre Hopkins**, a five-time Pro Bowl selection and three-time All-Pro. In 10 previous seasons with the Houston Texans (2013-19) and Arizona Cardinals (2020-22), Hopkins totaled 853 receptions for 11,298 yards and 71 touchdowns. No NFL player has more receptions than Hopkins since he entered the league, and only **Julio Jones** (11,472) has more yards.

Earlier in the offseason, Carthon and the Titans were able to reach deals with a number of veteran free agents. Among those were outside linebacker Arden Key (Jacksonville), cornerback Sean Murphy-Bunting (Tampa Bay), linebacker Azeez Al-Shaair (San Francisco), linebacker Luke Gifford (Dallas), linebacker Ben Niemann (Arizona), wide receiver Chris Moore (Houston), offensive lineman Daniel Brunskill (San Francisco), offensive lineman Andre Dillard (Philadelphia) and tight end Trevon Wesco (Chicago).

During the 2023 NFL Draft, the Titans acquired six players, beginning with Northwestern offensive lineman **Peter Skoronski** with the 11th overall selection in the first round. In the second round, the Titans chose Kentucky quarterback **Will Levis**, followed by Tulane running back **Tyjae Spears** in Round 3. Cincinnati tight end **Josh Whyle** (fifth round), Maryland offensive lineman **Jaelyn Duncan** (sixth round) and Tennessee-Martin wide receiver **Colton Dowell** (seventh round) were chosen on Day 3 of the draft.

In total, 51 of the 91 players on the Titans pre-camp roster (as of July 24) were added since the conclusion of the 2022 campaign either through the draft (six) and free agency (45). Nineteen were signed as undrafted free agents.

#### **FOUNDATION IN PLACE**

The new additions will join a nucleus of established veterans returning to the Two-Tone Blue. On the offensive side, quarterback **Ryan Tannehill** enters his 12th NFL season and his fifth campaign with the Titans. He is first in franchise history in career passer rating (100.5) and completion percentage (66.9), and he ranks fifth in career passing touchdowns (89) and sixth in passing yards (12,831). From the time of Tannehill's first start in a Titans uniform (Oct. 20, 2019) through the conclusion of 2022, his 100.7 passer rating ranked fourth in the NFL behind only **Aaron Rodgers** (106.0), **Patrick Mahomes** (103.3) and **Jimmy Garoppolo** (100.8).

Three-time Pro Bowl running back **Derrick Henry** continues his assault on the team's record books heading into his eighth NFL season. Last year he moved into first place in franchise history in career rushing touchdowns (78) and total touchdowns (81), and he sits in third place on the franchise rushing charts with 8,335 career yards, behind only **Eddie George** (10,009) and **Earl Campbell** (8,574). In 2022, he finished second in the NFL with 1,538 rushing yards, which was the sixth-best single-season total in franchise history. Henry leads the NFL in rushing yards and rushing touchdowns since entering the NFL in 2016.

A pair of second-year offensive playmakers look to build upon their rookie campaigns, beginning with last year's first-round pick, **Treylon Burks**. The wide receiver totaled 33 receptions for 444 yards and one touchdown in 11 games in 2022. Among NFL rookies, his 444 receiving yards finished as the ninth-best total.

Tight end **Chig Okonkwo**, a fifth-round choice, established a new record for franchise rookie tight ends and led all NFL rookie tight ends in 2022 with 450 receiving yards. The Pro Football Writers of America All-Rookie performer placed fourth among NFL rookies at his position with 32 receptions, which also tied for third place in team history among rookie tight ends.

On the defensive side of the ball, safety **Kevin Byard** joins Henry as the two longest-tenured players currently on the Titans roster. Since Byard entered the league, he has never missed a game, and his active streak of 105 consecutive starts is the longest in the NFL among active defenders going into the season. His 27 interceptions since the beginning of the 2017 season are the most by an NFL safety in that period, rank second among all players (28 by **Xavien Howard**) and put him in a tie for fourth place on the franchise's all-time career interceptions list.

In April, the Titans agreed to a multi-year contract extension with two-time Pro Bowl defensive tackle **Jeffery Simmons**. The former first-round pick, who added second-team All-Pro honors in each of the past two campaigns, totaled 21 sacks in his first four seasons. In 2022, he anchored a unit that ranked first in the NFL in rushing defense (76.9 opponent rushing yards per game).

The Titans expect a boost in 2023 from a returning defensive leader who did not see the field in 2022—outside linebacker **Harold Landry III**, whose knee injury before Week 1 landed him on injured reserve. From 2018 through 2021, his total of 31 sacks led the team and fell behind only **Jevon Kearse** for a Titans/Oilers player's first four NFL seasons since sacks became an official NFL statistic in 1982. He was named to the Pro Bowl with 12 sacks in 2021.



#### THE COACHING STAFF

Entering his sixth season with the organization, Vrabel is the NFL's ninth-longest tenured head coach with his current team. He already ranks third in franchise history among head coaches with 50 career wins, including the regular season and playoffs. He trails only **Jeff Fisher** (147) and **Bum Phillips** (59), and no head coach in team annals has won more games in his first five full seasons than Vrabel. He is charged with getting the Titans back to the playoffs after a three-year postseason run came to an end with a 7-10 finish in 2022.

Vrabel's staff heading into 2023 features several newcomers and others who are moving into different roles. At offensive coordinator, Vrabel promoted **Tim Kelly**, who initially joined the club in 2022 as passing game coordinator. Kelly previously spent three seasons as offensive coordinator for the Houston Texans. Additions and changes to the primary position coaches on offense include new pass game coordinator/quarterbacks coach **Charles London** from the Atlanta Falcons, run game coordinator/running backs coach **Justin Outten** from the Denver Broncos, tight ends coach **Tony Dews** (previous Titans running backs coach) and offensive line coach **Jason Houghtaling** (previous Titans offensive line assistant).

On the other side of the ball, **Shane Bowen** returns for his third season as defensive coordinator. Changes for 2023 at the position-coach level include **Chris Harris** (Washington Commanders) as defensive pass game coordinator/cornerbacks coach, while defensive line coach **Terrell Williams** returns with the added title of assistant head coach—defense.



## **DAILY TRAINING CAMP MEDIA SCHEDULE**

The training camp media schedule is subject to change. Practices typically last two hours, and media availability generally takes place in-person immediately following practice. All practices take place at Ascension Saint Thomas Sports Park unless otherwise listed. Times listed are central unless otherwise indicated.

Tuesday, July 25 11:30 a.m. . . . . . . . Press conference with Mike Vrabel Wednesday, July 26 8:50 a.m. . . . . . . Press conference with Ran Carthon, Chad Brinker and Anthony Robinson 9:30 a.m. ..... Practice Thursday, July 27 No media access Friday, July 28 9:15 a.m. ..... Practice Saturday, July 29 9:15 a.m. ..... Practice Sunday, July 30 No media access Monday, July 31 9:30 a.m. ..... Practice Tuesday, Aug. 1 9:30 a.m. ..... Practice Wednesday, Aug. 2 No media access Thursday, Aug. 3 9:15 a.m. ..... Practice Friday, Aug. 4 9:15 a.m. ..... Practice Saturday, Aug. 5 No media access Sunday, Aug. 6 No media access Monday, Aug. 7 9:30 a.m. ..... Practice Tuesday, Aug. 8

9:15 a.m. ..... Practice

Wednesday, Aug. 9 No media access Thursday, Aug. 10 9:15 a.m. ..... Practice Friday, Aug. 11 No media access ..... Travel to Chicago Saturday, Aug. 12 12 p.m. . . . . . Titans at Chicago Bears Sunday, Aug. 13 TBA ..... Mike Vrabel press conference Monday, Aug. 14 9:30 a.m. ..... Practice Tuesday, Aug. 15 No media access ..... Travel to Minnesota Wednesday, Aug. 16 12 p.m. . . . . . . Practice with Minnesota Vikings Thursday, Aug. 17 12 p.m. . . . . . Practice with Minnesota Vikings Friday, Aug. 18 No media access Saturday, Aug. 19 7 p.m. . . . . . Titans at Minnesota Vikings Sunday, Aug. 20 TBA ..... Mike Vrabel press conference Monday, Aug. 21 No media access Tuesday, Aug. 22 9:15 a.m. ..... Practice with New England Patriots Wednesday, Aug. 23 9:15 a.m. ..... Practice with New England Patriots Thursday, Aug. 24 No media access Friday, Aug. 25 7:15 p.m. ..... Titans vs. New England Patriots

TBA ..... Mike Vrabel press conference

Schedule after Aug. 26 will be announced at a later date.

Saturday, Aug. 26

## MEDIA INFORMATION FOR TRAINING CAMP

CREDENTIALS: Media credentials for training camp are required for access to Ascension Saint Thomas Sports Park. All credential requests must be submitted through an online application process at a link provided by the football communications department. Email kconnors@titans.nfl.com for more information.

Separate credentials are issued for training camp and Titans games. Approval for one category does not guarantee approval for another.

TRAINING CAMP CREDENTIAL APPLICATIONS MUST BE SUBMITTED PRIOR TO A MEDIA OUTLET'S ARRIVAL AT CAMP. SAME-DAY REQUESTS WILL NOT BE HONORED.

PARKING AND MEDIA WORKROOM AT ASCENSION SAINT THOMAS SPORTS PARK: Parking at Ascension Saint Thomas Sports Park is extremely limited. Please make contact with Titans media relations prior to coming to practice to receive instructions. Media arriving at training camp without prearrangements through the football communications staff are likely to be denied parking.

The media workroom inside Ascension Saint Thomas Sports Park is located on the second floor. The workroom will be open on days the media is invited to cover practice and/or a press conference. Stand-ups on the field are permitted following practice and media availability, but otherwise media members will be asked to clear the field and return to the media workroom. Access to the field at other times must be prearranged with the football communications staff.

INTERVIEW POLICY DURING TRAINING CAMP: During training camp, head coach Mike Vrabel and players typically are made available to speak with the media following practice sessions. Players are available immediately coming off the practice field, after which time Vrabel will address the media at the podium. Select players also will be made available at the podium. Coordinators and assistant coaches are available for interviews on days that are predetermined and announced by the football communications department. In accordance with the NFL's media access policy, the locker room will be open to the media on a regular basis prior to the start of the regular season.

**LIVE UPDATES, SOCIAL MEDIA AND PHOTOGRAPHY:** During training camp sessions, reporters are limited in shooting photos and videos to the beginning portions of practice—generally the stretch and individual periods, or to specific periods as directed by the media relations staff. During this time, live reporting on practice is allowed. However, live streaming in any format is not permitted at any practice, per NFL rules.

If a practice is <u>open to the public</u>, periodic live textual reports following stretch and individual periods are permitted throughout the remainder of practice (no photos or videos). Live streaming of the practice is not allowed.

If a practice is <u>closed to the public</u>, once the stretch and individual periods are finished and shooting has ended, reportable information observed for the remainder of the session must not be posted until the conclusion of practice.

Within reports from practice, observations on general team and individual performances are allowed. However, reporting on items related to competitive advantage is prohibited, such as positional rotation and scheme-related observations. Media also must not report specifics of conversations on the practice field.

This policy includes, but is not limited to, website articles, social media posts, call-ins to radio stations, video reports and text messaging.

During practice, all media members are asked to stay within the boundaries on the practice field designated by the football communications staff—typically in the end zone area closest to the main building of the practice facility and along the outer boundaries of the field.

## CONTACT INFORMATION

Titans Practice Facility/Training Camp Site: Ascension Saint Thomas Sports Park 460 Great Circle Road Nashville, TN 37228

Nissan Stadium: One Titans Way Nashville, TN 37213

Media Resources: www.TennesseeTitans.com/media

#### Phone:

(615) 565-4000 (main) (615) 565-4100 (media relations) (615) 565-4200 (ticket office)

#### **Titans Football Communications:**

Robbie Bohren

Vice President of Football Communications rbohren@titans.nfl.com

Jim Wyatt

Senior Writer/Editor jwyatt@titans.nfl.com

**Dwight Spradlin** 

Director of Football Communications

dspradlin@titans.nfl.com

**Jared Puffer** 

Associate Director of Football Communications jpuffer@titans.nfl.com

**Kaylee Connors** 

Coordinator of Football Communications

kconnors@titans.nfl.com

Travis McDaniel

Football Communications Seasonal Assistant tmcdaniel@titans.nfl.com

## FRANCHISE TRAINING CAMP LOCATIONS

All-time Houston Oilers/Tennessee Titans training camp locations:

1960: University of Houston - Houston, Texas
1961-62: Ellington Air Force Base - Webster, Texas
1963: U.S. Air Force Academy - Colo. Springs, Colo.
1964-66: Oilers Training Facility - Houston, Texas

1967-73: Schreiner Institute - Kerrville, Texas 1974-76: Sam Houston St. Univ. - Huntsville, Texas

1977: Stephen F. Austin St. Univ. - Nacogdoches, Texas

1978-87: San Angelo St. Univ. - San Angelo, Texas 1988-90: SW Texas St. Univ. - San Marcos, Texas 1991-96: Trinity University - San Antonio, Texas 1997-98: Tennessee St. Univ. - Nashville, Tenn.

1999: Baptist Sports Park - Nashville, Tenn. (Bellevue)

 $2000\text{-}05:\ Ascension\,Saint\,Thomas\,Sports\,Park^*\text{-}\,Nashville,\,Tenn.\,(MetroCenter)$ 

2006: Austin Peay St. Univ. - Clarksville, Tenn.;

Ascension Saint Thomas Sports Park\* - Nashville, Tenn. (MetroCenter)

2007-23: Ascension Saint Thomas Sports Park\* - Nashville, Tenn. (MetroCenter)

<sup>\*</sup> Ascension Saint Thomas Sports Park was previously named Baptist Sports Park and Saint Thomas Sports Park.

## **NEW FACES IN 2023**

The following lists include executives, coaches and players who joined the Titans after the 2022 season ended.

#### **General Manager and Assistant General Managers**

Ran Carthon General Manager

Chad Brinker Assistant General Manager, Strategy
Anthony Robinson Assistant General Manager, Personnel

#### **Coaching Staff**

Justin Hamilton
Chris Harris
Defensive Quality Control Assistant Coach
Defensive Passing Game Coordinator
Matt Jones
Anthony Levine
Offensive Line Assistant Coach
Special Teams Assistant Coach

Lo Locust Defensive Quality Control Assistant Coach Charles London Offensive Passing Game Coordinator

Justin Outten Run Game Coordinator
Tom Quinn Special Teams Assistant Coach

### Veteran Players with Two or More Years of Experience

Azeez Al-Shaair LB Daniel Brunskill OL Andre Dillard Т Luke Gifford LB DeAndre Hopkins WR Jaleel Johnson DT Arden Key OI B John Leglue Т Chris Moore WR Sean Murphy-Bunting CB Ben Niemann ΙB Tyler Shelvin NT Trevon Wesco TE

#### **Draft Picks (Round)**

Peter Skoronski (1)

Will Levis (2)

Tyjae Spears (3)

Josh Whyle (5)

Jaelyn Duncan (6)

Colton Dowell (7)

OL

WR

## Undrafted Rookies (R) and First-Year Free Agents (1) Shakel Brown (R) DT

Shakel Brown (R) Jacob Copeland (R) WR Alonzo Davis (R) DB James Empey (1) С Eric Garror (R) DB Tre'Shaun Harrison (R) WR Gavin Holmes (R) WR Kearis Jackson (R) WR Matthew Jackson (R) S Tyreque Jones (R) S Steven Jones Jr. (R) CB Anthony Kendall (R) CB Alizé Mack (1) TF Armani Marsh (R) DB TK McLendon Jr. (R) DF Caleb Murphy (R) OLB John Ojukwu (R) OL Otis Reese IV (R) LB Justin Rigg (1) TF Thomas Rush (R) **OLB** Trey Wolff (R) Κ

As of July 21, 2023

## **2023 SCHEDULE NOTES**

### **SEASON NOTES**

- ➤ PLAYOFF OPPONENTS: The Titans have eight total games against seven playoff teams from last season. They play three division champions from 2022, including home games against Cincinnati (Oct. 1) and Jacksonville (Jan. 6 or 7) and visits to Tampa Bay (Nov. 12) and Jacksonville (Nov. 19). The four contests against 2022 wild card qualifiers include home dates with the Los Angeles Chargers (Sept. 17) and Seattle Seahawks (Dec. 24), a road game against Miami (Dec. 11), and a game in London against Baltimore (Oct. 15). The eight games against reigning playoff clubs are one more than the number the Titans had in 2022.
- > NATIONAL TV APPEARANCES: The Titans are currently scheduled for three nationally-televised games. Their game in London against Baltimore (Oct. 15) will air on NFL Network. In primetime, they play at Pittsburgh on Thursday Night Football (Nov. 2 on Prime Video) and at Miami on Monday Night Football (Dec. 11 on ESPN).
- > TV BREAKDOWN: Excluding their Week 18 matchup with the Jaguars, which has not yet been assigned a television broadcasting network, the Titans are currently scheduled for 10 contests on CBS, three games on FOX, and one game each on NFL Network, ESPN and Prime Video. Due to the NFL's flex scheduling, some contests could be moved to a different network from the one appearing on the initial schedule.
- ➤ TIME (ZONE) TRAVEL: Outside of their trip to London, the Titans stay in either the central time zone (13 games) or eastern time zone (six) for the duration of 2023, including the preseason. The farthest west they travel is Houston.
- HIGH NOON: During the regular season, 13 of the Titans' games are currently scheduled for Sundays at noon CT, with 11 total contests subject to flex scheduling.
- > THREE GAMES BASED UPON 2022 FINISH: Every NFL team has two intraconference games and one interconference matchup based on the previous year's standings. As a result of the Titans' second-place finish in 2022, they host the AFC West's second-place Chargers (Sept. 17) and the NFC West's second-place Seattle Seahawks (Dec. 24). They visit the AFC East's runner-up Dolphins (Dec. 11). Overall, the Titans' strength of schedule is .448 (127-157-4) based upon their opponents' combined 2022 record, which is the 28th most difficult in the NFL.
- FACING TOP OFFENSES AND DEFENSES: The Titans face four of the NFL's top 10 offenses from last season: Cincinnati (Oct. 1, eighth-overall offense), Jacksonville (Nov. 19 and Jan. 6-7, 10th), the Los Angeles Chargers (Sept. 17, ninth) and Miami (Dec. 11, sixth). They also contend with three of the top 10 defenses from 2022: Baltimore (Oct. 15, tied-ninth overall defense), New Orleans (Sept. 10, fifth) and Tampa Bay (Nov. 12, tied-ninth).
- VRABEL LOOKS FOR FIFTH WINNING SEASON: With a winning record in 2023, Mike Vrabel would join Bum Phillips and Jeff Fisher as the only head coaches in franchise history with at least five winning campaigns. Under Vrabel, the Titans finished with winning records each season from 2018 to 2021. Fisher holds the franchise record for head coaches with six winning seasons (1999-00, 2002-03, 2007-08), which broke the previous record of five seasons, established by Phillips (1975, 1977-80)
- VRABEL COULD PASS PHILLIPS: Entering 2023 with a record of 50-37 as head coach, including playoffs, Mike Vrabel needs 10 wins to pass Bum Phillips (59-38) for second place on the franchise's all-time wins list among head coaches. Jeff Fisher (147-126) holds the franchise record for wins.
- HEAD COACHING EXPERIENCE: The Titans will face three of the five NFL head coaches who were hired by their respective clubs in 2023: Indianapolis' Shane Steichen (Oct. 8 and Dec. 3), Carolina's Frank Reich (Nov. 26) and Houston's DeMeco Ryans (Dec. 17 and 31). Titans head coach Mike Vrabel, who joined the Titans in 2018, has the ninthlongest tenure among current head coaches.

## **WEEK-BY-WEEK NOTES**

PRESEASON WEEKS 1-3: The Titans open the preseason at Chicago, facing the Bears in the preseason for the fourth time in the last six years. In the following week, the Titans travel to Minnesota, where they will make their second overall appearance at U.S. Bank Stadium, which opened in 2016. The only other occasion was a 31-30 win in the regular season in 2020, when no fans were present due to the COVID-19 pandemic. The Titans close out the preseason by hosting the New

## **2023 SCHEDULE NOTES**



England Patriots. Titans head coach Mike Vrabel, who played for the Patriots from 2001 through 2008, was announced as a 2023 inductee into the Patriots Hall of Fame earlier this offseason.

- ➤ WEEK 1 at NEW ORLEANS: In the season opener, the Titans trek to the Caesars Superdome for the first time since 2015, facing a Saints team that ranked fifth in overall defense and second in passing defense in 2022 under head coach Dennis Allen. During the offseason, New Orleans signed veteran quarterback Derek Carr, who spent his first nine NFL campaigns with the Raiders. The visit to New Orleans will mark the second time that the Titans franchise has played New Orleans in Week 1. The first such occurrence was a 33-21 Saints victory on Sunday night, Sept. 5, 1993.
- ➤ WEEK 2 vs. LOS ANGELES CHARGERS: The last time the Titans hosted the Chargers in their home opener was Sept. 22, 2013, which resulted in a 20-17 Titans victory. It was the first of two consecutive Titans wins in the series at Nissan Stadium, which most recently included quarterback Ryan Tannehill's first start with the organization on Oct. 20, 2019. The Chargers, who defeated the Titans at SoFi Stadium in 2022, enter their fourth season with quarterback Justin Herbert, the sixth-overall pick in the 2020 NFL Draft. The contest will be the 200th combined Titans regular season and postseason game at Nissan Stadium.
- ➤ WEEK 3 at CLEVELAND: The Titans have won their last two games at Cleveland Browns Stadium (2017 and 2019), but the Browns, under head coach Kevin Stefanski, won the most recent clash at Nissan Stadium in 2020. Browns quarterback Deshaun Watson has several connections with the Titans from their shared time at the Houston Texans, including head coach Mike Vrabel and offensive coordinator Tim Kelly.
- ➤ WEEK 4 vs. CINCINNATI: The Titans look to snap a three-game skid against the Bengals, who are led by fourth-year quarterback Joe Burrow. The Bengals took the AFC North title in each of the past two seasons and defeated the Titans at Nissan Stadium in the 2021 divisional playoffs. The Titans lead the all-time series 40-37-1, including the postseason.
- WEEKS 5 & 13 vs. INDIANAPOLIS: The Titans enter 2023 with a five-game winning streak over the Colts, who are led by first-year head coach Shane Steichen. Steichen served as the offensive coordinator of the Philadelphia Eagles the last two seasons, and in 2022 he helped the team reach Super Bowl LVII. First-year Titans general manager Ran Carthon spent the majority of his three NFL seasons as a player (2004-06) with the Colts.
- ➤ WEEK 6 vs. BALTIMORE (LONDON): The Titans and Ravens square off at London's Tottenham Hotspur Stadium, marking the Titans' second all-time international game in the regular season. Their first such trip occurred in 2018, Mike Vrabel's first year as head coach, when the Titans faced the Chargers at Wembley Stadium. The Titans and Ravens have developed a heated rivalry over the course of 26 all-time meetings since the series originated in 1996, highlighted by five postseason contests—most recently a 20-13 Ravens wild-card victory on Jan. 10, 2021. No team has faced the Titans/Oilers more than the Ravens in postseason history, despite the first such matchup not occurring until January 2001. Including all regular season and postseason games, the series is tied 13-13.

- WEEK 7 (BYE): The Titans follow their trip to London with a bye. Since Mike Vrabel became the team's head coach in 2018, the Titans are 5-0 in games immediately following their bye week.
- ▶ WEEK 8 vs. ATLANTA: Falcons head coach Arthur Smith faces the Titans for the first time since leaving the organization in 2021 to claim his current post. Smith was with the Titans from 2011 to 2020, including time as offensive coordinator in his final two campaigns with the club. The trip to Nissan Stadium by the Falcons will be their fourth in the regular season.
- WEEK 9 at PITTSBURGH (THURSDAY NIGHT): The Titans renew the series in the 81st meeting (including playoffs) with their former AFC Central rivals, who are in their 17th season with Mike Tomlin as head coach. In franchise history, the Titans/Oilers have played the Steelers more than any other opponent, including a 2-2 split in four previous Thursday night encounters. Titans head coach Mike Vrabel spent four seasons as a player in Pittsburgh after being selected by the Steelers in the third round of the 1997 NFL Draft.
- ➤ WEEK 10 at TAMPA BAY: The Titans carry a three-game winning streak over the Buccaneers into the meeting. With Todd Bowles in his second season as Tampa Bay's head coach, the team moves forward at quarterback in 2023 with veterans Baker Mayfield and Kyle Trask following the offseason retirement of Tom Brady.
- ➤ WEEKS 11 & 18 vs. JACKSONVILLE: The Titans look to regain the momentum in the series after they were swept by the Jaguars in 2022 for the first time since 2005. That ended the Titans' five-game winning streak in the rivalry. In Week 18 of last season, the Jaguars defeated the Titans in Jacksonville in a matchup that decided the AFC South champion. The Jaguars are in their second campaign with Doug Pederson as head coach and their third season since selecting quarterback Trevor Lawrence with the first pick in the 2021 NFL Draft.
- WEEK 12 vs. CAROLINA: The Titans will host the Panthers at Nissan Stadium for only the third time in the regular season (2007 and 2015). The Panthers are launching a new era in 2023 with head coach Frank Reich, who previously served as the head coach at the Indianapolis Colts from 2018 to 2022. Former Alabama quarterback and Heisman Trophy winner Bryce Young was selected by the Panthers with the first pick in the 2023 NFL Draft.
- ➤ WEEK 14 at MIAMI (MONDAY NIGHT): Titans quarterback Ryan Tannehill is scheduled to make his first appearance at Hard Rock Stadium since being traded from the Dolphins to the Titans in 2019. Over his seven seasons in Miami (2012-18), he started 88 games and threw for 20,434 yards and 123 touchdowns. The Titans defense faces a Dolphins offense directed by second-year head coach Mike McDaniel that ranked sixth overall and fourth in passing in 2022. The last time the Titans traveled to Miami was the 2018 season opener, Mike Vrabel's first game as a head coach. With a duration of 7 hours and 8 minutes due to two separate weather interruptions, the 27-20 Dolphins win became the longest game in NFL history. The Titans franchise is 25-19 all-time on Monday Night Football, including a 2-0 mark against the Dolphins. In 1978, the Oilers and the Dolphins were featured in a memorable Monday night clash, a 35-30 Oilers win that included 199 yards and four rushing touchdowns by Earl Campbell.
- ➤ WEEKS 15 & 17 vs. HOUSTON: The Titans and Texans play twice in a three-week span. They have split the season series in six of the last seven years. This year the Titans face new Texans head coach DeMeco Ryans, who was hired in 2023 after serving two seasons as defensive coordinator for the San Francisco 49ers. Titans running back Derrick Henry enters the season with five consecutive games against the Texans with at least 126 rushing yards and one touchdown. The Texans drafted former Ohio State quarterback C.J. Stroud with the second overall pick in the 2023 NFL Draft. Prior to training camp, the Titans added veteran wide receiver DeAndre Hopkins, a first-round pick in 2013 who spent his first seven NFL seasons with the Texans.
- ➤ WEEK 16 vs. SEATTLE: The Titans have won two consecutive games against the Seahawks and three of the last four meetings. Most recently, Derrick Henry rushed for 182 yards and three touchdowns in a 33-30 overtime victory at Seattle on Sept. 19, 2021. Pete Carroll's 14 seasons as head coach with the Seahawks gives him the fourth-longest tenure in the NFL behind only New England's Bill Belichick, Pittsburgh's Mike Tomlin and Baltimore's John Harbaugh.

## WHAT TO LOOK FOR IN 2023

#### WHAT TO LOOK FOR - TEAM

- > The franchise is in its 25th season since becoming the Titans in 1999.
- > The Titans can earn their fifth playoff berth in a seven-year span.
- The Titans can earn their third division title in a four-year span. The only other stretch in franchise annals with three division titles in a four-year span was when the Oilers won the AFL East in 1960, 1961 and 1962.
- Entering 2022 with a record of 110-83 in regular season games at Nissan Stadium, the Titans need four wins at home to exceed the 113 wins the franchise had in regular season contests at the Astrodome (113-103-2). It would give the franchise more victories at Nissan Stadium than any other single venue.
- The Titans are scheduled to play their 200th combined regular season and postseason game at Nissan Stadium when they face the L.A. Chargers there on Sept. 17. Their 200th regular season game at Nissan Stadium is slated for Dec. 24 against the Seattle Seahawks.

#### **HEAD COACH MIKE VRABEL**

- Mike Vrabel is 50-37 as head coach of the Titans, including the regular season and playoffs. With 10 more wins, he will pass Bum Phillips (59) for second place on the franchise's all-time list for wins by a head coach. He would trail only Jeff Fisher (147).
- Can join Jeff Fisher (six) and Jack Pardee (four) as the only head coaches to lead the franchise to at least four playoff appearances.

#### **S KEVIN BYARD**

- Needs one interception in 2023 (27 interceptions entering the season) to move into sole possession of fourth place on the all-time franchise interception list. He is tied with Tony Banfield, W.K. Hicks and Darryll Lewis.
- Needs three interceptions to tie Fred Glick (30) for third place all-time for the franchise.
- Needs four interceptions to tie Cris Dishman (31) and five interceptions to pass Dishman for second place all-time for the franchise. He would trail only Jim Norton (45).
- Can set a franchise record by leading the team in interceptions for a sixth time (2017-19, 2021-22). His five such seasons tied **Darryll Lewis'** franchise record (1994-98).
- Can become the first player to lead the team in tackles for four consecutive seasons since Keith Bulluck (2002-06).
- With a streak of 114 consecutive games played (regular season) entering 2023, Byard can pass Eddie George (128) for the 10th-longest consecutive games streak in franchise history by playing in the first 15 games of 2023.
- With a streak of 114 consecutive games played (regular season) to begin his career, Byard can pass Eddie George (128) for the sixth-longest such streak in franchise history by playing in the first 15 games of 2023. He would trail only Robert Brazile (147), Rob Bironas (144), Beau Brinkley (135), Elvin Bethea (135) and Gregg Bingham (134).

#### **RB DERRICK HENRY**

- Currently at 8,335 career rushing yards, he needs 240 rushing yards to eclipse Earl Campbell (8,574) for second place on the franchise's alltime career rushing list.
- Needs 1,675 rushing yards to surpass Eddie George (10,009) as the franchise's all-time rushing leader.
- Needs 1,665 rushing yards to reach 10,000 for his career. Thirty-one previous NFL players have reached the plateau.
- Needs 2,000 rushing yards to become the first player in NFL history to reach the mark in two different seasons.
- Needs 10 rushing touchdowns to become the third player in NFL history to reach the mark in six consecutive seasons, joining LaDainian Tomlinson (nine) and Adrian Peterson (seven).
- With six career 200-yard rushing games, he needs one more to surpass Adrian Peterson (six) and O.J. Simpson (six) for the most such games all-time.

- Needs 1,500 rushing yards to become the fifth player in NFL history to reach the mark in four career seasons, joining Barry Sanders (five), Eric Dickerson (four), Edgerrin James (four) and Walter Payton (four).
- Needs 1,500 rushing yards and 15 rushing touchdowns to become the first player in NFL history to reach both marks in three different seasons.

#### WR Deandre Hopkins

- Enters 2023 with 853 career receptions for 11,298 yards. With 47 catches and 702 receiving yards, he can become the seventh player to reach 900 receptions and 12,000 receiving yards within his first 11 NFL seasons, joining Marvin Harrison, Jerry Rice, Brandon Marshall, Andre Johnson, Torry Holt and Larry Fitzgerald. Enters the 2023 season with a streak of 145 consecutive games with a reception—every game since he has played since he entered the NFL. It is the longest active streak in the NFL. With at least one catch in his next 14 appearances, he will surpass Marshall Faulk (158) to own the third-longest such streak to begin a career in the Super Bowl era (1966—present). He would trail only Marvin Harrison (190) and Keyshawn Johnson (167).
- Needs 47 receptions to reach 900 for his career (853 entering 2023). He would join 24 previous NFL players to accomplish the feat.

#### **OLB HAROLD LANDRY III**

Needs eight sacks (31.0 career sacks entering 2023) to surpass Kyle Vanden Bosch (38.5) for 11th place on the franchise's all-time career sack list. He also needs nine sacks to become the franchise's 11th player to reach 40 career sacks.

#### **DT JEFFERY SIMMONS**

Can become the team's only player since 2000 to record at least three sacks and five passes defensed in four consecutive seasons.

#### **DT JEFFERY SIMMONS & DL DENICO AUTRY**

Can join Jevon Kearse (1999-01) and Brian Orakpo (2015-17) as the franchise's only players since 1999 to produce three consecutive seasons with at least seven sacks.

#### P RYAN STONEHOUSE

Can become the first player in history to lead the NFL in punting average in each of his first two NFL seasons.

## **QB RYAN TANNEHILL**

- > Can produce his seventh career season with at least 3,000 passing yards and his third career season with at least 4,000 passing yards.
- Can join Warren Moon (six) and Steve McNair (four) as the only starting quarterbacks in franchise history to lead the club to the playoffs at least four times.
- Needs 3,500 passing yards to tie Warren Moon (1989–1991) for the most seasons in franchise history with at least 3,500 passing yards. Tannehill reached the mark in 2020 and 2021.
- Enters 2023 with 33,265 NFL passing yards and 212 touchdown passes. With 2,735 passing yards and 18 touchdown passes, he will join 27 previous players to reach 36,000 passing yards and 230 touchdown passes in an NFL career.
- With 12,831 passing yards with the Titans, he needs 377 yards to pass Marcus Mariota (13,207) for fifth place on the franchise's all-time passing list and needs 4,016 yards to pass Dan Pastorini (16,846) for fourth place.
- With 89 touchdown passes with the Titans, he needs eight touchdown passes to surpass Dan Pastorini's total (96) for fourth place all-time for the franchise. With 11 touchdown passes, he will become the fourth passer in team annals to reach 100 with the team, joining Warren Moon (196), George Blanda (165) and Steve McNair (156).

## **GENERAL MANAGER RAN CARTHON**

After a Grand Entrance, New Titans GM Ran Carthon Ready to Get to Work

John Lynch on New Titans GM Ran Carthon: "I Think He's Going to do Great"

Video: Ran Carthon 1-on-1 with Mike Keith

Video: Amy Adams Strunk 1-on-1 with Mike Keith

Video: Ran Carthon Introduced as Titans GM



Ran Carthon was named the 14th general manager in franchise history on Jan. 18, 2023. He joined the Titans after spending six seasons with the San Francisco 49ers, including the last two as the team's director of player personnel.

"We are excited to add Ran to our organization as our new general manager," Titans controlling owner **Amy Adams Strunk** said upon announcing the hire. "He brings a variety of valuable experiences to our team – as a former player and a successful personnel executive for multiple teams. I was impressed with his natural leadership qualities and his ability to connect with people. With talent evaluation being critical to this role, the roster they have built in San Francisco stands out. He played an important role there constructing one of our league's best teams."

Carthon arrived bringing a range of experience from multiple teams to Tennessee. While in San Francisco, he was the 49ers director of pro personnel for four seasons (2017-20) and then promoted to director of player personnel in 2021, serving in that capacity until joining the Titans. In his role as director of player personnel, Carthon was responsible for evaluating the top college prospects and assisting in the construction of the pro free agent board and evaluations. He joined the 49ers when head coach **Kyle Shanahan** and general manager **John Lynch** took over in 2017 and played a part in the team's three playoff appearances, two division titles and an NFC championship in 2019. Additionally, the 49ers had nine players account for 13 total Pro Bowl selections from 2021 (seven selections) to 2022 (six selections)—evidence of the talented roster the personnel staff amassed.

In his first offseason with the Titans, Carthon re-worked the roster adding wide receiver **DeAndre Hopkins**, tackle **Andre Dillard**, outside linebacker **Arden Key**, linebacker **Azeez Al-Shaair**, cornerback **Sean Murphy-Bunting**, tight end **Trevon Wesco** and linebacker **Luke Gifford** in free agency. In his first draft, offensive lineman **Peter Skoronski** and quarterback **Will Levis** were selected in the first two rounds.

Before joining San Francisco, Carthon spent five seasons (2012-16) with the St. Louis/Los Angeles Rams as their director of pro personnel. He entered the NFL scouting world as a pro scout with the Atlanta Falcons for four years (2008-11).



As a player, Carthon spent three seasons in the NFL (2004-06) primarily with the Indianapolis Colts, after entering the league as an undrafted college free agent. At the University of Florida, he tallied 1,353 career rushing yards over four seasons and was part of the Gators 2000 SEC Championship team.

Carthon was raised in an NFL family with his dad, Maurice, having a distinguished playing and coaching career. His father played for the New York Giants and Indianapolis Colts, and he coached for New England, New York Jets, Detroit, Dallas, Cleveland, Arizona and Kansas City.

Following his playing career, Carthon received his bachelor's degree in sociology from the University of Florida in 2008. As a member of the Rams (2013) and 49ers (2018) he was selected to participate in the NFL Career Development Symposium at the Wharton School of Business. And in 2022, he took part in the inaugural NFL coach and front office accelerator program.

Born Arandic Kornell Carthon in February of 1981, in Osceola, Ark., he attended Key West High School in Key West, Florida.

#### **RAN CARTHON'S BACKGROUND:**

2023: Tennessee Titans - General Manager

2021-22: San Francisco 49ers - Director of Player Personnel
2017-20: San Francisco 49ers - Director of Pro Personnel
2012-16: St. Louis/Los Angeles Rams - Director of Pro Personnel

2008-11: Atlanta Falcons - Pro Scout 2004-06: Indianapolis Colts\* - Running Back 1999-03: University of Florida - Running Back

\* Also spent time with the Green Bay Packers, Seattle Seahawks and Detroit Lions

## TITANS PLAYER PERSONNEL STAFF

Ran Carthon ..... General Manager

Chad Brinker ..... Assistant General Manager, Football

Strategy

Anthony Robinson. . Assistant General Manager, Personnel

Vin Marino ...... Vice President, Football Administration

Sarah Bailey..... Director, Football Research &

Development

Brian Gardner ..... Director, Pro Scouting

Jon Salge ..... Director, College Scouting

Kevin Turks ...... Assistant Director, Pro Scouting

Bryce Wasserman . Manager, Football Strategy

Mike Boni ...... National Scout

Dale Thompson.... National Scout

Brandon Taylor . . . . Pro Scout

Casey Callahan . . . Area Scout

Patrick Callaway .. Area Scout

TJ Earley..... Area Scout

Matt Miller ..... College Scout

Tom Roth..... Area Scout

Tom Roth..... Area Scout

Wes Slay . . . . Area Scout

Max Curtis ...... Coordinator, Player Personnel Rob Riederer ..... Coordinator, Pro Scouting

Patrick Woo . . . . . Coordinator, College Scouting

Corey Cooper..... Assistant, Scouting

Mical Johnson . . . . Assistant, Scouting

Aaron Sanders.... Assistant, Scouting

Adam Bondi ...... Lead Developer, Football Technology

Matt Iammarino ... Assistant Developer, Analytical Football

Research

## FRANCHISE GENERAL MANAGER HISTORY

Ran Carthon became the 14th general manager in franchise history when he was hired in 2023. In the "Titans era," which began in 1999, he is the team's fifth general manager.

#### Franchise general managers (records include postseason):

General Manager	Seasons	W	L	Т	Pct
Ran Carthon	2023	0	0	0	-
Jon Robinson	2016-2022	69	47	0	.595
Ruston Webster	2012-2015	18	46	0	.281
Mike Reinfeldt	2007-2011	46	36	0	.561
Floyd Reese	1994-2006	111	106	0	.512
Mike Holovak	1989-1993	52	34	0	.605
Ladd Herzeg	1981-1988	44	80	0	.355
O.A. "Bum" Phillips	1975-1980	59	38	0	.608
Sid Gillman	1973-1974	8	20	0	.286
John Breen	1971-1972	5	22	1	.196
Don Klosterman	1966-1969	25	30	3	.457
Carroll Martin	1964-1965	8	20	0	.286
Pop Ivy	1963	6	8	0	.429
Don Suman	1961–1962	22	7	1	.750

Note: No general manager title was held in 1960 or 1970.

## **2023 VETERANS ADDED UNDER CARTHON**

In his first offseason as Titans general manager, Ran Carthon worked to add several veterans to the roster since the beginning of the new league year in March. The additions include inside linebacker Azeez Al-Shaair, offensive lineman Daniel Brunskill, offensive lineman Andre Dillard, inside linebacker Luke Gifford, inside linebacker Ben Niemann, outside linebacker Arden Key, cornerback Sean Murphy-Bunting, tight end Trevon Wesco, defensive tackle Jaleel Johnson, inside linebacker Ben Niemann, wide receiver Chris Moore, defensive tackle Jaleel Johnson and wide receiver DeAndre Hopkins.

Additionally, the team announced new deals or extensions with several returning members of the Titans: offensive lineman Aaron Brewer, long snapper Morgan Cox, defensive lineman Naquan Jones, offensive lineman Corey Levin, defensive tackle Jeffery Simmons, wide receiver Nick Westbrook-Ikhine and defensive tackle Teair Tart.

New veterans added under Carthon:

#### 2 - LB AZEEZ AL-SHAAIR

6-2 | 228 | 5th NFL Season | Florida Atlantic

Previous Team: San Francisco 49ers Pronunciation: "uh-ZEEZ al-SHY-er"

- ➤ Played 56 games with 31 starts in four seasons (2019-22) with the San Francisco 49ers. He totaled 199 tackles, two sacks, 11 tackles for loss, two interceptions, seven passes defensed, two forced fumbles and three fumble recoveries.
- > In 2022, he appeared in 12 games with nine starts. San Francisco boasted the league's best defense, allowing only 300.6 yards and 16.2 points per game, both of which led the NFL.
- > In 2021, he set career marks with 13 starts, 103 tackles, two fumble recoveries and two sacks. He matched career highs with one interception and one forced fumble.
- > Entered the NFL in 2019 as undrafted college free agent.
- > At Florida Atlantic, Al-Shaair was a four-year starter and recorded 397 tackles, 32.5 tackles for loss, 7.5 sacks, two forced fumbles and one interception. He earned all-conference honors following his junior season.
- > He is a native of Tampa, Fla.

## 60 - OL DANIEL BRUNSKILL

6-5 | 300 | 5th NFL Season | San Diego State

### Previous Team: San Francisco 49ers

- ➤ Joined the Titans after spending four seasons (2019-22) with the San Francisco 49ers. He appeared in 61 games and totaled 42 starts, including starts at every offensive line position: one at left tackle, one at left guard, eight at center, 28 at right guard and four at right tackle.
- > During his four years with San Francisco, the 49ers ranked fifth in the NFL in rushing yards (8,7720) and third in rushing touchdowns (84).
- ➤ Arrived in Tennessee with nine games of postseason experience, including a Super Bowl appearance during the 2019 season.

- ➤ In 2022, Brunskill appeared in 14 games with one start at left guard and one start at right guard. He contributed to an offense that ranked fifth in the league in total yards and sixth in scoring.
- In 2021, he recorded a career-high 17 starts, all at right guard.
- > Entered the NFL as an undrafted college free agent with Atlanta in 2017. He spent two years on Atlanta's practice squad before signing with San Francisco in 2019.
- > Played collegiately at San Diego State, where he began his career as a walk-on tight end, before switching to tackle for his senior season.
- > He is a native of Valley Center, Calif.

#### 71 - T ANDRE DILLARD

## 6-5 | 315 | 5th NFL Season | Washington State

#### Previous Team: Philadelphia Eagles

- ➤ Joined the Titans after spending four years (2019-22) with the Philadelphia Eagles. In Philadelphia, he played in 43 games with nine starts, including eight starts at left tackle and one start at right tackle.
- > Appeared in 12 games in 2022 and added three games played during the postseason.
- > The 2021 Eagles led the NFL in rushing offense (159.7 yards/game). Dillard recorded 15 games played and five starts.
- $\succ$  He was a first-round selection (22nd overall) by the Eagles in the 2019 NFL Draft.
- > At Washington State, he earned All-America honors as a senior, allowing one sack in 722 pass-blocking snaps. He played 42 games, including 39 starts at left tackle to end his college career for the Cougars.
- He is a native of Woodinville, Wash.

## **57 - LB LUKE GIFFORD**

## 6-3 | 243 | 5th NFL Season | Nebraska

## Previous Team: Dallas Cowboys

- > Joined Tennessee after playing four years (2019-22) with the Dallas Cowboys as a standout special teams player. He totaled 40 tackles on defense and 30 special teams stops in 46 games.
- > Led the Cowboys with 12 special teams tackles in 2022 and forced a fumble
- > In both 2021 and 2020, he was second on the team in special teams tackles with a combined 12 stops and a blocked punt.
- ➤ Played four seasons at Nebraska (2015-18). As a senior captain, he tallied 62 tackles, 13 tackles for loss, 5.5 sacks, two interceptions and a forced fumble in 12 games. His 5.5 sacks were the most by a Cornhusker linebacker since 2005.
- > He is a native of Lincoln, Neb.

#### 10 - WR DeANDRE HOPKINS

## 6-1 | 212 | 11th NFL Season | Clemson

#### **Previous Team: Arizona Cardinals**

- > Joined the Titans as a free agent after spending the last thee seasons with the Arizona Cardinals.
- > In 2022, Hopkins recorded 64 receptions for 717 yards and three touchdowns in nine games played.



- ➤ In 2020, Hopkins was traded from Houston to the Arizona Cardinals. Hopkins totaled 221 catches for 2,696 yards and 17 touchdowns in 35 games with the Cardinals, earning his fifth Pro Bowl selection in 2020.
- ➤ The Houston Texans initially drafted Hopkins with the 27th overall pick in the 2013 NFL Draft. In his seven seasons with Houston, Hopkins established himself as one of the premier receiving threats in football. Between 2014 and 2019, he amassed at least 1,200 receiving yards and five touchdowns every year except in 2016 when he had 954 yards and four touchdowns.
- ➤ In 2018, a career high in receptions (115) and yards (1,572) earned Hopkins his second of three-straight first-team All-Pro selections (2017-19). ➤ Upon leaving Clemson in 2013, Hopkins held the school's records for
- career receiving yards (3,020), touchdowns (27) and 100-yard games (12). He also had 32 receptions for 403 yards and three touchdowns in three bowl games for the Tigers.
- > He is a native of Central, SC.

#### 94 - DT JALEEL JOHNSON

## 6-3 | 316 | 7th NFL Season | Iowa

## Previous Team: Atlanta Falcons

- > Joined the Titans as an free agent after spending the 2022 campaign with the Atlanta Falcons. Prior to that, Johnson had played four seasons with the Minnesota Vikings (2017-2020) and one year with the Houston Texans (2021).
- > The Vikings drafted Johnson in the fourth round (109th overall) of the 2017 NFL Draft. In 53 games played with Minnesota, Johnson recorded 87 total tackles and 6.5 sacks, including 44 tackles, 1.5 sacks and three tackles for loss in 2020.
- ➤ After signing with Houston in 2021, Johnson played in 12 games for the Texans totaling 23 total tackles and one recovered fumble. Johnson also spent part of the 2021 season on the New Orleans Saints' practice squad. ➤ At Iowa, Johnson earned first-team All-Big Ten honors during his senior
- season when he amassed 55 tackles (29 solo), 10 tackles for loss and eight sacks in 13 games.
- > Johnson is a native of Lombard, III.

#### 49 - OLB ARDEN KEY

## 6-5 | 240 | 6th NFL Season | Louisiana State

### Previous Team: Jacksonville Jaguars

- > Joined the Titans as an unrestricted free agent after spending the 2022 campaign with the Jacksonville Jaguars.
- ➤ Originally drafted by the Raiders in the third round of the 2018 NFL Draft. He spent three seasons (2018-20) with the Raiders and one year with San Francisco (2021) before joining the Jaguars.
- > From 2021 through 2022, he posted 11 sacks, 49 tackles, 10 tackles for loss, three passes defensed and one fumble recovery in 34 games.
- ➤ In 2022, he played 17 games with three starts for the Jaguars and totaled 27 tackles, 4.5 sacks, 38 quarterback pressures, five tackles for loss and a fumble recovery. His 38 pressures ranked second for the Jaguars, and over the last five weeks of the season, he posted 25 pressures, which ranked second in the league behind Nick Bosa over that time frame.
- > During a three-year career at Louisiana State University, Key totaled 21 sacks and 26.5 tackles for loss. As a sophomore, he earned all-conference honors, while setting the school record for sacks in a season (12.0).
- He is a native of Atlanta, Ga.

#### 11 - WR CHRIS MOORE

#### 6-1 | 200 | 8th NFL Season | Cincinnati

#### **Previous Team: Houston Texans**

- > Joined the Titans as an unrestricted free agent after spending five seasons with the Baltimore Ravens (2016-20) and two seasons with the Houston Texans (2021-22).
- > After being selected by the Baltimore Ravens in the fourth round (107th overall) of the 2016 NFL Draft, Moore recorded 47 receptions for 511 yards with four touchdowns in five seasons with the team. He also excelled on special teams with the Ravens in returning kicks, as well as in punt coverage where he scored two touchdowns, one on a block return in 2016 and one recovering a loose ball in 2017.
- > After signing with Houston in 2021, Moore had a career year catching the ball in 2022, tallying 48 receptions and 548 receiving yards to go along with two receiving scores, all career highs.
- > Played four seasons at the University of Cincinnati (2012-15). At Cincinnati, Moore amassed 119 receptions for 2,301 yards and 26 touchdowns in 50 games played and 34 starts. He left the school as the

Bearcats' all-time leader in touchdown receptions and ranked sixth in receiving yards in program history.

He is a native of Tampa, Fla.

#### **0 - CB SEAN MURPHY-BUNTING**

## 6-0 | 195 | 5th NFL Season | Central Michigan

Previous Team: Tampa Bay Buccaneers

- ➤ Joined the Titans after four seasons (2019-22) with the Tampa Bay Buccaneers. During that time, he played 53 games, including 36 starts, and totaled 188 tackles, six interceptions, 21 passes defensed, one sack and one fumble recovery.
- ➤ In 2022, he accounted for 31 tackles, two interceptions and seven passes defensed for a unit that ranked ninth in yards allowed, ninth in pass yards allowed and sixth in third-down defense.
- > During his time with the Buccaneers, he appeared in six playoff games, including a Super Bowl win. He tallied three postseason interceptions—one in each of his first three playoff games.
- > Entered the NFL as a second-round selection by Tampa Bay in the 2019 NFL Draft.
- > As a college player at Central Michigan, he earned all-conference honors and was named the Chippewas' Defensive Player of the Year following his junior season. Over his three-year career, he tallied 104 tackles, seven interceptions, 15 passes defensed, four forced fumbles and a fumble recovery.
- > He is a native of Macomb, Mich.

#### **47 - LB BEN NIEMANN**

## 6-2 | 233 | 6th NFL Season | Iowa

- Previous Team: Arizona Cardinals
- ➤ Joined the Titans after four seasons (2018-21) with the Kansas City Chiefs and one campaign (2022) with the Arizona Cardinals. During his first five NFL seasons, he appeared in 79 games with 21 starts and totaled 237 tackles, eight tackles for loss, two sacks, one forced fumble, six fumble recoveries and 16 special teams stops. He also arrived in Tennessee with 11 games of postseason experience.
- > In 2022, he tallied 70 tackles, two tackles for loss and one fumble recovery in 17 games with nine starts for the Cardinals. The tackle total ranked fifth on the team and was a career high.
- > Niemann entered the NFL in 2018 as an undrafted college free agent with the Chiefs.
- ➤ During a four-year career at Iowa (2014-17), Niemann played 49 games and registered 199 tackles, 16 tackles for loss, four sacks, two interceptions, two forced fumbles and a fumble recovery.
- > He is a native of Sycamore, III.

## 88 - TE TREVON WESCO

## 6-3 | 267 | 5th NFL Season | West Virginia

Previous Team: Chicago Bears Pronunciation: "tray-VON WESK-oh"

- > Joined the Titans as an unrestricted free agent after one season with the Chicago Bears.
- ➤ After he was selected by the New York Jets in the fourth round (121st overall) of the 2019 NFL Draft, he spent three seasons with the Jets before moving on to the Bears. In 54 career games (13 starts) during those four campaigns, he totaled 113 yards on eight receptions and added six special teams tackles.
- ➤ Prior to the 2022 season, Wesco was acquired by the Bears off waivers from the Jets. He saw action in 14 games with one start for Chicago, catching two passes for 26 yards and adding a special teams stop. He also caught a pass for a two-point conversion.
- ➤ Played three seasons at West Virginia University (2016-18) after transferring from Lackawanna College (2014-15). At West Virginia, he appeared in 35 games, totaling 28 receptions for 373 yards and two touchdowns. He was a first-team All-Big 12 selection as a senior after registering 26 catches for 366 yards and a score.
- > He is a native of Martinsburg, W.Va.



Free Agents Signed

LB Azeez Al-Shaair OL Daniel Brunskill

OL Andre Dillard

LB Luke Gifford

## **RECENT TITANS FREE AGENCY**

2023
<b>Former Team</b>
San Francisco
San Francisco
Philadelphia
Dallas
Arizona

2022

WR DeAndre Hopkins Arizona
DT Jaleel Johnson Atlanta
OLB Arden Key Jacksonville
WR Chris Moore Houston
CB Sean Murphy-Bunting Tampa Bay
LB Ben Niemann Arizona
TE Trevon Wesco Chicago

Free Agents Lost **New Team OLB Tarell Basham** Cincinnati T Le'Raven Clark Pittsburgh LB Dylan Cole Chicago WR Chris Conley San Francisco T Dennis Daley Arizona G Nate Davis Chicago QB Joshua Dobbs Cleveland DE Mario Edwards Jr. Seattle TE Austin Hooper Las Vegas DB Lonnie Johnson Jr. **New Orleans** LB David Long Jr. Miami DT Kevin Strong Arizona DE DeMarcus Walker Chicago

2022

Free Agents Signed **Former Team RB Trenton Cannon** San Francisco TE Austin Hooper Cleveland OL Jamarco Jones Seattle LB Justin Lawler L.A. Rams WR Josh Malone Green Bay DB A.J. Moore Houston **DL DeMarcus Walker** Houston

Free Agents Lost **New Team** WR Cameron Batson Atlanta FB Khari Blasingame Chicago LB Jayon Brown Las Vegas S Dane Cruikshank Chicago LB Rashaan Evans Atlanta TE Anthony Firkser Atlanta RB D'Onta Foreman Carolina WR Marcus Johnson San Francisco RB Jeremy McNichols Atlanta DT Kyle Peko Las Vegas OL David Quessenberry Buffalo

2021

Free Agents Signed Former Team OLB Ola Adeniyi Pittsburgh DL Denico Autry Indianapolis LB B.J. Bello L.A. Chargers WR Fred Brown Denver **DT Trevon Coley** N.Y. Jets LS Morgan Cox **Baltimore** T Christian DiLauro Pittsburgh **OLB Bud Dupree** Pittsburgh S Matthias Farley N.Y. Jets DT Woodrow Hamilton IV Carolina **DT Bruce Hector** Carolina **RB** Brian Hill Atlanta CB Jackrabbit Jenkins **New Orleans** CB Kevin Johnson Cleveland DT Abry Jones Jacksonville **CB Chris Jones** Minnesota T Kendall Lamm Cleveland WR Kalija Lipscomb Green Bay CB Greg Mabin Jacksonville

LB Justin March-Lillard Dallas
CB Kevin Peterson Arizona
WR Josh Reynolds L.A. Rams

Free Agents Lost **New Team OLB Jadeveon Clowney** Cleveland N.Y. Jets WR Corey Davis DE Matt Dickerson Las Vegas G/C Jamil Douglas Buffalo DT DaQuan Jones Carolina DB Joshua Kalu N.Y. Giants **CB** Desmond King Houston CB Chris Milton N.Y. Giants TE MyCole Pruitt San Francisco WR Kalif Raymond Detroit TE Jonnu Smith New England CB Tye Smith Minnesota

2020

Free Agents Signed **Former Team** OLB Vic Beasley Jr. Atlanta DB Ibraheim Campbell Green Bay DL Jack Crawford Atlanta L.A. Chargers LB Nick Dzubnar Houston CB Johnathan Joseph Buffalo **RB** Senorise Perry T Ty Sambrailo Atlanta

Free Agents Lost **New Team** T Jack Conklin Cleveland WR Darius Jennings L.A. Chargers DL Austin Johnson N.Y. Giants **QB Marcus Mariota** Las Vegas CB Logan Ryan New York Giants WR Tajaé Sharpe Minnesota CB LeShaun Sims Cincinnati

2019

New England

**Former Team** Free Agents Signed DL Frank Herron New England TE Ryan Hewitt Indianapolis WR Cody Hollister New England WR Adam Humphries Tampa Bay L.A. Rams G Rodger Saffold DL Brent Urban Baltimore **OLB Cameron Wake** Miami

Free Agents LostNew TeamTE Luke StockerAtlantaG Quinton SpainBuffalo

2018 Free Agents Signed **Former Team CB Malcolm Butler** New England WR Michael Campanaro Baltimore LB Will Compton Washington **QB** Blaine Gabbert Arizona **RB Dion Lewis** New England S Kendrick Lewis Baltimore DL Bennie Logan Kansas City G Kevin Pamphile Tampa Bay OL Xavier Su'a-Filo Houston S Kenny Vaccaro **New Orleans** WR Nick Williams Atlanta **Free Agents Lost New Team DB** Curtis Riley N.Y. Giants QB Brandon Weeden Houston LB Avery Williamson N.Y. Jets G/C Brian Schwenke New England

WR Eric Decker

## **TITANS DRAFTS SINCE 2018**

2023							
Rd.	Pick	Player	Pos.	College			
1	11	Peter Skoronski	OL	Northwestern			
2a	33	Will Levis	QB	Kentucky			
2b	41	(Traded to Arizona)					
3a	72	(Traded to Arizona)					
3b	81	Tyjae Spears	RB	Tulane			
4	110	(Traded to Atlanta)					
5	147	Josh Whyle	TE	Cincinnati			
6a	186	Jaelyn Duncan	OL	Maryland			
6b	189	(Traded to L.A. Rams)					
7	228	Colton Dowell	WR	Tennessee-Martin			

#### **Draft Notes**

General Manager: Ran Carthon

- 2a, 3b Picks acquired from Arizona for 2b, 3a and a third-round pick in 2024
- 4 Pick traded to Atlanta in 2021 (see 2022, 2b)
- 6a Pick acquired from Atlanta in 2021 (see 2022, 2b)
- 6b Pick traded to L.A. Rams in 2022 for WR Robert Woods

### 2022

Rd.	Pick	Player	Pos.	College
1a	18	Treylon Burks	WR	Arkansas
1b	26	(Traded to N.Y. Jets)		
2a	35	Roger McCreary	CB	Auburn
2b	58	(Traded to Atlanta)		
3a	69	Nicholas Petit-Frere	OL	Ohio State
3b	86	Malik Willis	QB	Liberty
3c	90	(Traded to Las Vegas)		
3d	101	(Traded to N.Y. Jets)		
4a	131	Hassan Haskins	RB	Michigan
4b	143	Chig Okonkwo	TE	Maryland
5a	163	Kyle Philips	WR	UCLA
5b	169	(Traded to Las Vegas)		
6a	204	Theo Jackson	S	Tennessee
6b	219	Chance Campbell	LB	Mississippi
7	247	(Traded to Miami)		

### Draft Notes

General Manager: Jon Robinson

- 4b, 6b Awarded as a compensatory selections
- 1a, 3d Picks acquired from Philadelphia for WR A.J. Brown
- $\, ^{ullet}$  2b Pick traded with a fourth-round pick in 2023 to Atlanta for WR Julio Jones and a sixth-round pick in 2023
- 2a, 3a, 5a Picks acquired from N.Y. Jets for 1b, 3d
- 3b Pick acquired from Las Vegas for 3c and 5b
- 7 Pick traded with T Isaiah Wilson to Miami in 2021 (see 2021 7a)

#### 2021

	Rd.	Pick	Player	Pos.	College
	1	22	Caleb Farley	CB	Virginia Tech
	2	53	Dillon Radunz	OL	North Dakota State
	3a	85	(Traded to Green Bay)		
	3b	92	Monty Rice	LB	Georgia
	3с	100	Elijah Molden	CB	Washington
,	4a	109	Dez Fitzpatrick	WR	Louisville
,	4b	126	(Traded to Carolina)		
,	4c	135	Rashad Weaver	OLB	Pittsburgh
	5	166	(Traded to Carolina)		
	6a	185	(Traded to L.A. Chargers)		
	6b	205	Racey McMath	WR	Louisiana State
	6c	215	Brady Breeze	S	Oregon
	7a	232	(Traded to Carolina)		
	7b	249	(Traded to L.A. Rams)		

#### **Draft Notes**

General Manager: Jon Robinson

- $\bullet$  3b, 4c Picks acquired from Green Bay for 3a
- 3c Awarded as a compensatory selection
- 4a Pick acquired from Carolina for 4b, 5 and 7a
- 6a Pick acquired from Jacksonville in 2020 for OLB Kamalei Correa and 7b; traded to L.A. Chargers in 2020 for CB Desmond King II

- 6c Pick acquired from Kansas City in 2020 (see 2020, 7b)
- 7a Pick originally from Atlanta acquired from Miami for T Isaiah Wilson and a seventh-round choice in 2022; traded to Carolina with 4b and 5 for 4a
- 7b Pick and OLB Kamalei Correa traded to Jacksonville in 2020 for 6a

#### 2020

Rd.	Pick	Player	Pos.	College
1	29	Isaiah Wilson	Τ	Georgia
2	61	Kristian Fulton	CB	Louisiana State
3	93	Darrynton Evans	RB	Appalachian State
4	135	(Traded to Miami)		
5	174	Larrell Murchison	DL	North Carolina State
6	208	(Traded to Green Bay)		
7a	224	Cole McDonald	QB	Hawaii
7b	237	(Traded to Kansas City)		
7c	243	Chris Jackson	DB	Marshall

#### **Draft Notes**

General Manager: Jon Robinson

- 4 Pick traded to Miami in 2019 (see 2019, 6a)
- 6 Pick traded to Green Bay in 2019 for OLB Reggie Gilbert
- 7a Pick acquired in a 2019 trade with Cleveland for WR Taywan Taylor
- 7b Pick acquired in a trade with Denver for DT Jurrell Casey and then traded to Kansas City for a sixth-round choice in 2021

#### 2019

Rd.	Pick	Player	Pos.	College
1	19	Jeffery Simmons	DT	Mississippi State
2	51	A.J. Brown	WR	Mississippi
3	82	Nate Davis	OL	Charlotte
4a	116	Amani Hooker	DB	lowa
4b	121	(Traded to N.Y. Jets)		
5a	157	(Traded to N.Y. Jets)		
5b	168	D'Andre Walker	OLB	Georgia
6a	188	David Long	LB	West Virginia
6b	191	(Traded to Baltimore)		
7	233	(Traded to Miami)		
D C1	A I - 4			

#### **Draft Notes**

General Manager: Jon Robinson

- 4a, 5b Picks acquired in a trade with N.Y. Jets for 4b and 5a
- 6a Pick and QB Ryan Tannehill acquired in a trade with Miami for a seventh-round pick (233 overall) and a fourth-round pick in 2020
- 6b Pick acquired in a trade with Baltimore for LB Kamalei Correa

#### 2018

Rd.	Pick	Player	Pos.	College				
1a	22	Rashaan Evans	Alabama					
1b	25	(traded to Baltimore)	(traded to Baltimore)					
2a	41	Harold Landry III	Harold Landry III OLB Boston College					
2b	57	(traded to Oakland)						
3	89	(traded to Oakland)						
4	125	(traded to Baltimore)						
5a	152	Dane Cruikshank	DB	Arizona				
5b	162	(traded to Baltimore)						
6a	199	Luke Falk	QB	Washington State				
6b	215	(acquired from Baltimore	and trad	ed back to Baltimore)				
7	243	(traded to Kansas City)						

#### **Draft Notes**

General Manager: Jon Robinson

- 1a, 6b Picks acquired in a trade with Baltimore for 1b and 4 (6b later traded back to Baltimore)
- 2a Pick acquired in a trade with Oakland for 2b and 3
- 5a Pick acquired in a trade with Baltimore for 5b and 6b (6b originally traded from Baltimore to Tennessee before being traded back to Baltimore)
- 7 Pick traded to Kansas City in 2017 for defensive lineman David King



## **RECENT TITANS TRADE HISTORY**

## **2023 TRADES**

Trade Date/Teams	Compensation		Overal	Player Selected	Note
1. April 28, 2023 (Draft I	Day Trade)				
Tennessee Receives:	Draft Choice:	Round 2, 2023	#33	QB Will Levis	Pick originally from Houston
	Draft Choice:	Round 3, 2023	#81	RB Tyjae Spears	Pick originally from Detroit
Arizona Receives:	Draft Choice:	Round 2, 2023	#41	OLB B.J. Ojulari	
	Draft Choice:	Round 3, 2023	#72	DB Garrett Williams	
	Draft Choice:	Round 3, 2024			
			<u>2022</u>	<u>TRADES</u>	
Trade Date/Teams	Compensation		Overal	Player Selected	Note
1. March 23, 2022	•			-	
Tennessee Receives:	Player:	WR Robert Wood	ds		
L.A. Rams Receive:	Draft Choice:	Round 6, 2023	#189	OLB Ochaun Mathis	
2. April 28, 2022 (Draft I					
Tennessee Receives:	Draft Choice:	Round 1, 2022	#18	WR Treylon Burks	Pick originally from New Orleans
	Draft Choice:	Round 3, 2022	#101	(TE Jeremy Ruckert)	Pick originally a New Orleans compensatory
District India December	Discour	M/D A I Duran			selection; traded to NY Jets
Philadelphia Receives:	Player:	WR A.J. Brown			
3. April 28, 2022 (Draft I	Day Trade)				
Tennessee Receives:	Draft Choice:	Round 2, 2022	#35	CB Roger McCreary	
	Draft Choice:	Round 3, 2022	#69	OL Nicholas Petit-Frere	
	Draft Choice:	Round 5, 2022	#163	WR Kyle Philips	Pick originally from Pittsburgh
N.Y. Jets Receive:	Draft Choice:	Round 1, 2022	#26	OLB Jermaine Johnson	3 , 3
	Draft Choice:	Round 3, 2022	#101	TE Jeremy Ruckert	Pick originally a New Orleans compensatory
					selection
4. April 29, 2022 (Draft I					
Tennessee Receives:	Draft Choice:	Round 3, 2022	#86	QB Malik Willis	
Las Vegas Receives:	Draft Choice:	Round 3, 2022	#90	G Dylan Parham	5.1.
	Draft Choice:	Round 5, 2022	#169	(RB Ty Chandler)	Pick traded to Minnesota
5. Aug. 17, 2022					
Tennessee Receives:	Player:	S Tyree Gillespie			
Las Vegas Receives:	Draft Choice:	Round 7, 2024			Conditional draft choice
-3		· , <b></b> ·			
6. Aug. 24. 2022					

6. Aug. 24, 2022 Tennessee Receives: Player: DB Ugo Amadi Round 7, 2024 Draft Choice: Round 6, 2024

Philadelphia Receives: Draft Choice:

7. Aug. 29, 2022

OL Dennis Daley Round 7, 2024 Tennessee Receives: Player: Draft Choice: Carolina Receives: Draft Choice: Round 5, 2024

## **2021 TRADES**

Trade Date/Teams	Compensation		Overal	Player Selected	Note		
1. March 17, 2021							
Tennessee Receives:	Draft Choice:	Round 7, 2021	#232	(DT Phil Hoskins)	Pick originally from Atlanta; traded to Carolina		
Miami Receives:	Player:	T Isaiah Wilson					
	Draft Choice:	Round 7, 2022	#247	QB Skylar Thompson			
2. April 30, 2021 (Draft Day Trade)							
Tennessee Receives:	Draft Choice:	Round 3, 2021	#92	ILB Monty Rice			
	Draft Choice:	Round 4, 2021	#135	OLB Rashad Weaver			
Green Bay Receives:	Draft Choice:	Round 3, 2021	#85	WR Amari Rodgers			
3. May 1, 2021 (Draft Day	r Trade)						
Tennessee Receives:	Draft Choice:	Round 4, 2021	#109	WR Dez Fitzpatrick	Pick originally from Houston		
Carolina Receives:	Draft Choice:	Round 4, 2021	#126	RB Chuba Hubbard			
	Draft Choice:	Round 5, 2021	#166	DB Keith Taylor			
	Draft Choice:	Round 7, 2021	#232	DT Phil Hoskins	Pick originally from Atlanta through Miami		



## **RECENT TITANS TRADE HISTORY**

4.	Ju	ne	6.	20	21
----	----	----	----	----	----

Tennessee Receives: Player: WR Julio Jones

Draft Choice: Round 6, 2023 #186

Atlanta Receives: Draft Choice: Round 2, 2022 #58 LB Troy Andersen

Draft Choice: Round 4, 2023 #110

Conditional draft choice

## **2020 TRADES**

Trade Date/Teams	Compensation		Overall	Player Selected	Note
1. March 19, 2020					
Tennessee Receives:	Draft Choice:	Round 7, 2020	#237	(CB Thakarius Keyes)	Pick originally from New England; traded to Kansas City
Denver Receives:	Player:	DT Jurrell Casey			
2. April 25, 2020 (Draft D	Day Trade)				
Tennessee Receives:	Draft Choice:	Round 6, 2021	#215	S Brady Breeze	
Kansas City Receives:	Draft Choice:	Round 7, 2020	#237	CB Thakarius Keyes	Pick originally from New England through Denver
3. Oct. 14, 2020					
Tennessee Receives:	Draft Choice:	Round 6, 2021	#185	(LB Nick Niemann)	Pick traded to L.A. Chargers
Jacksonville Receives:	Draft Choice:	Round 7, 2021	#249	(WR Ben Skowronek)	Pick traded to L.A. Rams
	Player:	OLB Kamalei Co	rrea		
4. Nov. 2, 2020					

## Tennessee Receives: Player: CB Desmond King II

L.A. Chargers Receive: Draft Choice: Round 6, 2021 #185 LB Nick Niemann Pick originally from Jacksonville

## **2019 TRADES**

Trade Date/Teams	Compensation		Overall	Player Selected	Note
1. March 15, 2019					
Tennessee Receives:	Player:	QB Ryan Tanneh	ill		
	Draft Choice:	Round 6, 2019	#188	LB David Long Jr.	
Miami Receives:	Draft Choice:	Round 7, 2019	#233	RB Chandler Cox	
	Draft Choice:	Round 4, 2020	#135	(G Kevin Dotson)	Pick traded to Pittsburgh
2. April 27, 2019 (Draft Da	ay Trade)				
Tennessee Receives:	Draft Choice:	Round 4, 2019	#116	DB Amani Hooker	Pick originally from Miami through New Orleans
	Draft Choice:	Round 5, 2019	#168	OLB D'Andre Walker	Pick originally from New Orleans
N.Y. Jets Receive:	Draft Choice:	Round 4, 2019	#121	TE Trevon Wesco	
	Draft Choice:	Round 5, 2019	#157	LB Blake Cashman	
3. August 29, 2019					
Tennessee Receives:	Player:	OLB Reggie Gilbe	ert		
Green Bay Receives:	Draft Choice:	Round 6, 2020	#208	C Jake Hanson	
4. August 31, 2019					
Tennessee Receives:	Draft Choice:	Round 7, 2020	#224	QB Cole McDonald	
Cleveland Receives:	Player:	WR Taywan Taylo	or		

## **2018 TRADES**

Trade Date/Teams	Compensation		Overal	I Player Selected	Note
1. April 26, 2018 (Draft D	Day Trade)			-	
Tennessee Receives:	Draft Choice: Draft Choice:	Round 1, 2018 Round 6, 2018	#22 #215	LB Rashaan Evans (C Bradley Bozeman)	Pick originally from Kansas City through Buffalo Pick traded back to Baltimore
Baltimore Receives:	Draft Choice: Draft Choice:	Round 1, 2018 Round 4, 2018	#25 #125	TE Hayden Hurst (DB Avonte Maddox)	Pick traded to Philadelphia
2. April 27, 2018 (Draft D	Day Trade)				
Tennessee Receives:	Draft Choice:	Round 2, 2018	#41	OLB Harold Landry III	
Oakland Receives:	Draft Choice: Draft Choice:	Round 2, 2018 Round 3, 2018	#57 #89	DT P.J. Hall (T Joseph Noteboom)	Pick traded to L.A. Rams
3. April 28, 2018 (Draft D	Day Trade)				
Tennessee Receives:	Draft Choice:	Round 5, 2018	#152	DB Dane Cruikshank	
Baltimore Receives:	Draft Choice: Draft Choice:	Round 5, 2018 Round 6, 2018	#162 #215	WR Jordan Lasley C Bradley Bozeman	Pick originally from Baltimore
4. August 28, 2018					
Tennessee Receives:	Player:			LB Kamalei Correa	
Baltimore Receives:	Draft Choice:	Round 6, 2019	#191	(DB Marcus Epps)	Pick traded to Minnesota

## **HEAD COACH MIKE VRABEL**

Click For Complete Online Bio

Video: Watch "The Mike Vrabel Show"

Video: Watch Mike Vrabel's latest press conference

<u>Video: Introducing Mike Vrabel's Second and Seven</u> Foundation

Mike Vrabel Named AP 2021 NFL Coach of the Year

Video: Igniting the Fire - Who is Mike Vrabel?

**Mike Vrabel** was named head coach of the Titans on Jan. 20, 2018, becoming the 19th head coach in franchise history.

Vrabel, who enters 2023 as the NFL's ninth-longest tenured head coach with his current team, is the organization's fourth head coach to serve for at least five complete seasons, joining **Wally Lemm** (1966–1970), **Bum Phillips** (1975–1980) and **Jeff Fisher** (1994–2010). Measured against each member of the group in years one through five of their respective terms, Vrabel's 50 wins from 2018 to 2022 set a new benchmark, and his .575 winning percentage (50-37) ranked second behind only Phillips, who was 48-32 (.600) in his initial five years with the Oilers.

Vrabel finished the 2022 campaign ranked third in Titans/Oilers history in total career wins among head coaches. His 50 wins trailed only franchise Ring of Honor members Fisher (147) and Phillips (59).

With three playoff appearances in his first five years (2019, 2020 and 2021), Vrabel is the sixth head coach in Oilers/Titans history to coach at least three playoff teams. The others are Fisher (six), **Jack Pardee** (four), Phillips (three), **Jerry Glanville** (three) and Lemm (three). The Titans won back-to-back AFC South titles in 2020 and 2021, marking the first time the organization accomplished the feat since the Oilers won the first three AFL Eastern division titles from 1960 to 1962.

In each of Vrabel's first five seasons, the Titans had a minimum of a win-and-in scenario to reach the postseason entering the final week of the regular season. The two non-playoff seasons under his leadership came down to such circumstances in 2018 and 2022.

Situationally, Vrabel's teams have fared among the NFL leaders in several categories. From 2018 to 2022, the Titans had a .640 winning percentage in three-point games (16-9), which ranked second in the league behind only the Green Bay Packers (.658). In the same period, their .855 winning percentage (47-8) in regular season games in which they had



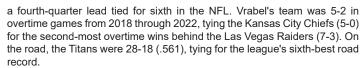
- Year as Titans head coach: 6
- Year as NFL head coach: 6
- Regular season record: 48-34
- Postseason record: 2-3
- Overall record: 50-37
- Regular season home record: 25-16
- Regular season road record: 23-18

Mike Vrabel's Career Coaching Ledger:

Years	Team	Position
2018-23	Tennessee Titans	Head Coach
2017	Houston Texans	<b>Defensive Coordinator</b>
2014-16	<b>Houston Texans</b>	Linebackers Coach
2012-13	Ohio State University	Defensive Line Coach
2011	Ohio State University	Linebackers Coach

### Mike Vrabel's Career Playing Ledger:

Years	Team	Position
2009-10	Kansas City Chiefs	Linebacker
2001-08	New England Patriots	Linebacker
1997-00	Pittsburgh Steelers	Linebacker



From 2018 to 2022, the Titans had the NFL's second-best rushing offense, averaging 139.9 yards per game on the ground. Only the Baltimore Ravens were better (170.8). The offense ranked first in the NFL in the red zone, scoring touchdowns on 66.8 percent of drives inside the opponent's 20-yard line (173 of 259), and the Titans also had the NFL's ninth-best team passer rating at 95.8.

On the other side of the ball, the Titans ranked fourth in rushing defense from 2018 to 2022, allowing 100.2 rushing yards per contest. Also Also in that five-year stretch, the Titans were seventh in scoring defense (21.8 opponent points per game).

During the 2022 season, the Titans led the NFL in total number players used for the second consecutive season. A total of 86 players took the field for at least one game, partly as a result of 31 players being placed on injured reserve from the time the roster was cut to 53 players through the end of the campaign. The Titans relied heavily upon their youth, as rookies combined for 145 games played (tied for third in the NFL) and 56 starts (sixth).

The 2022 Titans led the NFL in rushing defense for the first time as a team since 2003. They allowed only 1,307 total rushing yards for a league-best average of 76.9 yards per contest—the second-best finish in franchise history (73.4 in 1960). The Titans also ranked third in third-down defense in 2022, allowing a conversion rate of 34.2 percent (77 of 225).

#### Vrabel Honored as NFL's Top Coach in 2021

Vrabel was named the Associated Press NFL Coach of the Year in 2021 after directing the Titans to a 12-5 record during the regular season. The Titans won the AFC South, and they claimed the top seed in the AFC playoff field for the first time since 2008. They did so despite needing to use 91 total players during the season—the most in NFL history in a non-strike year. After the final preseason roster cuts through the end of the season, the team placed 26 different players on injured reserve and 21 different players on the reserve/COVID-19 list, plus additional practice squad players that received those designations.

The 2021 Titans ranked second in rushing defense (84.6 yards allowed per game), 12th in total defense (329.8), sixth on third down (36.7 percent), sixth in scoring defense (20.8 points per game) and ninth in sacks (43). Offensively, the Titans finished fifth in rushing (141.4 yards per game) despite missing **Derrick Henry** for nine games due to injury. The offense also ranked eighth on third down (43.6 percent), fifth in the red zone (63.9 percent) and first in goal-to-go efficiency (87.5 percent).

In 2021, Vrabel joined Pardee and Glanville as the only head coaches in team annals to preside over at least three playoff squads in their initial four seasons as head coach, and he tied Pardee (43-26) for the most total wins by a head coach in his first four seasons with the organization.

#### Titans Take the AFC South in Year 3 Under Vrabel

The Titans won the 2020 AFC South title with an 11-5 record in the regular season, claiming their best record and first division title since going 13-3 in 2008. They finished with a 5-1 record within the division and a 6-2 mark in road games, all while navigating the challenges of the COVID-19 pandemic.

The Titans led the NFL in 2020 with a plus-11 turnover differential. Their 23 takeaways ranked seventh in the NFL, while their 12 turnovers were the second-fewest in the league in 2020 and tied for the ninth-lowest number since the NFL went to a 16-game schedule in 1978.

In 2020, the Titans tied for second place in total offense (396.4 yards per game) and ranked fourth in scoring offense (30.7 points per game). They became the first team in NFL history to generate at least 2,500 rushing yards (2,690) and 3,500 net passing yards (3,653) while surrendering 25 or fewer sacks (25). Their 6,343 total yards and 381 first downs established franchise records, while their 491 points amounted to the organization's second-best total.

The 2020 Titans joined the 1997 Detroit Lions as the only teams in NFL history to feature a 2,000-yard rusher, a 3,000-yard passer and a 1,000-yard receiver. Henry led the NFL in rushing for the second consecutive season, and his 2,027 rushing yards gave him the fifth-best total in league history. Meanwhile, **Ryan Tannehill** passed for 3,819 yards, and his 106.5 passer rating was the fifth-best number in the NFL. **A.J. Brown** was named to the

## TITANS 2023 COACHING STAFF

Mike Vrabel ..... Head Coach Craig Aukerman . . . . Special Teams

Brian Bell ..... Assistant Director of Sports Performance

Scott Booker ..... Safeties

Shane Bowen..... Defensive Coordinator Kylan Butler..... Offensive Assistant Ryan Crow ..... Outside Linebackers

Tony Dews ..... Tight Ends

Justin Hamilton ..... Defensive Quality Control

Chris Harris ..... Defensive Pass Game Coordinator/

Cornerbacks

Jason Houghtaling... Offensive Line

Matt Jones ..... Offensive Line Assistant Tim Kelly..... Offensive Coordinator Bobby King..... Inside Linebackers

Zak Kuhr . . . . . . Inside Linebackers Assistant Anthony Levine . . . . . Special Teams Assistant Lori Locust . . . . . Defensive Quality Control

Charles London..... Pass Game Coordinator/Quarterbacks

Clinton McMillan.... Defensive Line Assistant

Rob Moore..... Wide Receivers

Pat O'Hara ..... Passing Game Analyst

Justin Outten..... Run Game Coordinator/Running Backs

Frank Piraino . . . . . Director of Sports Performance Tom Quinn..... Special Teams Assistant

Tyler Rouse ...... Sports Performance Assistant

Luke Stocker ..... Offensive Assistant

John Streicher..... Director of Football Administration

Mike Sullivan . . . . . . Assistant Offensive Line

Terrell Williams..... Assistant Head Coach-Defense/

**Defensive Line** 

Pro Bowl after recording his second consecutive 1,000-yard season (1,075) and tying for fifth place in the NFL with 11 touchdown catches.

## Titans to AFC Championship Game in Vrabel's Second Season

In 2019, Vrabel became the first head coach in the organization's history to win multiple playoff games within his first two seasons. The Titans won a pair of road games—at New England in the wild card round and at Baltimore in the divisional round—to advance to the 2019 AFC championship game, falling at Kansas City to the eventual Super Bowl champion Chiefs.

The Titans began the 2019 campaign with two wins in their first six games but rallied to win seven of their final 10 games in the regular season. From the time the NFL went to its current playoff format in 1990 through 2019, 345 teams went 2-4 or worse in their first six games of a season. From that group, the Titans became only the third team to advance to a conference championship game, joining the 2002 Titans (2-4) and the 1996 Jacksonville Jaguars (2-4).

The 2019 Titans ranked in the NFL's top 10 in scoring margin (eighth, +71), turnover margin (sixth, +6), offensive yards per play (fourth, 6.12), rushing offense (third, 138.9 yards per game), red zone efficiency (first, 75.6 percent), total touchdowns (tied for third, 54) and third-down defense (eighth, 36.3 percent).

In his first season as head coach, Vrabel directed the Titans to a 9-7 record. His nine wins tied for the fourth-highest total in franchise history by a first-year head coach.

With only 82 penalties enforced against the Titans in 2018, Vrabel's team led the NFL and set a franchise record (16-game season) for fewest penalties in a season. The 2018 Titans also placed third in points allowed (18.9 per game), eighth in total defense (333.4 yards per game), sixth in passing defense (216.9), second in red zone defense (44.7 percent touchdown rate) and seventh in rushing offense (126.4) in the league rankings.

#### Background as a Player and Coach

Vrabel arrived in Tennessee with 18 years of NFL experience, including four seasons as a coach and 14 seasons as a player. His distinguished playing career included three Super Bowl wins (2001, 2003 and 2004), one Pro Bowl selection (2007) and an All-Pro honor (2007). Vrabel played in 206 NFL games and totaled 57 sacks, 496 tackles, 11 interceptions, 20 forced fumbles, nine fumble recoveries and 10 touchdown receptions. Additionally, his teams advanced to the playoffs eight times (20 postseason games), with Vrabel recording eight postseason sacks and two postseason touchdown receptions.

Vrabel joined the Titans after four seasons with the Houston Texans, spending the first three seasons (2014-16) coaching linebackers and one year (2017) as the team's defensive coordinator. During his time in Houston, the Texans built one of the best defenses in the NFL and experienced tremendous success as a team - earning two division titles (2015, 2016).

Between 2014-16, the Texans defense ranked third in the NFL in yards allowed per game (319.9) and net passing yards (218.4). Houston also ranked first in third-down defense (33.6), fourth in opponent completion percentage (59.5) and sixth in points allowed per game (19.8). The 2016 defense ranked number one in the NFL, for the first time in franchise history, in yards allowed (301.3).

In 2017, his first year as a defensive coordinator, the Texans finished the campaign with 19 players on injured reserve. Despite the injuries, Vrabel led the defense to the fifth-best third-down percentage in the NFL and a franchise-record 3.97 yards per carry by opponents. Houston also had 18 different players record at least half a sack last year and 26 players tally at least one tackle for loss.

Vrabel spent his career playing and coaching with accomplished leaders, including Bill Belichick, Bill Cowher, Romeo Crennel, Urban Meyer, Bill O'Brien and Todd Haley.

As the Texans linebackers coach from 2014-16, Vrabel developed several players into top-notch performers, including Jadeveon Clowney (Pro Bowl, 2016), Whitney Mercilus, Benardrick McKinney (secondteam All-Pro, 2016) and Brian Cushing. The 2015 Texans defense had the top third-down defense in the NFL (28.5 percent), which was the lowest percentage in franchise history and the lowest by any NFL team since the 2003 Titans (27.7 percent). The 2015 defense also set a franchise mark for sacks in a season with 45 - 22.5 coming from Vrabel's linebacking corps.

Prior to joining the NFL coaching ranks, Vrabel transitioned immediately from an NFL player to college coach. He started as the linebacker coach at Ohio State in 2011 and coached the defensive line from 2012-2013. The 2012 Buckeyes finished the season undefeated at 12-0. He also was named Big Ten Recruiter of the Year by ESPN.com in 2012.

Vrabel was selected by the Pittsburgh Steelers in the third round (91st overall) of the 1997 NFL Draft, after his playing career at Ohio State, where he earned All-America honors and Big Ten Conference Defensive Lineman of the Year in both 1995 and 1996.

A native of Akron, Ohio, Vrabel attended Walsh Jesuit High School. He and his wife, Jennifer, have two sons: Tyler and Carter.

## MOST WINS IN FRANCHISE HISTORY

In 2022, Mike Vrabel passed Jack Pardee for the third-highest win total in franchise history among head coaches. He trails only Jeff Fisher (147) and Bum Phillips (59).

Vrabel is also the sixth head coach in Oilers/Titans history to coach at least three playoff teams. The others are Fisher (six), Pardee (four), Phillips (three), Jerry Glanville (three) and Wally Lemm (three).

Franchise leaders in career wins among head coaches (including playoffs):

							Playoff	
Hea	d Coach	Years	Won	Lost	Tied	Pct.	Seasons	
1.	Jeff Fisher	1994-2010	147	126	0	.538	6	
2.	O.A. "Bum" Phillips	1975-80	59	38	0	.608	3	
3.	Mike Vrabel	2018-22	50	37	0	.575	3	
4.	Jack Pardee	1990-94	44	35	0	.556	4	
5.	Wally Lemm	1961, 1966-70	38	40	4	.487	3	
6.	Jerry Glanville	1985-89	35	35	0	.500	3	
7.	Mike Munchak	2011-13	22	26	0	.458	0	
8.	Mike Mularkey	2015-17	21	22	0	.488	1	
9.	Frank "Pop" Ivy	1962-63	17	12	0	.586	1	
10.	Lou Rymkus	1960-61	12	7	1	.625	1	

Records include postseason

## **HEAD COACH CLASS OF 2018**

When **Mike Vrabel** was hired in 2018, he joined six other head coaches who joined (or rejoined) their respective clubs in the same offseason: **Jon Gruden** (Oakland/Las Vegas Raiders), **Matt Nagy** (Chicago Bears), **Matt Patricia** (Detroit Lions), **Frank Reich** (Indianapolis Colts), **Pat Shurmur** (New York Giants) and **Steve Wilks** (Arizona Cardinals). Of those seven coaches, Vrabel was the only one still with his team at the conclusion of 2022 and had the most wins of the group. Vrabel's three playoff appearances also was the highest number among the coaches.

Most total wins from 2018 to 2022 by head coaches hired during the 2018 offseason (through 2022):

							Playoff
Coa	ıch	Team	Wins	Losses	Ties	Pct.	<b>Appearances</b>
1.	Mike Vrabel	Tennessee	50	37	0	.575	3
2.	Frank Reich	Indianapolis	38	30	0	.559	2
3.	Matt Nagy	Chicago	34	33	0	.507	2
4.	Jon Gruden	Las Vegas	22	31	0	.415	0
5.	Matt Patricia	Detroit	13	29	1	.314	0
6.	Pat Shurmur	N.Y. Giants	9	23	0	.281	0
7.	Steve Wilks	Arizona	3	13	0	.188	0

## MOST WINS IN FIRST FIVE SEASONS

**Mike Vrabel** won 50 games in his first five seasons after joining the Titans as head coach in 2018. In doing so, he surpassed **Bum Phillips** for the most total wins by a head coach in his first five seasons with the organization. In Phillips' first five seasons as head coach from 1975 through 1979, the Oilers were 48-32, including playoffs.

Most total wins in Titans/Oilers history in a head coach's <u>first five</u> seasons, including playoffs\*:

		F	Playoff Berths				
Coa	ch	Seasons	Season 1-5	W	L	T	Pct
1.	Mike Vrabel	2018-2022	3	50	37	0	.575
2.	O.A. "Bum" Phillips	1975-1979	2	48	32	0	.600
3.	Jeff Fisher	1995-1999*	1	47	37	0	.560
4.	Jack Pardee	1990-1994*	4	44	35	0	.557
5.	Jerry Glanville	1986-1989*	3	35	33	0	.515
6.	Wally Lemm	1966-1970*	2	28	40	4	.417
7.	Mike Munchak	2011-2013	0	22	26	0	.458
8.	Mike Mularkey	2016-2017*	1	19	15	0	.559
9.	Frank "Pop" Ivy	1962-1963	1	17	12	0	.586
10.	Lou Rymkus	1960-1961	1	12	7	1	.625

<sup>\*</sup> Does not include interim seasons

Note: Glanville, Munchak, Mularkey, Ivy and Rymkus coached fewer than five seasons

## TITANS/OILERS HEAD COACH HISTORY

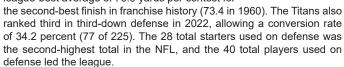
Head Coach	Years	Won	Lost	Tied	Pct.
Mike Vrabel	2018-22	50	37	0	.575
Mike Mularkey	2015-17	21	22	0	.488
Ken Whisenhunt	2014-15	3	20	0	.130
Mike Munchak	2011-13	22	26	0	.458
Jeff Fisher	1994-2010	147	126	0	.538
Jack Pardee	1990-94	44	35	0	.556
Jerry Glanville	1985-89	35	35	0	.500
Hugh Campbell	1984-85	8	22	0	.266
Chuck Studley	1983	2	8	0	.200
Ed Biles	1981-83	8	23	0	.258
O.A. "Bum" Phillips	1975-80	59	38	0	.608
Sid Gillman	1973-74	8	15	0	.347
Bill Peterson	1972-73	1	18	0	.052
Ed Hughes	1971	4	9	1	.321
Wally Lemm	1961, 1966-70	38	40	4	.487
Hugh "Bones" Taylor	1965	4	10	0	.285
Sammy Baugh	1964	4	10	0	.285
Frank "Pop" Ivy	1962-63	17	12	0	.586
Lou Rymkus	1960-61	12	7	1	.625

## **TITANS 2023 ASSISTANT COACHES**

## SHANE BOWEN DEFENSIVE COORDINATOR

Click For Complete Online Bio

- Bowen was promoted to defensive coordinator in 2021 after spending his first three seasons with the Titans as outside linebackers coach.
- ➤ In 2022, the Titans led the NFL in rushing defense for the first time since 2003, surrendering a league-best average of 76.9 yards per contest for



- ➤ In 2021, the Titans ranked second in rushing defense (84.6), 12th in total defense (329.8 per game), sixth on third down (36.7 percent) and sixth in scoring defense (20.8 points per game). They tied for ninth in sacks (43), while outside linebacker Harold Landry III (12 sacks) and defensive linemen Denico Autry (nine sacks) and Jeffery Simmons (8.5) made the Titans the only NFL team in 2021 to have three players with at least eight sacks. Landry, Simmons and safety Kevin Byard were all named to the Pro Bowl, with Byard adding first-team All-Pro honors.
- In 2020, he added defensive play-caller to his responsibilities as outside linebackers coach. The Titans defense ranked seventh in the NFL with 23 takeaways, which tied for the most by a Titans defense since 2013 (25). The Titans also tallied 15 interceptions, which ranked seventh in the NFL and the most by the Titans since 2012 (19).
- Bowen joined the Titans in 2018 after spending two seasons (2016-17) as a defensive assistant for the Houston Texans. He arrived with nine years of coaching experience.
- ➤ In 2016, Bowen was part of a Texans staff that produced the NFL's number one defense (yards allowed) for the first time in franchise history. In 2017, the defense ranked fifth in third-down defense and set a franchise record for yards per carry by opponents (3.97).
- He also served at Kennesaw State as linebackers coach (2013-15), at Ohio State as a defensive graduate assistant (2012). He began his coaching career as an assistant at Georgia Tech (2009-11).
- A native of Pickerington, Ohio, Bowen was a three-year letter winner at Georgia Tech as an outside linebacker.

## TIM KELLY OFFENSIVE COORDINATOR

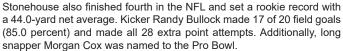
- Kelly was promoted to offensive coordinator in 2023 after initially joining the Titans in 2022 as passing game coordinator. Prior to joining the Titans, he spent three seasons as the offensive coordinator for the Houston Texans.
- Kelly arrived in Tennessee with eight years of NFL experience, all with the Texans. He initially joined the Texans as an offensive quality control coach in 2014 and then was named offensive quality control/assistant offensive line coach in 2016. He was promoted to tight ends coach in 2017 and then elevated to offensive coordinator in 2019.
- In 2021, he guided quarterback Davis Mills to the second-best passer rating (88.8) among all rookie quarterbacks.
- In 2020, he directed an offense that ranked fourth in passing yards and 13th overall. Quarterback Deshaun Watson led the NFL with a careerbest 4,823 passing yards, while also setting career marks in passing touchdowns (33), passer rating (112.7) and lowest interception total (seven).
- In 2019, his first season as offensive coordinator, Kelly's offense featured a 3,500-yard passer (Watson), a 1,000-yard receiver (DeAndre Hopkins) and a 1,000-yard rusher (Carlos Hyde).
- Kelly also has six years of college coaching experience with stops at Penn State (2012-13), Ball State (2011), Minnesota State–Moorhead (2010) and Illinois Wesleyan (2008-09).
- As a college player, Kelly played 48 games at defensive tackle and served as a team captain for Eastern Illinois.



## **CRAIG AUKERMAN** SPECIAL TEAMS

## Click For Complete Online Bio

- > Aukerman was promoted to special teams coach in 2018. He joined the Titans in January 2017 as the assistant special teams coach.
- In 2022, Aukerman helped rookie punter Ryan Stonehouse lead the league and set a new NFL record with a 53.1-yard gross punting average.



- In 2021, kicker Bullock finished ninth in franchise history with 120 points in a single season, while Brett Kern had the league's third-best ratio of punts inside the 20 to touchbacks (18:1). Chester Rogers ranked fifth in the NFL with a 9.8-yard punt return average, the best by a Titans player since 2012 (13.2 by Darius Reynaud). The kickoff coverage unit ranked eighth in the league (20.3-yard average).
- In 2020, Kern's 59.5 percent (22 of 37) of punts placed inside the 20 was the best of any player with at least 30 punts in a season since 1991.
- In 2019, the Titans finished fourth in the NFL in net punting and tied for the NFL lead with four total blocked kicks. Kern was named to his third consecutive Pro Bowl.
- The 2018 Titans set the NFL kickoff return average record (32.0).
- > Prior to his arrival in Tennessee, he gained 17 years of coaching experience, including 10 seasons on the college level and seven years in the NFL.
- > He spent four seasons (2013-16) with the San Diego Chargers working with their special teams, first as an assistant special teams coach (2013-15) and then as the special teams coordinator (2016).
- ➤ He also spent time in the NFL on the coaching staffs with the Jacksonville Jaguars (2011-12) and Denver Broncos (2010).
- In the college ranks, he coached at Findlay (2000), Miami (Ohio) (2001-02, 2005-08), Western Kentucky (2003-04), and Kent State (2009).
- Aukerman was a two-time NAIA All-American at the University of Findlay (Ohio), where he played defensive back and wide receiver from 1995-98.

## **BRIAN BELL** ASSISTANT DIRECTOR OF SPORTS **PERFORMANCE**

## Click For Complete Online Bio

Bell joined the Titans in 2018 after spending three seasons with the Houston Texans as assistant strength and conditioning coach. He was a member of back-to-back AFC South Division Championships in his first two campaigns in

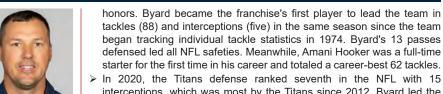


- > Bell was an assistant strength and conditioning coach at Penn State from 2012-13 and the head football strength and conditioning coach at his high school alma mater, DeMatha Catholic, in Hyattsville, Md., from 2011-12
- ➤ Bell was a tight end and fullback at Kent State from 2002-06. In 2007, Bell signed with the Washington Commanders as an undrafted free agent and served on the team's practice squad.

## **SCOTT BOOKER SAFETIES**

## Click For Complete Online Bio

- Booker joined the Titans in 2018 after spending 15 seasons in the college coaching ranks. After two seasons as a defensive assistant, he was promoted to safeties coach in 2020.
- In 2022, Booker helped Kevin Byard lead the Titans with four interceptions and 106 tackles. It was Byard's second consecutive season in which he led the squad in interceptions, and it was his third straight campaign (2020-22) leading the defense in tackles—all under Booker's tutelage. Safety Andrew Adams, who did not join the team until Week 3, recorded 11 starts, registered a career-high 60 tackles, and added an interception for a touchdown.
- In 2021, Booker helped Byard earn first-team All-Pro and Pro Bowl

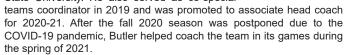


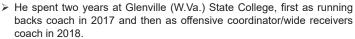
- interceptions, which was most by the Titans since 2012. Byard led the defense and set a career high with 111 tackles.
- > He spent the 2017 season as the safeties coach/special teams coordinator at Nebraska.
- > Previously, Booker spent seven years (2010-16) at Notre Dame, as a tight ends/special teams coordinator (2012-16) and offensive intern (2010-11). He coached the secondary at Western Kentucky for one season (2009).
- > Booker began his coaching career at his alma mater Kent State as a graduate assistant (2003-04) and secondary coach (2005-08).
- > The Pittsburgh, Pa., native played collegiately at Kent State.

## **KYLAN BUTLER** OFFENSIVE ASSISTANT

Click For Complete Online Bio

- > Butler joined the Titans for 2021 as part of the The NFL Bill Walsh Diversity Coaching Fellowship after seven years coaching at the collegiate level.
- > Before arriving in Tennessee, he spent two seasons coaching wide receivers at Morehead State University. He also served as co-special





- > Butler began his coaching career in 2014 at his alma mater, the University of Arizona, and spent three total seasons as an offensive graduate assistant.
- A native of Antioch, Calif., he appeared in 35 career games as a running back and on special teams for the Arizona Wildcats.

## **RYAN CROW OUTSIDE LINEBACKERS**

- Crow was promoted to outside linebackers coach in 2021 after initially joining the Titans in 2018. He arrived with seven previous seasons of coaching experience in the college ranks.
- ➤ In 2022. Crow worked with versatile defender Denico Autry, who led the defense with eight sacks
  - and a career-high 45 quarterback pressures despite being limited to 12 games. Autry, Rashad Weaver (5.5) and Bud Dupree (four) combined for 17.5 of the defense's 39 sacks.
- In 2021, Titans outside linebackers accounted for 19 total sacks, including 12 sacks by Harold Landry III, who led the team, set a career high and ranked 10th in the NFL. Landry was named to his first career Pro Bowl.
- > After serving as a defensive assistant for his first two seasons with the Titans, his title was changed to assistant special teams coach in 2020.
- > Crow served as a graduate assistant at Ohio State (2017) and worked primarily with linebackers.
- > Crow spent three seasons at Baldwin Wallace University as offensive coordinator/offensive line coach (2015-16) and offensive line coach (2014). He also spent three seasons at Purdue as a graduate assistant working with the offensive line (2012-13) and one season as assistant strength coach (2011).
- > A native of Findlay, Ohio, Crow played linebacker at Bowling Green and earned a scholarship after initially walking on.



## **TONY DEWS TIGHT ENDS**

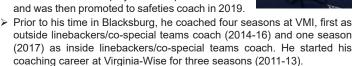
#### Click For Complete Online Bio

- > Dews joined the Titans in 2018 with 20 previous years of coaching in the college ranks. He spent his first five years with the club as running backs coach before moving to tight ends coach in 2023.
- ➤ With Dews as his position coach from 2018 to 2022, Derrick Henry led the NFL with 7,101 rushing yards and 55 rushing touchdowns. During that time, Henry led the NFL in rushing two times (2019 and 2020) and was selected to three Pro Bowls.
- In 2022, Henry was named to the Pro Bowl after finishing the season with 1,538 yards and 13 touchdowns. He finished second in the NFL in rushing yards behind Las Vegas Raiders tailback Josh Jacobs (1,653). With a career-high 398 receiving yards, Henry's 1,936 scrimmage yards ranked fifth in franchise history and was the second-best number of his career (2,141 in 2020).
- In 2021, the Titans were fifth in rushing offense, averaging 141.4 rushing yards per game. Henry ranked ninth in the NFL with 937 rushing yards despite missing nine games. With Henry out, D'Onta Foreman (566 rushing yards) and Dontrell Hilliard (350) each set career highs in rushing yards.
- In 2020, the Titans had the NFL's second-ranked rushing offense (168.1 yards per game). Henry led the NFL in rushing for the second consecutive season and produced the eighth 2,000-yard rushing season in league history. Henry's 2,027 rushing yards ranked fifth in NFL history.
- In 2019, the Titans finished third in the NFL in rushing offense with Henry leading the league with 1,540 rushing yards.
- In 2018, the Titans finished with the NFL's seventh-ranked rushing offense, as Henry ranked second in the AFC with 1,059 rushing yards.
- Prior to his arrival in Tennessee, Dews coached running backs at West Virginia in 2017.
- ➤ Dews had stints coaching wide receivers at Arizona (2012-16), tight ends at Pittsburgh (2011), wide receivers at Michigan (2008-10), wide receivers at West Virginia (2007), linebackers at UNLV (2006), special teams (2005) and tackles/tight ends (2004) at Central Michigan, defensive line at Holy Cross (2002), offensive line at California (Pa.) and defensive line at Millersville (1998). He was a graduate assistant at West Virginia from 1999-2001.
- A native of Clifton, Va., Dews played tight end at Liberty University, where he was the team's leading receiver in both of his final two seasons.

## **JUSTIN HAMILTON DEFENSIVE QUALITY CONTROL**

## Click For Complete Online Bio

- > Hamilton joined the Titans in 2023 after 11 seasons coaching in the college ranks.
- He was the defensive coordinator at Virginia Tech from 2020 to 2021. He initially joined the Hokies in 2018 as director of player development-defense and was then promoted to safeties coach in 2019.



- > Hamilton played 12 games in the NFL with Cleveland (10 games in 2006) and Washington (two games in 2008), after being a seventh-round selection by the Browns in the 2006 NFL Draft.
- As a college player at Virginia Tech (2002-05), Hamilton played in 52 career games as a defensive back, running back and wide receiver.



## **CHRIS HARRIS DEFENSIVE PASS GAME COORDINATOR/ CORNERBACKS**

#### Click For Complete Online Bio

- Harris was hired in 2023 as defensive pass game coordinator/cornerbacks coach.
- > He arrived in Tennessee with nine previous seasons in the NFL as a coach in addition to eight NFL seasons as a player.



- From 2020 to 2022, he was the defensive backs coach for the Washington Commanders
- > From 2020-22, the Commanders defense ranked eighth in the NFL in passing yards allowed (213.1 yards per game) and fourth in total yards allowed (323.4 yards per game).
- > The Commanders ended the 2022 season in the top 10 in a number of categories, including total defense (third), passing yards allowed (fourth), points allowed (seventh), third-down defense (first) and redzone defense (eighth).
- > Prior to his time in Washington, Harris spent four seasons (2016-19) with the Los Angeles Chargers as assistant defensive backs coach.
- He began his coaching career as a defensive quality control coach for the Chicago Bears from 2013 to 2014.
- ➤ Harris played eight seasons at safety with Chicago (2005-06, 2010-11), Carolina (2007-08), Detroit (2011) and Jacksonville (2012). He earned Associated Press second-team All-Pro honors in 2010 with the Bears. His career totals included 16 interceptions in 101 games (88 starts).
- > Harris was selected by the Bears in the sixth round of the 2005 NFL Draft following his collegiate playing career at Louisiana-Monroe.

## JASON HOUGHTALING **OFFENSIVE LINE**

- > Houghtaling (pronounced "HO-tail-ing") was promoted to offensive line coach in 2023. He initially joined the Titans in 2021 as offensive line assistant.
- In 2022, the Titans used six different starting offensive line combinations. Three members of
  - the line recorded career highs in starts: Aaron Brewer (17), Dennis Daley (15) and rookie Nicholas Petit-Frere (16). Petit-Frere became the fourth offensive lineman in the franchise's "Titans era" (1999-present) to start at least 16 games as a rookie, and center Ben Jones was named to his first Pro Bowl. The line helped Derrick Henry finish second in the NFL with 1,538 rushing yards.
- ➤ In 2021, injuries forced the Titans to use seven different starting offensive line combinations, including five different starters at left tackle. However, the offense managed to finish fifth in rushing, averaging 141.4 rushing yards per game. Left guard Rodger Saffold III was named to his first career Pro Bowl.
- > Prior to arriving in Tennessee, he spent 2020 as the offensive line coach at Colgate.
- ➤ Houghtaling spent 12 total seasons over three stints at Wagner College (2006-09, 2011-12, 2014-19), including serving as head coach for the Seahawks from 2015 to 2019.
- > He also served as head coach at Hudson Valley Community College in 2010 and as the offensive coordinator at Cornell in 2013.
- > A native of Windsor, N.Y., he attended Lafayette College and played defensive line before injuries ended his career. He graduated from the University of Binghamton.



## MATT JONES OFFENSIVE LINE ASSISTANT

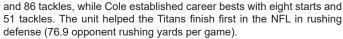
#### Click For Complete Online Bio

- Jones joined the Titans in 2023 after spending four seasons (2019-22) at the University of Tennessee-Martin, as the team's run game coordinator and tight end/offensive tackle coach.
- He helped the UT-Martin Skyhawks to back-toback Ohio Valley Conference titles in 2021 and 2022.
- Prior to joining UT-Martin, Jones had stops as an offensive line coach at Texas Southern (2017-18), Jackson State (2016), Tulane (2014-15), Villanova (tight ends, 2013), Avila University (2011-12) and the University of Saint Francis (Illinois) (2009-10).
- A native of Chicago, Ill., Jones attended Eastern Illinois University.

# BOBBY KING INSIDE LINEBACKERS

#### Click For Complete Online Bio

- King joined the Titans in 2022 after spending the previous five seasons with the Houston Texans.
- In 2022, five different players started multiple games at inside linebacker: Zach Cunningham, David Long Jr., Dylan Cole, Monty Rice and Jack Gibbens. Long set career highs with 12 starts



- King arrived in Tennessee with 12 years of NFL coaching experience, including eight total seasons with the Houston Texans (2017-21, 2011-13). He coached the defensive line in 2021 after leading the inside linebackers from 2017 to 2020.
- In 2020, linebacker Zach Cunningham led the NFL with a career-high 163 tackles on the season.
- ➢ In 2018, linebacker Benardrick McKinney earned Pro Bowl honors after posting 105 stops, seven passes defensed, five tackles for loss, 1.5 sacks, a forced fumble and an interception. The Texans 2018 defense led the league in opponent average rushing yards per carry (3.44) and ranked third in rushing yards allowed (1,323).
- ➤ Before returning to the Texans in 2017, King spent three seasons (2014-16) with the San Diego Chargers as assistant linebackers coach. His first stint in Houston was as assistant linebackers coach (2012-13) and defensive assistant (2011). He entered the NFL as defensive quality control/assistant linebackers coach for Dallas in 2010.
- King spent seven seasons in the college game with stops at West Texas A&M (2008-09, 2005), Baylor (2006-07) and his alma mater, Texas–El Paso (2002-03), where he previously was a two-year starter on the defensive line

# ZAK KUHR INSIDE LINEBACKERS ASSISTANT

#### Click For Complete Online Bio

- Kuhr joined the Titans in 2020 after a season as offensive analyst at the University of Texas in 2019
- In 2022, five different players started multiple games at inside linebacker: Zach Cunningham, David Long Jr., Dylan Cole, Monty Rice and Jack
  - Gibbens. Long set career highs with 12 starts and 86 tackles, while Cole established career bests with eight starts and 51 tackles. The unit helped the Titans finish first in the NFL in rushing defense (76.9 opponent rushing yards per game).
- In 2021, the rotation at inside linebacker included Rashaan Evans, Jayon Brown, David Long Jr. and Zach Cunningham. The quartet accounted for 212 total tackles and five interceptions, including Long's career highs of 75 tackles and two interceptions.
- ➤ He spent two seasons at Texas State. In addition to coaching running backs for the Bobcats from 2017-18, he was the co-offensive coordinator in 2017 and the offensive coordinator/assistant head coach in 2018.
- > He coached running backs at Rutgers in 2016.

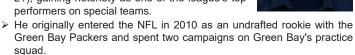


- ➤ Following the 2013 season as a graduate assistant at Old Dominion, he spent two years at James Madison, where he coached running backs in 2014 and added co-offensive coordinator to his title in 2015.
- He interned under Urban Meyer at Ohio State from 2011 to 2012 after a two-year stint as a special teams coordinator at Edward Waters College.
- > A native of Jacksonville, Fla., he attended the University of Florida.

## ANTHONY LEVINE SPECIAL TEAMS ASSISTANT

### Click For Complete Online Bio

- Levine joined the Titans in 2023 after spending the 2022 campaign working in coaching and scouting for the Baltimore Ravens.
- He spent 10 years playing for the Ravens (2012-21), gaining notoriety as one of the league's top performers on special teams.



- During his playing career, he appeared in 146 games and recorded 62 special teams stops, one forced fumble and one fumble recovery. As a defensive back/linebacker, he additionally tallied five starts, 149 tackles and two interceptions.
- In Baltimore, he earned the nickname "Co-Cap" for his status as special teams captain.
- > A native of Abbeville, La., Levine was a defensive back for four seasons at Tennessee State University (2006-09).

# LORI LOCUST DEFENSIVE QUALITY CONTROL

### Click For Complete Online Bio

- ➤ Locust joined the Titans in 2023 after four seasons (2019-22) as the assistant defensive line coach for the Tampa Bay Buccaneers.
- During her four-year tenure in Tampa Bay, the Buccaneers led the NFL in rushing defense, allowing only 92.3 yards per game. Additionally,
- the team ranked fifth in sacks (187), third in tackles for loss (348), first in quarterback hits (452) and fifth in takeaways (102). Nose tackle Vita Vea earned his first Pro Bowl selection (2021), while totaling 15 sacks between 2019 and 2022, a total that led all nose tackles. Locust joined fellow Buccaneers assistant Maral Javadifar in becoming the first women on an NFL coaching staff to win a Super Bowl (LV).
- Prior to joining Tampa Bay, Locust served as the assistant defensive line coach for the Birmingham Iron of the Alliance of American Football and served as a coaching intern with the Baltimore Ravens during their 2018 training camp.
- Locust also spent time coaching with the Lehigh Valley Steelhawks (National Arena League), Central Penn Capitals (NAL), the York Capitals (American Indoor Football), the Central Penn Piranha (semiprofessional) and her high school alma mater, Susquehanna Township (Harrisburg, Pa.) High School.
- She attended Temple University and also played football (2004-08) for the Central Penn Vipers in the Independent Women's Football League.

# CHARLES LONDON PASS GAME COORDINATOR/ QUARTERBACKS

- London re-joined the Titans in 2023 after spending the 2021 and 2022 seasons with the Atlanta Falcons as quarterbacks coach. He previously served on the Titans staff in 2011.
- In 2022, he worked with Falcons rookie quarterback Desmond Ridder, who started the final four games of the season and posted a quarterback rating of 86.4 with each game seeing a higher rating than the previous game. As an offense, the Falcons ranked 10th on third down and 14th in the red zone.
- Prior to joining the Falcons, London spent three seasons (2018-20) with the Chicago Bears as running backs coach. During his time with



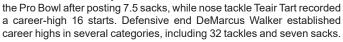


- the Bears, he worked with a trio of running backs who reached 1,000 scrimmage yards in at least one season Jordan Howard (2018), Tarik Cohen (2018) and David Montgomery (2019 and 2020). Cohen and Montgomery posted career-high rushing totals under his tutelage.
- London spent four seasons with the Houston Texans (2014-17) as running backs coach after two seasons at Penn State (2012-13) as running backs coach/recruiting coordinator.
- ➤ He entered the coaching profession as a graduate assistant (2004-05) and then running backs coach (2006) at his alma mater, Duke, followed by a stint as offensive quality control coach in Chicago (2007-09), a season as a pro scout in Philadelphia (2010) and one season with the Titans as offensive assistant/quality control coach (2011).

# CLINTON McMILLAN DEFENSIVE LINE ASSISTANT

Click For Complete Online Bio

- McMillan initially joined the Titans in 2021 as part of the NFL's Bill Walsh Coaching Fellowship.
- Working with the defensive line in 2022, he helped the Titans finish first in the NFL in rushing defense (76.9 opponent rushing yards per game). Defensive tackle Jeffery Simmons was named to



- In 2021, McMillan primarily worked with the Titans outside linebackers. The group accounted for 19 total sacks, including 12 sacks by Harold Landry III, who led the team, set a career high and ranked 10th in the NFL. Landry was named to his first career Pro Bowl.
- McMillan was a senior analyst at Florida State from 2020 until joining the Titans in 2021.
- McMillan was defensive line coach at the University of Tennessee at Martin from 2017-19 and also held the titles of defensive run game coordinator and co-special teams coordinator in his time with the Skyhawks. He coached four all-conference performers during his tenure and in 2019 helped UTM lead the conference with 25 sacks.
- ➢ He began his coaching career at Sanford Seminole High School and Winter Park High School before stints at Weber State (2012-14), Marshall (2014-16) and Ohio Dominican (2017).
- McMillan played four years at defensive tackle for the University of Florida, appearing in 48 games and helping the Gators win the 2006 national championship.

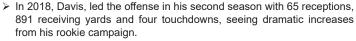
## ROB MOORE WIDE RECEIVERS

Click For Complete Online Bio

- Moore joined the Titans in 2018 with 16 years of NFL experience as a player and coach.
- In 2022, rookie wide receiver Treylon Burks ranked ninth among NFL rookies with 444 receiving yards on 33 catches. Nick Westbrooklkhine recorded a career-high 13 starts, while

Robert Woods came back from a knee injury to lead the team with 53 catches and 527 yards in his first season in Tennessee.

- ➢ In 2021, A.J. Brown posted a team-best 63 receptions, 869 receiving yards and five touchdown catches, becoming the first player in franchise annals to begin his career with at least 50 receptions and five touchdown receptions in three consecutive seasons. Nick Westbrook-Ikhine set career highs with 38 receptions, 476 receiving yards and four touchdown catches, helping to make up for significant time lost in 2021 by the receiving corps due to injuries. Brown, Julio Jones, Marcus Johnson, Cameron Batson and Racey McMath all had at least one stint on injured reserve.
- In 2020, Brown was selected to the Pro Bowl in his second year after posting 70 receptions for 1,075 yards and 11 touchdowns. Corey Davis set career highs with 984 receiving yards and five touchdowns and tied his career high with 65 catches.
- In 2019, Brown led the 2019 NFL rookie class in receiving yards (1,051), tied for the rookie lead in touchdown receptions (eight), ranked fifth among rookies in receptions (52) and ranked second among all NFL players in receiving average (20.2).

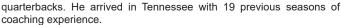


- Moore spent three seasons (2015-17) as the wide receivers coach for the Oakland Raiders and one year (2014) with the Buffalo Bills.
- During his three years in Oakland, he worked with Amari Cooper and Michael Crabtree, who totaled 435 receptions, 5,556 receiving yards and 43 touchdowns in that time.
- > During his one year in Buffalo, he worked with Sammy Watkins, who set franchise records for a rookie with 65 receptions for 982 yards.
- Moore also spent time coaching at Syracuse (2010-13), Phoenix (Ariz.) Junior College (2009) and Montclair (N.J.) High School (2002-03).
- A native of Hempstead, N.Y., Moore had a 12-year NFL career playing for the New York Jets (1990-94) and Arizona Cardinals (1995-2001).

## PAT O'HARA PASSING GAME ANALYST

Click For Complete Online Bio

- O'Hara became the passing game analyst in 2023 after serving as quarterbacks coach from 2018 through 2022.
- He arrived in Tennessee in 2018 after spending three seasons (2015-17) with the Houston Texans as an offensive assistant who helped coach quarterbacks. He arrived in Tennessee with 19



- ➤ During his time as Titans quarterbacks coach, O'Hara helped Ryan Tannehill become the franchise career leader in passer rating (100.5 through 2022) and completion percentage (66.9) and rank sixth in passing yards (12,831) and fifth in passing touchdowns (89). From the time of Tannehill's first start in a Titans uniform (Oct. 20, 2019) through the conclusion of 2022, Tannehill's 100.7 passer rating ranked fourth in the NFL behind only Aaron Rodgers (106.0), Patrick Mahomes (103.3) and Jimmy Garoppolo (100.8).
- ➤ In 2021, Tannehill placed third on the franchise's single-season passing charts in attempts (531), completions (357) and completion percentage (67.2), and he ranked fourth with 3,734 passing yards.
- ➤ In 2020, Tannehill ranked fifth in the NFL with a 106.5 passer rating, which was second in franchise history behind Tannehill's own 2019 record of 117.5. Tannehill produced top-five numbers on several other franchise single-season lists in 2020, including 40 total touchdowns (first), 3,819 passing yards (third), 33 touchdown passes (tied for second), 65.5 completion percentage (fourth) and 7.9 yards per attempt (tied for fifth).
- ➤ In 2019, Tannehill led the NFL in passer rating (117.5—fourth in NFL history) and passing average (9.6). Tannehill set franchise records in both categories in addition to the team's completion percentage benchmark (70.3).
- In 2018, quarterback Marcus Mariota set a then-franchise record with a 68.9 completion percentage. He also finished with a career-best average of 7.64 yards per attempt and a career-low eight interceptions.
- O'Hara spent 10 years coaching in the Arena Football League, including stints as a head coach for the Los Angeles Avengers (2009), Tri-Cities Fever (AF2, 2009), Orlando Predators (2010-11) and New Orleans Voo-Doo (2012-14).
- He was an offensive coordinator for the AFL's Tampa Bay Storm for three seasons (2005, 2007-08).
- A native of Santa Monica, Calif., O'Hara was a 10th round selection for the Tampa Bay Buccaneers in the 1991 NFL Draft.

# JUSTIN OUTTEN RUN GAME COORDINATOR/ RUNNING BACKS

- Outten (pronounced "OW-ten") joined the Titans coaching staff in 2023 after one season as the offensive coordinator for the Denver Broncos.
- Outten arrived in Tennessee with 17 years of coaching experience, including seven seasons in the NFI
- In 2022, the Broncos tied for fifth place in the NFL in completions of 25-plus yards, trailing only Kansas City (49), Philadelphia (38), Miami (37)





and New England (36). Outten, who called plays for the Broncos in the last two games of the season, helped the offense post 471 total yards of offense in Week 18, which was the most by the team in a single game since Jan. 3, 2016.

- Outten coached tight ends with the Green Bay Packers from 2019 through 2021, during which time the unit collectively tallied 60-plus catches and 700-plus receiving yards in each of his three seasons. During his tenure in Green Bay, six different tight ends registered at least one touchdown reception, which tied for the second-most in the NFL during that span.
- In 2020, Outten coached tight end Robert Tonyan, who recorded 52 receptions for 586 yards (11.3 avg.). Tonyan totaled 11 touchdown receptions to set the single-season franchise mark for the position and tie All-Pro Travis Kelce for the league lead among tight ends.
- Outten joined the Atlanta Falcons in 2016 as an offensive intern and then as an offensive assistant in 2017 and 2018, helping to coach the offensive line.
- In addition to his time in the NFL, Outten spent eight seasons (2008-15) coaching at Westfield High School in Houston after beginning his coaching career at his alma mater, Syracuse University (2007).
- The Doylestown, Pa., native was a three-year letterwinner at Syracuse, and over his final two seasons as a player (2005-06), he appeared in all 23 games (22 starts) at center and was named team captain as a senior.

# FRANK PIRAINO DIRECTOR OF SPORTS PERFORMANCE Click For Complete Online Bio

- Piraino joined the Titans in 2019 after serving as head strength and conditioning coach for football at Boston College, where he spent six total seasons (2013-18).
- Piraino joined head coach Steve Addazio at Boston College after spending two seasons (2011-12) as his head strength and conditioning coach at Temple and one year as the head strength and conditioning coach for football at Marshall (2010).
- He served on the strength and conditioning staff at the University of Florida for five years (2005-09), during a stretch when Florida won a pair of national championships (2006 and 2008) under head coach Urban Meyer.
- He also spent time at Notre Dame (2004), Michigan State (2003-04) and Walsh Jesuit (Cuyahoga Falls, Ohio) High School (2000-03), as well as an internship with the Cleveland Indians (2000-01).
- Piraino graduated from the University of Akron and later earned a master's degree from Michigan State.

# TOM QUINN SPECIAL TEAMS ASSISTANT

Click For Complete Online Bio

- Quinn joined the Titans in 2023 after one season on the staff at Army.
- He totaled 16 seasons (2006-21) on the staff at the New York Giants working with special teams. He first arrived in New York in 2006 as assistant special teams coach, and the following year he
  - was elevated to special teams coordinator, a position he held for 11 years (2007-17) before spending his final four seasons with the Giants (2018-21) as assistant special teams coach.
- During his Giants tenure, he worked under four different head coaches, starting with Tom Coughlin and ending with Joe Judge, and he helped the team capture two Super Bowl titles.
- Before joining the NFL coaching ranks, he served 15 seasons in college coaching, including four seasons (2002-05) at Stanford coaching special teams. He also had stints at Davidson, James Madison, Boston University, Holy Cross and San Jose State.
- A native of Pasadena, Calif., he played linebacker at Arizona from 1986 to 1990.

## TYLER ROUSE SPORTS PERFORMANCE ASSISTANT

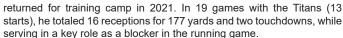
Click For Complete Online Bio

- Rouse joined the Titans in 2022 as sports performance assistant after five seasons coaching in the collegiate ranks.
- In 2021, Rouse was on the staff at Colorado State University as assistant strength and conditioning coach. He spent the previous four seasons (2017-20) with the same title at his alma mater, Boston College.
- During a four-year playing career as a running back at Boston College, Rouse appeared in 48 games and rushed for 852 yards and 12 touchdowns on 199 attempts. A three-year starter, he added 22 receptions for 284 yards and a score and also returned 24 punts for 313 yards.
- > The Baldwinsville, N.Y., native received his bachelor's degree from Boston College in 2017 and added a master's in sport administration in 2019.

## LUKE STOCKER OFFENSIVE ASSISTANT

Click For Complete Online Bio

- Stocker joined the coaching staff in 2023 following 11 years in the NFL as a player.
- As a player, Stocker was signed by the Titans as a free agent during the 2017 campaign and stayed with the club through 2018, head coach Mike Vrabel's first season in Tennessee. He also



- A fourth-round pick by the Tampa Bay Buccaneers in the 2011 NFL Draft, Stocker spent six-plus seasons with the Buccaneers until joining the Titans. He later appeared in games for the Atlanta Falcons (2019-20) and Minnesota Vikings (2021). In 142 career games, he registered 91 starts and 85 receptions for 705 yards and five touchdowns. He also participated in two playoff games with the Titans in 2017.
- The Berea, Ky., native attended the University of Tennessee (2007-10), where he tied a then-school record with 52 career games played, totaling 85 receptions for 956 yards and eight touchdowns.

# JOHN STREICHER DIRECTOR OF FOOTBALL ADMINISTRATION

- Streicher was promoted to director of football administration in 2023. He served as the coordinator of football development from 2020 to 2022 after beginning his tenure with the team as assistant to head coach Mike Vrabel from 2018 to 2019.
- Working closely with Vrabel, Streicher helped the Titans finish with four winning records and three postseason appearances in his first five seasons with the organization (2018-22). Vrabel finished the 2022 campaign ranked third in Titans/Oilers history among head coaches with 50 career wins, including postseason.
- Streicher joined the Titans in 2018 following two years (2016-17) as Texas State's director of football operations. There he managed the dayto-day operations of the program and oversaw recruiting under Bobcats head coach Everett Withers.
- From 2014-15, Streicher served on James Madison's football staff. He was promoted to the director of football operations and player personnel in 2015 after originally joining JMU as special assistant to the head coach.
- A native of Cincinnati, Ohio, Streicher went to James Madison after spending six seasons on the football staff at Ohio State.







## **MIKE SULLIVAN ASSISTANT OFFENSIVE LINE**

Click For Complete Online Bio

- > Sullivan joined the Titans in 2014 and has worked with the offensive line since that time.
- In 2022, Sullivan completed his ninth season with the team. The Titans used six starting offensive line combinations, while three members of the line recorded career highs in starts: Aaron



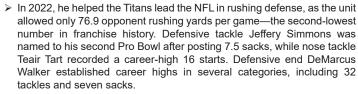
Brewer (17), Dennis Daley (15) and Nicholas Petit-Frere (16). Petit-Frere became the fourth offensive lineman in the franchise's "Titans era" (1999-present) to start at least 16 games as a rookie, and center Ben Jones was named to his first Pro Bowl.

- In 2021, injuries forced the team to use seven starting offensive line combinations, including five different starters at left tackle. The offense still managed to finish fifth in rushing (141.4 rushing yards per game). Left guard Rodger Saffold III was named to his first career Pro Bowl.
- In 2020, the Titans ranked second in rushing (168.1 yards per game) and sixth in sacks allowed (25). Henry recorded the fifth-highest singleseason rushing total in NFL history with an NFL-high 2,027 rushing yards.
- In 2019, the Titans finished third in the NFL in rushing offense with Henry leading the league in rushing yards (1,540). Rookie Nate Davis started 15 consecutive games (including playoffs) at right guard.
- ➤ He joined the Titans in 2014 after one season as offensive line coach for the Cleveland Browns (2013). He had two other stints with the Browns (2001-04 and 2007-08) and also spent four seasons (2009-12) as offensive line coach for the San Diego Chargers.
- > He has three seasons of college experience, as offensive line coach for Western Michigan (2005-06) and as a graduate assistant for his alma mater, the University of Miami (Fla.) (2000). He began his coaching career in 1997, spending five seasons coaching in Europe.
- A native of Chicago, III., Sullivan played in 48 games for the Tampa Bay Buccaneers from 1992-95.

## **TERRELL WILLIAMS** ASSISTANT HEAD COACH-DEFENSE/ **DEFENSIVE LINE**

Click For Complete Online Bio

- > Williams was promoted to assistant head coachdefense/defensive line in 2023 after spending five seasons as defensive line coach.
- > He initially joined the Titans in 2018 with 20 previous years of coaching experience, including six seasons in the NFL.



- In 2021, the Titans defensive line accounted for 22 total sacks, including nine sacks by Denico Autry, who tied his career high. Simmons was named to his first career Pro Bowl after setting career highs in several categories, including sacks (8.5).
- ▶ In 2020, Simmons became the first player in the franchise's "Titans era" (since 1999) to post at least three fumble recoveries, three sacks and five passes defensed in the same season.
- In 2018 and 2019, Williams helped Jurrell Casey earn his fourth and fifth Pro Bowl berths.
- Williams spent three seasons coaching the defensive line with the Miami Dolphins (2015-17). During that time, Cameron Wake tallied 29 sacks, the eighth-highest total by a player, and Ndamukong Suh posted 15.5 sacks, the eighth-highest number of sacks among defensive tackles.
- Williams also spent three seasons coaching the defensive line with the Oakland Raiders (2012-14).
- ➤ Williams also spent time at Texas A&M (2010-11), Purdue (2006-09), Akron (2004-05), Youngstown State (2002-03), North Carolina A&T (1999-2001) and Fort Scott Community College (1998).
- A native of Los Angeles, Calif., Williams played collegiately at East Carolina as a nose tackle.



Total 2023 draft picks by the Titans entering their first NFL training camp, including first-round offensive lineman Peter Skoronski, second-round quarterback Will Levis, third-round running back Tyjae Spears, fifth-round tight end Josh Whyle, sixth-round offensive lineman Jaelyn Duncan and seventh-round wide receiver Colton Dowell.

## **17.0**

Team-leading sacks by Denico Autry from 2021 to 2022. His eight sacks in 2022 also led the squad.

## 21.0

Career sacks by defensive tackle Jeffery Simmons, including 7.5 sacks

Interceptions from 2017 to 2022 by Titans safety Kevin Byard, who ranked first among safeties and second in the NFL in that time period behind Xavien Howard (28).

## **50**

Total wins, including playoffs, by Titans head coach Mike Vrabel, who is in his sixth season with the franchise. He passed Jack Pardee (44-35) for the third-highest win total in franchise history.

Gross punting average in 2022 by Titans rookie Ryan Stonehouse, who led the NFL in the category and broke Sammy Baugh's 82-year-old NFL record (51.4) for gross punting average in a season.

## 81

Total career touchdowns by Derrick Henry, who broke Eddie George's previous franchise record (74) in Week 8.

Players allowed on the Titans roster at the beginning of training camp, including one international exemption (TE Thomas Odukoya). The roster must be trimmed to 53 active players by Aug. 29.

## 100.7

Passer rating by Ryan Tannehill since he stepped into the Titans' starting lineup in Week 7 of the 2019 season. Among active quarterbacks, he is tied for the fourth-best mark in the NFL in that time period.

## 145

Total games played in 2022 by Titans rookies, which tied for the third-largest total in the NFL.

## 450

Receiving yards by rookie tight end Chig Okonkwo, who led all rookie tight ends in 2022 and broke Ben Troupe's franchise record (329) for receiving yards by a rookie tight end.

### 853

NFL-leading number of receptions by **DeAndre Hopkins** from 2013 through 2022. During that time he also led the league in receptions for first downs (594), ranked second in receiving yards (11,298) and ranked fourth in receiving touchdowns (71).

## 8,335

Career rushing yards by **Derrick Henry**, who passed **Chris Johnson** (7,965) in 2022 for third place on the franchise's all-time rushing list behind Eddie George (10,009) and Earl Campbell (8,574). No NFL player had more rushing yards than Henry from 2016 through 2022.



## **NISSAN STADIUM**

In 2015, the Titans and Nissan North America announced the formation of a 20-year, exclusive naming-rights partnership that

## VISSAN STADIUM

rebranded Nashville's downtown stadium as Nissan Stadium.

Nissan Stadium hosts all Titans home football games, Tennessee State University football games, the Music City Bowl, the CMA Music Festival, major concerts and numerous other events.

The procurement of naming rights to Nissan Stadium fit the automotive company's 'Fewer, Bigger, Better' marketing strategy, which has included ongoing sponsorships of NBC's 'The Voice,' the Heisman House college football program and a major advertising presence in this year's Super Bowl. Nissan is also now the official automotive partner of the Tennessee Titans.

Nissan's ever-growing footprint in Tennessee includes vehicle and powertrain manufacturing facilities in Smyrna and Decherd respectively, along with its North American headquarters in Franklin.

The Nissan Smyrna Plant began operations in 1983 and employs more than 8,400 people. In 2014, the Smyrna plant assembled more than 648,000 vehicles, making it the highest volume automotive assembly plant in North America. Nissan also has a major manufacturing presence in Canton, Miss., along with research and development groups in California, Arizona and Michigan. In total, the company employs more than 22,000 employees in the U.S.

One component of the Titans-Nissan partnership is assisting charitable organizations throughout Middle Tennessee in an array of community outreach programs. A centerpiece of this is the annual "Taste of Titans" charitable event, for which Nissan serves as presenting sponsor. During the course of a 20-year relationship, a total of more than \$1 million resulting from these annual events is anticipated to be distributed to local non-profit organizations.

Nissan Stadium is a city-owned venue that has housed the Titans since 1999. The naming rights agreement includes the opportunity for Nissan branding on the exterior of the stadium, as well as stadium signage and other unique displays inside the stadium. LP Building Products held the naming rights to the stadium from 2006 until the Nissan partnership was established in 2015.

#### Titans/Oilers all-time regular-season record by home venue:

Stadium	Seasons	W-L-T	Pct.
Jeppesen Stadium	1960-1964	25-11-0	.694
Rice Stadium	1965-1967	11-10-0	.524
Astrodome	1968-1996	113-103-2	.523
Liberty Bowl	1997	6-2-0	.750
Dudley Field (Vanderbilt Stadium)	1998	3-5-0	.375
Nissan Stadium	1999-2023	110-83-0	.570



## **TICKET INFORMATION**

Tickets for the 2023 season at Nissan Stadium are now on sale. To find out about ticket options, fans can visit <a href="mailto:TennesseeTitans.com/tickets">TennesseeTitans.com/tickets</a>, email <a href="mailto:ticketsales@titans.nfl.com">ticketsales@titans.nfl.com</a> or call (615) 565-4200. Information on season ticket memberships, single-game tickets, flex plans, group tickets, suite sales and "Fireball Fast Passes" is available.

Titans season ticket members receive the best seat locations at the best price, flexible interest-free payment plans and playoff ticket priority. Additional benefits include access to exclusive VIP events year-round, special discounts on concession items, pre-sales to Nissan Stadium events and concerts, and a unique season ticket member gift each season.

## **NISSAN STADIUM RECORD WHEN...**

The Titans at Nissan Stadium (1999-present):

	Games	Record	Pct.	
Regular Season	193	110-83	.570	
Postseason	6	2-4	.333	
Combined	199	112-87	.563	

Record When	Reg. Season	Playoffs	
September	22-17		
October	26-21		
November	25-19		
December	34-25		
January	3-1	2-4	
Thursday	5-4		
Friday	0-1		
Saturday	2-2	2-2	
Sunday	95-73	0-2	
Monday	7-3		
Tuesday	1-0		
Against own division	44-34	0-1	
Against AFC	80-64	2-4	
Against NFC	30-19		
Overtime games	7-6	1-0	
In primetime	14-12		
Temperature 80+	7-6		
Temperature <40	10-11	1-2	
Titans score 20 points	91-34	2-0	
Titans score 30 points	39-6	1-0	
Titans allow <20 points	71-14	1-2	
Titans allow <10 points	16-0		
Titans net 300 yards	81-50	1-3	
Opponents net <300 yard	ds 52-12	1-2	
Titans commit 0 turnover	s 37-12		
Titans force 2 turnovers	71-25		

## WINNING AT HOME

Since the 2016 season, the Titans have been one of the NFL's most successful teams at home. Their 36-21 record (.632) at Nissan Stadium from 2016 to 2022 tied for the league's 10th-best mark in that time period.

Highest winning percentage in home games (regular season) since 2016:

Tea	m	Wins	Losses	Ties	Win Pct
1.	Kansas City Chiefs	44	13	0	.772
2.	Green Bay Packers	42	14	1	.746
3.	Pittsburgh Steelers	39	17	1	.693
4.	Baltimore Ravens	39	18	0	.684
	Dallas Cowboys	39	18	0	.684
	New England Patriots	39	18	0	.684
	Minnesota Vikings	39	18	0	.684
8.	Buffalo Bills	38	19	0	.667
9.	Philadelphia Eagles	36	20	1	.640
10.	Tennessee Titans	36	21	0	.632
	New Orleans Saints	36	21	0	.632
	Seattle Seahawks	36	21	0	.632
	Miami Dolphins	36	21	0	.632

## TITANS/OILERS ALL-TIME RECORD

	W	L	Т
Regular Season:	470	490	6
Home	268	213	2
Road	202	277	4
As Titans (1999-present)	203	183	0
As Oilers (1960-1998)	267	307	6
Postseason:	17	23	0
Home	6	7	0
Road	11	15	0
Super Bowl (XXXIV)	0	1	0
As Titans (1999-present)	8	10	0
As Oilers (1960-1998)	9	13	0

**All-time playoff appearances by the Oilers/Titans:** 1960, 1961, 1962, 1967, 1969, 1978, 1979, 1980, 1987, 1988, 1989, 1990, 1991, 1992, 1993, 1999, 2000, 2002, 2003, 2007, 2008, 2017, 2019, 2020, 2021

**All-time division titles by the Oilers/Titans:** 1960, 1961, 1962, 1967, 1991, 1993, 2000, 2002, 2008, 2020, 2021

## WINNING IN THE AFC SOUTH

From 2017 through 2022, the Titans built the best division record in the AFC South. They had twice as many wins as losses in the division during that stretch, going 24-12 (.667) against the Colts, Texans and Jaguars.

Best division winning percentage in the AFC South from 2017–2022:

Tea	m	Wins	Losses	Ties	Win %
1.	Tennessee Titans	24	12	0	.667
2.	Indianapolis Colts	17	18	1	.486
3.	Houston Texans	17	18	1	.486
4.	Jacksonville Jaguars	13	23	0	.361

## SEVEN-POINT COMEBACKS UNDER VRABEL

**Mike Vrabel's** Titans have won seven times after trailing by at least seven points in the fourth quarter, most recently accomplishing the feat twice in 2021. Since Vrabel's tenure began in 2018, only the Green Bay Packers have had more fourth-quarter comebacks of seven or more points than the Titans.

Most victories since 2018 after trailing by seven or more points in the fourth quarter:

Tea	m	Wins	
1.	Green Bay Packers	8	
2.	Tennessee Titans	7	
	Minnesota Vikings	7	
4.	Kansas City Chiefs	6	
	Tampa Bay Buccaneers	6	
	Pittsburgh Steelers	6	
7.	New Orleans Saints	5	
	Washington Commanders	5	
	Las Vegas Raiders	5	
	New York Jets	5	
	Los Angeles Chargers	5	

Titans wins from 2018 to 2022 after trailing by seven or more points in the fourth quarter:

		Largest 4th	
Date	Opponent	Quarter Deficit	Final Score
Sept. 30, 2018	Philadelphia	10-17	26-23 (OT)
Dec. 2, 2018	N.Y. Jets	13-22	26-22
Nov. 10, 2019	Kansas City	20-29	35-32
Oct. 18, 2020	Houston	29-36	42-36 (OT)
Nov. 22, 2020	at Baltimore	13-21	30-24 (OT)
Sept. 19, 2021	at Seattle	16-30	33-30 (OT)
Oct. 18, 2021	Buffalo	24-31	34-31



## WINNING CLOSE GAMES

Since the beginning of the 2018 season, when **Mike Vrabel** began his tenure as Titans head coach, no NFL team has more wins than the Titans in games decided by three points or less. They won 16 games by three points or less from 2018 to 2022 and had a .640 winning percentage in such contests (16-9).

Most wins in games decided by three points or less, 2018-2022:

Team		W	L	Т	Win%	
1.	Tennessee Titans	16	9	0	.640	
2.	Los Angeles Chargers	15	14	0	.517	
3.	Kansas City Chiefs	13	8	0	.619	
	Pittsburgh Steelers	13	8	2	.609	
	Seattle Seahawks	13	9	0	.591	
	New Orleans Saints	13	9	0	.591	
	Baltimore Ravens	13	11	0	.542	
8.	Green Bay Packers	12	6	1	.658	
	Las Vegas Raiders	12	11	0	.522	
10.	Houston Texans	11	9	1	.548	
	Minnesota Vikings	11	9	1	.548	
	Cleveland Browns	11	10	1	.523	

## **TITANS ON LONG REST**

Since **Mike Vrabel** became the head coach of the Titans in 2018, the Titans are 5-0 following their bye. That includes a Week 7 win over the Indianapolis Colts following the Titans' bye in 2022.

Additionally, the Titans are 4-1 since 2018 on Sundays following a Thursday game the previous week.

Best winning percentage from 2018 to 2022 with nine or more rest days between games (regular season):

Tea	m	Games	Wins	Losses	Ties	Win Pct
1.	Tennessee Titans	10	9	1	0	.900
	Pittsburgh Steelers	10	9	1	0	.900
3.	Buffalo Bills	10	8	2	0	.800
	Baltimore Ravens	10	8	2	0	.800
5.	New Orleans Saints	9	7	2	0	.778
6.	Atlanta Falcons	11	8	3	0	.727
7.	Indianapolis Colts	10	7	3	0	.700
	Kansas City Chiefs	10	7	3	0	.700
	New England Patriots	10	7	3	0	.700
10.	Dallas Cowboys	12	8	4	0	.667

Note: Does not include season openers; nine-day rest period does not include game days

## **GAMES PLAYED AND STARTED BY ROOKIES**

In 2022, a total of 16 Titans rookies combined to record 145 games played, which tied for the third-highest total in the NFL. Only the Chicago Bears (202) and Kansas City Chiefs (154) had more combined games played by rookies than the Titans.

Cornerback Roger McCreary, tight end Chig Okonkwo and punter Ryan Stonehouse were the three Titans rookies who participated in all 17 games. The rest of the Titans' list included right tackle Nicholas Petit-Frere (16 games), running back Hassan Haskins (15), cornerback Tre Avery (14), wide receiver Treylon Burks (11), quarterback Malik Willis (eight), defensive back Josh Thompson (six), running back Julius Chestnut (six), defensive end Sam Okuayinonu (six), linebacker Jack Gibbens (five), wide receiver Kyle Philips (four), kicker Caleb Shudak (one), defensive lineman Jayden Peevy (one) and offensive lineman Xavier Newman (one).

#### Most total games played by rookies in 2022:

Tea	m	Games Played	
1.	Chicago Bears	202	
2.	Kansas City Chiefs	154	
3.	Tennessee Titans	145	
	Dallas Cowboys	145	
5.	Indianapolis Colts	142	
	Cleveland Browns	142	
7.	Tampa Bay Buccaneers	140	
8.	Houston Texans	138	
9.	Green Bay Packers	133	
	Los Angeles Chargers	133	

The Titans also had 56 total games started by their rookie class in 2022. That ranked sixth in the NFL. McCreary led the way as the team's only rookie with starts in all 17 games.

#### Most total starts by rookies in 2022:

Tea	m	Games Started	
1.	Houston Texans	81	
2.	Seattle Seahawks	70	
3.	Chicago Bears	68	
4.	New York Giants	65	
5.	Kansas City Chiefs	61	
6.	Tennessee Titans	56	
7.	Detroit Lions	52	
8.	Jacksonville Jaguars	49	
9.	Green Bay Packers	48	
10.	Tampa Bay Buccaneers	43	

Within the franchise's "Titans era" (1999 to present), the 145 games played by rookies and the 56 total starts by rookies each ranked second. The 2004 Titans rookie class played in a total of 176 games to set the benchmark for the era, while the 2005 team's 60 starts by rookies still stands as the high.

#### Most total games played in a season by Titans rookies, 1999-2022:

Sea	son	Games Played
1.	2004	176
2.	2022	145
3.	2005	139
4.	2000	136
5.	2002	132
6.	2012	130
7.	2015	128
8.	2006	114
9.	2016	113
10.	2011	109

#### Most total starts in a season by Titans rookies, 1999-2022:

Team		Games Started
1.	2005	60
2.	2022	56
3.	2004	50
4.	2017	42
5.	2015	39
	2011	39
7.	2016	38
8.	2014	35
9.	2019	34
10.	2002	33

## **MOST PLAYERS FROM 2021-22**

In each of the 2021 and 2022 seasons, the Titans led the NFL in the total number of players who played in at least one game. Over that time, the Titans had 137 different players take the field. The next-closest team was the Chicago Bears with 133 total players used.

In 2022, the Titans led the NFL with 86 players who participated in a game, including a league-high 40 players who played on defense and a league-high 74 players who played on special teams. Their 36 different offensive players ranked sixth.

During the 2021 regular season, a total of 91 players appeared in at least one game for the Titans. It was the most in NFL history outside of the 1987 strike season that included replacement players.

#### Most total players used in 2022:

Tea	m	Players	
1.	Tennessee Titans	86	
2.	Arizona Cardinals	84	
3.	Denver Broncos	81	
4.	Los Angeles Rams	80	
5.	Chicago Bears	78	
	New York Giants	78	
7.	Baltimore Ravens	76	
	Detroit Lions	76	
9.	New Orleans Saints	75	
10.	Houston Texans	74	

### Most total players used from 2021 to 2022:

Tea	m	Players	
1.	Tennessee Titans	137	
2.	Chicago Bears	133	
3.	Las Vegas Raiders	122	
4.	Houston Texans	120	
	New York Giants	120	
6.	New York Jets	118	
7.	Detroit Lions	116	
	New Orleans Saints	116	
9.	Arizona Cardinals	115	
	Cleveland Browns	115	

Most players used in a single NFL season (does not include 1987 strike season):

Tea	m	Season	Players	
1.	Tennessee Titans	2021	91	
2.	New York Jets	2021	87	
3.	Tennessee Titans	2022	86	
4.	Houston Texans	2021	85	
	Detroit Lions	2021	85	
	New Orleans Saints	2021	85	
7.	Arizona Cardinals	2022	84	
	San Francisco 49ers	2020	84	
	Miami Dolphins	2019	84	
10.	Washington Commanders	2021	82	

## **LEAST PENALIZED TEAMS FROM 2018-2022**

Under head coach **Mike Vrabel**, who was named to his current post in 2018, the Titans have been one of the NFL's least penalized teams. They have been called for 481 penalties during that time, which ranks 10th in the league.

In 2018, the Titans were called for only 82 penalties, leading the NFL and setting a team record for the lowest number in a 16-game season (since 1978, excluding strike-shortened 1982 and 1987 seasons). They received no more than four penalties in nine of their 16 games. The previous franchise record for fewest penalties in a 16-game season was 84 by the 1983 Oilers.

#### Fewest total penalties from 2018-2022:

Tea	m	Penalties
1.	Los Angeles Rams	437
2.	Cincinnati Bengals	443
3.	New England Patriots	448
4.	Green Bay Packers	450
5.	Indianapolis Colts	458
6.	Atlanta Falcons	463
7.	Minnesota Vikings	469
8.	Chicago Bears	474
9.	New York Giants	479
10.	Tennessee Titans	481

## RED ZONE SUCCESS, 2019-2022

During the past four seasons, the Titans have fielded one of the NFL's most efficient offenses in the red zone. From 2019 to 2022, they had 148 touchdowns in 212 possessions inside their opponent's 20-yard line.

During the 2019 campaign alone, they scored touchdowns on 75.6 percent (34 of 45) of their drives inside the opponent's 20-yard line to lead the league. That was the third-best figure in the NFL since 1991 and the highest since the 2013 Denver Broncos (76.1 percent).

In 2022, the Titans ranked sixth in the NFL with a red-zone efficiency of 64.3 percent. They scored 27 touchdowns on 42 drives inside the 20.

## Top red zone offenses (touchdown percentage) from 2019–2022:

Tea	m	RZ Drives	Touchdowns	TD Pct.
1.	Tennessee Titans	212	148	69.8%
2.	Philadelphia Eagles	220	142	64.5%
3.	Minnesota Vikings	232	149	64.2%
4.	Green Bay Packers	234	149	63.7%
5.	Tampa Bay Buccanee	rs 233	148	63.5%
6.	Seattle Seahawks	219	136	62.1%
7.	Kansas City Chiefs	249	154	61.8%
8.	Cleveland Browns	209	129	61.7%
9.	New Orleans Saints	229	141	61.6%
10.	Buffalo Bills	247	150	60.7%

#### Top red zone offenses (touchdown percentage) in 2022:

Tea	m	<b>RZ Drives</b>	Touchdowns	TD Pct.	
1.	Dallas Cowboys	56	40	71.4%	
2.	Kansas City Chiefs	72	50	69.4%	
3.	Philadelphia Eagles	59	40	67.8%	
4.	Detroit Lions	68	45	66.2%	
5.	Cincinnati Bengals	57	37	64.9%	
6.	Tennessee Titans	42	27	64.3%	
7.	New York Giants	49	31	63.3%	
8.	Minnesota Vikings	64	40	62.5%	
9.	Buffalo Bills	58	35	60.3%	
10	Miami Dolphins	50	30	60.0%	

## **GOAL-TO-GO SINCE 2019**

From 2019 through 2022, the Titans were the most efficient NFL team in scoring in goal-to-go situations. Over that time period, they reached the end zone 97 times in 107 total goal-to-go possessions (90.7 percent).

In 2022, they led the NFL in the category for the fourth consecutive season, crossing the goal line 15 times in 16 opportunities for a rate of 93.8 percent.

Since 2000, the Titans own the best two single-season goal-to-go percentages in the NFL. The 2020 squad established the best mark in that period with a 94.1 percentage (32 of 34), followed by their 2022 effort.

#### Best goal-to-go touchdown efficiency from 2019-2022:

Tea	m	Poss	TD	Pct	
1.	Tennessee Titans	107	97	90.7%	
2.	Seattle Seahawks	99	79	79.8%	
3.	Philadelphia Eagles	134	105	78.4%	
4.	New York Giants	85	66	77.6%	
5.	Tampa Bay Buccaneers	150	115	76.7%	
6.	Kansas City Chiefs	148	113	76.4%	
7.	Detroit Lions	118	90	76.3%	
8.	Dallas Cowboys	112	85	75.9%	
9.	Los Angeles Rams	129	97	75.2%	
10.	Green Bay Packers	128	96	75.0%	
	Cleveland Browns	116	87	75.0%	

## **20-YARD RECEPTIONS BY ROOKIES**

Titans rookies accounted for 18 total receptions of 20-plus yards in 2022. The team's rookie class ranked third in the NFL in 20-yard catches behind only the Pittsburgh Steelers (20) and New Orleans Saints (19).

Wide receiver **Treylon Burks** led the Titans with eight receptions of at least 20 yards, which tied for sixth place among all NFL rookies. Tight end **Chig Okonkwo** tied for ninth place in the league among rookies with seven such catches. Additionally, wide receiver **Kyle Philips** (two) and running back **Julius Chestnut** (one) contributed receptions of 20-plus yards to the Titans offense.

## Receptions of 20-plus yards by rookies:

	F	Rookie Receptions	
Roc	kie Class	of 20+ Yards	
1.	Pittsburgh Steelers	20	
2.	New Orleans Saints	19	
3.	Tennessee Titans	18	
4.	Green Bay Packers	17	
5.	New York Jets	15	
6.	Atlanta Falcons	14	
7.	Indianapolis Colts	12	
8.	Washington Commanders	11	
9.	Denver Broncos	8	
10.	(four tied)	5	



## **TOP RUSHING OFFENSES SINCE 2020**

From 2020 through 2022, the Titans were one of the NFL's most productive rushing offenses. Their 144.5 rushing yards per game ranked fourth in the NFL behind only the Baltimore Ravens (165.4), Cleveland Browns (146.7) and Philadelphia Eagles (145.0).

In 2021, the Titans finished with the fifth-ranked rushing offense (141.4 yards per game). That followed a 2020 campaign in which they ranked second in rushing (168.1).

## NFL's top-ranked <u>rushing offenses</u> from 2020 to 2022 (yards per game):

Tea	m	Rush Yards Per Game
1.	Baltimore Ravens	165.4
2.	Cleveland Browns	146.7
3.	Philadelphia Eagles	145.0
4.	Tennessee Titans	144.5
5.	Chicago Bears	133.6
6.	San Francisco 49ers	128.3
7.	Indianapolis Colts	128.0
8.	New England Patriots	s 126.2
9.	Buffalo Bills	125.8
10.	New Orleans Saints	124.8

## **TOUCHDOWNS SINCE 2019**

Since the beginning of the 2019 season, the Titans rank near the top of the NFL in total touchdowns scored. That includes a 2020 campaign in which the team finished with 62 total touchdowns, which ranked second in the NFL and second all-time for the franchise (66 in 1961).

#### Most total touchdowns from 2019 to 2022:

Tea	m	<b>Total Touchdowns</b>
1.	Kansas City Chiefs	225
2.	Dallas Cowboys	210
3.	Tampa Bay Buccaneers	208
4.	Green Bay Packers	206
5.	Buffalo Bills	205
6.	San Francisco 49ers	204
7.	Minnesota Vikings	200
8.	Tennessee Titans	199
9.	Seattle Seahawks	197
	Philadelphia Eagles	197



## **RUSHING DEFENSE SINCE 2021**

Since the beginning of the 2021 season, the Titans have had one of the NFL's stingiest defenses against the run.

In 2022, the Titans led the NFL in rushing defense for the first time since 2003. They allowed only 1,307 total rushing yards in 17 games for a league-best average of 76.9 yards per contest.

In 2021, the Titans placed second in the NFL in rushing defense. Their opponents rushed for an average of 84.6 yards per contest. Only the Baltimore Ravens (84.5) defense allowed fewer yards on the ground.

From 2021 through 2022, the Titans allowed a total of two individual 100-yard rushers—one each season. In 2021, they did not allow a 100-yard individual rushing performance after Jacksonville's **James Robinson** had 149 rushing yards in Week 5 (Oct. 10). In 2022, the New York Giants' **Saquon Barkley** opened the campaign with 164 rushing yards against the Titans, marking the first and only 100-yard game of the season by a Titans opponent.

## Top rushing defenses in 2022 (yards per game):

Tear	n	Opp Rush Yards	Per Game
1.	Tennessee Titans	1,307	76.9
2.	San Francisco 49ers	1,321	77.7
3.	Baltimore Ravens	1,566	92.1
4.	Miami Dolphins	1,751	103.0
5.	Buffalo Bills	1,673	104.6
6.	New England Patriots	1,793	105.5
7.	Cincinnati Bengals	1,706	106.6
8.	Kansas City Chiefs	1,823	107.2
9.	Pittsburgh Steelers	1,838	108.1
10.	Denver Broncos	1,866	109.8

### Top rushing defenses from 2021 to 2022 (yards per game):

Tea	m	Opp Rush Yards	Per Game
1.	Tennessee Titans	2,745	80.7
2.	Baltimore Ravens	3,002	88.3
3.	San Francisco 49ers	3,081	90.6
4.	Cincinnati Bengals	3,448	104.5
5.	Miami Dolphins	3,618	106.4
6.	Tampa Bay Buccaneers	3,625	106.6
7.	Buffalo Bills	3,539	107.2
8.	Washington Commander	s 3,701	108.9
9.	Los Angeles Rams	3,710	109.1
10.	Denver Broncos	3,758	110.5

## **BEST RUSHING DEFENSES IN TEAM HISTORY**

Over the past two seasons, the Titans fielded two of the top rushing defenses in team history. In 2022, their average of only 76.9 opponent rushing yards per game not only led the league but also ranked second in Titans/Oilers annals. Only the 1960 inaugural Oilers squad allowed fewer rushing yards per game (73.4).

The 2021 Titans defense allowed 84.6 rushing yards per game, which now stands as the fifth-best number in Titans/Oilers history.

Top rushing defenses in franchise history (opponent rushing yards per game):

							Rushing Yards
Season		Games	Att	Yards	Avg	TD	Allowed/Game
1.	1960	14	438	1,027	2.34	6	73.4
2.	2022	17	390	1,307	3.35	9	76.9
3.	1993	16	369	1,273	3.45	9	79.6
4.	2003	16	342	1,295	3.79	10	80.9
5.	2021	17	368	1,438	3.91	14	84.6
6.	1996	16	397	1,385	3.49	5	86.6
7.	2000	16	387	1,390	3.59	7	86.9
8.	2016	16	356	1,413	3.97	10	88.3
9.	2017	16	398	1,420	3.57	5	88.8
10.	2002	16	372	1,424	3.83	7	89.0



The Titans kept 14 opponents under 100 rushing yards as a team in each of the 2021 and 2022 seasons—tying for the most in franchise history. Prior to 2021, when the schedule was changed to a 17-game format, the franchise high for games in a season in which the Titans/Oilers held opponents under the 100-yard rushing mark was 12 games in 1996, 2002 and 2003.

Most Titans/Oilers games in a season without allowing 100 opponent rushing yards:

Sea	ison	Games	
1.	2022	14	
	2021	14	
3.	1996	12	
	2002	12	
	2003	12	
6.	(five tied)	11	

## **THIRD-DOWN DEFENSE SINCE 2021**

The Titans have fielded one of the NFL's best third-down defenses since the start of the 2021 season.

The Titans placed third in third-down defense in 2022. Opponents converted 77 of 225 attempts for a rate of 34.2 percent. Only the Washington Commanders (31.9) and Denver Broncos (34.1) were better.

They concluded 2021 ranked sixth on third down, allowing opponents to convert on 77 of their 210 chances for a rate of 36.7 percent. Over the final month of the 2021 campaign (Weeks 15-18), the Titans ranked third in the NFL by allowing opponents to convert only 28.6 percent on third down (12 of 42).

Opponents Third-Down...

87

85

37.7%

37.9%

## Top third-down defenses in 2022:

Dallas Cowboys

10. Indianapolis Colts

		opponente rima zomim						
Tea	m	Att	Conv	Pct				
1.	Washington Commanders	210	67	31.9%				
2.	Denver Broncos	220	75	34.1%				
3.	Tennessee Titans	225	77	34.2%				
4.	Baltimore Ravens	209	73	34.9%				
5.	New York Giants	205	72	35.1%				
6.	Tampa Bay Buccaneers	236	87	36.9%				
7.	Buffalo Bills	208	78	37.5%				
8.	Green Bay Packers	194	73	37.6%				

224

## Top third-down defenses from 2021 to 2022:

		Opponents Third-Down					
Team		Att	Conv	Pct			
1.	Buffalo Bills	422	144	34.1%			
2.	Baltimore Ravens	410	143	34.9%			
3.	Tennessee Titans	435	154	35.4%			
4.	Dallas Cowboys	454	163	35.9%			
5.	Minnesota Vikings	429	160	37.3%			
6.	New York Giants	431	162	37.6%			
7.	Tampa Bay Buccaneers	462	174	37.7%			
8.	Pittsburgh Steelers	448	171	38.2%			
9.	New England Patriots	452	174	38.5%			
10.	Indianapolis Colts	434	170	39.2%			
	Kansas City Chiefs	421	165	39.2%			

## WHERE THE TITANS RANKED IN 2022

### 2022 OFFENSIVE STATISTICS AND NFL RANKING

OFFENSIVE STATS	STAT (RANK)
Yards / Game	296.8 (30)
Yards / Play	5.09 (24)
Rushing Yards / Game	125.4 (13)
Rushing Yards / Play	4.38 (16)
Passing Yards / Game	171.4 (30)
Passing Yards / Play	6.39 (19)
Interception Rate	2.41% (16)
Sacks / Pass Attempt	10.75% (29)
First Downs / Game	16.3 (31t)
Punt Return Avg	8.4 (19)
Kickoff Return Avg	21.4 (22)
Field Goals Made	83.33% (19t)
3rd Down Pct	36.53% (23)
4th Down Pct	52.94% (13)
Red Zone Pct	64.29% (6)
Goal to Go%	93.75% (1)
Avg Time of Possession	29:16 (26)
Points / Game	17.5 (28)
Turnover Ratio	-3 (22t)


## 2022 DEFENSIVE STATISTICS AND NFL RANKING

DEFENSIVE STATS	STAT (RANK)
Yards / Game	351.6 (23)
Yards / Play	5.43 (19)
Rushing Yards / Game	76.9 (1)
Rushing Yards / Play	3.35 (1)
Passing Yards / Game	274.8 (32)
Passing Yards / Play	6.96 (25)
Interception Rate	2.09% (21)
Sacks / Pass Attempt	5.81% (28)
First Downs / Game	19.9 (20)
Punt Return Avg	10.8 (28)
Kickoff Return Avg	20.3 (4)
3rd Down Pct	34.22% (3)
4th Down Pct	73.08% (32)
Red Zone Pct	55.10% (15)
Goal to Go%	79.17% (26)
Points / Game	21.1 (13t)
Point Differential / Game	-3.6 (26)
Yard Differential / Game	-54.9 (29)

## **2022 INDIVIDUAL NFL RANKINGS**

(qualifiers only, where applicable)

Category	Player	Stat	NFL Rank	
Passer Rating	Ryan Tannehill	94.6	11	
Passing Yards	Ryan Tannehill	2,536	22	
Passing TDs	Ryan Tannehill	13	26	
Rushing Yards	Derrick Henry	1,538	2	
<b>Rushing Average</b>	Derrick Henry	4.41	27	
Rushing TDs	Derrick Henry	13	2t	
Receptions	Robert Woods	53	68t	
Receiving Yards	Robert Woods	527	77	
Receiving TDs	Dontrell Hilliard	4	46t	
Sacks	Denico Autry	8.0	30t	
Interceptions	Kevin Byard	4	11t	



# TENNESSEE TITANS OFFENSIVE AND DEFENSIVE STATS, 1999–2022 (REGULAR SEASON) 1999–2022 TITANS - OFFENSE

OFFENSE	2022	2021	2020	2019	2018	2017	2016	2015	1999 2014	2013	2012	2011	<u>-NSE</u>   2010	2009	2008	2007	2006	2005	2004	2003	2002	2001	2000	1999
GAMES (Won-Lost)	7-10	12-5	11-5	9-7	9-7	9-7	9-7	3-13	2-14	7-9	6-10	9-7	6-10	8-8	13-3	10-6	8-8	4-12	5-11	12-4	11-5	7-9	13-3	13-3
FIRST DOWNS	277	362	381	317	289	290	322	298	258	311	260	281	252	288	268	306	261	279	308	310	312	288	299	294
Rushing	104	134	142	104	106	97	115	66	75	103	70	71	73	115	108	118	105	72	85	84	112	87	107	109
Passing	153	194	203	177	156	157	175	195	159	172	166	185	155	154	143	171	133	191	200	211	182	179	167	167
Penalty	20	34	36	36	27	36	32	37	24	36	24	25	24	19	17	17	23	16	23	15	18	22	25	18
YDS GAINED (tot)	5,045	5,822	6,343	5,805	4,998	5,024	5,728	4,988	4,859	5,390	5,010	5,361	4,834	5,623	5,018	4,987	4,810	5,122	5,487	5,501	5,272	5,352	5,350	5,296
Avg per Game	296.8	342.5	396.4	362.8	312.4	314.0	358.0	311.8	303.7	336.9	313.1	335.1	302.1	351.4	313.6	311.7	300.6	320.1	342.9	343.8	329.5	334.5	334.4	331.0
RUSHING (net)	2,131	2,404	2,690	2,223	2,023	1,833	2,187	1,485	1,447	1,894	1,687	1,438	1,727	2,592	2,199	2,109	2,214	1,525	1,871	1,623	1,952	1,794	2,085	1,811
Avg per Game	125.4	141.4	168.1	138.9	126.4	114.6	136.7	92.8	90.4	118.4	105.4	89.9	107.9	162.0	137.4	131.8	138.4	95.3	116.9	101.4	122.0	112.1	130.3	113.2
Rushes	487	551	521	445	454	443	476	371	356	462	378	376	406	499	508	543	469	397	420	486	511	468	546	459
Yards per Rush	4.4	4.4	5.2	5.0	4.5	4.1	4.6	4.0	4.1	4.1	4.5	3.8	4.3	5.2	4.3	3.9	4.7	3.8	4.5	3.3	3.8	3.8	3.8	3.9
PASSING (net)	2,914	3,418	3,653	3,582	2,975	3,191	3,541	3,503	3,412	3,496	3,323	3,923	3,107	3,031	2,819	2,878	2,596	3,597	3,616	3,878	3,320	3,558	3,265	3,485
Avg per Game	171.4	201.1	228.3	223.9	185.9	199.4	221.3	218.9	213.3	218.5	207.7	245.2	194.2	189.4	176.2	179.9	162.3	224.8	226.0	242.4	207.5	222.4	204.1	217.8
Passes Att.	456	535	485	448	437	496	504	551	513	533	540	584	474	476	453	464	447	594	589	502	500	515	462	527
Completed	285	359	316	297	293	306	307	342	299	328	318	353	273	271	265	288	226	358	356	315	306	307	286	304
Pct Completed	62.5	67.1	65.2 3,826	66.3 3,956	67.0 3,255	61.7 3,394	60.9 3,720	62.1 3,893	58.3 3,738	61.5 3,710	58.9 3,577	60.4 4.113	57.6 3,278	56.9	58.5 2,902	62.1 3,077	50.6 2,748	60.3 3,797	60.4 3,933	62.7 4,031	61.2 3,441	59.6 3,867	61.9	57.7 3,622
Yards Gained Sacked	3,227 49	3,745 47	25	56	47	35	28	54	50	3,710	39	4,113 24	27	3,104 15	12	30	29	31	44	25	21	43	3,430 28	25
Yards Lost	313	327	173	374	280	203	179	390	326	214	254	190	171	73	83	199	152	200	317	153	121	309	165	137
Had intercepted	11	14	7	8	12	17	11	17	16	16	16	14	15	15	9	17	19	14	19	9	15	17	16	13
Yards Opp Ret	179	252	81	204	219	262	203	263	214	132	260	167	120	121	88	116	250	293	306	264	179	163	236	227
Opp TDs on Int	1	0	0	0	1	2	3	3	1	1	4	3	1	0	0	0	2	4	2	3	2	2	3	2
PUNTS	90	58	50	78	75	75	77	88	89	79	83	86	77	69	87	73	88	78	79	71	66	85	76	90
Avg Yards	53.1	44.3	45.1	47.1	46.4	49.7	44.2	47.4	46.3	42.9	46.4	43.6	42.9	43.4	42.8	41.9	42.7	43.2	42.9	43.9	41.3	42.0	40.8	42.5
PUNT RETURNS	36	30	23	22	27	36	30	38	30	31	31	47	27	33	34	42	37	45	40	37	28	36	53	40
Avg Return	8.4	9.8	9.0	7.7	8.8	8.5	7.9	8.1	6.9	7.7	15.3	10.4	12.2	6.7	9.7	8.7	12.6	9.3	4.3	11.6	7.8	7.8	12.7	9.0
Returned for TD	0	0	0	0	0	0	0	0	0	0	3	1	1	0	0	0	3	1	0	1	0	0	1	1
KICKOFF RETURNS	37	40	38	30	23	28	33	33	48	44	63	32	64	69	52	52	79	70	79	68	50	71	47	56
Avg Return	21.4	19.5	20.2	21.3	32.0	22.1	19.1	20.6	23.4	24.9	23.6	26.0	24.3	20.5	25.4	21.1	23.2	24.2	19.7	19.1	19.6	19.9	26.1	18.6
Returned for TD	0	0	1	0	1	0	0	0	0	0	1	1	1	0	0	0	0	0	0	0	0	1	0	0
PENALTIES	111	103	86	99	82	85	110	93	111	101	106	104	128	98	108	101	94	125	110	110	112	119	107	114
Yards Penalized	956	973	783	932	727	785	1,012	779	961	900	847	960	1,040	821	855	773	803	1,002	923	887	891	1,025	870	1,069
FUMBLES BY	23	25	15	21	18	10	17	25	23	27	21	17	22	27	18	32	29	27	33	24	20	18	24	17
Fumbles Lost	12	11	5	9	6	8	7	16	10	9	12	8	14	16	8	17	7	12	12	12	10	11	14	9
Opp Fumbles	19	21	21	16	14	23 9	12	16 8	7 4	24	15	20	25	20 7	28	26	19	20	22	21	22	21	39	39
Opp Fum Lost POSS. TIME (avg)	6 <b>29:16</b>	6 <b>32:40</b>	8 28:28	9 <b>28:31</b>	6 <b>29:28</b>	29:51	6 <b>30:32</b>	29:25	27:31	12 <b>30:00</b>	5 <b>27:18</b>	12 <b>27:52</b>	8 <b>25:54</b>	28:27	11 <b>29:09</b>	12 <b>31:38</b>	11 27:17	11 31:13	12 <b>31:40</b>	13 <b>32:52</b>	11 32:47	11 <b>31:29</b>	13 <b>33:48</b>	24 31:30
TOUCHDOWNS	34	49	62	54	34	33	46	37	28	41	36	34	40	39	41	28	36	33	41	48	42	39	38	46
TOOGTIDOWNO	37	73	02		37	55	70	31				37												
Rushing	16	23	26	21	15	18	16	10	6	16	10	8	13	19	74	1/			12	11	16	12	14	
Rushing Passing	16 16	23 22	26 33	21 29	15 16	18 14	16 29	10 25	6 20	16 22	10 17	8 22	13 24	19 16	24 13	17 9	15 13	8 20	12 27	11 30	16 22	12 23	14 18	19 23
Rushing Passing Returns	16 16 2	23 22 4	26 33 3	21 29 4	15 16 3	18 14 1	16 29 1	10 25 2	6 20 2	16 22 3	10 17 9	8 22 4	13 24 3	19 16 4	13 4	17 9 2	13	8 20 5	12 27 2	11 30 7	16 22 4	12 23 4	14 18 6	23 4
Passing	16	22	33	29	16	14	29	25	20	22	17	22	24	16	13	9	13	20	27	30	22	23	18	23
Passing Returns	16 2 <b>32/33</b>	22 4	33 3	29 4	16 3	14 1	29 1	25 2	20 2	22 3	17 9	22 4	24 3	16 4	13 4	9 2	13 8	20 5	27 2	30 7	22 4	23 4	18 6	23 4
Passing Returns EXTRA-PT KICKS 2-PT CONVERSIONS FIELD GOALS/FGA	16 2 <b>32/33</b>	22 4 <b>43/47</b>	33 3 <b>51/53</b>	29 4 <b>50/52</b>	16 3 <b>28/31</b>	14 1 31/33	29 1 <b>39/41</b>	25 2 <b>29/31</b>	20 2 27/27 0/1 19/22	22 3 <b>41/41</b>	17 9 <b>35/35</b>	22 4 <b>34/34</b>	24 3 <b>38/38</b>	16 4 <b>37/37</b>	13 4 <b>40/40</b>	9 2 <b>28/28</b>	13 8 <b>32/32</b>	20 5 <b>30/32</b>	27 2 <b>39/39</b> 1/2 19/27	30 7 <b>43/44</b>	22 4 <b>36/36</b>	23 4 <b>34/35</b>	18 6 <b>37/38</b>	23 4 <b>43/43</b>
Passing Returns  EXTRA-PT KICKS  2-PT CONVERSIONS FIELD GOALS/FGA POINTS SCORED	16 2 32/33 1/1 20/24 298	22 4 43/47 2/2 26/32 419	33 3 51/53 4/7 20/28 491	29 4 <b>50/52</b> 1/2 8/18 402	16 3 28/31 0/1 26/30 310	14 1 31/33 0/0 35/42 334	29 1 39/41 0/5 22/24 381	25 2 29/31 3/5 14/16 299	20 2 27/27 0/1 19/22 254	22 3 41/41 0/0 25/29 362	17 9 35/35 1/1 25/31 330	22 4 34/34 0/0 29/32 325	24 3 38/38 1/2 24/26 356	16 4 37/37 1/2 27/32 354	13 4 40/40 1/1 29/33 375	9 2 28/28 0/0 35/39 301	13 8 32/32 3/3 22/28 324	20 5 <b>30/32</b> <b>0/1</b> 23/29 299	27 2 39/39 1/2 19/27 344	30 7 <b>43/44</b> 3/4 32/37 435	22 4 36/36 2/6 25/31 367	23 4 34/35 3/4 20/28 336	18 6 37/38 0/0 27/33 346	23 4 43/43 1/3 21/25 392
Passing Returns EXTRA-PT KICKS 2-PT CONVERSIONS FIELD GOALS/FGA	16 2 32/33 1/1 20/24	22 4 43/47 2/2 26/32	33 3 51/53 4/7 20/28	29 4 <b>50/52</b> 1/2 8/18	16 3 28/31 0/1 26/30	14 1 31/33 0/0 35/42	29 1 <b>39/41</b> <b>0/5</b> <b>22/24</b>	25 2 29/31 3/5 14/16	20 2 27/27 0/1 19/22	22 3 41/41 0/0 25/29	17 9 35/35 1/1 25/31	22 4 34/34 0/0 29/32	24 3 38/38 1/2 24/26	16 4 37/37 1/2 27/32	13 4 <b>40/40</b> 1/1 29/33	9 2 28/28 0/0 35/39	13 8 <b>32/32</b> <b>3/3</b> <b>22/28</b>	20 5 <b>30/32</b> <b>0/1</b> <b>23/29</b>	27 2 <b>39/39</b> 1/2 19/27	30 7 <b>43/44</b> 3/4 32/37	22 4 36/36 2/6 25/31	23 4 34/35 3/4 20/28	18 6 <b>37/38</b> <b>0/0</b> <b>27/33</b>	23 4 <b>43/43</b> 1/3 21/25
Passing Returns EXTRA-PT KICKS 2-PT CONVERSIONS FIELD GOALS/FGA POINTS SCORED	16 2 32/33 1/1 20/24 298	22 4 43/47 2/2 26/32 419	33 3 51/53 4/7 20/28 491	29 4 <b>50/52</b> 1/2 8/18 402	16 3 28/31 0/1 26/30 310	14 1 31/33 0/0 35/42 334	29 1 39/41 0/5 22/24 381	25 2 29/31 3/5 14/16 299	20 2 27/27 0/1 19/22 254 -10	22 3 41/41 0/0 25/29 362 0	17 9 35/35 1/1 25/31 330 -4	22 4 34/34 0/0 29/32 325 +1	24 3 38/38 1/2 24/26 356 -4	16 4 37/37 1/2 27/32 354	13 4 40/40 1/1 29/33 375	9 2 28/28 0/0 35/39 301	13 8 32/32 3/3 22/28 324	20 5 <b>30/32</b> <b>0/1</b> 23/29 299	27 2 39/39 1/2 19/27 344	30 7 <b>43/44</b> 3/4 32/37 435	22 4 36/36 2/6 25/31 367	23 4 34/35 3/4 20/28 336	18 6 37/38 0/0 27/33 346	23 4 43/43 1/3 21/25 392
Passing Returns EXTRA-PT KICKS 2-PT CONVERSIONS FIELD GOALS/FGA POINTS SCORED TURNOVER DIFF.	16 2 32/33 1/1 20/24 298 -3	22 4 43/47 2/2 26/32 419 -3	33 3 51/53 4/7 20/28 491 +11	29 4 <b>50/52</b> 1/2 8/18 402 +6	16 3 28/31 0/1 26/30 310 -1	14 1 31/33 0/0 35/42 334 -4	29 1 39/41 0/5 22/24 381 0	25 2 29/31 3/5 14/16 299 -14	20 2 27/27 0/1 19/22 254 -10	22 3 41/41 0/0 25/29 362 0	17 9 35/35 1/1 25/31 330 -4	22 4 34/34 0/0 29/32 325 +1	24 3 38/38 1/2 24/26 356 -4	16 4 37/37 1/2 27/32 354 -4	13 4 40/40 1/1 29/33 375 +14	9 2 28/28 0/0 35/39 301 0	13 8 32/32 3/3 22/28 324 +2	20 5 30/32 0/1 23/29 299 -6	27 2 39/39 1/2 19/27 344 -1	30 7 43/44 3/4 32/37 435 +13	22 4 36/36 2/6 25/31 367 +4	23 4 34/35 3/4 20/28 336 -4	18 6 37/38 0/0 27/33 346 0	23 4 43/43 1/3 21/25 392 +19
Passing Returns EXTRA-PT KICKS 2-PT CONVERSIONS FIELD GOALS/FGA POINTS SCORED TURNOVER DIFF.	16 2 32/33 1/1 20/24 298 -3	22 4 43/47 2/2 26/32 419 -3	33 3 51/53 4/7 20/28 491 +11	29 4 50/52 1/2 8/18 402 +6	16 3 28/31 0/1 26/30 310 -1	14 1 31/33 0/0 35/42 334 -4	29 1 39/41 0/5 22/24 381 0	25 2 29/31 3/5 14/16 299 -14	20 2 27/27 0/1 19/22 254 -10 1999 2014	22 3 41/41 0/0 25/29 362 0 0 0-2022 2013	17 9 35/35 1/1 25/31 330 -4 TITANS 2012	22 4 34/34 0/0 29/32 325 +1 6 - DEFF 2011	24 3 38/38 1/2 24/26 356 -4 ENSE 2010	16 4 37/37 1/2 27/32 354 -4	13 4 40/40 1/1 29/33 375 +14	9 2 28/28 0/0 35/39 301 0	13 8 32/32 3/3 22/28 324 +2	20 5 30/32 0/1 23/29 299 -6	27 2 39/39 1/2 19/27 344 -1	30 7 43/44 3/4 32/37 435 +13	22 4 36/36 2/6 25/31 367 +4	23 4 34/35 3/4 20/28 336 -4	18 6 37/38 0/0 27/33 346 0	23 4 43/43 1/3 21/25 392 +19
Passing Returns EXTRA-PT KICKS 2-PT CONVERSIONS FIELD GOALS/FGA POINTS SCORED TURNOVER DIFF.  DEFENSE POINTS ALLOWED	16 2 32/33 1/1 20/24 298 -3 2022 359	22 4 43/47 2/2 26/32 419 -3 2021 354	33 3 51/53 4/7 20/28 491 +11 2020 439	29 4 50/52 1/2 8/18 402 +6 2019 331	16 3 28/31 0/1 26/30 310 -1	14 1 31/33 0/0 35/42 334 -4 2017 356	29 1 39/41 0/5 22/24 381 0	25 2 29/31 3/5 14/16 299 -14 2015 423	20 2 27/27 0/1 19/22 254 -10 1999 2014 438	22 3 41/41 0/0 25/29 362 0 0 0-2022 2013 381	17 9 35/35 1/1 25/31 330 -4 TITANS 2012 471	22 4 34/34 0/0 29/32 325 +1 6 - DEFE 2011 317	24 3 38/38 1/2 24/26 356 -4 ENSE 2010 339	16 4 37/37 1/2 27/32 354 -4 2009 402	13 4 40/40 1/1 29/33 375 +14	9 2 28/28 0/0 35/39 301 0 2007 297	13 8 32/32 3/3 22/28 324 +2 2006 400	20 5 30/32 0/1 23/29 299 -6	27 2 39/39 1/2 19/27 344 -1 2004 439	30 7 43/44 3/4 32/37 435 +13	22 4 36/36 2/6 25/31 367 +4	23 4 34/35 3/4 20/28 336 -4 2001 388	18 6 37/38 0/0 27/33 346 0	23 4 43/43 1/3 21/25 392 +19
Passing Returns  EXTRA-PT KICKS 2-PT CONVERSIONS FIELD GOALS/FGA POINTS SCORED TURNOVER DIFF.  DEFENSE POINTS ALLOWED OPP FIRST DOWNS	16 2 32/33 1/1 20/24 298 -3 2022 359 339	22 4 43/47 2/2 26/32 419 -3 2021 354 331	33 3 51/53 4/7 20/28 491 +11 2020 439 391	29 4 50/52 1/2 8/18 402 +6 2019 331 335	16 3 28/31 0/1 26/30 310 -1 2018 303 298	14 1 31/33 0/0 35/42 334 -4 2017 356 323	29 1 39/41 0/5 22/24 381 0 2016 378 324	25 2 29/31 3/5 14/16 299 -14 2015 423 317	20 2 27/27 0/1 19/22 254 -10 1999 2014 438 357	22 3 41/41 0/0 25/29 362 0 0 2-2022 2013 381 329	17 9 35/35 1/1 25/31 330 -4 TITANS 2012 471 358	22 4 34/34 0/0 29/32 325 +1 6 - DEFF 2011 317 324	24 3 38/38 1/2 24/26 356 -4 ENSE 2010 339 356	16 4 37/37 1/2 27/32 354 -4 2009 402 323	13 4 40/40 1/1 29/33 375 +14 2008 234 276	9 2 28/28 0/0 35/39 301 0 2007 297	13 8 32/32 3/3 22/28 324 +2 2006 400 329	20 5 30/32 0/1 23/29 299 -6 2005 421 294	27 2 39/39 1/2 19/27 344 -1 2004 439 318	30 7 43/44 3/4 32/37 435 +13 2003 324 275	22 4 36/36 2/6 25/31 367 +4 2002 324 297	23 4 34/35 3/4 20/28 336 -4 2001 388 300	18 6 37/38 0/0 27/33 346 0 2000 191 215	23 4 43/43 1/3 21/25 392 +19 1999 324 300
Passing Returns  EXTRA-PT KICKS 2-PT CONVERSIONS FIELD GOALS/FGA POINTS SCORED TURNOVER DIFF.  DEFENSE POINTS ALLOWED OPP FIRST DOWNS Rushing	16 2 32/33 1/1 20/24 298 -3 2022 359 339 93	22 4 43/47 2/2 26/32 419 -3 2021 354 331 90	33 3 51/53 4/7 20/28 491 +11 2020 439 391 113	29 4 50/52 1/2 8/18 402 +6 2019 331 335 95	16 3 28/31 0/1 26/30 310 -1 2018 303 298 98	14 1 31/33 0/0 35/42 334 -4 2017 356 323 68	29 1 39/41 0/5 22/24 381 0 2016 378 324 70	25 2 29/31 3/5 14/16 299 -14 2015 423 317 101	20 2 27/27 0/1 19/22 254 -10 1999 2014 438 357 119	22 3 41/41 0/0 25/29 362 0 0 0-2022 2013 381 329 108	17 9 35/35 1/1 25/31 330 -4 TITANS 2012 471 358 122	22 4 34/34 0/0 29/32 325 +1 6 - DEFI 2011 317 324 111	24 3 38/38 1/2 24/26 356 -4 ENSE 2010 339 356 107	16 4 37/37 1/2 27/32 354 -4 2009 402 323 89	13 4 40/40 1/1 29/33 375 +14 2008 234 276 81	9 2 28/28 0/0 35/39 301 0 2007 297 268 80	13 8 32/32 3/3 22/28 324 +2 2006 400 329 121	20 5 30/32 0/1 23/29 299 -6 2005 421 294 89	27 2 39/39 1/2 19/27 344 -1 2004 439 318 99	30 7 43/44 3/4 32/37 435 +13 2003 324 275 79	22 4 36/36 2/6 25/31 367 +4 2002 324 297 75	23 4 34/35 3/4 20/28 336 -4 2001 388 300 79	18 6 37/38 0/0 27/33 346 0 2000 191 215 62	23 4 43/43 1/3 21/25 392 +19 1999 324 300 81
Passing Returns  EXTRA-PT KICKS 2-PT CONVERSIONS FIELD GOALS/FGA POINTS SCORED TURNOVER DIFF.  DEFENSE POINTS ALLOWED OPP FIRST DOWNS Rushing Passing	16 2 32/33 1/1 20/24 298 -3 2022 359 339	22 4 43/47 2/2 26/32 419 -3 2021 354 331	33 3 51/53 4/7 20/28 491 +11 2020 439 391	29 4 50/52 1/2 8/18 402 +6 2019 331 335	16 3 28/31 0/1 26/30 310 -1 2018 303 298	14 1 31/33 0/0 35/42 334 -4 2017 356 323	29 1 39/41 0/5 22/24 381 0 2016 378 324	25 2 29/31 3/5 14/16 299 -14 2015 423 317	20 2 27/27 0/1 19/22 254 -10 1999 2014 438 357	22 3 41/41 0/0 25/29 362 0 0 2-2022 2013 381 329	17 9 35/35 1/1 25/31 330 -4 TITANS 2012 471 358	22 4 34/34 0/0 29/32 325 +1 6 - DEFF 2011 317 324	24 3 38/38 1/2 24/26 356 -4 ENSE 2010 339 356 107 214	16 4 37/37 1/2 27/32 354 -4 2009 402 323	13 4 40/40 1/1 29/33 375 +14 2008 234 276	9 2 28/28 0/0 35/39 301 0 2007 297	13 8 32/32 3/3 22/28 324 +2 2006 400 329	20 5 30/32 0/1 23/29 299 -6 2005 421 294	27 2 39/39 1/2 19/27 344 -1 2004 439 318	30 7 43/44 3/4 32/37 435 +13 2003 324 275	22 4 36/36 2/6 25/31 367 +4 2002 324 297	23 4 34/35 3/4 20/28 336 -4 2001 388 300	18 6 37/38 0/0 27/33 346 0 2000 191 215 62 134	23 4 43/43 1/3 21/25 392 +19 1999 324 300 81 193
Passing Returns  EXTRA-PT KICKS 2-PT CONVERSIONS FIELD GOALS/FGA POINTS SCORED TURNOVER DIFF.  DEFENSE POINTS ALLOWED OPP FIRST DOWNS Rushing Passing Penalty	16 2 32/33 1/1 20/24 298 -3 2022 359 93 215 31	22 4 43/47 2/2 26/32 419 -3 2021 354 331 90 204 37	33 3 51/53 4/7 20/28 491 +11 2020 439 391 113 247 31	29 4 50/52 1/2 8/18 402 +6 2019 331 335 95 213 27	16 3 28/31 0/1 26/30 310 -1 2018 303 298 98 182 18	14 1 31/33 0/0 35/42 334 -4 2017 356 323 68 231	29 1 39/41 0/5 22/24 381 0 2016 378 324 70 227 27	25 2 29/31 3/5 14/16 299 -14 2015 423 317 101 192	20 2 27/27 0/1 19/22 254 -10 1999 2014 438 357 119 211 27	22 3 41/41 0/0 25/29 362 0 0 0-2022 2013 381 329 108 191	17 9 35/35 1/1 25/31 330 -4 TITANS 2012 471 358 122 210 26	22 4 34/34 0/0 29/32 325 +1 6 - DEFE 2011 317 324 111 187	24 3 38/38 1/2 24/26 356 -4 ENSE 2010 339 356 107 214 35	16 4 37/37 1/2 27/32 354 -4 2009 402 323 89 210 24	13 4 40/40 1/1 29/33 375 +14 2008 234 276 81 166 29	9 2 28/28 0/0 35/39 301 0 2007 297 268 80 165	13 8 32/32 3/3 22/28 324 +2 2006 400 329 121 181 27	20 5 30/32 0/1 23/29 299 -6 2005 421 294 89 180 25	27 2 39/39 1/2 19/27 344 -1 2004 439 318 99 189	30 7 43/44 3/4 32/37 435 +13 2003 324 275 79 167	22 4 36/36 2/6 25/31 367 +4 2002 324 297 75 197 25	23 4 34/35 3/4 20/28 336 -4 2001 388 300 79 192	18 6 37/38 0/0 27/33 346 0 2000 191 215 62 134 19	23 4 43/43 1/3 21/25 392 +19 1999 324 300 81
Passing Returns  EXTRA-PT KICKS 2-PT CONVERSIONS FIELD GOALS/FGA POINTS SCORED TURNOVER DIFF.  DEFENSE POINTS ALLOWED OPP FIRST DOWNS Rushing Passing	16 2 32/33 1/1 20/24 298 -3 2022 359 93 215 31	22 4 43/47 2/2 26/32 419 -3 2021 354 331 90 204	33 3 51/53 4/7 20/28 491 +11 2020 439 391 113 247	29 4 50/52 1/2 8/18 402 +6 2019 331 335 95 213	16 3 28/31 0/1 26/30 310 -1 2018 303 298 98 182	14 1 31/33 0/0 35/42 334 -4 2017 356 323 68 231 24	29 1 39/41 0/5 22/24 381 0 2016 378 324 70 227	25 2 29/31 3/5 14/16 299 -14 2015 423 317 101 192 24	20 2 27/27 0/1 19/22 254 -10 1999 2014 438 357 119 211	22 3 41/41 0/0 25/29 362 0 0 0 0 0 2013 381 329 108 191 30	17 9 35/35 1/1 25/31 330 -4 TITANS 2012 471 358 122 210	22 4 34/34 0/0 29/32 325 +1 3 - DEFE 2011 317 324 111 187 26	24 3 38/38 1/2 24/26 356 -4 ENSE 2010 339 356 107 214	16 4 37/37 1/2 27/32 354 -4 2009 402 323 89 210	13 4 40/40 1/1 29/33 375 +14 2008 234 276 81 166	9 2 28/28 0/0 35/39 301 0 2007 297 268 80 165 23	13 8 32/32 3/3 22/28 324 +2 2006 400 329 121 181	20 5 30/32 0/1 23/29 299 -6 2005 421 294 89 180	27 2 39/39 1/2 19/27 344 -1 2004 439 318 99 189 30	30 7 43/44 3/4 32/37 435 +13 2003 324 275 79 167 29	22 4 36/36 2/6 25/31 367 +4 2002 324 297 75 197	23 4 34/35 3/4 20/28 336 -4 2001 388 300 79 192 29	18 6 37/38 0/0 27/33 346 0 2000 191 215 62 134	23 4 43/43 1/3 21/25 392 +19 1999 324 300 81 193 26
Passing Returns  EXTRA-PT KICKS 2-PT CONVERSIONS FIELD GOALS/FGA POINTS SCORED TURNOVER DIFF.  DEFENSE POINTS ALLOWED OPP FIRST DOWNS Rushing Passing Penalty OPP YARDS GAINED	16 2 32/33 1/1 20/24 298 -3 2022 359 93 215 31 5,978	22 4 43/47 2/2 26/32 419 -3 2021 354 331 90 204 37 5,607	33 3 51/53 4/7 20/28 491 +11 2020 439 391 113 247 31 6,372	29 4 50/52 1/2 8/18 402 +6 2019 331 335 95 213 27 5,752	28/31 0/1 26/30 310 -1 2018 303 298 98 182 18 5,334	14 1 31/33 0/0 35/42 334 -4 2017 356 323 68 231 24 5,248	29 1 39/41 0/5 22/24 381 0 2016 378 324 70 227 27 5,720	25 2 29/31 3/5 14/16 299 -14 2015 423 317 101 192 24 5,475	20 2 27/27 0/1 19/22 254 -10 1999 2014 438 357 119 211 27 5,968	22 3 41/41 0/0 25/29 362 0 0 0 0 0 0 0 0 2013 381 329 108 191 30 5,407	17 9 35/35 1/1 25/31 330 -4 TITANS 2012 471 358 122 210 26 5,999	22 4 34/34 0/0 29/32 325 +1 3-DEFF 2011 317 324 111 187 26 5,682	24 3 38/38 1/2 24/26 356 -4 ENSE 2010 339 356 107 214 35 5,883	16 4 37/37 1/2 27/32 354 -4 2009 402 323 89 210 24 5,850	13 4 40/40 1/1 29/33 375 +14 2008 234 276 81 166 29 4,698	9 2 28/28 0/0 35/39 301 0 2007 297 268 80 165 23 4,665	13 8 32/32 3/3 22/28 324 +2 2006 400 329 121 181 27 5,915	20 5 30/32 0/1 23/29 299 -6 2005 421 294 89 180 25 5,110	27 2 39/39 1/2 19/27 344 -1 2004 439 318 99 189 30 5,724	30 7 43/44 3/4 32/37 435 +13 2003 324 275 79 167 29 4,901	22 4 36/36 2/6 25/31 367 +4 2002 324 297 75 197 25 4,964	23 4 34/35 3/4 20/28 336 -4 2001 388 300 79 192 29 5,515	18 6 37/38 0/0 27/33 346 0 2000 191 215 62 134 19 3,814	23 4 43/43 1/3 21/25 392 +19 1999 324 300 81 193 26 5,245
Passing Returns  EXTRA-PT KICKS 2-PT CONVERSIONS FIELD GOALS/FGA POINTS SCORED TURNOVER DIFF.  DEFENSE POINTS ALLOWED OPP FIRST DOWNS Rushing Passing Penalty OPP YARDS GAINED Avg per Game	16 2 32/33 1/1 20/24 298 -3 2022 359 93 215 31 5,978 351.6	22 4 43/47 2/2 26/32 419 -3 2021 354 331 90 204 37 5,607 329.8	33 3 51/53 4/7 20/28 491 +11 2020 439 391 113 247 31 6,372 398.3	29 4 50/52 1/2 8/18 402 +6 2019 331 335 95 213 27 5,752 359.5	28/31 0/1 26/30 310 -1 2018 303 298 98 182 18 5,334 333.4	14 1 31/33 0/0 35/42 334 -4 2017 356 323 68 231 24 5,248 328.0	29 1 39/41 0/5 22/24 381 0 2016 378 324 70 227 27 5,720 357.5	25 2 29/31 3/5 14/16 299 -14 2015 423 317 101 192 24 5,475 342.2	20 2 27/27 0/1 19/22 254 -10 1999 2014 438 357 119 211 27 5,968 373.0	22 3 41/41 0/0 25/29 362 0 0 0 0 0 0 0 0 0 0 0 0 0	17 9 35/35 1/1 25/31 330 -4 TITANS 2012 471 358 122 210 26 5,999 374.9	22 4 34/34 0/0 29/32 325 +1 3-DEFF 2011 317 324 111 187 26 5,682 355.1	24 3 38/38 1/2 24/26 356 -4 ENSE 2010 339 356 107 214 35 5,883 367.7	16 4 37/37 1/2 27/32 354 -4 2009 402 323 89 210 24 5,850 365.6	13 4 40/40 1/1 29/33 375 +14 2008 234 276 81 166 29 4,698 293.6	9 2 28/28 0/0 35/39 301 0 2007 297 268 80 165 23 4,665 291.6	13 8 32/32 3/3 22/28 324 +2 2006 400 329 121 181 27 5,915 369.7	20 5 30/32 0/1 23/29 299 -6 2005 421 294 89 180 25 5,110 319.4	27 2 39/39 1/2 19/27 344 -1 2004 439 318 99 189 30 5,724 357.8	30 7 43/44 3/4 32/37 435 +13 2003 324 275 79 167 29 4,901 306.3	22 4 36/36 2/6 25/31 367 +4 2002 324 297 75 197 25 4,964 310.3	23 4 34/35 3/4 20/28 336 -4 2001 388 300 79 192 29 5,515 344.7	18 6 37/38 0/0 27/33 346 0 2000 191 215 62 134 19 3,814 238.4	23 4 43/43 1/3 21/25 392 +19 1999 324 300 81 193 26 5,245 327.8
Passing Returns  EXTRA-PT KICKS 2-PT CONVERSIONS FIELD GOALS/FGA POINTS SCORED TURNOVER DIFF.  DEFENSE POINTS ALLOWED OPP FIRST DOWNS Rushing Passing Penalty OPP YARDS GAINED Avg per Game OPP RUSHING(net)	16 2 32/33 1/1 20/24 298 -3 2022 359 93 215 31 5,978 351.6 1,307	22 4 43/47 2/2 26/32 419 -3 2021 354 331 90 204 37 5,607 329.8 1,438	33 3 51/53 4/7 20/28 491 +11 2020 439 391 113 247 31 6,372 398.3 1,933	29 4 50/52 1/2 8/18 402 +6 2019 331 335 95 213 27 5,752 359.5 1,672	28/31 0/1 26/30 310 -1 2018 303 298 98 182 18 5,334 333.4 1,863	14 1 31/33 0/0 35/42 334 -4 2017 356 323 68 231 24 5,248 328.0 1,420	29 1 39/41 0/5 22/24 381 0 2016 378 324 70 227 27 5,720 357.5 1,413	25 2 29/31 3/5 14/16 299 -14 2015 423 317 101 192 24 5,475 342.2 1,797	20 2 27/27 0/1 19/22 254 -10 1999 2014 438 357 119 211 27 5,968 373.0 2,195	22 3 41/41 0/0 25/29 362 0 0 0 0 0 0 0 0 381 329 108 191 30 5,407 337.9 1,795	17 9 35/35 1/1 25/31 330 -4 TITANS 2012 471 358 122 210 26 5,999 374.9 2,035	22 4 34/34 0/0 29/32 325 +1 3-DEFF 2011 317 324 111 187 26 5,682 355.1 2,053	24 3 38/38 1/2 24/26 356 -4 ENSE 2010 339 356 107 214 35 5,883 367.7 1,851	16 4 37/37 1/2 27/32 354 -4 2009 402 323 89 210 24 5,850 365.6 1,711	13 4 40/40 1/1 29/33 375 +14 2008 234 276 81 166 29 4,698 293.6 1,502	9 2 28/28 0/0 35/39 301 0 2007 297 268 80 165 23 4,665 291.6	13 8 32/32 3/3 22/28 324 +2 2006 400 329 121 181 27 5,915 369.7 2,313	20 5 30/32 0/1 23/29 299 -6 2005 421 294 89 180 25 5,110 319.4 1,894	27 2 39/39 1/2 19/27 344 -1 2004 439 318 99 189 30 5,724 357.8 1,917	30 7 43/44 3/4 32/37 435 +13 2003 324 275 79 167 29 4,901 306.3 1,295	22 4 36/36 2/6 25/31 367 +4 2002 324 297 75 197 25 4,964 310.3 1,424	23 4 34/35 3/4 20/28 336 -4 2001 388 300 79 192 29 5,515 344.7 1,431	18 6 37/38 0/0 27/33 346 0 2000 191 215 62 134 19 3,814 238.4 1,390	23 4 43/43 1/3 21/25 392 +19 1999 324 300 81 193 26 5,245 327.8 1,550
Passing Returns  EXTRA-PT KICKS  2-PT CONVERSIONS  FIELD GOALS/FGA  POINTS SCORED  TURNOVER DIFF.  DEFENSE  POINTS ALLOWED  OPP FIRST DOWNS  Rushing Passing Penalty  OPP YARDS GAINED  Avg per Game  OPP RUSHING(net)  Avg per Game  Rushes Yards per Rush	20/24 298 32/33 1/1 20/24 298 339 93 215 31 5,978 351.6 1,307 6.9 390 3.4	22 4 43/47 2/2 26/32 419 -3 354 331 90 204 37 5,607 329.8 4.438 6.6 368 3.9	33 3 51/53 4/7 20/28 491 +111 2020 439 391 113 247 31 6,372 398.3 1,933 120.8 427 4.5	29 4 50/52 1/2 8/18 402 +6 2019 331 335 95 213 27 5,752 359.5 1,672 104.5 415 4.0	20/31 0/1 26/30 310 -1 2018 303 298 98 182 18 333.4 1,863 1,16.4 429 4.3	14 1 31/33 0/0 35/42 334 -4 2017 356 323 68 231 24 24 2,248 328.0 1,420 88.8 398 3.6	29 1 39/41 0/5 22/24 381 0 2016 378 324 70 227 27 5,720 357.5 1,413 88.3 356 4.0	25 2 29/31 3/5 14/16 299 -14 2015 423 317 101 192 24 5,475 342.2 1,797 112.3 462 3,9	20 2 27/27 0/1 19/22 254 -10 1999 2014 438 357 119 27 5,968 373.0 2,195 137.2 5,15 4,3	22 3 41/41 0/0 25/29 0 0 0 0 0 0 0 0 0 0 0 0 0	17 9 35/35 1/1 25/31 330 -4 TITANS 2012 471 358 122 210 26 5,999 374.9 2,035 127.2 483 4.2	22 4 34/34 0/0 29/32 325 +1 3-DEFI 2011 317 324 111 187 26 5,682 355.1 2,053 128.3 461 4.5	24/3 38/38 1/2 24/26 356 -4 2010 339 356 107 214 35 5,883 367.7 1,851 115.7 474 3.9	16 4 37/37 1/2 27/32 354 -4 2009 402 323 89 210 24 5,850 365.6 1,711 106.9 402 4.3	13 4 40/40 1/1 29/33 375 +14 2008 234 276 81 166 29 4,698 293.6 1,502 93.9 403 3.7	9 2 28/28 0/0 35/39 301 0 2007 297 268 80 165 23 4,665 291.6 1,478 92.4 369 4.0	2006 400 329 121 27 29 201 201 27 27 2,313 344.6 506 4.6	20 5 30/32 0/1 23/29 -6 2005 421 294 89 180 25 5,110 319.4 118.4 449 4.2	27 2 39/39 1/2 19/27 344 -1 2004 439 318 99 30 5,724 30 5,724 1,917 119.8 421 4.6	30 7 43/44 3/4 32/37 435 +13 2003 324 275 79 167 29 4,901 306.3 1,295 80.9 342 3.8	22 4 36/36 2/6 25/31 367 +4 2002 324 297 75 197 25 4,964 310.3 1,424 89.0 372 3.8	23 4 34/35 3/4 20/28 336 -4 2001 388 300 79 192 29 5,515 5,315 344.7 1,431 89.4 405 3.5	2000 194 294 2000 295 2000 191 215 62 134 19 3,814 238.4 1,390 86.9 387 3.6	23 4 43/43 1/3 21/25 392 +19 1999 324 300 81 193 26 5,245 327.8 1,550 96.9 383 4.0
Passing Returns  EXTRA-PT KICKS 2-PT CONVERSIONS FIELD GOALS/FGA POINTS SCORED TURNOVER DIFF.  DEFENSE POINTS ALLOWED OPP FIRST DOWNS Rushing Passing Penalty OPP YARDS GAINED Avg per Game OPP RUSHING(net) Avg per Game Rushes Yards per Rush OPP PASSING(net)	20/24 298 -3 32/33 1/1 20/24 298 -3 359 93 215 31 5,978 351.6 1,307 76.9 390 3.4 4,671	22 4 43/47 2/2 26/32 419 -3 354 331 390 204 37 5,607 329.8 84.6 84.6 3.9 4,169	33 3 51/53 477 20/28 491 +111 2020 439 391 311 3247 316,372 398.3 1,933 1,933 40,27 4.5	29 4 50/52 1/2 8/18 402 +6 2019 331 335 95 213 27 5,752 359.5 1,672 4/15 4/0 4,080	2018 303 310 -1 2018 303 298 182 18 5,334 333,4 1,863 116,2 4,3 3,471	14 1 31/33 0/0 35/42 334 -4 2017 356 323 68 231 24 5,248 328.0 1,420 88.8 8.8 3.6 3.6 3.8 3.6	29 1 39/41 0/5 22/24 381 0 2016 378 324 70 227 27 5,720 357.5 1,413 8.36 4.0	29/31 3/5 14/16 299 -14 2015 423 317 101 192 24 5,475 342,2 1,797 112,3 3,9 3,678	20 2 27/27 0/1 19/22 254 -10 1999 2014 438 357 119 211 27 5,968 373.0 2,195 137.2 4.3 3,773	22 3 41/41 0/0 25/29 0 	17 9 35/35 1/1 25/31 330 -4 1/1 ANS 2012 471 358 122 210 26 5,999 374.9 2,035 448 4.2 3,964	22 4 34/34 0/0 29/32 325 +1 317 324 26 5,682 355.1 2,053 128.3 128.3 128.3 148.3 149	24 3 38/38 1/2 24/26 356 -4 2010 339 356 107 214 35 5,883 367.7 1,851 1157 4,032	16 4 37/37 1/2 27/32 354 -4 2009 402 323 89 210 24 5,850 365.6 1,711 10602 4.3 4,139	13 4 40/40 1/1 29/33 375 +14 2008 234 276 81 166 29 4,698 293.6 1,502 93.9 403 3.7 3,196	9 2 28/28 0/0 35/39 301 0 2007 297 268 80 165 23 4,665 291.6 1,478 92.4 369 4.0	32/32 3/3 322/28 324 +2 2006 400 329 121 181 27 5,915 369.7 2,313 144.6 4.6 4.6 3,602	20 5 30/32 0/1 23/29 -6 2005 421 294 180 25 5,110 319.4 1,894 144,9 4.2 3,216	27 2 39/39 1/2 19/27 344 -1 2004 439 318 99 189 30 5,724 357.8 1,917 1421 4.6 3,807	30 7 43/44 3/4 32/37 435 +13 2003 324 275 79 167 29 4,901 306.3 1,295 80.9 3,42 3,8 3,606	22 4 36/36 2/6 25/31 367 +4 2002 324 297 75 197 25 4,964 310.3 1,424 89.0 372 3.8 3,540	23 4 34/35 3/4 20/28 336 -4 2001 388 300 79 192 29 5,515 344.7 1,431 89.4 4,084	2000 191 27/33 346 0 2000 191 215 62 134 19 238.4 1,390 3,814 238.	23 4 43/43 1/3 21/25 392 +19 1999 324 300 81 193 26 5,245 327.8 1,550 96.9 383 4.0 3,695
Passing Returns  EXTRA-PT KICKS 2-PT CONVERSIONS FIELD GOALS/FGA POINTS SCORED TURNOVER DIFF.  DEFENSE POINTS ALLOWED OPP FIRST DOWNS Rushing Passing Penalty OPP YARDS GAINED Avg per Game OPP RUSHING(net) Avg per Game Rushes Yards per Rush OPP PASSING(net) Avg per Game	16 2 32/33 1/1 20/24 298 -3 359 339 215 31 59.78 351.6 1,307 76.9 3.4 4,671 274.8	22 4 43/47 2/2 26/32 419 -3 354 331 90 204 37 5,607 329.8 1,438 84.6 83.9 4,169 245.2	33 3 51/53 4/7 20/28 491 +11 2020 439 391 113 247 31 6,372 398.3 1,933 120.8 4,439 277.4	29 4 50/52 1/2 8/18 402 +6 2019 331 335 27 5,752 359.5 1,672 104.5 4.0 4,080 255.0	28/31 0/1 26/30 310 -1 2018 303 298 182 18 5,334 333,4 1,863 142,9 4,3 3,471 216,9	14 1 31/33 0/0 35/42 334 -4 2017 356 323 231 24 5,248 328.0 1,420 88.8 88.8 3.6 3.6 3,628 239.3	29 1 39/41 0/5 22/24 381 0 2016 378 324 70 227 27 5,720 357.5 1,413 88.3 38.3 4.0 4,307 269.2	29/31 3/5 14/16 299 -14 2015 423 317 101 101 192 24 5,475 342.2 1,797 112.3 42.3 3.9 3,678 229.9	20 2 27/27 0/1 19/22 254 -10 1999 2014 438 357 119 211 27 5,968 373.0 2,195 137.2 3,773 235.8	22 3 41/41 0/0 25/29 362 0 -2022 2013 381 329 108 191 30 5,407 337.9 1,795 1426 4.0 3,612 225.8	17 9 35/35 1/1 25/31 330 -4 TITANS 2012 471 358 122 210 26 5,999 374.9 2,035 127.3 4.2 3,964 247.8	22 4 34/34 0/0 29/32 325 +1 317 324 1111 187 26 5,682 355.1 2,053 128.1 4.5 3,629 226.8	24 3 38/38 1/2 24/26 356 -4 2010 339 356 107 214 35 5,883 367.7 1,851 115.7 4,032 252.0	16 4 37/37 1/2 27/32 354 -4 2009 402 323 89 210 24 5,850 365.6 1,711 106.9 4.3 4,139 258.7	13 4 40/40 1/1 29/33 375 +14 2008 234 276 81 166 29 4,698 293.6 1,502 943.9 43.9 43.7 3.7 5	9 2 28/28 0/0 35/39 301 0 2007 297 268 80 165 23 4,665 291.6 1,478 92.4 369 4.0 3,187 199.2	32/32 3/3 322/28 324 +2 2006 400 329 5,915 369.7 2,313 140.6 4.6 4.6 3,602 225.1	20 5 30/32 0/1 23/29 299 -6 2005 421 294 89 180 25 5,110 319.4 1,894 148.4 4.2 3,216 201.0	27 2 39/39 1/2 19/27 344 -1 2004 439 318 99 30 5,724 357.8 1,917 142.1 4.6 3,807 237.9	30 7 43/44 3/4 32/37 435 +13 2003 324 275 79 167 29 4,901 306.3 1,295 80.9 3.42 3.8 3,606 225.4	22 4 36/36 2/6 25/31 367 +4 2002 324 297 75 197 25 4,964 310.3 1,424 89.0 3.8 3,540 221.3	23 4 34/35 3/4 20/28 336 -4 2001 388 300 79 192 29 5,515 344.7 1,431 89.4 49.5 3.5 4,084 255.3	2000 191 2000 191 215 3,814 238.4 1,390 86.87 3,6 2,424 151.5	23 4 43/43 1/3 21/25 392 +19 1999 324 300 81 193 26 5,245 327.8 1,550 96.9 383 4.0 3,695 230.9
Passing Returns  EXTRA-PT KICKS 2-PT CONVERSIONS FIELD GOALS/FGA POINTS SCORED TURNOVER DIFF.  DEFENSE POINTS ALLOWED OPP FIRST DOWNS Rushing Passing Penalty OPP YARDS GAINED Avg per Game OPP RUSHING(net) Avg per Game Rushes Yards per Rush OPP PASSING(net) Avg per Game Passes Att.	16 2 32/33 1/1 20/24 298 359 93 215 31 5,978 351.6 1,307 76.9 390 34 4,671 274.8 671	22 4 43/47 2/2 26/32 419 -3 354 331 90 204 37 5,607 329.8 84.6 368 84.6 368 3,9 4,169 245.2 628	33 3 4/7 20/28 491 +11 2020 439 391 113 247 31 6,372 398.3 1,933 120.8 427 4,5 4,439 277.4 630	29 4 50/52 1/2 8/18 402 +6 2019 331 335 95 213 27 5,752 359.5 1,672 104.5 4,0 4,0 4,0 4,0 598	28/31 0/1 26/30 310 -1 2018 303 298 98 182 18 5,334 33.4 1,863 116.4 429 4.3 3,471 216.9 533	14 1 31/33 0/0 35/42 334 -4 2017 356 323 68 231 24 5,248 328.0 1,420 88.8 398 398 398 36 3,6 3,6 3,8 28 39.3 605	29 1 39/41 0/5 22/24 381 0 2016 378 324 70 227 27 5,720 357.5 1,413 88.3 356 4.0 4,307 269.2 635	29/31 3/5 14/16 299 -14 2015 423 317 101 192 24 5,475 342.2 1,797 112.3 462 3,9 3,678 229.9 502	20 2 27/27 0/1 19/22 254 -10 1999 2014 438 357 119 27 5,968 373.0 2,195 137.2 515 4.3 3,773 235.8 545	22 3 41/41 0/0 25/29 0 	17 9 35/35 1/1 25/31 330 4 171 358 122 100 26 5,999 374.9 2,035 127.2 483 4.2 247.8 564	22 4 34/34 0/0 29/32 325 +1 3- DEFE 2011 317 324 111 1187 26 5,682 3,55.1 2,053 461 4.5 3,629 226.8 591	24/3 38/38 1/2 24/26 3556 -4 28/26 339 356 107 214 35 5,883 367.7 1,851 115.7 474 474 4,032 252.0 625	16 4 37/37 1/2 27/32 354 -4 2009 402 323 89 210 24 5,850 365.6 1,711 106.9 402 4,3 4,139 258.7 604	13 4 40/40 1/1 29/33 375 +14 2008 234 276 81 166 29 4,698 293.6 1,502 93.9 403 3.7 3,196 199.8 575	9 2 28/28 0/0 35/39 301 0 2007 297 268 80 165 23 4,665 291.6 1,478 92.4 369 4.0 3,187 199.2 569	32/32 3/33 22/28 324 +2 2006 400 329 121 181 27 5,915 369.7 2,313 144.6 506 4.6 3,602 225.1 530	20 5 30/32 0/1 23/29 -6 2005 421 294 89 180 25 5,110 319.4 14.8 449 449 44,2 3,216 201.0 470	27 2 39/39 1/2 19/27 344 -1 2004 439 318 99 30 5,724 357.8 1,917 119.8 421 4.6 3,807 237.9 524	30 7 43/44 3/4 32/37 435 +13 2003 324 275 79 167 29 4,901 306.3 1,295 80.9 342 3.8 3,606 225.4 546	22 4 36/36 2/6 25/31 367 +4 2002 324 297 75 197 25 4,964 310.3 1,424 89.0 372 3.8 3,540 221.3 562	23 4 34/35 3/4 20/28 336 -4 2001 388 300 79 192 29 5,515 344.7 1,431 89.4 405 405 4,084 255.3 559	18 6 37/38 0/00 27/33 346 0 5 5 5 5 5 5 5 5 6 5 5 6 5 5 6 5 5 5 6 6 5 5 6 5 6 5 6 5 6 6 5 6 6 5 6	23 4 43/43 1/3 21/25 392 +19 1999 324 300 81 193 26 5,245 327.8 1,550 96.9 383 4.0 3,695 230.9 557
Passing Returns  EXTRA-PT KICKS 2-PT CONVERSIONS FIELD GOALS/FGA POINTS SCORED TURNOVER DIFF.  DEFENSE POINTS ALLOWED OPP FIRST DOWNS Rushing Passing Penalty OPP YARDS GAINED Avg per Game OPP RUSHING(net) Avg per Game Rushes Rushes OPP PASSING(net) Avg per Game Passes Att. Completed	16 2 32/33 1/1 20/24 298 359 93 351.6 1,307 76.9 390 4,671 274.8 671 439	22 4 43/47 2/2 26/32 419 -3 354 331 90 204 37 5,607 329.8 84.6 368 3.9 4,169 245.2 628 395	33 3 4/7 20/28 491 +11 2020 439 391 113 31 247 398.3 1,933 120.8 427 4,439 277.4 630 423	29 4 50/52 1/2 8/18 402 +6 2019 331 335 95 213 27 5,752 359.5 1,672 104.5 4.0 4.0 4.0 4.0 598 386	28/31 0/1 26/30 310 -1 2018 303 298 98 182 18 5,334 1,863 116.4 429 4.3 3,471 216.9 533 337	14 1 31/33 0/0 35/42 334 -4 2017 356 323 68 3231 24 5,248 328.0 1,420 88.8 398 3,628 3,628 239,3 3,628	29 1 39/41 0/5 22/24 381 0 2016 378 324 70 227 27 5,720 357.5 1,413 88.3 356 4.0 4,307 4,307 69.2 635 388	25/2 29/31 3/5 14/16 299 -14 2015 423 317 101 192 24 5,475 342.2 1,797 112.3 462 3.9 3,678 229.9 502 319	20 2 27/27 0/1 19/22 254 -10 1999 2014 438 357 119 5,968 373.0 2,195 137.2 515 543 3,773 235.8 545 347	22 3 41/41 0/0 25/29 362 0 	17 9 35/35 1/1 25/31 330 -4 TITANS 2012 471 358 122 210 26 5,999 374,9 2,035 127.2 483 4.2 4.2 3,964 247.8 564 374	22 4 34/34 0/0 29/32 325 +1 3- DEFE 2011 317 324 111 1187 26 5,682 355.1 2,053 128.3 461 4.5 3,629 226.8 591 369	24 3 38/38 1/2 24/26 356 -4 ENSE 2010 339 356 107 214 35 5,883 367.7 1,851 115.7 474 4,032 252.0 625 410	16 4 37/37 1/2 27/32 354 -4 2009 402 323 89 365.6 1,711 106.9 402 4.3 4,139 258.7 604 404	13 4 40/40 1/1 29/33 375 +14 2008 234 276 81 166 29 4,698 293.6 1,502 93.9 403 3.7 3,196 199.8 575 342	9 2 28/28 0/0 35/39 301 0 2007 297 268 80 165 23 4,665 291.6 1,478 92.4 369 4.0 3,187 199.2 569 349	13 8 32/32 373 22/28 324 +2 2006 400 329 121 181 27 5,915 369.7 2,313 144.6 506 4.6 3,602 225.1 530 335	20 5 30/32 0/1 23/29 -6 2005 421 294 89 180 25 5,110 319.4 118.4 449 4.2 3,216 201.0 470 296	27 2 39/39 1/2 19/27 344 -1 2004 439 30 5,724 357.8 1,917 119.8 421 4.6 3,807 237.9 524 333	30 7 43/44 3/4 32/37 435 +13 2003 324 275 79 167 29 4,901 306.3 1,295 80.9 342 3.8 3,606 225.4 546 332	22 4 36/36 26 25/31 367 +4 297 75 4,964 310.3 1,424 89.0 372 3.8 3,540 221.3 562 339	23 4 34/35 3/4 20/28 336 -4 2001 388 300 79 5,515 344.7 1,431 89.4 405 3.5 4,084 2,084 2,084 2,084 2,084 2,084 3,084 2,0	18 6 37/38 0/00 27/33 346 0 5 5 5 5 5 5 5 5 5 5 5 5 5 5 5 5 5 5	23 4 43/43 1/3 21/25 392 +19 1999 324 300 81 193 26 5,245 327.8 1,550 96.9 383 4.0 3,695 230.9 557 312
Passing Returns  EXTRA-PT KICKS 2-PT CONVERSIONS FIELD GOALS/FGA POINTS SCORED TURNOVER DIFF.  DEFENSE POINTS ALLOWED OPP FIRST DOWNS Rushing Passing Penalty OPP YARDS GAINED Avg per Game OPP RUSHING(net) Avg per Game Rushes Yards per Rush OPP PASSING(net) Avg per Game Passes Att. Completed Pct Completed	16 2 32/33 1/1 20/24 298 -3 359 93 215 5,978 351.6 1,307 76.9 390 3.4 4,671 439 65.4	22 4 43/47 2/2 26/32 419 -3 354 331 90 204 37 5,607 329.8 84.6 368 3.9 4,169 4,169 2628 395 62.9	33 3 4/7 20/28 491 +11 2020 439 391 113 247 398.3 1,933 120.8 427 4.5 4,439 277.4 630 423 67.1	29 4 50/52 1/2 8/18 402 +6 2019 331 335 95 213 27 5,752 359.5 1,672 104.5 4.0 4.0 4.0 80 664.5	28/31 0/1 26/30 310 -1 2018 303 298 98 182 18 5,334 1,863 116.4 429 4.3 3,471 216.9 533 337 63.2	14 1 31/33 0/0 35/42 334 -4 2017 356 323 68 323 24 5,248 328.0 1,420 88.8 398 3.6 3,6 3,6 3,6 3,6 3,6 3,6 3,6 3,6 3,6 3,	29 1 39/41 0/5 22/24 381 0 2016 378 324 70 227 27 5,720 357.5 1,413 356 4.0 4,307 2635 388 61.1	25/2 29/31 3/5 14/16 299 -14 2015 423 317 101 192 24 5,475 342.2 1,797 112.3 462 3.9 3,678 229.9 502 319 63.5	20 2 27/27 0/1 19/22 254 -10 1999 2014 438 357 119 27 5,968 373.0 2,195 137.2 515 4.3 3,773 3,773 535,845 347 63.7	22 3 41/41 0/0 25/29 362 0 1-2022 2013 381 329 108 5,407 337.9 1,795 112.2 446 4.0 3,612 25545 344 63.1	17 9 35/35 1/1 25/31 330 -4 TITANS 2012 471 358 122 210 26 5,999 374.9 2,035 127.2 483 4.2 3,964 4.2 5,664 374 66.3	22 4 34/34 0/0 29/32 325 +1 317 324 111 187 26 5,682 355.1 2,053 128.3 461 4.5 3,629 226.8 3,629 369 62.4	24/3 38/38 1/2 24/26 356 -4 ENSE 2010 339 356 107 214 35 5,883 367.7 1,851 115.7 474 4,032 4,032 6,032 4,032 6,032	16 4 37/37 1/2 27/32 354 4 402 4.3 4.139 258.7 604 404 66.9	13 4 40/40 1/1 29/33 375 +14 2008 234 276 81 166 29 4,698 293.6 1,502 93.9 403 3.7 3,196 575 342 59.5	9 2 28/28 0/0 35/39 301 0 2007 297 268 80 165 23 4,665 291.6 1,478 92.4 369 4.0 3,187 199.2 569 349 61.3	13 8 32/32 373 22/28 324 +2 2006 400 329 121 881 27 5,915 369.7 2,313 144.6 506 4.6 3,602 225.1 530 335 63.2	20 5 30/32 0/1 23/29 -6 2005 421 294 89 180 25 5,110 319.4 449 4.2 3,216 4.2 4.2 201.0 470 296 63.0	27 2 39/39 1/2 19/27 344 -1 2004 439 318 99 189 30 5,724 357.8 1,917 119.8 421 4.6 4.6 3,807 25/24 333 63.5	30 7 43/44 3/4 32/37 435 +13 2003 324 275 79 167 29 4,901 306.3 1,295 80.9 342 3.8 3,606 225.4 546 332 60.8	22 4 36/36 26 25/31 367 +4 2002 324 297 75 197 25 4,964 310.3 1,424 89.0 372 3.8 3,540 221.3 662 339 60.3	23 4 34/35 3/4 20/28 336 -4 2001 388 300 79 192 29 5,515 344.7 1,431 89.4 405 3.5 4,084 255.3 328 58.7	18 6 37/38 0/0 27/33 346 0 2000 191 215 62 134 1,390 86.9 387 3.6 2,424 151.5 466 242 51.9	23 4 43/43 1/3 21/25 392 +19 1999 324 300 81 193 26 5,245 327.8 1,550 96.9 383 4.0 3,695 230.9 557 312 56.0
Passing Returns  EXTRA-PT KICKS 2-PT CONVERSIONS FIELD GOALS/FGA POINTS SCORED TURNOVER DIFF.  DEFENSE POINTS ALLOWED OPP FIRST DOWNS Rushing Passing Penalty OPP YARDS GAINED Avg per Game Rushes Yards per Rush OPP PASSING(net) Avg per Game Rushes Yards per Rush OPP PASSING(net) Avg per Game COMP PASSING(net) Avg per Game Passes Att. Completed Pct Completed Sacked	16 2 32/33 1/1 20/24 298 -3 59 339 93 215 5,978 351.6 1,307 76.9 390 3.4 4,671 274.8 65.4 39	22 4 4 43/47 2/2 26/32 419 -3 5.4 6 368 3.9 4,169 245.2 62.9 43	33 3 4/7 20/28 491 +11 2020 439 391 113 247 6,372 398.3 1,933 120.8 427 4.5 4,439 277.4 630 630 423 67.1 19	29 4 50/52 1/2 8/18 402 +6 2019 331 335 95 213 27 5,752 359.5 415 4.0 4,080 255.0 5386 64.5 43	28/31 0/1 26/30 310 -1 2018 303 298 98 182 18 5,334 4333.4 1,863 116.4 429 4.3 3,471 216.9 533 337 63.2 39	14 1 31/33 0/0 35/42 334 -4 2017 356 323 68 231 24 5,248 328.0 1,420 88.8 398 3.6 3,628 239.3 360 5,605 605 605 605 605 605 605 434 434 434 434 434 445 446 446 447 447 447 447 447 447	29 1 39/41 0/5 22/24 381 0 2016 378 324 70 227 27 5,720 357.5 1,413 88.3 356 4.0 4,307 269.2 635 388 61.1 40	25/2 29/31 3/5 14/16 299 -14 2015 423 317 101 192 24 5,475 342.2 1,797 112.3 462 3.9 3,678 229.9 319 63.5 39	20 2 27/27 0/1 19/22 254 -10 1999 2014 438 357 119 211 27 5,968 373.0 2,195 137.2 515 4.3 3,773 235.8 347 63.7 39	22 3 41/41 0/0 25/29 362 0 1-2022 2013 381 329 108 191 30 5,407 337.9 112.2 446 4.0 3,612 225.8 344 63.1 36	17 9 35/35 1/1 25/31 330 -4 TITANS 2012 471 358 122 210 26 5,999 374.9 2,035 127.2 483 4.2 247.8 3,964 247.8 66.3 39	22 4 34/34 0/00 29/32 325 +1 5 - DEFI 2011 317 324 111 87 26 5,682 355.1 128.3 461 4.5 3,629 226.8 369 62.4 28	24 3 38/38 1/2 24/26 356 -4 ENSE 2010 339 356 107 214 35 5,883 367.7 1,851 115.7 474 3.9 4,032 252.0 640 65.6 40 65.6 40	16 4 37/37 1/2 27/32 354 -4 2009 402 323 89 210 24 5,850 365.6 1,711 106.9 402 4.3 4,139 258.7 60.9 404 404 404 404 404 404 32	13 4 40/40 1/1 29/33 375 +14 2008 234 276 81 166 29 4,698 293.6 1,502 93.9 403 3.7 3,196 575 342 59.5 44	9 2 28/28 0/0 35/39 301 0 2007 297 268 80 165 23 4,665 291.6 1,478 92.4 369 4.0 3,187 199.2 569 61.3 40	2006 400 329 121 591 4.6 506 4.6 3,602 225.1 335 63.2 26	2005 23/29 -6 2005 421 294 89 180 319.4 118.4 449 4.2 201.0 201.0 470 296 63.0 41	27 2 39/39 1/2 19/27 344 -1 2004 439 318 99 189 30 5,724 357.8 421 4.6 3,807 237.9 237.9 237.9 237.9 363.5 363.5 32	30 7 43/44 3/4 32/37 435 +13 2003 324 275 79 167 29 4,901 306.3 1,295 80.9 342 3.8 3,606 225.4 546 332 60.8 38	22 4 36/36 26 25/31 367 +4 2002 324 297 75 4,964 310.3 1,424 89.0 372 3.8 3,540 221.3 3662 339 60.3 40	23 4 34/35 3/4 20/28 336 -4 2001 388 300 79 192 29 5,515 344.7 1,431 89.4 405 3.5 4,084 255.3 58.7 328	18 6 37/38 0/0 27/33 346 0 2000 191 215 62 134 19 38.4 4 1,390 86.9 387 3.6 2,424 151.5 62 242 51.9 55	23 4 43/43 1/3 21/25 392 +19 1999 324 300 81 193 26 5,245 327.8 1,550 96.9 383 4.0 3,695 230.9 557 312 56.0 54
Passing Returns  EXTRA-PT KICKS 2-PT CONVERSIONS FIELD GOALS/FGA POINTS SCORED TURNOVER DIFF.  DEFENSE POINTS ALLOWED OPP FIRST DOWNS Rushing Passing Penalty OPP YARDS GAINED Avg per Game OPP RUSHING(net) Avg per Game Rushes Yards per Rush OPP PASSING(net) Avg per Game Passes Att. Completed Pct Completed Sacked Yards Lost	16 2 32/33 1/1 20/24 298 -3 59 93 215 5978 390 3.4 4,671 274.8 671 439 65.4 39 264	22 4 43/47 2/2 26/32 419 -3 354 331 90 204 37 5,607 329.8 84.6 368 3.9 4,169 245.2 628 628 629 43 316	33 3 4/7 20/28 491 +111 2020 439 391 113 247 31 6,372 398.3 120.8 427 4.5 4,439 277.4 630 630 277.4 191 191 191 191	29 4 50/52 1/2 8/18 402 +6 2019 331 335 95 213 27 5,752 359.5 415 4.0 4,080 255.0 598 64.5 43 276	2018 303 310 -1 2018 303 298 98 182 18 5,334 4,3 3,471 216.9 533 333,4 429 4,3 3,471 216.9 533 337 63.2 39 248	14 10 31/33 0/0 35/42 334 -4 2017 356 323 68 231 24 5,248 328.0 1,420 88.8 398 3.6 3,6 3,6 605 605 61.0 43 272	29 1 39/41 0/5 22/24 381 0 2016 378 324 70 227 27 5,720 357.5 1,413 88.3 356 4.0 4,307 269.2 635 635 635 635 61.1 40 278	25/2 29/31 3/5 14/16 299 -14 2015 423 317 101 192 24 5,475 342.2 1,797 112.3 462 3.9 3,678 229.9 502 363.5 39 271	20 2 27/27 0/1 19/22 254 -10 1999 2014 438 357 119 211 27 5.968 373.0 2,195 137.2 515 4.3 3,773 235.8 545 63.7 39 222	22 3 41/41 0/0 25/29 362 0 2022 2013 381 329 108 191 30 5,407 337.9 112.2 446 4.0 3,612 225.8 545 344 4.0 36 227	17 9 35/35 1/1 25/31 330 -4 TITANS 2012 471 358 122 210 26 5,999 374.9 2,035 127.2 483 4.2 247.8 564 66.3 39 241	22 4 34/34 0/0 29/32 325 +1 317 324 111 187 26 5,682 355.1 2,053 128.3 461 4.5 3,629 226.8 591 62.4 28 180	24/3 38/38 1/2 24/26 356 -4 258 2010 339 356 107 214 35,883 367.7 1,851 115.7 474 3.9 4,032 252.0 625 625 400 401 401 401 401 401 401 401 401 401	16 4 37/37 1/2 27/32 354 -4 2009 402 323 89 210 24 5,850 365.6 1,711 106.9 402 4.3 4,139 258.7 604 60.9 32 224	13 4 4 40/40 1/1 29/33 375 +14 276 81 166 29 4,698 293.6 1,502 93.9 403 3.7 3,196 199.8 575 544 262	9 2 28/28 0/0 35/39 301 0 2007 297 268 80 165 23 4,665 291.6 1,478 92.4 369 4.0 3,187 199.2 569 61.3 40 241	2006 400 329 121 181 27 5,915 369,7 2,313 144,6 506 4,6 3,602 225,1 530 363,2 26 148	2005 23/29 299 -6 2005 421 294 89 180 319.4 118.4 449 4.2 3,216 201.0 470 263.0 41 246	27 2 39/39 1/2 19/27 344 -1 2004 439 318 99 189 30 5,724 357.8 421 4.6 3,807 237.9 524 363 363 524 363 363 522 220	30 7 43/44 3/4 32/37 435 +13 2003 324 275 79 167 29 4,901 306.3 1,295 80.9 342 3.8 3,606 225.4 546 332 60.8 38 223	22 4 36/36 2/6 25/31 367 +4 2002 324 297 75 197 25 4,964 89.0 372 3.8 3,540 221.3 562 360.3 40 213	23 4 34/35 334 20/28 336 -4 2001 388 300 79 192 29 5,515 344.7 1,431 89.4 405 3.5 4,084 255.3 559 558 558 732 175	2000 191 27/33 346 0 2000 191 215 62 134 1,390 86.9 387 3.6 2,424 151.5 466 51.9 55 337	23 4 43/43 1/3 21/25 392 +19  1999 324 300 81 193 26 5,245 327.8 1,550 96.9 383 4.0 3,695 230.9 557 312 56.0 54 305
Passing Returns  EXTRA-PT KICKS 2-PT CONVERSIONS FIELD GOALS/FGA POINTS SCORED TURNOVER DIFF.  DEFENSE POINTS ALLOWED OPP FIRST DOWNS Rushing Passing Penalty OPP YARDS GAINED Avg per Game OPP RUSHING(net) Avg per Game Rushes Yards per Rush OPP PASSING(net) Avg per Game Passes Att. Completed Pct Completed Sacked Yards Lost INTERCEPTED BY	16 2 32/33 1/1 20/24 298 -3 339 331 55.6 1,307 76.9 34.4 4,671 439 665.4 39 2664 14	22 4 43/47 2/2 26/32 419 -3 354 331 390 204 37 5,607 329.8 4,169 245.2 628 395 629 433 316 16	33 3 51/53 4/7 20/28 491 +11 2020 439 391 6,372 398.3 1,933 120.8 4,5 4,5 4,439 277.4 630 423 67.1 19 154 154	29 4 50/52 1/2 8/18 402 +6 2019 331 335 5752 359.5 1,672 4,08 4,08 4,08 4,08 4,08 64.5 4,0 64.5 4,0 64.5 4,0 64.5	2018 303 298 303 298 182 18 5,334 333,4 1,663 116,9 4,3 3,471 216,9 533 337 3,471 216,9 533 337 347 1,216,9 533 337 347 1,216,9	14 1 31/33 0/0 35/42 334 -4 2017 356 323 68 231 24 5,248 328.0 1,420 88,8 3.6 3,6 3,828 239,3 605 369 369 61.0 43 272 12	29 1 39/41 0/5 22/24 381 0 2016 378 324 70 227 27 5,720 357.5 1,413 88.3 88.3 4.0 4,307 269.2 635 388 61.1 40 278	29/31 3/5 14/16 299 -14 2015 423 317 101 192 24 5,475 342.2 1,797 112.3 3.9 502 3.19 502 3.19 502 3.19 502 3.19 502 3.19 502 3.19 502 3.19 502 3.19 502 3.19 502 503 503 503 503 503 503 503 503 503 503	20 2 27/27 0/1 19/22 254 -10 1999 2014 438 357 119 211 27 5,968 373.0 2,195 4.3 3,773 235.8 545 347 347 63.7 39 222 12	22 3 41/41 0/0 25/29 362 2013 381 309 5,407 337.95 112.2 225.8 545 344 4.0 3,612 225.8 545 344 36 31 329 33,612 34,00 36,00	17 9 35/35 1/1 25/31 330 -4 171 ANS 2012 210 26 5,999 374.9 2,035 127.2 3,964 247.8 564 374 66.3 39 241 19	22 4 34/34 0/0 29/32 325 +1 317 324 56 5,682 355.1 28.63 3629 226.8 591 369 62.4 28 180 11	24 3 38/38 1/2 24/26 3556 -4 2010 339 356 5,883 367.7 1,851 115.7 4,032 252.0 625 410 65.6 640 272 17	16 4 37/37 1/2 27/32 354 4 2009 402 323 89 210 24 5,850 365.6 1,711 1069 4.3 4,139 258.7 604 404 66.9 63.2 224 20	13 4 40/40 1/1 29/33 375 +14 2008 234 276 81 166 29 4,698 293.6 1,502 9403 3.7 3,196 199.8 575 342 544 262 20	9 2 28/28 0/0 35/39 301 0 2007 297 268 80 165 23 4,665 291.6 1,478 92.4 369 4.0 3,187 199.2 569 349 61.3 40 241 22	2006 400 329 22/28 2206 400 329 121 181 27 5,915 369,7 2,313 144.6 4.6 4.6 3,602 225.1 530 335 63.2 26 148 17	20 5 30/32 0/1 23/29 -6 2005 421 294 89 180 25 5,110 319.4 1,894 1,894 1,42 201.0 470 296 63.0 41 246 9	27 2 39/39 1/2 19/27 344 -1 2004 439 318 99 189 30 5,724 357.8 1,917 14.6 3,807 237.9 524 333 63.5 63.5 32 220 18	30 7 43/44 3/4 32/37 435 +13 2003 324 275 79 167 29 4,901 306.3 1,295 80.9 3,42 3.8 3,606 225.4 546 332 60.8 38 223 21	22 4 36/36 2/6 25/31 367 +4 297 75 197 25 4,964 310.3 1,424 89.0 221.3 562 339 60.3 40 213 18	23 4 34/35 3/4 20/28 336 -4 2001 388 300 192 29 5,515 344.7 1,431 89.4 555.3 559 328 555.3 559 328 58.7 73 2175	18 6 37/38 0/0 27/33 346 0 5 2000 191 215 62 134 199 3,814 238.4 151.5 466 242 242 65 55 337 17	23 4 43/43 1/3 21/25 392 +19 1999 324 300 81 193 26 5,245 327.8 1,550 96.9 383 4.0 3,695 230.9 557 312 56.0 54 305 16
Passing Returns  EXTRA-PT KICKS 2-PT CONVERSIONS FIELD GOALS/FGA POINTS SCORED TURNOVER DIFF.  DEFENSE POINTS ALLOWED OPP FIRST DOWNS Rushing Passing Penalty OPP YARDS GAINED Avg per Game OPP RUSHING(net) Avg per Game Rushes Yards per Rush OPP PASSING(net) Avg per Game Passes Att. Completed Pct Completed Sacked Yards Lost INTERCEPTED BY Yards Returned	16 2 32/33 1/1 20/24 298 -3 359 339 215 31 55.6 1,307 76.9 33.4 4,671 274.8 671 439 65.4 39 264 14 149	22 4 43/47 2/2 26/32 419 -3 354 331 5,607 329.8 4,169 245.2 628 395 62.9 43 316 61.28	33 3 51/53 4/7 20/28 491 +11 2020 439 391 113 247 31 6,372 398.3 1,933 120.8 4,439 277.4 630 423 67.1 19 154 155 189	29 4 50/52 1/2 8/18 402 +6 2019 331 335 27 5,752 359.5 1,672 4,08 4,08 4,08 64.5 598 386 64.5 43 4276	28/31 0/1 26/30 310 -1 2018 303 298 182 18 5,334 333.4 1,863 146.9 4.3 3,471 216.9 533 337 63.2 98 11 120	14 10 31/33 0/0 35/42 334 -4 2017 356 323 231 24 5,248 328.0 1,420 88.8 3.6 3.6 3,628 239.3 605 369.0 61.0 43 272 154	29 1 39/41 0/5 22/24 381 0 2016 378 324 70 227 27 5,720 357.5 1,413 88.3 388.6 4.0 4,307 269.2 635 388 61.1 40 278	29/31 3/5 14/16 299 -14 2015 423 317 101 192 24 5,475 342.2 1,797 112.3 462 3.9 502 319 63.5 63.5 9271 11 164	20 2 27/27 0/1 19/22 254 -10 1999 2014 438 357 119 211 27 5,968 373.0 2,195 137.2 54.3 3,773 235.8 545 347 63.7 39 222 12	22 3 41/41 0/0 25/29 362 0 -2022 2013 381 329 108 191 30 5,407 337.9 142.6 4.0 3,612 225.8 545 344 63.1 63.1 36 227 13 113	17 9 35/35 1/1 25/31 330 -4 171 ANS 2012 471 358 120 26 5,999 374.9 2,035 127.3 3,964 247.8 66.3 39 4.2 119 358	22 4 34/34 0/0 29/32 325 +1 317 324 1111 187 26 5,682 355.1 2,053 3629 226.8 591 369 62.4 28 180 11 179	24 3 38/38 1/2 24/26 3556 2010 339 356 107 214 35 5,883 367.7 1,851 145.7 4,032 252.0 625 410 65.6 40 40 40 40 40 40 40 40 40 40	16 4 37/37 1/2 27/32 354 -4 2009 402 323 65.6 6 1,711 106.9 4.3 4,139 258.7 604 404 66.9 2 224 20 433	13 4 40/40 1/1 29/33 375 +14 2008 234 276 81 166 29 4,698 293.6 1,502 94.3 3.7 3,196 199.8 575 342 59.5 44 42 262 20 351	9 2 28/28 0/0 35/39 301 0 2007 297 268 80 165 23 4,665 291.6 1,478 92.4 369 4.0 3,187 199.2 569 349 61.3 40 241 22 358	13 8 32/32 3/3 322/28 324 +2 2006 400 329 55.1 530 56.5 56.5 56.5 56.5 56.5 56.5 56.5 56.	20 5 30/32 0/1 23/29 -6 2005 421 294 89 180 25 5,110 319.4 1.894 1.49 4.2 201.0 470 296 63.0 470 470 296 63.0 41 4246 9 129	27 2 39/39 1/2 19/27 344 -1 2004 439 318 30 5,724 357.8 1,917 142.1 4.6 3,807 237.9 524 333 63.5 63.5 222 220	30 7 43/44 3/4 32/37 435 +13 2003 324 275 79 167 29 4,901 306.3 1,295 80.9 342 3.8 3,606 225.4 546 332 60.8 38 223 21 312	22 4 36/36 2/6 25/31 367 +4 297 75 197 25 4,964 310.3 1,424 89.0 221.3 562 339 60.3 40 213 18 198	23 4 34/35 3/4 20/28 336 -4 2001 388 300 79 5,515 344.7 1,431 89.4 4,084 255.3 559 328 58.7 32 32 58.7 32 175 37 37	18 6 37/38 0/0 27/33 346 0 5 5 5 5 5 5 37 7 285 0 0 0 0 0 0 0 0 0 0 0 0 0 0 0 0 0 0 0	23 4 43/43 1/3 21/25 392 +19 1999 324 300 81 193 26 5,245 327.8 1,550 96.9 383 4.0 3,695 230.9 557 312 56.0 54 305 16 257
Passing Returns  EXTRA-PT KICKS 2-PT CONVERSIONS FIELD GOALS/FGA POINTS SCORED TURNOVER DIFF.  DEFENSE POINTS ALLOWED OPP FIRST DOWNS Rushing Passing Penalty OPP YARDS GAINED Avg per Game OPP RUSHING(net) Avg per Game Rushes Yards per Rush OPP PASSING(net) Avg per Game Passes Att. Completed Pct Completed Sacked Yards Lost INTERCEPTED BY Yards Returned Returned for TD	16 2 32/33 1/1 20/24 298 339 93 215 31 59.76 9 39.4 4,671 439 65.4 39 66.4 14 149 1	22 4 43/47 2/2 26/32 419 -3 354 331 390 204 37 5,607 329.8 4,169 245.2 628 395 629 433 316 16	33 3 51/53 477 20/28 491 +111 2020 439 391 6,372 398.3 1,933 120.8 4,5 4,439 277.4 630 423 67.1 19 154 154	29 4 50/52 1/2 8/18 402 +6 2019 331 335 95 213 27 5,752 359.5 1,672 104.5 4,0 4,0 4,0 64.5 43 276 14 158 1	28/31 0/1 26/30 310 -1 2018 303 298 98 182 18 5,334 33.4 1,863 116.4 429 533 337 63.2 39 63.2 39 41 11 120 2	14 1 31/33 0/0 35/42 334 -4 2017 356 323 68 231 24 5,248 328.0 1,420 88,8 3.6 3,6 3,828 239,3 605 369 369 61.0 43 272 12	29 1 39/41 0/5 22/24 381 0 2016 378 324 70 227 27 5,720 357.5 1,413 88.3 356 4.0 4,307 269.2 635 388 61.1 40 278 278	29/31 3/5 14/16 299 -14 2015 423 317 101 192 24 5,475 342.2 1,797 112.3 462 29.9 502 319 63.5 39 271 11 164 1	20 2 27/27 0/1 19/22 254 -10 1999 2014 438 357 119 211 27 5,968 373.0 2,195 4.3 3,773 235.8 545 347 347 63.7 39 222 12	22 3 41/41 0/0 25/29 362 0 	17 9 35/35 1/1 25/31 330 -4 171 ANS 2012 210 26 5,999 374.9 2,035 127.2 3,964 247.8 564 374 66.3 39 241 19	22 4 34/34 0/0 29/32 325 +1 3- DEFI 2011 317 324 111 1187 26 5,682 3,555.1 2,053 3,629 226.8 591 369 62.4 28 180 111 179 1	24 3 38/38 1/2 24/26 3556 -4 2010 339 356 5,883 367.7 1,851 115.7 4,032 252.0 625 410 65.6 640 272 17	16 4 37/37 1/2 27/32 354 4 2009 402 323 89 210 24 5,850 365.6 1,711 1069 4.3 4,139 258.7 604 404 66.9 63.2 224 20	13 4 40/40 1/1 29/33 375 +14 2008 234 276 81 166 29 4,698 293.6 1,502 93.9 403 3.7 3,196 575 342 59.5 44 262 20 351 3	9 2 28/28 0/0 35/39 301 0 2007 297 268 80 165 23 4,665 291.6 1,478 92.4 369 4.0 3,187 199.2 569 349 61.3 40 241 22 358 2	2006 400 329 22/28 2206 400 329 121 181 27 5,915 369,7 2,313 144.6 4.6 4.6 3,602 225,1 530 335 63,2 24 148 148 148	20 5 30/32 0/1 23/29 -6 2005 421 294 89 1180 25 5,110 319.4 14.8 449 4.2 3,216 63.0 470 296 63.0 41 246 9 129 2	27 2 39/39 1/2 344 -1 2004 439 318 99 30 5,724 357.8 1,917 119.8 421 4.6 3,807 237.9 524 333 63.5 32 220 18 225 1	30 7 43/44 3/4 32/37 435 +13 2003 324 275 79 167 29 4,901 306.3 1,295 80.9 342 3.8 3,606 225.4 546 332 60.8 38 223 21 312 3	22 4 36/36 2/6 25/31 367 +4 297 75 197 25 4,964 310.3 1,424 89.0 372 3.8 3,540 221.3 562 339 60.3 40 2013 18 198 3	23 4 34/35 3/4 20/28 336 -4 2001 388 300 192 29 5,515 344.7 1,431 89.4 555.3 559 328 555.3 559 328 58.7 73 2175	18 6 37/38 0/00 27/33 346 0 5 5 5 5 466 4 5 6 5 6 6 6 6 6 6 6 6 6 6	23 4 43/43 1/3 21/25 392 +19 1999 324 300 81 193 26 5,245 327.8 1,550 96.9 383 4.0 3,695 230.9 557 312 56.0 54 305 16 257 1
Passing Returns  EXTRA-PT KICKS 2-PT CONVERSIONS FIELD GOALS/FGA POINTS SCORED TURNOVER DIFF.  DEFENSE POINTS ALLOWED OPP FIRST DOWNS Rushing Passing Penalty OPP YARDS GAINED Avg per Game OPP RUSHING(net) Avg per Game Rushes Yards per Rush OPP PASSING(net) Avg per Game Passes Att. Completed Pct Completed Sacked Yards Lost INTERCEPTED BY Yards Returned Returned for TD OPP PUNT RETURNS	16 2 32/33 1/1 20/24 298 339 93 215 31 59.76 9 39.4 4,671 439 65.4 39 66.4 14 149 1	22 4 43/47 2/2 26/32 419 -3 354 331 90 204 37 5,607 329.8 84.6 368 368 39.9 4,169 245.2 628 395 62.9 43 316 16 128 2	33 3 51/53 4/7 20/28 491 +11 2020 439 391 113 247 31 6,372 398.3 1,933 120.8 427 4,5 4,439 277.4 630 423 67.1 19 154 154 154 154 154 169 179 189 190 190 190 190 190 190 190 19	29 4 50/52 1/2 8/18 402 +6 2019 331 335 27 5,752 359.5 1,672 4,08 4,08 4,08 64.5 598 386 64.5 43 4276	28/31 0/1 26/30 310 -1 2018 303 298 182 18 5,334 333.4 1,863 146.9 4.3 3,471 216.9 533 337 63.2 98 11 120	14 1 31/33 0/0 35/42 334 -4 2017 356 323 68 3231 24 5,248 328.0 1,420 88.8 398 398 605 3,628 239.3 605 369 61.0 43 272 12 12 14	29 1 39/41 0/5 22/24 381 0 2016 378 324 70 227 27 5,720 357.5 1,413 88.3 388.6 4.0 4,307 269.2 635 388 61.1 40 278	29/31 3/5 14/16 299 -14 2015 423 317 101 192 24 5,475 342.2 1,797 112.3 462 29.9 502 319 63.5 39 271 11 164 164 1	20 2 27/27 0/1 19/22 254 -10 1999 2014 438 357 119 27 5,968 373.0 2,195 137.2 515 3,773 235.8 545 347 63.7 39 222 12 12 12	22 3 41/41 0/0 25/29 362 0 -2022 2013 381 329 108 191 30 5,407 337.9 142.6 4.0 3,612 225.8 545 344 63.1 63.1 36 227 13 113	17 9 35/35 1/1 25/31 330 4 171 358 122 110 26 5,999 374.9 2,035 127.2 483 3964 247.8 564 374 66.3 39 241 19 358 4	22 4 34/34 0/0 29/32 325 +1 317 324 1111 187 26 5,682 355.1 2,053 3629 226.8 591 369 62.4 28 180 11 179	24/3/38/38/38/38/38/38/38/38/38/38/38/38/3	16 4 37/37 1/2 27/32 354 402 323 89 402 424 4.3 4,139 258.7 604 404 66.9 32 224 20 433 4	13 4 40/40 1/1 29/33 375 +14 2008 234 276 81 166 29 4,698 293.6 1,502 94.3 3.7 3,196 199.8 575 342 59.5 44 42 262 20 351	9 2 28/28 0/0 35/39 301 0 2007 297 268 80 165 23 4,665 291.6 1,478 92.4 369 4.0 3,187 199.2 569 349 61.3 40 241 22 358	32/32 3/33 22/28 324 +2 2006 400 329 121 181 27 5,915 369.7 2,313 144.6 506 4.6 4.6 3,602 225.1 530 335 63.2 26 148 148 148	20 5 30/32 0/1 23/29 -6 2005 421 294 89 180 25 5,110 319.4 1,894 14.2 201.0 470 296 63.0 471 472 991 432 443 444 445 445 446 447 447 448 448 448 448 448 448	27 2 39/39 1/2 19/27 344 -1 2004 439 30 5,724 357.8 1,917 119.8 421 4.6 4.6 3,807 237.9 524 333 63.5 32 220 18 225 1	30 7 43/44 3/4 32/37 435 +13 2003 324 275 79 167 29 4,901 306.3 1,295 80.9 342 3.8 3,606 225.4 546 332 60.8 38 223 21 312	22 4 36/36 25/31 367 +4 297 75 4,964 310.3 1,424 89.0 372 3.8 3,540 221.3 562 339 60.3 40 213 18 198 3 28	23 4 34/35 3/4 20/28 336 -4 2001 388 300 79 192 29 5,515 344.7 1,431 89.4 405 4,084 255.3 559 328 58.7 32 175 13 78 0 0	18 6 37/38 0/00 27/33 346 0 2000 191 215 62 8 42 42 51.9 55 337 17 285 4 6 28	23 4 43/43 1/3 21/25 392 +19 1999 324 300 81 193 26 5,245 327.8 1,550 96.9 383 4.0 3,695 230.9 557 312 56.0 54 305 16 257 1 45
Passing Returns  EXTRA-PT KICKS 2-PT CONVERSIONS FIELD GOALS/FGA POINTS SCORED TURNOVER DIFF.  DEFENSE POINTS ALLOWED OPP FIRST DOWNS Rushing Passing Penalty OPP YARDS GAINED Avg per Game OPP RUSHING(net) Avg per Game Rushes Yards per Rush OPP PASSING(net) Avg per Game Passes Att. Completed Pct Completed Sacked Yards Lost INTERCEPTED BY Yards Returned Returned for TD	16 2 32/33 1/1 20/24 298 359 93 215 31 1 5,978 351.6 1,307 76.9 390 65.4 39 264 14 149 1 1 5 5 59	22 4 4 43/47 2/2 26/32 419 -3 54 419 90 4204 37 5,607 329.8 84.6 368 395 62.9 43 316 16 128 2 22	33 3 51/53 4/7 20/28 491 +11 2020 439 391 113 247 398.3 1,933 120.8 427 4,5 4,439 277.4 630 423 67.1 19 154 154 154 159 159 159 159 159 159 159 159	29 4 50/52 1/2 8/18 402 +6 2019 331 335 95 359.5 1,672 104.5 44.0 4,080 255.0 598 386 64.5 43 276 141 158 158 1 158 1 158 1 158	28/31 0/1 26/30 310 -1 2018 303 298 98 182 18 5,334 116.4 429 533 337 63.2 39 248 11 120 2 33	14 1 31/33 0/0 35/42 334 -4 2017 356 323 68 231 24 5,248 328.0 1,420 88.8 398.3 605 3,628 239.3 605 369 61.0 43 272 121 154 0	29 1 39/41 0/5 22/24 381 0 2016 378 324 70 227 27 5,720 357.5 1,413 88.3 356 4.0 4,307 269.2 635 388 61.1 40 278 278 278 278 368 61.2 40 278 368 368 368 368 368 368 368 368 368 36	29/31 3/5 14/16 299 -14 2015 423 317 101 192 24 5,475 342.2 1,797 112.3 462 29.9 502 319 63.5 39 271 11 164 1	20 2 27/27 0/1 19/22 254 -10 1998 2014 438 357 119 5,968 373.0 2,195 137.2 515 34.3 3,773 235.8 545 347 63.7 39 222 12 122 1	22 3 41/41 0/0 25/29 362 0 	17 9 35/35 1/1 25/31 330 -4 171 358 122 100 26 5,999 374.9 2,035 127.2 483 3964 247.8 564 374 66.3 39 241 19 358 4 39	22 4 34/34 0/0 29/32 325 +1 377 324 111 1187 26 5,682 3,55.1 2,053 128.3 461 4.5 3,629 226.8 591 369 62.4 28 180 11 179 1 179 1 136	24/3 38/38 1/2 24/26 3556 -4 339 356 107 214 35 5,883 367.7 1,851 115.7 474 4,032 252.0 625 410 65.6 40 272 17 198 1 198 1 198	16 4 37/37 1/2 27/32 354 4 402 4.3 4 404 403 4 433 4 4 29	13 4 40/40 1/1 29/33 375 +14 2008 234 276 81 166 29 4,698 293.6 1,502 93.9 403 3.7 3,196 199.8 575 342 259.5 44 262 20 351 3 33 33 33 33 33 33 33 33 33 33 33 33	9 2 28/28 0/0 35/39 301 0 2007 297 268 80 165 23 4,665 291.6 1,478 92.4 369 4.0 3,187 199.2 569 349 61.3 40 241 22 358 2	13 8 32/32 373 22/28 324 +2 2006 400 329 121 181 27 2,313 144.6 506 4.6 3,602 225.1 530 335 63.2 26 148 17 282 2 2 33	2005 23/29 299 -6 2005 421 294 89 1180 25 5,110 319.4 449 420 201.0 470 296 63.0 41 246 9 129 2 32	27 2 39/39 1/2 344 -1 2004 439 318 99 30 5,724 357.8 1,917 119.8 421 4.6 3,807 237.9 524 333 63.5 32 220 18 225 1	30 7 43/44 3/4 32/37 435 +13 2003 324 275 79 167 29 4,901 306.3 1,295 80.9 342 3.8 3,606 225.4 546 332 60.8 38 223 21 312 3 30	22 4 36/36 2/6 25/31 367 +4 297 75 197 25 4,964 310.3 1,424 89.0 372 3.8 3,540 221.3 562 339 60.3 40 2013 18 198 3	23 4 34/35 334 20/28 336 -4 2001 388 300 79 192 29 5,515 344.7 1,431 89.4 405 4,084 255.3 559 328 58.7 32 175 137 78 0	18 6 37/38 0/00 27/33 346 0 5 5 5 5 466 4 5 6 5 6 6 6 6 6 6 6 6 6 6	23 4 43/43 1/3 21/25 392 +19 1999 324 300 81 193 26 5,245 327.8 1,550 96.9 383 4.0 3,695 230.9 557 312 56.0 54 305 16 257 1
Passing Returns  EXTRA-PT KICKS 2-PT CONVERSIONS FIELD GOALS/FGA POINTS SCORED TURNOVER DIFF.  DEFENSE POINTS ALLOWED OPP FIRST DOWNS Rushing Passing Penalty OPP YARDS GAINED Avg per Game OPP RUSHING(net) Avg per Game Rushes Yards per Rush OPP PASSING(net) Avg per Game Passes Att. Completed Pct Completed Sacked Yards Lost INTERCEPTED BY Yards Returned Returned for TD OPP PUNT RETURNS Avg return	16 2 32/33 1/1 20/24 298 359 339 93 351.6 1,307 76.9 390 65.4 39 665.4 39 264 14 149 1 18 5 59 10.8	22 4 43/47 2/2 26/32 419 -3 354 331 90 204 37 5,607 329.8 84.6 3.9 4,169 245.2 628 395 62.9 43 316 16 128 2 2 22 10.1	33 3 4/7 20/28 491 +11 2020 439 391 113 247 398.3 1,933 120.8 427 4.5 6,372 398.3 1,933 120.8 427 4.5 15 16 19 15 18 19 0 0 8.6	29 4 50/52 1/2 8/18 402 +6 2019 3331 335 95 213 27 5,752 359.5 1,672 104.5 4.0 4.0 80 64.5 43 276 145 43 276 1598 386 64.5 43 276 1598 386 64.5 43 276 1598 386 64.5 43 276 43 276 43 276 43 276 43 43 43 43 43 43 43 43 43 43 43 43 43	28/31 0/1 26/30 310 -1 2018 303 298 98 182 18 5,334 1,863 116.4 429 4.3 3,471 216.9 533 337 63.2 39 248 11 120 2 33 9,0	14 1 31/33 0/0 35/42 334 -4 2017 356 323 68 323 24 5,248 328.0 1,420 88.8 398 3.6 3,628 399 61.0 43 272 12 154 154 105 105 105 105 105 105 105 105	29 1 39/41 0/5 22/24 381 0 2016 378 324 70 227 27 5,720 357.5 1,413 88.3 356 4.0 4.307 269.2 635 388 61.1 40 278 68 0 0	25/2 29/31 3/5 14/16 299 -14 2015 423 317 101 192 24 5,475 342.2 1,797 112.3 462 3.9 502 319 63.5 39 271 11 164 1 164 1 12.9	20 2 27/27 0/1 19/22 254 -10 1999 2014 438 357 119 27 5,968 373.0 2,195 137.2 515 4.3 3,773 3,773 3,773 39 222 12 122 1 122 1 123 144 145 145 145 145 145 145 145 145 145	22 3 41/41 0/0 25/29 362 0 	17 9 35/35 1/1 25/31 330 -4 TITANS 2012 471 358 122 210 26 5,999 374.9 2,035 127.2 483 4.2 4.3 3,964 4.3 39 241 19 358 4 39 10.4	22 4 34/34 0/0 29/32 325 +1 317 324 111 187 26 5,682 355.1 2,053 3629 62.4 28 180 11 179 1 179 1 179 1 136 6.1	24 3 38/38 1/2 24/26 356 -4 ENSE 2010 339 356 107 1,851 115.7 474 3.9 4,032 252.0 625 410 65.6 40 272 17 198 1 198 1 198 198 198 198 19	16 4 37/37 1/2 27/32 354 4 402 4.3 4 404 66.9 32 224 20 433 4 4 29 7.2	13 4 4 40/40 1/1 29/33 375 +14 2008 293.6 1,502 93.9 403 3.7 575 342 59.5 44 262 20 20 351 3 2 9.1	9 2 28/28 0/0 35/39 301 0 2007 297 268 80 165 23 4,665 291.6 1,478 92.4 369 4.0 3,187 199.2 569 349 61.3 40 241 22 358 2 31 8.8	13 8 32/32 373 22/28 324 +2 2006 400 329 121 881 27 5,915 369.7 2,313 144.6 506 4.6 4.6 136 225.1 1530 335 63.2 26 148 17 7 282 2 2 2 3 3 8.4	2005 23/29 299 -6 2005 421 294 89 180 25 5,110 319.4 449 4.2 201.0 470 296 63.0 41 246 9 129 2 4.5	27 2 39/39 1/2 19/27 344 -1 2004 439 318 99 189 30 5,724 357.8 421 4.6 4.6 4.6 3,807 524 333 63.5 32 220 18 8 18 9 18 19 18 18 18 18 18 18 18 18 18 18 18 18 18	30 7 43/44 3/4 32/37 435 +13 2003 324 275 79 167 29 4,901 306.3 1,295 80.9 342 3.8 3,606 225.4 546 332 60.8 38 223 21 312 3 9.2	22 4 36/36 26 25/31 367 +4 297 75 197 25 4,964 310.3 1,424 89.0 372 2.3.8 3,540 221.3 40 213 18 198 3 3 28 13.9	23/4/35/34/20/28/336-4-4-29/35/35/35/35/35/35/35/35/35/35/35/35/35/	18 6 37/38 0/00 27/33 346 0 2000 191 215 62 134 1,390 86.9 387 466 242 51.9 55 337 17 17 285 4 6 28 5.7	23 4 43/43 1/3 21/25 392 +19  1999 324 300 81 193 26 5,245 327.8 1,550 96.9 383 4.0 3,695 230.9 557 312 56.0 54 305 16 257 1 45 7.4
Passing Returns  EXTRA-PT KICKS 2-PT CONVERSIONS FIELD GOALS/FGA POINTS SCORED TURNOVER DIFF.  DEFENSE POINTS ALLOWED OPP FIRST DOWNS Rushing Passing Penalty OPP YARDS GAINED Avg per Game OPP RUSHING(net) Avg per Game Rushes Yards per Rush OPP PASSING(net) Avg per Game Passes Att. Completed Pct Completed Sacked Yards Lost INTERCEPTED BY Yards Returned Returned for TD OPP PUNT RETURNS Avg return OPP KICKOFF RET	16 2 32/33 1/11 20/24 298 359 339 215 31 15,978 351.6 671 439 264 14 149 1 5 59 10.8 32 20.3	22 4 43/47 2/2 26/32 419 -3 354 331 90 204 37 5,607 329.8 84.6 368 3.9 4,169 4245.2 628 395 62.9 43 316 128 2 2 2 10.1	33 3 51/53 4/7 20/28 491 +11 2020 439 391 113 247 398.3 1,933 120.8 427 4.5 6,372 398.3 1,933 120.8 427 4.5 15 189 0 0 8.6 37	29 4 50/52 1/2 8/18 402 +6 2019 331 335 95 213 27 5,752 359.5 445 4.0 4.0 4.080 64.5 43 276 144 158 386 64.5 43 276 1598 386 64.5 43 276 1598 386 64.5 43 276 43 276 43 276 43 276 43 276 43 277 43 43 43 44 45 45 45 45 45 45 45 45 45 45 45 45	28/31 0/1 26/30 310 -1 2018 303 298 98 182 18 5,334 1,863 116.4 429 4.3 3,471 216.9 533 337 63.2 39 248 11 120 2 33 9.0 25	14 1 31/33 0/0 35/42 334 -4 2017 356 323 68 328.0 1,420 88.8 3.6 3,628 369 61.0 43 272 12 154 40 41 7.0 32	29 1 39/41 0/5 22/24 381 0 2016 378 324 70 227 27 5,720 357.5 1,413 88.3 356 4.0 4,307 269.2 68,53 61.1 40 278 12 68 6 0 9.6 9.6 9.6	25 2 29/31 3/5 14/16 299 -14 23 317 101 24 24 5,475 342.2 1,797 112.3 462 3.9 271 11 164 1 147 12.9 22	20 2 27/27 0/1 19/22 254 -10 1999 2014 438 357 119 211 27 5,968 373.0 2,195 137.2 515 4.3 3,773 2545 347 63.7 39 222 12 122 1 122 143 8.1 131	22 3 41/41 0/0 25/29 362 0 1-2022 2013 381 329 108 5,407 337.9 1,795 112.2 446 4.0 3,612 225.8 344 63.1 36 227 13 113 113 113 113 113 113 113	17 9 35/35 1/1 25/31 330 -4 TITANS 2012 471 358 122 210 26 5,999 374.9 2,035 127.2 483 4.2 3,964 4.3 39 241 19 358 4 39 10.4 33	22 4 34/34 0/0 29/32 325 +1 317 324 111 187 26 5,682 355.1 2,053 369 62.4 28 180 11 179 179 179	24 3 38/38 1/2 24/26 356 -4 ENSE 2010 339 356 107 214 35 5,883 367.7 1,851 115.7 474 3.9 4,032 625 410 65.6 40 272 17 198 1 198 198 198 198 198 198	16 4 37/37 1/2 27/32 354 4 404 404 404 404 404 403 44 404 403 44 404 40	13 4 40/40 1/1 29/33 375 +14 2008 293.6 61 575 342 205 44 262 20 351 3 32 9.1 61	9 2 28/28 0/0 35/39 301 0 2007 297 268 80 165 23 4,665 291.6 1,478 92.4 369 4.0 3,187 199.2 569 349 61.3 40 241 22 358 2 31 8.8	13 8 32/32 373 22/28 324 +2 2006 400 329 121 881 27 5,915 369.7 2,313 144.6 506 4.6 4.6 148 17 282 26 148 17 282 2 2 33 8.4 58	2005 30/32 299 -6 2005 421 294 89 180 25 5,110 319.4 449 4.2 4.2 4.2 4.2 4.6 63.0 41 246 9 129 2 4.5 57	27 2 39/39 1/2 19/27 344 -1 2004 439 318 99 189 30 5,724 357.8 1,917 119.8 421 4.6 4.6 3,807 25/24 333 63.5 32 220 18 285 1 1 6.3 1 6.3	30 7 43/44 3/4 32/37 435 +13 2003 324 275 79 167 29 4,901 306.3 1,295 80.9 342 3.8 225,4 546 332 60.8 38 223 21 312 3 9.2 81	22 4 36/36 25/31 367 +4 2002 324 297 75 197 25 4,964 310.3 3,72 3,8 60.3 40 213 18 198 198 3 2 2 139 6 199 7 199 8 199 199	23 4 34/35 334 20/28 336 -4 2001 388 300 79 192 29 5,515 344.7 1,431 89.4 405 3.5 4,084 255.3 328 175 13 78 0 0 36 78	18 6 37/38 0/0 27/33 346 0 2000 191 215 62 134 1,390 86.9 387 3.6 2,424 151.5 466 242 51.9 55 337 17 285 4 4 28 5.7 76	23 4 43/43 1/3 21/25 392 +19 1999 324 300 81 193 26 5,245 327.8 1,550 96.9 383 4.0 3,695 230.9 557 312 56.0 54 305 16 257 1 1 45 7.4 76
Passing Returns  EXTRA-PT KICKS 2-PT CONVERSIONS FIELD GOALS/FGA POINTS SCORED TURNOVER DIFF.  DEFENSE POINTS ALLOWED OPP FIRST DOWNS Rushing Passing Penalty OPP YARDS GAINED Avg per Game OPP RUSHING(net) Avg per Game Rushes Yards per Rush OPP PASSING(net) Avg per Game Passes Att. Completed Sacked Yards Lost INTERCEPTED BY Yards Returned Returned for TD OPP PUNT RETURNS Avg return OPP KICKOFF RET Avg return	16 2 32/33 1/11 20/24 298 359 339 215 31 15,978 351.6 671 439 264 14 149 1 5 59 10.8 32 20.3	22 4 43/47 2/2 26/32 419 354 331 331 37 5,607 329.8 4,169 245.2 628 395 4469 245.2 628 395 62.9 43 316 16 128 2 2 2 10.1 40 20.4	33 3 51/53 47 20/28 491 +11 2020 439 391 6,372 398.3 1,933 120.8 4,5 4,439 277.4 630 423 67.1 19 154 15 189 0 20 20 8.6 37 22,2	29 4 50/52 1/2 8/18 402 +6 2019 331 335 27 5,752 359.5 1,672 4.0 4,080 255.0 598 386 64.5 43 276 14 158 1 130 9,0 130 130 140 150 150 150 150 150 150 150 15	2018 303 298 182 18 5,334 182 18 5,334 162 4.3 33,471 216.9 533 337 63.2 3,471 216.9 533 337 248 11 120 2 3 33 39,0 25 27.8	14 1 31/33 0/0 35/42 334 -4 2017 356 323 68 231 24 5,248 328.0 1,420 88.8 3.6 3.6 3.69 3.69 3.69 43 272 154 0 41 7,0 0 32 32 32 32 32 32 33 34 34 34 34 34 34 34 34 34 34 34 34	29 1 39/41 0/5 22/24 381 0 2016 378 70 227 27 5,720 357.5 1,413 8.36 4.0 4.307 269.2 635 388 61.1 40 278 12 68 0 36 9.6 9.6 21 22.0	29731 3/5 29931 4/16 299 -14 2015 423 317 101 192 24 5,475 342.2 3.9 502 319 502 319 63.5 39 271 11 164 1 47 12.9 22 27.2	20 2 27/27 0/1 19/22 254 -10 2014 438 357 119 211 27 5,968 373.0 2,195 137.2 337.3 235.8 545 347 63.7 39 222 12 122 1 143 8.1 8.1 8.1 8.1 8.1 8.1 8.1 8.1 8.1 8.1	22 3 41/41 0/0 25/29 362 2013 381 309 1,795 1446 4.0 3,612 225.8 545 344 4.0 361 227 13 113 1 35 60.0 45 60.0	17 9 35/35 1/1 25/31 330 -4 171 ANS 2012 210 26 5,999 374,9 2,035 148 374 247.8 564 374 378 4.2 3,964 4 379 358 4 39 10.4 33 26.1	22 4 34/34 0/0 29/32 325 +1 317 324 56 5,682 355.1 2,63 369 226.8 180 11 179 1 36 6.1 30 22.7	24 38/38 1/2 24/26 3556 2010 339 356 107 214 35 5,883 367.7 1,851 11574 4,032 252.0 625 410 272 17 198 1 35 6.1 56 6.1	16 4 37/37 1/2 27/32 354 4 4 04 4 04 4 04 3 4 2 2 4 2 2 4 3 4 4 2 9 7.2 71 24.1	13 4 4 40/40 1/1 29/33 375 +14 2008 293.6 1,502 943.3 3.7 3,196 295.5 44 262 20 351 3 32 9.1 61 25.0	9 2 28/28 0/0 35/39 301 0 2007 297 268 80 165 23 4,665 291.6 1,478 92.4 369 4.0 3,187 199.2 569 349 61.3 40 241 22 358 2 31 8.8	13 8 32/32 3/32 22/28 324 +2 2006 400 329 5.5 15 369.7 2,313 144.6 36.6 4.6 3,602 225.1 530 335 63.2 26 148 17 282 2 33 8.4 58 21.8	2005 30/32 299 -6 2005 421 294 180 25 5,110 319.4 4,2 3,216 201.0 470 296 30.0 41 246 9 129 2 32 4.5 57 22.6	27 2 39/39 1/2 19/27 344 -1 2004 439 30 5,724 357.8 1,917 119.8 14.6 3,807 237.9 524 333 63.5 32 220 18 285 1 31 6.3 6.3 6.3 6.3 6.3 6.3 6.3 6.3	30 7 43/44 3/4 32/37 435 +13 2003 324 275 79 167 29 4,901 306.3 1,295 80.9 3,42 3.8 3,606 225.4 546 332 60.8 38 223 21 312 3 3 9.2 81 18.8	22 4 36/36 2/6 25/31 367 +4 297 75 197 25 4,964 310.3 3,540 221.3 562 339 30.3 40 213 18 198 3 2 8 13.9 13.9	23 4 34/35 3/4 20/28 336 -4 2001 388 300 79 192 29 5,515 344.7 1,431 89.4 255.3 559 328 328 787 175 13 78 0 36 7.3 14.9	18 6 37/38 0/0 27/33 346 0 5 240 1 9 1 1 1 1 1 1 1 1 1 1 1 1 1 1 1 1 1	23 4 43/43 1/3 21/25 392 +19  1999 324 300 81 193 26 5,245 327.8 1,550 96.9 383 4.0 3,695 230.9 557 312 56.0 54 305 16 257 1 45 7.4 76 21.0
Passing Returns  EXTRA-PT KICKS 2-PT CONVERSIONS FIELD GOALS/FGA POINTS SCORED TURNOVER DIFF.  DEFENSE POINTS ALLOWED OPP FIRST DOWNS Rushing Passing Penalty OPP YARDS GAINED Avg per Game OPP RUSHING(net) Avg per Game Rushes Yards per Rush OPP PASSING(net) Avg per Game Passes Att. Completed Passes Att. Completed Sacked Yards Lost INTERCEPTED BY Yards Returned Returned for TD OPP PUNT RETURNS Avg return OPP KICKOFF RET Avg return OPP TOUCHDOWNS	16 2 32/33 1/1 20/24 298 339 93 215 31 95.66 1,307 76.9 390 65.4 39 65.4 39 10 10 10 10 10 10 10 10 10 10 10 10 10	22 4 4 3/47 2/2 26/32 419 -3 354 37 90 4,169 245.2 628 395 62.9 43 316 128 2 22 10.1 40 20.3 8 14 24	33 3 51/53 477 20/28 491 +111 2020 439 391 6,372 398.3 1,933 120.8 4,439 277.4 630 423 67.1 19 154 155 189 0 20 20 20 20 20 20 20 20 20	29 4 50/52 1/2 8/18 402 +6 2019 331 335 27 5,752 359.5 1,672 104.5 4,08 4,08 64.5 43 43 43 40 4,08 64.5 43 43 43 43 43 43 43 43 43 43	28/31 0/1 26/30 310 -1 2018 303 298 182 18 5,334 333.4 1,863 116.4 429 533 337 63.2 39 63.2 39 248 11 120 2 2 33 9.0 2 27.8 32 9 21	14 1 31/33 0/0 35/42 334 -4 2017 356 323 24 5,248 328.0 1,420 88.8 3.6 3.6 3.828 239.3 605 369 61.0 41 41 7.0 32 23.4 32.4	29 1 39/41 0/5 22/24 381 0 2016 378 324 70 227 27 5,720 357.5 1,413 88.3 356 61.1 40 4.0 4,307 269.2 635 388 61.1 40 0 36 9.6 9.6 9.6 9.6 9.6 9.6 9.6 9.6 9.6 9.	29/31 3/5 14/16 299 -14 2015 423 317 101 192 24 5,475 342.2 1,797 112.3 462 3,99 502 319 63.5 39 63.5 39 61.5 11 164 1 47 12.9 22 7.2 571 11 34	20 2 27/27 0/1 19/22 254 -10 1999 2014 438 357 119 27 5,968 373.0 2,195 137.2 515 545 347 63.7 39 222 12 12 12 12 13 13 13 13 13 13 13 13 13 13 13 13 13	22 3 41/41 0/0 25/29 0 362 0 381 309 5,407 337.9 1,795 142.6 4.0 3,612 225.8 545 344 63.1 36 227 13 113 1 35 6.0 45 40 40 40 40 40 40 40 40 40 40	17 9 35/35 1/1 25/31 330 -4 171 358 122 110 26 5,999 374.9 2,035 127.2 483 39 10.4 33 26.1 55 56 16 31	22 4 34/34 0/0 29/32 325 +1 317 324 111 187 26 5,682 355.1 2,053 128.3 1	24/338/38 1/2 24/26 3556 -4 339 356 107 2144 35 5,883 367.7 1,851 115.7 474 4032 252.0 625 410 65.6 40 71 198 1 35 6.1 562 4.8 32 7 23	16 4 37/37 1/2 27/32 354 4 4 4 4 4 4 4 3 4 4 4 4 4 4 4 4 4 4	13 4 4 40/40 1/1 29/33 375 +14 2008 81 166 29 4,698 293.6 1,502 94.9 33.7 3,196 199.8 575 342 594 4262 20 351 3 22 99.1 61 25.0 25	9 2 28/28 0/0 35/39 301 0 2007 297 268 80 165 23 4,665 291.6 1,478 92.4 369 349 61.3 40 241 22 358 2 31 8.8 58 24.2	13 8 32/32 3/3 32 22/28 324 +2 2 2006 400 329 50.5 506 3.2 26 50.2 26 148 177 282 2 2 33 8.4 58 21.8 46 20 24 4	2005 30/32 0/1 23/29 299 -6 2005 421 294 89 1180 25 5,110 319.4 449 201.0 470 296 63.0 41 246 9 129 2 32 4.5 57 51 12 33	27 2 39/39 1/2 19/27 344 -1 2004 439 30 57,724 357,8 421 4,6 3,807 237,9 524 333 63.5 32 220 18 285 1 1,31 6.3 6.3 6.3 6.3 6.3 6.3 6.3 6.3 6.3 6.3	30 7 43/44 3/4 32/37 435 +13 2003 324 275 79 167 29 4,901 306.3 1,295 80.9 342 546 332 60.8 38 225.4 546 332 60.8 38 223 21 312 3 30 9.2 80.9 18.2 80.9 18.2 80.9 80.9 80.9 80.8 80.8 80.8 80.8 80.8	22 4 36/36 2/6 25/31 367 +4 297 75 197 25 4,964 310.3 1,424 89.0 372 221.3 38 3,540 221.3 39 60.3 40 221.3 18 198 3 28 13.9 7 4	23 4 34/35 334 20/28 336 -4 2001 388 300 79 192 29 5,515 344.7 1,431 89.4 405 255.3 559 328 58.7 32 28 58.7 32 175 13 78 0 36 7.9 12 29 175 24.9 46 47 24.9	18 6 37/38 0/00 27/33 346 0 5 5 5 5 5 5 7 76 20.9 20 20 7 10 10	23 4 43/43 1/3 21/25 392 +19 392 392 300 81 193 26 5,245 327.8 1,550 96.9 383 4.0 3,695 230.9 557 312 56.0 54 305 16 257 1 1 45 7,4 76 21.0 39 8 8 8 1,4 9 1,4 1,6 1,6 1,6 1,6 1,6 1,6 1,6 1,6 1,6 1,6
Passing Returns  EXTRA-PT KICKS 2-PT CONVERSIONS FIELD GOALS/FGA POINTS SCORED TURNOVER DIFF.  DEFENSE POINTS ALLOWED OPP FIRST DOWNS Rushing Passing Penalty OPP YARDS GAINED Avg per Game OPP RUSHING(net) Avg per Game Rushes Yards per Rush OPP PASSING(net) Avg per Game Passes Att. Completed Pct Completed Sacked Yards Lost INTERCEPTED BY Yards Returned Returned for TD OPP PUNT RETURNS Avg return OPP KICKOFF RET Avg return OPP TOUCHDOWNS Rushing	16 2 32/33 1/1 20/24 298 339 3215 31 95,978 351.6 1,307 76.9 33.4 4,671 274.8 671 439 65.4 39 10.8 559 10.8 32 20.3 41 9	22 4 43/47 2/2 26/32 419 -3 354 331 5,607 329.8 84.6 3.9 4,169 245.2 62.8 395 62.9 43 316 128 2 2 2 10.1 4 4 0 2 2 3 3 3 4 3 3 4 4 4 4 4 4 4 4 4 4 4 4	33 3 51/53 4/7 20/28 491 +11 2020 439 391 113 247 398.3 1,933 120.8 4,439 277.4 630 423 67.1 19 0 20 8.6 8.6 37 22.2 55 18	29 4 50/52 1/2 8/18 402 +6 2019 331 335 27 5,752 359.5 1,672 104.5 4,08 4,08 64.5 43 36 64.5 43 158 1 158 1 158 1 199.0 9.0 9.0 9.0 9.0 9.0 9.0 9.0	28/31 0/1 26/30 310 -1 2018 303 298 182 18 5,334 333,4 1,863 116,4 4,3 3,471 216,9 533 337 63,2 248 11 120 2 2 2 2 3 3 9,0 2 5,78 2 9,0 2 5,78 3 9,0 2 9,0 1 2 9,0 1 1 1 1 1 1 1 2 2 3 3 3 9,0 1 1 1 1 2 2 3 3 3 3 3 3 3 3 3 3 3 3 3	14 1 31/33 0/0 35/42 334 -4 2017 356 323 231 24 5,248 328.0 1,420 88.8 3.6 605 3,628 239.3 605 369 61.0 43 272 154 0 47.0 7.0 47.0 7.0 47.0 7.0 47.0 47.0	29 1 39/41 0/5 22/24 381 0 2016 378 324 70 2277 27 5,720 357.5 1,413 88.3 388.6 61.1 40 40 269.2 635 388 61.1 40 9.6 9.6 9.6 9.6 9.6 9.1	25/2 29/31 3/5 14/16 299 -14 2015 423 317 101 192 24 5,475 342.2 1,797 112.3 462 3.9 502 319 63.5 39 63.5 39 271 11 164 1 1.2 2 2 2 2 2 2 1,797 11,10	20 2 27/27 0/1 19/22 254 438 357 119 211 27 5,968 373.0 2,195 515 545 347 63.77 39 222 12 122 1 1 43 8.1 31 31 27 63.73	22 3 41/41 0/0 25/29 362 0 -2022 2013 381 30 5,407 337.9 1,795 142.6 4.0 3,612 225.8 545 344 63.1 36 227 13 113 1 35 6.0 45 24.4 40 21	17 9 35/35 1/1 25/31 330 -4 171 26 5.999 374.9 2,035 127.2 3,964 247.8 66.3 39 4.2 19 358 4 39 10.4 33 26.1 55 16	22 4 34/34 0/0 29/32 3255 +1 317 324 1111 187 26 5,682 355.1 2,053 128.1 3629 226.8 591 369 62.4 28 111 179 1 36 6.1 30 22.7 34 10	24 3 38/38 1/2 24/26 3556 2010 339 356 107 214 35 5,883 367.7 1,851 145.7 4,032 252.0 625 410 65.6 40 272 17 198 1 35 6.1 56 6.1 56 24.8 32 7	16 4 37/37 1/2 27/32 3554 -4 240 24 365.6 6 1,711 66.9 404 66.9 32 224 224 224 224 33 4 229 7.2 271 24.1 48 16	13 4 40/40 1/1 29/33 375 +14 2008 234 276 81 166 29 4,698 293.6 1,502 943.9 33.7 3,196 575 342 59.5 44 42 262 20 351 3 3 3 2 2 1 6 6 1 5 9 1 9 1 9 1 9 1 9 1 9 1 9 1 9 1 9 1	9 2 28/28 0/0 35/39 301 0 2007 297 268 80 165 23 4,665 291.6 1,478 92.4 369 4.0 3,187 199.2 569 349 61.3 40 241 22 358 2 31 8.8 8 8 8 8 8 8 8 8 8 8 8 8 8 8 8 8 8	13 8 32/32 3/3 22/28 324 +2 2 2006 400 329 55 56 3.2 25 1 4 6 6 6 4 6 6 7 225 1 7 282 2 2 6 3 3 8 4 4 58 21.8 46 20	2005 30/32 0/1 23/29 299 -6 2005 421 294 89 11,894 1,894 1,494 4,2 3,216 63.0 470 296 63.0 41 41 9 129 2 4.5 57 22.6 51 12	27 2 39/39 1/2 19/27 344 -1 2004 439 30 5,724 357.8 1,917 142.1 4.6 3,807 237.9 524 333 63.5 32 220 18 285 1 6.3 6.3 6.3 6.3 6.9 9.9 1 1 9.9 1 9.9 1 1 1 1	30 7 43/44 3/4 32/37 435 +13 2003 324 275 79 167 29 4,901 306.3 1,295 80.9 342 3.8 3,606 225.4 546 332 60.8 38 223 21 312 3 30 9.2 18 18 18 18 18 18 18 18 18 18 18 18 18	22 4 36/36 2/6 25/31 367 +4 297 75 197 25 4,964 310.3 1,424 89.0 221.3 562 339 60.3 40 2213 18 198 3 28 13.9 74 20.0 0	23 4 34/35 3/4 20/28 336 -4 2001 388 300 79 9 5,515 344.7 1,431 89.45 4,084 255.3 559 328 78.7 175 13 78 0 13 14 175 175 175 175 175 175 175 175	18 6 37/38 0/0 27/33 346 0 5 5 5 5 5 5 5 7 76 20.9 7 100 100 100 100 100 100 100 100 100 1	23 4 43/43 1/3 21/25 392 +19 1999 324 300 81 193 26 5,245 327.8 1,550 96.9 383 4.0 3,695 230.9 557 312 560 54 305 16 257 1 1 4 7 6 21.0 39 8



## **2022 TENNESSEE TITANS REGULAR SEASON STATISTICS**

Won 7, Lost 10										
Date	W-L	Score	ОТ	Opponent	Attendance					
09/11	L	20-21		N.Y. Giants	67,805					
09/19	L	7-41		at Buffalo	70,683					
09/25	W	24-22		Las Vegas	68,649					
10/02	W	24-17		at Indianapolis	65,781					
10/09	W	21-17		at Washington	51,836					
10/23	W	19-10		Indianapolis	69,459					
10/30	W	17-10		at Houston	68,467					
11/06	L	17-20	OT	at Kansas City	73,475					
11/13	W	17-10		Denver	69,240					
11/17	W	27-17		at Green Bay	77,506					
11/27	L	16-20		Cincinnati	69,441					
12/04	L	10-35		at Philadelphia	69,879					
12/11	L	22-36		Jacksonville	68,409					
12/18	L	14-17		at L.A. Chargers	70,240					
12/24	L	14-19		Houston	66,634					
12/29	L	13-27		Dallas	69,292					
01/07	L	16-20		at Jacksonville	70,050					
Statistic			Tο	nn	Onn					

Statistic	Tenn.	Орр.
Total First Downs	277	339
Rushing	104	93
Passing	153	215
Penalty	20	31
3rd Down: Made/Att	80/219	77/225
3rd Down Pct.	36.5	34.2
4th Down: Made/Att	9/17	19/26
4th Down Pct.	52.9	73.1
Possession Avg.	29:16	30:44
Total Net Yards	5045	5978
Avg. Per Game	296.8	351.6
Total Plays	992	1100
Avg. Per Play	5.1	5.4
Net Yards Rushing	2131	1307
Avg. Per Game	125.4	76.9
Total Rushes	487	390
Net Yards Passing	2914	4671
Avg. Per Game	171.4	274.8
Sacked/Yards Lost	49/313	39/264
Gross Yards	3227	4935
Att./Completions	456/285	671/439
Completion Pct.	62.5	65.4
Had Intercepted	11	14
Punts/Average	90/53.1	84/45.1
Net Punting Avg.	90/44.0	84/40.5
Penalties/Yards	111/956	115/836
Fumbles/Ball Lost	23/12	19/6
Touchdowns	34	41
Rushing	16	9
Passing	16	29
Returns	2	3

Score By Periods	Q1	Q2	Q3	Q4	ОТ	PTS
Team	83	121	57	37	0	298
Opponents	57	103	105	91	3	359

Scoring	TD	Rush	Rec	Ret	K-PAT	FG	s	PTS
Bullock	0	0	0	0	28/28	17/20	0	79
Henry	13	13	0	0			0	78
Hilliard	4	0	4	0			0	24
Okonkwo	3	0	3	0			0	20
Westbrook-Ikhine	3	0	3	0			0	18
Burks	2	0	1	1b			0	12
Hooper	2	0	2	0			0	12
Tannehill	2	2	0	0			0	12
Woods	2	0	2	0			0	12
Shudak	0	0	0	0	1/1	3/4	0	10
Adams	1	0	0	1a			0	6
Swaim	1	0	1	0			0	6
Willis	1	1	0	0			0	6
Lambo	0	0	0	0	3/4	0/0	0	3
Team	34	16	16	2	32/33	20/24	0	298
Opponents	41	9	29	3	32/34	25/27	0	359

a - 76-yd interception return vs. Ind (10/23); b - fumble recovery in end zone vs. Cin (11/27)

2-Pt Conv: Okonkwo, TM 1-1, OPP 3-7

Sacks: Autry 8, Simmons 7.5, Walker 7, Weaver 5.5, Dupree 4, Edwards 3, Tart 1.5, Cole 1, N. Jones 1, Okuayinonu 0.5, TM 39, OPP 49

FUM/Lost: Henry 6/3, Dobbs 4/2, Tannehill 3/2, Willis 3/2, Philips 2/2, Board 1/0, Hooker 1/0, Kinsey 1/0, Thompson 1/0, Woods 1/1

Rushing	No. 349	<u>Yds</u> 1538	<u>Avg</u> 4.4	Long 56	<u>TD</u> 13		
Henry Hilliard	22	145	6.6	30	0		
Willis	27	123	4.6	17	1		
Tannehill	34	98	2.9	17	2		
Haskins	25	93	3.7	12	0		
Burks	4	47	11.8	20	0		
Dobbs	8	44	5.5	11	0		
Ward	5	25	5.0	12	0		
Chestnut	9	12	1.3	5	0		
McMath	1	4	4.0	4	0		
Okonkwo	3	2	0.7	6	0 <b>16</b>		
Team Opponents	487 390	2131 1307	4.4 3.4	56 68	9		
Орроненка	330	1307	3.4	00	3		
Receiving	No.	Yds	Avg	Long	TD		
Woods	53	527	9.9	41	2		
Hooper	41	444	10.8	24	2		
Burks	33	444	13.5	51	1		
Henry	33	398	12.1	69	0		
Okonkwo	32	450	14.1	48	3		
Westbrook-Ikhine Hilliard	25 21	397 177	15.9 8.4	63t 31	3 4		
Swaim	12	58	4.8	13	1		
Haskins	11	57	5.2	10	Ó		
Philips	8	78	9.8	21	0		
Conley	4	46	11.5	27	0		
Hollister	3	54	18.0	27	0		
Chestnut	3	41	13.7	33	0		
McMath	2	40	20.0	39	0		
Ward	2	7	3.5	4	0		
Board Kinsev	1 1	6 3	6.0 3.0	6 3	0		
Team	285	3 <b>227</b>	3.0 <b>11.3</b>	69	1 <b>6</b>		
Opponents	439	4935	11.2	75t	29		
Interceptions	No.	Yds	Avg	Long	TD		
Byard	4	57 4	14.3	28	0		
Long Adams	2 1	4 76	2.0 76.0	4 76t	0 1		
Gibbens	1	70	7.0	701	0		
McCreary	1	4	4.0	4	0		
Mitchell	1	1	1.0	1	0		
Fulton	1	0	0.0	0	0		
Hooker	1	0	0.0	0	0		
Kalu	1	0	0.0	0	0		
Tart	1	0	0.0	0	0		
Team Opponents	14 11	149 179	10.6 16.3	76t 43t	1		
Орропента		175	10.5	431	•		
<u>Punting</u>	No.	Yds	Avg	Net	TB	In	Lg
Stonehouse	90	4779	53.1	44.0	9	30	74
Team	90	4779	53.1	44.0	9	30	74
Opponents	84	3789	45.1	40.5	4	32	69
Punt Returns	Ret	FC	Yds	Avg	Long	TD	
Board	14	5	147	10.5	19	0	
Woods	11	14	90	8.2	21	0	
Philips	5	2	62	12.4	46	0	
Hilliard	2	0	4	2.0	4	0	
Kinsey Hooker	2 1	3 0	0	0.0	0 0	0 0	
Thompson	1	0	0	0.0	0	0	
Team	36	24	303	8.4	46	Õ	
Opponents	59	11	636	10.8	27	0	
Kickoff Returns	No.	Yds	Avg	Long	TD		
Haskins Chestnut	19 10	414 215	21.8 21.5	37 33	0		
Board	4	82	20.5	22	0		
Cannon	2	33	16.5	19	0		
Hilliard	1	23	23.0	23	0		
Ward	1	25	25.0	25	Ö		
Team	37	792	21.4	37	0		
Opponents	32	648	20.3	54	0		
Field Goals	1-19	20-29	30-39	40-49	50±		
Bullock	0/0	5/5	5/5	6/8	1/2		
Shudak		1/1	2/3	0/0	0/0		
Oriddak	0/0			0/0			
Team Opponents	0/0 0/0 0/0	6/6 7/7	7/8 10/10	6/8 6/7	1/2		

Bullock: (46G,23G,47N) () (48G) (44G) () (27G,28G,38G,48G) (48N,29G) (44G) (35G) () (36G) () (51N) () (37G,29G) (51G,39G,41G)

10/10 6/7

2/3

0/0

Opponents

7/7

<u>Passing</u>	Att	Cmp	Yds	Cmp%	Yds/Att	TD	TD%	Int	Int%	Long	Sack/Lost	Rating
Tannehill	325	212	2536	65.2	7.80	13	4.0	6	1.8	69	33/238	94.6
Dobbs	68	40	411	58.8	6.04	2	2.9	2	2.9	39	6/26	73.8
Willis	61	31	276	50.8	4.52	0	0.0	3	4.9	48	10/49	42.8
Henry	2	2	4	100.0	2.00	1	50.0	0	0.0	3t	0/0	118.8
Team	456	285	3227	62.5	7.08	16	3.5	11	2.4	69	49/313	85.3
Opponents	671	439	4935	65.4	7.35	29	4.3	14	2.1	75t	39/264	93.0



## 2022 TENNESSEE TITANS REGULAR SEASON DEFENSIVE STATISTICS

DI AVED		ACKLES		SAC		000		١	INTERCEPTIONS			-		FUMBLES	
PLAYER	Tot	Solo	Asst	Sk	Yds	QBP	TFL	No	Yds	Lg	TD	PD	FF	FR	Yds
Byard, Kevin	106	69	37	0.0	0.0	2	0	4	57	28	0	6	0	0	0
Long Jr., David	86	52	34	0.0	0.0	5	7	2	4	4	0	5	0	0	0
McCreary, Roger	85	70	15	0.0	0.0	1	2	1	4	4	0	8	0	0	0
Rice, Monty	63	36	27	0.0	0.0	3	4	0	0	0	0	1	0	0	0
Adams, Andrew	60	42	18	0.0	0.0	4	0	1	76	76t	1	3	0	0	0
Simmons, Jeffery	53	25	28	7.5	65.0	43	9	0	0	0	0	7	1	0	0
Cole, Dylan	51	34	17	1.0	9.0	3	4	0	0	0	0	1	0	0	0
Fulton, Kristian	48	35	13	0.0	0.0	0	3	1	0	0	0	5	1	1	0
Hooker, Amani	46	39	7	0.0	0.0	4	1	1	0	0	0	3	1	1	0
Mitchell, Terrance	39	31	8	0.0	0.0	0	1	1	1	1	0	4	1	0	0
Kalu, Joshua	38	20	18	0.0	0.0	1	1	1	0	0	0	5	1	0	0
Tart, Teair	34	20	14	1.5	13.0	22	5	1	0	0	0	6	0	1	0
Walker, DeMarcus	32	23	9	7.0	47.0	29	10	0	0	0	0	0	0	0	0
Weaver, Rashad	27	18	9	5.5	27.0	39	7	0	0	0	0	6	2	1	0
Autry, Denico	27	17	10	8.0	56.0	45	8	0	0	0	0	4	2	0	0
Gibbens, Jack	27	16	11	0.0	0.0	0	0	1	7	7	0	1	0	0	0
Avery, Tre	23	20	3	0.0	0.0	0	1	0	0	0	0	9	0	0	0
Cunningham, Zach	23	14	9	0.0	0.0	1	0	0	0	0	0	1	0	0	0
Strong, Kevin	23	14	9	0.0	0.0	12	0	0	0	0	0	2	0	0	0
Dupree, Bud	18	14	4	4.0	24.0	33	6	0	0	0	0	1	1	2	0
Edwards Jr., Mario	17	11	6	3.0	18.0	23	4	0	0	0	0	1	0	0	0
Schobert, Joe	16	12	4	0.0	0.0	0	0	0	0	0	0	0	1	0	0
Jones, Naguan	16	6	10	1.0	1.0	3	2	0	0	0	0	0	0	0	0
Mabin, Greg	13	10	3	0.0	0.0	0	0	0	0	0	0	0	0	0	0
Okuayinonu, Sam	11	3	8	0.5	4.0	2	0	0	0	0	0	0	0	0	0
Farley, Caleb	10	9	1	0.0	0.0	0	0	0	0	0	0	0	0	0	0
Johnson Jr., Lonnie	9	7	2	0.0	0.0	0	0	Ö	0	0	0	0	Ö	0	0
Reid, John	5	5	0	0.0	0.0	0	0	Ö	0	0	0	0	Ö	0	0
Amadi, Ugo	5	4	1	0.0	0.0	0	0	Ö	0	0	0	0	Ö	0	0
Molden, Elijah	5	4	1	0.0	0.0	1	1	Ö	0	0	0	0	Ö	0	0
Basham, Tarell	5	1	4	0.0	0.0	4	1	Ö	0	0	0	0	0	0	0
Adeniyi, Ola	3	2	1	0.0	0.0	3	0	0	0	0	0	0	0	0	0
Jones, Joe	2	2	0	0.0	0.0	0	0	Ö	0	0	0	0	0	0	0
Murchison, Larrell	2	1	1	0.0	0.0	1	0	0	0	0	0	0	0	0	0
Tuszka, Derrek	2	1	1	0.0	0.0	Ö	0	0	0	0	0	0	0	0	0
Jackson, Chris	1	1	0	0.0	0.0	0	0	0	0	0	0	0	0	0	0
Ray, Wyatt	1	1	0	0.0	0.0	1	0	0	0	0	0	0	0	0	0
Hand, Da'Shawn	0	0	0	0.0	0.0		0	0	0	0	0	0	0	0	0
Total	1,032	689	343	39.0	264.0	286	77	14	149	76t	1	<b>79</b>	11	6	0

## **TITANS SPECIAL TEAMS STATISTICS**

	TACKLES			FUM	BLES	E	BLOCKS	
PLAYER	Tot	Solo	Asst	FF	FR	PAT	FG	PUNT
Jones, Joe	16	11	5	0	0	0	0	0
Cole, Dylan	14	8	6	0	0	0	0	0
Haskins, Hassan	13	9	4	0	0	0	0	0
Rader, Kevin	9	7	2	0	0	0	0	0
Okonkwo, Chig	7	5	2	0	0	0	0	0
Hilliard, Dontrell	7	4	3	0	0	0	0	0
Smith, Andre	6	4	2	0	0	0	0	0
Avery, Tre	6	3	3	0	1	0	0	0
Kalu, Joshua	4	4	0	0	0	0	0	0
Thompson, Josh	4	2	2	0	0	0	0	0
Hollister, Cody	4	1	3	0	0	0	0	0
Harris, Davontae	3	3	0	0	0	0	0	0
Rice, Monty	3	3	0	0	0	0	0	0
Adams, Andrew	2	2	0	0	0	0	0	0
Stonehouse, Ryan	2	2	0	0	0	0	0	0
Ward, Jonathan	2	2	0	0	0	0	0	0
Byard, Kevin	2	1	1	0	0	0	0	0
Johnson Jr., Lonnie	2	1	1	0	0	0	0	0
Cannon, Trenton	2	0	2	0	0	0	0	0
Cox, Morgan	1	1	0	0	0	0	0	0
Cunningham, Zach	1	1	0	0	0	0	0	0
Lambo, Josh	1	1	0	0	0	0	0	0
Gibbens, Jack	1	0	1	0	0	0	0	0
McMath, Racey	1	0	1	0	0	0	0	0
Autry, Denico	0	0	0	0	0	1	0	0
Board, C.J.	0	0	0	0	1	0	0	0
Kinsey, Mason	0	0	0	0	1	0	0	0
TEAM TOTALS:	113	75	38	0	3	1	0	0

## **MISCELLANEOUS STATISTICS**

		TACKLE	S	<b>FUMBLES</b>		
PLAYER	Tot	Solo	Asst	FF	FR	
Tannehill, Ryan	2	2	0	0	0	
Brewer, Aaron	1	1	0	0	0	
Daley, Dennis	1	1	0	0	0	
Hooper, Austin	1	1	0	0	0	
Levin, Corey	1	1	0	0	0	
McMath, Racey	1	1	0	0	0	
Petit-Frere, Nicholas	1	1	0	0	0	
Westbrook-Ikhine, Nick	1	1	0	0	1	
Willis, Malik	1	1	0	0	1	
Burks, Treylon	0	0	0	0	1	
Dobbs, Joshua	0	0	0	0	2	
Henry, Derrick	0	0	0	0	1	
Jones, Ben	0	0	0	0	1	
TEAM TOTALS:	10	10	0	0	7	

Legend:
Tot . . . . . Total Tackles Solo. . . . Unassisted Tackles

Asst. . . . . Assisted Tackles Sk ..... Quarterback Sacks Yds . . . . Yards Lost on Sack QBP.... Quarterback Pressure

TFL . . . . Tackle for Loss Int ..... Interceptions

Yds . . . . Interception Return Yards TD . . . . . Interceptions Return Touchdowns

PD . . . . . Passes Defensed FF . . . . . Forced Fumble FR . . . . . Fumble Recoveries Yds . . . . Yards on Fumble Returns



#### **TENNESSEE TITANS 2022 PARTICIPATION CHART** 9/19 9/25 10/9 | 10/23 10/30 11/6 11/13 | 11/17 11/27 12/4 12/11 | 12/18 12/24 12/29 9/11 10/2 1/7 **Season Totals** NYG @Ind @Was Ind @Hou @KC Den @GB Cin @Phi @LAC Hou @Jax GP DNP Plaver @Buf LV Jax Dal GS IA Adams, Andrew X IΑ DB DB S S S S S S S S IR 13 11 0 1 Adeniyi, Ola OLB Ρ IΑ IΑ IΑ IR IR IR IR IR IR Ρ lΑ Χ Χ Χ Χ 3 0 4 1 Ρ IΑ IΑ IΑ IΑ IΑ Χ Χ Χ Χ Χ Χ Χ Χ Χ Χ 2 0 0 5 Amadi, Ugo PS Χ Χ 0 0 Anenih, David Χ Χ Χ Х Χ Χ Χ Χ Χ Χ Х Χ Χ Χ 0 0 PS PS PS Χ Χ 0 0 0 Auclair, Antony Х Х Χ Х X Х Х Χ Х Х 0 X Р Р Р OLB OLB OLB Р OLB OLB OLB IΑ IΑ IΑ IΑ OLB IΑ OLB 12 8 0 5 Autry, Denico СВ Р Р Р Р DNP Р Р Р Р Р IΑ IΑ CB СВ 3 2 Avery, Tre P Р 14 1 Basham, Tarell Χ Χ Χ Χ Χ Χ Χ Χ Χ Χ Χ Χ Ρ Ρ Р Ρ Ρ 5 0 0 0 Board, C.J. Χ Χ Χ Χ Χ PS PS PS Ρ Ρ Ρ Р IΑ IR IR IR IR 4 0 0 1 LG LG LG LG С С LG Brewer, Aaron LG 17 17 0 0 Brooks, Curtis Χ Χ Χ Χ Χ Χ Χ Χ Χ Χ Χ Χ X Χ Χ X PS 0 0 0 0 PS PS PS PS Х Х Χ Х Х Χ Χ Χ Х 0 0 Brooks. Nate Χ Х Х X 0 0 PS Χ Χ Χ 0 0 0 0 Brown, Kyron Х X Χ Χ Χ Χ Χ Χ Χ Χ Χ Χ Χ Χ Χ Χ Χ Χ IΑ 0 0 0 1 Brown, Mike Р Р Р Р Ρ Р Р Р Ρ IΑ IΑ Р Ρ Р Р Р Ρ 15 0 0 2 Bullock, Randy P WR Р WR ΙR IR P Р WR IΑ Р WR 2 Burks, Treylon IR IR WR IΑ WR 11 6 0 S S S S S S S S S S S S S S S S 17 17 0 0 S Byard, Kevin IR IR 0 IR 0 0 0 Campbell, Chance Р Р IR 2 0 0 IR IR IR 0 Cannon, Trenton Х Χ Χ Χ PS PS PS PS PS Χ Χ Χ Χ Χ PS 0 0 0 0 Carter, Shyheim X Х FΒ Ρ FΒ FΒ Ρ IΑ Ρ Ρ Р Р Χ Χ Χ Χ Χ 9 3 0 3 Carter, Tory IΑ IΑ Chestnut, Julius IΑ IΑ IΑ Χ PS PS PS PS PS PS PS Ρ Ρ Ρ Ρ Ρ Ρ 6 0 0 3 Clark, Le'Raven Χ Х Χ IΑ Ρ Р Ρ Ρ Ρ Ρ Р Ρ ΤE Ρ Ρ RT Ρ 13 2 0 1 Ρ Р Ρ Р Ρ Cole, Dylan ΙB ΙB LB ΙB Р ΙB ΙB ΙB LB IΑ IΑ 15 8 0 2 Р Р Χ Χ Р P.S PS Р WR Р Р 7 Conley, Chris X Х Χ Х IΑ Χ 1 0 1 P Р Cox, Morgan Р Ρ Ρ Р Р Ρ Ρ P Р Ρ Ρ Р Р Р 17 0 0 0 ILB ILB ILB IΑ ILB ILB IR IR IR IR IR IR ILB IR IR 6 6 3 Cunningham, Zach IΑ IΑ 0 Ρ LT LT 0 Daley, Dennis Ρ LT 17 15 0 RG IR IR IR 0 2 Davis, Nate IΑ IΑ 12 12 PS PS 0 0 0 0 DiLauro, Christian X Х X X X Х Х Х Х Х Х Х Х Х Х Х Χ Χ X X Х X Χ X Χ DNP QB 2 2 0 Χ Х Χ Χ QB Dobbs, Joshua 1 Dupree, Bud OLB OLB IΑ OLB IΑ OLB OLB OLB IΑ IΑ OLB OLB OLB OLB OLB ΙR IR 11 11 0 4 Χ Χ Ρ Ρ Ρ Ρ DE Ρ DE DE DE DE DE DE 7 0 1 Edwards Jr., Mario Х Ρ IΑ 13 Ρ СВ Ρ Р Ρ Ρ Ρ Ρ IR IR IR Farley, Caleb Ρ IR IR IR IR IR 9 1 0 0 PS PS PS PS Ρ PS 0 0 0 Fitzpatrick, Dez 1 Fulton, Kristian CB IΑ СВ СВ CB CB CB СВ IΑ CB CB CB IΑ IΑ IΑ IΑ СВ 11 11 0 6 PS Р Р Р LB 5 2 0 0 Gibbens, Jack Х LB Gordon, Josh PS Р Ρ PS PS Χ Χ Χ Χ Χ Χ Χ Χ Χ Χ Χ Χ 2 0 0 0 Green, Gerri Х PS PS PS PS PS Χ Χ Χ Χ Χ Х Χ Χ Χ Χ Х 0 0 0 0 Ρ IR IR IR IR IR IR IR 0 0 Hand, Da'Shawn ΙR IR IR IR IR IR ΙR IR IR 0 Χ Χ Χ Р PS Р Р Ρ Р Р 6 0 0 Harris, Davontae Х Χ Х Χ Χ Х IΑ 1 Ρ Р Ρ Ρ Ρ Ρ Ρ Ρ Р Р Р Р Р IΑ RB Р 0 2 Haskins, Hassan IΑ 15 1 RB RB RB RB RB 16 RB RB RB RB RB RB RB RΒ RB RB RB 16 0 Henry, Derrick IΑ 1 Hilliard, Dontrell Р IΑ Ρ Р Р RB Ρ Ρ Ρ Ρ Ρ Ρ Ρ ΙR IR IR IR 12 1 0 1 Χ Χ Χ Χ Χ Χ Χ Χ Χ Χ PS PS PS PS 0 0 0 Hogan, Kevin Х Х Χ 0 P Р Р Р WR Р WR WR Ρ Р P IΑ IR IR IR IR IR 11 3 Hollister, Cody 0 1 S S S IΑ S S IΑ S S DB IΑ IΑ IΑ DB 9 9 8 IΑ IΑ IΑ 0 Hooker, Amani Ρ Р Ρ Р Ρ Ρ Ρ Ρ Ρ Ρ Ρ Р Р TE Р ΤE Р 17 2 0 0 Hooper, Austin IR IR IR Χ Χ 0 0 ΙR Χ Χ Χ Χ Χ Χ Χ Х Χ 0 0 Hudson, Tommy Х Х Isidora, Danny Χ Χ Χ Χ Χ Χ Χ Χ Χ Χ Χ Χ Χ Χ Χ PS PS 0 0 0 0 PS Ρ IR 0 0 0 Jackson, Chris 1 Jackson, Theo PS PS PS IΑ Χ Χ Χ Χ Χ Χ Χ Χ Χ Χ Χ Χ Χ 0 0 0 1 Johnson Jr., Lonnie IΑ Ρ Ρ Р Ρ Р Ρ Ρ Ρ IR IR IR IR Ρ Р Ρ Р 12 0 0 1 PS Р PS 0 Johnson, Zack Χ Χ Х X Χ Х Х Х Χ Χ X Χ Χ Х 1 0 0 С С С С С С С IR 2 Jones, Ben C C C IΑ IΑ C C IR IR 12 12 0 Jones, Jamarco IΑ IΑ IR IR IR IR IR IR IR ΙR IR ΙR ΙR ΙR IR IR IR 0 0 0 2 Ρ Р Р Ρ Ρ Ρ Ρ Ρ Р Ρ Ρ Р Ρ Ρ 15 0 2 Jones, Joe Р IΑ IΑ 0 Ρ Ρ Ρ Ρ Ρ Ρ Ρ Ρ NT Ρ Ρ 6 Jones, Naquan IΑ IΑ IΑ IΑ IΑ IΑ 11 1 0 Р Ρ Р Ρ S Ρ IΑ DB Ρ Ρ Р Р Ρ Ρ DB DB DB 16 5 0 1 Kalu, Joshua PS Ρ PS Ρ PS Kinsey, Mason PS 2 0 0 0



#### **TENNESSEE TITANS 2022 PARTICIPATION CHART** 9/19 9/25 10/9 | 10/23 10/30 11/6 11/13 | 11/17 11/27 12/4 12/11 | 12/18 12/24 12/29 9/11 10/2 1/7 **Season Totals** NYG @Buf LV @Ind @Was Ind @Hou @KC Den @GB Cin @Phi @LAC Hou GP DNP Plaver Jax Dal @Jax GS IΑ Lambo, Josh X X Х X Х X X X X Х X 0 0 0 Landry III, Harold ΙR ΙR ΙR IR IR IR IR IR IR ΙR IR ΙR ΙR IR ΙR IR IR 0 0 0 0 Ρ Ρ Ρ Ρ Ρ Ρ Ρ Ρ Ρ Ρ Ρ Ρ Ρ Ρ С С С 3 0 0 Levin, Corey 17 LT IR IR IR IR IR Lewan, Taylor LT IR IR IR IR IR IR IR ΙR IR IR 2 2 0 0 Long Jr., David ILB IR IR IR IR IR 12 0 12 0 Χ Χ Р Р PS Р Р Р Р DNP 6 0 0 Mabin, Greg Х Х Х Х Х Χ Х 1 PS Χ Χ Χ Χ Χ Χ Χ Χ Χ Χ PS PS PS 0 0 0 0 McCloud, Zach Х Χ Х McCreary, Roger CB 17 17 0 0 McKinley, Takk Х PS Χ Χ Χ Χ Х Х Χ Χ Χ Х Χ Х Χ Χ Х 0 0 0 0 IR IR IR IR IR IR Ρ Ρ Р Ρ Ρ McMath, Racey IR IR IR IR IR ΙR 5 0 0 0 Χ Χ Χ Χ Χ Χ Χ Χ Χ Χ Χ Χ Χ Χ Χ Χ PS 0 0 0 Meadors, Nate 0 Р Ρ CB Р Р CB Р Р CB CB IR IR Mitchell. Terrance Χ X CB IΑ IR 11 5 0 1 IR IR IR Р IR IR IR ΙR IR CB ΙR IR IR IR 2 0 2 Molden, Elijah IΑ IΑ IR 1 Moore Jr., A.J. Ρ ΙR ΙR IR IR IR IR ΙR IR IR IR ΙR ΙR ΙR ΙR ΙR IR 1 0 0 0 Χ Χ Χ Χ Χ Χ Χ Χ Χ Χ Χ Ρ DNP Ρ 2 0 0 Munyer, Daniel Х Х Х 1 PS PS PS PS PS PS Р Р Р Р Χ Χ Murchison, Larrell Ρ IΑ Χ Χ Х 5 0 0 1 PS DNP Ρ DNP 0 2 0 1 Newman, Xavier PS PS PS PS PS PS PS PS 0 PS PS PS PS PS PS PS PS PS 0 0 0 Odukoya, Thomas Р Р Р Р Р Р Р Р Р 8 0 TE ΤE ΤE ΤE ΤE ΤE ΤE 17 0 Okonkwo, Chig TΕ Okuayinonu, Sam PS PS PS PS Ρ IΑ Р Р Ρ Р IΑ PS PS PS Ρ PS 6 0 0 3 IΑ Parker, Steven Χ Χ Χ Χ PS PS Χ Χ Χ Χ Χ Χ Χ Χ Χ Χ 0 0 0 0 Χ Peevy, Jayden PS Ρ PS 1 0 0 0 Petit-Frere, Nicholas RT IΑ RT 16 16 0 1 Philips, Kyle Р IΑ Р Р IΑ IR 4 0 0 2 Р Р Р Р PS PS Р Р Р Р Р Р Р Р 2 Rader, Kevin IΑ ΤE ΤE 14 0 1 Radunz, Dillon Ρ Ρ DNP Ρ RG RG Ρ Ρ DNP LG LG Ρ DNP Ρ ΙR IR ΙR 11 4 3 0 Χ Χ Ρ PS PS PS PS PS PS PS PS Χ Χ 0 Ray, Wyatt IΑ Χ Х Х 1 0 1 Ρ Ρ Reid, John Х Χ Χ Χ Χ Χ Χ Χ Χ Χ Χ Χ DB IΑ Χ 3 1 0 1 PUP PUP PUP PUF Ρ Р Ρ Ρ ILB ILB Ρ Р ILB ILB ILB LB Р 13 6 0 0 Rice, Monty PS PS PS 0 X Χ PS PS PS 0 0 0 Roberson Jr., Reggie X Х X Χ X Х Х Х Х Р Р Р RG PS P IΑ IΑ IΑ DNP DNF RG RG 5 PS IΑ Χ IΑ 7 3 2 Roos, Jordan PS Rupcich, Andrew PS 0 0 0 0 Χ Χ Χ Ρ Ρ Ρ PS PS PS OLB IΑ Ρ Ρ Χ Χ Χ Χ 0 Schobert, Joe 6 1 1 PUP PUP PUP PUP PUP PUP Ρ PS PS PS PS PS 0 Shudak, Caleb **PUP** PUP PUP PUP Χ 1 0 0 DT IΑ DT 15 0 2 Simmons, Jeffery IΑ 15 Smith, Andre Χ Χ Х Х Х Х Χ PS Р PS PS Р Р P Р 5 0 0 0 X X Χ PS PS PS PS PS Χ Χ Χ Χ Χ 0 0 0 0 Smith, Eric Х Χ X Χ Χ Χ Stonehouse, Ryan Ρ Ρ Ρ Ρ Ρ Ρ Ρ Ρ Ρ Ρ Ρ Ρ Ρ Ρ Ρ Р Ρ 17 0 0 0 Strong, Kevin Ρ Ρ Ρ Ρ Ρ Ρ Ρ IΑ DE Ρ Ρ Ρ Ρ Ρ Ρ Ρ Ρ 16 1 0 1 ΤE ΤE Ρ ΤE Ρ Ρ ΤE ΤE Ρ ΤE Swaim, Geoff ΤE ΤE ΤE ΤE ΤE ΤE ΤE 17 13 0 0 QB IR IR 12 12 0 3 Tannehill, Ryan QB IΑ IΑ QB IΑ NT 16 16 0 Tart. Teair NT NT IΑ NT 1 Р Р Р 2 Р IR IR IR Ρ Р 6 0 0 Thompson, Josh X Х Х X Х IR IΑ IΑ Tuszka, Derrek IΑ IΑ OLB Χ Χ Χ Χ Χ Χ Χ Χ Χ Χ Χ Χ Χ Χ 1 1 0 2 DE DE Р Ρ Р DE Ρ Ρ DE Р Р Ρ Ρ Ρ DT Ρ 17 6 0 Walker, DeMarcus DE 0 X X Χ Χ Χ Χ Χ Χ Χ PS P Р Ρ 0 Ward, Jonathan Χ Χ Χ Χ 3 0 0 Р Ρ OLB Р Ρ Ρ Ρ Р Ρ Ρ Р Ρ Weaver, Rashad **OLB** IΑ **OLB** OLB 16 4 0 1 Ρ Ρ WR Ρ WR Westbrook-Ikhine, Nick WR Р 17 0 13 0 Р Р DNP DNP Р DNP Р DNP DNP Р DNP DNP DNP QB QB QB DNP 8 3 9 0 Willis, Malik Р Woods, Robert WR WR WR Ρ WR 17 15 0 0 PS DNP DNP PS PS 0 2 0 Woodside, Logan PS PS PS PS PS PS PS Χ Х Х Х X 0

Starters indicated by position (QB, RB, ILB, etc.); P = played but did not start; DNP = active but did not play; IA = inactive for game; PS = practice squad;  $PS = \text{practice squad$ 



## **2023 TENNESSEE TITANS TRANSACTIONS**

#### January 2

Placed on injured reserve - DB ANDREW ADAMS

Signed –  $\boldsymbol{S}$   $\boldsymbol{MIKE}$   $\boldsymbol{B}\boldsymbol{R}\boldsymbol{O}\boldsymbol{W}\boldsymbol{N}$  from the Cleveland Browns practice squad

Signed to the practice squad – **DB NATE MEADORS** 

#### January 3

Signed to the practice squad – DT CURTIS BROOKS, CB SHYHEIM

#### CARTER, OLB SAM OKUAYINONU

#### January 9

Relieved of their duties – offensive line coach **KEITH CARTER**, offensive coordinator **TODD DOWNING**, offensive skills assistant **ERIK FRAZIER** and secondary coach **ANTHONY MIDGET** 

#### January 10

Signed to future contracts – DT CURTIS BROOKS, CB SHYHEIM CARTER, OL ZACK JOHNSON, WR MASON KINSEY, OLB ZACH McCLOUD, TE THOMAS ODUKOYA, OLB SAM OKUAYINONU, DT JAYDEN PEEVY, WR REGGIE ROBERSON JR., T ANDREW RUPCICH, K CALEB SHUDAK

Signed to a future contract - TE JUSTIN RIGG

#### January 17

Signed to a future contract - T JOHN LEGLUE

#### January 18

Hired – RAN CARTHON as the franchise's 14th general manager

#### January 23

Signed to a future contract - NT TYLER SHELVIN

#### February 7

Elevated to offensive coordinator - TIM KELLY

Elevated to offensive line coach – JASON HOUGHTALING

Hired as passing game coordinator/quarterbacks coach – **CHARLES** 

Hired as defensive pass game coordinator/cornerbacks coach – **CHRIS HARRIS** 

Hired as defensive quality control coach – **JUSTIN HAMILTON** 

Hired as defensive quality control coach - LORI LOCUST

Moved to tight ends coach - TONY DEWS

Moved to pass game analyst - PAT O'HARA

Moved to run game analyst – LUKE STECKEL

#### February 21

Elevated to assistant director of sports performance – **BRIAN BELL**Elevated to assistant head coach - defense/defensive line coach – **TERRELL WILLIAMS** 

Elevated to director of football administration – **JOHN STREICHER** Hired as run game coordinator/running backs coach – **JUSTIN OUTTEN** 

## February 22

Terminated vested veterans – K RANDY BULLOCK, WR ROBERT WOODS
Terminated vested veterans failed physical – LB ZACH CUNNINGHAM, T

#### **TAYLOR LEWAN**

### March 10

Terminated vested veteran failed physical – C BEN JONES

#### March 16

Terminated vested veteran - OLB BUD DUPREE

Signed as exclusive rights free agent –  $\mbox{DT}$  NAQUAN JONES

Signed as free agent – WR NICK WESTBROOK-IKHINE

#### March 20

Signed as unrestricted free agents – LB AZEEZ AL-SHAAIR, OL DANIEL BRUNSKILL, T ANDRE DILLARD, LB LUKE GIFFORD, OLB ARDEN KEY March 21

Signed as unrestricted free agent – CB SEAN MURPHY-BUNTING Hired as offensive line assistant – MATT JONES Hired as special teams assistant –  $\mbox{\bf ANTHONY LEVINE}$ 

Hired as special teams assistant - TOM QUINN

#### March 31

Signed as unrestricted free agents – C/G COREY LEVIN, TE TREVON WESCO

## April 4

Signed as restricted free agent - G/C AARON BREWER

#### April 17

Signed as unrestricted free agent - LB BEN NIEMANN

#### April 19

Signed as unrestricted free agent – WR CHRIS MOORE

#### April 27

Drafted - OL PETER SKORONSKI (first round, 11th overall)

#### April 28

Traded - a 2023 second-round pick (41st overall), a 2023 third-round pick (72<sup>nd</sup> overall) and a 2024 third-round pick to the Arizona Cardinals for their 2023 second-round pick (33rd overall) and their 2023 third-round pick (81st overall)

Drafted – QB WILL LEVIS (second round, 33rd overall), RB TYJAE SPEARS (third round, 81st overall)

#### April 29

Drafted – **TE JOSH WHYLE** (fifth round, 147th overall), **OL JAELYN DUNCAN** (sixth round, 186th overall), **WR COLTON DOWELL** (seventh round, 228th overall)

#### May 12

Signed - fifth-round choice TE JOSH WHYLE, sixth-round choice OL JAELYN DUNCAN and seventh-round choice WR COLTON DOWELL Signed undrafted free agents – DT SHAKEL BROWN, WR JACOB COPELAND, WR TRE'SHAUN HARRISON, S MATTHEW HARRISON, CB STEVEN JONES JR., S TYREQUE JONES, CB ANTHONY KENDALL, RB CHUCK McCLELLAND, DE TK McLENDON JR., OLB CALEB MURPHY, T JOHN OJUKWU, LB OTIS REESE IV, OLB THOMAS RUSH and K TREY WOLFF

#### May 15

Signed free agents – DB ALONZO DAVIS, C JAMES EMPEY, DB ERIC GARROR, WR GAVIN HOLMES, WR KEARIS JACKSON and DB ARMANI MARSH

## May 18

Signed as free agent - TE ALIZÉ MACK

## May 25

Signed - third-round choice RB TYJAE SPEARS

#### May 30

Signed - first-round choice  ${f OL\ PETER\ SKORONSKI}$ 

Signed as free agent – DT JALEEL JOHNSON

#### June 5

Signed as restricted free agent - NT TEAIR TART

### July 20

Waived – RB CHUCK McCLELLAND

#### July 23

Signed – second-round choice QB WILL LEVIS

Declared physically unable to perform – CB CALEB FARLEY, OL DILLON RADUNZ

Declared non-football illness - DB JOSH THOMPSON

### <u>July 24</u>

Signed as free agent – WR DeANDRE HOPKINS

## **TITANS PRONUNCIATION GUIDE**

AZEEZ AL-SHAAIR (uh-ZEEZ al-SHY-er); TREYLON Burks (TRAY-lin); Kevin BYARD (BY-urd); HASSAN Haskins (huh-SAAN); XAVIER Newman (ZAY-vee-er); Thomas ODUKOYA (OH-due-COY-ah); John OJUKWU (oh-JOO-koo); Chig OKONKWO (oh-KAHN-kwoh); Sam OKUAYINONU (oh-KWAHN-new); Nicholas PETIT-FRERE (puh-TEET FRAIR); Dillon RADUNZ (RAY-dinz); Reggie ROBERSON Jr. (RAH-ber-son); Andrew RUPCICH (RUP-sitch); Caleb SHUDAK (SHOE-dak); Peter SKORONSKI (skuh-RON-ski); Ryan TANNEHILL (TAN-uh-hill); TEAIR Tart (tee-AIR); Nick Westbrook-

IKHINE (uh-KEEN-ay); Josh WHYLE (WHY-lee)

TENNESSEE TITANS ROSTER BY EXPERIENCE												
14TH YEAR		Amani Hooker	S	John Leglue	Т	Will Levis	QB					
Morgan Cox	LS	Corey Levin	C/G	Roger McCreary	CB	Peter Skoronski	OL					
		Sean Murphy-Bunting	CB	Chig Okonkwo	TE	Tyjae Spears	RB					
<u>12TH YEAR</u>		Jeffery Simmons	DT	Sam Okuayinonu	OLB	Josh Whyle	TE					
Ryan Tannehill	QB	Trevon Wesco	TE	Nicholas Petit-Frere	OL							
				Kyle Philips	WR	UNDRAFTED ROC	<u> SKIES</u>					
<u>11TH YEAR</u>		4TH YEAR		Tyler Shelvin	NT	Shakel Brown	DT					
DeAndre Hopkins	WR	Aaron Brewer	G/C	Ryan Stonehouse	Р	Jacob Copeland	WR					
		Kristian Fulton	CB	Josh Thompson	DB	Alonzo Davis	DB					
<u>10TH YEAR</u>		Chris Jackson	CB	Malik Willis	QB	James Empey	С					
Denico Autry	OLB	Jordan Roos	G			Eric Garror	DB					
		Teair Tart	DT	<u>1ST YEAR</u>		Tre-Shaun Harrison	WR					
8TH YEAR		Jonathan Ward	RB	Curtis Brooks	DT	Matthew Harrison	S					
Kevin Byard	S	Nick Westbrook-Ikhine	WR	Mike Brown	S	Gavin Holmes	WR					
Derrick Henry	RB			Shyheim Carter	DB	Kearis Jackson	WR					
Chris Moore	WR	3RD YEAR		Jack Gibbens	LB	Steven Jones Jr.	СВ					
		Caleb Farley	CB	Zack Johnson	OL	Tyreque Jones	S					
7TH YEAR		Naquan Jones	DT	Mason Kinsey	WR	Anthony Kendall	CB					
Jaleel Johnson	DT	Racey McMath	WR	Alizé Mack	TE	Armani Marsh	DB					
		Elijah Molden	CB	Zach McCloud	OLB	TK McLendon Jr.	DE					
<u>6TH YEAR</u>		Kevin Rader	TE	Xavier Newman	C/G	Caleb Murphy	OLB					
Jamarco Jones	OL	Dillon Radunz	OL	Thomas Odukoya*	TE	John Ojukwu	Т					
Arden Key	OLB	Monty Rice	LB	Jayden Peevy	DT	Otis Reese IV	LB					
Harold Landry III	OLB	Rashad Weaver	OLB	Justin Rigg	TE	Thomas Rush	OLB					
Ben Niemann	LB			Reggie Roberson Jr.	WR	Trey Wolff	K					
		2ND YEAR		Andrew Rupcich	Т							
<u>5TH YEAR</u>		Tre Avery	CB	Caleb Shudak	K	* NFL International Alloc	ation					
Azeez Al-Shaair	LB	Treylon Burks	WR									
Daniel Brunskill	OL	Chance Campbell	LB	ROOKIE DRAFT P		As of July 24, 2023						
Andre Dillard	Т	Julius Chestnut	RB	Colton Dowell	WR							
Luke Gifford	LB	Hassan Haskins	RB	Jaelyn Duncan	OL							


TENNESSEE TITANS ROSTER BY DRAFT ROUND												
ROUND 1			ROUND 5			Trey Wolff	K	2023				
Player	Pos.	Year	<u>Player</u>	Pos.	Year	Tre Avery	CB	2022				
Peter Skoronski	OL	2023	Josh Whyle	TE	2023	Mike Brown	S	2022 (Min)				
Treylon Burks	WR	2022	Kyle Philips	WR	2022	Julius Chestnut	RB	2022				
Caleb Farley	CB	2021	Jamarco Jones	OL	2018 (Sea)	Jack Gibbens	LB	2022				
Andre Dillard	Т	2019 (Phi)				Zach McCloud	OLB	2022 (Min)				
Jeffery Simmons	DT	2019	ROUND 6			Xavier Newman	C/G	2022				
DeAndre Hopkins	WR	2013 (Hou)	Player	Pos.	Year	Thomas Odukoya*	TE	2022				
Ryan Tannehill	QB	2012 (Mia)	Jaelyn Duncan	OL	2023	Sam Okuayinonu	OLB	2022				
			Curtis Brooks	DT	2022 (Ind)	Jayden Peevy	DT	2022				
ROUND 2			Chance Campbell	LB	2022	Justin Rigg	TE	2022 (Cin)				
Player	Pos.	Year	Corey Levin	C/G	2017	Reggie Roberson Jr.	WR	2022				
Will Levis	QB	2023				Andrew Rupcich	Т	2022				
Roger McCreary	CB	2022	ROUND 7			Caleb Shudak	K	2022				
Dillon Radunz	Т	2021	Player	Pos.	Year	Ryan Stonehouse	Р	2022				
Kristian Fulton	CB	2020	Colton Dowell	WR	2023	Josh Thompson	DB	2022 (Jax)				
Sean Murphy-Bunting	CB	2019 (TB)	Racey McMath	WR	2021	Naquan Jones	DT	2021				
Harold Landry III	OLB	2018	Chris Jackson	CB	2020	Aaron Brewer	G/C	2020				
Derrick Henry	RB	2016	Alizé Mack	TE	2019 (NO)	Shyheim Carter	DB	2020 (NYJ)				
						Zack Johnson	OL	2020 (GB)				
ROUND 3			UNDRAFTED			Mason Kinsey	WR	2020				
Player	Pos.	Year	Player	Pos.	Year	Teair Tart	DT	2020				
Tyjae Spears	RB	2023	Shakel Brown	DT	2023	Jonathan Ward	RB	2020 (Ari)				
Nicholas Petit-Frere	OL	2022	Jacob Copeland	WR	2023	Nick Westbrook-Ikhine	WR	2020				
Malik Willis	QB	2022	Alonzo Davis	DB	2023	Azeez Al-Shaair	LB	2019 (SF)				
Elijah Molden	СВ	2021	James Empey	С	2023	Luke Gifford	LB	2019 (Dal)				
Monty Rice	LB	2021	Eric Garror	DB	2023	John Leglue	T	2019 (Den)				
Arden Key	OLB	2018 (Oak)	Tre-Shaun Harrison	WR	2023	Ben Niemann	LB	2018 (KC)				
Kevin Byard	S	2016	Matthew Harrison	S	2023	Kevin Rader	TE	2018 (GB)				
DOUND 4			Gavin Holmes	WR	2023	Daniel Brunskill	OL	2017 (Atl)				
ROUND 4	_		Kearis Jackson	WR	2023	Jordan Roos	G	2017 (Sea)				
Player	Pos.	Year	Steven Jones Jr.	СВ	2023	Denico Autry	OLB	2014 (Oak)				
Hassan Haskins	RB	2022	Tyreque Jones	S	2023	Morgan Cox	LS	2010 (Bal)				
Chig Okonkwo	TE	2022	Anthony Kendall	СВ	2023	***************************************						
Tyler Shelvin	NT	2021 (Cin)	Armani Marsh	DB	2023	* NFL International Allocat	ion					
Rashad Weaver	OLB	2021	TK McLendon Jr.	DE	2023	A						
Amani Hooker	S	2019	Caleb Murphy	OLB	2023	As of July 24, 2023						
Trevon Wesco	TE	2019 (NYJ)	John Ojukwu	T	2023							
Jaleel Johnson	DT	2017 (Min)	Otis Reese IV	LB	2023							
Chris Moore	WR	2016 (Bal)	Thomas Rush	OLB	2023	I and the second second						



		HOV	V THE TE	NNESSEE TITANS WE	RE BUILT	
YEAR	DR	AFTEES (27)	FRI	EE AGENTS (62)	TR	ADES/WAIVERS (2)
2023	OL	Peter Skoronski (1)	DT	Curtis Brooks (FA)		. ,
	QB	Will Levis (2)	CB	Shyheim Carter (FA)		
	RB TE	Tyjae Spears (3) Josh Whyle (5)	OL WR	Zack Johnson (FA) Mason Kinsey (FA)		
	OL	Jaelyn Duncan (6)	OLB	Zach McCloud (FA)		
	WR	Colton Dowell (7)	TE	Thomas Odukoya (FA)		
		· · · · · · · · · · · · · · · · · · ·	OLB	Sam Okuayinonu (FA)		
			DT	Jayden Peevy (FA)		
			WR	Reggie Roberson Jr. (FA)		
			Т	Andrew Rupcich (FA)		
			K	Caleb Shudak (FA)		
			TE -	Justin Rigg (FA)		
			T NT	John Leglue (FA)		
			LB	Tyler Shelvin (FA) Azeez Al-Shaair (UFA-SF)		
			OL	Daniel Brunskill (UFA-SF)		
			T	Andre Dillard (UFA-PHI)		
			LB	Luke Gifford (UFA-DAL)		
			OLB	Arden Key (UFA-JAX)		
			СВ	Sean Murphy-Bunting (UFA-TB)		
			TE	Trevon Wesco (UFA-CHI)		
			LB	Ben Niemann (UFA-ARZ)		
			WR	Chris Moore (UFA-HOU)		
			DT	Shakel Brown (FA)		
			WR	Jacob Copeland (FA)		
			WR	Tre'Shaun Harrison (FA)		
			S CB	Matthew Jackson (FA) Steven Jones Jr. (FA)		
			S	Tyreque Jones (FA)		
			СВ	Anthony Kendall (FA)		
			DE	TK McLendon Jr. (FA)		
			OLB	Caleb Murphy (FA)		
			OL	John Ojukwu (FA)		
			LB	Otis Reese IV (FA)		
			OLB	Thomas Rush (FA)		
			K	Trey Wolff (FA)		
			DB	Alonzo Davis (FA)		
			C DB	James Empey (FA) Eric Garror (FA)		
			WR	Gavin Holmes (FA)		
			WR	Kearis Jackson (FA)		
			DB	Armani Marsh (FA)		
			TE	Alizé Mack (FA)		
			DT	Jaleel Johnson (FA)		
			WR	DeAndre Hopkins (FA)		
2022	WR	Treylon Burks (1)	OL	Jamarco Jones (UFA-SEA)		
	CB	Roger McCreary (2)	CB	Tre Avery (FA)		
	OL OB	Nicholas Petit-Frere (3a)	RB	Julius Chestnut (FA)		
	QB RB	Malik Willis (3b) Hassan Haskins (4a)	LB C/G	Jack Gibbens (FA) Xavier Newman (FA)		
	TE	Chig Okonkwo (4b)	P	Ryan Stonehouse (FA)		
	WR	Kyle Philips (5)	TE	Kevin Rader (FA)		
	LB	Chance Campbell (6b)	DB	Josh Thompson (FA)		
			RB	Jonathan Ward (FA)		
			S	Mike Brown (FA)		
2021	СВ	Caleb Farley (1)	DL	Denico Autry (UFA-IND)	C/G	Corey Levin (W-NYJ)
	OL	Dillon Radunz (2)	LS	Morgan Cox (UFA-BAL)		
	LB	Monty Rice (3a)	DT	Naquan Jones (FA)		
	CB	Elijah Molden (3b)	G	Jordan Roos (FA)		
	OLB WR	Rashad Weaver (4b) Racey McMath (6a)				
2020	CB	Kristian Fulton (2)	G/C	Aaron Brewer (FA)		
2020	OD	raistian raiton (2)	DT	Teair Tart (FA)		
			WR	Nick Westbrook-Ikhine (FA)		
2019	DT	Jeffery Simmons (1)	****		QB	Ryan Tannehill (T-MIA)
	S	Amani Hooker (4)				- ,
2018	OLB	Harold Landry III (2)				
2016	RB	Derrick Henry (2c)				
	S	Kevin Byard (3)				



	TENNESSEE TITANS POSITIONAL ROSTER - OFFENSE												
QUARTERBACKS (3)													
8	Levis, Will	QB	6-4	229	6/27/99	R	Kentucky	Madison, Conn.	D2-'23				
17	Tannehill, Ryan	QB	6-4	217	7/27/88	12	Texas A&M	Big Spring, Texas	T (MIA)-'19				
7	Willis, Malik	QB	6-1	219	5/25/99	2	Liberty	Atlanta, Ga.	D3b-'22				
•	······································	~_	٠.		0,20,00	_		, marria, Jan	202				
RUN	NING BACKS (5)												
36	Chestnut, Julius	RB	5-11	228	10/26/00	2	Sacred Heart	Bowie, Md.	FA-'22				
25	Haskins, Hassan	RB	6-2	228	11/26/99	2	Michigan	St. Louis, Mo.	D4a-'22				
22	Henry, Derrick	RB	6-3	247	1/4/94	8	Alabama	Yulee, Fla.	D2c-'16				
32	Spears, Tyjae	RB	5-11	195	6/15/01	R	Tulane	Ponchatoula, La.	D3-'23				
33	Ward, Jonathan	RB	6-0	202	9/30/97	4	Central Michigan	Kankakee, III.	FA-'22				
	RECEIVERS (13)	MD	0.0	225	2/22/00	0	A w/s = = = =	Mannan Anle	D4 100				
16	Burks, Treylon	WR	6-2	225	3/23/00	2	Arkansas	Warren, Ark.	D1-'22				
19	Copeland, Jacob	WR	5-11	201	7/20/99	R	Maryland	Pensacola, Fla.	FA-'23				
14	Dowell, Colton	WR	6-3	212	4/19/99	R	Tennessee-Martin	Lebanon, Tenn.	D7-'23				
82	Harrison, Tre'Shaun	WR WR	5-11	188 200	6/26/00 9/29/98	R	Oregon State	Seattle, Wash.	FA-'23 FA-'23				
84	Holmes, Gavin	WR	5-10		9/29/98 6/6/92	R	Baylor Clemson	Justin, Texas					
10	Hopkins, DeAndre		6-1 5-11	212 196	12/9/99	11		Central, S.C.	FA-'23 FA-'23				
5 12	Jackson, Kearis	WR WR		200		R 1	Georgia	Fort Valley, Ga.	FA-23 FA-'21				
	Kinsey, Mason		5-11		8/29/98 6/14/99	3	Berry College Louisiana State	Demorest, Ga.	D6a-'21				
13 11	McMath, Racey Moore, Chris	WR WR	6-3 6-1	217 200	6/14/99	ა 8	Cincinnati	New Orleans, La.					
18	,	WR			6/17/99	2	UCLA	Tampa, Fla. San Marcos, Calif.	UFA (HOU)-'23				
80	Philips, Kyle Roberson Jr., Reggie	WR	5-11 5-11	189 205	10/14/98	1	Southern Methodist	Desoto, Texas	D5-'22 FA-'22				
60 15	Westbrook-Ikhine, Nick		6-2	205	3/21/97	4	Indiana	Lake Mary, Fla.	FA-22 FA-'20				
13	Westbrook-Ikillile, Mick	VVIX	0-2	211	3/21/91	4	iliulalia	Lake Ivial y, Fla.	1A-20				
TIGH	IT ENDS (7)												
87	Mack, Alizé	TE	6-4	251	3/29/97	1	Notre Dame	Las Vegas, Nev.	FA-'23				
89	Odukoya, Thomas	TE	6-6	253	5/5/97	1	Eastern Michigan	Almere, Netherlands	FA-'22				
85	Okonkwo, Chig	TE	6-3	238	9/8/99	2	Maryland	Powder Springs, Ga.	D4b-'22				
86	Rader, Kevin	TE	6-4	250	4/26/95	3	Youngstown State	Pittsburgh, Pa.	FA-'22				
83	Rigg, Justin	TE	6-6	259	3/13/98	1	Kentucky	Springboro, Ohio	FA-'23				
88	Wesco, Trevon	TE	6-3	267	9/12/95	5	West Virginia	Martinsburg, W.Va.	UFA (CHI)-'23				
81	Whyle, Josh	TE	6-7	248	9/8/99	R	Cincinnati	Cincinnati, Ohio	D5-'23				
	TERS (3)												
55	Brewer, Aaron	G/C	6-1	295	10/28/97	4	Texas State	Dallas, Texas	FA-'20				
66	Empey, James	С	6-3	297	10/27/96	1	Brigham Young	American Fork, Utah	FA-'23				
62	Levin, Corey	C/G	6-4	307	8/12/94	5	Chattanooga	Dacula, Ga.	FA-'21				
CIIA	DDC (5)												
60	RDS (5) Brunskill, Daniel	OL	6-5	300	1/27/94	5	San Diego State	Valley Center, Calif.	UFA (SF)-'23				
73	Jones, Jamarco	OL	6-3 6-4	293	6/4/96	5 6	Ohio State	Chicago, III.					
67	Newman, Xavier	C/G	6-2	293 297	8/4/99	1	Baylor	Desoto, Texas	UFA (SEA)-'21 FA-'22				
75	Radunz, Dillon	OL	6-6	301	3/28/98	3	North Dakota State	Becker, Minn.	D2-'21				
70	Roos, Jordan	G	6-3	302	7/6/93	4	Purdue	Celina, Texas	FA-'21				
70	Noos, Jordan	G	0-3	302	110193	4	Fuldue	Cellila, Texas	1A-21				
TAC	KLES (8)												
71	Dillard, Andre	Т	6-5	315	10/3/95	5	Washington State	Woodinville, Wash.	UFA (PHI)-'23				
79	Duncan, Jaelyn	OL	6-6	306	7/8/00	R	Maryland	New Carrollton, Md.	D6-'23				
68	Johnson, Zack	OL	6-6	301	1/19/97	1	North Dakota State	Blaine, Minn.	FA-'22				
72	Leglue, John	T	6-7	310	4/17/96	2	Tulane	Alexandria, La.	FA-'23				
61	Ojukwu, John	OL	6-5	309	1/9/99	R	Boise State	Boise, Idaho	FA-'23				
78	Petit-Frere, Nicholas	OL	6-5	316	9/15/99	2	Ohio State	Tampa, Fla.	D3a-'22				
76	Rupcich, Andrew	T	6-6	318	4/1/99	1	Culver-Stockton	Wonder Lake, III.	FA-'22				
77	Skoronski, Peter	OL	6-4	313	7/31/01	R	Northwestern	Park Ridge, III.	D1-'23				
	,			-				<b>3</b> ,					
LON	G SNAPPER (1)												
46	Cox, Morgan	LS	6-4	233	4/26/86	14	Tennessee	Collierville, Tenn.	UFA (BAL)-'21				
	CEKICKERS (2)							_					
6	Shudak, Caleb	K	5-7	177	11/19/97	1	lowa	Council Bluffs, Iowa	FA-'22				
40	Wolff, Trey	K	6-4	205	2/22/00	R	Texas Tech	Spring, Texas	FA-'23				



	TENNESSEE TITANS POSITIONAL ROSTER - DEFENSE											
DEEE	NSIVE LINEMEN (10)											
96	Autry, Denico	DL	6-5	285	7/15/90	10	Mississippi State	Albemarle, N.C.	UFA (IND)-'21			
95	Brooks, Curtis	DT	6-2	287	2/6/98	10	Cincinnati	Danville. Va.	FA-'22			
91	Brown, Shakel	DT	6-3	295	12/4/98	R	Troy	Miami, Fla.	FA-22 FA-'23			
	·	DT				7	•		FA-23 FA-'23			
94	Johnson, Jaleel		6-3	316	7/12/94		lowa	Brooklyn, N.Y.				
90	Jones, Naquan	DT	6-3	313	2/5/98	3	Michigan State	Evanston, III.	FA-'21			
69	McLendon Jr., TK	DE	6-4	275	2/27/99	R	Eastern Kentucky	Soperton, Ga.	FA-'23			
92	Peevy, Jayden	DT	6-5	308	9/3/99	1	Texas A&M	Bellaire, Texas	FA-'22			
72	Shelvin, Tyler	NT	6-3	346	7/22/98	2	Louisiana State	Lafayette, La.	FA-'23			
98	Simmons, Jeffery	DL	6-4	305	7/28/97	5	Mississippi State	Macon, Miss.	D1-'19			
93	Tart, Teair	DT	6-2	304	2/28/97	4	Florida International	Philadelphia, Pa.	FA-'20			
LINE	BACKERS (14)											
2	Al-Shaair, Azeez	LB	6-2	228	8/4/97	5	Florida Atlantic	Tampa, Fla.	UFA (SF)-'23			
45	Campbell, Chance	LB	6-2	232	10/8/99	2	Mississippi	Ellicott City, Md.	D6b-'22			
50	Gibbens, Jack	LB	6-3	242	11/24/98	1	Minnesota	Bulverde, Texas	FA-'22			
57	Gifford, Luke	LB	6-3	243	8/28/95	5	Nebraska	Lincoln, Neb.	UFA (DAL)-'23			
49	Key, Arden	OLB	6-5	240	5/3/96	6	Louisiana State	Atlanta, Ga.	UFA (JAX)-'23			
58	Landry III, Harold	OLB	6-2	252	6/5/96	6	Boston College	Spring Lake, N.C.	D2-'18			
52	McCloud, Zach	OLB	6-2	235	4/22/98	1	Miami (Fla.)	Lantana, Fla.	FA-'22			
42	Murphy, Caleb	OLB	6-3	254	12/15/99	R	Ferris State	Dowagiac, Mich.	FA-'23			
47	Niemann, Ben	LB	6-2	235	7/27/95	6	lowa	Sycamore, III.	UFA (ARZ)-'23			
59	Okuayinonu, Sam	OLB	6-1	269	5/1/98	2	Maryland	Lowell, Mass.	FA-'22			
41	Reese IV, Otis	LB	6-3	214	7/2/98	R	Mississippi	Leesburg, Ga.	FA-'23			
56	Rice, Monty	LB	6-0	233	1/8/99	3	Georgia	Huntsville, Ala.	D3a-'21			
48	Rush, Thomas	OLB	6-3	251	1/31/00	R	Minnesota	Marysville, Ohio	FA-'23			
99	Weaver, Rashad	OLB	6-4	259	11/10/97	3	Pittsburgh	Fort Lauderdale, Fla.	D4b-'21			
33	Weaver, Nashau	OLD	0-4	200	11/10/31	5	i itisburgii	Tort Lauderdale, Fla.	D40-21			
COR	NERBACKS (12)											
23	Avery, Tre	СВ	5-11	181	2/26/97	2	Rutgers	Baltimore, Md.	FA-'22			
28	Carter, Shyheim	DB	5-10	194	12/15/97	1	Alabama	Kentwood, La.	FA-'22			
3	Farley, Caleb	СВ	6-2	197	11/2/98	3	Virginia Tech	Maiden, N.C.	D1-'21			
26	Fulton, Kristian	СВ	5-11	197	9/3/98	4	Louisiana State	New Orleans, La.	D2-'20			
33	Garror, Eric	DB	5-8	174	3/31/00	R	Louisiana-Lafayette	Mobile, Ala.	FA-'23			
35	Jackson, Chris	DB	5-10	193	4/13/98	4	Marshall	Tallahassee, Fla.	D7b-'20			
36	Jones Jr., Steven	СВ	5-10	188	1/1/99	R	Appalachian State	Rockingham, N.C.	FA-'23			
40	Kendall, Anthony	СВ	5-10	177	12/17/99	R	Baldwin Wallace	Port Richey, Fla.	FA-'23			
25	Marsh, Armani	DB	5-9	182	2/17/99	R	Washington State	Spokane, Wash.	FA-'23			
21	McCreary, Roger	СВ	5-11	190	2/10/00	2	Auburn	Mobile, Ala.	D2-'22			
24	Molden, Elijah	CB	5-10	192	1/30/99	3	Washington	West Linn, Ore.	D3b-'21			
0	Murphy-Bunting, Sean		6-0	195	6/19/97	5	Central Michigan	Macomb, Mich.	UFA (TB)-'23			
	TIES (7)	_										
44	Brown, Mike	S	6-1	215	4/7/99	1	Miami (Ohio)	Grand Rapids, Mich.	FA-'22			
31	Byard, Kevin	S	5-11	212	8/17/93	8	Middle Tennessee State		D3-'16			
38	Davis, Alonzo	DB	6-1	203	12/30/98	R	Northern Arizona	Los Angeles, Calif.	FA-'23			
37	Hooker, Amani	S	5-11	210	6/14/98	5	Iowa	Minneapolis, Minn.	D4-'19			
39	Jackson, Matthew	S	6-1	209	11/9/98	R	Eastern Kentucky	Nashville, Tenn.	FA-'23			
30	Jones, Tyreque	S	6-2	195	1/4/99	R	Boise State	San Bernardino, Calif.	FA-'23			
29	Thompson, Josh	DB	6-0	194	10/20/98	2	Texas	Nacogdoches, Texas	FA-'22			
יייים	TERS (4)											
	Standbougg Byon	D	E 40	102	E/11/00	2	Colorado Stata	La Varna Calif	EA 122			
4	Stonehouse, Ryan	Р	5-10	193	5/11/99	2	Colorado State	La Verne, Calif.	FA-'22			

As of July 24, 2023



TENNESSEE TITANS ALPHABETICAL ROSTER											
0.	NAME	POS.	HT.	WT.	BIRTHDATE	EXP.	COLLEGE	HOMETOWN	ACQUIRED		
J	Al-Shaair, Azeez	LB	6-2	228	8/4/97	5	Florida Atlantic	Tampa, Fla.	UFA (SF)-'23		
	Autry, Denico	DL	6-5	285	7/15/90	10	Mississippi State	Albemarle, N.C.	UFA (IND)-'21		
	Avery, Tre	CB	5-11	181	2/26/97	2	Rutgers	Baltimore, Md.	FA-'22		
	Brewer, Aaron	G/C	6-1	295	10/28/97	4	Texas State	Dallas, Texas	FA-'20		
	Brooks, Curtis	DT	6-2	287	2/6/98	1	Cincinnati	Danville, Va.	FA-'22		
	Brown, Mike	S	6-1	215	4/7/99	1	Miami (Ohio)	Grand Rapids, Mich.	FA-'22		
	Brown, Shakel	DT	6-3	295	12/4/98	R	Troy	Miami, Fla.	FA-'23		
	Brunskill, Daniel	OL	6-5	300	1/27/94	5	San Diego State	Valley Center, Calif.	UFA (SF)-'23		
	Burks, Treylon	WR	6-2	225	3/23/00	2	Arkansas	Warren, Ark.	D1-'22		
	Byard, Kevin	S	5-11	212	8/17/93	8	Middle Tennessee State Mississippi	Lithonia, Ga.	D3-'16 D6b-'22		
	Campbell, Chance Carter, Shyheim	LB DB	6-2 5-10	232 194	10/8/99 12/15/97	2 1	Alabama	Ellicott City, Md. Kentwood, La.	FA-'22		
		RB	5-10	228	10/26/00	2	Sacred Heart	Bowie, Md.	FA-'22		
	Chestnut, Julius Copeland, Jacob	WR	5-11 5-11	228	7/20/99	Z R	Maryland	Pensacola, Fla.	FA-22 FA-'23		
	Cox. Morgan	LS	6-4	233	4/26/86	14	Tennessee	Collierville, Tenn.	UFA (BAL)-'21		
	Davis, Alonzo	DB	6-1	203	12/30/98	R	Northern Arizona	Los Angeles, Calif.	FA-'23		
	Dillard, Andre	T	6-5	315	10/3/95	5	Washington State	Woodinville, Wash.	UFA (PHI)-'23		
	Dowell, Colton	WR	6-3	212	4/19/99	R	Tennessee-Martin	Lebanon, Tenn.	D7-'23		
	Duncan, Jaelyn	OL	6-6	306	7/8/00	R	Maryland	New Carrollton, Md.	D6-'23		
	Empey, James	C	6-3	297	10/27/96	1	Brigham Young	American Fork, Utah	FA-'23		
	Fulton, Kristian	CB	5-11	197	9/3/98	4	Louisiana State	New Orleans, La.	D2-'20		
	Garror, Eric	DB	5-8	174	3/31/00	R	Louisiana-Lafayette	Mobile, Ala.	FA-'23		
	Gibbens, Jack	LB	6-3	242	11/24/98	1	Minnesota	Bulverde, Texas	FA-'22		
	Gifford, Luke	LB	6-3	242	8/28/95	5	Nebraska	Lincoln, Neb.	UFA (DAL)-'23		
	Harrison, Tre'Shaun	WR	5-11	188	6/26/00	R	Oregon State	Seattle, Wash.	FA-'23		
	Haskins, Hassan	RB	6-2	228	11/26/99	2	Michigan	St. Louis, Mo.	D4a-'22		
	Henry, Derrick	RB	6-3	247	1/4/94	8	Alabama	Yulee, Fla.	D2c-'16		
	Holmes, Gavin	WR	5-10	200	9/29/98	R	Baylor	Justin, Texas	FA-'23		
	Hooker, Amani	S	5-10	210	6/14/98	5	lowa	Minneapolis, Minn.	D4-'19		
	Hopkins, DeAndre	WR	6-1	210	6/6/92	11	Clemson	Central, S.C.	FA-'23		
	Jackson, Chris	DB	5-10	193	4/13/98	4	Marshall	Tallahassee, Fla.	D7b-'20		
	Jackson, Chris Jackson, Kearis	WR	5-10 5-11	193	12/9/99	4 R	Georgia	Fort Valley, Ga.	FA-'23		
	Jackson, Matthew	S	6-1	209	11/9/98	R	Eastern Kentucky	Nashville, Tenn.	FA-'23		
	Johnson, Jaleel	DT	6-3	316	7/12/94	7	lowa	Brooklyn, N.Y.	FA-'23		
	Johnson, Zack	OL	6-6	301	1/19/97	1	North Dakota State	Blaine, Minn.	FA-'22		
	Jones, Jamarco	OL	6-4	293	6/4/96	6	Ohio State	Chicago, III.	UFA (SEA)-'22		
	Jones, Naquan	DT	6-3	313	2/5/98	3	Michigan State	Evanston, III.	FA-'21		
	Jones Jr., Steven	CB	5-10	188	1/1/99	R	Appalachian State	Rockingham, N.C.	FA-'23		
	Jones, Tyreque	S	6-2	195	1/4/99	R	Boise State	San Bernardino, Calif.	FA-'23		
	Kendall, Anthony	СВ	5-10	177	12/17/99	R	Baldwin Wallace	Port Richey, Fla.	FA-'23		
	Key, Arden	OLB	6-5	240	5/3/96	6	Louisiana State	Atlanta, Ga.	UFA (JAX)-'23		
	Kinsey, Mason	WR	5-11	200	8/29/98	1	Berry College	Demorest, Ga.	FA-'21		
	Landry III, Harold	OLB	6-2	252	6/5/96	6	Boston College	Spring Lake, N.C.	D2-'18		
	Leglue, John	T	6-7	310	4/17/96	2	Tulane	Alexandria, La.	FA-'23		
	Levin, Corey	C/G	6-4	307	8/12/94	5	Chattanooga	Dacula, Ga.	FA-'21		
	Levis, Will	QB	6-4	229	6/27/99	R	Kentucky	Madison, Conn.	D2-'23		
	Mack, Alizé	TE	6-4	251	3/29/97	1	Notre Dame	Las Vegas, Nev.	FA-'23		
	Marsh, Armani	DB	5-9	182	2/17/99	Ŕ	Washington State	Spokane, Wash.	FA-'23		
	McCloud, Zach	OLB	6-2	235	4/22/98	1	Miami (Fla.)	Lantana, Fla.	FA-'22		
	McCreary, Roger	CB	5-11	190	2/10/00	2	Auburn	Mobile, Ala.	D2-'22		
	McLendon Jr., TK	DE	6-4	275	2/27/99	R	Eastern Kentucky	Soperton, Ga.	FA-'23		
	McMath, Racey	WR	6-3	217	6/14/99	3	Louisiana State	New Orleans, La.	D6a-'21		
	Molden, Elijah	CB	5-10	192	1/30/99	3	Washington	West Linn, Ore.	D3b-'21		
	Moore, Chris	WR	6-1	200	6/16/93	8	Cincinnati	Tampa, Fla.	UFA (HOU)-'23		
	Murphy, Caleb	OLB	6-3	254	12/15/99	R	Ferris State	Dowagiac, Mich.	FA-'23		
	Murphy-Bunting, Sean	CB	6-0	195	6/19/97	5	Central Michigan	Macomb, Mich.	UFA (TB)-'23		
	Newman, Xavier	C/G	6-2	297	8/4/99	1	Baylor	Desoto, Texas	FA-'22		
	Niemann, Ben	LB	6-2	235	7/27/95	6	lowa	Sycamore, III.	UFA (ARZ)-'23		
	Odukoya, Thomas	TE	6-6	253	5/5/97	1	Eastern Michigan	Almere, Netherlands	FA-'22		
	Ojukwu, John	OL	6-5	253 309	1/9/99	r R	Boise State	Boise, Idaho	FA-22 FA-'23		
_	Okonkwo, Chig	TE	6-3	238	9/8/99	2	Maryland	Powder Springs, Ga.	D4b-'22		
	Okuayinonu, Sam	OLB	6-1	269	5/1/98	2	Maryland	Lowell, Mass.	FA-'22		
	Peevy, Jayden	DT	6-5	308	9/3/99	1	Texas A&M	Bellaire, Texas	FA-22 FA-'22		
	Petit-Frere, Nicholas	OL	6-5	316	9/15/99	2	Ohio State	Tampa, Fla.	D3a-'22		
	Philips, Kyle	WR	5-11	189	6/17/99	2	UCLA	San Marcos, Calif.	D5a-22 D5-'22		
	Rader, Kevin	TE	6-4	250	4/26/95	3	Youngstown State	Pittsburgh, Pa.	FA-'22		
	Reese IV, Otis	LB	6-3	214	7/2/98	R	Mississippi	Leesburg, Ga.	FA-22 FA-'23		
	Rice, Monty	LB	6-0	233	1/8/99	3	Georgia	Huntsville, Ala.	D3a-'21		
	Rigg, Justin	TE	6-6	253 259	3/13/98	ა 1	Kentucky	Springboro, Ohio	FA-'23		
	Roberson Jr., Reggie	WR	5-11	205	10/14/98	1	Southern Methodist	Desoto, Texas	FA-23 FA-'22		
	Roos, Jordan	G	6-3	302	7/6/93	4	Purdue	Celina. Texas	FA-'21		
	Rupcich, Andrew	T	6-3 6-6	302 318	4/1/99	1	Puraue Culver-Stockton	Wonder Lake, III.	FA-'21 FA-'22		
	Rush, Thomas	OLB	6-3	251	1/31/00	r R	Minnesota	Marysville, Ohio	FA-22 FA-'23		
	Shelvin, Tyler	NT	6-3	346	7/22/98	2	Louisiana State	Lafayette, La.	FA-23 FA-'23		
	Shudak, Caleb	K	5-7			1			FA-23 FA-'22		
	Simmons, Jeffery	DT	6-4	177 305	11/19/97 7/28/97	5	lowa Mississippi State	Council Bluffs, Iowa Macon, Miss.	D1-'19		
	Skoronski, Peter	OL	6-4	313	7/31/01	R	Northwestern	Park Ridge, III.	D1-19 D1-'23		
	Spears, Tyjae	RB	5-11	195	6/15/01	R	Tulane	Ponchatoula, La.	D3-'23		
	Stonehouse, Ryan	P	5-10	193	5/11/99	2	Colorado State	La Verne, Calif.	FA-'22		
	Tannehill, Ryan	QB	5-10 6-4	217	7/27/88	12	Texas A&M	Big Spring, Texas	T (MIA)-'19		
		DT						Dig opinig, Texas			
	Tart, Teair		6-2	304	2/28/97	4	Florida International	Philadelphia, Pa.	FA-'20 FA-'22		
	Ward, Jonathan	RB OLB	6-0	202	9/30/97	4	Central Michigan	Kankakee, III.			
	Weaver, Rashad	OLB	6-4	259	11/10/97	3	Pittsburgh	Fort Lauderdale, Fla.	D4b-'21		
	Wesco, Trevon	TE	6-3	267	9/12/95	5	West Virginia	Martinsburg, W.Va.	UFA (CHI)-'23		
	Westbrook-Ikhine, Nick	WR	6-2	211	3/21/97	4	Indiana	Lake Mary, Fla.	FA-'20		
	Whyle, Josh	TE	6-7	248	9/8/99	R	Cincinnati	Cincinnati, Ohio	D5-'23		
	Willis, Malik	QB	6-1	219	5/25/99	2	Liberty	Atlanta, Ga.	D3b-'22		
	Wolff, Trey	K	6-4	205	2/22/00	R	Texas Tech	Spring, Texas	FA-'23		
SI	CALLY UNABLE TO PERFOR										
	Farley, Caleb	CB	6-2	197	11/2/98	3	Virginia Tech	Maiden, N.C.	D1-'21		
	Radunz, Dillon	OL	6-6	301	3/28/98	3	North Dakota State	Becker, Minn.	D2-'21		
N-F	OOTBALL ILLNESS (1): Thompson, Josh	DB	6-0	194	10/20/98	2	Texas	Nacogdoches, Texas	FA-'22		

As of July 24, 2023 Active Roster Count: 91

HEAD COACH: MIKE VRABEL

ASSISTANT COACHES: SHANE BOWEN (defensive coordinator), TIM KELLY (offensive coordinator), CRAIG AUKERMAN (special teams), BRIAN BELL (assistant director of sports performance), SCOTT
BOOKER (safeties), KYLAN BUTLER (offensive assistant), RYAN CROW (outside linebackers), TONY DEWS (tight ends), JUSTIN HAMILTON (defensive quality control), CHRIS HARRIS (defensive pass game
coordinator/cornerbacks), JASON HOUGHTALING (offensive line), MATT JONES (offensive line assistant), BOBBY KING (inside linebackers), ZAK KUHR (inside linebackers assistant), ANTHONY LEVINE (special
teams assistant), LORI LOCUST (defensive quality control), CHARLES LONDON (pass game coordinator/quarterbacks), CLINTON McMILLAN (defensive line assistant), ROB MOORE (wide receivers), PAT O'HARA
(passing game analyst), JUSTIN OUTTEN (run game coordinator/running backs), FRANK PIRAINO (director of sports performance), TOM QUINN (special teams assistant), TYLER ROUSE (sports performance
assistant), LUKE STOCKER (offensive assistant), JOHN STREICHER (director of football administration), MIKE SULLIVAN (assistant offensive line), TERRELL WILLIAMS (assistant head coach - defense/defensive



TENNESSEE TITANS NUMERICAL ROSTER												
NO.	NAME	POS.	HT.	WT.	AGE	EXP.	COLLEGE	HOMETOWN	ACQUIRED			
0	Sean Murphy-Bunting	СВ	6-0	195	26	5	Central Michigan	Macomb, Mich.	UFA (TB)-'23			
2	Azeez Al-Shaair	LB	6-2	228	25	5	Florida Atlantic	Tampa, Fla.	UFA (SF)-'23			
4	Ryan Stonehouse	P WR	5-10	193	24 23	2 R	Colorado State	La Verne, Calif.	FA-'22 FA-'23			
5 6	Kearis Jackson Caleb Shudak	K	5-11 5-7	196 177	23 25	1	Georgia Iowa	Fort Valley, Ga. Council Bluffs, Iowa	FA-23 FA-'22			
7	Malik Willis	QB	6-1	219	24	2	Liberty	Atlanta, Ga.	D3b-'22			
8	Will Levis	QB	6-4	229	24	R	Kentucky	Madison, Conn.	D2-'23			
10	DeAndre Hopkins	WR	6-1	212	31	11	Clemson	Central, S.C.	FA-'23			
11 12	Chris Moore Mason Kinsey	WR WR	6-1 5-11	200 200	30 24	8 1	Cincinnati Berry College	Tampa, Fla. Demorest, Ga.	UFA (HOU)-'23 FA-'21			
13	Racey McMath	WR	6-3	217	24	3	Louisiana State	New Orleans, La.	D6a-'21			
14	Colton Dowell	WR	6-3	212	24	Ř	Tennessee-Martin	Lebanon, Tenn.	D7-'23			
15	Nick Westbrook-Ikhine	WR	6-2	211	26	4	Indiana	Lake Mary, Fla.	FA-'20			
16	Treylon Burks	WR	6-2	225	23	2	Arkansas	Warren, Ark.	D1-'22			
17 18	Ryan Tannehill	QB WR	6-4 5-11	217 189	34 24	12 2	Texas A&M UCLA	Big Spring, Texas San Marcos, Calif.	T (MIA)-'19 D5-'22			
19	Kyle Philips Jacob Copeland	WR	5-11 5-11	201	24 24	Z R	Maryland	Pensacola, Fla.	D5-22 FA-'23			
21	Roger McCreary	CB	5-11	190	23	2	Auburn	Mobile, Ala.	D2-'22			
22	Derrick Henry	RB	6-3	247	29	8	Alabama	Yulee, Fla.	D2c-'16			
23	Tre Avery	CB	5-11	181	26	2	Rutgers	Baltimore, Md.	FA-'22			
24 25o	Elijah Molden Hassan Haskins	CB RB	5-10 6-2	192 228	24 23	3 2	Washington Michigan	West Linn, Ore. St. Louis, Mo.	D3b-'21 D4a-'22			
25d	Armani Marsh	DB	5-9	182	24	R	Washington State	Spokane, Wash.	FA-'23			
26	Kristian Fulton	CB	5-11	197	24	4	Louisiana State	New Orleans, La.	D2-'20			
28	Shyheim Carter	DB	5-10	194	25	1	Alabama	Kentwood, La.	FA-'22			
30	Tyreque Jones	S	6-2	195	24	R	Boise State	San Bernardino, Calif.	FA-'23			
31	Kevin Byard	S	5-11 5-11	212	29	8	Middle Tennessee State	Lithonia, Ga.	D3-'16			
32 33d	Tyjae Spears Eric Garror	RB DB	5-11 5-8	195 174	22 23	R R	Tulane Louisiana-Lafayette	Ponchatoula, La. Mobile, Ala.	D3-'23 FA-'23			
33o	Jonathan Ward	RB	6-0	202	25 25	4	Central Michigan	Kankakee, III.	FA-23 FA-'22			
35	Chris Jackson	DB	5-10	193	25	4	Marshall	Tallahassee, Fla.	D7b-'20			
36o	Julius Chestnut	RB	5-11	228	22	2	Sacred Heart	Bowie, Md.	FA-'22			
36d	Steven Jones Jr. Amani Hooker	CB	5-10	188	24	R	Appalachian State	Rockingham, N.C.	FA-'23			
37 38	Amani Hooker Alonzo Davis	S DB	5-11 6-1	210 203	25 24	5 R	lowa Northern Arizona	Minneapolis, Minn. Los Angeles, Calif.	D4-'19 FA-'23			
39	Matthew Jackson	S	6-1	209	24	R	Eastern Kentucky	Nashville, Tenn.	FA-23			
40d	Anthony Kendall	СВ	5-10	177	23	R	Baldwin Wallace	Port Richey, Fla.	FA-'23			
40s	Trey Wolff	K	6-4	205	23	R	Texas Tech	Spring, Texas	FA-'23			
41	Otis Reese IV	LB	6-3	214	25	R	Mississippi	Leesburg, Ga.	FA-'23			
42 44	Caleb Murphy Mike Brown	OLB S	6-3 6-1	254 215	23 24	R 1	Ferris State	Dowagiac, Mich. Grand Rapids, Mich.	FA-'23 FA-'22			
44	Chance Campbell	LB	6-2	232	23	2	Miami (Ohio) Mississippi	Ellicott City, Md.	D6b-'22			
46	Morgan Cox	LS	6-4	233	37	14	Tennessee	Collierville, Tenn.	UFA (BAL)-'21			
47	Ben Niemann	LB	6-2	235	27	6	lowa	Sycamore, III.	UFA (ARZ)-'23			
48	Thomas Rush	OLB	6-3	251	23	R	Minnesota	Marysville, Ohio	FA-'23			
49 50	Arden Key Jack Gibbens	OLB LB	6-5 6-3	240 242	27 24	6 1	Louisiana State Minnesota	Atlanta, Ga. Bulverde, Texas	UFA (JAX)-'23 FA-'22			
52	Zach McCloud	OLB	6-2	235	25	1	Miami (Fla.)	Lantana, Fla.	FA-'22			
55	Aaron Brewer	G/C	6-1	295	25	4	Texas State	Dallas, Texas	FA-'20			
56	Monty Rice	LB	6-0	233	24	3	Georgia	Huntsville, Ala.	D3a-'21			
57	Luke Gifford	LB	6-3	243	27	5	Nebraska	Lincoln, Neb.	UFA (DAL)-'23			
58 59	Harold Landry III Sam Okuayinonu	OLB OLB	6-2 6-1	252 269	27 25	6 2	Boston College Maryland	Spring Lake, N.C. Lowell, Mass.	D2-'18 FA-'22			
60	Daniel Brunskill	OLB	6-5	300	29	5	San Diego State	Valley Center, Calif.	UFA (SF)-'23			
61	John Ojukwu	OL	6-5	309	24	Ř	Boise State	Boise, Idaho	FA-'23			
62	Corey Levin	C/G	6-4	307	28	5	Chattanooga	Dacula, Ga.	FA-'21			
66	James Empey	C	6-3	297	26	1	Brigham Young	American Fork, Utah	FA-'23			
67 68	Xavier Newman Zack Johnson	C/G OL	6-2 6-6	297 301	23 26	1 1	Baylor North Dakota State	Desoto, Texas Blaine, Minn.	FA-'22 FA-'22			
69	TK McLendon Jr.	DE	6-4	275	24	R	Eastern Kentucky	Soperton, Ga.	FA-22 FA-'23			
70	Jordan Roos	G	6-3	302	30	4	Purdue	Celina, Texas	FA-'21			
71	Andre Dillard	T	6-5	315	27	5	Washington State	Woodinville, Wash.	UFA (PHI)-'23			
720	John Leglue	T	6-7	310	27	2	Tulane	Alexandria, La.	FA-'23			
72d	Tyler Shelvin	NT	6-3	346	25	2	Louisiana State	Lafayette, La.	FA-'23			
73 76	Jamarco Jones Andrew Rupcich	OL T	6-4 6-6	293 318	27 24	6 1	Ohio State Culver-Stockton	Chicago, III. Wonder Lake, III.	UFA (SEA)-'22 FA-'22			
77	Peter Skoronski	OL	6-4	313	21	R	Northwestern	Park Ridge, III.	D1-'23			
78	Nicholas Petit-Frere	OL	6-5	316	23	2	Ohio State	Tampa, Fla.	D3a-'22			
79	Jaelyn Duncan	OL	6-6	306	23	R	Maryland	New Carrollton, Md.	D6-'23			
80	Reggie Roberson Jr.	WR	5-11	205	24	1	Southern Methodist	Desoto, Texas	FA-'22			
81 82	Josh Whyle Tre'Shaun Harrison	TE WR	6-7 5-11	248 188	23 23	R R	Cincinnati Oregon State	Cincinnati, Ohio Seattle, Wash.	D5-'23 FA-'23			
83	Justin Rigg	TE	6-6	259	25	1	Kentucky	Springboro, Ohio	FA-23			
84	Gavin Holmes	WR	5-10	200	24	Ŕ	Baylor	Justin, Texas	FA-'23			
85	Chig Okonkwo	TE	6-3	238	23	2	Maryland	Powder Springs, Ga.	D4b-'22			
86	Kevin Rader	TE	6-4	250	28	3	Youngstown State	Pittsburgh, Pa.	FA-'22			
87	Alizé Mack	TE	6-4	251	26	1	Notre Dame	Las Vegas, Nev.	FA-'23			
88 89	Trevon Wesco Thomas Odukoya	TE TE	6-3 6-6	267 253	27 26	5 1	West Virginia Eastern Michigan	Martinsburg, W.Va. Almere, Netherlands	UFA (CHI)-'23 FA-'22			
90	Naquan Jones	DT	6-3	313	25	3	Michigan State	Evanston, III.	FA-'21			
91	Shakel Brown	DT	6-3	295	24	R	Troy	Miami, Fla.	FA-'23			
92	Jayden Peevy	DT	6-5	308	23	1	Texas A&M	Bellaire, Texas	FA-'22			
93	Teair Tart	DT	6-2	304	26	4	Florida International	Philadelphia, Pa.	FA-'20			
94 95	Jaleel Johnson Curtis Brooks	DT DT	6-3 6-2	316 287	29 25	7 1	lowa Cincinnati	Brooklyn, N.Y. Danville, Va.	FA-'23 FA-'22			
96	Denico Autry	DL	6-2	287	33	10	Mississippi State	Albemarle, N.C.	UFA (IND)-'21			
98	Jeffery Simmons	DT	6-4	305	25	5	Mississippi State	Macon, Miss.	D1-'19			
99	Rashad Weaver	OLB	6-4	259	25	3	Pittsburgh	Fort Lauderdale, Fla.	D4b-'21			
	ICALLY UNABLE TO PERF											
3	Caleb Farley	CB	6-2	197	24	3	Virginia Tech	Maiden, N.C.	D1-'21			
75 NON	Dillon Radunz	OL	6-6	301	25	3	North Dakota State	Becker, Minn.	D2-'21			
NON- 29	FOOTBALL ILLNESS (1): Josh Thompson	DB	6-0	194	24	2	Texas	Nacogdoches, Texas	FA-'22			
20	Sour mompoun	00	5-0	104	27	_	.5/40	racoguocitos, texas	111 44			

As of July 24, 2023 Active Roster Count: 91

HEAD COACH: MIKE VRABEL

ASSISTANT COACHES: SHANE BOWEN (defensive coordinator), TIM KELLY (offensive coordinator), CRAIG AUKERMAN (special teams), BRIAN BELL (assistant director of sports performance), SCOTT BOOKER (safeties), KYLAN BUTLER (offensive assistant), RYAN CROW (outside linebackers), TONY DEWS (tight ends), JUSTIN HAMILTON (defensive quality control), CHRIS HARRIS (defensive pass game coordinator/ cornerbacks), JASON HOUGHTALING (offensive line), MATT JONES (offensive line assistant), BOBBY KING (inside linebackers), ZAK KUHR (inside linebackers assistant), ANTHONY LEVINE (special teams assistant), LORI LOCUST (defensive quality control), CHARLES LONDON (pass game coordinator/quarterbacks), CLINTON McMILLAN (defensive line assistant), ROB MOORE (wide receivers), PAT O'HARA (passing game analyst), JUSTIN OUTTEN (run game coordinator/running backs), FRANK PIRAINO (director of sports performance), TOM QUINN (special teams assistant), TYLER ROUSE (sports performance assistant), LUKE STOCKER (offensive assistant), JOHN STREICHER (director of football administration), MIKE SULLIVAN (assistant offensive line), TERRELL WILLIAMS (assistant head coach - defense/defensive line)